THE UNIVERSITY OF TEXAS SOUTHWESTERN MEDICAL CENTER



OPERATING BUDGET FISCAL YEAR ENDING AUGUST 31, 2018

Adopted by the U. T. System Board of Regents August 24, 2017



THE UNIVERSITY OF TEXAS SOUTHWESTERN MEDICAL CENTER



OPERATING BUDGET FISCAL YEAR ENDING AUGUST 31, 2018

Adopted by the U T System Board of Regents August 24, 2017

TABLE OF CONTENTS THE UNIVERSITY OF TEXAS SOUTHWESTERN MEDICAL CENTER FY 2018 EDUCATIONAL AND GENERAL BUDGET

BUDGET RULES AND REGULATIONS	Α 1
ALL FUNDS OPERATING BUDGET SUMMARY	
SUMMARY OF EDUCATIONAL AND GENERAL BUDGET: YEAR TO YEAR COMPA	
SUMMARY OF EDUCATIONAL AND GENERAL BUDGET: METHOD OF FINANCE.	
SUMMARY OF FACULTY SALARIES, DOE, AND INSTRUCTIONAL ADMINISTRATI	
EDUCATIONAL AND GENERAL FUNDS SUMMARY	
LEGOVITOVALE AND CENTER VIET ONDO COMMUNICI IMMENSIONE	
INSTRUCTION	
Instructional Administration - Southwestern Medical School	E.1
Faculty Salaries and DOE - Southwestern Medical School	E.5
Instructional Administration - Southwestern Graduate School of Biomedi	
Faculty Salaries and DOE - Southwestern Graduate School of Biomedic	
Instructional Administration - Southwestern School of Health Professions	
Faculty Salaries and DOE - Southwestern School of Health Professions	
Library	
Organized Activities	
Special Items - Instructional Support - Primary Care Residency Training	
RESEARCH	
Research Enhancements	E.48
Institutional Enhancement - Center of Excellence in Clinical Research	
Institute for Innovations in Medical Technology	
Institute for Nobel/National Academy Biomedical Research	E.64
Special Items - Metroplex Comprehensive Medical Imaging Center	
Special Items - Center for Obesity, Diabetes and Metabolism	
Special Items - Center for Treatment and Research on Sickle Cell Disea	
Special Items - Texas Institute for Brain Injury and Repair	
Special Items - Center for Regenerative Science and Medicine	
Special Items - Center for Advanced Radiation Therapy	

TABLE OF CONTENTS THE UNIVERSITY OF TEXAS SOUTHWESTERN MEDICAL CENTER FY 2018 EDUCATIONAL AND GENERAL BUDGET

PUBLIC SERVICE	
Science Teacher Access to Resources	E.108
HEALTH CARE	
Regional Burn Center	E.11
INSTITUTIONAL SUPPORT	
Institutional Support	E.113
STUDENT SERVICES	
Student Services	E.129
STAFF BENEFITS	
Staff Benefits	E.132
OPERATIONS AND MAINTENANCE OF PLANT	
Physical Plant Special Items - Physical Plant Tuition Revenue Bonds	E.136
Special Items - Physical Plant Tuition Revenue Bonds	E.14
SCHOLARSHIPS AND FELLOWSHIPS	
Scholarships and Fellowships	E.144
Scholarships and Fellowships	F.
DESIGNATED FUNDS SUMMARY	G. ⁴
AUXILIARY ENTERPRISES SUMMARY	H.
GOVERNMENT RESTRICTED FUNDS SUMMARY	
PRIVATE RESTRICTED FUNDS SUMMARY	J.ʻ
UNEXPENDED PLANT FUNDS SUMMARY	
ALPHABETICAL INDEX BY DEPARTMENT	L.



THE UNIVERSITY OF TEXAS SYSTEM

BUDGET RULES AND PROCEDURES

For Fiscal Year Ending August 31, 2018

A. INITIAL BUDGET

- 1. Any transfers subsequent to the approval of the initial budget shall be made only after careful consideration of the allocations, transfer limitations, and general provisions of the current general appropriations act. (See B: Budget Amendments)
- 2. All appointments are subject to the provisions of the U. T. System Board of Regents' Rules and Regulations ("Regents' Rules") for the governance of The University of Texas System.
- 3. The established merit policy will be observed in determining salary rates.
- 4. All academic salary rates in the instructional departments of the academic institutions are nine-month rates (September 1 May 31) unless otherwise specified. In the health-related institutions, all salary rates are twelve-month rates unless otherwise specified.
- 5. All appointments of classified personnel are based on twelve-month rates and are made within appropriate salary ranges as defined by the classified personnel Pay Plan approved by the president or Chancellor. All appointments of administrative and professional personnel are based on twelve-month rates.
- 6. Compensation for continuing personnel services (for a period longer than one month), though paid for on an hourly basis, is not to be paid out of maintenance and equipment, or like appropriations, except upon specific approval of the president of the institution or the Chancellor.
- 7. All maintenance and operation, equipment, and travel appropriations are for twelve months (September 1.: August 31) and should be budgeted and expended accordingly.

B. BUDGET AMENDMENTS

- 1. Items requiring approval of the U. T. System Administration and subsequent approval by the U. T. System Board of Regents through the Consent Agenda
 - a. New appointments of tenured faculty (Regents' Rule 31007).
 - b. Award of tenure to any faculty member (Regents' Rule 31007).
 - c. New appointments as Regental Professor, Dean Emeritus, Chair Emeritus, or Professor Emeritus (Regents' *Rule* 31001). Titles set forth in Regents' *Rule* 20301 including Chancellor Emeritus, President Emeritus and similar honorary designations are conferred by the U. T System Board of Regents through the full agenda.
 - d. Appointments, promotions, and salary increases involving the president (Regents' Rules 20201, 20202, 20203).
 - e. New contracts or contract changes involving athletic directors or head coaches whose total annual compensation, or total contractual compensation, equals or exceeds the amounts specified by Regents' *Rule* 10501 Section 2.2.12.
 - f. Compensation changes for employees whose total annual compensation is \$1,000,000 or above (Regents' Rule 20204).
 - g. Compensation changes for Key Executives as defined by Regents' Rule 20203.
 - h. Increases in budgeted amounts from income or unappropriated balances for Educational and General, Auxiliary Enterprises, Designated Funds, Service Departments, Revolving Funds, and Plant Funds, subject to the thresholds established in B.5 below.
 - i. Increases to Plant Funds which result from transfers from Educational and General Funds, Auxiliary Enterprises, Designated Funds, Service Departments, and Revolving Funds, subject to the thresholds established in B.5 below.
- 2. Items requiring approval of U. T. System Administration (no Consent Agenda approval required)
 - a. Reappropriation of prior year Educational and General Fund balances, subject to the thresholds established in 8.5 below.
 - b. Increases in budgeted amounts from income or unappropriated balances for Educational and General, Auxiliary Enterprises, Designated Funds, Service Departments, Revolving Funds, and Plant Funds, subject to the thresholds established in B.5 below.

- c. Increases to Plant Funds which result from transfers from Educational and General Funds, Auxiliary Enterprises, Designated Funds, Service Departments, and Revolving Funds, subject to the thresholds established in B.5 below.
- d. Compensation changes for employees whose total annual compensation is \$500,000 or more but less than \$1,000,000 (Regents' *Rule* 20204).
- e. Compensation increases involving tenured faculty of \$10,000 or more at academic institutions and \$25,000 or more at health-related institutions. This includes one-time merit payments. Incentive payments and other compensation that are part of a tenured health faculty member's approved compensation plan (i.e. the XYZ Plan) do not require approval from U. T. System so long as the payments are within the approved plan maximum totals and the total of all compensation does not equal or exceed \$500,000.
- f. Appointments and promotions involving administrative and professional personnel reporting directly to the president.
- g. Compensation increases of \$10,000 or more involving administrative and professional personnel reporting directly to the president.

 This includes one-time merit payments.
- 3. Items requiring approval of the president only (Chancellor for U. T. System Administration)
 - a. All interdepartmental transfers.
 - b. All budget transfers between line-item appropriations within a department.
 - c. Increases in budgeted amounts from income or unappropriated balances for Educational and General Funds, Auxiliary Enterprises, Designated Funds, Service Departments, and Revolving Funds, subject to the thresholds established in B.5 below.
 - d. Reallocation of unallocated Faculty Salaries. All unfilled and uncommitted line-item faculty salary positions will lapse to the institutional "Unallocated Faculty Salaries" account.
 - e. Reappropriation of Prior Year Educational and General Fund Balances, subject to the thresholds established in B.5 below.
 - f. Promotions involving tenured faculty.
 - g. Transactions involving all other personnel except those specified in B.1b, B.1c, B.1d, B.1e, B.1f, B.1g, B.1h, B.2d, B.2e, B.2f, and B.2g as defined above.

- h. Changes in sources of funds, changes in time assignments, and other changes in status for personnel categorized in Item B.1, provided no change in the individual's salary rate is involved. In the case of Medical Faculty, this provision applies to "Total Compensation."
- i. Summer Session Budgets.
- j. Clinical faculty appointments or changes, including medical or hospital staff, without salary.

4. Effective date of appointments and compensation increases

- a. Any increase in approved compensation for the current fiscal year without a change in classification or position is not to be effective prior to the first day of the month in which the required final approval of the rate change is obtained.
- b. A compensation increase resulting from an appointment to another classification or to a position involving new and different duties may be made effective to the time of the first performance of duties under the new appointment.
- c. The effective date of an appointment is the date on which the individual is first to perform service for the institution under that appointment.
- d. The original appointment during a fiscal year of a person not in a budget for that year or not under an existing appointment for that year may relate back to the first performance of duties during the fiscal year although such person may have been employed in a previous fiscal year and although increased compensation for the same classification or position is involved.

5. Budget amendment criteria

- a. Institutions other than U. T. System Administration with budgeted revenue, including transfers from the Available University Fund, of \$1 billion or more will have a threshold of:
 - i. For B.1h and B.1i Equal to or greater than \$5,000,000 (budget increase approval on Consent Agenda)
 - ii. For B.2a Equal to or greater than \$2,000,000 (reappropriation of E&G balances approval by U. T. System Administration)
 - iii. For B.2b and B.2c Equal to or greater than \$2,000,000 and less than \$5,000,000 (budget increase approval by U. T. System Administration)
 - iv. For B.3c and B.3e Less than \$2,000,000 (approval by president)

- b. Institutions other than U. T. System Administration with budgeted revenue, including transfers from the Available University Fund, between \$250 million and \$1 billion will have a threshold of:
 - i. For B.1h and B.1i Equal to or greater than \$2,500,000 (budget increase approval on Consent Λgenda)
 - ii. For B.2a Equal to or greater than \$1,000,000 (reappropriation of E&G balances approval by U. T. System Administration)
 - iii. For B.2b and B.2c Equal to or greater than \$1,000,000 and less than \$2,500,000 (budget increase approval by U. T. System Administration)
 - iv. For B.3c and B.3e Less than \$1,000,000 (approval by president)
- c. Institutions other than U. T. System Administration with budgeted revenue, including transfers from the Available University Fund, less than \$250 million will have a threshold of:
 - i. For B.1h and B.1i Equal to or greater than \$1,000,000 (budget increase approval on Consent Agenda)
 - ii. For B.2a Equal to or greater than \$250,000 (reappropriation of E&G balances approval by U. T. System Administration)
 - iii. For B.2b and B.2c Equal to or greater than \$250,000 and less than \$1,000,000 (budget increase approval by U. T. System Administration)
 - iv. For B.3c and B.3e Less than \$250,000 (approval by president)
- d. U. T. System Administration will have a threshold of:
 - i. For B.1h and B.1i Equal to or greater than \$1,000,000 (budget increase approval on Consent Agenda)
 - ii. For B.2a and B.3e All amounts may be approved by the Chancellor (reappropriation of E&G balances)
 - iii. For B.2b, B.2c, and B.3c All amounts less than \$1,000,000 may be approved by the Chancellor (budget increase approval)
 - iv. Notwithstanding i. ii. and iii and after consultation with the Chairman of the U. T. System Board of Regents, the Chancellor may authorize any budget amendment not to exceed \$10,000,000 for U. T. System Administration without additional approvals from the U. T. System Board of Regents. This provision does not apply to Available University Fund balances not previously appropriated.
 - v. Notwithstanding i. ii. and iii. the Chancellor may authorize any budget amendment in the U.T. System revolving insurance funds without limitation.

C. OTHER CONSIDERATIONS

- 1. All appropriations not actually expended or encumbered by August 31 will automatically lapse to the Unappropriated Balance Account except for those reallocated pursuant to Item B.2a and Item B.3e.
- 2. Compensation indicated as "MSRDP Funds," "DSRDP Funds, 'PRS Funds, "FSRDP Funds, 'Allied Health Faculty Services Plan" or "Nursing Clinical Enterprise Health Services, Research and Development Plan" is contingent upon its being earned or available in accordance with the regulations applicable to the appropriate Medical Service Research and Development Plan, Dental Service Research and Development Plan, Physicians Referral Service Plan, Faculty Services Research and Development Plan, Allied Health Faculty Services Plan, or Nursing Clinical Enterprise Health Services Research and Development Plan.
- 3. Budgeted expenditures authorized from sources of funds other than Educational and General Funds are contingent upon receipt of such funds. Appointments from such fund sources will not become an obligation of the institution in the event the supplemental or grant funds are not realized.
- 4. Leaves of Absence may be granted only in accordance with provisions contained in Regents' Rule 30201.
- 5. In these Rules, Compensation means total annual compensation as defined by Regents' *Rule* 20204 or total compensation under a multiyear contract.
- 6. Appropriations of the Available University Fund are subject to the appropriation limitations and notice requirements found in the General Appropriations Act.


THE UNIVERSITY OF TEXAS SYSTEM

MEDICAL, DENTAL, NURSING, FACULTY SERVICES RESEARCH AND DEVELOPMENT PLANS,
ALLIED HEALTH FACULTY SERVICES PLAN AND PHYSICIANS REFERRAL SERVICE

For Fiscal Year Ending August 31, 2018

Rules and Procedures

- 1. These Rules and Procedures are to be used for the Medical, Dental, Nursing, and Faculty Services Research and Development Plans, the Allied Health Faculty Services Plan and Physicians Referral Service ("the Plans") Budgets in conjunction with the Rules and Procedures for the General Operating Budget.
- 2. Budgeted expenditures authorized from the Plans are contingent upon receipt of such funds. Appointments and other budget transactions from such fund sources shall not become an obligation of any institution in the event the funds are not realized.
- 3. All income for professional services earned by members of the plans, except royalties, payments for editing scientific publications, and consultation fees as a regional or national consultant to any branch of the U.S. Government as approved by the U.T. System Board of Regents shall be deposited in the appropriate institution's institutional Trust Fund Account.
- 4. Administration, operation, and disbursement of funds shall be in accordance with each institutional plan approved by U. T. System Administration and the U. T. System Board of Regents.
- 5. At U. T. M. D. Anderson Cancer Center, associate members' earnings will be contingent upon the earned income of the member in accordance with the services rendered to the patient assigned to the member's specialty by the chief of the major service. All payments will be approved by the Executive Council of the Physicians Referral Service.
- 6. Budgeted funds can be used for staff retirement and insurance benefits, for actual travel or supplemental travel expenses for attending meetings for the benefit of any institution, for memberships and dues in medical organizations, for official entertainment, and for such other disbursements as may be authorized by the president consistent with the policies approved by the U. T. System Board of Regents and the U. T. System Administration. These expenditures must be in the best interests of the research, educational and patient care activities of any institution and in the best interest of maintaining a distinguished scientific staff for such purposes and activities.



THE UNIVERSITY OF TEXAS SOUTHWESTERN MEDICAL CENTER FY 2018 BUDGET ALL FUNDS OPERATING BUDGET SUMMARY

Fund Group	2016-2017 Recommended	% of Budget		2017-2018 Recommended	% of Budget		Increase (Decrease)	Percent Change
Educational and General Funds	\$ 205,847,367	7.61%	\$	202,283,634	7.08%	\$	(3,563,733)	-1.73%
Designated Funds	2,085,052,528	77.05%		2,214,279,759	77.49%	-	129,227,231	6.20%
Auxiliary Enterprises	37,580,395	1.39%		39,856,293	1.39%		2,275,898	6.06%
Restricted Current Funds - Government Contracts & Grants	183,633,774	6.79%		177,394,315	6.20%		(6,239,459)	-3.40%
Private Current Funds - Private Gifts, Contracts & Grants	134,065,143	4.94%		143,570,545	5.02%	٠	9,505,402	7.09%
Unexpended Plant Funds	4,904,697	0.18%	_	18,231,149	0.64%		13,326,452	271.71%
SUBTOTAL	\$ 2,651,083,904	97.96%	_\$	2,795,615,695	97.82%	_\$_	144,531,791	5.45%
Adjustments:								
Tuition Discounting	(1,100,000)	-0.04%		(1,100,000)	-0.04%			0.00%
Capital Outlay	(45,000,000)	-1.66%		(45,000,000)	-1.57%		•	0.00%
Debt Principal Transfers	(63,827,000)	-2.36%		(65,186,000)	-2.28%		(1,359,000)	2.13%
Depreciation Expense	165,000,000	6.10%	_	173,124,542	6.07%		8,124,542	4.92%
TOTAL	\$ 2,706,156,904	100.00%		2,857,454,237	100.00%	_\$_	151,297,333	5.59%

The University of Texas Southwestern Medical Center Operating Budget Fiscal Year Ending August 31, 2018

	Adjusted FY 2017		Educational			Available University		Unexpended			FY 2018 Total Operating
	Budget	Operating Revenues:	and General	Designated	Auxiliary	Fund	Restricted	Plant Funds	Subtotal	Adjustments	Budget
\$	24,973,929		8,661,905	16,637,822	1,762,200	_			27,061,927	(* 100.000)	25 254 223
*	199,518,112		0,002,303	60,257,642	1,702,200		132,460,693	•	192,718,335	(1,100,000)	25,961,927
	47,379,299		10,973	2,310,680	•		44,694,648	. *			192,718,335
		Local and Private Sponsored Programs	20,373	285,260,316		•	52,929,220	•	47,016,301		47,016,301
		Net Sales and Services of Educational Activities		9,443,659		-	32,323,220	•	338,189,536		338,189,536
	1,160,707,534			1,220,180,390	·	-	•	-	9,443,659		9,443,659
		Net Professional Fees		634,320,085		-	•	-	1,220,180,390		1,220,180,390
		Net Auxiliary Enterprises		034,320,003	25,276,815	-	•	•	634,320,085		634,320,085
	57,086,228	· · · · · · · · · · · · · · · · · · ·	37,580	95,304,751	23,270,613	-	*	•	25,276,815		25,276,815
_	2,430,346,222		8,710,458	2,323,715,345	27,039,015		230,084,561	<u>-</u>	95,342,331	(4.400.000)	95,342,331
	2,430,340,222	Total Operating Revenues	8,710,438	2,323,713,343	27,039,015		230,084,561		2,589,549,379	(1,100,000)	2,588,449,379
		Operating Expenses:									
	891,175,242	Instruction	66,858,511	883,347,778	•	_	3,351,760		953,558,049	(6,300,000)	947,258,049
	20,528,459	Academic Support	5,283,934	20,128,426		_	1,057,098		26,469,458	(5,100,000)	21,369,458
	387,326,229	Research	61,856,531	26,287,715		-	306,056,898	_	394,201,144	(24,700,000)	369,501,144
	34,045,851	Public Service	741,353	29,297,502		_	3,852,255	_	33,891,110	(700,000)	33,191,110
	1,013,936,224	Hospitals and Clinics		1,091,988,508	_	_		_	1,091,988,508	(700,000)	1,091,988,508
	61,236,440	Institutional Support	31,660,538	41,732,952		: .	4,170,237	_	77,563,727	(4,200,000)	73,363,727
	3,931,357	**	1,891,728	2,425,397	100	_	349,640		4,666,765	(4,200,000)	4,266,765
	60,805,078		15,459,935	40,725,426		_	107,969	18,231,149	74,524,479	(3,100,000)	71,424,479
	1,472,617	Scholarships and Fellowships	10,973	1,208,060		_	2,019,003	10,231,143	3,238,036	(1,100,000)	
	27,772,687	·	10,373	2,200,000	30,401,022	_	2,019,003		30,401,022		2,138,036
		Depreciation and Amortization	_	_	30,401,022	_	-	-	30,401,022	(500,000)	29,901,022
-	2,667,230,184		183,763,503	2,137,141,764	30,401,022		320,964,860	18,231,149	2,690,502,298	173,124,542 127,024,542	173,124,542 2,817,526,840
-	(236,883,962)		(175,053,045)	186,573,581	(3,362,007)		(90,880,299)	{18,231,149}	(100,952,919)	(128,124,542)	
_			(270)000)040)	100,070,001	(2,002,001)		(50,000,233)	110,231,143]	(100,932,919)	(126,124,342)	(229,077,461)
		Budgeted Nonoperating Revenues (Expenses):									
	193,531,893	State Appropriations	193,308,326	-	-	-	<u>:</u>	-	193,308,326		193,308,326
	-	Federal Sponsored Programs - Nonoperating	•	-	-		-	-			,
	•	State Sponsored Programs - Nonoperating			-		-	_			_
	60,000,000	Gifts in Support of Operations		-	_	-	45,000,000	-	45,000,000		45,000,000
	101,172,813	Net Investment Income	54,668	53,284,178		-	48,787,925	-	102,126,771		102,126,771
	-	Other Non-Operating Revenue	13,982	· · · -	-	-	•		13,982		13,982
		Other Non-Operating (Expenses)	, .	_	-		_				20,502
_	354,704,706	Net Budgeted Non-Operating Revenue/(Expenses)	193,376,976	53,284,178	-		93,787,925		340,449,079		340,449,079
											······································
		Transfers and Other:									
	•	AUF Transfers Received							-		
	-	AUF Transfers (Made)		•							
	(38,926,720)	Transfers for Debt Service - Interest	(5,705,131)	(29,835,595)	(4,386,671)				(39,927,397)		(39,927,397)
	(63,827,000)	Transfers for Debt Service - Principal	(12,815,000)	(47,302,400)	(5,068,600)				(65,186,000)		(65,186,000)
	<u> </u>	Budget Transfers	196,200	(22,006,148)	14,578,799		(11,000,000)	18,231,149	· ·		
_	(102,753,720)	Total Transfers and Other	(18,323,931)	(99,144,143)	5,123,528		(11,000,000)	18,231,149	(105,113,397)		(105,113,397)
\$	15,067,024	Budget Surplus (Deficit)		140,713,616	1,761,521		(8,092,374)	<u> </u>	134,382,763	(128,124,542)	6,258,221
,	2 705 050 020	Total Barrers and AUT Total force	202.007.121	2 224 000 555	27.222.247						7.5
Þ	2,785,050,928 (2,706,156,904)	Total Revenues and AUF Transfers	202,087,434	2,376,999,523	27,039,015	•	323,872,486	-	2,929,998,458	(1,100,000)	2,928,898,458
<u>, —</u>	78,894,024	Total Expenses and Transfers for Interest	(189,468,634)	(2,166,977,359)	(34,787,693)		(320,964,860)	(18,231,149)	(2,730,429,695)	(127,024,542)	(2,857,454,237)
'—	10,034,024	Excess (Deficiency) of Revenue over Expenses	12,618,800	210,022,164	(7,748,678)		2,907,626	(18,231,149)	199,568,763	(128,124,542)	71,444,221

The University of Texas Southwestern Medical Center Explanations of Adjustments to Operating Budget Fiscal Year Ending August 31, 2018

11	Tuition Discounting		FY 2017	FY 2018
•,	Reduction of Tuition and Fee Income of: Reduction of Scholarship Expense of:		1,100,000	1,100,000 1,100,000
2)	Capital Outlay Included in Budgeted Fund Totals	· ·		
	Instruction		6,300,000	6,300,000
	Academic Support		1,100,000	5,100,000
	Research	•	22,700,000	24,700,000
	Public Service		700,000	700,000
	Hospitals and Clinics	'	7,100,000	-
	Institutional Support	•	4,200,000	4,200,000
	Student Services		400,000	400,000
	Operation and Maintenance of Plant		2,000,000	3,100,000
	Scholarships and Fellowships			•
	Auxiliary Enterprises	and the second s	500,000	500,000
	Total		45,000,000	45,000,000
3)	Depreciation Expense		165,000,000	173,124,542
4)	Transfers for Debt Service - Principal		63,827,000	65,186,000
Red	cap of Impact on Revenues and Expenditures:		•	
	Net Increase (Decrease) in Revenue:		(1,100,000)	(1,100,000)
	Net (Increase) Decrease in Expenditures	And the second second second	(118,900,000)	(127,024,542)
	Net Increase (Decrease) in Budget Surplus		(120,000,000)	(128,124,542)
		the state of the s		



The University of Texas Southwestern Medical Center

SUMMARY - EDUCATIONAL AND GENERAL BUDGET

Comparison of Adjusted 2017 with 2018 Budget

	Adjusted		Increase or (Decrease)		
Item	2017	2018	Amount	Percent	
ETHOD OF FINANCING					
GENERAL REVENUE					
General Appropriations Act \$	153,139,690 \$	159,283,274 \$	6,143,584	4.0%	
Transfer from Higher Education Group Insurance	17,977,409	16,367,508	(1,609,901)	(9.0%)	
Benefits Paid By the State	16,227,138	17,657,544	1,430,406	8.8%	
Trsfr from THECB - Rider 71 Tultion Rev Bond	6,187,656	0	(6,187,656)	(100.0%)	
Subtotal - General Revenue	193,531,893	193,308,326	(223,567)	(0.1%)	
ESTIMATED EDUCATIONAL & GENERAL INCOME					
Tuition	8,733,092	8,621,905	(111,187)	(1.3%)	
Student Fees	40,000	40,000	0	0.0%	
Interest on Time Deposits	60,122	54,668	(5,454)	(9.1%)	
Other Income	48,730	37,580	(11,150)	(22.9%)	
Transfers of E&G Income	(1,248,198)	(1,224,738)	23,460	(1.9%)	
Transfer for Texas Public Education Grants	(1,248,198)	(1,224,738)	23,460	(1.9%)	
Subtotal - Estimated Educational & General Income	7,633,746	7,529,415	(104,331)	(1.4%)	
OTHER SOURCES					
Transfers from/to Other Funds	4,670,755	1,420,938	(3,249,817)	(69.6%)	
Trsfr from Des Funds- Overhead on Spons Projects	4,670,755	1,420,938	(3,249,817)	(69.6%)	
State/Federal Grants, Contracts and Transfers	10,973	24,955	13,982	127.4%	
THECB - College Work Study	10,973	10,973	0	0.0%	
Perm Fund - Military and Veterans Exemptions	0	5,118	5,118	A - Maria	
Texas Veterans Commission - Hazlewood	0	8,864	8,864	-	
Subtotal - Other Sources	4,681,728	1,445,893	(3,235,835)	(69.1%)	

205,847,367 \$

202,283,634 \$

(3,563,733)

(1.7%)

TOTAL RESOURCES

The University of Texas Southwestern Medical Center

SUMMARY - EDUCATIONAL AND GENERAL BUDGET

Comparison of Adjusted 2017 with 2018 Budget

	Adjusted		Increase or (Decrease)		
item	2017	2018	Amount	Percent	
BUDGETED EXPENDITURES					
INSTRUCTION AND ACADEMIC SUPPORT					
Medical School	42,239,196	40,773,938	(1,465,258)	(3.5%)	
Faculty Salaries	25,732,259	23,882,524	(1,849,735)	(7.2%	
Departmental Operating Expense	13,454,801	13,651,169	196,368	1.5%	
Instructional Administration	3,052,136	3,240,245	188,109	6.2%	
Graduate School of Biomedical Sciences	6,975,090	6,968,666	(6,424)	(0.1%	
Faculty Salaries	4,168,384	4,127,797	(40,587)	(1.0%	
Departmental Operating Expense	2,273,951	2,322,424	48,473	2.19	
Instructional Administration	532,755	518,445	(14,310)	(2.7%	
School of Health Professions	4,663,752	4,685,149	21,397	0.5%	
Faculty Salaries	3,442,729	2,834,222	(608,507)	(17.7%	
Departmental Operating Expense	917,464	1,205,846	288,382	31.49	
Instructional Administration	303,559	645,081	341,522	112.59	
Library	1,644,910	1,159,315	(485,595)	(29.5%	
Organized Activities	2,115,129	1,783,326	(331,803)	(15.7%	
Special Items - Instructional Support	1,183,694	1,183,694	0	0.09	
Primary Care Residency Training Program	1,183,694	1,183,694	0	0.0	
Subtotal - Instruction and Academic Support	58,821,771	56,554,088	(2,267,683)	(3.9%	
RESEARCH				•	
Research Enhancement	4,745,138	4,736,634	(8,504)	(0.2%	
Research Enhancement	359,103	374,818	15,715	4.4	
Research Centers of Excellence	3,620,059	3,598,012	(22,047)	(0.6%	
Inst Enhance - Ctr of Excellence in Clinical Rsrch	765,976	763,804	(2,172)	(0.39	
Special Items - Research	43,471,354	43,473,202	1,848	0.0	
Institute for Innovations in Medical Technology	6,906,157	6,871,378	(34,779)	(0.5%	
Inst. for Nobel/National - Academy Biomed Rsrch	6,295,509	6,291,670	(3,839)	(0.19	
Metroplex Comprehensive Medical Imaging Center	5,728,472	5,724,485	(3,987)	(0.19	
Obesity, Diabetes and Metabolism	6,875,594	6,864,883	(10,711)	(0.29	
Tx Institute for Brain Injury and Repair	6,388,215	6,403,384	15,169	0.2	
Tx Institute for Brain Injury and Repair - UTD	1,125,000	1,125,000	0	0.0	
Ctr for Treatment and Rsrch on Sickle Cell Disease	1,147,112	1,147,112	0	0.0	
Center for Advanced Radiation Therapy	1,000,981	1,000,982	1	0.09	

The University of Texas Southwestern Medical Center

SUMMARY - EDUCATIONAL AND GENERAL BUDGET

Comparison of Adjusted 2017 with 2018 Budget

and the same of			
iusted			

	Adjusted		Increase or (Decrease)		
ltem	2017	2018	Amount	Percent	
Center for Regenerative Science and Medicine	8,004,314	8,044,308	39,994	0.5%	
Subtotal - Research	48,216,492	48,209,836	(6,656)	0.0%	
PUBLIC SERVICE				*	
Special Items - Public Service	575,302	578,938	3,636	0.6%	
Program for Science Teacher Access to UT SWMC	575,302	578,938	3,636	0.6%	
Subtotal - Public Service	575,302	578,938	3,636	0.6%	
HEALTH CARE					
Special Items - Health Care	95,227	95,227	0	0.0%	
Regional Burn Center	95,227	95,227	0	0.0%	
Subtotal - Health Care	95,227	95,227	0	0.0%	
INSTITUTIONAL SUPPORT					
Institutional Support	30,626,398	24,724,379	(5,902,019)	(19.3%)	
Subtotal - Institutional Support	30,626,398	24,724,379	(5,902,019)	(19.3%)	
STUDENT SERVICES					
Student Services	1,480,671	1,477,290	(3,381)	(0.2%)	
Subtotal - Student Services	1,480,671	1,477,290	(3,381)	(0.2%)	
STAFF BENEFITS					
Staff Benefits	38,683,648	40,039,784	1,356,136	3.5%	
UTGRA	0	0	0		
Old Age and Survivors Insurance	8,388,773	9,097,466	708,693	8.4%	
Staff Group Insurance Premiums - Local Funds	2,218,680	3,655,130	1,436,450	64.7%	
Staff Group Insurance Premiums - General Revenue	17,977,409	16,367,508	(1,609,901)	(9.0%)	
Longevity Pay	331,702	476,381	144,679	43.6%	
Workers Compensation Insurance	149,066	137,121	(11,945)	(8.0%)	
Optional Retirement Program	888,733	1,010,369	121,636	13.7%	
Retirement Contributions	8,597,358	9,175,734	578,376	6.7%	
Unemployment Compensation Insurance	131,927	120,075	(11,852)	(9.0%)	
Subtotal - Staff Benefits	38,683,648	40,039,784	1,356,136	3.5%	
OPERATION & MAINTENANCE OF PLANT					
Operation and Maintenance of Plant	8,816,754	12,072,988	3,256,234	36.9%	
All Other Physical Plant Operations	8,816,754	12,072,988	3,256,234	36.9%	
Utilities	0	0	0		

The University of Texas Southwestern Medical Center SUMMARY - EDUCATIONAL AND GENERAL BUDGET Comparison of Adjusted 2017 with 2018 Budget

		Adjusted			Increase or (Decrease)		
Item	_	2017		2018	Amount	Percent	
Special items - O&M of Plant	eme See	18,520,131		18,520,131	0	0.0%	
Tuition Revenue Bond Retirement	74	18,520,131	400	18,520,131	0	0.0%	
Subtotal - Operation & Maintenance of Plant		27,336,885		30,593,119	3,256,234	11.9%	
SCHOLARSHIPS & FELLOWSHIPS		•					
Scholarships and Fellowships		10,973		10,973	0	0.0%	
Scholarships		0		. 0	0		
Texas College Work Study		10,973		10,973	0	- 0.0%	
Subtotal - Scholarships & Fellowships		10,973		10,973	0	0.0%	
TÓTAL BUDGETED EXPENDITURES	\$	205,847,367	\$	202,283,634 \$	(3,563,733)	(1.7%)	
E & G Capital Projects		0		0	0		
GRAND TOTAL	-	205,847,367	_	202,283,634	(3,563,733)	(1.7%)	
Excess of Resources Over Estimated Expenditures Estimated Unappropriated Balance, September 1:	-	0		0			
E&G Capital Projects		0		0	*		
Operating Budget		0		0			
Estimated Unappropriated Balance, August 31:	\$	0	\$	0			

The University of Texas Southwestern Medical Center SUMMARY - EDUCATIONAL AND GENERAL BUDGET Method of Finance Worksheet for FY 2018 Proposed Budget

			Method of Finance						
Item		Proposed Budget 2018		General Revenue		Other E&G Income		Other Sources	
BUDGETED EXPENDITURES									
INSTRUCTION AND ACADEMIC SUPPORT									
Medical School	s	40,773,938	\$	39,628,052	s	1,145,886	s		
Faculty Salaries		23,882,524		23,211,344		671,180		0	
Departmental Operating Expense		13,651,169		13,267,525		383,644		0	
Instructional Administration		3,240,245		3,149,183		91,062		0	
Graduate School of Biomedical Sciences		6,968,666		6,772,823		195,843		0	
Faculty Salaries		4,127,797		4,011,792		116,005		0	
Departmental Operating Expense	•	2,322,424		2,257,156		65,268		0	
Instructional Administration		518,445		503,875		14,570		0	
School of Health Professions		4,685,149		4,553,481		131,668		0	
Faculty Salaries		2,834,222		2,754,571		79,651		0	
Departmental Operating Expense		1,205,846		1,171,958		33,888		0	
Instructional Administration		645,081		626,952		18,129		0	
Library		1,159,315		1,126,734		32,581		0	
Organized Activities		1,783,326		1,733,208		50,118		0	
Special Items - Instructional Support	x	1,183,694		1,183,694		0		0	
Primary Care Residency Training Program		1,183,694		1,183,694		0		0	
Graduate Medical Education		0	1	0		0		0	
Subtotal - Instruction and Academic Support		56,554,088		54,997,992		1,556,096		0	

The University of Texas Southwestern Medical Center SUMMARY - EDUCATIONAL AND GENERAL BUDGET Method of Finance Worksheet for FY 2018 Proposed Budget

		Method of Finance				
Item	Proposed Budget 2018	General Revenue	Other E&G Income	Other Sources		
RESEARCH						
Research Enhancement	4,736,634	4,603,519	133,115	0		
Research Enhancement	374,818	364,284	10,534	0		
Research Centers of Excellence	3,598,012	3,496,896	101,116	0		
Institutional Enhancement - Center of Excellence in Clinical Research	763,804	742,339	21,465	0		
Special Items - Research	43,473,202	43,299,765	173,437	0		
Institute for Innovations in Medical Technology	6,871,378	6,839,708	31,670	0		
Institute for Nobel/National - Academy Biomedical Research	6,291,670	6,266,866	24,804	0		
Metroplex Comprehensive Medical Imaging Center	5,724,485	5,699,992	24,493	0		
Obesity, Diabetes & Metabolism	6,864,883	6,839,992	24,891	0		
Center for Treatment and Research on Sickle Cell Disease	1,147,112	1,139,992	7,120	. 0		
Center for Regenerative Science & Medicine	8,044,308	8,000,000	44,308	0		
Center for Advanced Radiation Therapy	1,000,982	1,000,000	982	0		
Texas Institute for Brain Injury & Repair	6,403,384	6,388,215	15,169	0		
Texas Institute for Brain Injury & Repair - UTD	1,125,000	1,125,000	0	0		
Subtotal - Research	48,209,836	47,903,284	306,552	0		
PUBLIC SERVICE						
Continuing Education	0	0	0	0		
Special Items - Public Service	578,938	569,992	8,946	0		
Program for Science Teacher Access to UT Southwestern	578,938	569,992	8,946	0		
Subtotal - Public Service	578,938	569,992	8,946	0		

The University of Texas Southwestern Medical Center SUMMARY - EDUCATIONAL AND GENERAL BUDGET Method of Finance Worksheet for FY 2018 Proposed Budget

		Method of Finance				
Item	Proposed Budget 2018	General Revenue	Other E&G Income	Other Sources		
HEALTH CARE		*				
Special Items - Health Care	95,227	94,992	235	0		
Regional Burn Center	95,227	94,992	235	0		
Subtotal - Health Care	95,227	94,992	235	0		
INSTITUTIONAL SUPPORT						
Institutional Support	24,724,379	24,029,540	694,839	0		
Special Items - Institutional Support	0	0	0	0		
Institutional Equipment	0	0	0	0		
Subtotal - Institutional Support	24,724,379	24,029,540	694,839	0		
STUDENT SERVICES						
Student Services	1,477,290	1,435,773	41,517	0		
Subtotal - Student Services	1,477,290	1,435,773	41,517	0		

The University of Texas Southwestern Medical Center SUMMARY - EDUCATIONAL AND GENERAL BUDGET Method of Finance Worksheet for FY 2018 Proposed Budget

		Method of Finance			
Item	Proposed Budget 2018	General Revenue	Other E&G Income	Other Sources	
STAFF BENEFITS					
Staff Benefits	40,039,784	34,003,149	4,601,715	1,434,920	
Old Age and Survivors Insurance	9,097,466	8,711,664	385,802	0	
Staff Group Insurance Premiums - Local Funds	3,655,130	0	3,205,544	449,586	
Staff Group Insurance Premiums - General Revenue	16,367,508	16,367,508	0	C	
Longevity Pay	476,381	0	0	476,381	
Worker's Compensation Insurance	137,121	0	0	137,121	
Optional Retirement Program Differential (7.31 - 8.50)	1,010,369	0	1,010,369	(
Optional Retirement Program Differential (6.00 - 7.31)	0	0	. 0	(
Retirement Contributions	9,175,734	8,808,705	0	367,029	
Unemployment Compensation Insurance	120,075	115,272	0	4,803	
Subtotal - Staff Benefits	40,039,784	34,003,149	4,601,715	1,434,920	
OPERATION & MAINTENANCE OF PLANT					
Operation & Maintenance of Plant	12,072,988	11,753,473	319,515	0	
All Other Physical Plant Operations	12,072,988	11,753,473	319,515	0	
Utilities	0	0	0	C	
Special Items - O&M of Plant	18,520,131	18,520,131	0		
Tuition Revenue Bond Retirement	18,520,131	18,520,131	0	(
Subtotal - Operation & Maintenance of Plant	30,593,119	30,273,604	319,515	Ö	

The University of Texas Southwestern Medical Center SUMMARY - EDUCATIONAL AND GENERAL BUDGET Method of Finance Worksheet for FY 2018 Proposed Budget

		Method of Finance				
Item	Proposed Budget 2018	General Revenue	Other E&G Income	Other Sources		
SCHOLARSHIPS & FELLOWSHIPS						
Special Item - Instructional Support Texas College Work Study	10,973 10,973	0	0 0	10,973 10,973		
Subtotal - Scholarships & Fellowships	10,973	0	0	10,973		
SUBTOTAL BUDGETED EXPENDITURES	\$ 202,283,634	\$ 193,308,326	\$ 7,529,415	S 1,445,893		



THE UNIVERSITY OF TEXAS SOUTHWESTERN MEDICAL CENTER FY 2018 BUDGET

SUMMARY OF FACULTY SALARIES, DEPARTMENTAL OPERATING EXPENSES, AND INSTRUCTIONAL ADMINISTRATION

	2016 - 2017 Budgeted			2017 - 2018 Budgeted				
	TOTAL	FACULTY SALARIES	DOE	INSTRUCT ADMIN	TOTAL	FACULTY SALARIES	DOE	INSTRUCT ADMIN
Southwestern Medical School:								
Instructional Administration Faculty Salaries and DOE	\$3,052,136 39,187,060	435,391 25,732,259	13,454,801	\$2,616,745 -	\$3,240,245 37,533,693	404,898 23,882,524	13,651,169	\$2,835,347
Subtotal	42,239,196	26,167,650	13,454,801	2,616,745	40,773,938	24,287,422	13,651,169	2,835,347
Southwestern Graduate School of Biomed	ical Sciences:							
Instructional Administration	532,755			532,755	518,445			518,445
Faculty Salaries and DOE	6,442,335	4,168,384	2,273,951		6,450,221	4,127,797	2,322,424	
Subtotal	6,975,090	4,168,384	2,273,951	532,755	6,968,666	4,127,797	2,322,424	518,445
Southwestern School of Health Profession	B:							
Instructional Administration	303,559			303,559	645,081	92,387		552,694
Faculty Salaries and DOE	4,360,193	3,442,729	917,464		4,040,068	2,834,222	1,205,846	
Subtotal	4,663,752	3,442,729	917,464	303,559	4,685,149	2,926,609	1,205,846	552,694
TOTAL	\$53,878,038	\$33,778,763	\$16,646,216	\$3,453,059	\$52,427,753	\$31,341,828	\$17,179,439	\$3,906,486



EDUCATIONAL AND GENERAL FUNDS

Instruction
Instructional Administration - Southwestern Medical School

	FY17					FY1	18	
	FTE	Salaries & Wages	Other Expenses	Total	FTE	Salaries & Wages	Other Expenses	Total
1000007400 Office of Executive Vice Pre	sident For Academic	Affairs & Provost			. *			
Admin & Prof Salaries	1.8648	243,958		243,958	0.1495	23,792	:	23,792
Classified Salaries	4.2413	325,186		325,186	4.4703	265,613		265,613
Longevity Costs		5,820		5,820		1,942		1,942
Wages Cost	1.5667	41,114		41,114				*
Merit Increases	* •	16,454		16,454				
Vacation Sick Leave Charges	<u> </u>		6,268	6,268		·	2,895	2,895
	7.6728	632,532	6,268	638,800	4.6198	291,347	2,895	294,242
					• •		•	
1000007500 Exec Vp, Academic Affairs 8	& Provost & Sms Dea	an			•			
Admin & Prof Salaries		• •		•	0.6097	163,580		163,580
Classified Salaries	4.5454	300,162	* *	300,162	4.3994	293,845		293,845
Longevity Costs		3,060		3,060		2,758		2,758
Merit Increases		5,917	. •	5,917				
Vacation Sick Leave Charges			3,061	3,061	<u> </u>		4,575	4,575
	4.5454	309,139	3,061	312,200	5.0091	460,183	4,575	464,758
				and the second		·		
1000007700 Office of Associate Dean Fo	r Medical Education			•	•			-
Admin & Prof Salaries	0.8296	129,107		129,107				
Classified Salaries	1.4032	67,065		67,065				
Longevity Costs		4,563		4,563	.e			•
Wages Cost	4.9931	149,793		149,793			•	
Vacation Sick Leave Charges			3,460	3,460	<u> </u>		 .	
	7.2259	350,528	3,460	353,988				

EDUCATIONAL AND GENERAL FUNDS

Instruction
Instructional Administration - Southwestern Medical School

-		FY1	7	<u> </u>	FY18				
•	FTE	Salaries & Wages	Other Expenses	Total	FTE	Salaries & Wages	Other Expenses	Total	
1000007800 Office of Student Affairs				•					
Admin & Prof Salaries	0.5479	109,023		109,023	0.7000	143,220		143,220	
Classified Salaries	3.0000	191,780		191,780	2.2860	156,498		156,498	
Longevity Costs		3,360		3,360		2,298		2,298	
Merit Increases		5,477		5,477		6,562		6,562	
Vacation Sick Leave Charges		· .	3,063	3,063			3,063	3,063	
	3.5479	309,640	3,063	312,703	2.9860	308,578	3,063	311,641	
1000007900 Research Services									
Classified Salaries	5.5588	364,254		364,254	5.5445	364,254		364,254	
Longevity Costs		6,000		6,000		6,480		6,480	
Vacation Sick Leave Charges	÷		3,643	3,643			3,643	3,643	
=	5.5588	370,254	3,643	373,897	5.5445	370,734	3,643	374,377	
1000008100 Minority Affairs			· ·						
Faculty Salaries					0.5000	88,550		88,550	
Admin & Prof Salaries	0.9464	82,651		82,651	1.0000	94,266	•	94,266	
Classified Salaries	0.8507	61,633		61,633	1.0000	69,917		69,917	
Longevity Costs		3,120		3,120		3,120		3,120	
Vacation Sick Leave Charges		.,	1,443	1,443			2,528	2,528	
· · · · · · · · · · · · · · · · · · ·	1.7971	147,404	1,443	148,847	2.5000	255,853	2,528	258,381	

EDUCATIONAL AND GENERAL FUNDS

Instruction Instructional Administration - Southwestern Medical School

	FY17		17			FY18		
	FTE	Salaries & Wages	Other Expenses	Total	FTE	Salaries & Wages	Other Expenses	Total
	•							
1000056700 Office of Faculty Diversity a	and Development							
Classified Salaries	2.4276	131,181	•	131,181	2.5233	139,943	· · · · · · · · · · · · · · · · · · ·	139,943
Longevity Costs		960		960		1,048		1,048
Wages Cost	0.0738	2,214		2,214	0.0700	1,016		1,016
Merit Increases		3,814		3,814				
Vacation Sick Leave Charges	·	· ·	1,373	1,373			1,410	1,410
	2.5014	138,169	1,373	139,542	2.5933	142,007	1,410	143,417
							•	
1000063700 Center For Translational M	edicine		•		•			
Faculty Salaries	3.0284	435,391		435,391	2.2191	316,348		316,348
Admin & Prof Salaries	0.8453	114,128		114,128	0.8400	120,960		120,960
Classified Salaries	3.7306	210,617	•	210,617	5.0836	326,128		326,128
Longevity Costs		1,087		1,087	*	4,340		4,340
Merit Increases		3,301	100	3,301				
Vacation Sick Leave Charges			7,635	7,6 <u>35</u>			7,637	7,637
	7.6043	764,524	7,635	772,159	8.1427	767,776	7,637	775,413
1000087000 Provost Office POFA State	Allocation							
Admin & Prof Salaries		4.4			0.9675	141,724	·÷ .	141,724
Classified Salaries					6.4707	468,177		468,177
Longevity Costs						2,016	•	2,016
Vacation Sick Leave Charges				· · · · · · · · · · · · · · · · · · ·			6,099	6,099
					7.4382	611,917	6,099	618,016

EDUCATIONAL AND GENERAL FUNDS

Instruction
Instructional Administration - Southwestern Medical School

_		FY17			FY18				
·	FTE	Salaries & Wages C	ther Expenses	Total	FTE	Salaries & Wages	Other Expenses	Total	
SubTot Faculty Salaries	3.0284	435,391		435,391	2.7191	404,898		404,898	
SubTot Admin & Prof Salaries	5.0340	678,867		678,867	4.2667	687,542		687,542	
SubTot Classified Salaries	25.7576	1,651,878		1,651,878	31.7778	2,084,375		2,084,375	
SubTot Longevity Costs		27,970		27,970		24,002		24,002	
SubTot Wages Cost	6.6336	193,121		193,121	0.0700	1,016	•	1,016	
SubTot Merit Increases		34,963		34,963		6,562		6,562	
SubTot Vacation Sick Leave Charges _			29,946	29,946			31,850	31,850	
Object Total	40.4536	3,022,190	29,946	3,052,136	38.8336	3,208,395	31,850	3,240,245	

EDUCATIONAL AND GENERAL FUNDS

Instruction
Faculty Salaries and DOE - Southwestern Medical School

		FY17			FY18			
	FTE	Salaries & Wages	Other Expenses	Total	FTE	Salaries & Wages	Other Expenses	Total
1000008200 Anesthesiology and Pain Ma	nagement	Z.			•	·		
Classified Salaries	12.5382	517,338		517,338	12.3455	515,060		515,060
Longevity Costs	-	7,265		7,265		5,223		5,223
Merit Increases		12,000		12,000		14,279		14,279
Vacation Sick Leave Charges			5,294	5,294			5,293	5,293
	12.5382	536,603	5,294	541,897	12.3455	534,562	5,293	539,855
1000008300 Biochemistry				· į		£ *	•	
Faculty Salaries	3.1301	413,298		413,298	2.8205	360,353		360,353
Classified Salaries	3.2391	147,737		147,737	3.1587	196,379		196,379
Longevity Costs		4,420		4,420	:	4,498		4,498
Merit increases						4,303		4,303
Vacation Sick Leave Charges			5,611	5,611			5,611	5,611
•	6.3692	565,455	5,611	571,066	5.9792	565,533	5,611	571,144
1000008900 Cell Biology								
Faculty Salaries	2.2301	341,240		341,240	2.6015	269,240	· .	269,240
Classified Salaries	4.0565	219,887		219,887	3.5788	186,738		186,738
Longevity Costs	\$ [*]	1,119		1,119		774		774
Wages Cost	0.0711	2,133		2,133				
Merit Increases		3,528		3,528		6,425		6,425
Vacation Sick Leave Charges			5,668	5,668	· .		4,625	4,625
•	6.3577	567,907	5,668	573,575	6.1803	463,177	4,625	467,802

EDUCATIONAL AND GENERAL FUNDS

Instruction

•	FY17					· FY	18	
	FTE	Salaries & Wages	Other Expenses	Total	FTE	Salaries & Wages	Other Expenses	Total
1000009000 Gross Anatomy								
Faculty Salaries	2.4514	286,628		286,628	1.3866	166,350		166,350
Classified Salaries	0.9710	51,151	•	51,151	0.9095	49,398		49,398
Longevity Costs		1,679	•	1,679		1,529		1,529
Wages Cost	0.0005	16		16				
Merit Increases		1,534		1,534		4,835		4,835
Vacation Sick Leave Charges			3,393	3,393			2,206	2,206
	3.4229	341,008	3,393	344,401	2.2961	222,112	2,206	224,318
1000009100 Neuroscience								
Faculty Salaries	0.7032	83,636		83,636	0.4999	83,636		83,636
Classified Salaries	2.2766	113,300		113,300	2.2300	113,299		113,299
Longevity Costs		2,030		2,030		1,311		1,311
Vacation Sick Leave Charges			1,969	1,969			1,970	1,970
	2.9798	198,966	1,969	200,935	2.7299	198,246	1,970	200,216
1000009200 Dermatology								
Faculty Salaries	5.3757	1,167,556		1,167,556	6.5384	1,418,835		1,418,835
Admin & Prof Salaries	0.1930	18,791		18,791	0.7560	78,143		78,143
Classifled Salaries	2.0967	129,556		129,556	0.7710	73,924		73,924
Longevity Costs		3,016		3,016	•	2,283		2,283
Vacation Sick Leave Charges			13,159	13,159			15,710	15,710
	7.6654	1,318,919	13,159	1,332,078	8.0654	1,573,185	15,710	1,588,895
1000009300 Family Community Medicine-	General							
Faculty Salaries	1.1240	223,178		223,178	1.2746	223,178		223,178
Classified Salaries	1.5714	122,358		122,358	2.0416	122,359		122,359
Longevity Costs		1,784		1,784		1,574		1,574
Vacation Sick Leave Charges			3,455	3,455			3,454	3,454
- -	2.6954	347,320	3,455	350,775	3.3162	347,111	3,454	350,565

EDUCATIONAL AND GENERAL FUNDS

	·	FY'	17	 .		FY18			
	FTE	Salaries & Wages	Other Expenses	Total	FTE	Salaries & Wages	Other Expenses	Total	
1000009400 Family Practice Clerkship	•			•	•				
Faculty Salaries	0.4256	76,954		76,954	0.4484	76,954		76,954	
Classified Salaries	0.8759	45,696		45,696	1.0000	52,299		52,299	
Longevity Costs	•	699		699		960		960	
Merit Increases						1,569		1,569	
Vacation Sick Leave Charges	•	<u> </u>	1,227	1,227			1,308	1,308	
	1.3015	123,349	1,227	124,576	1,4484	131,782	1,308	133,090	
			· .						
1000009500 Immunology									
Faculty Salaries	1.5819	350,236		350,236	2.8657	373,637		373,637	
Classified Salaries	1.7920	125,263		125,263	1.7804	121,857		121,857	
Longevity Costs		4,572	• .	4,572		4,527		4,527	
Ment Increases						3,405		3,405	
Vacation Sick Leave Charges			4,755	4,755			4,990	4,990	
	3.3739	480,071	4,755	484,826	4.6461	503,426	4,990	508,416	
1000009700 Internal Medicine	.*								
Faculty Salaries	17:3727	4,161,290		4,161,290	18.4250	4,176,050		4,176,050	
Admin & Prof Salaries	1.6451	370,698		370,698	0.6000	96,754	# 1. S.	96,754	
Classified Salaries	3.9078	445,068		445,068	9.7219	745,664	•	745,664	
Longevity Costs		14,609		14,609					
Merit Increases		21,119		21,119		25,107	•	25,107	
Vacation Sick Leave Charges			49,982	49,982			50,436	50,436	
	22.9256	5,012,784	49,982	5,062,766	28.7469	5,043,575	50,436	5,094,011	

EDUCATIONAL AND GENERAL FUNDS

		FY	17			FY1	FY18			
	FTE	Salaries & Wages	Other Expenses	Total	FTE	Salaries & Wages	Other Expenses	Total		
1000009800 Epidemiology					,					
Classified Salaries	0.9602	49,892		49,892	0.8439	49,847		49,847		
Longevity Costs		510		510						
Merit Increases		1,497		1,497		1,542	•	1,542		
Vacation Sick Leave Charges			514	514			514	514		
	0.9602	51,899	514	52,413	0.8439	51,389	514	51,903		
1000009900 Medical Education										
Faculty Salaries	1.1544	202,700		202,700	1.0461	202,700		202,700		
Vacation Sick Leave Charges			2,027	2,027			2,027	2,027		
	1.1544	202,700	2,027	204,727	1.0461	202,700	2,027	204,727		
1000010300 Introduction To Clinical Me	dicine I - Ethics									
Faculty Salaries	0.1602	31,906		31,906	0.1555	31,906		31,906		
Classified Salaries	0.9084	52,816		52,816	0.9075	52,816		52,816		
Longevity Costs		3,827		3,827						
Vacation Sick Leave Charges			847	847			847	847		
	1.0686	88,549	847	89,396	1.0630	84,722	847	85,569		
1000010400 MStp Departmental Operat	ing Expenses									
Classified Salaries	2.0026	128,171		128,171	2.0000	128,171		128,171		
Longevity Costs		3,360		3,360		3,360		3,360		
Vacation Sick Leave Charges	***		1,282	1,282			1,282	1,282		
	2.0026	131,531	1,282	132,813	2.0000	131,531	1,282	132,813		

EDUCATIONAL AND GENERAL FUNDS

·	FY17				FY18			
· —	FTE	Salaries & Wages	Other Expenses	Total	FTE	Salaries & Wages	Other Expenses	Total
1000010600 Microbiology					•			
Faculty Salaries	2.1542	429,297		429,297	3.1109	489,297		489,297
Classified Salaries	4.0433	251,136		251,136	3.9768	252,058		252,058
Longevity Costs		4,080		4,080		4,080		4,080
Merit Increases		8,409		8,409		7,486		7,486
Vacation Sick Leave Charges			6,888	6,888	· .		7,489	7,489
	6.1975	692,922	6,888	699,810	7.0877	752,921	7,489	760,410
1000010800 Department of Clinical Sciences								
Faculty Salaries	7.3661	1,012,450		1,012,450	6.9540°	1,020,856		1,020,856
Admin & Prof Salaries	0.4197	45,536		45,536	0.6217	74,360		74,360
Classified Salaries	7.6002	542,538		542,538	12.3000	831,449		831,449
Longevity Costs		14,580	•	14,580		16,191		16,191
Vacation Sick Leave Charges	• .		16,006	16,006		· · · · · · · · · · · · · · · · · · ·	19,267	19,267
	15.3860	1,615,104	16,006	1,631,110	19.8757	1,942,856	19,267	1,962,123
					ž.			
1000010900 Molecular Biology								. *
Faculty Salaries	7.7767	1,049,212		1,049,212	-			
Classified Salaries	3.3442	226,161	÷	226,161		-		
Longevity Costs		6,371		6,371	·			· ·
Vacation Sick Leave Charges			12,754	12,754			· · ·	
	11.1209	1,281,744	12,754	1,294,498				

EDUCATIONAL AND GENERAL FUNDS

_		FY	17			FY1	18	
	FTE	Salaries & Wages	Other Expenses	Total	FTE	Salaries & Wages	Other Expenses	Total
1000011000 Neurology								
Faculty Salaries	7.2125	1,378,048		1,378,048	7.1224	1,378,048		1,378,048
Classified Salaries	2.0470	100,464		100,464	2.0350	100,463		100,463
Longevity Costs		816		816		559		559
Vacation Sick Leave Charges		·	14,785	14,785		<u> </u>	14,786	14,786
=	9.2595	1,479,328	14,785	1,494,113	9,1574	1,479,070	14,786	1,493,856
1000011100 Neurological Surgery				•			·	
Faculty Salaries	1.9721	320,056		320,056	1.9655	320,056		320,056
Classified Salaries	0.2178	12,379		12,379	0.2524	12,379		12,379
Longevity Costs						667		667
Vacation Sick Leave Charges			3,325	3,325			3,325	3,325
=	2.1899	332,435	3,325	335,760	2.2179	333,102	3,325	336,427
1000011200 Obstetrics and Gynecology								
Faculty Salaries	0.1849	72,899		72,899	0.1801	72,899		72,899
Vacation Sick Leave Charges			729	729			729	729
=	0.1849	72,899	729	73,628	0.1801	72,899	729	73,628
1000011900 Ophthalmology				•				
Faculty Salaries	0.7803	139,569		139,569	0.7754	139,569		139,569
Classified Salaries	0.0983	3,672		3,672	0.1004	3,671		3,671
Longevity Costs		169		169		169		169
Vacation Sick Leave Charges			1,432	1,432			1,433	1,433
	0.8786	143,410	1,432	144,842	0.8758	143,409	1,433	144,842

EDUCATIONAL AND GENERAL FUNDS

	FY17			FY18				
	FTE	Salaries & Wages	Other Expenses	Total	FTE	Salaries & Wages	Other Expenses	Total
1000012000 Orthopaedic Surgery								
Faculty Salaries	1.0994	365,947		365,947	0.9978	365,947		365,947
Vacation Sick Leave Charges			3,660	3,660	-		3,660	3,660
	1.0994	365,947	3,660	369,607	0.9978	365,947	3,660	369,607
	· ·							
1000012100 Otolaryngology								
Faculty Salaries	0.1633	62,064		62,064	0.1633	39,985		39,985
Admin & Prof Salaries	0.3284	52,485		52,485	0.3788	51,210	• ·	51,210
Classified Salaries	1.6059	66,267		66,267	1.9054	106,680		106,680
Longevity Costs		2,820		2,820		2,576		2,576
Merit Increases		17,059		17,059				*.
Vacation Sick Leave Charges			1,979	1,979			1,979	1,979
	2.0976	200,695	1,979	202,674	2.4475	200,451	1,979	202,430
					,			
1000012200 Pathology								
Faculty Salaries	4.1177	646,177	. •	646,177	4.0112	646,216		646,216
Classified Salaries	5.4896	211,491		211,491	5.4555	216,775		216,775
Longevity Costs	· .	7,294		7,294	·	6,563		6,563
Merit Increases		5,323		5,323				
Vacation Sick Leave Charges			8,630	8,630			8,630	8,630
	9.6073	870,285	8,630	878,915	9.4667	869,554	8,630	878,184
	* * * * * * * * * * * * * * * * * * * *							•
1000012300 Pediatrics			5				•	
Faculty Salaries	0.6108	266,024		266,024	0.5892	190,523		190,523
Admin & Prof Salaries	0.3693	72,624		72,624	0.3000	61,380		61,380
Classified Salaries	5.1507	346,829		346,829	5.1750	421,715		421,715
Longevity Costs		4,348		4,348		4,416		4,416
Vacation Sick Leave Charges			6,855	6,855	<u>. </u>		6,736	6,736
	6.1308	689,825	6,855	696,680	6.0642	678,034	6,736	684,770

EDUCATIONAL AND GENERAL FUNDS

		FY'	17			FY1	8	
	FTE _	Salaries & Wages	Other Expenses	Total	FTE	Salaries & Wages	Other Expenses	Total
1000012700 Pharmacology								
Faculty Salaries	2.7763	388,085		388,085	2.5223	353,827		353,827
Classified Salaries	3.0411	161,839		161,839	3.1333	161,838		161,838
Longevity Costs		2,481		2,481		2,023		2,023
Vacation Sick Leave Charges			5,499	5,499			5,157	5,157
	5.8174	552,405	5,499	557,904	5.6556	517,688	5,157	522,845
1000012800 Physical Medicine and Reha	abilitation					;		
Faculty Salaries	0.4137	86,419		86,419	0.4062	86,419		86,419
Classified Salaries	4.7128	236,504		236,504	4.7334	236,503		236,503
Longevity Costs		6,256		6,256		6,257		6,257
Merit Increases		7,000		7,000		7,000		7,000
Vacation Sick Leave Charges			3,299	3,299			3,300	3,300
	5.1265	336,179	3,299	339,478	5.1396	336,179	3,300	339,479
1000012900 Physiology				•				
Faculty Salaries	1.9944	398,059	•	398,059	2.1139	392,060		392,060
Classified Salaries	3.3795	199,176		199,176	3.0856	205,175		205,175
Longevity Costs		3,121		3,121		2,640		2,640
Vacation Sick Leave Charges			5,973	5,973		<u></u>	5,973	5,973
	5.3739	600,356	5,973	606,329	5.1995	599,875	5,973	605,848

EDUCATIONAL AND GENERAL FUNDS

		FY [,]	17		FY18			
	FTE	Salaries & Wages	Other Expenses	Total	FTE	Salaries & Wages	Other Expenses	Total
1000013000 Physiology - Endocrinology a	nd Human Reprodu	ection						
Faculty Salaries	0.0279	8,000		8,000	0.0274	8,000	* .	8,000
Classified Salaries	0.1907	9,750		9,750	0.1901	9,741		9,741
Longevity Costs	. · · ·	384		384	•		. · ·	
Merit Increases		292		292		302		302
Vacation Sick Leave Charges		<u> </u>	181	181			181	181
	0.2186	18,426	181	18,607	0.2175	18,043	181	18,224
1000013100 Plastic Surgery						•		, e de la companya d
Faculty Salaries	0:0108	8,132		8,132	0.0105	8,132		8,132
Classified Salaries	0.5590	24,720		24,720	0.5604	24,720		24,720
Longevity Costs		135		135		135		135
Vacation Sick Leave Charges		<u> </u>	329	329			329	329
	0.5698	32,987	329	33,316	0.5709	32,987	329	33,316
1000013200 Medical Neurobiology Course	r ^t	•						
Faculty Salaries	0.0997	18,000		18,000	0.0939	18,000		18,000
Classified Salaries	0.6010	27,113		27,113	0.5982	27,112		27,112
Longevity Costs		296		296		288		288
Vacation Sick Leave Charges			451	451		·	452	452
	0.7007	45,409	451	45,860	0.6921	45,400	452	45,852

EDUCATIONAL AND GENERAL FUNDS

·		FY17				FY18			
· -	FTE	Salaries & Wages	Other Expenses	Total	FTE	Salaries & Wages	Other Expenses	Total	
1000013300 Psychiatry			•	•					
Faculty Salaries	7.0079	1,483,873		1,483,873	7.1639	1,483,873		1,483,873	
Admin & Prof Salaries	0.0504	8,087		8,087					
Classified Salaries	19.4126	1,009,333		1,009,333	19.9178	1,016,475		1,016,475	
Longevity Costs		11,914		11,914		15,218		15,218	
Merit Increases		29,549	•	29,549		30,494		30,494	
Vacation Sick Leave Charges			25,309	25,309			25,309	25,309	
=	26.4709	2,542,756	25,309	2,568,065	27.0817	2,546,060	25,309	2,571,369	
1000013700 Surgery	·	•							
Faculty Salaries	1.2763	408,241		408,241	0.7243	408,241		408,241	
Classified Salaries	4.8373	256,753		256,753	5.3742	256,754		256,754	
Longevity Costs		1,628		1,628		900		900	
Vacation Sick Leave Charges			6,650	6,650			6,649	6,649	
=	6.1136	666,622	6,650	673,272	6.0985	665,895	6,649	672,544	
1000013800 Cardio Thoracic Surgery									
Faculty Salaries	0.0769	38,611		38,611	0.0769	38,611	,	38,611	
Classified Salaries	1.2307	97,937	4	97,937	. 1.1874	99,216		99,216	
Longevity Costs		960		960		1,908		1,908	
Vacation Sick Leave Charges			1,365	1,365			1,378	1,378	
	1.3076	137,508	1,365	138,873	1.2643	139,735	1,378	141,113	

EDUCATIONAL AND GENERAL FUNDS

	·	FY	17	· · · · · · · · · · · · · · · · · · ·		FY	FY18			
	FTE	Salaries & Wages	Other Expenses	Total	FTE	Salaries & Wages	Other Expenses	Total		
	•						•	· .		
1000013900 Urology				-						
Faculty Salaries	0.6779	235,256		235,256	0.6765	235,256		235,256		
Admin & Prof Salaries	0.0652	7,507	e e e	7,507	0.0623	7,507		7,507		
Longevity Costs		78		78		75		75		
Vacation Sick Leave Charges		<u> </u>	2,428	2,428	ş *		2,428	2,428		
	0.7431	242,841	2,428	245,269	0.7388	242,838	2,428	245,266		
		•								
1000014000 Simmons Comprehensive	Cancer Center	•								
Faculty Salaries	1.1652	258,500		258,500	1.4669	258,500		258,500		
Admin & Prof Salaries	1.6572	257,763		257,763	1.6026	254,751		254,751		
Classified Salaries	4.2639	236,238		236,238	3.5687	239,250	:	239,250		
Longevity Costs		8,370		8,370		8,370		8,370		
Vacation Sick Leave Charges	<u> </u>	<u> </u>	7,525	7,525			7,526	7,526		
	7.0863	760,871	7,525	768,396	6.6382	760,871	7,526	768,397		
		:								
1000014100 Office of Undergraduate M	ledical Education	$\{x_{i,j},\dots,x_{i,j}\} = \{x_{i,j},\dots,x_{i,j}\}$			•		-			
Faculty Salaries	1.6400	171,734		171,734	1.9968	261,300		261,300		
Classified Salaries	14.2926	694,710	•	694,710	12.4084	643,558		643,558		
Longevity Costs		18,624		18,624		16,704	* -	16,704		
Merit Increases	•	18,876		18,876						
Vacation Sick Leave Charges			8,853	8,853		·	9,049	9,049		
	15.9326	903,944	8,853	912,797	14.4052	921,562	9,049	930,611		

EDUCATIONAL AND GENERAL FUNDS

		FY1	7			FY1	8	
	FTE	Salaries & Wages	Other Expenses	Total	FTE	Salaries & Wages	Other Expenses	Total
1000014200 Eugene Mcdermott-Human	Growth and Develop	oment						
Faculty Salaries	0.6500	65,000		65,000	0.6373	65,000		65,000
Classified Salaries					0.4358	24,278		24,278
Longevity Costs						224		224
Merit Increases				•		722		722
Vacation Sick Leave Charges			650	650			900	900
	0.6500	65,000	650	65,650	1.0731	90,224	900	91,124
1000014300 Intra-School Departmental (Operating Expenses	•						
Admin & Prof Salaries	0.5740	113,430		113,430	0.6068	135,264	•	135,264
Classified Salaries	9.7738	208,027		208,027	1.6800	33,053		33,053
Wages Cost	6.3000	188,443		188,443				
Vacation Sick Leave Charges		·	5,100	5,100	<u>.</u>		1,683	1,683
	16.6478	509,900	5,100	515,000	2.2868	168,317	1,683	170,000
1000014400 Green Comprehensive Cen	ter						-	
Faculty Salaries	1.2968	161,627		161,627	1,1597	164,730		164,730
Classified Salaries	3.9366	199,899		199,899	3.4880	193,672		193,672
Longevity Costs		900		900		1,812		1,812
Merit Increases						3,123	•	3,123
Vacation Sick Leave Charges			3,615	3,615			3,616	3,616
	5.2334	362,426	3,615	366,041	4.6477	363,337	3,616	366,953
1000014600 Unallocated Accounts						•		
Classified Salaries	7.3210	258,275		258,275	5.0000	315,673		315,673
Vacation Sick Leave Charges			2,583	2,583			3,160	3,160
	7.3210	258,275	2,583	260,858	5.0000	315,673	3,160	318,833

EDUCATIONAL AND GENERAL FUNDS

		FY.17				FY1	18	
	_ FTE	Salaries & Wages	Other Expenses	Total	FTE	Salaries & Wages	Other Expenses	Total
1000038400 Public Education			v ·	• • • • • • • • • • • • • • • • • • • •			• • • • • • • • • • • • • • • • • • •	
Classified Salaries					1.0000	42,000		42,000
Merit Increases					1.0	1,260		1,260
Vacation Sick Leave Charges				·			433	433
					1.0000	43,260	433	43,693
1000049200 Graduate Medical Education	-Formula Funding-J	ohnston						
Faculty Salaries	1.5341	453,080		453,080	1.3800	453,080		453,080
Vacation Sick Leave Charges			4,531	4,531		· · · · · · · · · · · · · · · · · · ·	4,531	4,531
	1.5341	453,080	4,531	457,611	1.3800	453,080	4,531	457,611
						**		
1000049300 Graduate Medical Education	-Formula Funding-F	Ring						
Faculty Salaries	0.0593	19,280		19,280	0.0551	19,280		19,280
Vacation Sick Leave Charges		<u>.</u> *	193	193			193	193
	0.0593	19,280	193	19,473	0.0551	19,280	193	19,473
		· · · · · · · · · · · · · · · · · · ·						
1000049400 Graduate Medical Education	-Formula Funding-E	sergstresser						*
Faculty Salaries	0.4882	120,500		120,500	0.2787	120,500		120,500
Vacation Sick Leave Charges			1,205	1,205			1,205	1,205
	0.4882	120,500	1,205	121,705	0.2787	120,500	1,205	121,705
		•						
1000049500 Graduate Medical Education	-Formula Funding-D	Oobbie						
Faculty Salaries	0.7891	144,600		144,600	0.7583	144,600		144,600
Vacation Sick Leave Charges			1,446	1,446		· · ·	1,446	1,446
	0.7891	144,600	1,446	146,046	0.7583	144,600	1,446	146,046

EDUCATIONAL AND GENERAL FUNDS

		FY1	17			FY1	8	
	FTE	Salaries & Wages	Other Expenses	Total	FTE	Salaries & Wages	Other Expenses	Total
1000049600 Graduate Medical Educati	on-Formula Funding-F	Fitz						
Faculty Salaries	5.6072	1,378,519		1,378,519	5.6488	1,378,600		1,378,600
Vacation Sick Leave Charges			13,786	13,786			13,786	13,786
	5.6072	1,378,519	13,786	1,392,305	5.6488	1,378,600	13,786	1,392,386
1000049700 Graduate Medical Educati	on-Formula Funding-S	Samson						
Faculty Salaries	0.3489	72,300		72,300	0.3325	72,300		72,300
Vacation Sick Leave Charges			723	723			723	723
•	0.3489	72,300	723	73,023	0.3325	72,300	723	73,023
1000049800 Graduate Medical Educati	on-Formula Funding-C	Cannon						
Faculty Salaries	1.3153	241,000		241,000	1.3917	241,000		241,000
Vacation Sick Leave Charges			2,410	2,410			2,410	2,410
	1.3153	241,000	2,410	243,410	1.3917	241,000	2,410	243,410
1000049900 Graduate Medical Educati	-							
Faculty Salaries	2.0239	366,319	• .	366,319	1.9982	366,320		366,320
Vacation Sick Leave Charges		200 040	3,664	3,664	4 0000	200 200	3,663	3,663
	2.0239	366,319	3,664	369,983	1.9982	366,320	3,663	369,983
1000050000 Graduate Medical Educati	on-Formula Funding-F	Roland						
Faculty Salaries	0.2786	106,039		106,039	0.2786	106,039		106,039
Vacation Sick Leave Charges			1,061	1,061			1,061	1,061
	0.2786	106,039	1,061	107,100	0.2786	106,039	1,061	107,100

EDUCATIONAL AND GENERAL FUNDS

_		FY17				FY1	8	130,139 1,302 131,441		
	FTE	Salaries & Wages	Other Expenses	Total	FTE	Salaries & Wages	Other Expenses	Total		
								,		
1000050100 Graduate Medical Education-F	omula Funding-M	Acculiey								
Faculty Salaries	1.0414	130,139		130,139	1.0335	130,139		130,139		
Vacation Sick Leave Charges			1,302	1,302			1,302	1,302		
	1.0414	130,139	1,302	131,441	1.0335	130,139	1,302	131,441		
			•					• .		
1000050200 Graduate Medical Education-F	Formula Funding-F	riedberg	. :							
Faculty Salaries	0.9254	212,080		212,080	0.8970	212,080		212,080		
Vacation Sick Leave Charges	<u> </u>	The state of the s	2,121	2,121	·		2,121	2,121		
	0.9254	212,080	2,121	214,201	0.8970	212,080	2,121	214,201		
1000050300 Graduate Medical Education-F	Formula Funding-L	ister								
Faculty Salaries	3.9562	886,880	•	886,880	3.8953	886,880		886,880		
Vacation Sick Leave Charges	<u> </u>		8,869	8,869		<u> </u>	8,869	8,869		
and the second s	3.9562	886,880	8,869	895,749	3.8953	886,880	8,869	895,749		
	-						* *			
1000050400 Graduate Medical Education-F	Formula Funding-K	owalske								
Faculty Salaries	0.7698	134,960	•	134,960	0.7527	134,960		134,960		
Vacation Sick Leave Charges			1,350	1,350		· .	1,350	1,350		
	0.7698	134,960	1,350	136,310	0.7527	134,960	1,350	136,310		
							• ,			
1000050500 Graduate Medical Education-F	ormula Funding-R	ohrich								
Faculty Salaries	0.2523	149,419		149,419	0.2390	149,419		149,419		
Vacation Sick Leave Charges			1,495	1,495	<u>. </u>	<u> </u>	1,495	1,495		
	0.2523	149,419	1,495	150,914	0.2390	149,419	1,495	150,914		

EDUCATIONAL AND GENERAL FUNDS

		FY	17			FY1	8	
	FTE	Salaries & Wages	Other Expenses	Total	FTE	Salaries & Wages	Other Expenses	Total
1000050600 Graduate Medical Education-	Formula Funding-N	Nestler						
Faculty Salaries	1.5731	313,300		313,300	1.4062	313,300		313,300
Vacation Sick Leave Charges			3,133	3,133			3,133	3,133
	1.5731	313,300	3,133	316,433	1.4062	313,300	3,133	316,433
1000050700 Graduate Medical Education-	Formula Funding-F	Parkey						·
Faculty Salaries	2.2361	327,760		327,760	2.2225	327,760		327,760
Vacation Sick Leave Charges			3,278	3,278			3,278	3,278
	2.2361	327,760	3,278	331,038	2.2225	327,760	3,278	331,038
1000050800 Graduate Medical Education-	Formula Funding-F	Rege		•				
Faculty Salaries	1.2522	419,339		419,339	1.2555	419,339		419,339
Vacation Sick Leave Charges			4,194	4,194		<u> </u>	4,194	4,194
	1.2522	419,339	4,194	423,533	1.2555	419,339	4,194	423,533
1000050900 Graduate Medical Education-	Formula Funding-f	Roehrborn						
Faculty Salaries	0.2778	96,400		96,400	0.2685	96,400		96,400
Vacation Sick Leave Charges			964	964			964	964
	0.2778	96,400	964	97,364	0.2685	96,400	964	97,364

EDUCATIONAL AND GENERAL FUNDS

		FY17				FY1	8	·
	FTE	Salaries & Wages	Other Expenses	Total	FTE	Salaries & Wages	Other Expenses	Total
1000051000 Graduate Medical Education	-Formula Funding-C	Orthopaedic Surgery				•		
Faculty Salaries	0.2626	168,700		168,700	0.2670	168,700		168,700
Vacation Sick Leave Charges			1,687	1,687		· · · · · · · · · · · · · · · · · · ·	1,687	1,687
	0.2626	168,700	1,687	170,387	0.2670	168,700	1,687	170,387
					2			* *
1000051100 Graduate Medical Education	-Formula Funding-R	Radiation Oncology			-			
Faculty Salaries	0.2791	57,840		57,840	0.2700	57,840		57,840
Vacation Sick Leave Charges			578	578	· · · · · · · · · · · · · · · · · · ·		578	578
	0.2791	57,840	578	58,418	0.2700	57,840	578	58,418
	w.		- '		٠			
1000051700 Unallocated Accounts - Gme		-		N. 1		1		
Faculty Salaries	8.6998	1,776,942		1,776,942	2.1604	394,245	•	394,245
Vacation Sick Leave Charges			17,769	17,769		<u> </u>	3,943	3,943
	8.6998	1,776,942	17,769	1,794,711	2.1604	394,245	3,943	398,188
1000057100 Internal Medicine- Support Fe	or Ethan Halm	•						
Faculty Salaries	* **				1.0000	150,000		150,000
Vacation Sick Leave Charges	<u> </u>						1,500	1,500
					1.0000	150,000	1,500	151,500
			•					
1000062700 Medical Student Research S	upport	•					** .	*
Classified Salaries	12.0435	104,514		104,514	1.9791	107,597		107,597
Longevity Costs		240		240		240		240
Wages Cost	8.3095	249,286	# -	249,286	18.5000	246,200		246,200
Merit Increases		1,573		1,573		1,576		1,576
Vacation Sick Leave Charges			3,554	3,554			3,554	3,554
	20.3530	355,613	3,554	359,167	20,4791	355,613	3,554	359,167

EDUCATIONAL AND GENERAL FUNDS

_		FY:	17			FY1	18	
, -	FTE	Salaries & Wages	Other Expenses	Total	FTE	Salaries & Wages	Other Expenses	Total
1000063000 GME-Affiliates								
Restricted Costs			2,417,869	2,417,869			209,651	209,651
			2,417,869	2,417,869			209,651	209,651
1000063100 Support for Qing Zhong								
Faculty Salaries	0.5262	92,660		92,660	0.3750	60,051		60,051
Classified Salaries	0.9432	45,000		45,000	0.8079	38,934		38,934
Longevity Costs		240		240				
Vacation Sick Leave Charges			1,377	1,377			989	989
	1.4694	137,900	1,377	139,277	1.1829	98,985	989	99,974
1000063800 Psychology Program Support							•	
Classified Salaries					3.5728	144,117		144,117
Vacation Sick Leave Charges							1,442	1,442
=					3.5728	144,117	1,442	145,559
1000063900 Student Mental Health Suppor	•							
Faculty Salaries	1.8538	170,271		170,271	1.0089	170,271		170,271
Classified Salaries	4.4887	223,033		223,033	4.3324	207,462		207,462
Longevity Costs		3,240	,	3,240		3,240		3,240
Wages Cost		3,2 13		-,	0.5155	23,000		23,000
Merit Increases		3,151		3,151	3.3 100	6,362		6,362
Vacation Sick Leave Charges		5,101	3,965	3,965		0,302	4,071	4,071
	6.3425	399,695	3,965	403,660	5.8568	410,335	4,071	414,406

EDUCATIONAL AND GENERAL FUNDS

		FY1	17		FY18				
	FTE	Salaries & Wages	Other Expenses	Total	FTE	Salaries & Wages	Other Expenses	Total	
1000064200 Martinez Commitment						÷			
Faculty Salaries	0.9948	49,289		49,289	1.0134	56,650	-	56.650	
Classified Salaries	0.7253	17,483		17,483	0.7055	17,269		17,269	
Longevity Costs	5.7.244	71		71	0000	73		73	
Vacation Sick Leave Charges			668	668		, ,	745	745	
	1.7201	66,843	668	67,511	1.7189	73,992	745	74,737	
1000065500 Emergency Medicine - Med	lical School Funds								
Faculty Salaries	0.1102	30,204		30,204	0.0721	30,204	•	30,204	
Admin & Prof Salaries				23,231	0,2869	38,727		38,727	
Classified Salaries	4.1990	262,597		262,597	3.8384	223,872	·	223,872	
Longevity Costs		2,745		2,745	0.000 (2,174		2,174	
Vacation Sick Leave Charges		2,140	2,929	2,929		2,174	2,928	2,928	
Table of the court of the ges	4.3092	295,546	2,929	298,475	4,1974	294,977	2,928	297,905	
•									
1000065600 Emergency Medicine-Grad	uate Medical Educati	on Funds						-	
Faculty Salaries	1.1978	303,660		303,660	1.1888	303,660		303,660	
Vacation Sick Leave Charges			3,037	3,037			3,037	3,037	
	1.1978	303,660	3,037	306,697	1.1888	303,660	3,037	306,697	
		• .							
1000066200 Neurology Clinical Research	h Center From Medic	al School							
Classified Salaries	4.9295	319,945		319,945	5.2679	401,822		401,822	
Longevity Costs	•	5,634		5,634		7,368		7,368	
Vacation Sick Leave Charges	· · · · · · · · · · · · · · · · · · ·		3,200	3,200			4,019	4,019	
	4.9295	325,579	3,200	328,779	5.2679	409,190	4,019	413,209	

EDUCATIONAL AND GENERAL FUNDS

		FY	17			FY	18	
	FTE	Salaries & Wages	Other Expenses	Total	FTE	Salaries & Wages	Other Expenses	Total
1000066900 Salary for Translational Pil	ot Awards - Med Scho	ool funds						
Faculty Salaries	0.7935	109,101		109,101	0.2923	101,601		101,601
Classified Salaries					0.1500	7,501		7,501
Vacation Sick Leave Charges			1,091	1,091			1,090	1,090
	0.7935	109,101	1,091	110,192	0.4423	109,102	1,090	110,192
1000070200 Ram Mani commitment fro	m MedSch							
Faculty Salaries	0.6928	82,507		82,507	0.6876	82,507		82,507
Classified Salaries	3.2885	136,241		136,241	3.2202	136,173		136,173
Longevity Costs		480		480		240		240
Merit Increases		4,024		4,024		4,092		4,092
Vacation Sick Leave Charges			2,228	2,228			2,228	2,228
	3.9813	223,252	2,228	225,480	3.9078	223,012	2,228	225,240
1000080100 DOCS Award-Dr. McFadde	en - SMS Fund							
Faculty Salaries	0.4094	163,000		163,000	0.5000	85,000		85,000
Classified Salaries	0.3642	33,025		33,025	0.5233	34,015		34,015
Longevity Costs		480		480				
Merit Increases				,		1,985		1,985
Vacation Sick Leave Charges			1,960	1,960			1,210 _	1,210
	0.7736	196,505	1,960	198,465	1.0233	121,000	1,210	122,210
1000080700 DOCS award - Dr. Engelki	ng - SMS funds				-			
Faculty Salaries			•		0.2322	43,901		43,901
Classified Salaries					1.1750	34,504		34,504
Merit Increases						2,000		2,000
Vacation Sick Leave Charges							804	804
					1.4072	80,405	804	81,209

EDUCATIONAL AND GENERAL FUNDS

		FY17				. <u>FY</u> 1	FY18		
	FTE	Salaries & Wages	Other Expenses	Total	FTE	Salaries & Wages	Other Expenses	Total	
1000080800 Academic Planning & Assess	sment - Med School	I Allocation					• .		
Classified Salaries	1.8832	92,700		92,700	2.0000	119,000	• •	119,000	
Longevity Costs		240		240		480		480	
Merit Increases				•		3,570	•	3,570	
Vacation Sick Leave Charges			927	927			1,226	1,226	
	1.8832	92,940	927	93,867	2.0000	123,050	1,226	124,276	
1000082400 Support for Hesham Sadek						•			
Faculty Salaries		•			0.6105	33,335		33,335	
Vacation Sick Leave Charges					0.0103	,305 ,305	333	333	
vacation sick Leave Charges		*	·	<u>·</u>	0.6105	33,335	333	33,668	
							-		
1000083000 Dr. Daniela Nicastro			•						
Faculty Salaries					0.4987	75,000		75,000	
Vacation Sick Leave Charges			and the second second				750	750	
	· ·				0.4987	75,000	750	75,750	
1000083100 Andreas Doncic									
Faculty Salaries					1.0000	113,300	* .	113,300	
Vacation Sick Leave Charges							1,133	1,133	
					1.0000	113,300	1,133	114,433	
1000083400 Molecular Genetics - Dr. Jose	eph Goldstein		,		•				
Faculty Salaries	2.0082	253,569		253,569	2.0269	255,609		255,609	
Classified Salaries	2.6108	135,895		135,895	2.9498	133,855		133,855	
Longevity Costs		1,954		1,954	•	2,044		2,044	
Vacation Sick Leave Charges			3,895	3,895			3,895	3,895	
	4.6190	391,418	3,895	395,313	4.9767	391,508	3,895	395,403	

EDUCATIONAL AND GENERAL FUNDS

·		FY	17			FY.	18	
	FTE	Salaries & Wages	Other Expenses	Total	FTE	Salaries & Wages	Other Expenses	Total
1000083600 Medical Education - QSOE								
Faculty Salaries					0.2969	58,610		58,610
Admin & Prof Salaries					0.4039	92,250		92,250
Classified Salaries					5.0000	248,332	± .	248,332
Longevity Costs			·			2,160		2,160
Vacation Sick Leave Charges			·.				3,992	3,992
					5.7008	401,352	3,992	405,344
1000083800 CLIA NGS LABORATORY								
Faculty Salaries					0.2000	64,160		64,160
Classified Salaries					3.2333	201,627		201,627
Longevity Costs						1,456		1,456
Merit Increases	•					5,871		5,871
Vacation Sick Leave Charges			·				2,718	2,718
					3.4333	273,114	2,718	275,832
1000084200 Support for Dr. John Kwon -C	Clinical/Translations	al Core for UTSW IB	D - SMS					
Classified Salaries					1.0000	74,622		74,622
Merit Increases						6,679		6,679
Vacation Sick Leave Charges							813	813
					1.0000	81,301	813	82,114
1000084500 Medical School - Dept of Biol	informatics							
Faculty Salaries	0.4594	92,700		92,700	1.0028	102,700		102,700
Vacation Sick Leave Charges			927	927			1,027	1,027
	0.4594	92,700	927	93,627	1.0028	102,700	1,027	103,727
								·

EDUCATIONAL AND GENERAL FUNDS

·	· · · · · · · · · · · · · · · · · · ·	FY	17		<u> </u>	FY	18	
· -	FTE	Salaries & Wages	Other Expenses	Total	FTE	Salaries & Wages	Other Expenses	Total
4000047005) # 17 5: #5							:	. *
1000084700 Education IT ¿ Dipti Ranganat								
Classified Salaries	1.0430	93,000		93,000	1.0269	93,400		93,400
Longevity Costs						240		240
Vacation Sick Leave Charges			930	930	<u> </u>	· <u>· ·</u>	934	934
_	1.0430	93,000	930	93,930	1.0269	93,640	934	94,574
						• .	4.	
1000084800 Medical School - Retention Pa	ckage - Dr. Ondin	e Cleaver PhD						
Classified Salaries		•			0.8000	47,900		47,900
Vacation Sick Leave Charges							479	479
					0.8000	47,900	479	48,379
1000085000 SMS - Lenkinski Start-up					• .			1.0
Classified Salaries					1.0000	69,711		69,711
Merit Increases						1,359		1,359
Vacation Sick Leave Charges	•					,,,,,,	711	711
- Leave Orlanges	<u>·</u>				1.0000	71,070	711	71,781

1000086500 GME Admin State Allocation							•	
						400 740		400 700
Admin & Prof Salaries					1.0000	160,700		160,700
Classified Salaries			•	*	6.0000	324,890		324,890
Longevity Costs				•		7,200	·	7,200
Vacation Sick Leave Charges	 .				<u> </u>		4,856	4,856
					7.0000	492,790	4,856	497,646

EDUCATIONAL AND GENERAL FUNDS

		FY17			FY1	8	
	FTE	Salaries & Wages Other Expenses	Total	FTE	Salaries & Wages	Other Expenses	Total
1000087100 Biophysics - Med School							
Faculty Salaries			•	0.5435	75,000		75,000
Vacation Sick Leave Charges						750	750
·				0.5435	75,000	750	75,750
4000007000 OTADO 4 designation 6-	Mad O-b						•
1000087200 STARS Admin allocation fro	m Med Sch			4 0000	44 007		44 007
Wages Cost			•	1.0000	41,897		41,897
Vacation Sick Leave Charges			-	4 0000	41 907	419	419
				1.0000	41,897	419	42,316
1000088400 Med School Administration	- Dean's Office GM	E Funds					
Admin & Prof Salaries				0.1302	33,000		33,000
Classified Salaries	-			0.0506	4,203		4,203
Longevity Costs					320		320
Vacation Sick Leave Charges						373	373
·				0.1808	37,523	373	37,896
				•	•		
1000088500 International Affairs - GME I	Funds						
Classified Salaries			•	0.8835	38,568	•	38,568
Vacation Sick Leave Charges						386	386
				0.8835	38,568	386	38,954

EDUCATIONAL AND GENERAL FUNDS

•		FY17	· · ·	FY18					
	FTE	Salaries & Wages Other Expenses	Total	FTE	Salaries & Wages	Other Expenses	Total		
1000088600 Library GME Funds			·						
Admin & Prof Salaries				2.0000	249,299	•	249,299		
Classified Salaries				3.6440	250,701		250,701		
Longevity Costs		14			8,026		8,026		
Vacation Sick Leave Charges						5,000	5,000		
				5.6440	508,026	5,000	513,026		
4									
1000088700 GME- Academic Information Classified Salaries	Systems Support			4.2423	260,393		260,393		
Longevity Costs					5,040		5,040		
Vacation Sick Leave Charges		. <u></u>				2,604	2,604		
				4.2423	265,433	2,604	268,037		
1000088800 Academic Affrs & Provost Ad	min -Provost Office	GME Funds		and the second					
Admin & Prof Salaries				0.0562	23,019	1 - 1 - 1 - 1 - 1 - 1 - 1 - 1 - 1 - 1 -	23,019		
Longevity Costs					100	1 · · · · · ·	100		
Vacation Sick Leave Charges	·					231	231		
			·	0.0562	23,119	231	23,350		

EDUCATIONAL AND GENERAL FUNDS

		FY1	7		FY18					
	FTE	Salaries & Wages	Other Expenses	Total	FTE	Salaries & Wages	Other Expenses	Total		
SubTot Faculty Salaries	131.2776	25,732,259		25,732,259	122.3476	23,882,524		23,882,524		
SubTot Admin & Prof Salaries	5.3023	946,921		946,921	8.8054	1,356,364		1,356,364		
SubTot Classified Salaries	180.8649	8,992,877		8,992,877	196.2535	11,102,487		11,102,487		
SubTot Longevity Costs		159,839		159,839		158,215	•	158,215		
SubTot Wages Cost	14.6811	439,878		439,878	20.0155	311,097		311,097		
SubTot Merit Increases		134,934		134,934		145,346		145,346		
SubTot Vacation Sick Leave Charges			362,483	362,483			368,009	368,009		
SubTot Restricted Costs			2,417,869	2,417,869			209,651	209,651		
Object Total	332.1259	36,406,708	2,780,352	39,187,060	347.4220	36,956,033	577,660	37,533,693		

EDUCATIONAL AND GENERAL FUNDS

Instruction
Instructional Administration-Southwestern Graduate School of Biomedical Sciences

		FY17				FY18			
: .	FTE	Salaries & Wages	Other Expenses	Total	FTE	Salaries & Wages	Other Expenses	Total	
		·						· ·	
1000014700 Office of The Dean - S.g.s.b.s.	+			•	•				
Admin & Prof Salaries	1.3337	144,336	•	144,336	1.6478	180,659		180,659	
Classified Salaries	5.5336	330,457		330,457	4.6183	285,624		285,624	
Longevity Costs		7,798		7,798		8,308		8,308	
Vacation Sick Leave Charges	2 · · . · ·	<u></u>	4,748	4,748			4,657	4,657	
ST result	6.8673	482,591	4,748	487,339	6.2661	474,591	4,657	479,248	
1000067000 International Affairs - SMS Funds	S	Market Services		•					
Classified Salaries	1.0245	44,966		44,966	0.6215	38,569		38,569	
Longevity Costs						242		242	
Vacation Sick Leave Charges		· .	450	450	·		386	386	
<u> </u>	1.0245	44,966	450	45,416	0.6215	38,811	386	39,197	
SubTot Admin & Prof Salaries	1.3337	144,336		144,336	1.6478	180,659		180,659	
SubTot Classified Salaries	6.5581	375,423		375,423	5.2398	324,193		324,193	
SubTot Longevity Costs		7,798		7,798		8,550	•	8,550	
SubTot Vacation Sick Leave Charges	·		5,198	5,198		. <u> </u>	5,043	5,043	
Object Total	7.8918	527,557	5,198	532,755	6.8876	513,402	5,043	518,445	

EDUCATIONAL AND GENERAL FUNDS

Instruction

Faculty Salaries and DOE - Southwestern Graduate School of Biomedical Sciences

		FY	17			FY1		
	FTE	Salaries & Wages	Other Expenses	Total	FTE	Salaries & Wages	Other Expenses	Total
1000014900 Biomedical Engineering Grad	uate Program							
Faculty Salaries	0.9670	177,630		177,630	0.8273	174,343		174,343
Classified Salaries					0.0506	3,287		3,287
Vacation Sick Leave Charges			1,777	1,777			1,777	1,777
•	0.9670	177,630	1,777	179,407	0.8779	177,630	1,777	179,407
1000015000 Integrative Biology Graduate	Program							
Faculty Salaries	1.8681	402,627		402,627	2.3406	400,258		400,258
Classified Salaries					0.0369	2,392		2,392
Vacation Sick Leave Charges			4,027	4,027			4,003	4,003
•	1.8681	402,627	4,027	406,654	2.3775	402,650	4,003	406,653
1000015100 Division of Basic Science								
Faculty Salaries	1.9336	260,524		260,524	1.1316	244,736		244,736
Admin & Prof Salaries	4.8318	588,198		588,198	2.3100	237,814		237,814
Classified Salaries	25.6709	1,088,236		1,088,236	20.1549	1,454,407		1,454,407
Longevity Costs		3,629		3,629		3,039	•	3,039
Vacation Sick Leave Charges			19,369	19,369			19,370	19,370
,	32.4363	1,940,587	19,369	1,959,956	23.5965	1,939,996	19,370	1,959,366
1000015200 Biological Chemistry Graduat	e Program							
Faculty Salaries	2.2381	378,944		378,944	2.8852	425,865		425,865
Admin & Prof Salaries	0.5349	66,621		66,621	0.5150	73,118	•	73,118
Classified Salaries		53,418		53,418	•			
Longevity Costs		1,607	,	1,607		1,607	-	1,607
Vacation Sick Leave Charges	<u>.</u>		4,990	4,990			4,990	4,990
	2.7730	500,590	4,990	505,580	3.4002	500,590	4,990	505,580

EDUCATIONAL AND GENERAL FUNDS

Instruction
Faculty Salaries and DOE - Southwestern Graduate School of Biomedical Sciences

<u> </u>	FY17				FY1	FY18		
-	FTE:	Salaries & Wages	Other Expenses	Total	FTE	Salaries & Wages	Other Expenses	Total
1000015400 Genetics & Development Gradu	uate Program				•		•	
Faculty Salaries	2.5515	485,522		485,522	2.2687	462;487	•	462,487
Classified Salaries	•				0.5000	23,035		23,035
Vacation Sick Leave Charges			4,856	4,856			4,856	4,856
	2.5515	485,522	4,856	490,378	2.7687	485,522	4,856	490,378
1000015500 Immunology Graduate Program	1							
Faculty Salaries	1.2991	236,840		236,840	1.1202	207,234		207,234
Classified Salaries					0.5000	29,606		29,606
Vacation Sick Leave Charges	4.		2,369	2,369			2,369	2,369
	1.2991	236,840	2,369	239,209	1.6202	236,840	2,369	239,209
								4 D
1000015600 Molecular Biophysics Graduate	Program		* *		·			
Faculty Salaries	3.1506	461,838		461,838	3.1724	442,576		442,576
Classified Salaries			•		0.4000	19,262		19,262
Vacation Sick Leave Charges			4,619	4,619	·	·	4,619	4,619
	3.1506	461,838	4,619	466,457	3.5724	461,838	4,619	466,457
							1	
1000015700 Molecular Microbiology Gradua	te Program	•						
Faculty Salaries	1.4227	224,998		224,998	1.3833	214,771		214,771
Classified Salaries	•				0.2000	10,227	•	10,227
Vacation Sick Leave Charges			2,250	2,250			2,250	2,250
<u> </u>	1.4227	224,998	2,250	227,248	1.5833	224,998	2,250	227,248

EDUCATIONAL AND GENERAL FUNDS

Instruction

Faculty Salaries and DOE - Southwestern Graduate School of Biomedical Sciences

		FY1	7			FY	8	
	FTE	Salaries & Wages	Other Expenses	Total	FTE	Salaries & Wages	Other Expenses	Total
1000015800 Neuroscience Graduate Program								
Faculty Salaries	2.8941	485,522		485,522	2.9868	485,522		485,522
Vacation Sick Leave Charges			4,856	4,856			4,856	4,856
-	2.8941	485,522	4,856	490,378	2.9868	485,522	4,856	490,378
1000015900 Clinical Psychology Graduate Pro	gram						•	
Faculty Salaries	3.1765	473,681		473,681	3.4517	492,472		492,472
Classified Salaries	1.7697	84,674		84,674	1.0000	65,883		65,883
Vacation Sick Leave Charges			5,584	5,584			5,584	5,584
	4.9462	558,355	5,584	563,939	4.4517	558,355	5,584	563,939
1000016400 Unallocated Accounts - S.g.s.b.s.								
Classified Salaries					0.1310	8,515		8,515
Vacation Sick Leave Charges							86	86
					0.1310	8,515	86	8,601
1000059000 Cancer Biology Graduate Program	n							
Faculty Salaries	2.9656	580,258		580,258	3.5817	577,533		577,533
Classified Salaries					0.0545	2,726		2,726
Vacation Sick Leave Charges			5,803	5,803			5,802	5,802
-	2.9656	580,258	5,803	586,061	3.6362	580,259	5,802	586,061
1000059900 Pa Support		•						
Classified Salaries	4.9832	314,603	•	314,603	4.9362	314,603		314.603
Longevity Costs		9,318		9,318		9,194		9,194
Vacation Sick Leave Charges			3,147	3,147			3,147	3,147
	4.9832	323,921	3,147	327,068	4.9362	323,797	3,147	326,944

EDUCATIONAL AND GENERAL FUNDS

Instruction

Faculty Salaries and DOE - Southwestern Graduate School of Biomedical Sciences

		FY17	7	<u> </u>	FY18			
	FTE	Salaries & Wages	Other Expenses	Total	FTE	Salaries & Wages	Other Expenses	Total
SubTot Faculty Salaries	24.4669	4,168,384		4,168,384	25.1495	4,127,797		4,127,797
SubTot Admin & Prof Salaries	5.3667	654,819		654,819	2.8250	310,932		310,932
SubTot Classified Salaries	32.4238	1,540,931	-	1,540,931	27.9641	1,933,943		1,933,943
SubTot Longevity Costs		14,554		14,554		13,840		13,840
SubTot Vacation Sick Leave Charges			63,647	63,647			63,709	63,709
Object Total	62.2574	6,378,688	63,647	6,442,335	55.9386	6,386,512	63,709	6,450,221

EDUCATIONAL AND GENERAL FUNDS

Instruction
Instructional Administration - Southwestern School of Health Professions

	-	FY17				FY18				
	FTE	Salaries & Wages	Other Expenses	Total	FTE	Salaries & Wages	Other Expenses	Total		
1000016500 Office of The Dean - S.s.p.h.								•		
Faculty Salaries					0.7566	92,387		92,387		
Admin & Prof Salaries	0.9432	206,533		206,533	1.2835	252,045		252,045		
Classified Salaries	1.6001	89,447		89,447	4.9400	279,064		279,064		
Longevity Costs		2,019		2,019		5,036		5,036		
Merit Increases		2,574		2,574		10,211		10,211		
Vacation Sick Leave Charges			2,986	2,986			6,338	6,338		
;	2.5433	300,573	2,986	303,559	6.9801	638,743	6,338	645,081		
SubTot Faculty Salaries					0.7566	92,387		92,387		
SubTot Admin & Prof Salaries	0.9432	206,533		206,533	1.2835	252,045		252,045		
SubTot Classified Salaries	1.6001	89,447		89,447	4.9400	279,064		279,064		
SubTot Longevity Costs		2,019		2,019		5,036		5,036		
SubTot Merit Increases		2,574	•	2,574	•	10,211		10,211		
SubTot Vacation Sick Leave Charges			2,986	2,986			6,338	6,338		
Object Total	2.5433	300,573	2,986	303,559	6.9801	638,743	6,338	645,081		

EDUCATIONAL AND GENERAL FUNDS

·		FY	17		FY18			· · · · · · · · · · · · · · · · · · ·
	FTE	Salaries & Wages	Other Expenses	Total	FTE	Salaries & Wages	Other Expenses	Total
1000016900 Masters In Public Health D	epartmental Support							
Classified Salaries	1.2785	99,530		99,530	1.2926	99,531		99,531
Longevity Costs		3,073	•	3,073		3,073		3,073
Vacation Sick Leave Charges			996	996	•		995	995
	1.2785	102,603	996	103,599	1.2926	102,604	995	103,599
		<u> </u>						
1000017000 Health Care Sciences								
Faculty Salaries	5.2677	360,946		360,946	6.0003	621,464		621,464
Admin & Prof Salaries	0.1609	16,755	•	16,755				
Classified Salaries	1.7257	94,860	Section 1	94,860	1.0000	63,172		63,172
Longevity Costs		1,496		1,496		1,440		1,440
Merit Increases		1,584		1,584		4.2		
Vacation Sick Leave Charges			4,741	4,741		<u>- </u>	6,828	6,828
	7.1543	475,641	4,741	480,382	7.0003	686,076	6,828	692,904
								K
1000017100 Masters In Public Health Pr	rogram Support			*				
Faculty Salaries	1.5120	201,821		201,821				
Admin & Prof Salaries	0.1064	11,128		11,128				
Classified Salaries	0.1667	14,192		14,192				
Longevity Costs		459		459				
Vacation Sick Leave Charges	·		2,272	2,272			<u> </u>	
	1.7851	227,600	2,272	229,872				

EDUCATIONAL AND GENERAL FUNDS

Instruction

•		FY'	17			FY1	8	
	FTE	Salaries & Wages	Other Expenses	Total	FTE	Salaries & Wages	Other Expenses	Total
1000017200 Health Care Sciences - Pros	sthetics and Orthotic	s Program			·			
Faculty Salaries	2.5762	266,517		266,517	2.5653	274,512		274,512
Classified Salaries	1.6911	96,634		96,634	3.0591	99,534		99,534
Longevity Costs		2,984		2,984	•	565	•	565
Vacation Sick Leave Charges			3,632	3,632			3,740	3,740
	4.2673	366,135	3,632	369,767	5.6244	374,611	3,740	378,351
1000017300 Health Care Sciences-Sms	Faculty Salaries							
Faculty Salaries	1.2528	214,952	•	214,952	0.7267	158,800		158,800
Classified Salaries					0.3000	20,000		20,000
Vacation Sick Leave Charges			2,150	2,150	-		1,788	1,788
	1.2528	214,952	2,150	217,102	1.0267	178,800	1,788	180,588
1000017800 Health Care Sciences-Educ							•	
Faculty Salaries	6.1006	522,860		522,860	0.8562	84,250		84,250
Admin & Prof Salaries	0.0261	2,588		2,588				
Classified Salaries	0.4359	28,851		28,851	0.6154	40,000		40,000
Longevity Costs		1,088		1,088				
Merit Increases		11,234		11,234				*
Vacation Sick Leave Charges			5,656	5,656		,	1,243	1,243
	6.5626	566,621	5,656	572,277	1.4716	124,250	1,243	125,493

EDUCATIONAL AND GENERAL FUNDS

		FY1	7	·	FY18			
	FTE	Salaries & Wages	Other Expenses	Total	FTE	Salaries & Wages	Other Expenses	Total
			v.					
1000017900 Clinical Nutrition	•						-	
Faculty Salaries	4.0301	254,482		254,482	4.9363	262,116		262,116
Classified Salaries	1.2555	59,275	•	59,275	1.3162	63,227		63,227
Longevity Costs		720		720		720	*	720
Wages Cost	0.0345	1,036		1,036				
Merit Increases		2,534		2,534		1,525		1,525
Vacation Sick Leave Charges		·	3,173	3,173			3,246	3,246
	5.3201	318,047	3,173	321,220	6.2525	327,588	3,246	330,834
1000018100 Physical Therapy								
Faculty Salaries	7.0562	687,012		687,012	5.3823	510,492	•	510,492
Classified Salaries	3.0527	154,431		154,431	2.0843	103,695		103,695
Longevity Costs		4,907		4,907		2,822		2,822
Vacation Sick Leave Charges			8,414	8,414	· <u> </u>		6,114	6,114
	10.1089	846,350	8,414	854,764	7,4666	617,009	6,114	623,123
		*. *					•	
1000018300 Department of Physician A	ssistant Studies	· · · · · · · · · · · · · · · · · · ·						
Faculty Salaries	4.9946	636,896		636,896	3.4907	463,500		463,500
Classified Salaries	3.7685	178,304		178,304	2.6681	127,589		127,589
Longevity Costs		4,860		4,860		3,163		3,163
Vacation Sick Leave Charges	·		8,152	8,152			5,911	5,911
	8.7631	820,060	8,152	828,212	6.1588	594,252	5,911	600,163

EDUCATIONAL AND GENERAL FUNDS

		FY1	7			FY	18	<u></u>
	FTE	Salaries & Wages	Other Expenses	Total	FTE	Salaries & Wages	Other Expenses	Total
1000018400 Rehabilitation Counseling								
Faculty Salaries	3.4537	297,243		297,243	3.7483	306,160		306,160
Classified Salaries	1.5828	78,616		78,616	1.4816	73,782		73,782
Longevity Costs		3,380		3,380		3,074		3,074
Merit Increases		•				7,265		7,265
Vacation Sick Leave Charges		<u>-</u>	3,759	3,759			3,799	3,799
	5.0365	379,239	3,759	382,998	5.2299	390,281	3,799	394,080
1000018600 Unallocated Accounts - South Faculty Salaries Classified Salaries	nwestern Allied Hea	alth Sciences School			0.3119 6.9531	37,428 451,956		37,428 451,956
Vacation Sick Leave Charges		-					4,894	4,894
					7.2650	489,384	4,894	494,278
1000085100 Radiation Therapy State Subi	ledger - Jon Willia	mson						
Faculty Salaries					1.0464	115,500		115,500
Vacation Sick Leave Charges							1,155	1,155
, ·					1.0464	115,500	1,155	116,655

EDUCATIONAL AND GENERAL FUNDS

		FY17		•	FY18			
	FTE	Salaries & Wages C	ther Expenses	Total	FTE	Salaries & Wages	Other Expenses	Total
SubTot Faculty Salaries	36.2439	3,442,729		3,442,729	29.0644	2,834,222		2,834,222
SubTot Admin & Prof Salaries	0.2934	30,471		30,471				
SubTot Classified Salaries	14.9574	804,693		804,693	20.7704	1,142,486		1,142,486
SubTot Longevity Costs		22,967		22,967	+ 1 · 1	14,857		14,857
SubTot Wages Cost	0.0345	1,036	٠	1,036		•		
SubTot Merit Increases		15,352		15,352	•	8,790		8,790
SubTot Vacation Sick Leave Charges			42,945	42,945			39,713	39,713
Object Total	51.5292	4,317,248	42,945	4,360,193	49.8348	4,000,355	39,713	4,040,068

EDUCATIONAL AND GENERAL FUNDS

Instruction Library

•		FY17				FY18				
	FTE	Salaries & Wages	Other Expenses	Total	FTE	Salaries & Wages	Other Expenses	Total		
1000020400 Library										
Faculty Salaries	9.4445	587,044		587,044	9.5000	595,104		595,104		
Admin & Prof Salaries	2.7821	299,731		299,731						
Classified Salaries	16.0742	696,011		696,011	15.4969	516,046		516,046		
Longevity Costs		25,440		25,440		17,415		17,415		
Merit Increases		20,650		20,650		19,444		19,444		
Vacation Sick Leave Charges			16,034	16,034			11,306	11,306		
	28.3008	1,628,876	16,034	1,644,910	24.9969	1,148,009	11,306	1,159,315		
SubTot Faculty Salaries	9.4445	587,044		587,044	9.5000	595,104		595,104		
SubTot Admin & Prof Salaries	2.7821	299,731		299,731						
SubTot Classified Salaries	16.0742	696,011		696,011	15.4969	516,046		516,046		
SubTot Longevity Costs		25,440		25,440		17,415		17,415		
SubTot Merit Increases		20,650		20,650		19,444		19,444		
SubTot Vacation Sick Leave Charges			16,034	16,034		·	11,306	11,306		
Object Total	28.3008	1,628,876	16,034	1,644,910	24.9969	1,148,009	11,306	1,159,315		

EDUCATIONAL AND GENERAL FUNDS

Instruction Organized Activities

·		FY	17	<u>.</u> .		FY	18	
<u>-</u>	FTE	Salaries & Wages	Other Expenses	Total	FTE	Salaries & Wages	Other Expenses	Total
1000018700 Animal Resources Center								•
•			•				•	
Classified Salaries	4.3151	239,646		239,646	4.4243	239,646		239,646
Longevity Costs	•	4,057	•	4,057		4,770		4,770
Vacation Sick Leave Charges	<u> </u>		2,396	2,396			2,396	2,396
=	4.3151	243,703	2,396	246,099	4.4243	244,416	2,396	246,812
			•					
1000019400 Television Services Center								
Classified Salaries	8.9122	501,215		501,215	8.9562	501,215		501,215
Longevity Casts		13,823		13,823		14,243		14,243
Vacation Sick Leave Charges			5,012	5,012			5,012	5,012
	8.9122	515,038	5,012	520,050	8.9562	515,458	5,012	520,470
			•					•
1000019600 Information Resources - Vax D	ata Systems							
Classified Salaries	1.2161	75,979		75,979	1.2380	75,980		75,980
Longevity Costs		1,117	• .	1,117		1,122		1,122
Vacation Sick Leave Charges		<u>.</u>	760	760			760	760
_	1.2161	77,096	760	77,856	1.2380	77,102	760	77,862
•								
1000019800 Information Resources - Client	Services						***	
Classified Salaries	13.7506	792,837		792,837	14.2992	792,839		792,839
Longevity Costs		16,042		16,042		16,616		16,616
Vacation Sick Leave Charges			7,929	7,929			7,928	7,928
	13.7506	808,879	7,929	816,808	14.2992	809,455	7,928	817,383

EDUCATIONAL AND GENERAL FUNDS

Instruction Organized Activities

<u>-</u>		FY'	17			FY1	18	
· _	FTE	Salaries & Wages	Other Expenses	Total	FTE	Salaries & Wages	Other Expenses	Total
					•			
1000020000 Division of Biostatistics	•							
Faculty Salaries	0.0707	41,410		41,410				
Classified Salaries	4.4848	283,914		283,914				
Longevity Costs		4,982		4,982				
Vacation Sick Leave Charges			3,253	3,253				
·	4.5555	330,306	3,253	333,559	=			
1000020100 Information Resources - Syste	ms Security							
Classified Salaries	1.8233	119,139		119,139	1.8150	119,139		119,139
Longevity Costs		427		427		469		469
Vacation Sick Leave Charges			1,191	1,191			1,191	1,191
· ·	1.8233	119,566	1,191	120,757	1.8150	119,608	1,191	120,799

EDUCATIONAL AND GENERAL FUNDS

Instruction Organized Activities

		FY1	7			FY1	8 .	<u> </u>
	FTE	Salaries & Wages	Other Expenses	Total	FTE	Salaries & Wages	Other Expenses	Total
SubTot Faculty Salaries	0.0707	41,410	•	41,410				
SubTot Classified Salaries	34.5021	2,012,730		2,012,730	30.7327	1,728,819		1,728,819
SubTot Longevity Costs		40,448		40,448	•	37,220		37,220
SubTot Vacation Sick Leave Charges			20,541	20,541			17,287	17,287
Object Total	34.5728	2,094,588	20,541	2,115,129	30.7327	1,766,039	17,287	1,783,326

EDUCATIONAL AND GENERAL FUNDS

Instruction

Special Items - Instructional Support - Primary Care Residency Training Program

		FY17				FY18				
	FTE	Salaries & Wages	Other Expenses	Total	FTE	Salaries & Wages	Other Expenses	Total		
1000040900 Primary Care Residency Progr	ram - Unallocated									
Classified Salaries	23.4395	1,171,974	,	1,171,974	23.4395	1,171,974	•	1,171,974		
. Vacation Sick Leave Charges			11,720	11,720			11,720	11,720		
-	23.4395	1,171,974	11,720	1,183,694	23.4395	1,171,974	11,720	1,183,694		
SubTot Classified Salaries	23.4395	1,171,974		1,171,974	23.4395	1,171,974		1,171,974		
SubTot Vacation Sick Leave Charges			11,720	11,720			11,720	11,720		
Object Total	23.4395	1,171,974	11,720	1,183,694	23.4395	1,171,974	11,720	1,183,694		

EDUCATIONAL AND GENERAL FUNDS

Instruction

		FY'	17		FY18				
	FTE	Salaries & Wages	Other Expenses	Total	FTE	Salaries & Wages	Other Expenses	Total	
Instruction Summary									
SubTot Faculty Salaries	204.5320	34,407,217		34,407,217	189.5372	31,936,932		31,936,932	
SubTot Admin & Prof Salaries	21.0554	2,961,678		2,961,678	18.8284	2,787,542		2,787,542	
SubTot Classified Salaries	336.1777	17,335,964	4	17,335,964	356.6147	20,283,387		20,283,387	
SubTot Longevity Costs		301,035		301,035		279,135		279,135	
SubTot Wages Cost	21.3492	634,035		634,035	20.0855	312,113		312,113	
SubTot Merit Increases		208,473		208,473		190,353		190,353	
SubTot Vacation Sick Leave Charges			555,500	555,500			554,975	554,975	
SubTot Restricted Costs			2,417,869	2,417,869	·		209,651	209,651	
Goal Total	583.1143	55,848,402	2,973,369	58,821,771	585.0658	55,789,462	764,626	56,554,088	

EDUCATIONAL AND GENERAL FUNDS

Research Enhancements

		FY	17	<u> </u>				
	FTE	Salaries & Wages	Other Expenses	Total	FTE	Salaries & Wages	Other Expenses	Total
1000022200 Veterinarian Salaries	•							
Classified Salaries	2.2784	137,559		137,559	2.2880	137,560		137,560
Longevity Costs		2,640		2,640		2,847		2,847
Vacation Sick Leave Charges			1,376	1,376			1,376	1,376
	2.2784	140,199	1,376	141,575	2.2880	140,407	1,376	141,783
1000022400 Clinical Sciences								
Admin & Prof Salaries	1.0864	155,477		155,477	1.1600	181,040		181,040
Classified Salaries	0.7827	33,696		33,696	1.0000	45,802		45,802
Longevity Costs		2,923		2,923		3,929		3,929
Wages Cost	0.9178	23,307		23,307		-	•	
Vacation Sick Leave Charges			2,125	2,125			2,264	2,264
	2.7869	215,403	2,125	217,528	2.1600	230,771	2,264	233,035
1000022600 Research Centers of Excell	lence-Unatlocated							
Faculty Salaries	2.0000	275,000		275,000	0.2781	38,240		38,240
Classified Salaries	1.9071	102,028		102,028	0.7269	58,333		58,333
Vacation Sick Leave Charges			3,771	3,771			966	966
·	3.9071	377,028	3,771	380,799	1.0050	96,573	966	97,539
1000022900 Research Centers of Excell	ence-Physiology					÷		
Faculty Salaries	0.6964	116,118	,	116,118	0.6834	116,118		116,118
Vacation Sick Leave Charges			1,162	1,162			1,162	1,162
	0.6964	116,118	1,162	117,280	0.6834	116,118	1,162	117,280

EDUCATIONAL AND GENERAL FUNDS

Research Research Enhancements

	FY17					FY'	18	
<u></u>	TE	Salaries & Wages	Other Expenses	Total	FTE	Salaries & Wages	Other Expenses	Total
1000023300 Research Centers of Excellence - Bio	chemistry	. •						
Faculty Salaries	0.4017	70,200		70,200	0.4095	68,054		68,054
Classified Salaries	0.8926	56,500		56,500	0.8963	58,668	•	58,668
Longevity Costs		2,683		2,683		2,653		2,653
Vacation Sick Leave Charges			1,267	1,267			1,246	1,246
· · · · · · · · · · · · · · · · · · ·	1.2943	129,383	1,267	130,650	1.3058	129,375	1,246	130,621
1000024100 Research Centers of Excellence - Ger	rontology							
Faculty Salaries	0.4599	57,630		57,630	0.7841	57,630		57,630
Vacation Sick Leave Charges		<u> </u>	577	577	<u> </u>		577	577
	0.4599	57,630	577	58,207	0.7841	57,630	577	58,207
1000024700 Research Centers of Excellence - Inte	rnal Medic	ine						
Faculty Salaries	8.1905	1,432,447		1,432,447	8.3726	1,433,352		1,433,352
Classified Salaries	11.1341	663,409		663,409	10.3757	665,481		665,481
Longevity Costs		8,900		8,900	•			
Merit Increases	* .	19,136		19,136		16,160	•	16,160
Vacation Sick Leave Charges			21,150	21,150			21,150	21,150
	19.3246	2,123,892	21,150	2,145,042	18.7483	2,114,993	21,150	2,136,143
			•					
1000024900 Research Centers of Excellence - Mol	ecular Bioi	ogy & Oncology	* •					
Faculty Salaries	0.2673	34,800		34,800	0.2670	34,800		34,800
Classified Salaries	2.3248	136,900		136,900	2.3534	136,900		136,900
Longevity Costs		2,926	*.	2,926		3,217		3,217
Vacation Sick Leave Charges	·····	<u> </u>	1,717	1,717	<u> </u>		1,717	1,717
	2.5921	174,626	1,717	176,343	2.6204	174,917	1,717	176,634

EDUCATIONAL AND GENERAL FUNDS

Research Research Enhancements

·		FY1	17		FY18			
-	FTE	Salaries & Wages	Other Expenses	Total	FTE	Salaries & Wages	Other Expenses	Total
1000025200 Research Centers of Excellen	ce - Psychiatry			•				
Faculty Salaries	2.2340	242,973		242,973	2.4377	265,125		265,125
Classified Salaries	0.4141	22,153		22,153				
Vacation Sick Leave Charges			2,651	2,651			2,652	2,652
-	2.6481	265,126	2,651	267,777	2.4377	265,125	2,652	267,777
1000058900 Research Centers of Excellence	ce - Pharmacolog	· V			;			
Faculty Salaries	0.2149	29,138		29,138	0.2972	48,998		48,998
Classified Salaries	1.7988	111,606		111,606	1.8156	116,608		116,608
Longevity Costs		3,720		3,720		3,830		3,830
Vacation Sick Leave Charges			1,408	1,408			1,656	1,656
=	2.0137	144,464	1,408	145,872	2.1128	169,436	1,656	171,092
1000061200 Research Centers of Excellent	ce					•		
Faculty Salaries	0.8224	39,113	•	39,113	1.2332	115,547		115,547
Classified Salaries	2.2191	52,632		52,632	4.2665	207,697		207,697
Longevity Costs		1,954		1,954		2,932		2,932
Ment Increases		7,448		7,448		7,187		7,187
Vacation Sick Leave Charges			992	992 _			3,305	3,305
	3.0415	101,147	992	102,139	5.4997	333,363	3,305	336,668
1000067100 Research Center of Excellence	e - Ross Commitm	nent						
Faculty Salaries	0.4584	95,000		95,000	0.0179	5,000	•	5,000
Classified Salaries		,,,-			2.3397	100,001		100,001
Vacation Sick Leave Charges			950	950			1,050	1,050
	0.4584	95,000	950	95,950	2.3576	105,001	1,050	106,051

EDUCATIONAL AND GENERAL FUNDS

Research Enhancements

_		FY1	7			FY18			
·	FTE	Salaries & Wages	Other Expenses	Total	FTE	Salaries & Wages	Other Expenses	Total	
SubTot Faculty Salaries	15.7455	2,392,419		2,392,419	14.7807	2,182,864		2,182,864	
SubTot Admin & Prof Salaries	1.0864	155,477		155,477	1.1600	181,040		181,040	
SubTot Classified Salaries	23.7517	1,316,483		1,316,483	26.0621	1,527,050		1,527,050	
SubTot Longevity Costs		25,746		25,746		19,408		19,408	
SubTot Wages Cost	0.9178	23,307		23,307			•		
SubTot Merit Increases		26,584		26,584		23,347		23,347	
SubTot Vacation Sick Leave Charges	<u> </u>		39,146	39,146			39,121	39,121	
Object Total	41.5014	3,940,016	39,146	3,979,162	42.0028	3,933,709	39,121	3,972,830	

EDUCATIONAL AND GENERAL FUNDS

Research Institutional Enhancement - Center of Excellence in Clinical Research

		FY	17			FY	18	
	FTE	Salaries & Wages	Other Expenses	Total	FTE	Salaries & Wages	Other Expenses	Total
1000041600 Healthcare Centers of Ex	cellence & Clinical Res	earch (ca)		·		•		
Faculty Salaries	0.4051	84,328		84,328	0.4810	84,328		84,328
Admin & Prof Salaries	0.2915	34,304		34,304	0.2947	35,817		35,817
Classified Salaries	2.4593	150,505		150,505	2.4230	149,002		149,002
Longevity Costs		1,925		1,925		1,925		1,925
Vacation Sick Leave Charges			2,692	2,692			2,683	2,683
	3.1559	271,062	2,692	273,754	3.1987	271,072	2,683	273,755
1000041700 Healthcare Centers of Ex Faculty Salaries Vacation Sick Leave Charges	0.3135	56,250 56,250	563 563	56,250 <u>563</u> 56,813	0.2992	56,250	563 563	56,250 563 56,813
1000041800 Healthcare Centers of Ex	cellence & Clinical Res	earch (ims)						
Faculty Salaries	0.7346	155,660	_	155,660	0.7131	155,660		155,660
Classified Salaries	2.4300	265,367		265,367	2.3504	265,100		265,100
Longevity Costs		2,173		2,173				
Merit Increases		7,920		7,920		8,186	·	8,186
Vacation Sick Leave Charges			4,289	4,289		<u> </u>	4,290	4,290
	3.1646	431,120	4,289	435,409	3.0635	428,946	4,290	433,236

EDUCATIONAL AND GENERAL FUNDS

Research Institutional Enhancement - Center of Excellence in Clinical Research

		FY1	7			FY	18	
	FTE	Salaries & Wages	Other Expenses	Total	FTE	Salaries & Wages	Other Expenses	Total
SubTot Faculty Salaries	1.4532	296,238		296,238	1.4933	296,238		296,238
SubTot Admin & Prof Salaries	0.2915	34,304	•	34,304	0.2947	35,817		35,817
SubTot Classified Salaries	4.8893	415,872		415,872	4.7734	414,102		414,102
SubTot Longevity Costs	•	4,098		4,098		1,925		1,925
SubTot Merit Increases		7,920	- "	7,920		8,186	. •	8,186
SubTot Vacation Sick Leave Charges			7,544	7,544			7,536	7,536
Object Total	6.6340	758,432	7,544	765,976	6.5614	756,268	7,536	763,804

EDUCATIONAL AND GENERAL FUNDS

		· FY	17			FY1	8	
	FTE	Salaries & Wages	Other Expenses	Total	FTE	Salaries & Wages	Other Expenses	Total
1000042000 Institute For Innovations In	Medical Technology-	Technology Dev						
Admin & Prof Salaries	3.9942	633,021		633,021	5.4782	828,452		828,452
Classified Salaries	3.9762	195,171		195,171				
Longevity Costs	4	7,468		7,468		7,020		7,020
Vacation Sick Leave Charges		<u> </u>	8,282	8,282			8,285	8,285
· •	7.9704	835,660	8,282	843,942	5.4782	835,472	8,285	843,757
1000042200 Institute For Innovations In	Medical Technology	Audio Visual Sove						
Classified Salaries	0.4490	29,791		29,791	0.4975	29,791		29,791
Longevity Costs		955		955	5.75.5	955		955
Vacation Sick Leave Charges		-	298	298			299	299
	0.4490	30,746	298	31,044	0.4975	30,746	299	31,045
					_			•
1000042300 Institute For Innovations In	Med Tech - Cardiova	scular Thoracic						
Faculty Salaries	0.0822	30,000		30,000	0.0789	30,000		30,000
Vacation Sick Leave Charges			300	300			300	300
	0.0822	30,000	300	30,300	0.0789	30,000	300	30,300
							-	
1000042500 Institute For Innovations In	Medical Technology-	Internal Medicine						
Faculty Salaries	3.3502	486,164		486,164	3.7048	500,749	•	500,749
Vacation Sick Leave Charges	·		4,862	4,862			5,007	5,007
	3.3502	486,164	4,862	491,026	3.7048	500,749	5,007	505,756
1000042600 Institute For Innovations In	Medical Technology-	Neurology	·					•
Faculty Salaries	0.1401	25,000		25,000	0.1333	25,000		25,000
Vacation Sick Leave Charges			250	250			250	250
	0.1401	25,000	250	25,250	0.1333	25,000	250	25,250

EDUCATIONAL AND GENERAL FUNDS

	·	FY1	17	FY17				
	FTE	Salaries & Wages	Other Expenses	Total	FTE	Salaries & Wages	Other Expenses	Total
1000042900 Institute For Innovations	In Medical Technology	- Pediatrics						
Faculty Salaries	0.1459	44,350		44,350	0.1431	44,350		44,350
Vacation Sick Leave Charges	·		444	444	·		444	444
	0.1459	44,350	444	44,794	0.1431	44,350	444	44,794
1000043100 Institute For Innovations	In Medical Technology	- Psychiatry						
Faculty Salaries	0.3230	37,750		37,750	0.3309	37,750		37,750
Vacation Sick Leave Charges			378	378	•	-	378	378
	0.3230	37,750	378	38,128	0.3309	37,750	378	38,128
					CONTRACTOR OF THE PROPERTY OF	administer on a recent of her official reliable for the recent of the feet of the	- The state of the part and the	- A-1
1000043300 Institute For Innovations	In Medical Technology	- Surgery		4.1				
Faculty Salaries	0.1622	20,000		20,000	0.1622	20,000		20,000
Vacation Sick Leave Charges			200	200			200	200
	0.1622	20,000	200	20,200	0.1622	20,000	200	20,200
							•	
1000043400 Institute For Innovations	In Medical Technology	- Urology						
Faculty Salaries	0.3976	109,013		109,013	0.5257	109,013		109,013
Admin & Prof Salaries	0.0057	656		656	0.0054	656		656
Longevity Costs		7		7		.: 7		. 7
Vacation Sick Leave Charges	· <u></u>		1,097	1,097			1,097	1,097
· ·	0.4033	109,676	1,097	110,773	0.5311	109,676	1,097	110,773
						· ·		
1000043600 Institute For Innovations	In Medical Technology	- Microbiology	**	•	4			
Faculty Salaries	0.8045	119,998		119,998	0.8523	119,998		119,998
Classified Salaries	1.2641	48,156		48,156	1.3167	48,106		48,106
Merit Increases	• .	1,395		1,395		1,443		1,443
Vacation Sick Leave Charges			1,695	1,695			1,697	1,697
	2.0686	169,549	1,695	171,244	2.1690	169,547	1,697	171,244

EDUCATIONAL AND GENERAL FUNDS

		FY'	17			FY1	18	
	FTE	Salaries & Wages	Other Expenses	Total	FTE	Salaries & Wages	Other Expenses	Total
1000043900 Institute For Innovations I	n Medical Technology-	Pharmacology			·			
Faculty Salaries	0.9099	99,022		99,022	2.5150	376,022		376,022
Classified Salaries	0.6513	27,078		27,078	0.5662	27,078		27,078
Longevity Costs		420		420		83		83
Vacation Sick Leave Charges			1,261	1,261			4,032	4,032
	1.5612	126,520	1,261	127,781	3.0812	403,183	4,032	407,215
1000044000 Institute For Innovations I	n Medical Technology-	Physiology						
Faculty Salaries	0.6621	139,884	4	139,884	0.8478	139,881		139,881
Classified Salaries	0.5489	20,875		20,875	0.3200	20,878		20,878
Longevity Costs		840		840				
Vacation Sick Leave Charges			1,608	1,608			1,608	1,608
	1.2110	161,599	1,608	163,207	1.1678	160,759	1,608	162,367
1000044700 Institute For Innovations II	n Medical Technology-	Internal Audit						
Admin & Prof Salaries	0.1394	17,436		17,436				
Classified Salaries					0.2000	17,435		17,435
Longevity Costs		200		200				
Vacation Sick Leave Charges			174	174			<u> 175</u>	175
	0.1394	17,636	174	17,810	0.2000	17,435	175	17,610
1000045100 Institute For Innovations In	n Medical Technology-	Transgenic						
Faculty Salaries	0.6879	147,239		147,239		•		
Classified Salaries	7.0906	374,315	·	374,315				
Longevity Costs		13,920		13,920				
Wages Cost	0.6377	19,131	•	19,131				
Vacation Sick Leave Charges		·	5,407	5,407				
	8.4162	554,605	5,407	560,012				

EDUCATIONAL AND GENERAL FUNDS

	FY17					FY1	8	
	FTE	Salaries & Wages	Other Expenses	Total	FTE	Salaries & Wages	Other Expenses	Total
1000045300 Institute For Innovations In M	edical Technology-	Computational Bio			•			
Classified Salaries	3.4568	198,021		198,021	3.3815	198,022		198,022
Longevity Costs	•	3,998		3,998	*	4,656	;	4,656
Vacation Sick Leave Charges			1,980	1,980	<u>-</u>		1,980	1,980
	3.4568	202,019	1,980	203,999	3,3815	202,678	1,980	204,658
1000045700 IIMT - Immunology								•
Faculty Salaries	0.1738	15,188	•	15,188	0.4220	66,951		66,951
Classified Salaries	0.5750	36,351		36,351	0.6995	36,352		36,352
Longevity Costs	*	1,389		1,389		1,432		1,432
Vacation Sick Leave Charges			516	516		·	1,033	1,033
	0.7488	52,928	516	53,444	1.1215	104,735	1,033	105,768
1000046000 Institute For Innovations In M	edical Technology-	Post Award Admin						
Admin & Prof Salaries	1.8218	208,340		208,340				
Classified Salaries	3.7964	263,731		263,731	6.6952	466,969		466,969
Longevity Costs		7,591		7,591		5,153		5,153
Vacation Sick Leave Charges			4,721	4,721			4,670	4,670
	5.6182	479,662	4,721	484,383	6.6952	472,122	4,670	476,792
				*				
1000046100 OSBC State Funding								•
Classified Salaries	0.3020	21,098		21,098	0.3331	21,098		21,098
Vacation Sick Leave Charges	·		211	211			211	211
	0.3020	21,098	211	21,309	0.3331	21,098	211	21,309

EDUCATIONAL AND GENERAL FUNDS

		FY17				FY18			
	FTE	Salaries & Wages	Other Expenses	Total _	FTE	Salaries & Wages	Other Expenses	Total	
1000046200 Institute For Innovations I	n Medical Technology-	Flow Cytometry							
Faculty Salaries	0.4623	64,846		64,846					
Classified Salaries	2.9282	140,188		140,188			÷		
Longevity Costs		4,270		4,270				•	
Vacation Sick Leave Charges		, ,_	2,051	2,051					
	3,3905	209,304	2,051	211,355					
1000046900 IIMT - Institutional Animal	Care and Use Commi	ttee				·		·	
Admin & Prof Salaries	0.6851	109,128		109,128	0.3383	59,712		59,712	
Classified Salaries				-	0.9123	49,403		49,403	
Longevity Costs		85		85		256		256	
Wages Cost	0.0004	12		12					
Vacation Sick Leave Charges			1,091	1,091			1,116	1,116	
	0.6855	109,225	1,091	110,316	1.2506	109,371	1,116	110,487	
1000047100 IIMT - Mouse Metabolic P	henotype Core				•				
Faculty Salaries	0.5353	47,010		47,010	0.7667	84,655		84,655	
Classified Salaries	2.8963	93,239		93,239	2.8031	95,942		95,942	
Longevity Costs		1,680		1,680					
Merit Increases		2,725		2,725		2,967		2,967	
Vacation Sick Leave Charges			1,430	1,430			1,837	1,837	
	3.4316	144,654	1,430	146,084	3.5698	183,564	1,837	185,401	
1000047900 IIMT - Chemistry Core Su	pport								
Faculty Salaries	0.1955	29,328		29,328					
Classified Salaries	2.2262	116,030		116,030					
Longevity Costs		1,701		1,701					
Vacation Sick Leave Charges			1,454	1,454					
	2.4217	147,059	1,454	148,513	· · · · · · · · · · · · · · · · · · ·				

EDUCATIONAL AND GENERAL FUNDS

·_		FY	17			FY:	18	
•	FTE	Salaries & Wages	Other Expenses	Total	FTE	Salaries & Wages	Other Expenses	Total
1000048000 IIMT - Academic Information S	Systems Sunnort		4	·				
Classified Salaries	11.1942	830,000		830,000	21.1282	1,572,576		1,572,576
Longevity Costs	11.1042	10,422		10,422		7,220		7,220
Vacation Sick Leave Charges		70,422	8,300	8,300		,,,,,,,,,,,,,,,,,,,,,,,,,,,,,,,,,,,,,,,	15,724	15,724
Tubbusis Stock Educa Stranges	11.1942	840,422	8,300	848,722	21.1282	1,579,796	15,724	1,595,520
					•			
1000048100 Docs Support - Zigman			•				•	
Faculty Salaries					0.3436	78,855		78,855
Classified Salaries			* .		2.7236	103,771		103,771
Merit Increases					-	3,209		3,209
Vacation Sick Leave Charges							1,858	1,858
				·	3.0672	185,835	1,858	187,693
	·					•		<u> </u>
1000048800 IIMT - Genome Services Core	•	•						
Faculty Salaries	0.7365	101,263		101,263				
Classified Salaries	9.8458	528,408	٠	528,408	9.4287	465,346		465,346
Longevity Costs		8,520		8,520		7,551		7,551
Merit Increases						13,960		13,960
Vacation Sick Leave Charges			6,297	6,297	<u> </u>		4,794	4,794
·	10.5823	638,191	6,297	644,488	9.4287	486,857	4,794	491,651
							. •	
1000048900 Institute For Innovations in Me	edical Tech-Office	of Assoc Dean						•
Admin & Prof Salaries	0.2071	35,183		35,183	0.2071	35,186		35,186
Longevity Costs		696		696		696		696
Vacation Sick Leave Charges		· .	352	352	· .		349	349
	0.2071	35,879	352	36,231	0.2071	35,882	349	36,231

EDUCATIONAL AND GENERAL FUNDS

	FY17					FY1	8	
	FTE	Salaries & Wages	Other Expenses	Total	FTE	Salaries & Wages	Other Expenses	Total
1000049000 Institute For Innovations In Mo	edical Technology	Operating Expense	es			·		
Faculty Salaries	0.4934	67,848		67,848	0.6000	77,667		77,667
Classified Salaries	1.9023	101,772		101,772	2.3300	116,501		116,501
Vacation Sick Leave Charges			1,697	1,697			1,942	1,942
	2.3957	169,620	1,697	171,317	2.9300	194,168	1,942	196,110
1000059400 IIMT - Tech Development Una	allocated							
Classified Salaries	9.3000	465,005		465,005	9.3000	465,004		465,004
Vacation Sick Leave Charges			4,650	4,650			4,651	4,651
	9.3000	465,005	4,650	469,655	9.3000	465,004	4,651	469,655
1000061800 INACTIVE IIMT-Support For I	Or. R. Tyler Miller							
Classified Salaries	0.9780	39,236		39,236				
Langevity Costs		1,200		1,200				
Vacation Sick Leave Charges			392	392				
	0.9780	40,436	392	40,828				
1000062500 Institute For Innovations in Mo	edical Technology-	DOCS Award Richa	ard Wang					
Faculty Salaries	0.2243	62,343		62,343	0.3631	62,343		62,343
Admin & Prof Salaries					0.0551	5,691		5,691
Classified Salaries	0.9784	30,535		30,535	0.3187	24,845		24,845
Longevity Costs		240		24 0		668		668
Vacation Sick Leave Charges			929	929			929	929
_	1.2027	93,118	929	94,047	0.7369	93,547	929	94,476

EDUCATIONAL AND GENERAL FUNDS

·	FY17					FY'	18					
	FTE	Salaries & Wages	Other Expenses	Total	FTE	Salaries & Wages	Other Expenses	Total				
1000063500 Institute For Innovations in Medi	ical Technology-	Pharmacology Core										
Faculty Salaries	0.2722	33,375		33,375		•						
Classified Salaries	0.9848	50,475		50,475			•					
Longevity Costs		193		193	÷							
Vacation Sick Leave Charges			839	839	<u> </u>			· .				
	1.2570	84,043	839	84,882								
1000063600 Institute For Innovations In Tech	nology - HTS/RI	NAi Screening Core						* .				
Faculty Salaries	0.7488	122,293		122,293								
Classified Salaries	0.9359	50,072		50,072								
Vacation Sick Leave Charges			1,724	1,724			*	· .				
and the state of t	1.6847	172,365	1,724	174,089								
			•									
1000070400 Gnobiotics Core Support from II	MT Funds				•		the state					
Faculty Salaries	1.0000	53,600		53,600	0.9710	53,600		53,600				
Classified Salaries	1.4318	44,895		44,895	1.3897	43,574		43,574				
Longevity Costs		174		174		388		388				
Merit Increases	-			* - * * * * * * * * * * * * * * * * * *		1,321		1,321				
Vacation Sick Leave Charges			985	985			985	985				
	2.4318	98,669	985	99,654	2.3607	98,883	985	99,868				
			* .					•				
1000071200 Tsai DOCS Award - IIMT Funde	d .			•			-					
Classified Salaries	1.2730	50,000	.*	50,000	0.9786	50,000	·	50,000				
Longevity Costs		480		480		470		470				
Vacation Sick Leave Charges			500	500			500	500				
and the second s	1.2730	50,480	500	50,980	0,9786	50,470	500	50,970				

EDUCATIONAL AND GENERAL FUNDS

· .		FY17				FY18				
	FTE	Salaries & Wages	Other Expenses	Total	FTE	Salaries & Wages	Other Expenses	Total		
1000083900 IIMT - Sam Wang DOCs AWAR	D									
Faculty Salaries	0.3469	85,000	•	85,000	0.3469	85,000		85,000		
Classified Salaries	0.9346	50,000		50,000	0.9300	50,000		50,000		
Vacation Sick Leave Charges			1,350	1,350			1,350	1,350		
	1.2815	135,000	1,350	136,350	1.2769	135,000	1,350	136,350		

EDUCATIONAL AND GENERAL FUNDS

		FY'	17			FY	18	
	FTE	Salaries & Wages	Other Expenses	Total	FTE	Salaries & Wages	Other Expenses	Total
SubTot Faculty Salaries	12.8546	1,940,514		1,940,514	13.1073	1,911,834		1,911,834
SubTot Admin & Prof Salaries	6.8533	1,003,764		1,003,764	6.0841	929,697		929,697
SubTot Classified Salaries	69.9198	3,804,442		3,804,442	66.2526	3,902,691	•	3,902,691
SubTot Longevity Costs		66,449		66,449		36,555	1	36,555
SubTot Wages Cost	0.6381	19,143		19,143				er e
SubTot Merit Increases		4,120		4,120		22,900		22,900
SubTot Vacation Sick Leave Charges	·		67,725	67,725			67,701	67,701
Object Total	90.2658	6,838,432	67,725	6,906,157	85.4440	6,803,677	67,701	6,871,378

EDUCATIONAL AND GENERAL FUNDS

		FY17				FY18			
	FTE	Salaries & Wages	Other Expenses	Total	FTE	Salaries & Wages	Other Expenses	Total	
1000029800 Institute For Nobel/national	-Academy Biomedica	al Research							
Faculty Salaries	4.9484	680,400		680,400	1.1572	159,114		159,114	
Classified Salaries	3.1802	170,140	٠	170,140	2.9746	238,711		238,711	
Vacation Sick Leave Charges			8,506	8,506			3,979	3,979	
	8.1286	850,540	8,506	859,046	4.1318	397,825	3,979	401,804	
1000030000 Institute For Nobel/natl-Aca	d Biomed Resch - Kl	liewer							
Faculty Salaries	0.5584	109,333		109,333	0.4735	109,333		109,333	
Classified Salaries	0.1567	8,549		8,549	0.1574	8,549		8,549	
Longevity Costs		.167	4	167		192		192	
Vacation Sick Leave Charges			1,179	1,179			1,179	1,179	
	0.7151	118,049	1,179	119,228	0.6309	118,074	1,179	119,253	
ADDROGADO L. W. L. F. M. L. H. M. A.	A Diama d Daniela Ad								
1000031000 Institute For Nobel/natl-Aca				400.074	0.4540	404.000		104.000	
Faculty Salaries	0.7157	169,274		169,274	0.4619	121,660		121,660	
Classified Salaries	0.3990	22,972		22,972	0.4669	22,972		22,972	
Longevity Costs		389		389		76		76	
Vacation Sick Leave Charges			1,923	1,923			1,446	1,446	
	1.1147	192,635	1,923	194,558	0.9288	144,708	1,446	146,154	
1000031100 Institute For Nobel/nati-Aca	d Biomed Resch - St	tull							
Faculty Salaries	0.7168	185,000		185,000	0.6335	185,000		185,000	
Classified Salaries	0.8750	35,000		35,000	0.7410	35,054		35,054	
Longevity Costs		26		26		178		178	
Vacation Sick Leave Charges			2,200	2,200			2,146	2,146	
	1.5918	220,026	2,200	222,226	1.3745	220,232	2,146	222,378	

EDUCATIONAL AND GENERAL FUNDS

· .		FY1	7			FY'	18	·
	FTE	Salaries & Wages	Other Expenses	Total	FTE	Salaries & Wages	Other Expenses	Total
							•	•
1000031200 Inst For Nobel/nati-Acad Biomed	d Resch - Goldst	ein		•		•		
Faculty Salaries	0.6027	197,092		197,092	0.6160	199,514		199,514
Classified Salaries	1.3021	92,762		92,762	1.1863	90,438		90,438
Longevity Costs		2,030	2.5	2,030	. *	2,400		2,400
Wages Cost	0.0025	75		75				
Vacation Sick Leave Charges			2,899	2,899			2,876	2,876
	1.9073	291,959	2,899	294,858	1.8023	292,352	2,876	295,228
						:		
1000031300 Institute For Nobel/nati-Acad Bio	omed Resch - Ol	son		Tananan dari				
Faculty Salaries	0.3648	100,000		100,000	0.3618	100,000		100,000
Classified Salaries	1.9628	100,000		100,000	1.9490	100,001		100,001
Longevity Costs		2,702		2,702		2,864		2,864
Vacation Sick Leave Charges			2,000	2,000			2,000	2,000
	2.3276	202,702	2,000	204,702	2.3108	202,865	2,000	204,865
	•							
1000031400 Institute For Nobel/natl-Acad Bio	omed Resch							
Faculty Salaries	1.0329	156,812		156,812	0.9779	156,812		156,812
Classified Salaries	0.7381	44,713		44,713	0.7344	44,712		44,712
Longevity Costs		1,374	. •	1,374		1,446		1,446
Vacation Sick Leave Charges	i :		2,015	2,015		· · ·	2,016	2,01 <u>6</u>
	1.7710	202,899	2,015	204,914	1.7123	202,970	2,016	204,986
	* 2				· · · · · · · · · · · · · · · · · · ·			
1000032200 Institute For Nobel/natl-Acad Bio	omed Resch - Su	idhof			4.0			
Faculty Salaries	1.4346	185,500		185,500	1.0925	185,500		185,500
Vacation Sick Leave Charges		·	1,855	1,855			1,855	1,855
	1.4346	185,500	1,855	187,355	1.0925	185,500	1,855	187,355

EDUCATIONAL AND GENERAL FUNDS

		FY17				FY1	18	penses Total			
	FTE	Salaries & Wages	Other Expenses	Total	FTE	Salaries & Wages	Other Expenses	Total			
1000032400 Institute For Nobel/natl-Ad	cad Biomed Resch - W	akeland									
Faculty Salaries	1.5814	183,156		183,156	1.5303	183,156		183,156			
Classified Salaries	0.7919	44,919		44,919	0.4666	44,919		44,919			
Longevity Costs		1,797		1,797		1,801	•	1,801			
Vacation Sick Leave Charges			2,281	2,281			2,281	2,281			
	2.3733	229,872	2,281	232,153	1.9969	229,876	2,281	232,157			
1000032900 Institute For Nobel/nati-Ad	cad Biomed Resch - N	orgard									
Faculty Salaries	1.0553	207,000		207,000	1.0000	207,000		207,000			
Vacation Sick Leave Charges			2,070	2,070			2,070	2,070			
	1.0553	207,000	2,070	209,070	1.0000	207,000	2,070	209,070			
1000035800 Institute For Nobel/natl-Ad	cad Biomed Resch-Cel	ll Biology									
Faculty Salaries	0.8792	94,835		94,835	0.8509	94,835		94,835			
Vacation Sick Leave Charges		·	949	949			949	949			
	0.8792	94,835	949	95,784	0.8509	94,835	949	95,784			
1000036100 Institute For Nobel/nati-Ad	cad Biomed Resch-Fitz	2	٠.								
Faculty Salaries	1.1385	341,000		341,000	1.3522	341,000	•	341,000			
Classified Salaries	1.8290	108,419		108,419	1.8566	108,316		108,316			
Longevity Costs		4,594		4,594							
Merit Increases		3,247		3,247		3,350	•	3,350			
Vacation Sick Leave Charges			4,527	4,527			4,527	4,527			
	2.9675	457,260	4,527	461,787	3.2088	452,666	4,527	457,193			

EDUCATIONAL AND GENERAL FUNDS

,		FY	17		FY18			
	FTE	Salaries & Wages	Other Expenses	Total	FTE	Salaries & Wages	Other Expenses	Total
1000036300 Institute For Nobel/natl-Acad	l Biomed Resch-Pas	sare	•			•		
Faculty Salaries	0.4999	69,550		69,550	0.4760	69,550		69,550
Vacation Sick Leave Charges			696	696			696	696
	0.4999	69,550	696	70,246	0.4760	69,550	696	70,246
	× - +							•
1000037500 Institute For Nobel/natl-Acad	l Biomed Resch - Li	Bing	1			•		
Faculty Salaries	0.6499	75,000		75,000	0.6499	75,000		75,000
Vacation Sick Leave Charges			<u>750</u>	750			750	750
	0.6499	75,000	750	75,750	0.6499	75,000	750	75,750
				•	4.5	• .		
1000037600 Institute For Nobel/nati-Acad	Biomed Resch - St	even Patrie						
Faculty Salaries	0.6134	75,000		75,000	0.7149	75,000	•	75,000
Vacation Sick Leave Charges		·	750	750			750	750
	0.6134	75,000	750	75,750	0.7149	75,000	750	75,750
	•		4 1 E					
1000038000 Institute For Nobel/natl-Acad	l Biomed Resch - Je	n Liou						
Faculty Salaries	0.6590	75,000		75,000	0.6399	75,000		75,000
Vacation Sick Leave Charges			750	750		<u> </u>	750	750
	0.6590	75,000	750	75,750	0.6399	75,000	750	75,750
1000038100 Institute For Nobel/natl-Acad								
Faculty Salaries	0.5317	75,000		75,000	0.5000	75,000		75,000
Vacation Sick Leave Charges			750	750			750	750
	0.5317	75,000	750	75,750	0.5000	75,000	750	75,750
1000038200 Institute For Nobel/natl-Acad	LRigmon Parch Vi	ttlor						
	0.6189	ttler 75,000	•	75,000	0.9790	111,600		111,600
Faculty Salaries	0.0169	70,000	750	•	0.5750	111,000	4 446	
Vacation Sick Leave Charges	0.6189	75,000	750 750	750 75,750	0.9790	111,600	1,116 1,116	1,116 112,716
	V.0109	70,000	100	10,100	V.313U	111,000	1,110	112,710

EDUCATIONAL AND GENERAL FUNDS

		FY17				FY [']	18	
	FTE	Salaries & Wages	Other Expenses	Total	FTE	Salaries & Wages	Other Expenses	Total
1000057600 Institute For Nobel/natl-Aca	d Biomed Resch-Ro	senbaum				·		
Faculty Salaries	0.6318	75,000		75,000	0.6073	75,000		75,000
Vacation Sick Leave Charges			<u>750</u> _	750			750	750
	0.6318	75,000	750	75,750	0.6073	75,000	750	75,750
1000058100 Institute For Nobel/nati-Acad	d Biomed Resch-Na	n Yan				•		
Faculty Salaries	0.7543	75,000		75,000	0.7500	75,000		75,000
Vacation Sick Leave Charges			750	750			750	750
	0.7543	75,000	750	75,750	0.7500	75,000	750	75,750
1000058300 Institute For Nobel/nati-Acad	d Biomed Resch-Kat	hryn O'donnell						
Faculty Salaries	0.9665	112,100		112,100	1.1455	112,100		112,100
Vacation Sick Leave Charges			1,121	1,121			1,121	1,121
	0.9665	112,100	1,121	113,221	1.1455	112,100	1,121	113,221
1000060000 Inst For Nobel/natl-Acad Bio	omed Resch-Genetic	s of Host Defense						
Classified Salaries	4.1706	313,589		313,589	4.1628	313,589		313,589
Longevity Costs		8,604		8,604		8,645		8,645
Vacation Sick Leave Charges			3,136	3,136			3,136	3,136
	4.1706	322,193	3,136	325,329	4.1628	322,234	3,136	325,370
1000060500 Endowed Scholar - Support	for Xin Liu, Ph.D.							
Faculty Salaries	0.5667	75,000		75,000	0.6995	75,000		75,000
Vacation Sick Leave Charges			750	750			750	750
	0.5667	75,000	750	75,750	0.6995	75,000	750	75,750

EDUCATIONAL AND GENERAL FUNDS

		FY1	17		·	FY1	8	<u> </u>
	FTE	Salaries & Wages	Other Expenses	Total	FTE	Salaries & Wages	Other Expenses	Total
1000060700 Institute For Nobel/nati-Ac	ad Biomed Resch-Yo	nghao Yu		,				
Faculty Salaries	0.6124	75,000		75,000	0.5682	75,000		75,000
Vacation Sick Leave Charges			750	750			750	750
	0.6124	75,000	750	75,750	0.5682	75,000	750	75,750
	•							
1000060800 Institute For Nobel/natl-Ac	ad Biomed Resch - Re	osen		•	·			•
Faculty Salaries	1.4256	229,102		229,102	1.6860	244,461		244,461
Classified Salaries	3.3174	228,010	•	228,010	3.9512	247,989		247,989
Longevity Costs		6,960	* 4	6,960		7,200		7,200
Merit Increases		8,716		8,716		7,302		7,302
Vacation Sick Leave Charges		*****	4,659	4,659	ANTONINE SENSO SESSO SE A SESSO SE SE SESSO SE	Annual Control of the	4,998	4,998
	4.7430	472,788	4,659	477,447	5.6372	506,952	4,998	511,950
1000061500 Institute For Nobel/Natl-Ad	ad Biomed Resch - S	upport for Ryan Hib	bs					
Faculty Salaries	0.6267	75,000	÷	75,000	0.6168	75,000		75,000
Vacation Sick Leave Charges		·	750	750			750	750
-	0.6267	75,000	750	75,750	0.6168	75,000	750	75,750
:						•	1. · · · · · · · · · · · · · · · · · · ·	
1000061600 Institute For Nobel/Natl-Ac	ad Biomed Resch - S	upport for Zhigao W	ang	•	•			
Faculty Salaries	0.6405	75,000	•	75,000	0.6378	75,000		75,000
Vacation Sick Leave Charges			750	750			750	750
	0.6405	75,000	750	75,750	0.6378	75,000	750	75,750
1000061700 Institute For Nobel/nat-Aca	ad Riamod rooch - Dr	Schooning	e.				* .	
	0.5467	75,000		75,000	0.7083	86,772		86,772
Faculty Salaries	0.0407	75,000	750		0.7083	00,172	868	868
Vacation Sick Leave Charges	0.5467	75,000	<u>750</u> -	750 75,750	0.7083	86,772	868	<u>87,640</u>
	0.0407	10,000		10,100		STORES OF THE STORES OF THE STORES		

EDUCATIONAL AND GENERAL FUNDS

· _	FY17				FY18			
	FTE	Salaries & Wages	Other Expenses	Total	FTE	Salaries & Wages	Other Expenses	Total
1000062000 Institute For Nobel / National A	cademy of Biome	dical Research - Jac	gaman			÷		
Faculty Salaries	0.6714	75,000	•	75,000	1.0000	111,000		111,000
Vacation Sick Leave Charges			750	750			1,110	1,110
Taballon Glok Eduvo Bridigeo	0.6714	75,000	750	75,750	1.0000	111,000	1,110	112,110
1000062100 Endowed Scholar - Mukhopad	hvav					•		
Faculty Salaries	0.4382	57,536		57,536	0.5976	68,189		68,189
Vacation Sick Leave Charges		•	576	576			682	682
s a	0.4382	57,536	576	58,112	0.5976	68,189	682	68,871
1000062200 Endowed Scholar-Nam								
Faculty Salaries	0.5295	56,536		56,536	0.6232	71,489		71,489
Vacation Sick Leave Charges			566	566		·	715	715
-	0.5295	56,536	566	57,102	0.6232	71,489	715	72,204
1000064100 Institute For Nobel / National /	Academy of Biome	edical Research-Sup	port For Dr. Winter					
Faculty Salaries	0.5025	53,336	•	53,336	0.5030	57,389	•	57,389
Vacation Sick Leave Charges	5.5525		534	534			574	574
Pacadon Clor Edayo Chargo	0.5025	53,336	534	53,870	0.5030	57,389	574	57,963
1000065300 Endowed Scholar Support - N	obel Funds - Dr. T	opak			·			
Faculty Salaries	0.5580	65,236		65,236	0.6622	81,588		81,588
Vacation Sick Leave Charges		,	653	653			818	818
	0.5580	65,236	653	65,889	0.6622	81,588	818	82,406

EDUCATIONAL AND GENERAL FUNDS

		FY	17			FY1	· · · · · · · · · · · · · · · · · · ·	
	FTE	Salaries & Wages	Other Expenses	Total	FTE	Salaries & Wages	Other Expenses	Total
1000070000 Endowed Scholar support fr	om Nahal enacial ita	um funde - Collins						
Faculty Salaries	0.5400	60,036	1	60,036	0.5663	67,389		67,389
Vacation Sick Leave Charges	0.0400	00,000	601	601	0.0000		674	674
Vacation Sick Leave Charges	0.5400	60,036	601	60,637	0.5663	67,389	674	68,063
								55,555
1000070100 Endowed Scholar support fro	om Nobel special ite	ım funds - Henne		-		•		
Faculty Salaries	0.4547			60,036	0.6057	70,689		70,689
Vacation Sick Leave Charges			601	601			707	707
	0.4547	60,036	601	60,637	0.6057	70,689	707	71,396
1000071700 Banaszynski Endowed Scho	lar Support-Nobel S	special Item						
Faculty Salaries	0.5272	54,936		54,936	0.6175	69,789		69,789
Vacation Sick Leave Charges			550	550			698	698
	0.5272	54,936	550	55,486	0.6175	69,789	698	70,487
					· ·			
1000080200 Endowed Scholar - Brad Pfe	iffer		g.		-			1.
Faculty Salaries	0.4984	49,736		49,736	0.5984	63,489	-	63,489
Vacation Sick Leave Charges			498	498			636	636
	0.4984	49,736	498	50,234	0.5984	63,489	636	64,125
								•
1000080300 Recruitment Support- Lenora	a Volk						-	•
Faculty Salaries	0.9709	100,000		100,000	0.9425	100,000		100,000
Vacation Sick Leave Charges			1,000	1,000			1,000	1,000
	0.9709	100,000	1,000	101,000	0.9425	100,000	1,000	101,000
						•		
1000080400 Endowed Scholar Support-N	Nobel Special Item-V	Vei Xu		•				
Faculty Salaries	0.5387	59,736		59,736	0.6339	73,789	•	73,789
Vacation Sick Leave Charges			598	598			739	739
	0.5387	59,736	598	60,334	0.6339	73,789	739	74,528

EDUCATIONAL AND GENERAL FUNDS

		FY1	17			FY1	8	
	FTE	Salaries & Wages	Other Expenses	Total	FTE	Salaries & Wages	Other Expenses	Total
1000080500 Reese Endowed Scholar	support - Nobel specia	al item Funds				,		
Faculty Salaries	0.5215	56,736		56,736	0.5948	67,389		67,389
Vacation Sick Leave Charges			568	568			674	674
	0.5215	56,736	568	57,304	0.5948	67,389	674	68,063
1000080600 Endowed Scholar support	from Nobel Special Ite	ern Funds - Tagliabr	acci					
Faculty Salaries	0.3915	52,736		52,736	0.5805	63,389		63,389
Vacation Sick Leave Charges			528	528			634	634
	0.3915	52,736	528	53,264	0.5805	63,389	634	64,023
1000082600 Endowed Scholar support	from Nobel special ite	ım funds - Peter M D) Oouglas					
Faculty Salaries	0.4126	56,736	-	56,736	0.5948	67,388		67,388
Vacation Sick Leave Charges		·	568	568		•	674	674
	0.4126	56,736	568	57,304	0.5948	67,388	674	68,062
1000082700 Endowed Scholar support	from Nobel special ite	m funds - Milo M Lir	1					
Faculty Salaries	0.6611	75,000		75,000	0.6327	71,689		71,689
Vacation Sick Leave Charges		·	750	750			717	717
	0.6611	75,000	750	75,750	0.6327	71,689	717	72,406
1000082800 Institute For Nobel/natl-Ac	ad -Dr. Kendra Freder	ick						
Faculty Salaries	0.5274	56,736		56,736	0.6346	72,278		72,278
Vacation Sick Leave Charges		30,.00	568	568		,	723	723
Vacatori Cick Ecave Criaiges	0.5274	56,736	568	57,304	0.6346	72,278	723	73,001
4000000000 Nations For Nahalizati Ass	ad Biamad Basab - Fa	- t						
1000082900 Nstitute For Nobel/natl-Ac		_		EC 700	0.6246	79 979		70 070
Faculty Salaries	0.5274	56,736	F00	56,736	0.6346	72,278	700	72,278
Vacation Sick Leave Charges	0.5274	56,736	568 568	568 57,304	0.6346	72,278	723 723	723 73,001
	0.5214	30,730		07,304	0.0040	12,210	143	73,001

EDUCATIONAL AND GENERAL FUNDS

Research Nobel/National Academy Biomed Research

		FY17				FY18			
-	FTE	Salaries & Wages	Other Expenses	Total	FTE	Salaries & Wages	Other Expenses	Total	
1000083200 Endowed Scholar support from	Nobel special iter	m funds - Conacci-S	Sorrell			`		•	
Faculty Salaries	0.5274	56,736		56,736	0.6239	70,689		70,689	
Vacation Sick Leave Charges			568	568			707	707	
_	0.5274	56,736	568	57,304	0.6239	70,689	707	71,396	
1000085200 Institute Nobel for Dr. Joachimia	ak .			•				•	
Faculty Salaries					0.5479	62,389		62,389	
Vacation Sick Leave Charges							624	624	
					0.5479	62,389	624	63,013	
		-							
1000087400 Institute For Nobel/natl-Acad - 0	Sammon								
Faculty Salaries					0.6667	68,000		68,000	
Vacation Sick Leave Charges				2.1	3.333.	00,000	680	680	
		· ·			0.6667	68,000	680	68,680	
		······································							
1000087600 Dr. Todd Roberts - Nobel									
				•	0.0050	74.000		74 000	
Faculty Salaries					0.6259	71,289		71,289	
Vacation Sick Leave Charges					0.6050	74 200	713	713	
and the second s					0.6259	71,289	713	72,002	

EDUCATIONAL AND GENERAL FUNDS

Research Nobel/National Academy Biomed Research

		FY	17			FY18				
	FTE	Salaries & Wages	Other Expenses	Total	FTE	Salaries & Wages	Other Expenses	Total		
SubTot Faculty Salaries	35.1711	5,023,694		5,023,694	35.3735	4,938,985		4,938,985		
SubTot Classified Salaries	18.7228	1,169,073		1,169,073	18.6468	1,255,250		1,255,250		
SubTot Longevity Costs		28,643		28,643		24,802		24,802		
SubTot Wages Cost	0.0025	75		75				•		
SubTot Merit Increases		11,963		11,963		10,652		10,652		
SubTot Vacation Sick Leave Charges			62,061	62,061			61,981	61,981		
Object Total	53.8964	6,233,448	62,061	_6,295,509	54.0203	6,229,689	61,981	6,291,670		

Research
Special Item - Metroplex Comprehensive Medical Imaging Center

	· · · · · · · · · · · · · · · · · · ·	FY.	17			FY'	8	
	FTE	Salaries & Wages	Other Expenses	Total	FTE	Salaries & Wages	Other Expenses	Total
				•				.*
1000025800 Advanced Imaging - Airc Admir	nistration							
Faculty Salaries	1.6950	168,947		168,947	4.2129	508,826		508,826
Classified Salaries	3.2694	178,500		178,500	8.0942	423,157		423,157
Longevity Costs		2,139		2,139		8,103	•	8,103
Merit Increases		5,301		5,301		12,312		12,312
Vacation Sick Leave Charges	<u> </u>		3,528	3,528			9,443	9,443
_	4.9644	354,887	3,528	358,415	12.3071	952,398	9,443	961,841
				٠	-			
1000025900 Advanced Imaging - Metabolish	n				•		* * .	
Faculty Salaries	5.3716	394,879		394,879	0.4553	55,000		55,000
Classified Salaries	5.2794	244,407		244,407				
Longevity Costs		5,543		5,543				
Merit Increases		7,260		7,260			•	
Vacation Sick Leave Charges			6,466	6,466		·	550	550
	10.6510	652,089	6,466	658,555	0.4553	55,000	550	55,550
	4.							
1000026400 Advanced Imaging - Phelps	•					•		
Faculty Salaries	0.4498	73,418		73,418	0.4500	75,621		75,621
Classified Salaries	2.1949	102,424		102,424	2.0000	101,172		101,172
Longevity Costs		2,400	•	2,400		2,400		2,400
Wages-Cost	0.0404	1,212		1,212	0.0854	4,272		4,272
Merit Increases		1,825		1,825		3,180		3,180
Vacation Sick Leave Charges			1,789	1,789		<u>.</u>	1,843	1,843
<u> </u>	2.6851	181,279	1,789	183,068	2.5354	186,645	1,843	188,488

EDUCATIONAL AND GENERAL FUNDS

Research
Special Item - Metroplex Comprehensive Medical Imaging Center

•••		FY	17		FY18			
·	FTE	Salaries & Wages	Other Expenses	Total	FTE	Salaries & Wages	Other Expenses	Total
1000026500 Advanced Imaging - Phelps								
Faculty Salaries	0.4498	73,418		73,418	0.4500	75,621		75,621
Classified Salaries	4.2245	204,521		204,521	4.2000	204,560		204,560
Longevity Costs		960		960		960		960
Merit Increases		•				6,097		6,097
Vacation Sick Leave Charges			2,780	2,780			2,863	2,863
=	4.6743	278,899	2,780	281,679	4.6500	287,238	2,863	290,101
1000026600 Advanced Imaging - Fitz								
Faculty Salaries	0.2354	26,016		26,016	0.1359	26,016	•	26,016
Classified Salaries	1.0849	60,232		60,232	0.9219	60,233		60,233
Longevity Costs		1,755		1,755		898		898
Vacation Sick Leave Charges			863	863			863	863
•	1.3203	88,003	863	88,866	1.0578	87,147	863	88,010
1000026800 Advanced Imaging - Anderson						•		
Faculty Salaries	2.7934	445,876		445,876	2.8158	412,590		412,590
Classified Salaries	1.4135	124,638		124,638	2.0943	151,196		151,196
Longevity Costs		2,365		2,365		2,620		2,620
Wages Cost	0.0799	2,398		2,398				
Merit Increases						9,126		9,126
Vacation Sick Leave Charges			5,729	5,729			5,730	5,730
_	4.2868	575,277	5,729	581,006	4.9101	575,532	5,730	581,262

Research Special Item - Metroplex Comprehensive Medical Imaging Center

	FY17					FY'	18	
	FTE	Salaries & Wages	Other Expenses	Total	FTE	Salaries & Wages	Other Expenses	Total
1000026900 Advanced Imaging - Parkey	•	-		0				
Faculty Salaries	3.2283	655,170		655,170	3.0263	655,170		655,170
Admin & Prof Salaries	0.2769	36,890		36,890	0.4368	63,740		63,740
Classified Salaries	0.9737	61,573		61,573	0.5516	40,278		40,278
Longevity Costs	0.0.0.	1,609		1,609	2.0010	10,210		
Merit Increases		5,586		5,586				
Vacation Sick Leave Charges		0,000	7,592	7,592			7,592	7,592
	4.4789	760,828	7,592	768,420	4.0147	759,188	7,592	766,780
				*				
1000027000 Advanced Imaging - Comp Mo	edical Imaging - To	mchick						
Faculty Salaries	2.0340	192,300	100	192,300	2.2416	209,817		209,817
Classified Salaries	0.9776	47,009		47,009	0.6619	36,710		36,710
Longevity Costs		3,600		3,600		2,383		2,383
Merit Increases		1,391		1,391		1,446		1,446
Vacation Sick Leave Charges		. ,	2,407	2,407			2,427	2,427
	3.0116	244,300	2,407	246,707	2.9035	250,356	2,427	252,783
		• • •				-		
1000027100 Advanced Imaging - Comp Mo	edical Imaging - Ta	mminga	x = x + x + x + y = x + y + y = x +					
Faculty Salaries	1.1233	197,864		197,864	2.0793	197,864		197,864
Vacation Sick Leave Charges			1,979	1,979	4		1,979	1,979
	1.1233	197,864	1,979	199,843	2.0793	197,864	1,979	199,843
	•							
1000027600 Advanced Imaging-Pathology						÷		
Faculty Salaries	0.2099	51,098		51,098	0.1916	51,098		51,098
Vacation Sick Leave Charges		<u> </u>	<u>511</u>	511			511	511
	0.2099	51,098	511	51,609	0.1916	51,098	511	51,609

Research
Special Item - Metroplex Comprehensive Medical Imaging Center

·		FY	17			FY1	8	
	FTE	Salaries & Wages	Other Expenses	Total	FTE	Salaries & Wages	Other Expenses	Total
1000028400 Advanced Imaging-Anesthesiology	,					·		
Classified Salaries	2.9617	96,869		96,869	2.3455	94,894		94,894
Longevity Costs		240		240		323		323
Merit Increases		3,131	•	3,131		5,157	-	5,157
Vacation Sick Leave Charges		<u> </u>	1,000	1,000			949	949
· —	2.9617	100,240	1,000	101,240	2.3455	100,374	949	101,323
1000028500 Advanced Imaging-Dermatology								
Faculty Salaries	0.2401	50,900	•	50,900	0.3463	50,900		50,900
Admin & Prof Salaries	0.1910	18,600		18,600	0.1889	18,600		18,600
Longevity Costs		562		562		545		545
Vacation Sick Leave Charges			695	695			695	695
	0.4311	70,062	695	70,757	0.5352	70,045	695	70,740
1000028700 Advanced Imaging-Internal Medicia	ne							
Faculty Salaries	1.3914	305,316		305,316	1.5516	314,475		314,475
Classified Salaries	1.2827	66,707		66,707	1.3426	68,636		68,636
Longevity Costs		1,325		1,325				
Merit increases		1,992		1,992		2,123		2,123
Vacation Sick Leave Charges			3,740	3,740			3,853	3,853
	2.6741	375,340	3,740	379,080	2.8942	385,234	3,853	389,087

Research Special Item - Metroplex Comprehensive Medical Imaging Center

·	FY17				·	FY1	8	Total 56,768 568			
	FTE	Salaries & Wages	Other Expenses	Total	FTE	Salaries & Wages	Other Expenses	Total			
1000028800 Advanced Imaging-Neurology	* .	•									
Faculty Salaries	0.2500	56,768		56,768	0.2673	56,768		·			
Vacation Sick Leave Charges			568	568	<u> </u>		568				
· . 	0.2500	56,768	568	57,336	0.2673	56,768	568	57,336			
1000029000 Advanced Imaging-Ophthalmok	ogy							•			
Faculty Salaries	0.0540	8,911		8,911	0.0534	8,911		8,911			
Classified Salaries	0.5320	38,768		38,768	0.5492	38,768		38,768			
Longevity Costs	* * * .	1,215		1,215		1,216	•	1,216			
Vacation Sick Leave Charges	· · ·		477	477			477	477			
	0.5860	48,894	477	49,371	0.6026	48,895	477	49,372			
1000029200 Advanced Imaging-Molecular Bi	iology			•			•	:			
Faculty Salaries	1.5049	237,249		237,249	1.5434	237,250		237,250			
Classified Salaries	0.4868	15,401		15,401	0.4875	15,401		15,401			
Longevity Costs		572		572		623		623			
Vacation Sick Leave Charges			2,526	2,526			2,526	2,526			
_	1.9917	253,222	2,526	255,748	2.0309	253,274	2,526	255,800			
							**				
1000029300 Advanced Imaging-Physiology		•					· -				
Faculty Salaries	0.3522	47,691		47,691	0.3138	47,691		47,691			
Classified Salaries	2.5659	127,987		127,987	2.6734	128,023		128,023			
Longevity Costs		1,533	į.	1,533		1,022		1,022			
Vacation Sick Leave Charges			1,757	1,757		<u> </u>	1,722	1,722			
	2.9181	177,211	1,757	178,968	2.9872	176,736	1,722	178,458			

Research Special Item - Metroplex Comprehensive Medical Imaging Center

•		FY	17		FY18			
	FTE	Salaries & Wages	Other Expenses	Total	FTE	Salaries & Wages	Other Expenses	Total
1000029400 Advanced Imaging-Simmo	ns Cancer Center							
Faculty Salaries	0.2018	38,896		38,896	0.1927	38,896		38,896
Vacation Sick Leave Charges			389	389			389	389
	0.2018	38,896	389	39,285	0.1927	38,896	389	39,285
1000029500 Advanced Imaging - Psych	iatry							
Faculty Salaries	0.8119	200,000		200,000	1.2068	200,000	•	200,000
Classified Salaries	3.4273	194,175		194,175	3.0271	194,175		194,175
Longevity Costs		2,198		2,198	·	2,724		2,724
Merit Increases		5,825		5,825	·	5,825		5,825
Vacation Sick Leave Charges			4,000	4,000			4,000	4,000
	4.2392	402,198	4,000	406,198	4.2339	402,724	4,000	406,724
1000029700 Metroplex Comprehensive	Medical Imaging Cen	ter-Unallocated		•				
Faculty Salaries	0.9433	129,700		129,700				
Classified Salaries	3.6366	194,561	•	194,561	5.3700	287,297		287,297
Vacation Sick Leave Charges			3,243	3,243	<u> </u>		2,873	2,873
	4.5799	324,261	3,243	327,504	5.3700	287,297	2,873	290,170
1000060900			•.					
Faculty Salaries	1.3618	147,352		147,352	1.5698	152,993		152,993
Classified Salaries	1.0700	32,180		32,180	1.1584	41,699		41,699
Longevity Costs		446	•	446		686		686
Merit Increases		1,382		1,382		1,041		1,041
Vacation Sick Leave Charges			1,809	1,809			1,958	1,958
	2.4318	181,360	1,809	183,169	2,7282	196,419	1,958	198,377

EDUCATIONAL AND GENERAL FUNDS

Research Special Item - Metroplex Comprehensive Medical Imaging Center

		FY'	17		-	FY	18	·
	FTE	Salaries & Wages	Other Expenses	Total	FTE	Salaries & Wages	Other Expenses	Total
1000062600 Metroplex Comprehensive M	adiaal Imaaina Can	tor Anntony Color	y Cunnert					
		•	y Support					
Faculty Salaries	1.3578	155,393		155,393	0.8228	155,393		155,393
Classified Salaries	0.0760	3,636		3,636	0.0644	3,648		3,648
Longevity Costs		18		18		16		16
Wages Cost	3.0004	90,011		90,011	2.8388	85,165	**	85,165
Ment Increases			V			4,833		4,833
Vacation Sick Leave Charges	· · · · · · · · · · · · · · · · · · ·		2,490	2,490			2,491	2,491
	4.4342	249,058	2,490	251,548	3.7260	249,055	2,491	251,546
							•	
1000084400 Comprehensive Medical Imag	ging - Dept of Bioin	formatics		÷. *	*			
Faculty Salaries	0.0727	10,000	•	10,000				1.0
Vacation Sick Leave Charges		+	100	100		<u> </u>	<u> </u>	<u> </u>
	0.0727	10,000	100	10,100				

Research Special Item - Metroplex Comprehensive Medical Imaging Center

		FY1	7		FY18				
	FTE	Salaries & Wages	Other Expenses	Total	FTE	Salaries & Wages	Other Expenses	Total	
SubTot Faculty Salaries	26.1324	3,667,162		3,667,162	23.9266	3,530,900		3,530,900	
SubTot Admin & Prof Salaries	0.4679	55,490		55,490	0.6257	82,340		82,340	
SubTot Classified Salaries	35.4569	1,793,588		1,793,588	35.5420	1,889,847		1,889,847	
SubTot Longevity Costs		28,480		28,480		24,519		24,519	
SubTot Wages Cost	3.1207	93,621		93,621	2.9242	89,437		89,437	
SubTot Merit Increases		33,693		33,693		51,140	•	51,140	
SubTot Vacation Sick Leave Charges			56,438	56,438			56,302	56,302	
Object Total	65.1779	5,672,034	56,438	5,728,472	63.0185	5,668,183	56,302	5,724,485	

EDUCATIONAL AND GENERAL FUNDS

Research Special Item - Center for Obesity, Diabetes & Metabolism

		FY17				FY18				
· · · · · · · · · · · · · · · · · · ·	FTE	Salaries & Wages	Other Expenses	Total	FTE *	Salaries & Wages	Other Expenses	Total		
1000053300 UnallocatedObesity, Diabet	oc & Motobolism	•				:				
Faculty Salaries	0.4883	67,143	-	67,143				•		
Classified Salaries	1.2550	100,715		100,715	0.8303	66,630		66,630		
Vacation Sick Leave Charges			1,679	1,679			667	667		
	1.7433	167,858	1,679	169,537	0.8303	66,630	. 667	. 67,297		
								· 		
1000053400 Obesity, Diabetes & Metabolis	m - Biochemistry				• •		•			
Faculty Salaries	1.1516	192,765		192,765	1.0622	166,051	-	166,051		
Classified Salaries	0.8415	43,198	•	43 198	0.8415	70,180		70,180		
Longevity Costs		1,414		1,414	•	1,498		1,498		
Vacation Sick Leave Charges			2,360	2,360	<u> </u>		2,092	2,092		
	1.9931	237,377	2,360	239,737	1.9037	237,729	2,092	239,821		
			:							
1000053500 Obesity, Diabetes & Metabolisi	m - Cell Biology						* .			
Faculty Salaries	0.4938	71,191		71,191	0.4859	71,191		71,191		
Classified Salaries	1.1880	92,256		92,256	1.2238	97,717		97,717		
Longevity Costs		1,996		1,996		2,028		2,028		
Merit Increases		7,953		7,953		2,492		2,492		
Vacation Sick Leave Charges			1,714	1,714			1,714	1,714		
	1.6818	173,396	1,714	175,110	1.7097	173,428	1,714	175,142		

EDUCATIONAL AND GENERAL FUNDS

Research Special Item - Center for Obesity, Diabetes & Metabolism

		FY17				FY18		
	FTE	Salaries & Wages C	Other Expenses	Total	FTE	Salaries & Wages	Other Expenses	Total
1000053600 Obesity, Diabetes & Metab	polism - Molecular Bio	logy						
Faculty Salaries	0.5082	80,363		80,363	0.4908	80,363		80,363
Vacation Sick Leave Charges			804	804			804	804
	0.5082	80,363	804	81,167	0.4908	80,363	804	81,167
1000053700 Obesity, Diabetes & Metab	oolism - Molecular Ge	netics						
Faculty Salaries	3.3587	367,204		367,204	3.7418	370,084		370,084
Classified Salaries	2.4248	147,742		147,742	2.1692	144,891		144,891
Longevity Costs		1,993		1,993		2,880		2,880
Vacation Sick Leave Charges			5,150	5,150			5,121	5,121
	5.7835	516,939	5,150	522,089	5.9110	517,855	5,121	522,976
1000053800 Obesity, Diabetes & Metab	oolism - Pharmacology	,						
Faculty Salaries	3.3463	423,000		423,000	1.8701	228,594		228,594
Classified Salaries	4.1622	219,337		219,337	3.7811	197,406		197,406
Longevity Costs		2,603		2,603		2,319		2,319
Merit Increases		20,663		20,663		•	*	
Vacation Sick Leave Charges			6,630	6,630			4,261	4,261
	7.5085	665,603	6,630	672,233	5.6512	428,319	4,261	432,580

Research Special Item - Center for Obesity, Diabetes & Metabolism

	FY17					FY18			
	FTE	Salaries & Wages	Other Expenses	Total	FTE	Salaries & Wages	Other Expenses	Total	
	· ·	•							
1000053900 Obesity, Diabetes & Metab	olism - Physiology						•	:	
Faculty Salaries	0.8678	142,733		142,733	1.0574	139,433		139,433	
Classified Salaries	0.6771	29,931	•	29,931	0.6500	33,231		33,231	
Longevity Costs					•	593		593	
Vacation Sick Leave Charges			1,727	1,727			1,727	1,727	
	1.5449	172,664	1,727	174,391	1.7074	173,257	1,727	174,984	
			÷				•		
1000054000 Obesity, Diabetes & Metabo	olism - Mcdermott Ce	nter				•			
Faculty Salaries	0.5998	90,524		90,524	2.0026	305,653		305,653	
Admin & Prof Salaries	0.3137	67,006		67,006	0.2104	46,905		46,905	
Vacation Sick Leave Charges	<u> </u>		1,576	1,576	· · · · · · · · · · · · · · · · · · ·		3,526	3,526	
	0.9135	157,530	1,576	159,106	2.2130	352,558	3,526	356,084	
	·								
1000054300 Obesity, Diabetes & Metabo		ine							
Faculty Salaries	14.6244	2,507,141		2,507,141	15.1200	2,420,402		2,420,402	
Classified Salaries	8.5741	512,766		512,766	12.0474	687,300		687,300	
Longevity Costs		11,828		11,828				**	
Merit Increases		15,383		15,383		14,747	$(x,y) = \frac{1}{2\pi i} (x,y) + \frac{1}{2\pi i} (x,y)$	14,747	
Vacation Sick Leave Charges			30,353	30,353	· · · · · · · · · · · · · · · · · · ·		31,225	31,225	
	23,1985	3,047,118	30,353	3,077,471	27.1674	3,122,449	31,225	3,153,674	

Research Special Item - Center for Obesity, Diabetes & Metabolism

		FY	17			FY1	18		
	FTE	Salaries & Wages	Other Expenses	Total	FTE	Salaries & Wages	Other Expenses	Total	
1000054400 Obesity, Diabetes & Metabo	ilism - Neurology								
Faculty Salaries	0.2760	60,711		60,711	0.2917	60,711		60,711	
Classified Salaries	0.9452	72,432		72,432	0.9226	72,432		72,432	
Longevity Costs		1,837		1,837	•	1,375		1,375	
Vacation Sick Leave Charges	-		1,332	1,332			1,332	1,332	
	1.2212	134,980	1,332	136,312	1.2143	134,518	1,332	135,850	
1000054500 Obesity, Diabetes & Metabo	lism - Ob/gyn								
Faculty Salaries	1.7860	236,118		236,118	1.4050	236,118		236,118	
Classified Salaries	3.2932	194,122		194,122	3.7907	193,439		193,439	
Longevity Costs	•	6,930		6,930		7,568		7,568	
Merit Increases		5,120		5,120		5,803		5,803	
Vacation Sick Leave Charges			4,354	4,354			4,354	4,354	
	5.0792	442,290	4,354	446,644	5.1957	442,928	4,354	447,282	
·	•								
1000054600 Obesity, Diabetes & Metabo	lism - Ophthalmolog	у							
Faculty Salaries	0.0318	6,781		6,781	0.0225	6,781		6,781	
Classified Salaries	1.6628	93,006		93,006	1.6536	93,021		93,021	
Longevity Costs		1,504		1,504		1,504		1,504	
Vacation Sick Leave Charges			998	998			983	983	
	1.6946	101,291	998	102,289	1.6761	101,306	983	102,289	

Research Special Item - Center for Obesity, Diabetes & Metabolism

		FY17_				FY1		
	FTE	Salaries & Wages	Other Expenses	Total	FTE	Salaries & Wages	Other Expenses	Total
1000054700 Obesity, Diabetes & Metabol	lism - Pathology							
Faculty Salaries	1.3722	211,213		211,213	0.9640	211,213		211,213
Classified Salaries	2.6282	114,924		114,924	2.6038	114,924		114,924
Longevity Costs		4,227		4,227		4,099		4,099
Merit Increases		3,448		3,448		3,448		3,448
Vacation Sick Leave Charges		0,110	3,296	3,296			3,296	3,296
vacation old Leave Onlinges	4.0004	333,812	3,296	337,108	3.5678	333,684	3,296	336,980
								-
1000054800 Obesity, Diabetes & Metabo	lism - Pediatrics			. '				•
Faculty Salaries	1.1459	220,044		220,044	0.8692	170,055		170,055
Classified Salaries	0.0121	12,309		12,309	0.9467	62,308	est of the second	62,308
Longevity Costs		760		760		760		760
Vacation Sick Leave Charges			2,323	2,323			2,313	2,313
	1.1580	233,113	2,323	235,436	1.8159	233,123	2,313	23 <u>5,43</u> 6
1000054900 Obesity, Diabetes & Metabol	lism - Psychiatry	10 mg						
Faculty Salaries	0.3717	79,360		79,360	0.3648	79,360		79,360
Vacation Sick Leave Charges			794	794			794	794
	0.3717	79,360	794	80,154	0.3648	79,360	794	80,154

Research Special Item - Center for Obesity, Diabetes & Metabolism

		. FY	17			FY	18	
	FTE	Salaries & Wages	Other Expenses	Total	FTE	Salaries & Wages	Other Expenses	Total
1000055000 Obesity, Diabetes & Metabo	lism - Surgery							
Faculty Salaries	0.5233	140,000		140,000	0.4315	140,000		140,000
Classified Salaries	0.5354	60,000		60,000	0.5497	60,000		60,000
Longevity Costs	•	270		270		264		264
Vacation Sick Leave Charges			2,000	2,000			2,000	2,000
	1.0587	200,270	2,000	202,270	0.9812	200,264	2,000	202,264
1000064000 Rana Gupta Commitment								
Faculty Salaries					0.2000	25,260		25,260
Classified Salaries	0.2647	14,163		14,163	1.0000	45,445		45,44 5
Vacation Sick Leave Charges			142	142			707	707
	0.2647	14,163	142	14,305	1.2000	70,705	707	71,412
1000064600 Laurent Gautron Commitme	nt							
Classified Salaries	1.9881	49,500	•	49,500	0.7961	23,001		23,001
Longevity Costs		240		240				
Vacation Sick Leave Charges			495	495			230	230
-	1.9881	49,740	495	50,235	0.7961	23,001	230	23,231
1000083500 Obesity, Diabetes & Metabo	lism ¿ Chen Liu Cor	nmitment						
Classified Salaries	-				1.0000	26,000		26,000
Vacation Sick Leave Charges	<u>.</u>						260	260
					1.0000	26,000	260	26,260

EDUCATIONAL AND GENERAL FUNDS

Research Special Item - Center for Obesity, Diabetes & Metabolism

•		FY'	17			FY	18	
	FTE	Salaries & Wages	Other Expenses	Total	FTE	Salaries & Wages	Other Expenses	Total
SubTot Faculty Salaries	30.9458	4,896,291		4,896,291	30.3795	4,711,269	41	4,711,269
SubTot Admin & Prof Salaries	0.3137	67,006		67,006	0.2104	46,905		46,905
SubTot Classified Salaries	30.4524	1,756,401	•	1,756,401	34.8065	1,987,925		1,987,925
SubTot Longevity Costs		35,602		35,602		24,888		24,888
SubTot Merit Increases		52,567		52,567		26,490		26,490
SubTot Vacation Sick Leave Charges			67,727	67,727			67,406	67,406
Object Total	61.7119	6,807,867	67,727	6,875,594	65.3964	6,797,477	67,406	6,864,883

Research
Special Item - Center for Treatment and Research on Sickle Cell Disease

		FY	17	<u> </u>		FY'	8	
	FTE	Salaries & Wages	Other Expenses	Total	FTE	Salaries & Wages	Other Expenses	Total
1000052000 Ctr Treatment & Research	On Sickle Cell Disea:	se-Porteus						•
Faculty Salaries	1.0423	196,543		196,543	1.0304	196,543		196,543
Classified Salaries	1.7120	88,000		88,000	1.7120	88,000		88,000
Longevity Costs		4,292		4,292		4,292		4,292
Vacation Sick Leave Charges			2,846	2,846			2,846	2,846
	2.7543	288,835	2,846	291,681	2.7424	288,835	2,846	291,681
	•	•						
1000052100 Ctr Treatment & Research	On Sickle Cell Disea	se-Buchanan						
Faculty Salaries	1.2338	140,000		140,000	1,1491	140,000	•	140,000
Vacation Sick Leave Charges			1,400	1,400		· .	1,400	1,400
	1.2338	140,000	1,400	141,400	1.1491	140,000	1,400	141,400
1000052200 Ctr Treatment & Research	On Sickle Cell Diseas	se-Fitz						
Faculty Salaries	1.9591	421,961		421,961	1.8347	421,961		421,961
Vacation Sick Leave Charges			4,220	4,220			4,220	4,220
	1.9591	421,961	4,220	426,181	1.8347	421,961	4,220	426,181
1000052400 Ctr Treatment & Research	On Sickle Cell Diseas	se-Friedberg		,				
Faculty Salaries	0.1982	50,000		50,000	0.2009	50,000		50,000
Vacation Sick Leave Charges			500	500			500	500
	0.1982	50,000	500	50,500	0.2009	50,000	500	50,500

EDUCATIONAL AND GENERAL FUNDS

Research Special Item - Center for Treatment and Research on Sickle Cell Disease

<u>-</u>		FY1	7 .			FY1	8	•
-	FTE	Salaries & Wages	Other Expenses	Total	FTE	Salaries & Wages	Other Expenses	Total
	•		-					
1000052700 Ctr Treatment & Research On	Sickle Cell Diseas	e-Biochemistry						1 +
Faculty Salaries	1.0000	60,000	•	60,000	1.0000	60,000		60,000
Vacation Sick Leave Charges	·		600	600			600	600
_	1.0000	60,000	600	60,600	1.0000	60,000	600	60,600
	. *							
1000052800 Ctr Treatment & Research On	Sickle Cell Diseas	e-Cell Biology	· ·				4	
Faculty Salaries	0.7143	75,000		75,000	0.7143	75,000		75,000
Vacation Sick Leave Charges	·	<u> </u>	750	750			750	750
	0.7143	75,000	750	75,750	0.7143	75,000	750	75,750
							* .	•
1000053200 Ctr Treatment & Research On	Sickle Cell Diseas	e-Obyn					•	
Faculty Salaries	0.2554	100,000		100,000	0.2964	100,000		100,000
Vacation Sick Leave Charges			1,000	1,000			1,000	1,000
	0.2554	100,000	1,000	101,000	0.2964	100,000	1,000	101,000

EDUCATIONAL AND GENERAL FUNDS

Research

Special Item - Center for Treatment and Research on Sickle Cell Disease

		FY:	17			FY1	18	
	FTE	Salaries & Wages	Other Expenses	Total	FTE	Salaries & Wages	Other Expenses	Total
SubTot Faculty Salaries	6.4031	1,043,504		1,043,504	6.2258	1,043,504		1,043,504
SubTot Classified Salaries	1.7120	88,000		88,000	1.7120	88,000		88,000
SubTot Longevity Costs		4,292		4,292		4,292		4,292
SubTot Vacation Sick Leave Charges			11,316	11,316			11,316	11,316
Object Total	8.1151	1,135,796	11,316	1,147,112	7.9378	1,135,796	11,316	1,147,112

Research Special Item - Texas Institute for Brain Injury and Repair

	•	FY	17			FY18			
	FTE	Salaries & Wages	Other Expenses	Total	FTE	Salaries & Wages	Other Expenses	Total	
1000062900 Unallocated - TX Inst Brain Njur	v & Renair	•							
Faculty Salaries	9.5225	1,309,347		1,309,347	4.1663	573,594	•	573,594	
Classified Salaries	36.7106	1,964,017	•	1,964,017	10.6987	858,568		858,568	
Vacation Sick Leave Charges	•		32,734	32,734			14,322	14,322	
	46.2331	3,273,364	32,734	3,306,098	14.8650	1,432,162	14,322	1,446,484	
_	•								
1000063200 Texas Institute for Brain Injury at	nd Repair-UTD								
Restricted Costs			1,125,000	1,125,000		· <u></u>	1,125,000	1,125,000	
	·		1,125,000	1,125,000			1,125,000	1,125,000	
			2						
1000064700 Neuromodels Core Lab - TBI		* .							
Faculty Salaries					1.1334	95,486		95,486	
Classified Salaries	v 1 · ·				1.7025	67,608		67,60	
Longevity Costs	•					649		649	
Vacation Sick Leave Charges	· ·	-			<u> </u>		1,631	1,631	
_					2.8359	163,743	1,631	165,374	
		* 1	•		•				
1000064800 Neurological Info Systems - TBI	•								
Classified Salaries					1.1242	93,034		93,034	
Longevity Costs					•	359		359	
Vacation Sick Leave Charges	·.						930	930	
in the second					1.1242	93,393	930	94,323	
			-						
1000064900 Goldberg Lab Support - TBI					•	•			
Faculty Salaries	0.3568	72,860		72,860	0.1885	72,860	-	72,860	
Classified Salaries					0.8675	35,535	÷	35,535	
Longevity Costs					•	384		384	
Vacation Sick Leave Charges			729	729			1,084	1,084	
·	0.3568	72,860	729	73,589	1.0560	108,779	1,084	109,863	

EDUCATIONAL AND GENERAL FUNDS

· _		FY*	17			FY1	285,000 2 2,850		
	FTE	Salaries & Wages	Other Expenses	Total	FTE	Salaries & Wages	Other Expenses	Total	
1000065400 Neurosurgery Support-TBI			ē.						
Faculty Salaries	0.3000	285,000	•	285,000	0.3000	285,000		285,000	
Vacation Sick Leave Charges			2,850	2,850			2,850	2,850	
	0.3000	285,000	2,850	287,850	0.3000	285,000	2,850	287,850	
1000065700 Neuroscience Support From S	pecial Item Traum	natic Brain Injury				•			
Faculty Salaries	6.7290	872,747		872,747	7.2501	872,747	•	872,747	
Classified Salaries	13.5488	709,075		709,075	13.9021	709,074		709,074	
Longevity Costs		10,415		10,415		12,130		12,130	
Vacation Sick Leave Charges			15,818	15,818			15,819	15,819	
	20.2778	1,592,237	15,818	1,608,055	21.1522	1,593,951	15,819	1,609,770	
1000065900 TIBIR TBI Study-Neurogenesis Faculty Salaries Classified Salaries Longevity Costs Merit Increases Vacation Sick Leave Charges					0.1089 4.4280 4.5369	13,066 186,494 1,767 2,189	2,018 2,018	13,066 186,494 1,767 2,189 2,018 205,534	
1000066000 Whole Brain Imaging-TBI Fund	led					•			
Faculty Salaries					1.1820	101,612	·	101,612	
Classified Salaries					1.9897	175,456		175,456	
Longevity Costs						950		950	
Vacation Sick Leave Charges							2,771	2,771	
_					3.1717	278,018	2,771	280,789	

EDUCATIONAL AND GENERAL FUNDS

		FY17				FY1	8	
	FTE	Salaries & Wages	Other Expenses	Total	<u>FTE</u>	Salaries & Wages	Other Expenses	Total
1000066700 Cullum Research Lab - TBi fun	ded.				•			
Faculty Salaries	0.4059	26,500		26,500	0.9096	132,554		132,554
Classified Salaries	0.9016							337,407
·	0.9910	54,000		54,000	6.7103	337,407		
Longevity Costs	•	1,032		1,032		6,426	•	6,426
Merit Increases						10,122		10,122
Vacation Sick Leave Charges	· · · · · · · · · · · · · · · · · · ·		805	805			4,802	4,802
· •	1.3975	81,532	805	82,337	7.6199	486,509	4,802	491,311
				* * * * *				
1000070300 TBI TissueCyte Core Facility								
Classified Salaries	2,4059	181,092		181,092		e e e	,	
Longevity Costs		568		568				**
Wages Cost	0.1855	5,565	•	5,565				
Merit Increases		2,340	: · ·	2,340		1. The second se		
Vacation Sick Leave Charges	· · ·		1,890	1,890				·
<u>-</u>	2.5914	189,565	1,890	191,455				
								<i>x</i>
1000070600 Huang TBI Pilot award								
Faculty Salaries	1.2613	148,515		148,515	1.1593	148,515		148,515
Vacation Sick Leave Charges			1,486	1,486			1,486	1,486
	1.2613	148,515	1,486	150,001	1.1593	148,515	1,486	150,001
1000070800 Physical Medicine & Rehabilitat	tion-TBI funds							
Faculty Salaries	0.2506	80,000		80,000	0.2386	80,000	. '	80,000
Vacation Sick Leave Charges			800	800	· · · · · · · · · · · · · · · · · · ·		800	800
-	0.2506	80,000	. 800	80,800	0.2386	80,000	800	80,800

EDUCATIONAL AND GENERAL FUNDS

		FY:	17			FY1	8	
	FTE	Salaries & Wages	Other Expenses	Total	FTE	Salaries & Wages	Other Expenses	Total
1000071100 TIBIR Sports Concussion	Network Prospective F	Registry						
Classified Salaries			**		4.2286	324,079		324,079
Longevity Costs					•	1,680		1,680
Vacation Sick Leave Charges				Takes			3,241	3,241
					4.2286	325,759	3,241	329,000
1000071400 Brain Injury and Repair - 1	BI Funds							
Faculty Salaries	0.2774	100,000		100,000	0.2693	100,000	•	100,000
Classified Salaries	0.7757	50,000		50,000	0.8065	50,000		50,000
Vacation Sick Leave Charges			1,500	1,500			1,500	1,500
	1.0531	150,000	1,500	151,500	1.0758	150,000	1,500	151,500
1000071500 Sport Concussion Educati	onal Videos-TBI		•					
Classified Salaries					0.2076	20,615		20,615
Longevity Costs						598		598
Vacation Sick Leave Charges							206	206
					0.2076	21,213	206	21,419
1000071600 Mild Cognitive Impairment	in Retired NFL Player	s-TBI						
Faculty Salaries					0.3041	47,380		47,380
Classified Salaries					1.0193	50,000		50,000
Vacation Sick Leave Charges							974	974
					1.3234	97,380	974	98,354

Research Special Item - Texas Institute for Brain Injury and Repair

		FY17				FY18				
	FTE	Salaries & Wages	Other Expenses	Total	FTE	Salaries & Wages	Other Expenses	Total		
							•	,		
1000081000 Lai commitment -TBI funds							* .			
Classified Salaries	1.3635	45,000	- '	45,000	•		:			
Longevity Costs		1,200		1,200	•					
Vacation Sick Leave Charges	1.3635	46,200	<u>450</u> 450	450 46,650		 	·			
	1,3635	46,200	430	40,030						
1000081600 Pathology - TBI	•									
Faculty Salaries	3.2554	152,850		152,850	2.5000	152,850		152,850		
Classified Salaries	1,4819	64,972		64,972	1.4066	64,971		64,971		
Vacation Sick Leave Charges			2,178	2,178			2,179	2,179		
	4.7373	217,822	2,178	220,000	3.9066	217,821	2,179	220,000		
1000081800 Bioinformatics - TBI										
Faculty Salaries	0.3792	100,000		100,000	0.2946	82,000		82,000		
Admin & Prof Salaries					1.0000	72,000	•	72,000		
Classified Salaries		And the second			1.3673	126,250		126,250		
Longevity Costs						604		604		
Vacation Sick Leave Charges			1,000	1,000			2,803	2,803		
	0.3792	100,000	1,000	101,000	2.6619	280,854	2,803	283,657		
1000084000 John Hart TIBI Spring 2015 F	Pilot Grant Program		•							
Classified Salaries	1.8441	88,000		88,000	1.6951	88,000		88,000		
Longevity Costs						2,836		2,836		
Vacation Sick Leave Charges			880	880			880	880		
	1.8441	88,000	880	88,880	1.6951	90,836	880	91,716		

EDUCATIONAL AND GENERAL FUNDS

··		FY:	17			FY1	8	
	FTE	Salaries & Wages	Other Expenses	Total	FTE	Salaries & Wages	Other Expenses	Total
1000086900 Clinical Psychlgy Trainees Tt	3IR							
Classified Salaries					1.0000	34,500		34,500
Vacation Sick Leave Charges						,	345	345
•					1.0000	34,500	345	34,845
1000087800 Dr. Jae Mo Park - TBI								
Faculty Salaries					1.0000	105,000		105,000
Vacation Sick Leave Charges	<u></u>	-					1,050	1,050
					1.0000	105,000	1,050	106,050
1000088100 Dr. Kathleen Reilly Bell - TBI F	Pilot							•
Faculty Salaries					0.1268	10,140		10,140
Classified Salaries					0.3631	23,600		23,600
Vacation Sick Leave Charges							338	338
•					0.4899	33,740	338	34,078
1000088300 TBIR Pilot Project - Wei Xu								
Classified Salaries					1.5751	59,570		59,570
Vacation Sick Leave Charges							596	596
- -					1.5751	59,570	596	60,166
1000089000 Dr. Bert Vargas- TBI Pilot					4			
Classified Salaries					0.7692	50,000		50,000
Vacation Sick Leave Charges					0.7 032	00,000	500	500
- Table of the control of the contro				· · · · · · · · · · · · · · · · · · ·	0.7692	50,000	500	50,500
•								

EDUCATIONAL AND GENERAL FUNDS

· · · · · · · · · · · · · · · · · · ·		FY1	7	·	FY18				
	FTE	Salaries & Wages	Other Expenses	Total	FTE	Salaries & Wages	Other Expenses	Total	
SubTot Faculty Salaries	22.7381	3,147,819		3,147,819	21.1315	2,872,804		2,872,804	
SubTot Admin & Prof Salaries					1.0000	72,000		72,000	
SubTot Classified Salaries	59.1221	3,156,156		3,156,156	55.8614	3,354,761		3,354,761	
SubTot Longevity Costs		13,215		13,215		28,383		28,383	
SubTot Wages Cost	0.1855	5,565		5,565					
SubTot Merit Increases		2,340		2,340		12,311		12,311	
SubTot Vacation Sick Leave Charges			63,120	63,120			63,125	63,125	
SubTot Restricted Costs			1,125,000	1,125,000			1,125,000	1,125,000	
Object Total	82.0457	6,325,095	1,188,120	7,513,215	77.9929	6,340,259	1,188,125	7,528,384	

Research Special Item - Center for Regenerative Science & Medicine

		FY1	7			FY1		
	FTE	Salaries & Wages	Other Expenses	Total	FTE	Salaries & Wages	Other Expenses	Total
1000067200 Hamon Center - Dr. Olson					•			
Faculty Salaries	1.9820	251,970		251,970	1.9902	173,890		173,890
Classified Salaries	14.9258	783,461		783,461	20.8675	1,058,509		1,058,509
Longevity Costs	÷	4,314		4,314		10,023 -		10,023
Merit Increases						15,019		15,019
Vacation Sick Leave Charges			10,354	10,354			12,475	12,475
Restricted Costs			2,065,594	2,065,594			2,250,130	2,250,130
	16.9078	1,039,745	2,075,948	3,115,693	22.8577	1,257,441	2,262,605	3,520,046
1000081200 Unallocated- Center for Re Faculty Salaries Classified Salaries	generative Science 8 14.0807 54.2828	1,936,090 2,904,128		1,936,090 2,904,128	1.5185 3.9033	208,795 313,242		208,795 313,242
Vacation Sick Leave Charges	68.3635	4,840,218	48,403 48,403	48,403 4,868,621	5.4218	522,037	5,221 5,221	5,221 527,258
1000085500 Molecular Biology State Ap	propriation					•		
Faculty Salaries	•				8.5000	1,049,212		1,049,212
Classified Salaries					3.2028	226,161	٠.	226,161
Longevity Costs		•				6,531		6,531
Vacation Sick Leave Charges			·				12,754	12,754
			·		11.7028	1,281,904	12,754	1,294,658

EDUCATIONAL AND GENERAL FUNDS

		FY1	7	· · · · · · · · · · · · · · · · · · ·		FY1	18	
	FTE	Salaries & Wages	Other Expenses	Total	FTE	Salaries & Wages	Other Expenses	Total
	*) *)							
1000086300 IIMT - Hammer Transgenic								
Faculty Salaries			•		0.9932	194,671		194,671
Classified Salaries					9.0000	490,810	Section 1	490,810
Longevity Costs		*				14,340		14,340
Wages Cost					0.3300	16,538		16,538
Vacation Sick Leave Charges						. •	7,021	7,021
Restricted Costs			<u> </u>			<u>:</u>	43,000	43,000
					10.3232	716,359	50,021	766,380
1000086400 Regenerative Sciences ¿ Fan	rar Flow Cytometry		e ja					
Faculty Salaries					0.4944	70,643		70,643
Classified Salaries					3.6552	175,643		175,643
Longevity Costs						4,548		4,548
Merit Increases						5,270		5,270
Vacation Sick Leave Charges		y e					2,517	2,517
Restricted Costs							156,790	156,790
					4.1496	256,104	159,307	415,411
					•			
1000086600 IIMT - Posner High-Throughp	ut Screening							
Faculty Salaries				7	0.8051	133,653		133,653
Classified Salaries		•			1.0000	66,762		66,762
Longevity Costs						1,440		1,440
Vacation Sick Leave Charges							2,005	2,005
Restricted Costs							151,362	151,362
	· · ·				1.8051	201,855	153,367	355,222

EDUCATIONAL AND GENERAL FUNDS

		FY1	7			FY1	8	
	FTE	Salaries & Wages	Other Expenses	Total	FTE	Salaries & Wages	Other Expenses	Total
1000086700 IIMT - Ready Synthetic Chen	nistry							-
Faculty Salaries					0.1651	30,210		30,210
Classified Salaries					3.3658	169,790		169,790
Longevity Costs						2,662		2,662
Vacation Sick Leave Charges							2,000	2,000
Restricted Costs							16,557	16,557
		·	·		3.5309	202,662	18,557	221,219
	-						•	
1000086800 IIMT - Williams Pharmacolog	y .						•	
Faculty Salaries	•				0.4750	64,125		64,125
Classified Salaries					1.4913	78,308		78,308
Longevity Costs						1,005		1,005
Vacation Sick Leave Charges				· .			1,425	1,425
		:			1.9663	143,438	1,425	144,863
				•			•	
1000087700 Dr. DJ Pan - Regen Sciences	5							
Faculty Salaries		•			1.0000	76,000		76,000
Vacation Sick Leave Charges							760	760
					1.0000	76,000	760	76,760
						•		
1000088900 Dr. Elizabeth Chen - Regen						4		
Classified Salaries			* •		3.1400	204,384		204,384
Vacation Sick Leave Charges							2,044	2,044
			· · · · · · · · · · · · · · · · · · ·		3.1400	204,384	2,044	206,428

EDUCATIONAL AND GENERAL FUNDS

		FY17				FY18			
	FTE	Salaries & Wages	Other Expenses	Total	FTE	Salaries & Wages	Other Expenses	Total	
1000089100 Dean - Regen Sciences									
Admin & Prof Salaries					0.1302	33,000		33,000	
								4,204	
Classified Salaries					0.0506	4,204	•		
Longevity Costs						320		320	
Vacation Sick Leave Charges	•	 					372	372	
	<u> </u>				0.1808	37,524	372	37,896	
					•				
1000089200 POFA - Regen Sciences							•		
Admin & Prof Salaries	•				0.3002	44,011		44,011	
Longevity Costs						216		216	
Vacation Sick Leave Charges							440	440	
	-				0.3002	44,227	440	44,667	
1000089300 Provost - Regen Sciences									
Admin & Prof Salaries					0.0562	23,021		23,021	
•					0.0502			99	
Longevity Costs					6.5	99			
Vacation Sick Leave Charges			 	·	0.0500	02.400	230	230	
					0.0562	23,120	230	23,350	
	•				·		i i		
1000089400 Regen Scncs - Academic In	formation Systems S	Support							
Classified Salaries					4.7692	263,001		263,001	
Longevity Costs			÷ .	-		3,120		3,120	
Vacation Sick Leave Charges							2,629	2,629	
					4.7692	266,121	2,629	268,750	

EDUCATIONAL AND GENERAL FUNDS

		FY17		FY18				
	FTE	Salaries & Wages Other Expenses	Total	FTE	Salaries & Wages	Other Expenses	Total	
1000089500 IACUC - Regen Med					•			
Classified Salaries				3.0000	140,000		140,000	
Vacation Sick Leave Charges						1,400	1,400	
•				3.0000	140,000	1,400	141,400	

EDUCATIONAL AND GENERAL FUNDS

and the second s		FY17			FY18				
_	FTE	Salaries & Wages O	ther Expenses	Total	FTE	Salaries & Wages	Other Expenses	Total	
SubTot Faculty Salaries	16.0627	2,188,060		2,188,060	15.9415	2,001,199		2,001,199	
SubTot Admin & Prof Salaries					0.4866	100,032		100,032	
SubTot Classified Salaries	69.2086	3,687,589		3,687,589	57.4457	3,190,814	•	3,190,814	
SubTot Longevity Costs		4,314		4,314		44,304		44,304	
SubTot Wages Cost					0.3300	16,538		16,538	
SubTot Merit Increases						20,289		20,289	
SubTot Vacation Sick Leave Charges	•	-	58,757	58,757			53,293	53,293	
SubTot Restricted Costs			2,065,594	2,065,594			2,617,839	2,617,839	
Object Total _	85.2713	5,879,963	2,124,351	8,004,314	74.2038	5,373,176	2,671,132	8,044,308	

Research Special Item - Center for Advanced Radiation Therapy

<u>-</u>		FY	17			FY1	8		
· .	FTE	Salaries & Wages	Other Expenses	Total	FTE	Salaries & Wages	Other Expenses	Total	
400000000 Durant facility and the Decimal	M-40-b-al-0b-	· ·						•	
1000082200 Support for Heavy Ion Project	-Med School - Chi	y							
Faculty Salaries	0.5035	158,294		158,294	0.7772	222,583		222,583	
Classified Salaries	0.8421	72,500		72,500	1.2814	96,001		96,001	
Longevity Costs		981		981		982		982	
Vacation Sick Leave Charges			2,308	2,308			3,186	3,186	
Restricted Costs		·	766,898	766,898			678,230	678,230	
	1.3456	231,775	769,206	1,000,981	2.0586	319,566	681,416	1,000,982	
SubTot Faculty Salaries	0.5035	158,294		158,294	0.7772	222,583		222,583	
SubTot Classified Salaries	0.8421	72,500		72,500	1.2814	96,001		96,001	
SubTot Longevity Costs		981		981		982		982	
SubTot Vacation Sick Leave Charges			2,308	2,308			3,186	3,186	
SubTot Restricted Costs			766,898	766,898			678,230	678,230	
Object Total	1.3456	231,775	769,206	1,000,981	2.0586	319,566	681,416	1,000,982	

EDUCATIONAL AND GENERAL FUNDS

Research

		FY1	17		FY18				
	FTE	Salaries & Wages	Other Expenses	Total	FTE	Salaries & Wages	Other Expenses	Total	
Research Summary								•	
		*							
SubTot Faculty Salaries	168.0100	24,753,995		24,753,995	163.1369	23,712,180		23,712,180	
SubTot Admin & Prof Salaries	9.0128	1,316,041	•	1,316,041	9.8615	1,447,831		1,447,831	
SubTot Classified Salaries	314,0777	17,260,104		17,260,104	302.3839	17,706,441		17,706,441	
SubTot Longevity Costs	*	211,820		211,820		210,058		210,058	
SubTot Wages Cost	4.8646	141,711	-	141,711	3.2542	105,975		105,975	
SubTot Merit Increases		139,187		139,187		175,315		175,315	
SubTot Vacation Sick Leave Charges			436,142	436,142			430,967	430,967	
SubTot Restricted Costs	•		3,957,492	3,957,492			4,421,069	4,421,069	
Goal Total	495.9651	43,822,858	4,393,634	48,216,492	478.6365	43,357,800	4,852,036	48,209,836	

EDUCATIONAL AND GENERAL FUNDS

Public Service Science Teacher Access to Resources

		FY1	7			FY1	8	
	FTE	Salaries & Wages	Other Expenses	Total	FTE	Salaries & Wages	Other Expenses	Total
1000040500 Science Teacher Access To	Resources At UT S	outhwestern						
Faculty Salaries	1.8465	211,241		211,241	1.9748	256,853		256,853
Classified Salaries					0.2400	4,992		4,992
Wages Cost	0.3975	11,818		11,818	0.4150	20,735	·	20,735
Vacation Sick Leave Charges			2,231	2,231			2,826	2,826
	2.2440	223,059	2,231	225,290	2.6298	282,580	2,826	285,406
1000040600 Allocation For A&p Salaries F	From 17120-Stars							
Admin & Prof Salaries	0.3045	31,854		31,854	0.3045	31,854		31,854
Longevity Costs		512		512		512		512
Vacation Sick Leave Charges			319	319	.=		319	319
	0.3045	32,366	319	32,685	0.3045	32,366	319	32,685
1000040700 Allocation For M&o From 171	20-Stars						•	
Classified Salaries	7.2902	303,237		303,237	4.0000	211,969	·	211,969
Longevity Costs		2,160		2,160		2,160		2,160
Wages Cost	0.0770	2,309		2,309	0.7200	36,056		36,056
Merit Increases		6,500		6,500		8,100		8,100
Vacation Sick Leave Charges			3,121	3,121			2,562	2,562
	7.3672	314,206	3,121	317,327	4.7200	258,285	2,562	260,847

EDUCATIONAL AND GENERAL FUNDS

Public Service Science Teacher Access to Resources

·	· ·	FY <u>17</u>	FY17				FY18			
	FTE	Salaries & Wages Of	her Expenses	Total	FTE	Salaries & Wages	Other Expenses	Total		
SubTot Faculty Salaries	1.8465	211,241		211,241	1.9748	256,853		256,853		
SubTot Admin & Prof Salaries	0.3045	31,854		31,854	0.3045	31,854		31,854		
SubTot Classified Salaries	7.2902	303,237		303,237	4.2400	216,961		216,961		
SubTot Longevity Costs		2,672		2,672		2,672	* * *	2,672		
SubTot Wages Cost	0.4745	14,127	•	14,127	1.1350	56,791		56,791		
SubTot Merit Increases		6,500		6,500		8,100		8,100		
SubTot Vacation Sick Leave Charges			5,671	5,671		<u> </u>	5,707	5,707		
Object Total	9.9157	569,631	5,671	575,302	7.6543	573,231	5,707	578,938		

EDUCATIONAL AND GENERAL FUNDS

Public Service

<u>.</u>		FY17	<u> </u>		FY18				
<u>-</u>	FTE	Salaries & Wages	Other Expenses	Total	FTE	Salaries & Wages	Other Expenses	Total	
Public Service Summary									
SubTot Faculty Salaries	1.8465	211,241		211,241	1.9748	256,853		256,853	
SubTot Admin & Prof Salaries	0.3045	31,854		31,854	0.3045	31,854		31,854	
SubTot Classified Salaries	7.2902	303,237	•	303,237	4.2400	216,961	•	216,961	
SubTot Longevity Costs		2,672		2,672		2,672		2,672	
SubTot Wages Cost	0.4745	14,127		14,127	1.1350	56,791		56,791	
SubTot Merit Increases		6,500	•	6,500		8,100		8,100	
SubTot Vacation Sick Leave Charges			5,671	5,671	-		5,707	5,707	
Goal Total	9.9157	569,631	5,671	575,302	7.6543	573,231	5,707	578,938	

EDUCATIONAL AND GENERAL FUNDS

Health Care Regional Burn Center

	FY17 FY18					8	<u> </u>	
	FTE	Salaries & Wages	Other Expenses	Total	FTE	Salaries & Wages	Other Expenses	Total
1000 04 0300 Burn Center								
Faculty Salaries	0.2498	94,284		94,284	0.2497	94,284		94,284
Vacation Sick Leave Charges			943	943			943	943
	0.2498	94,284	943	95,227	0.2497	94,284	943	95,227
		* *						
SubTot Faculty Salaries	0.2498	94,284		94,284	0.2497	94,284		94,284
SubTot Vacation Sick Leave Charges		<u> </u>	943	943		·	943	943
Object Total	0.2498	94,284	943	95,227	0.2497	94,284	943	95,227

EDUCATIONAL AND GENERAL FUNDS

Health Care

		FY17				FY18			
	FTE	Salaries & Wages	Other Expenses	Total	FTE	Salaries & Wages	Other Expenses	Total	
Health Care Summary									
SubTot Faculty Salaries	0.2498	94,284		94,284	0.2497	94,284		94,284	
SubTot Vacation Sick Leave Charges			943	943			943	943	
Goal Total	0.2498	94,284	943	95,227	0.2497	94,284	943	95,227	

EDUCATIONAL AND GENERAL FUNDS

· .	FY17					FY1	18	
·	FTE	Salaries & Wages	Other Expenses	Total	FTE	Salaries & Wages	Other Expenses	Total
	•			•				•
1000000100 Office of The President						•		
Admin & Prof Salaries	3.2332	631,481		631,481	3,1201	616,255		616,255
Classified Salaries	6.0396	389,654		389,654	6.1390	404,881		404,881
Longevity Costs		15,692		15,692		15,540		15,540
Vacation Sick Leave Charges	· .		10,212	10,212	:		10,212	10,212
<u> </u>	9.2728	1,036,827	10,212	1,047,039	9. <u>2591</u>	1,036,676	10,212	1,046,888
		••			$\mathcal{S}_{i} = \mathcal{S}_{i} = \mathcal{S}_{i}$		•	
1000000200 Health System Affairs					1.5			
Admin & Prof Salaries	0.7244	333,875		333,875	0.9223	108,628		108,628
Classified Salaries	0.3173	41,142		41,142	3.7600	266,389		266,389
Longevity Costs		1,488		1,488		2,585		2,585
Vacation Sick Leave Charges			3,751	3,751			3,751	3,751
<u> </u>	1.0417	376,505	3,751	380,256	4.6823	377,602	3,751	381,353
		· - .						*
1000000300 Office of Executive Vice Preside	nt For Business	Affairs						
Admin & Prof Salaries	1.0792	313,159		313,159	0.1536	19,210		19,210
Classified Salaries	2.9123	188,699		188,699	1.0000	38,112		38,112
Longevity Costs		2,494	\$ ** **	2,494				
Vacation Sick Leave Charges			5,019	5,019			592	592
_	3.9915	504,352	5,019	509,371	1.1536	57,322	592	57,914

EDUCATIONAL AND GENERAL FUNDS

·	FY17				FY18				
-	FTE	Salaries & Wages	Other Expenses	Total	FTE	Salaries & Wages	Other Expenses	Total	
1000000600 Organizational Development &	Training - State			•					
Classified Salaries	49.8486	2,857,370		2,857,370	4.6000	292,930		292,930	
Longevity Costs		36,163	•	36,163		4,080		4,080	
Vacation Sick Leave Charges			28,574	28,574			2,929	2,929	
	49.8486	2,893,533	28,574	2,922,107	4.6000	297,010	2,929	299,939	
1000000700 Office of The Vice President Fo	or Legal Affairs								
Admin & Prof Salaries	2.4683	413,338		413,338	2.3812	424,064		424,064	
Classified Salaries	3.1141	176,855		176,855	2.9088	166,129		166,129	
Longevity Costs		7,464		7,464		8,533		8,533	
Vacation Sick Leave Charges			5,902	5,902			5,902	5,902	
· •	5.5824	597,657	5,902	603,559	5.2900	598,726	5,902	604,628	
1000000800 Office of Technology Developm	nent			·					
Classified Salaries	3.3586	216,136		216,136	3.0387	216,136		216,136	
Longevity Costs		6,982		6,982		6,982		6,982	
Vacation Sick Leave Charges			2,162	2,162			2,162	2,162	
_	3.3586	223,118	2,162	225,280	3.0387	223,118	2,162	225,280	

EDUCATIONAL AND GENERAL FUNDS

		FY17				FY	18	13,660 133,842 1,385 1,476 150,363 176,183 2,376 1,942 180,501 71,932 30,607 521 1,026	
· · · · · · · · · · · · · · · · · · ·	FTE	Salaries & Wages	Other Expenses	Total	FTE	Salaries & Wages	Other Expenses	Total	
1000000900 Office of VP for Supply Chain	Mgt	•	•		•				
Admin & Prof Salaries	0.2844	56,856		56,856	0.0691	13,660		13,660	
Classified Salaries	0.9183	88,573		88,573	1.9000	133,842		133,842	
Longevity Costs		1,525		1,525		1,385		1,385	
Vacation Sick Leave Charges		· .	1,454	1,454	· · · · · · · · · · · · · · · · · · ·	· · ·	1,476		
	1.2027	146,954	1,454	148,408	1.9691	148,887	1,476	150,363	
			•	•		4			
1000001000 Office of Vice President For C	Clinical Operations					•			
Admin & Prof Salaries	0.4065	139,550		139,550					
Classified Salaries	0.4415	36,811		36,811	3.3402	176,183		176,183	
Longevity Costs		1,837		1,837	·	2,376		2,376	
Vacation Sick Leave Charges			1,764	1,764		<u> </u>	1,942		
	0.8480	178,198	1,764	179,962	3.3402	178,559	1,942	180,501	
1000001100 Occupational Health-Wpp Acc	count								
Faculty Salaries	0,2728	47,652		47,652	0.4148	71,932		71,932	
Classified Salaries	0.5764	54,888		54,888	0.3101	30,607		30,607	
Longevity Costs		968		968		521		521	
Vacation Sick Leave Charges			1,025	1,025	<u> </u>		1,026	1,026	
	0.8492	103,508	1,025	104,533	0.7249	103,060	1,026	104,086	
				_					
1000001200 Office of Vice President For E	xternal Relations	•							
Admin & Prof Salaries	1.2902	141,137	•	141,137	1.3309	160,847		160,847	
Classified Salaries	2.9521	182,762		182,762	2.9848	163,052		163,052	
Longevity Costs		3,700		3,700		3,730		3,730	
Vacation Sick Leave Charges			3,239	3,239		·	3,239	3,239	
	4.2423	327,599	3,239	330,838	4.3157	327,629	3,239	330,868	

EDUCATIONAL AND GENERAL FUNDS

		FY17				FY1	8	
	FTE	Salaries & Wages	Other Expenses	Total	FTE	Salaries & Wages	Other Expenses	Total
1000001400 Office of Budget								
Admin & Prof Salaries	2.1445	297,530		297,530				
Classified Salaries	14.4146	1,042,243		1,042,243	8.3750	499,536		499,536
Longevity Costs		7,920	•	7,920		1,920		1,920
Vacation Sick Leave Charges			13,398	13,398			4,995	4,995
	16.5591	1,347,693	13,398	1,361,091	8.3750	501,456	4,995	506,451
1000001500 Office of Post-Award Admini	stration							
Admin & Prof Salaries	1.0995	162,327		162,327				
Classified Salaries	34.3889	2,211,023		2,211,023	29.7586	1,692,811		1,692,811
Longevity Costs		20,485		20,485		17,312		17,312
Wages Cost					0.0300	1,384		1,384
Vacation Sick Leave Charges			23,734	23,734			16,942	16,942
	35.4884	2,393,835	23,734	2,417,569	29.7886	1,711,507	16,942	1,728,449
1000001600 Office of Accounting								•
Admin & Prof Salaries	1.9788	214,105		214,105				
Classified Salaries	83.9012	4,783,856	•	4,783,856	59.9982	3,232,973		3,232,973
Longevity Costs		75,177		75,177		43,560		43,560
Vacation Sick Leave Charges		,	50,485	50,485		,	32,330	32,330
Tables, Gior Eduto Gridigeo	85.8800	5,073,138	50,485	5,123,623	59.9982	3,276,533	32,330	3,308,863

EDUCATIONAL AND GENERAL FUNDS

_	FY17 '				FY18			
-	FTE	Salaries & Wages	Other Expenses	Total	FTE	Salaries & Wages	Other Expenses	Total
1000001700 Purchasing							· · · · · · · · · · · · · · · · · · ·	
Admin & Prof Salaries	1.0174	129,830	•	129,830				
Classified Salaries	15.5848	789,997		789,997	18.0472	929,412		929,412
Longevity Costs		25,002		25,002		19,474		19,474
Vacation Sick Leave Charges	·		9,198	9,198			9,295	9,295
	16.6022	944,829	9,198	954,027	18.0472	948,886	9,295	958,181
1000001800 University Recruiting - State								
Classified Salaries					6.9400	417,161		417,161
Longevity Costs						1,140		1,140
Vacation Sick Leave Charges							4,172	4,172
- Tuber Court Cour				·	6.9400	418,301	4,172	422,473
•			-				:	
1000002000 Office of Diversity & Inclusion	and Equal Opports	unity				•		
Admin & Prof Salaries	2.7018	297,451	***	297,451	1.6983	242,579	3 - 1 - 1 - 1 - 1 - 1 - 1 - 1 - 1 - 1 -	242,579
Classified Salaries	1.5983	84,603		84,603	1.8757	139,475		139,475
Longevity Costs		1,595		1,595		1,485		1,485
Vacation Sick Leave Charges			3,821	3,821			3,821	3,821
	4.3001	383,649	3,821	387,470	3.5740	383,539	3,821	387,360
1000002100 Vice President For Information	Resources							
Admin & Prof Salaries	0.8642	282,291		282,291	0.8391	280,831	•	280,831
Classified Salaries	0.9727	80,633		80,633	1.0000	82,094		82,094
Longevity Costs		6,144	•	6,144		6,055		6,055
Vacation Sick Leave Charges			3,630	3,630	· · · · · · · · · · · · · · · · · · ·		3,630	3,630
, ·	1.8369	369,068	3,630	372,698	1.8391	368,980	3,630	372,610

EDUCATIONAL AND GENERAL FUNDS

		FY	17			FY1	18	
	FTE	Salaries & Wages	Other Expenses	Total	FTE	Salaries & Wages	Other Expenses	Total
1000002300 Information Resources - Ad	min. Operations	•						
Classified Salaries	18.4581	971,036		971,036	17.5100	971,037		971,037
Longevity Costs		15,963		15,963		18,820		18,820
Vacation Sick Leave Charges			9,711	9,711			9,710	9,710
·	18.4581	986,999	9,711	996,710	17.5100	989,857	9,710	999,567
1000002500 Information Resources - Adi	min. Development	•						
Admin & Prof Salaries	0.1143	21,826		21,826				
Classified Salaries	18.6554	1,606,185		1,606,185	7.3970	409,640	÷	409,640
Longevity Costs		15,430		15,430		7,091		7,091
Vacation Sick Leave Charges			16,280	16,280			4,097	4,097
	18.7697	1,643,441	16,280	1,659,721	7.3970	416,731	4,097	420,828
1000002600 Office of Internal Audits							·	
Admin & Prof Salaries	0.6571	111,004		111,004				
Classified Salaries	7.9529	627,575		627,575	9.3992	735,578		735,578
Longevity Costs		4,068		4,068		3,840		3,840
Wages Cost					0.0600	3,001		3,001
Vacation Sick Leave Charges			7,386	7,386			7,386	7,386
	8.6100	742,647	7,386	750,033	9.4592	742,419	7,386	749,805
1000002700 Information Resources - Fin	ancial Control Group							•
Admin & Prof Salaries	0.3549	39,666		39,666	0.3448	39,690	•	39,690
Classified Salaries	3.5623	239,538		239,538	3.5633	239,514		239,514
Longevity Costs		10,350		10,350		10,336		10,336
Vacation Sick Leave Charges			2,792	2,792			2,793	2,793
•	3.9172	289,554	2,792	292,346	3.9081	289,540	2,793	292,333

EDUCATIONAL AND GENERAL FUNDS

<u> </u>	FY17					FY18			
	FTE	Salaries & Wages	Other Expenses	Total	FTE	Salaries & Wages	Other Expenses	Total	
400000000 Asset Management			:						
1000002800 Asset Management	0.7000	046.650		046 650	7.9778	251,460		251,460	
Classified Salaries	6.7029	246,650		246,650	1.9110	-			
Longevity Costs		15,827		15,827		15,235		15,235	
Vacation Sick Leave Charges			2,467	2,467			2,515	2,515	
<u> </u>	6.7029	262,477	2,467	264,944	7.9778	266,695	2,515	269,210	
1000002900 Office of Financial Planning	• •							•	
Admin & Prof Salaries	0.8350	87,778		87,778		. *			
Classified Salaries	7.0509	530,697		530,697					
Longevity Costs		720		720					
Vacation Sick Leave Charges	·	·	6,185	6,185					
	7.8859	619,195	6,185	625,380					
								÷	
1000003000 Information Resources - Security		÷							
Classified Salaries	9.2693	649,574	•	649,574	9.0479	649,575		649,575	
Longevity Costs		14,140		14,140		14,838		14,838	
Vacation Sick Leave Charges	* .	•	6,496	6,496		<u> </u>	6,496	6,496	
	9.2693	663,714	6,496	670,210	9.0479	664,413	6,496	670,909	
and the second of the second o									

EDUCATIONAL AND GENERAL FUNDS

_		FY1	FY17				FY18			
- -	FTE	Salaries & Wages	Other Expenses	Total	FTE	Salaries & Wages	Other Expenses	Total		
1000003100 Compliance Administration - St	ate									
Classified Salaries	4.9306	336,858		336,858	5.5445	336,273		336,273		
Longevity Costs		1,450		1,450		3,282	•	3,282		
Vacation Sick Leave Charges			3,369	3,369			3,363	3,363		
=	4.9306	338,308	3,369	341,677	5.5445	339,555	3,363	342,918		
1000003200 Office of International Affairs										
Admin & Prof Salaries	0.9655	104,541		104,541	1.0000	108,507		108,507		
Classified Salaries	4.4300	267,960		267,960	4.8000	263,993		263,993		
Longevity Costs		6,594		6,594		7,658		7,658		
Vacation Sick Leave Charges			3,725	3,725			3,726	3,726		
· -	5.3955	379,095	3,725	382,820	5.8000	380,158	3,726	383,884		
1000004200 Mail Service			÷					•		
Classified Salaries	14.6678	491,693		491,693	14.7541	491,693		491,693		
Longevity Costs		12,122		12,122		12,122		12,122		
Vacation Sick Leave Charges			4,917	4,917			4,917	4,917		
=	14.6678	503,815	4,917	508,732	14.7541	503,815	4,917	508,732		

EDUCATIONAL AND GENERAL FUNDS

. <u>.</u>	FY17				FY18			
· · · · · · · · · · · · · · · · · · ·	FTE	Salaries & Wages	Other Expenses	Total -	FTE	Salaries & Wages	Other Expenses	Total
								٠
1000004300 Office of Community & Corpora	ite Relations				4			
Admin & Prof Salaries	0.1132	24,605		24,605	0.1089	24,381	•	24,381
Classified Salaries	1.0157	70,084		70,084	1.0152	70,308		70,308
Longevity Costs		1,902		1,902		1,892		1,892
Vacation Sick Leave Charges		<u> </u>	947	947		<u> </u>	947	947
_	1.1289	96,591	947	97,538	1.1241	96,581	947	97,528
1000004400 Office of Planning and Institutio	nal Studies	(• -	•					
Admin & Prof Salaries	0.9837	140,127		140,127	0.8722	121,741		121,741
Classified Salaries	1.6493	97,567		97,567	2.0000	115,953		115,953
Longevity Costs		3,600		3,600		3,345		3,345
Vacation Sick Leave Charges			2,377	2,377			2,377	2,377
	2.6330	241,294	2,377	243,671	2.8722	241,039	2,377	243,416
	•							
1000004500 Office of VP For Government A	ffairs and Policy							
Admin & Prof Salaries	0.4330	103,513		103,513	0.4204	103,514		103,514
Longevity Costs		727		727		706		706
Vacation Sick Leave Charges		·	1,035	1,035			1,035	1,035
	0.4330	104,240	1,035	105,275	0.4204	104,220	1,035	105,255

EDUCATIONAL AND GENERAL FUNDS

· .		FY	17			FY	18	
-	FTE	Salaries & Wages	Other Expenses	Total	FTE	Salaries & Wages	Other Expenses	Total
1000004700 Office of Vice President For D	evelopment			•				
Classified Salaries	9.9011	474,849		474,849	9.9594	474,850		474,850
Longevity Costs		7,860		7,860		8,160		8,160
Vacation Sick Leave Charges			4,748	4,748			4,748	4,748
	9.9011	482,709	4,748	487,457	9.9594	483,010	4,748	487,758
								<
1000004800 CMPA-State-Administration			٠					
Admin & Prof Salaries	0.9835	157,540		157,540				
Classified Salaries	22.8887	1,556,454		1,556,454	23.0000	1,471,373		1,471,373
Longevity Costs		14,880		14,880		12,720		12,720
Vacation Sick Leave Charges			17,140	17,140			14,714	14,714
	23.8722	1,728,874	17,140	1,746,014	23.0000	1,484,093	14,714	1,498,807
1000004900 Office of Telecommunications	;							
Classified Salaries	14.1628	992,737		992,737	14.0846	992,738		992,738
Longevity Costs		22,835		22,835		25,056		25,056
Vacation Sick Leave Charges			9,928	9,928			9,927	9,927
	14.1628	1,015,572	9,928	1,025,500	14.0846	1,017,794	9,927	1,027,721

EDUCATIONAL AND GENERAL FUNDS

<u>.</u>		FY1	7			FY'	8	
	FTE	Salaries & Wages	Other Expenses	Total	FTE	Salaries & Wages	Other Expenses	Total
							i i	
1000005300 Contracts Management					•			
Admin & Prof Salaries	0.2573	34,064	•	34,064			•	
Classified Salaries	11.7804	642,902	•	642,902	8.3806	408,194		408,194
Longevity Costs		13,226		13,226		7,680		7,680
Vacation Sick Leave Charges			6,770	6,770			4,082	4,082
· ·	12.0377	690,192	6,770	696,962	8.3806	415,874	4,082	419,956
to the second se		•						100
1000005400 Research Administration				. •				• •
Admin & Prof Salaries	1.0101	223,421		223,421	1.0000	157,912		157,912
Classified Salaries	6.1691	401,121		401,121	6.1245	402,629		402,629
Longevity Costs	•	9,600		9,600		8,364	". ·	8,364
Vacation Sick Leave Charges			6,246	6,246			5,606	5,606
·	7.1792	634,142	6,246	640,388	7.1245	568,905	5,606	574,511
1000005500 Office of The Associate Dean			•					
Admin & Prof Salaries	0.4847	82,170		82,170	0.4836	82,170		82,170
Longevity Costs		1,625	: 	1,625		1,625		1,625
Vacation Sick Leave Charges	· · · · · · · · · · · · · · · · · · ·		822	822	· · · · · · · · · · · · · · · · · · ·		822	822
	0.4847	83,795	822	84,617	0.4836	83,795	822	84,617
								•
1000005700 Institutional Animal Care & Us	e Committee				•			
Admin & Prof Salaries	0.5478	94,498		94,498	0.6187	109,208		109,208
Classified Salaries	2.8735	159,521	•	159,521	2.7574	154,316		154,316
Longevity Costs		1,355	.*	1,355		934		934
Vacation Sick Leave Charges	·		2,541	2,541			2,636	2,636
	3.4213	255,374	2,541	257,915	3.3761	264,458	2,636	267,094

EDUCATIONAL AND GENERAL FUNDS

_		FY17 FY18						
· -	FTE	Salaries & Wages	Other Expenses	Total	FTE	Salaries & Wages	Other Expenses	Total
1000005800 Institutional Review Board								
Classified Salaries	10.2322	646,286		646,286	6.9709	424,404		424,404
Longevity Costs		8,880	•	8,880		4,800	•	4,800
Vacation Sick Leave Charges			6,463	6,463			4,245	4,245
-	10.2322	655,166	6,463	661,629	6.9709	429,204	4,245	433,449
1000005900 Unallocated Accounts Genera	I Institutional Expe	nse						
Classified Salaries	18.4400	740,122		740,122	33.1252	1,325,007		1,325,007
Vacation Sick Leave Charges			7,401	7,401			13,250	13,250
•	18.4400	740,122	7,401	747,523	33.1252	1,325,007	13,250	1,338,257
1000044500 Employee Assistance Progran	a Stata							٠
Classified Salaries	ii - State				3.1378	164,774		164 774
Longevity Costs					3.1376	153		164,774
Vacation Sick Leave Charges						153	1.640	153
vacation Sick Leave Charges		***************************************			3.1378	164,927	1,648 1,648	1,648 166,575
	-				-			
1000056900 Policy Office		*						
Admin & Prof Salaries	0.9643	91,928		91,928	0.9336	92,903	.*	92,903
Classified Salaries	0.9424	66,880		66,880	0.9604	65,905		65,905
Longevity Costs		2,036		2,036		1,973		1,973
Vacation Sick Leave Charges			1,589	1,589		<u> </u>	1,589	1,589
-	1.9067	160,844	1,589	162,433	1.8940	160,781	1,589	162,370

EDUCATIONAL AND GENERAL FUNDS

		FY17				FY18				
	FTE	Salaries & Wages	Other Expenses	Total	<u>FTE</u>	Salaries & Wages	Other Expenses	Total		
								•		
1000060600 Office of Vice President for F	inancial Affairs	•		· ·	•					
Admin & Prof Salaries	0.0417	10,577		10,577	0.0200	5,010		5,010		
Classified Salaries	2.1329	96.636	- '	96,636	2.0000	93,910		93,910		
Longevity Costs	•	787		787		270		270		
Vacation Sick Leave Charges			1,072	1,072		-	990	990		
•	2.1746	108,000	1,072	109,072	2.0200	99,190	990	100,180		
		* · · · · · · · · · · · · · · · · · · ·					·			
1000085600 HR Admin - State Funding					e ve			er Till etter		
Classified Salaries					4.3388	347,103		347,103		
Longevity Costs						5,233		5,233		
Vacation Sick Leave Charges		· .		<u>.</u>			3,472	3,472		
					4.3388	352,336	3,472	355,808		
1000085700 Benefits & Retirement - State	Fundina					Y Y				
Classified Salaries	•				5.9485	379,041		379,041		
Longevity Costs			$\frac{1}{2} \delta = \frac{1}{2} \left(\frac{1}{2} + \frac{1}{2} \delta \right) = \frac{1}{2} \left(\frac{1}{2} \delta + \frac{1}{2} \delta \right)$			5,735		5,735		
Vacation Sick Leave Charges							3,791	3,791		
				-	5.9485	384,776	3,791	388,567		
1000085800 Compensation & Performance	e Management - Sta	ate Funding				*				
Classified Salaries		•	•		2.0000	129,832		129,832		
Longevity Costs						1,200	and the second	1,200		
Vacation Sick Leave Charges							1,298	1,298		
					2.0000	131,032	1,298	132,330		

EDUCATIONAL AND GENERAL FUNDS

		FY1	17			FY1	8	
	FTE	Salaries & Wages	Other Expenses	Total	FTE	Salaries & Wages	Other Expenses	Total
1000086000 HRIS - State Funding								
Classified Salaries					9.9228	555,940		555,940
Longevity Costs						8,160		8,160
Vacation Sick Leave Charges	-						5,559	5,559
	**************************************			J. 000000000000000000000000000000000000	9.9228	564,100	5,559	569,659
						-		
1000086100 WCI & Leave Admin - State	Funding							
Classified Salaries					5.9496	340,742		340,742
Longevity Costs						4,560		4,560
Vacation Sick Leave Charges							3,407	3,407
					5.9496	345,302	3,407	348,709
1000087500 Conflict of Interest - State		·						
Admin & Prof Salaries	,				1.0000	101,970		101,970
Classified Salaries					1.8584	110,406		110,406
Longevity Costs						2,919	. •	2,919
Vacation Sick Leave Charges					mandature and a second	The state of the s	2,124	2,124
					2.8584	215,295	2,124	217,419

EDUCATIONAL AND GENERAL FUNDS

_		FY'	7 .		FY18				
` -	FTE	Salaries & Wages	Other Expenses	Total	FTE	Salaries & Wages	Other Expenses	Total	
SubTot Faculty Salaries	0.2728	47,652		47,652	0.4148	71,932		71,932	
SubTot Admin & Prof Salaries	28.0385	4,740,188		4,740,188	17.3168	2,813,080		2,813,080	
SubTot Classified Salaries	419.2076	25,138,170		25,138,170	379.5042	21,257,911		21,257,911	
SubTot Longevity Costs		400,613		400,613		335,385		335,385	
SubTot Wages Cost		•			0.0900	4,385		4,385	
SubTot Vacation Sick Leave Charges	<u> </u>		299,775	299,775		·	241,686	241,686	
Object Total	447 5189	30,326,623	299,775	30,626,398	397.3258	24,482,693	241,686	24,724,379	

EDUCATIONAL AND GENERAL FUNDS

Institutional_Support

		FY1	7			FY1	8	
•	FTE	Salaries & Wages	Other Expenses	Total	FTE	Salaries & Wages	Other Expenses	Total
Institutional_Support Summary								
SubTot Faculty Salaries	0.2728	47,652		47,652	0.4148	71,932		71,932
SubTot Admin & Prof Salaries	28.0385	4,740,188		4,740,188	17.3168	2,813,080		2,813,080
SubTot Classified Salaries	419.2076	25,138,170		25,138,170	379.5042	21,257,911		21,257,911
SubTot Longevity Costs		400,613		400,613		335,385		335,385
SubTot Wages Cost					0.0900	4,385		4,385
SubTot Vacation Sick Leave Charges			299,775	299,775			241,686	241,686
Goal Total	447.5189	30,326,623	299,775	30,626,398	397.3258	24,482,693	241,686	24,724,379

EDUCATIONAL AND GENERAL FUNDS

Student Services Student Services

•		FY17				FY18			
	FTE	Salaries & Wages	Other Expenses	Total	FTE	Salaries & Wages	Other Expenses	Total	
1000006000 Office of Student Affairs				*					
Admin & Prof Salaries	1.5145	178,273		178,273	1,6508	202,803		202,803	
Classified Salaries	5.4755	436,995		436,995	5.0800	412,466		412,466	
Longevity Costs		10,365		10,365		10,304		10,304	
Vacation Sick Leave Charges			6,153	6,153	<i>:</i>		6,153	6,153	
	6.9900	625,633	6,153	631,786	6.7308	625,573	6,153	631,726	
								_	
1000006100 Office of Registrar									
Admin & Prof Salaries	2.6269	273,626	* - L	273,626	1.9335	187,959		187,959	
Classified Salaries	6.2485	241,307		241,307	7.8502	326,973		326,973	
Longevity Costs		11,517		11,517		8,436		8,436	
Vacation Sick Leave Charges			5,150	5,150			5,150	5,150	
	8.8754	526,450	5,150	531,600	9.7837	523,368	5,150	528,518	
	•								
1000006200 Office of Student Financial A	id	•	• .						
Admin & Prof Salaries	1.2243	84,975		84,975	1.0325	64,842		64,842	
Classified Salaries	5.5696	223,945		223,945	5.8500	244,078		244,078	
Longevity Costs		5,275	•	5,275		5,036		5.036	
Vacation Sick Leave Charges		·	3,090 _	3,090		· ·	3,090	3,090	
	6.7939	314,195	3,090	317,285	6.8825	313,956	3,090	317,046	

EDUCATIONAL AND GENERAL FUNDS

Student Services Student_Services

		FY17				FY18			
	FTE	Salaries & Wages	Other Expenses	Total	FTE	Salaries & Wages	Other Expenses	Total	
SubTot Admin & Prof Salaries	5.3657	536,874		536,874	4.6168	455,604		455,604	
SubTot Classified Salaries	17.2936	902,247		902,247	18.7802	983,517		983,517	
SubTot Longevity Costs		27,157		27,157		23,776		23,776	
SubTot Vacation Sick Leave Charges			14,393	14,393	····		14,393	14,393	
Object Total	22.6593	1,466,278	14,393	1,480,671	23,3970	1,462,897	14,393	1,477,290	

EDUCATIONAL AND GENERAL FUNDS

Student_Services

	-	FY17	7		FY18				
	FTE	Salaries & Wages	Other Expenses	Total	FTE	Salaries & Wages	Other Expenses	Total	
Student_Services Summary						•			
SubTot Admin & Prof Salaries	5.3657	536,874		536,874	4.6168	455,604		455,604	
SubTot Classified Salaries	17.2936	902,247	-	902,247	18.7802	983,517		983,517	
SubTot Longevity Costs	•	27,157		27,157		23,776		23,776	
SubTot Vacation Sick Leave Charges			14,393	14,393			14,393	14,393	
Goal Total	22.6593	1,466,278	14,393	1,480,671	23.3970	1,462,897	14,393	1,477,290	

EDUCATIONAL AND GENERAL FUNDS

Institutional Support Staff Benefit

_		FY17			FY18	
· 	FTE	Salaries & Wages Other Expenses	Total	FTE	Salaries & Wages Other Expenses	Total
1000006400 Premium Sharing						
Group Insurance Premium		20,196,089	20,196,089		20,022,638	20,022,638
-	<u></u>	20,196,089	20,196,089		20,022,638	20,022,638
						-
1000006500 O S I - State Paid Local						
Old Age & Survivor Insurance		419,439	419,439		363,899	363,899
_		419,439	419,439		363,899	363,899
1000006600 OASI - State Paid General Rev	/enue	·				
Old Age & Survivor Insurance		7,969,334	7,969,334			8,733,567
=		7,969,334	7,969,334		8,733,567	8,733,567
						-
1000006700 Unemployment Compensation	Insurance	•				
Unemployment Insurance		131,927	131,927		120,075	120,075
		131,927	131,927		120,075	120,075

EDUCATIONAL AND GENERAL FUNDS

Institutional Support Staff Benefit

		FY1	7			FY18				
	FTE	Salaries & Wages	Other Expenses	Total	FTE	Salaries & Wages	Other Expenses	Total		
1000006900 ORP Differential (6%-7.31%)				÷	· •					
ORP Differential 6.58_7.31			925,593	925,593			1,010,369	1,010,369		
			925,593	925,593			1,010,369	1,010,369		
				The second second second						
1000007000 Retirement Matching Program	n - Local									
TRS_ORP Proportional Funding			428,025	428,025			367,029	367,029		
,,,o_o,,,,,,,,,,,,,,,,,,,,,,,,,,,,,,,,			428,025	428,025			367,029	367,029		
1000007100 Workmen's Compensation In	surance	·								
Workers Compensation Insurance		•	149,066	149,066			137,121	137,121		
			149,066	149,066			137,121	137,121		
1000007200 Longevity Pay		•		*						
Longevity Costs		331,702		331,702		476,381	<u> </u>	476,381		
		331,702		331,702		476,381		476,381		
1000007300 Staff Benefits Paid Directly by	y State of Texas									
TRS_ORP Proportional Funding	<u>.</u>		8,132,473	8,132,473	·		8,808,705	8,808,705		
-			8,132,473	8,132,473			8,808,705	8,808,705		

EDUCATIONAL AND GENERAL FUNDS

Staff Benefit Staff Benefit

		FY	17		FY18				
· · · · · · · · · · · · · · · · · · ·	FTE	Salaries & Wages	Other Expenses	Total	FTE	Salaries & Wages	Other Expenses	Total	
SubTot Longevity Costs		331,702		331,702		476,381		476,381	
SubTot Group Insurance Premium			20,196,089	20,196,089			20,022,638	20,022,638	
SubTot Old Age & Survivor Insurance			8,388,773	8,388,773			9,097,466	9,097,466	
SubTot Workers Compensation Insurance			149,066	149,066		•	137,121	137,121	
SubTot Unemployment Insurance			131,927	131,927			120,075	120,075	
SubTot ORP Differential 6.58_7.31			925,593	925,593			1,010,369	1,010,369	
SubTot TRS_ORP Proportional Funding			8,560,498	8,560,498			9,175,734	9,175,734	
Object Total		331,702	38,351,946	38,683,648		476,381	39,563,403	40,039,784	

EDUCATIONAL AND GENERAL FUNDS

Staff_Benefit

		FY17	7		FY18				
	FTE	Salaries & Wages	Other Expenses	Total	FTE	Salaries & Wages	Other Expenses	Total	
Staff_Benefit Summary							•		
					-			•	
SubTot Longevity Costs		331,702	•	331,702	•	476,381		476,381	
SubTot Group Insurance Premium			20,196,089	20,196,089			20,022,638	20,022,638	
SubTot Old Age & Survivor Insurance			8,388,773	8,388,773	ta e		9,097,466	9,097,466	
SubTot Workers Compensation Insurance	4 * * * * * * * * * * * * * * * * * * *		149,066	149,066			137,121	137,121	
SubTot Unemployment Insurance			131,927	131,927		1.0	120,075	120,075	
SubTot ORP Differential 6.58_7.31			925,593	925,593		•	1,010,369	1,010,369	
SubTot TRS_ORP Proportional Funding		·	8,560,498	8,560,498			9,175,734	9,175,734	
Goal Total	<u> </u>	331,702	38,351,946	38,683,648		476,381	39,563,403	40,039,784	

EDUCATIONAL AND GENERAL FUNDS

<u> </u>		FY.	17	FY18				
	FTE	Salaries & Wages	Other Expenses	Total	FTE	Salaries & Wages	Other Expenses	Total
1000004600 Materials Management Ops								
Classified Salaries	25.8316	802,563		802,563	27.1873	801,506		801,506
Longevity Costs		18,000		18,000		17,520		17,520
Vacation Sick Leave Charges			8,026	8,026			8,015	8,015
=	25.8316	820,563	8,026	828,589	27.1873	819,026	8,015	827,041
1000005000 University Police			÷					
Classified Salaries	107.8234	3,809,798		3,809,798	81.0000	2,533,074		2,533,074
Longevity Costs		71,837		71,837		43,440		43,440
Wages Cost	3.2667	98,000		98,000			•	
Vacation Sick Leave Charges			39,078	39,078			25,331	25,331
· ·	111.0901	3,979,635	39,078	4,018,713	81.0000	2,576,514	25,331	2,601,845
•								
1000005100 OSBC State Funding		•						
Admin & Prof Salaries	0.3611	45,261		45,261				
Classified Salaries	26.4501	1,450,451		1,450,451	27.6855	1,495,711	4	1,495,711
Longevity Costs		19,509		19,509		20,160		20,160
Vacation Sick Leave Charges			14,957	14,957			14,958	14,958
-	26.8112	1,515,221	14,957	1,530,178	27.6855	1,515,871	14,958	1,530,829
1000038600 UTility Substation Operating Ex	penses							
Classified Salaries	3.8641	208,221		208,221	5.9328	286,182		286,182
Longevity Costs		4,827		4,827		4,032		4,032
Vacation Sick Leave Charges	· .		2,082	2,082			2,847	2,847
-	3.8641	213,048	2,082	215,130	5.9328	290,214	2,847	293,061

EDUCATIONAL AND GENERAL FUNDS

·	FY17				FY18				
· · · · · · · · · · · · · · · · · · ·	FTE	Salaries & Wages	Other Expenses	Total	FTE	Salaries & Wages	Other Expenses	Total	
1000038700 Physical Plant Administration									
Classified Salaries					2,0000	85,742		85,742	
Longevity Costs						480		480	
Vacation Sick Leave Charges	•			•			858	858	
					2.0000	86,222	858	87,080	
· · · · · · · · · · · · · · · · · · ·									
1000038800 Construction Management									
Classified Salaries				, and the second	2.0000	78,398		78,398	
Vacation Sick Leave Charges							784_	784	
					2.0000	78,398	784	79,182	
1000038900 Site Wide Services			\$	4.		+ : + :			
Classified Salaries				•	52.9918	2,151,653		2,151,653	
Longevity Costs	•	-				54,781		54,781	
Vacation Sick Leave Charges					•		21,516	21,516	
			- 1 1 1 1 1 1 1 1 1 1 1 1 1 1 1 1 1 1 1		52.9918	2,206,434	21,516	2,227,950	
					* * .				
1000039000 Electrical Systems									
Admin & Prof Salaries	0.9551	89,348		89,348	0.9709	91,707	• • • •	91,707	
Classified Salaries	3.7695	280,436		280,436	3.7581	278,078		278,078	
Longevity Costs		7,976		7,976		7,471		7,471	
Vacation Sick Leave Charges		• '	3,698	3,698			3,698	3,698	
	4.7246	377,760	3,698	381,458	4.7290	377,256	3,698	380,954	

EDUCATIONAL AND GENERAL FUNDS

		FY	17		FY18				
	FTE	Salaries & Wages	Other Expenses	Total	FTE	Salaries & Wages	Other Expenses	Total	
1000039100 General Services									
Classified Salaries	10.8001	393,037		393,037	29.5168	1,038,758		1,038,758	
Longevity Costs		7,910		7,910		17,181		17,181	
Wages Cost	2.9133	87,400		87,400	0.4000	19,505		19,505	
Vacation Sick Leave Charges			4,805	4,805	··		10,583	10,583	
	13.7134	488,347	4,805	493,152	29.9168	1,075,444	10,583	1,086,027	
1000039300 Interior Planning and Design	.								
Classified Salaries	2.8576	208,325		208,325	2.9031	208,326		208,326	
Longevity Costs		4,266		4,266		4,105		4,105	
Vacation Sick Leave Charges			2,083	2,083			2,083	2,083	
	2.8576	212,591	2,083	214,674	2.9031	212,431	2,083	214,514	
1000039400 Grounds Maintenance									
Classified Salaries	7.1153	379,420		379,420	5.5298	224,865		224,865	
Longevity Costs		1,086		1,086		4,377		4,377	
Wages Cost					7.0800	354,170		354,170	
Vacation Sick Leave Charges			3,795	3,795			5,791	5,791	
	7.1153	380,506	3,795	384,301	12.6098	583,412	5,791	589,203	
1000039500 UTilities-South Campus Ene	rgy Plant								
Classified Salaries					9.2883	411,630		411,630	
Longevity Costs						10,846		10,846	
Wages Cost					0.3200	15,834		15,834	
Vacation Sick Leave Charges							4,275	4,275	
					9.6083	438,310	4,275	442,585	

EDUCATIONAL AND GENERAL FUNDS

	FY17				FY18				
	FTE	Salaries & Wages	Other Expenses	Total	FTE	Salaries & Wages	Other Expenses	Total	
			٠.						
1000039600 UTilities-North Campus Energ	gy Plant		•	•					
Classified Salaries	14.3270	726,269		726,269	16.9484	811,602		811,602	
Longevity Costs		17,027		17,027		15,899		15,899	
Wages Cost					0.0300	1,527		1,527	
Vacation Sick Leave Charges		· · · · · · · · · · · · · · · · · · ·	7,263	7,263			8,132	8,132	
	14.3270	743,296	7,263	750,559	16.9784	829,028	8,132	837,160	
		•							
1000039700 UTilities			•			2.3			
Classified Salaries			e Let		19.1000	753,922		753,922	
Longevity Costs						20,016		20,016	
Wages Cost					0.5829	29,149	•	29,149	
Vacation Sick Leave Charges	·		* .			· ·	7,831	7,831	
					19.6829	803,087	7,831	810,918	
			•						
1000039800 INACTIVE Unallocated Accou	ınts-Physical Plant			e .		e.*			
Classified Salaries					1.0000	63,999		63,999	
Vacation Sick Leave Charges	· ·						640	640	
					1.0000	63,999	640	64,639	

EDUCATIONAL AND GENERAL FUNDS

		FY1	7	· ·	FY18			
	FTE	Salaries & Wages	Other Expenses	Total	FTE	Salaries & Wages	Other Expenses	Total
SubTot Admin & Prof Salaries	1.3162	134,609		134,609	0.9709	91,707		91,707
SubTot Classified Salaries	202.8387	8,258,520		8,258,520	286.8419	11,223,446		11,223,446
SubTot Longevity Costs		152,438		152,438		220,308		220,308
SubTot Wages Cost	6.1800	185,400		185,400	8.4129	420,185		420,185
SubTot Vacation Sick Leave Charges			85,787	85,787			117,342	117,342
Object Total	210.3349	8,730,967	85,787	8,816,754	296.2257	11,955,646	117,342	12,072,988

EDUCATIONAL AND GENERAL FUNDS

Operations & Maintenance Of Plant Special Items - Physical Plant

•		FY17				
	FTE	Salaries & Wages Other Expenses	Total	FTE	Salaries & Wages Other Expenses	Total
1000040400 Tuition Revenue Bonds			•			
Debt Service		18,520,131	18,520,131		18,520,131	18,520,131
		18,520,131	18,520,131		18,520,131	18,520,131

EDUCATIONAL AND GENERAL FUNDS

Operations & Maintenance Of Plant Special Items - Physical Plant

		FY	17		FY18			
	FTE	Salaries & Wages	Other Expenses	Total	FTE	Salaries & Wage:	Other Expenses	Total
SubTot Debt Service			18,520,131	18,520,131			18,520,131	18,520,131
Object Total			18,520,131	18,520,131			18,520,131	18,520,131

EDUCATIONAL AND GENERAL FUNDS

Operations & Maintenance of Plant

_ ·		FY17			FY18				
	FTE .	Salaries & Wages C	ther Expenses	Total	FTE	Salaries & Wages	Other Expenses	Total	
Operations & Maintenance of Plant Summa	ry								
							•		
SubTot Admin & Prof Salaries	1.3162	134,609		134,609	0.9709	91,707		91,707	
SubTot Classified Salaries	202.8387	8,258,520		8,258,520	286.8419	11,223,446		11,223,446	
SubTot Longevity Costs		152,438	-	152,438		220,308		220,308	
SubTot Wages Cost	6.1800	185,400		185,400	8,4129	420,185		420,185	
SubTot Vacation Sick Leave Charges	•		85,787	85,787		•	117,342	117,342	
SubTot Debt Service	<u> </u>	·	18,520,131	18,520,131			18,520,131	18,520,131	
Goal Total	210.3349	8,730,967	18,605,918	27,336,885	296.2257	11,955,646	18,637,473	30,593,119	

EDUCATIONAL AND GENERAL FUNDS

Scholarships & Fellowships Scholarships & Fellowships

_		FY	17		FY18			
	FTE	Salaries & Wages	Other Expenses	Total	FTE.	Salaries & Wages	Other Expenses	Total
				•				
1100000200 State Appropriations-Texas C	ollege Work Study	Program						
Wages Cost	1.0000	10,864		10,864	1.0000	10,864		10,864
Vacation Sick Leave Charges			109	109			109	109
_	1.0000	10,864	109	10,973	1.0000	10,864	109	10,973

UNIVERSITY OF TEXAS SOUTHWESTERN MEDICAL CENTER

EDUCATIONAL AND GENERAL FUNDS

Scholarships & Fellowships Scholarships & Fellowships

		FY17				FY18			
	FTE	Salaries & Wages	Other Expenses	Total	FTE	Salaries & Wages	Other Expenses	Total	
SubTot Wages Cost	1.0000	10,864		10,864	1.0000	10,864		10,864	
SubTot Vacation Sick Leave Charges			109	109			109	109	
Object Total	1.0000	10,864	109	10,973	1.0000	10,864	109	10,973	

UNIVERSITY OF TEXAS SOUTHWESTERN MEDICAL CENTER

EDUCATIONAL AND GENERAL FUNDS

Scholarships & Fellowships

	FY17				FY18			
	FTE	Salaries & Wages	Other Expenses	Total	FTE	Salaries & Wages	Other Expenses	Total
Scholarships & Fellowships Summary								
SubTot Wages Cost	1.0000	10,864		10,864	1.0000	10,864		10,864
SubTot Vacation Sick Leave Charges			109	109			109	109
Goal Total	1.0000	10,864	109	10,973	1.0000	10,864	109	10,973

UNIVERSITY OF TEXAS SOUTHWESTERN MEDICAL CENTER

EDUCATIONAL AND GENERAL FUNDS

	<u> </u>	FY17	,			FY	18	
	FTE	Salaries & Wages	Other Expenses	Total	FTE	Salaries & Wages	Other Expenses	Total
Faculty Salaries	374.9111	59,514,389		59,514,389	355.3134	56,072,181		56,072,181
Admin & Prof Salaries	65.0931	9,721,244	•	9,721,244	51.8989	7,627,618	*	7,627,618
Classified Salaries	1,296.8855	69,198,242		69,198,242	1,348.3649	71,671,663	٠	71,671,663
Longevity Costs		1,427,437		1,427,437	-	1,547,715		1,547,715
Wages Cost	33.8683	986,137		986,137	33.9776	910,313		910,313
Merit Increases		354,160		354,160	-	373,768		373,768
Vacation Sick Leave Charges			1,398,320	1,398,320			1,366,122	1,366,122
Debt Service		•	18,520,131	18,520,131			18,520,131	18,520,131
Restricted Costs			6,375,361	6,375,361			4,630,720	4,630,720
Group Insurance Premium			20,196,089	20,196,089	•		20,022,638	20,022,638
Old Age & Survivor Insurance		•	8,388,773	8,388,773			9,097,466	9,097,466
Workers Compensation Insurance			149,066	149,066			137,121	137,121
Unemployment Insurance			131,927	. 131,927			120,075	120,075
ORP Differential 6.58_7.31			925,593	925,593	•		1,010,369	1,010,369
TRS_ORP Proportional Funding			8,560,498	8,560,498			9,175,734	9,175,734
GrandTotal	1,770.7580	141,201,609	64,645,758	205,847,367	1,789.5548	138,203,258	64,080,376	202,283,634

				9	
•				•	
			· ·		
			•		•
					•
		ř.			
	•		•	•	
·					
		• •			
•	•				
					•
				·	
					•
•					
		•			•
					•
•				•	
		·		•	
	· ·				
	· ·				
	· ·				
	· ·				
	· ·				
	· ·				
	· ·				
	· ·				
	· ·				




UNIVERSITY OF TEXAS SOUTHWESTERN MEDICAL CENTER 2018 BUDGET

SERVICE DEPARTMENTS SUMMARY

			TRANSFERS	S IN (OUT)		ESTIMATED	PROJECTED
DEPARTMENT	ESTIMATED INCOME	BUDGETED EXPENSES	DEBT SERVICE	OTHER	EXCESS INCOME	BEGINNING BALANCE	ENDING BALANCE
Animal Resources Center	17,263,578	17,263,578	0	0	-	5,097,211	5,097,211
Printing Services	1,730,206	1,471,254	0	(213,858)	45,094	1,438,001	1,483,095
Television Services Center	609,861	531,303	0	0	78,558	486,870	565,428
Bioinstrumentation Resources Center	. 0	0	0	0	- y	37,814	37,814
Training & Professional Development	. 0	0	0	0		73,254	73,254
Southwestern Temp Svcs Summary	5,035,144	4,982,718	0	0	52,426	229,480	281,906
Information Resources Summary	18,190,526	17,660,184	0	(171,366)	358,976	3,058,561	3,417,537
Telecommunication Services Summary	11,432,391	9,445,316	0	(1,956,506)	30,569	3,537,723	3,568,292
TOTAL	54,261,706	51,354,353	-	(2,341,730)	565,623	13,958,914	14,524,537

	•				•
•					
	•				
					· .
		•			
		•			
	•				
		•	•		•
•					
		•			
	•				
		•			•
			•		
•					
		•			
				•	•
					•
•					
				•	
			•	•	
	•				
		. *			
					•
		•			
					•
			· ·		



THE UNIVERSITY OF TEXAS SOUTHWESTERN MEDICAL CENTER FY2018 BUDGET DESIGNATED FUNDS SUMMARY

			TRANSFERS	IN (OUT)	a	ESTIMATED	ESTIMATED	
	ESTIMATED	BUDGETED	DEBT		EXCESS	BEGINNING	ENDING	
DEPARTMENT	INCOME	EXPENSE	SERVICE OTHER		INCOME	BALANCE	BALANCE	
Southwestern Medical School:		÷				÷		
Office of Exec V/P Academic Affairs	151,525	144,025	_	(7,500)	•	3,366,783	3,366,783	
Office of the Dean, SMS	5,559,606	5,559,458	· _	-	148	5,706,195	5,706,343	
Office of Global Health	150,000	222,752		-	(72,752)	410,983	338,231	
Office of Associate Dean	9,000	9,000		-		5,643	5,643	
Office of Associate Dean for Graduate Medical Education	7,097	7,097	- "			290,651	290,651	
Office of Associate Dean for Undergraduate Medical Education	875,406	909,143		-	(33,737)	122,279	88,542	
Office of Associate Dean SMS - MSTP	59,287	63,074			(3,787)	62,041	58,254	
Office of Director STARS Program	58,813	58,813	-		• • •			
Office of Associate Dean for Student Affairs	201,172	279,822		31,644	(47,006)	110,362	63,356	
Office of Student Minority Affairs	15,000	26,832	_	-	(11,832)	11,832		
Advanced Imaging Research Center	548,271	865,525	-	195,057	(122,197)	777,748	655,551	
Anesthesiology and Pain Management	430,687	335,304	-		95,383	653,272	748,655	
Bioinformatics	145,063	145,063	_			818,899	818,899	
Biochemistry	679,856	577,673	_	-	102,183	2,308,694	2,410,877	
Biophysics	372,623	385,424		•	(12,801)	500,434	487,633	
Cardio Thoracic Surgery	58,975	56,767		· _ ·	2,208	776,891	779,099	
Cell Biology	698,287	596,059		· -	102,228	2,204,529	2,306,757	
Center for Alzheimer's and Neurodegenerative Diseases	48,825	48,815			10	2,427	2,437	
Center for Human Nutrition	470,561	470,561				1.876.014	1.876.014	
Center for Mineral Metabolism and Clinical Research	873,007	788.060		_	84,947	3,941,747	4,026,694	
Center for the Genetics of Host Defense	258,502	258,502	_	<u>.</u> .	-	24	24	
Children's Research Institute at UT Southwestern	7,488	7,488				436,035	436,035	
Department of Clinical Sciences	197,247	396,012		_	(198,765)	3,272,874	3,074,109	
Department of Developmental Biology		3,813		· _	(3,813)	3,954	141	
Department of Immunology	1,975,648	2.047.919	_		(72,271)	604,268	531,997	
Department of Neuroscience	211,691	348,565			(136,874)	308,330	171,456	
Dermatology	111,474	112,580		٠ _	(1,106)	10,984	9,878	
Emergency Medicine	518,934	457,836		_	61,098	1,629,133	1,690,231	
Eugene McDermott Center for Human Growth and Dev.	291,219	304,287		_	(13,068)	1,741,688	1,728,620	
Family and Community Medicine	307,102	436,251	_		(129,149)	1,049,169	920,020	
Green Center for Systems Biology	236,354	240,929		_	(4,575)	76,546	71,971	
Hamon Center for Regenerative Science and Medicine	1,839,431	1,773,297	·	66,134	132,268	, 0,0	132,268	
Hamon Center for Therapeutic Oncology	287,486	343,091	-	-	(55,605)	344,539	288,934	
Internal Medicine	3,310,168	3,196,757	_	200,000	313,411	10,888,358	11,201,769	
Microbiology	233,838	259,659	_	200,000	(25,821)	203,629	177,808	
Mobility Foundation Center		17,752	-	-	(17,752)	17,945	193	
Molecular Biology and Oncology	293,531	375,071		110,000	28,460	500,891	529,351	
Molecular Genetics	402,578	394,693	-	110,000	7,885	188,114	195,999	

			TRANSFERS	IN (OUT)		ESTIMATED	ESTIMATED
	ESTIMATED	BUDGETED	DEBT		EXCESS	BEGINNING	ENDING
DEPARTMENT	INCOME	EXPENSE	SERVICE	OTHER	INCOME	BALANCE	BALANCE
Neurological Surgery	57,179	61,892	-	_	(4,713)	29,878	25,165
Neurology	210,370	210,370	-	-		229,943	229,943
Obstetrics and Gynecology	362,424	473,810	_	-	(111,386)	2,748,422	2,637,036
Ophthalmology	18,175	18.013	_	_	162	2,312,967	2,313,129
Orthopaedic Surgery	47,734	57,301		-	(9,567)	102,601	93,034
Otorhinolaryngology - Head & Neck Surgery	169,166	90,222	-		78,944	531,516	610,460
Pathology	267,135	313,957	-	-	(46,822)	1,693,672	1,646,850
Pediatrics	383,808	685,847	-	-	(302,039)	7,428,405	7,126,366
Provost Office Finance	297,750	342,974		_	(45,224)	45,224	
Pharmacology	341,647	263,855	_	_	77,792	254,500	332,292
Physical Medicine & Rehabilitation	423	-		_	423	118,365	118,788
Physiology	197,087	188,154	_		8.933	310,190	319,123
Plastic Surgery	125,610	202,723	_	_	(77,113)	640,866	563,753
Psychiatry	1,051,329	1,197,015	_	15,000	(130,686)	1,653,820	1,523,134
Quality Safety and Outcomes Education	1,598,882	632,236		(81,141)	885,505	3,276,018	4,161,523
Radiation Oncology	150,982	303,071	_	(01,141)	(152,089)	586,468	434,379
- -	•	2,390,994	<u>.</u>	1,000,000	70,103	6,706,647	6,776,750
Radiology	1,461,097 100,000	110,825	•	1,000,000	(10,825)	110,213	99,388
Scholarly Activity	· · · · · · · · · · · · · · · · · · ·	4,119	•	` -	38,597	2,039,681	2,078,278
Simmons Comprehensive Cancer Center	42,716	•	-	202.000	,		
Surgery	92,647	581,590	=	302,000	(186,943)	1,671,067	1,484,124
Urology	9,024	16,670	-	•	(7,646)	313,679	306,033
Sub-total Southwestern Medical School	28,880,937	30,669,407	•	1,831,194	42,724	78,028,047	78,070,771
Southwestern Graduate School	1,183,183	1,253,808	-	•	(70,625)	980,082	909,457
Southwestern School of Health Professions:							
Office of the Dean	707,855	678,216	-	-	29,639	2,111,074	2,140,713
Biomedical Communications	403	448	_	_	(45)	27,437	27,392
Health Care Sciences	288,534	290,264		_	(1,730)	714,955	713,225
Medical Laboratory Sciences	200,55	4,212	•	-	(4,212)	185,909	181,697
Clinical Nutrition	17,592	14,126		_	3,466	21,096	24,562
Physical Therapy	67,541	53,483	_	_	14,058	107,623	121,681
Physician Assistant Studies	240,651	212,938	_		27,713	561,955	589,668
Rehabilitation Science	10,130	10,130	_		27,715	301,333	303,000
Renabilitation Science	10,130	10,130	•	•	-	_	_
Sub-total School of Health Professions	1,332,706	1,263,817	•	-	68,889	3,730,049	3,798,938
Organized Activities					,		
Animal Resources Center	18,694	18,694	-	-	•	16,376	16,376
Transplant Services Center	10,892,087	9,361,519	-	(456,195)	1,074,373	5,617,194	6,691,567
Willed Body Program	2,581,410	2,247,764	-	(116,829)	216,817	197,283	414,100
Sub-total Organized Activities	13,492,191	11,627,977	-	(573,024)	1,291,190	5,830,853	7,122,043

			TRANSFER	IS IN (OUT)		ESTIMATED	ESTIMATED
	ESTIMATED BUDGETED		DEST		EXCESS	BEGINNING	ENDING
DEPARTMENT	INCOME	EXPENSE	SERVICE OTHER		INCOME	BALANCE	BALANCE
				•	-		
					ŧ		
Library	4,428,505	4,396,971	•	- .	31,534	57,412	88,946
Continuing Education	1,587,006	1,153,537	•		433,469	391,176	824,645
Institutional Support			•				
Office of the President	312.575 [°]	312,575	_	_	·	8,297,477	8,297,477
Office of EVP - Business Affairs	4,139,780	4,038,656		(101,124)	-	19,553,886	19,553,886
Office of EVP - Health System Affairs	87,129	. 87,129		(101)11 ,		212,530	212,530
Office of VP - Clinical Operations	33,494	33,494			-	20,270	20,270
News & Publications	472,036	472,036	_			2,240,104	2,240,104
Office of VP - Communications, Marketing & Public Affairs	3,983	3,983	_			<u>-,_ ,_,</u>	_,,
Office of VP - Community and Corporate Relations	30,756	30,756			_	8,559	8,559
Office of VP - Development	54,078	54,078	<u>.</u>	· <u>-</u>	•	118,238	118,238
Office of VP - Government Affairs & Policy	11,542	11,542		_	_	110,110	110,200
Office of VP - Human Resources	1,094,806	6,304,261		5,209,455		2,021,960	2,021,960
Office of VP - Information Resources	6,513,329	6,513,329		5,205,455		2,241,219	2,241,219
Office of VP - Legal Affairs	222,927	391,233		168,306		117,156	117,156
Office of VP - Research Services	375,271	375,271	· · · · · ·	100,500		118,975	118,975
Debt Services		3/3,2/1	(16,404,581)			116,575	110,575
	16,404,581	\$	(10,404,361)	·	· · · · · · · · · · · · · · · · · · ·	97,820,232	97,820,232
Office of Accounting - Central Administration			·	· · · · ·	· ·	2,079,670	2,079,670
Office of Budget - Central Administration Office of Exec VP for Business Affairs - Central Admin	2,673,514	365,858	(449,509)	2,062,207	3,920,354	28,307,864	32,228,218
		the state of the s	(445,505)	(8,714,930)	18,110,115	104,165,514	122,275,629
Office of Financial Planning Central Admin	30,964,007	4,138,962				88,508,749	90,730,19
Office of the President - Central Admin	4,148,350	362,744	-	(1,564,158)	2,221,448		
Accounting	1,691,876	1,691,876	<u>-</u>	•	· · ·	76,161	76,163
Financial Planning	-		•		. •	6,709	6,709
Mail Services	65,272	65,272				85	85
Office of Administration Systems	4,830,533	14,916,884		10,086,351	· .	742,965	742,96
Office of Budget	1,361,824	1,361,824	•		-	-	٠.,
Office of Contracts Management	25,16 6	154,517	-	129,351	-		
Office of Equal Opportunity and Minority Affairs	94,926	94,926	-	·	•	56,951	56,951
Office of Financial Affairs	648,884	732,693	-	83,809	•	2,135,215	2,135,215
Office of Institutional Compliance	543,117	543,117	-		-	397,980	397,980
Office of Internal Audits	337,695	337,695		•	-	64,276	64,276
Office of International Affairs	99,782	99,782	•	-	• *	8,724	8,724
Institutional Advancement	10,800	10,800	<u>-</u>	•	-	5,985	5,985
Office of Materials Management	81,677	270,330	-	188,653		1,938,512	1,938,512
Staff Benefits	529,646	529,646	-	-	•	788,197	788,197
Office of Telecommunications	77,434	84,161	-	6,727	•	•	
Planning and Institutional Studies	99,612	99,612	-		·-	52,412	52,412
Policy Office	20,030	20,030	-	•	٠,	3,035	3,035
Post Award Administration	2,014,537	2,060,424	-	45,887	-	15,370	15,370
Technology Development	2,575,806	5,572,279	-	2,996,473	-	7,749,916	7,749,916
Sub-total Institutional Support	82,650,775	52,141,775	(16,854,090)	10,597,007	24,251,917	369,874,896	394,126,813

•			TRANSFER	S IN (OUT)		ESTIMATED	ESTIMATED
	ESTIMATED	BUDGETED	DEBT		EXCESS	BEGINNING	ENDING
DEPARTMENT	INCOME	EXPENSE	SERVICE	OTHER	INCOME	BALANCE	BALANCE
		4					
Student Services	2,813,836	4,095,744	-	1,205,892	(76,016)	658,378	582,362
Physical Plant Administration	25,824,786	32,234,069	-	6,128,828	(280,455)	1,217,158	936,703
Real Estate Services Administration	512,906	2,941,909	•	2,807,331	378,328	1,695,683	2,074,011
MSRDP Administration	470,276	471,441	-	•	(1,165)	21,745	20,580
Change in Service Departments	2,907,352	·	-	(2,341,731)	565,621	13,958,914	14,524,535
Sub-Total Other Designated Funds	166,084,459	142,250,454	(16,854,090)	19,655,497	26,635,412	476,444,393	503,079,805
Medical Services Research and Development Plan	953,487,212	898,388,631	(16,517,696)	(2,591,751)	35,989,134	425,402,020	461,391,154
Faculty Services Plan	5,724,186	4,514,171		-	1,210,015	12,466,984	13,676,999
University Hospitals	1,251,703,666	1,091,988,508	(43,766,209)	(39,069,894)	76,879,055	302,636,601	379,515,656
Sub-Total MSRDP, FSP, and Hospital Funds	2,210,915,064	1,994,891,310	(60,283,905)	(41,661,645)	114,078,204	740,505,605	854,583,809
Total Designated Funds	2,376,999,523	2,137,141,764	(77,137,995)	(22,006,148)	140,713,616	1,216,949,998	1,357,663,614

	•		TRANSFERS	IN (OUT)		ESTIMATED
	ESTIMATED	BUDGETED	DEBT		EXCESS	BEGINNING
DEPARTMENT	INCOME	EXPENSE	SERVICE	OTHER	INCOME	BALANCE
Transfer Reconciliation for Designated Funds:						
Debt Service	(77,137,995)					
Trsfrs From (To) Unexp Plant	(4,000,000)					
Hospital Capital Projects (to Plant Fund)	0				•	
Clinical Capital Projects (to Plant Fund)	(3,427,337)					
Indirect Cost Recovery (to E&G)	(1,420,938)		•			
TPEG and Physician's Loan Repayment Program	1,224,738		•			
Auxiliary Aston Valet Services	(3,273,815)					
Auxiliary DART	(232,313)					
Auxiliary Bio Center Operating Budget	(2,311,147)		i		,	
Auxiliary Chase Tower Rent	(259,294)					
Auxiliary Institutional Overhead	622,651					
Auxiliary Office of Financial Affairs	35,000				•	
Auxiliary Paul Bass Operations	3,035,116					
Auxiliary Paul Bass Rent	(8,345,791)					
Auxiliary POB Rent	(3,773,018)					
Bryan Williams Student Center	120.000					

(99,144,143)

Total

ESTIMATED ENDING

BALANCE

THE UNIVERSITY OF TEXAS SOUTHWESTERN MEDICAL CENTER MSRDP SUMMARY OF OPERATIONS PROJECTION FY 2017 AND BUDGET 2018

	FY 2017 Projection	FY 2018 Budget
Operating Revenues:	Projection	Dudget
Gross Patient Charges		
Gross Patient Charges Related to Uncompensated Care	1,259,054,515	1,333,799,458
Other Gross Patient Charges	612,314,816	648,665,455
Total Gross Patient Charges	1,871,369,331	1,982,464,913
Less: Discounts and Allowances		
Contractual Allowances - Medicaid	562,120,491	595,491,297
Contractual Allowances - Medicare	291,391,103	308,689,807
Contractual Allowances - Managed Care and Other Insurance	307,055,157	325,283,772
Other Unreimbursed Medical Charges	82,960,405	87,885,427
Bad Debt Expense	33,654,346	35,652,268
Total Discounts and Allowances	1,277,181,502	1,353,002,571
Net Patient Revenues	594,187,829	629,462,342
Contractual Revenues	264,296,327	274,193,479
Other Operating Revenues	69,324,417	47,515,367
Total Operating Revenues	927,808,573	951,171,188
Operating Expenses:		
Faculty Salaries	468,341,821	496,044,178
Staff Salaries	168,286,671	173,112,087
Fringe Benefits	127,126,180	130,659,435
Maintenance and Operations	86,112,757	87,659,327
Professional Liability Insurance	1,188,119	1,215,104
Travel	6,923,925	7,067,635
Official Functions	1,609,236	1,630,865
Other Operating Expenses	1,000,000	1,000,000
Total Operating Expenses	860,588,709	898,388,631
Operating Income (Loss)	67,219,864	52,782,557

THE UNIVERSITY OF TEXAS SOUTHWESTERN MEDICAL CENTER MSRDP SUMMARY OF OPERATIONS PROJECTION FY 2017 AND BUDGET 2018

Non-operating Revenues (Expenses):		
Investment Income	2,316,024	2,316,024
Net Increase (Decrease) of Fair Value of Investments	0	0
Other Non-operating Revenues (Expenses)	0	0
Net Non-operating Revenues (Expenses)	2,316,024	2,316,024
Income (Loss) Before Other Revenues, Expenses, Gains or Losses	69,535,888	55,098,581
Transfers and Allocations	11,477,786	1,408,249
Debt Service	(8,339,014)	(16,517,696)
Capital Outlay	(3,000,000)	(4,000,000)
Change in MSRDP Net Assets	69,674,660	35,989,134
Net Assets - Beginning of Year - As Previously Reported	355,727,360	425,402,020
Transfer to Plant Fund	0	0
Restatements	0	0
Net Assets - Beginning of Year - As Restated	355,727,360	425,402,020
Net Assets - End of Year	425,402,020	461,391,154

THE UNIVERSITY OF TEXAS SOUTHWESTERN MEDICAL CENTER FSP SUMMARY OF OPERATIONS PROJECTION FY 2017 AND BUDGET 2018

	FY 2017 Projection	FY 2018 Budget	
Operating Revenues:			
Gross Patient Charges			
Other Gross Patient Charges	7,356,004	7,495,925	
Total Gross Patient Charges	7,356,004	7,495,925	
Less: Discounts and Allowances			
Contractual Allowances - Medicaid	158,451	161,465	
Contractual Allowances - Medicare	1,205,166	1,228,090	
Contractual Allowances - Managed Care and Other Insurance	1,309,134	1,334,035	
Other Unreimbursed Medical Charges	88,875	90,566	
Bad Debt Expense	(172,689)	(175,974)	
Total Discounts and Allowances	2,588,937	2,638,182	
Net Patient Revenues	4,767,067	4,857,743	
Contractual Revenues	783,051	806,543	
Other Operating Revenues	50,000	51,500	
Total Operating Revenues	5,600,118	5,715,786	
Operating Expenses:			
Faculty Salaries	917,375	937,872	
Staff Salaries	1,736,479	1,775,275	
Fringe Benefits	782,470	799,951	
Maintenance and Operations	856,752	875,893	
Professional Liability Insurance	15,798	16,151	
Travel	41,214	42,135	
Official Functions	801	819	
Other Operating Expenses	64,632	66,075	
Total Operating Expenses	4,415,521	4,514,171	
Operating Income (Loss)	1,184,597	1,201,615	

THE UNIVERSITY OF TEXAS SOUTHWESTERN MEDICAL CENTER FSP SUMMARY OF OPERATIONS PROJECTION FY 2017 AND BUDGET 2018

Non-operating Revenues (Expenses):		
Investment Income	8,000	8,400
Net Increase (Decrease) of Fair Value of Investments	0	0
Other Non-operating Revenues (Expenses)	0	0
Net Non-operating Revenues (Expenses)	8,000	8,400
Income (Loss) Before Other Revenues, Expenses, Gains or Losses	1,192,597	1,210,015
Transfers and Allocations	0	0
Debt Service	0	0
Capital Outlay	0	0
Change in MSRDP Net Assets	1,192,597	1,210,015
Net Assets - Beginning of Year - As Previously Reported	11,274,387	12,466,984
Transfer to Plant Fund	0	0
Restatements	0	0
Net Assets - Beginning of Year - As Restated	11,274,387	12,466,984
Net Assets - End of Year	12,466,984	13,676,999

THE UNIVERSITY OF TEXAS SOUTHWESTERN MEDICAL CENTER UNIVERSITY HOSPITAL BUDGET PROJECTION FY 2017 AND BUDGET 2018


	FY 2017 Projection	FY 2018 Budget
Operating Revenues:	Trojection	Duuget
Gross Charges	2,850,867,882	2,991,111,968
Less:	2,030,007,002	2,551,111,500
Total Contractual & Charity Adjustments	1,671,392,540	1,707,720,085
Bad Debt Expense	60,958,983	63,211,493
Net Patient Revenues	1,118,516,359	1,220,180,390
Investment Income		
Other operating revenue	26,068,521	31,523,276
Total Operating Revenues	1,144,584,880	1,251,703,666
Operating Expenses:		
Salaries & Wages	417,236,377	437,370,235
Benefits	98,557,932	103,400,927
Resident Salaries	21,923,952	22,936,085
Total Labor	537,718,261	563,707,247
Professional Fees	50,072,149	53,224,417
Purchased Services	52,465,384	58,287,629
Supplies	346,622,268	385,135,748
Rentals And Leases	8,137,234	8,356,250
Utilities	9,530,016	10,287,744
Other Expenses	12,662,810	12,989,473
Total Operating Expenses	1,017,208,122	1,091,988,508
Operating Income (Loss)	127,376,758	159,715,158

THE UNIVERSITY OF TEXAS SOUTHWESTERN MEDICAL CENTER UNIVERSITY HOSPITAL BUDGET PROJECTION FY 2017 AND BUDGET 2018


Non-operating Revenues (Expenses):		
Gifts in Support of Operations	0	0
Net Increase (Decrease) of Fair Value of Investments	0	0
Other Non-operating Revenues (Expenses)	0	0
Net Non-operating Revenues (Expenses)	0	0
Income (Loss) Before Other Revenues, Expenses, Gains or Losses	127,376,758	159,715,158
Transfers and Allocations	(33,422,449)	(39,069,894)
Debt Service	(45,290,273)	(43,766,209)
Change in Hospital Net Assets, before Depreciation	48,664,036	76,879,055
Net Assets - Beginning of Year - As Previously Reported	253,972,565	302,636,601
Net Assets - End of Year, before Depreciation	302,636,601	379,515,656
Depreciation	(42,733,113)	(51,389,102)
Change in Hospital Net Assets, after Depreciation	5,930,923	25,489,953
Net Assets - Beginning of Year - As Previously Reported	253,972,565	302,636,601
Net Assets - End of Year, after Depreciation	259,903,488	328,126,554

THE UNIVERSITY OF TEXAS SOUTHWESTERN MEDICAL CENTER DESIGNATED TUITION REVENUE FY 2018 BUDGET

			Student	
		Rate	Headcount	Tuition
Medical School	\$	12,541	937	11,745,495
Graduate School	\$	4,505	601	2,708,742
School of Health Professions	\$	4,505	485	2,183,585
	Total Designated Revenue:			16,637,822
Allocations:				
Academic Affairs				2,068,101
Business Administration Student System				1,250,000
Callier Child Development				15,920
Curriculum Reform				130,000
Facilities Management				1,552,758
Graduate School Salary Support				628,970
Health Professions School Salary Support				263,483
Human Resources				59,800
Information Resources				400,000
International Office				12,500
Leaning Management System				125,000
Library				2,750,000
Mandatory Financial Aid				1,831,439
Medical School Faculty Salary Support				3,021,613
Minorities Health Operating				15,000
Office of Global Health				150,000
Office of Registrar				120,000
Office of Student Affairs				200,000
Office of Student Financial Aid				20,000
Post Doc Financial Aid				1,000,000
Scholarly Activity				100,000
SMS Dean Clinical Skills				175,000
Student Insurance Premium Matching				254,885
Student Services				75,000
Voluntary Financial Aid				418,353
	Total Allocations:			16,637,822




Auxiliary Enterprises Funds



THE UNIVERSITY OF TEXAS SOUTHWESTERN MEDICAL CENTER FY 2018 BUDGET

AUXILIARY ENTERPRISES FUNDS SUMMARY

			TRANSFERS IN (OUT)		TRANSFERS IN (OUT) ESTIMA	ESTIMATED	PROJECTED	
DEPARTMENT	ESTIMATED INCOME	BUDGETED EXPENSES	DEBT SERVICE	CSA	OTHER	EXCESS INCOME	BEGINNING BALANCE	ENDING BALANCE
Parking Facilities Summary	8,968,798	9,106,039	(1,130,483)	2,077,880	(19,922)	790,234	5,135,316	5,925,550
Student Supply Store Summary	1,082,409	1,063,106	0,	0	(26,007)	(6,704)	1,113,993	1,107,289
Student Housing Summary	3,590,788	1,984,012	(1,090,475)	0	(855,110)	(338,809)	957,741	618,932
Food Service Summary	310,842	525,299	0	0	213,792	. (665)	1,121,898	1,121,233
Auxillary Enterprises Administration	55,700	690,800	0	0	635,100	0	784,313	784,313
Administrative Services	0	0	0	0	. 0	0	757,635	757,635
University Police Allocation from Parking	O	1,309,446	0	0	1,309,446	0	.0	0
Student Health Services Summary	474,000	517,189	0	0	0	(43,189)	156,131	112,942
Bryan Williams Student Center Summary	1,288,200	1,023,320	0	0	86,509	351,389	3,142,591	3,493,980
St. Paul Professional Office Building	330,690	3,323,879	0	0	3,522,508	529,319	4,487,446	5,016,765
Paul Bass Center	585,635	1,705,355	(3,618,117)	0	4,698,256	(39,581)	797,033	757,452
Bio Center	807,329	742,301	(2,230,704)	. 0	2,161,846	(3,830)	100,581	96,751
Chase Tower Operating Expenses	2,762,782	1,084,395	(1,385,493)	0	218,306	511,200	2,717,980	3,229,180
Garage Maintenance	0	408,450	. 0	0	408,450	O	0	` o
EH&S Fire & Life Safety	. 0	146,637	0	0	147,746	1,109	3,984	5,093
Room Scheduling & Management	90,000	78,952	0	0	. 0	11,048	164,798	175,846
Hospital Food Service Summary	5,559,642	5,559,642	0	0	. 0	0	0	0
Hospital Gift Shop Summary	1,132,200	1,132,200	0	0	0_	0	0	0
Total	27,039,015	30,401,022	(9,455,272)	2,077,880	12,500,920	1,761,521	21,441,440	23,202,961



THE UNIVERSITY OF TEXAS SOUTHWESTERN MEDICAL CENTER 2018 BUDGET

GOVERNMENT FUNDS SUMMARY

•	TRANSFERS IN (OUT)						
DEPARTMENT	ESTIMATED INCOME	BUDGETED EXPENSE	DEBT SERVICE	OTHER	EXCESS INCOME	ESTIMATED BEGINNING BALANCE	ESTIMATED ENDING BALANCE
Southwestern Medical School:			•				
Advanced Imaging Research Center	4,336,797	4,336,797	0	0 .	0	0	. 0
Anesthesiology and Pain Management	30,508	30,508	0	0	0	0	0
Animal Resources Center	18,507	18,507	0	0	0	0	0
Biochemistry Dept	8,997,504	8,997,504	0	. 0	. 0	0	0
Bioinformatics Dept	1,586,414	1,586,414	0	0	. 0	0.	0
Biophysics Dept	4,555,013	4,555,013	0	0	. 0	0	0
Cardiothoracic Surgery	8,466	8,466	. 0	0	0	0	0
Cell Biology	9,412,714	9,412,714	0	0	0	0	0
Center for Alzheimers and Neurodegenerative Diseases	399,667	399,667	0	0	0	0	0
Center for Mineral Metabolism and Clinical Research	492,390	492,390	0	. 0	0	0	0
Center for the Genetics of Host Defense	4,355,554	4,355,554	0	0	0	0	. 0
Children's Medical Center Research Institute	4,199,796	4,199,796	0	. 0	0	0	0
Department of Clinical Sciences	3,620,605	3,620,605	0	0 ·	. 0	0	0
Dermatology Dept	1,010,815	1,010,815	0	. 0	0	0	0
Developmental Biology	1,860,979	1,860,979	0	0	0	0	0
Emergency Medicine Dept	453,518	453,518	. 0	0	0	0	. 0
Eugene McDermott Center for Human Growth and Development	2,254,699	2,254,699	0	. 0	0	0	. 0
Family and Community Medicine	571,730	571,730	0	0	0	0	. 0
Graduate Medical Education	59,958	59,958	0	. 0	0	0	0
Green Center for Systems Biology	99,839	99,839	0	0	0	0	0
immunology Dept	1,826,859	1,826,859	0	0	0	. 0	. 0
Internal Medicine	32,194,819	32,194,819	0	. 0	0	0	0
Medical Scientist Training Program	586,011	586,011	0	0	0	. 0	0
Medical Education	83,590	83,590	0	0	. 0	0	0
Microbiology Dept	4,556,150	4,556,150	0	0	0	. 0	. 0
Molecular Biology and Oncology	9,409,568	9,409,568	. 0	0	0	. 0	0
Molecular Genetics	3,932,532	3,932,532	0	0	. 0	0	. 0
Neurological Surgery	315,276	315,276	0	0	0	0	. 0
Neurology and Neurotherapeutics	3,851,766	3,851,766	0	0	. 0	· 0	. 0
Neuroscience Dept	7,394,625	7,394,625	0	0	0	0	0
Obstetrics and Gynecology	5,471,114	5,471,114	0	0	0	. 0	0
Office of the Associate Dean - Southwestern Medical School	675,889	675,889	0	Ö	ō	. 0	0
Office of the Dean, SMS	4,577,000	4,577,000	Ď	Ö	0	0	0
Ophthalmology Dept	2,180,474	2,180,474	Ô	Ô	Ô	0	0
Orthopedic Surgery	46,722	46,722	ņ	ń	ő	Ď	Ô
Otorhinolaryngology - Head & Neck Surgery	167,090	167,090	n	n		ñ	ñ
Pathology Dept	3,173,335	3,173,335	n	n	Ö	Ô	.0
Pediatrics Dept	5,496,839	5,496,839	0	. 0	ő	Ŏ	0

THE UNIVERSITY OF TEXAS SOUTHWESTERN MEDICAL CENTER 2018 BUDGET

GOVERNMENT FUNDS SUMMARY


	TRANSFERS IN (OUT)						
DEPARTMENT	ESTIMATED INCOME	BUDGETED EXPENSE	DEBT SERVICE	OTHER	EXCESS INCOME	ESTIMATED BEGINNING BALANCE	ESTIMATED ENDING BALANCE
Pharmacology Dept	6,627,397	6,627,397	0	0	0	0	0
Physical Medicine & Rehabilitation	313,824	313,824	0	0	0	, 0	0
Physiology Dept	4,568,333	4,568,333	0	0	Ò	0	0
Plastic Surgery	22,657	22,657	0	0	0	0	0
Psychiatry Dept	7,556,183	7,556,183	0	. 0	0	0	0
Radiation Oncology	5,519,226	5,519,226	0	0	0	. 0	0
Radiology Dept	4,963,495	4,963,495	0	0	0	. 0	0
Simmons Comprehensive Cancer Center	5,811, 9 08	5,811,908	. 0	0	0	0	. 0
Surgery Dept	715,893	715,893	0	0	0	0	0
STARS Program	20,125	20,125					
Therapeutic Oncology	3,489,840	3,489,840	0	0	0	0	. 0
Urology Dept	1,610,424	1,610,424	. 0	0	0	0	0
Sub-total Southwestern Medical School	175,484,437	175,484,437	0	0	0	0	0
Southwestern Graduate School of Biomedical Sciences							
Office of the Dean	213,812	213,812	0		0	0	0
Sub-total Southwestern Graduate School	213,812	213,812	0	0	0	. 0	0
Southwestern School of Health Professions						•	•
Office of the Dean	1,550,555	1,550,555					
Sub-total School of Health Professions	1,550,555	1,550,555		0	0	0	0
Physical Plant Administration							
Environmental Health and Safety	9,941	9,941	0	0	. 0	0	. 0
Sub-total Physical Plant Administration	9,941	9,941	0	0	0	0	0

THE UNIVERSITY OF TEXAS SOUTHWESTERN MEDICAL CENTER 2018 BUDGET

GOVERNMENT FUNDS SUMMARY

	·			TRANSFE	RS IN (OUT)			
	DEPARTMENT	ESTIMATED INCOME	BUDGETED EXPENSE	DEBT SERVICE	OTHER	EXCESS INCOME	ESTIMATED BEGINNING BALANCE	ESTIMATED ENDING BALANCE
Institutional Support				_	_			ο.
	Affairs - Central Admin	60,166	60,166	0	U	0	0	0.
Office of VP - Resear	arch Services	17,086	17,086			<u> </u>		
Sub-total Insti	itutional Support	77,252	77,252	0	0	. 0	. 0	0
		-			•			
Student Services		58,318	58,318	0	0	0	. 0	0
	TOTAL	\$177,394,315	\$177,394,315	\$0	\$0	\$0	\$0	\$0
•			•					
	Summary of Government Funds Mix:							
	Federal Government (49)		132,460,693	74.67%				• .
	State Government (50)		44,694,648	25.20%				
	Local Government (51)		238,974	0.13%				
	Total Government Funds		177,394,315	100.00%				

·				
		·		
		•		
•				
		•		
•				
	•			
		. •		
				•
	•		·	
	S. Carlotte and Car			
·	•		•	
			÷	•
			•	•
÷				
		•		
				•
	e e			
·				
	•			
•				
				. •
		•		



THE UNIVERSITY OF TEXAS SOUTHWESTERN MEDICAL CENTER 2018 BUDGET

PRIVATE FUNDS SUMMARY

TR	۸	NSI	FEL	><	IN	M	TT.

DEPARTMENT	ESTIMATED INCOME	BUDGETED EXPENSE	DEBT SERVICE	OTHER	EXCESS INCOME	ESTIMATED BEGINNING BALANCE	ESTIMATED ENDING BALANCE
Southwestern Medical School:							
Advanced Imaging Research Center	753,040	744,645	0	. 0	8,395	803,924	812,319
Anesthesiology and Pain Management	644,825	639,148	0	. 0	5,677	1,286,270	1,291,947
Animal Resource Center	26,232	25,052	0	0	1,180	134,128	135,308
Biochemistry Dept	4,037,627	3,946,010	0	0	91,617	4,241,681	4,333,298
Bioinformatics Dept	882,807	872,242	. 0	0	10,565	1,274,345	1,284,910
Biophysics Dept	1,121,095	1,079,753	0	0	41,342	180,135	221,477
Cardiothoracic Surgery	676,374	668,489	0 -	0	7,885	681,369	689,254
Cell Biology	1,598,434	1,550,073	0	. 0	48,361	3,545,736	3,594,097
Center for Alzheimers and Neurodegenerative Diseases	1,777,657	1,759,641	0	0	18,016	3,160,942	3,178,958
Center for Mineral Metabolism and Clinical Research	1,085,925	1,083,543	. 0	. 0	2,382	3,302,100	3,304,482
Center for the Genetics of Host Defense	6,102,803	6,012,222	0	0	90,581	1,809,361	1,899,942
Children's Medical Center Research Institute	4,706,976	4,529,740	0	0	177,236	865,203	1,042,439
Department of Clinical Sciences	535,818	519,080	.0	0	16,738	252,757	269,495
Dermatology Dept	1,161,751	1,126,644	0	0	35,107	855,994	891,101
Developmental Biology	94,578	91,209	ŏ	. 0	3,369	000,004	3,369
Emergency Medicine Dept	326,251	315,729	0	Ŏ	10,522	1,033,676	1,044,198
Eugene McDermott Center for Human Growth and Development	1,643,010	1,636,358	Ŏ	0	6,652	3,539,189	3,545,841
Family and Community Medicine	140,968	137,602	Ŏ	0	3,366	346,580	349,946
Graduate Medical Education	30,803	29,417	. 0	0	1,386	0	1,386
Green Center for Systems Biology	2,132,805	2,099,990	0	. 0	32,815	2,282,003	2,314,818
Hamon Center for Regenerative Science and Medicine	816,340	808,177	0	0	8,163	1,103,023	1,111,186
Immunology Dept	1,982,309	1,933,180	0	0	49,129	746,384	795,513
Internal Medicine	22,003,227	21,302,986	. 0	. 0	700,241	31,891,619	32,591,860
Medical Scientist Training Program	1,530,557	1,514,893	. 0	0	15,664	332,396	348,060
Microbiology Dept	1,063,994	1,029,586	0	0	34,408	560,413	594,821
Mobility Foundation Center	182,206	180,384	- 0	. 0	1,822	521,377	523,199
Molecular Biology and Oncology	3,525,387	3,432,333	0	0	93,054	2,308,054	2,401,108
Molecular Genetics	5,382,809	5,316,091	0	0	66,718	16,146,066	16,212,784
Neurological Surgery	534,974	530,563	. 0	0	4,411	2,200,868	2,205,279
Neurology and Neurotherapeutics	6,610,777	6,420,997	0	0	189,780	11,498,222	11,688,002
Neuroscience Dept	2,965,897	2,917,755	. 0	0	48,142	3,315,377	3,363,519
Obstetrics and Gynecology	2,823,969	2,765,288	. 0	0	58,681	2,674,329	2,733,010
Office of Associate Dean for Student Affairs	2,482	2,482	0	0	0	10,656	10,656
Office of the Associate Dean - Southwestern Medical School	. 0	. 0	0	0	. 0	4 610 170	0
Office of the Dean, SMS	479,170	469,844	0	. 0	9,326	4,512,178	4,521,504
Ophthalmology Dept	678,052	662,319	0	0	15,733	6,180,058	6,195,791
Orthopedic Surgery	341,904	339,364	0	0	2,540	712,799	715,339
Otorhinolaryngology - Head & Neck Surgery	565,514	559,153	0	· 0	6,361	1,650,057	1,656,418 1,628,294
Pathology Dept	1,002,438	982,795	•	ŭ	19,643	1,608,651	11,706,744
Pediatrics Dept	4,666,199	4,548,719	0	. 0	117,480	11,589,264	
Pharmacology Dept	2,775,800	2,702,562	0	0	73,238	2,822,625	2,895,86

THE UNIVERSITY OF TEXAS SOUTHWESTERN MEDICAL CENTER 2018 BUDGET

PRIVATE FUNDS SUMMARY

THE A	MICHIGAN	IN (OUT)
1164		


DEPARTMENT	ESTIMATED INCOME	BUDGETED EXPENSE	DEBT SERVICE	OTHER	EXCESS INCOME	ESTIMATED BEGINNING BALANCE	ESTIMATED ENDING BALANCE
Physical Medicine & Rehabilitation	266,236	260,930	0	0	5,306	364,162	369,468
Physiology Dept	2,418,683	2,335,639	0	0	83,044	559,041	642,085
Plastic Surgery	937,729	908,813	0	0	28,916	1,265,272	1,294,188
Psychiatry Dept	7,803,461	7,642,277	0	0	161,184	6,757,682	6,918,866
Quality, Safety and Outcomes Education	9,147	9,140	0	0	7	84,649	84,656
Radiation Oncology	2,868,810	2,756,647	0	0	112,163	1,663,471	1,775,634
Radiology Dept	561,731	547,546	. 0	0	14,185	2,490,450	2,504,635
Simmons Comprehensive Cancer Center	3,652,186	3,602,782	0	0	49,404	5,419,766	5,469,170
STARS Program	58,097	58,091	0	0	6	93,924	93,930
Surgery Dept	1,885,610	1,865,804	0	0	19,806	6,726,983	6,746,789
The Center for Human Nutrition	1,789,678	1,787,145	0	0	2,533	8,299,438	8,301,971
Therapeutic Oncology	1,854,458	1,809,839	0	0	44,619	2,929,515	2,974,134
Transplant Services Center	3	3	0	0	0	4,020,847	4,020,847
Urology Dept	1,646,516	1,628,564	0	. 0	17,952	2,894,371	2,912,323
Sub-total Southwestern Medical School	115,166,129	112,499,278	0	0	2,666,851	175,549,380	178,216,231
Southwestern Graduate School of Biomedical Sciences		•					
Office of the Dean	723,697	708,640	0	0	15,057	281,852	296,909
Sub-total Southwestern Graduate School	723,697	708,640	0	0	15,057	281,852	296,909
Southwestern School of Health Professions							,
Office of the Dean	174,886	171,204		·	3,682	467,649	471,331
Sub-total School of Health Professions	174,886	171,204	0	0	3,682	467,649	471,331
Library	13,562	13,516	0	0	46	53,383	53,429
Public Services	718,208	711,026	0	0	7,182	244,224	251,406

THE UNIVERSITY OF TEXAS SOUTHWESTERN MEDICAL CENTER 2018 BUDGET

PRIVATE FUNDS SUMMARY

•			TRANSFERS IN (OUT)				
DEPARTMENT	ESTIMATED INCOME	BUDGETED EXPENSE	DEBT SERVICE	OTHER	EXCESS INCOME	ESTIMATED BEGINNING BALANCE	ESTIMATED ENDING BALANCE
Institutional Support		•		•			
Office of Academic Affairs - Central Admin	304,562	292,934	. 0	. 0	11,628	461,959	473,587
Office of Accounting - Central Administration	653,773	641,183	. 0	. 0	12,590	63,086	75,676
Office of EVP - Business Affairs	54,093	54,034	. 0	. 0	59	925,834	925,893
Office of EVP - Health System Affairs	87,221	86,399	0	. 0	822	196,508	197,330
Office of Exec VP for Business Affairs - Central Admin	0	0	0	0	0	0	0
Office of the President	925,083	919,062	. 0	0	6,021	87,580,022	87,586,043
Office of the President - Central Admin	24,070,399	23,916,773	0	(11,000,000)	(10,846,374)	298,111,818	287,265,444
Office of VP - Human Resources	882,193	873,371	. 0	. 0	8,822	57,896	66,718
Office of VP - Research Services	0	0	0 .	0	0	0	10.004
Office of VP - Communications, Marketing & Public Affairs	24,118	23,877	0	0	241	11,763	12,004
Office of VP - Development	1,435,889	1,421,530	0	0	14,359	718,693	733,052
Office of VP - Information Resources	360	356	U	0	2.022	15,856	15,860
Office of VP - University Relations	407,974	405,952	<u> </u>		2,022	3,486,733	3,488,755
Sub-total Institutional Support	28,845,665	28,635,471	0	(11,000,000)	(10,789,806)	391,630,168	380,840,362
Student Services	836,024	831,410	0	0	4,614	2,331,678	2,336,292
	the and a set is discharged				·		
TOTAL	146,478,171	143,570,545	\$0	(11,000,000)	(8,092,374)	\$570,558,334	\$562,465,960
					•	4	
Summary of Private Funds Mix:							
Privately Sponsored Research		52,690,246	35.97%				
Gifts in Support of Operations		45,000,000	30.72%				
Net Investment Income		48,787,925	33.31%			•	
Total Private Funds		146,478,171	100.00%				


			•	
	•			
·				
		•		
			•	
	·			
				•
		•		
	•			
	·			
•		•		
e e			·	
•				
			·	
•		·		
			·	
•				•
				•
		•		·
				•
÷			•	
			•	•
				•



THE UNIVERSITY OF TEXAS SOUTHWESTERN MEDICAL CENTER FY 2018 BUDGET UNEXPENDED PLANT FUNDS SUMMARY

		TRANSFERS IN (OUT)					ESTIMATED	PROJECTED
	ESTIMATED	BUDGETED	DEBT			EXCESS	BEGINNING	ENDING BALANCE
DEPARTMENT	INCOME	EXPENSES	SERVICE	CSA	OTHER	INCOME	BALANCE	BALANCE
Physical Plant Administration	-Urrenmo to additional and the second	18,231,149			18,231,149			·

•
•



ALPHABETICAL INDEX BY DEPARTMENT THE UNIVERSITY OF TEXAS SOUTHWESTERN MEDICAL CENTER FY 2018

EDUCATIONAL AND GENERAL BUDGET

ALL FUNDS OPERATING BUDGET SUMMARY	B.1
ALPHABETICAL INDEX BY DEPARTMENT	L.1
AUXILIARY ENTERPRISES	
BUDGET RULES AND REGULATIONS	
DESIGNATED FUNDS	G.1
EDUCATIONAL AND GENERAL FUNDS SUMMARY	E.147
Faculty Salaries and DOE - Southwestern Graduate School of Biomedical Sciences	E.32
Faculty Salaries and DOE - Southwestern Medical School	
Faculty Salaries and DOE - Southwestern School of Health Professions	E.37
GOVERNMENT RESTRICTED FUNDS	
Institute for Innovations in Medical Technology	
Institute for Nobel/National Academy Biomedical Research	E.64
Institutional Enhancement - Center of Excellence in Clinical Research	E.52
Institutional Support	
Instruction - Library	
Instruction - Organized Activities	
Instructional Administration - Southwestern Graduate School of Biomedical Sciences	
Instructional Administration - Southwestern Medical School	
Instructional Administration - Southwestern School of Health Professions	
Physical Plant	E.136
PRIVATE RESTRICTED FUNDS	
Regional Burn Center	E.111
Research Enhancements	E.48
Scholarships and Fellowships	
Science Teacher Access to Resources	
SERVICE DEPARTMENTS	
Special Items - Center for Advanced Radiation Therapy	
Special Items - Center for Obesity, Diabetes and Metabolism	E.83

ALPHABETICAL INDEX BY DEPARTMENT THE UNIVERSITY OF TEXAS SOUTHWESTERN MEDICAL CENTER FY 2018

EDUCATIONAL AND GENERAL BUDGET

Special Items - Center for Regenerative Science and Medicine	E.100
Special Items - Center for Treatment and Research on Sickle Cell Disease	E.90
Special Items - Instructional Support - Primary Care Residency Training Program	E.46
Special Items - Metroplex Comprehensive Medical Imaging Center	E.75
Special Items - Physical Plant Tuition Revenue Bonds	E.141
Special Items - Texas Institute for Brain Injury and Repair	E.93
Staff Benefits	E.132
Student Services	
SUMMARY OF EDUCATIONAL AND GENERAL BUDGET: METHOD OF FINANCE	
SUMMARY OF EDUCATIONAL AND GENERAL BUDGET: YEAR-TO-YEAR COMPARISON	
SUMMARY OF FACULTY SALARIES, DOE, AND INSTRUCTIONAL ADMINISTRATION	D.1
UNEXPENDED PLANT FUNDS	K.1



