
Annual Financial Report

Fiscal Year 2018





September 1, 2017 to August 31, 2018



Lamar University engages and empowers students with the skills and knowledge to thrive in their personal lives and chosen fields of endeavor. As a doctoral granting institution, Lamar University is internationally recognized for its high quality academics, innovative curriculum, diverse student population, accessibility, and leading edge scholarly activities dedicated to transforming the communities of Southeast Texas and beyond.







November 20, 2018

Honorable Greg Abbott, Governor Honorable Glenn Hegar, Texas Comptroller Sarah Keyton, Assistant Director, Legislative Budget Board Lisa Collier, First Assistant State Auditor

Ladies and Gentlemen:

We are pleased to submit the annual financial report of Lamar University for the year ended August 31, 2018, in compliance with Texas Government Code Annotated, Section 2101.011, and in accordance with the requirements established by the Texas Comptroller of Public Accounts.


Due to the statewide requirements embedded in <u>Governmental Accounting Standards Board (GASB) 34</u>, the Comptroller of Public Accounts does not require the accompanying annual financial report to comply with all the requirements in this statement. The financial report will be considered for audit by the State Auditor as part of the audit of the State of Texas *Comprehensive Annual Financial Report* (CAFR); therefore, an opinion has not been expressed on the financial statements and related information contained in this report.

If you have any questions, please contact Ms. Jamie Larson at 409-880-7126. Ms. Cindy Brown may be contacted at 409-880-7925 for questions related to the Schedule of Expenditures of Federal Awards.

Sincerely,

Dr. Kenneth R. Evans


President



LAMAR UNIVERSITY

TABLE OF CONTENTS

	Page
Letter of Transmittal	
Organizational Data	i
Proprietary Fund Financial Statements (Primary Statements)	
Statement of Net Position	2
Statement of Revenues, Expenses, and Changes in Net Position	4
Matrix of Operating Expenses Reported by Function	7
Statement of Cash Flows	8
Notes to the Financial Statements	11





November 20, 2018

Dr. Kenneth Evans President Lamar University PO Box 10001 Beaumont, TX 77710-0001

Dear Dr. Evans:

Submitted herein is the Annual Financial Report of Lamar University for fiscal year ended August 31, 2018.

The financial statements in this report have been prepared in conformity with the General Provisions of the Appropriations Act, Article IX, and in accordance with the requirements established by the Comptroller of Public Accounts.

The Annual Financial Report will be audited by the State Auditor as part of the audit of the State of Texas Comprehensive Annual Financial Report (CAFR); therefore, an opinion has not been expressed on the statements and related information contained in the report.

If you have any questions, please contact Jamie Larson at 409-880-7126.

Respectfully submitted,


Jamie Larson

Associate Vice President for Financial Services

Approved:

Edward C. Ness

Vice President for Finance and Operations



Lamar University

A Member of The Texas State University System

ORGANIZATIONAL DATA AS OF AUGUST 31, 2018

The Texas State University System

BOARD OF REGENTS OFFICERS

Rossanna Salazar

Chairman

William F. Scott

Vice Chairman

Members	Term Expires	Hometown
Rossanna Salazar	2/1/2017	Austin
William F. Scott	2/1/2019	Nederland
Charlie Amato	2/1/2019	San Antonio
Veronica Muzquiz Edwards	2/1/2021	San Antonio
Dr. Jaime R. Garza	2/1/2017	San Antonio
David Montagne	2/1/2021	Beaumont
Vernon Reaser III	2/1/2019	Houston
Alan L. Tinsley	2/1/2021	Madisonville
Garry Crain	2/1/2023	The Hills
Leanna Mouton, Student	5/31/2019	San Marcos

ADMINISTRATIVE OFFICERS

SYSTEM OFFICE

Dr. Brian McCall

Chancellor

Dr. John Hayek

Vice Chancellor for Academic Affairs

Dr. Fernando C. Gomez

Vice Chancellor and General Counsel

Dr. Fernando C. domes

Vice Chancellor for Finance

Sean Cunningham

Vice Chancellor for Governmental Relations

Carole M. Fox

Daniel Harper


Director of Audits and Analysis

LAMAR UNIVERSITY

Dr. Kenneth Evans
Dr. James Marquart
Edward C. Ness
Dr. Vicki McNeil
Dr. John Bello-Ogunu
Juan Zabala
Priscilla Parsons

Marco Born

President
Provost and Vice President for Academic Affairs
Vice President for Finance and Operations
Vice President for Student Engagement
Vice President for Diversity and Inclusion
Vice President for University Advancement
Vice President for Information Technology
Athletic Director



Proprietary Fund Financial Statements

What Lamar University is Known For







Lamar University Statement of Net Position August 31, 2018

ASSETS					
Current Assets:					
Cash and Cash Equivalents: (Note 3)		8			
Cash on Hand (Including Petty Cash)				C	12 200 00
Cash in Bank				\$	13,200.00
					2,447,742.58
Cash in State Treasury (Schedule 3)					8,136,327.92
Cash Equivalents Restricted:					10,083,261.24
Cash and Cash Equivalents: (Note 3) Cash in Bank					0.000.054.05
Committee of the commit					9,092,251.25
Legislative Appropriations					19,546,772.23
Receivables:					4 440 040 00
Federal					1,119,310.02
Interest					86.66
Accounts – Tuition					37,167,958.02
Allowance Accounts					(11,528,289.07)
Accounts – Other Revenue					537,222.92
Due From Other Agencies (Note 12)					1,593,511.42
Consumable Inventories					199,741.63
Merchandise Inventories					13,691.39
Prepaid Items					9,802,767.84
Loans and Contracts					6,403,261.34
Allowance-Loans & Contracts			-	Φ.	(4,682,130.43)
Total Current Assets			-	\$	89,946,686.96
Noncurrent Assets					
Restricted:					
Cash and Cash Equivalents: (Note 3)					
Cash in Bank				\$	1,512,082.51
Cash Equivalents					24,809,371.75
Investments (Note 3)					32,133,449.31
Receivables					3,576.32
Investments (Note 3)					25,422,406.07
Capital Assets: (Note 2)					20, 122, 100.07
Non-Depreciable or Non-Amortizable					
Land and Land Improvements					11,882,252.17
Construction in Progress					72,826,606.29
Other Capital Assets					3,177,686.70
Depreciable or Amortizable					0,177,000.70
Building and Building Improvements					285,182,157.19
Less Accumulated Depreciation					(140,247,859.23)
Infrastructure					20,720,125.64
Loss Assumulated Depresiation					(40,000,045,04)

Less Accumulated Depreciation

Facilities and Other Improvements

(13,660,245.91)

25,486,125.57

Lamar University Statement of Net Position August 31, 2018

Less Accumulated Depreciation		(13,912,651.30)
Furniture and Equipment		28,886,543.54
Less Accumulated Depreciation		(20,088,355.34)
Vehicles, Boats, and Aircraft		1,821,779.52
Less Accumulated Depreciation		(1,263,624.01)
Other Capital Assets		• • • • • • • • • • • • • • • • • • • •
Less Accumulated Depreciation		22,777,596.30
Total Noncurrent Assets	<u> </u>	(21,190,343.12)
Total Noncultent Assets	_\$	346,278,679.97
Total Assets	\$	436,225,366.93
LIABILITIES Current Liabilities:		
Payables from:		
Accounts Payable	\$	9,340,740.49
Payroll Payable		12,355,518.29
Due to Other Agencies (Note 12)		8,190,161.54
Unearned Revenues		50,693,820.39
Employees' Compensable Leave (Note 5)		545,744.00
Funds Held for Others		501,457.00
Other Current Liabilities		132,292.29
Total Current Liabilities	\$	81,759,734.00
Noncurrent Liabilities		
Employees' Compensable Leave (Note 5)	\$	3,092,549.34
Other Non-Current Liabilities		245,685.67
Total Non-Current Liabilities	\$	3,338,235.01
Total Liabilities	\$	85,097,969.01
NET POSITION		·
Net Investment in Capital Assets Restricted for:	\$	262,397,794.01
Capital Projects		20,712,337.00
Other		14,005,484.05
Funds Held as Permanent Investments: Nonexpendable:		
Endowment Funds Expendable:		20,429,562.03
Endowment Funds		5,884,134.09
Unrestricted		27,698,086.74
Total Net Position	\$	351,127,397.92

Lamar University Statement of Revenues, Expenses, and Changes in Net Position For the Year Ended August 31, 2018

Operating Revenues:		
Tuition and Fees – Pledged	\$	114,752,120.99
Tuition and Fees - Discounts/Allowances		(28,415,158.04)
Auxiliary Enterprise – Pledged		25,363,532.59
Other Sales of Goods and Svcs – Pledged		346,138.90
Federal Revenue		3,318,219.99
Federal Pass Through Revenue		2,419,558.66
State Grant Revenue	•	162,601.61
State Grant Pass Through Revenue		6,617,946.70
Other Contract and Grants – Non-Pledged		993,833.01
Other Operating Revenues – Pledged		1,817,765.37
Total Operating Revenues	\$	127,376,559.78
Operating Expenses:		
Instruction	\$	67,445,754.95
Research	•	2,820,178.06
Public Service		2,128,615.37
Academic Support		33,200,306.65
Student Services	•	10,139,889.17
Institutional Support		25,091,889.39
Operation and Maintenance of Plant		14,315,362.01
Scholarships and Fellowships		22,636,171.94
Auxiliary		31,027,188.17
Depreciation & Amortization		8,773,044.81
Total Operating Expenses	\$	217,578,400.52
Operating Income (Loss)	\$	(90,201,840.74)

Lamar University Statement of Revenues, Expenses, and Changes in Net Position For the Year Ended August 31, 2018

Nonoperating (Revenues) Expenses:	
Legislative Revenue (GR)	\$ 48,703,537.00
Additional Appropriations (GR)	14,453,576.68
Federal Revenue	17,599,447.47
Gifts – Non-Pledged	8,256,813.76
Investment Income – Non-Pledged	1,052,299.96
Investment Income – Pledged	1,207,194.40
Gain/Loss Sale Capital Assets	(353,842.28)
Net (Increase) Decrease Fair Value – Pledged	(275,134.36)
Net (Increase) Decrease Fair Value – Non-Pledged	1,836,442.39
Other Nonoperating Expenses	 (4,413,701.93)
Total Nonoperating Revenues (Expenses)	\$ 88,066,633.09
Income (Loss) before Capital Contributions, Endowments and Transfers	\$ (2,135,207.65)
Capital Contributions, Endowments and Transfers	
Capital Appropriations (HEF)	\$ 14,101,882.00
Interagency Transfer Cap Assets – Decrease (Note 12)	(6,618.41)
Transfers-In (Note 12)	149,164.00
Transfers-Out (Note 12)	(13,184,879.99)
Legislative Transfer-In (Note 12)	258,792.00
Legislative Transfer-Out (Note 12)	(7,007,244.00)
Total Capital Contributions, Endowments and Transfers	\$ (5,688,904.40)
Change in Net Position	\$ (7,824,112.05)
Total Net Position, September 1, 2017	\$ 376,662,832.63
Restatements	 (17,711,322.66)
Total Net Position, September 1, 2017 as Restated	358,951,509.97
Total Net Position, August 31, 2018	\$ 351,127,397.92

This page intentionally left blank.

Page

UNAUDITED

Lamar University Matrix of Operating Expenses Reported by Function For the Year Ended August 31, 2018

Operation and

Depreciation

				Academic		Institutional	Maintenance of	Scholarship and	Auxiliary	and	
Operating Expenses	Instruction	Research	Public Service	Support	Student Services	Support	Plant	Fellowships	Enterprises	Amortization*	Total Expenses
Salaries and Wages	\$ 48,771,662.42	\$ 1,483,541.13	\$ 909,093.40	\$ 10,715,837.28	\$ 5,627,001.97	\$ 12,615,436.67	\$ 6,528,048.01	\$ -	\$ 8,832,091.84	\$ -	\$ 95,482,712.72
Payroll Related Costs	15,888,060.15	154,752.67	252,085.80	2,508,114.29	1,734,763.19	3,438,479.57	2,269,186.35	• -	2,080,924.05	-	28,326,366.07
Professional Fees and Services	181,569.97	3,055.76	300,616.38	14,368,346.70	1,493,319.23	1,018,953.61	796,975.78	-	931,752.81	-	19,094,590.24
· State Grant Pass-Through Expense	-	19,443.07	-	-	-	-	-	-	-	-	19,443.07
Travel	578,772.58	171,309.16	20,197.11	675,344.27	166,813.99	176,616.46	87,492.77	-	1,705,691.45	-	3,582,237.79
Materials and Supplies	1,189,925.91	663,470.74	269,883.01	2,563,397.44	576,579.06	3,348,789.80	1,292,653.60	-	7,012,188.86	-	16,916,888.42
Communications and Utilities	8,217.13	1,435.34	47,891.26	1,906,495.11	15,220.34	766,321.49	1,932,016.94	-	2,037,540.02	· -	6,715,137.63
Repairs and Maintenance	65,145.47	41,945.80	15,312.56	135,890.72	32,356.50	1,109,862.46	1,092,563.78	-	2,367,224.03	-	4,860,301.32
Rentals and Leases	103,868.31	98,511.20	12,123.16	46,016.16	33,399.06	142,451.92	302,085.38	-	321,039.65	-	1,059,494.84
Printing and Reproduction	50,342.38	6,923.49	11,805.52	67,292.31	85,839.88	106,264.02	3,376.38	-	118,789.02	-	450,633.00
Depreciation and Amortization*	-	-	-	-	-	•	-	-	-	8,773,044.61	8,773,044.81
Bad Debt Expense	421,146.99	-	2,589.36	37,779.74	8,090.26	73,266.51	-	-	608,284.38	-	1,151,157.24
Scholarships	-	-	-	-	· -	-	-	22,636,171.94	4,247,079.79	-	26,883,251.73
Other Operating Expenses	187,043.64	175,789.70	287,017.81	175,792.63	366,505.69	2,295,446.88	10,963.02		764,582.27		4,263,141.64
Total Operating Expenses	\$ 67,445,754.95	\$ 2,820,178.06	\$ 2,128,615.37	\$ 33,200,306.65	\$ 10,139,889.17	\$ 25,091,889.39	\$ 14,315,362.01	\$ 22,636,171.94	\$ 31,027,188.17	\$ 8,773,044.81	\$ 217,578,400.52

Lamar University Statement of Cash Flows For the Year Ended August 31, 2018

CASH FLOWS FROM OPERATING ACTIVITES		
Receipts from Customers	\$	346,138.90
Proceeds from Tuition and Fees	•	88,368,466.48
Proceeds from Research Grants and Contracts		13,737,328.62
Proceeds from Auxiliaries		25,363,532.59
Proceeds from Other Operating Revenues		1,817,765.37
Payments to Suppliers for Goods and Services		(51,236,975.00)
Payments to Employees for Salaries		(92,772,757.32)
Payments to Employees for Benefits		(22,266,323.12)
Payments for Other Operating Expenses		(32,297,550.61)
Net Cash Provided by Operating Activities	\$	(68,940,374.09)
CASH FLOWS FROM NONCAPITAL FINANCING ACTIVITES		
Proceeds from State Appropriations	\$	45,455,021.55
Proceeds from Gifts	Ψ,	8,194,792.79
Proceeds from Grant Receipts		17,599,447.47
Payments for Other Noncapital Financing Uses	`	(5,885,069.55)
Net Cash Provided by Noncapital Financing Activities	\$	65,364,192.26
CASH FLOWS FROM CAPITAL AND RELATED FINANCING ACTIVITES		
Proceeds from Other Capital and Related Financing Activities	\$	14,101,882.00
Payments for Additions to Capital Assets	Ψ	(56,785,750.09)
Payments of Principal on Debt		(10,109,915.88)
Payments for Capital Leases		(1,006,354.06)
Payments of Interest on Debt Issuance		(7,055,817.56)
Net Cash Provided by Capital and Related Financing Activities	\$	(60,855,955.59)
Net Cash Provided by Capital and Related Financing Activities	<u> </u>	(80,000,900,09)
CASH FLOWS FROM INVESTING ACTIVITES	_	
Proceeds from Sales of Investments	\$	12,606,723.88
Proceeds from Interest Income		711,293.29
Proceeds from Investment Income		1,374,719.53
Payments to Acquire Investments	<u> </u>	(8,512,886.53)
Net Cash Provided by Investing Activities	\$	6,179,850.17
Net Increase (Decrease) in Cash and Cash Equivalents	\$	(58,252,287.25)
Cash and Cash Equivalents, September 1, 2017		114,346,524.50
Restatements to Beginning Cash and Cash Equivalents		•
Cash and Cash Equivalents, September 1, 2017 - Restated	\$	114,346,524.50
Cash and Cash Equivalents, August 31, 2018	\$	56,094,237.25

Lamar University Statement of Cash Flows For the Year Ended August 31, 2018

RECONCILIATION OF OPERATING INCOME TO NET CASH PROVIDED BY OPERATING ACTIVITIES

Operating Income (Loss)	\$ (90,201,840.74)
Adjustments to Reconcile Operating Income (Loss)	
to Net Cash Provided by Operating Activities:	•
Amortization and Depreciation	8,773,044.81
On-Behalf Benefit Payments	10,636,645.35
Operating Income (Loss) and Cash Flow Categories:	
Classification Differences	
Changes in Assets and Liabilities:	
(Increase) Decrease in Receivables	(2,488,206.23)
(Increase) Decrease in Due from Other Funds	-
(Increase) Decrease in Inventories	(17,763.64)
(Increase) Decrease in Prepaid Expenses	(1,634,700.13)
(Increase) Decrease in Notes Receivable	3,411,507.13
Increase (Decrease) in Payables	1,410,129.53
Increase (Decrease) in Unearned Revenue	1,423,954.99
Increase (Decrease) in Compensated Absence Liability	 (253,145.16)
Total Adjustments	\$ 21,261,466.65
Net Cash Provided by Operating Activities	\$ (68,940,374.09)
Non Cash Transactions	
Donation of Capital Assets	\$ 62,020.97
Net Change in Fair Value of Investments	\$ 1,561,308.03

This page intentionally left blank.

Notes to the Financial Statements



One Student at a Time

Lamar University's individual attention to all students is a point of pride for an institution of its size. With almost 15,000 students, LU staff and faculty members work diligently to offer a personal experience to everyone on campus. This builds community, educational opportunities and relationships in and outside of class that can last a lifetime. At Lamar University, it truly is one student at a time.









LAMAR UNIVERSITY (734)

Notes to the Financial Statements

NOTE 1: Summary of Significant Accounting Policies

Reporting Entity

Lamar University (LU) is part of the Texas State University System (TSUS). TSUS was founded in 1911, and is the first higher education system established in Texas. Beginning as an administrative means to consolidate the support and management of state teacher colleges, TSUS has evolved into a network of higher education institutions stretching from the Texas-Louisiana border to the Big Bend region of West Texas. Today, eight component institutions offer a broad range of academic and career opportunities. Those eight institutions are located throughout Texas and include Lamar University, Sam Houston State University, Sul Ross State University, Texas State University, Lamar Institute of Technology, Lamar State College-Orange, Lamar State College-Port Arthur, and Sul Ross State University Rio Grande College.

TSUS is governed by a nine-member Board of Regents (the "Board") appointed by the Governor. In addition, a nonvoting student regent is appointed annually to the Board. The Texas State University System Administration ("System Administration"), which is headed by a Board appointed chancellor, is based in Austin, where it provides support to TSUS and state government.

TSUS is an agency of the State of Texas (the "State") and is reported as one of six university systems and five independent universities that in total are presented as a major enterprise fund in the State's Comprehensive Annual Financial Report.

The Lamar Foundation (the "Foundation") is a separate legal entity registered with the IRS as a 501(c) organization and its efforts benefit LU and its students. The Foundation is separately governed and operates autonomously from the Board, and its related activities are not included in LU's, TSUS's or the State's financial statements. The Foundation solicits donations and acts as a coordinator of gifts made by other parties. The Foundation remitted restricted gifts of \$5,261,516.77 to LU during the year ended August 31, 2018. During the fiscal year, LU furnished certain services, such as office space and utilities, to the Foundation, for which the Foundation was billed at cost of \$264,557.37. Accounts receivable of \$789,546.15 are due from the Foundation at August 31, 2018.

The accounting policies followed by LU in maintaining accounts and in the preparation of the financial statements are in accordance with the Texas Comptroller of Public Accounts' Reporting Requirements for the Fiscal 2018 Annual Financial Reports of State Agencies and Universities (the "Comptroller's AFR requirements") and with generally accepted accounting principles in the United States of America (GAAP). The Governmental Accounting Standards Board (GASB) is responsible for establishing GAAP for state and local governments. The Comptroller's AFR Requirements are designed to assist the Texas Comptroller of Public Accounts in compiling and preparing the State's CAFR and, accordingly, have some untraditional elements, such as the prohibition of rounding, unique ordering and specific numbering of footnotes, and the inclusion of footnote titles when the subject matter does not apply.

LAMAR UNIVERSITY (734)

Notes to the Financial Statements

No entities have been identified meeting GASB's definition of component units, which are legally separate entities and, accordingly, none are included within the reporting entity. As previously noted, LU is considered by the State as one of the academic entities that comprise TSUS, however, each entity is considered an agency of the State.

Fund Structure

The accompanying financial statements are presented on the basis of funds. A fund is considered a separate accounting entity. The fund designation for institutions of higher education is a Business-type Activity within the Proprietary Fund Type.

Proprietary Funds

Business-type funds are used for activities that are financed through the charging of fees and sales for goods or services to the ultimate user. Institutions of higher education are required to report their financial activities as business-type because the predominance of their funding comes through charges to students, sales of goods and services, and grant revenues.

Basis of Accounting

The basis of accounting determines when revenues and expenditures or expenses are recognized in the accounts reported in the financial statements. The accounting and financial reporting treatment applied to a fund is determined by its measurement focus.

Business-type activity funds (proprietary funds) are accounted for using the full accrual basis of accounting. Under the accrual basis of accounting, revenues are recognized when earned and expenses are recognized at the time liabilities are incurred. Proprietary funds distinguish operating from non-operating items. Operating revenues and expenses result from providing services or producing and delivering goods in connection with the proprietary funds' principal ongoing operations. Operating expenses for the proprietary funds include the cost of sales and services, administrative expenses, and depreciation on capital assets.

Budget and Budgetary Accounting

The State's budget is prepared biennially and represents appropriations authorized by the Legislature and approved by the Governor as (the "General Appropriations Act"). Additionally, TSUS prepares an annual budget which represents anticipated sources of revenues and authorized uses. This budget is approved by TSUS's Board. Unencumbered appropriations are generally subject to lapse 60 days after the end of the fiscal year for which they were appropriated.

LAMAR UNIVERSITY (734)

Notes to the Financial Statements

Assets, Liabilities, and Fund Balances/Net position

ASSETS

Current and Noncurrent Assets

Current assets are those that are readily available to meet current operational requirements. Noncurrent assets are those that are not readily available to meet current operational requirements and, instead, are intended to support long-term institutional needs.

Cash and Cash Equivalents

Short-term highly liquid investments with an original maturity of three months or less are considered cash equivalents.

Restricted Assets

Restricted assets include monies or other resources restricted by legal or contractual requirements. These assets include proceeds of enterprise fund general obligation and revenue bonds and revenues set aside for statutory or contractual requirements. Assets held in reserve for guaranteed student loan defaults are also included.

Investments

Investments are generally stated at fair value with certain exceptions in accordance with GASB Statement No. 72, Fair Value Measurement and Application. Fair value, which is determined based on quoted market prices, is the amount at which an investment could be exchanged in a current transaction between parties other than in a forced or liquidation sale. Changes in unrealized gains (losses) on the carrying value of investments are reported as a component of investment income in the accompanying Comparative Statement of Revenues, Expenses, and Changes in Net Position.

Legislative Appropriations

This item represents the balance of general revenue funds at year end as calculated in the Texas State Comptroller's General Revenue Reconciliation.

Inventories and Prepaid Items

Inventories include both merchandise inventories on hand for sale and consumable inventories. Inventories are valued at cost, generally utilizing the last-in, first-out method. The consumption method of accounting is used to account for inventories and prepaid items that appear in the proprietary fund types. The cost of these items is expensed when the items are used or consumed.

LAMAR UNIVERSITY (734)

Notes to the Financial Statements

Capital Assets

Assets such as furniture, equipment, and vehicles with an aggregate cost of more than \$5,000 and an estimated useful life in excess of one year are capitalized. Capitalization thresholds are also utilized for buildings and building improvements (\$100,000), infrastructure (\$500,000), and facilities and other improvements (\$100,000). Capital assets are recorded at cost or estimated historical cost if actual historical cost is not available. Donated capital assets are reported at acquisition value. For fabricated assets financed by debt, construction period interest is capitalized as part of the capital asset cost. The capitalized interest is combined with the other costs associated with constructing the asset and depreciated over the appropriate useful life beginning when the asset is placed into service.

Capital assets are depreciated over the estimated useful life of the asset using the straight-line method based on allocation methods and estimated lives prescribed by the Statewide Property Accounting (SPA) system. Depreciation is recorded as a periodic expense and accumulated as an offset to the asset book values. Depreciation expense is not allocated to functional categories for this Annual Financial Report.

Intangible capital assets are defined as assets that lack physical substance, are nonfinancial in nature, and have an initial useful life extending beyond a single reporting period. These assets are required to be reported if they are identifiable. Land use rights are capitalized if the cost meets or exceeds \$100,000. Purchased computer software is capitalized if the aggregate cost of the purchase meets or exceeds \$100,000. Internally generated computer software has a capitalization threshold of \$1,000,000, and other intangible capital assets must be capitalized if the cost meets or exceeds \$100,000. Intangible assets are amortized based on the estimated useful life of the asset using the straight-line method.

Other Receivables-Current and Noncurrent

The disaggregation of other receivables as reported in the financial statements is shown in Note 24, "Disaggregation of Receivables and Payables Balances." Other receivables include yearend accruals not included in any other receivable category. This account can appear in governmental and proprietary fund types.

LIABILITIES

Accounts Payable

Accounts Payable represents the liability for the value of assets or services received which payment is pending.

Other Liabilities- Current and Noncurrent

Other payables are the accrual at year end of expenditure transactions not included in any of the other payable descriptions. The disaggregation of other payables as reported in the financial statements is shown in Note 24, "Disaggregation of Receivables and Payables Balances."

LAMAR UNIVERSITY (734)

Notes to the Financial Statements

Unearned Revenues

Unearned revenues include amounts for tuition and fees, certain auxiliary activities, and amounts from grant and contract sponsors received prior to the end of the fiscal year but related to the subsequent accounting period.

Funds Held for Others

Current balances in funds held for others result from LU acting as an agent or fiduciary for other organizations.

Employees' Compensable Leave

Employees' Compensable Leave represent the liability that becomes "due" upon the occurrence of relevant events such as resignations, retirements, and uses of leave balances by covered employees. Liabilities are reported separately as either current or noncurrent. These obligations are normally paid from the same funding source from which each employee's salary or wage compensation was paid.

NET POSITION

Net position is the difference between assets plus deferred outflows of resources and liabilities plus deferred inflows of resources. Net position is divided into three categories as described below.

Invested in Capital Assets, Net of Related Debt

Invested in capital assets, net of related debt consists of capital assets, net of accumulated depreciation, and reduced by outstanding balances for bonds, notes, and other debt that are attributed to the acquisition, construction, or improvement of those assets.

Restricted Net Position

Restricted net position results when constraints placed on net position use are either externally imposed by creditors, grantors, contributors, and the like, or imposed by law through constitutional provisions or enabling legislation. When both restricted and unrestricted assets are available for use, restricted resources are used first, then unrestricted resources are used as needed.

Expendable-net position use is subject to externally imposed stipulations that can be fulfilled by actions pursuant to those stipulations, or that expire by the passage of time.

Nonexpendable - net position is subject to externally imposed stipulations that they be maintained permanently. Such assets include the principal of permanent endowment funds.

LAMAR UNIVERSITY (734)

Notes to the Financial Statements

Unrestricted Net Position

Unrestricted net position consists of net resources, which do not meet the definition of the two preceding categories. Unrestricted net position often has constraints on resources, which are imposed by management, but can be removed or modified.

OPERATING AND NONOPERATING REVENUES AND EXPENSES

Operating Revenues and Expenses include activities such as student tuition and fees; net sales and services of auxiliary enterprises; exchange basis federal, state, and local grants and contracts and related expenses, including depreciation; scholarships and fellowships: impairment losses: insurance recovery in the year of the loss: and incurred but not reported liabilities.

Non-operating Revenues and Expenses - include activities such as gifts and contributions, insurance recoveries received in years subsequent to the loss, State appropriations, investment income, non-exchange basis federal and state grants and contracts, and other non-operating items defined by GASB.

Interfund Activity and Transactions

LU has the following types of transactions between funds:

Transfers legally required transfers that are reported when incurred as "Transfers In" by the recipient fund and as "Transfers Out" by the disbursing fund.

Reimbursements Reimbursements are repayments from funds responsible for expenditures or expenses to funds that made the actual payment. Reimbursements of expenditures made by one fund for another are recorded as expenditures in the reimbursing fund and as a reduction of expenditures in the reimbursed fund. Reimbursements are not displayed in the financial statements.

Interfund receivables and payables Interfund loans are reported as interfund receivables and payables. If repayment is due during the current year or soon thereafter, the balance is classified as "current." Balances for repayment due in two or more years are classified as "noncurrent."

Interfund Sales and Purchases Charges or collections for services rendered by one fund to another that are recorded as revenues of the recipient fund (interfund services provided) and expenditures or expenses of the disbursing fund (interfund services used). The composition of the University's interfund activities and transactions are presented in Note 12.

LAMAR UNIVERSITY (734)

Notes to the Financial Statements

NOTE 2: Capital Assets

Revenue received from the sale of surplus property has been transferred to unappropriated general revenue in accordance with HB7, Sec. 20.

A summary of changes in capital assets for the year ended August 31, 2018 is presented below:

-			PRIM	IARY GOVERNMEN	T		
	Balance		Completed	Transfers			Balance
-	09/01/17	Adjustments	CIP	Inc/(Decrease)	Additions	Deletions	08/31/18
BUSINESS-TYPE ACTIVITIES		•					
Non-Depreciable Assets							
Land and Land Improvements	\$ 11,742,096.95	\$ 49,354.00	\$ -	s .	\$ 151,401.12	\$ (60,599.90)	\$ 11,882,252.17
Library books/Leaseholds	-	-	-	•	-	-	-
Construction in Progress	56,450,996.38		(36,435,138.40)		52,810,748.31	-	72,826,606.29
Other Assets	2,691,840.70	3,000.00	117,800.00	-	365,146.00	(100.00)	3,177,686.70
Total Non-Depreciable Assets	70,884,934.03	52,354.00	(36,317,338,40)	-	53,327,295.43	(60,699.90)	87,886,545.16
Depreciable Assets Buildings and Building Improvements	252,296,029.18		33,295,226.01			(409,098.00)	285,182,157.19
Infrastructure	18,437,788.54	_	1,729,820,19	_	552,516.91		20,720,125.64
Facilities & Other Improvements	25,094,125.57	_	392,000.00	_	•	_	25,486,125.57
Furniture and Equipment	27,572,219.38	240,505.27	900,292.20	(22,963.29)	2,704,768.45	(2,508,278.47)	28,886,543.54
Vehicle, Boats & Aircraft	1,750,403.30				241,192.91	(169,816.69)	1,821,779.52
Library books/Leaseholds	22,825,209.08				22,997.36	(70,610.14)	22,777,596.30
Total Depreciable Assets at Historical Costs	347,975,775.05	240,505.27	36,317,338.40	(22,963.29)	3,521,475.63	(3,157,803.30)	384,874,327.76
Less Accumulated Depreciation for:							
Buildings and Improvements	(135,259,794.64)	•	-	-	(5,135,886.73)	147,822.14	(140,247,859.23)
Infrastructure	(13,142,087.52)	•	-	-	(518,158.39)	-	(13,660,245.91)
Facilities & Other Improvements	. (13,210,269.01)	-	-	-	(702,382.29)		(13,912,651.30)
Furniture and Equipment	(20,386,554.45)	(157,398.17)		16,344.88	(2,045,551.62)	2,484,804.02	(20,088,355.34)
Vehicles, Boats & Aircraft	(1,301,754.59)	-	-	•	(123,294.04)	161,424.62	(1,263,624.01)
Library books/Leaseholds	(20,942,571.38)	(70,610.14)	-	•	(247,771.74)	70,610.14	(21,190,343.12)
Total Accumulated Depreciation	(204,243,031,59)	(228,008.31)		16,344.88	(8,773,044.81)	2,864,660.92	(210,363,078.91)
Depreciable Assets, Net	143,732,743.46	12,496.96	36,317,338.40	(6,618,41)	(5,251,569.18)	(293,142.38)	174,511,248.85
Business Type-Activities Capital Assets, Net	\$ 214,617,677.49	\$ 64,850.96	<u>s</u> .	\$ (6,618.41)	\$ 48,075,726.25	\$ (353,842.28)	\$ 262,397,794.01

LAMAR UNIVERSITY (734)

Notes to the Financial Statements

NOTE 3: Deposits, Investments, and Repurchase Agreements

Deposits

As of August 31, 2018, the actual bank balance was \$13,829,861.71. The carrying balance was \$13,052,076.34 as presented below.

CASH IN BANK- CARRYING VALUE	\$ 13,052,076.34
Current Assets - Cash in Bank	2,447,742.58
Current Assets - Restricted Cash in Bank	9,092,251.25
Noncurrent - Restricted Cash in Bank	1,512,082.51
Cash in Bank	\$ 13,052,076.34

Custodial Credit Risk

LU's bank accounts are entirely secured by FDIC and collateral pledged. LU has no deposits that are at risk of recovery due to the failure of a depository financial institution.

Investments

The University is authorized to invest in obligations and instruments as defined in the Public Funds Investment Act (Sec. 2256, 001 Texas Government Code). Endowment Funds may be invested in accordance with the Uniform Management of Institutional Funds Act, Property Code Chapter 163. Such investments include (1) obligations of the United States or its agencies, (2) direct obligations of the State of Texas or its agencies, (3) obligations of political subdivisions rated not less than

'A' by a national investment rating firm, (4) certificates of deposit, and (5) other instruments and obligations authorized by statute.

LU is authorized by statute to make investments following the "prudent person rule." There were no significant violations of legal provisions during the period.

LU values its investments at fair value. GASB Statement No. 72, Fair Value Measurement and Application, defines fair value as the price received to sell an asset in an orderly transaction between market participants at the measurement date. Fair value is an exit price at the measurement date from the perspective of the market participant that holds the asset. This is a market-based measurement.

LAMAR UNIVERSITY (734)

Notes to the Financial Statements

GASB 72 also establishes a fair value hierarchy that classifies inputs to valuation techniques into three levels:

- Level 1 inputs are quoted prices (unadjusted) for identical assets or liabilities in active markets that can be accessed at the measurement date.
- Level 2-inputs are inputs (other than quoted prices included within Level 1) that are observable for an asset or liability, either directly (quoted market prices for similar assets or liabilities) or indirectly (corroborated from observable market information).
- Level 3—inputs are unobservable inputs for an asset or liability. Beyond these three levels, net asset value may be used to categorize investments without a readily determinable fair value. As of year-end, fair values of investments were categorized as follows:

			Fair V	alue Hierarchy		
Type of lovestments	Level 1	Level 2	Level 3	Amort. Cost	Not Asset Value	(Fair Value)
Common Equity	\$ 1,886,731.76					\$ 1,886,731.76
Fixed income money market and bond mutual fund		28,561,330.74				28,561,330.74
Domestic Equity Commingled Funds		10,986,825.09				10,986,825.09
International Equity Commingled Funds		11,578,964.50				11,578,964.50
Other Commingled Funds		4,542,003.29				4,542,003.29
Other Commingled Funds (Texpool)					34,892,632.99	34,892,632.99
Total Investments	\$ 1,886,731.76	\$ 55,669,123.62	\$ -	<u>s</u> -	\$ 34,892,632.99	\$ 92,448,488.3 7
Reconciliation of Investments						(Fair Value)
Current assets - cash equivalents						\$ 10,083,261.24
Non-current assets investments						25,422,406.07
Non-current assets restricted - cash equivalents				•		24,809,371.75
Non-current restricted assets investments						32,133,449.31
Totats						\$ 92,448,488.37

LAMAR UNIVERSITY (734)

Notes to the Financial Statements

Credit Risk

Credit risk is the risk that an issuer or other counterparty to an investment will not fulfill its obligations. LU's investment policy requires that investments in debt securities be rated in the top three investment grade ratings (Standard & Poor's "AAA" to "A" or comparable ratings with other agencies for operating funds and BBB and above for endowments) at the time of purchase. Two nationally recognized statistical rating organizations must rate the security. Risk is further limited through the Investment Policy by term limitations and maximum single purchase and maximum aggregate position percentages. As of yearend, LU's credit quality distribution for securities with credit risk exposure was:

FUND TYPE	INVESTMENT NAME	AAA .	AA .	A	UNRATED
05	Fixed income money market and bond mutual fund	, \$ -	\$ -	\$ -	\$ 28,561,330.74

NOTE 4: Short-Term Debt

LU has no short-term debt as of August 31, 2018.

NOTE 5: Long-Term Liabilities

Changes in Long-Term Liabilities

During the year ended August 31, 2018, the following changes occurred in long-term liabilities:

Туре	Begin. Balance	Additions	Reductions	Ending Balance	Due within one year	Amounts Due Thereafter
Deposit Payable	\$ 468,561.67	\$ 236,797.15	\$ 327,380.86	\$ 377,977.96	\$ 132,292.29	\$ 245,685.67
Employees' Compensable Leave	3,891,438.50	2,247,460.33	2,500,605.49	3,638,293.34	545,744.00	3,092,549.34
Total Long-Term Liabilities	\$ 4,360,000.17	\$ 2,484,257.48	\$ 2,827,986.35	\$ 4,016,271.30	\$ 678,036.29	\$ 3,338,235.01

Employees' Compensable Leave

A State employee is entitled to be paid for all unused vacation time accrued in the event of the employee's resignation, dismissal, or separation from State employment, provided the employee has had continuous employment with the State for six months. Expenditures for accumulated annual leave balances are recognized in the period paid or taken.

LAMAR UNIVERSITY (734)

Notes to the Financial Statements

Substantially all full-time State employees earn annual leave from eight to twenty-one hours per month, depending on the respective employees' years of State employment. The State's policy is that an employee may carry his accrued leave forward from one fiscal year to another fiscal year with a maximum number of hours up to 532 for those employees with 35 or more years of State service. Accrued leave in excess of the normal maximum was converted to sick leave at the conclusion of fiscal year 2018. Employees with at least six months of State service who terminate their employment are entitled to payment for all accumulated annual leave up to the maximum allowed.

Sick leave, the accumulation of which is unlimited, is earned at the rate of eight hours per month and is available only when an employee is off due to personal or family illness or to the estate of an employee in the event of his/her death. The maximum sick leave that may be paid to an employee's estate is one-half of the employee's accumulated sick leave or 336, whichever is less. LU's policy is to recognize the cost of sick leave when paid, and the liability is not shown in the financial statements since experience indicates the expense for sick leave to be minimal.

Bonds Payable

See Note 6 for a disclosure of long-term debt category Bonds Payable/Bonded Indebtedness.

NOTE 6: Bonded Indebtedness

All bonded indebtedness for LU is issued by System Administration through the Texas State University System Revenue Financing System (the "Revenue Financing System"). System Administration and each component institution within the system are members of the Revenue Financing System. The Board pledged all of the funds (revenues) and balances derived or attributable to any member of the Revenue Financing System that are lawfully available to the Board for payments on Parity Debt.

A portion of the debt represents Tuition Revenue Bonds historically funded by the Texas Legislature through General Revenue Appropriations. LU was appropriated \$7,007,244 during the current fiscal year for Tuition Revenue Bond debt service. LU expects future Legislative appropriations to meet debt service requirements for Tuition Revenue Bonds.

LAMAR UNIVERSITY (734)

Notes to the Financial Statements

Debt services requirements to be paid by TSUS for LU related projects include:

Description	Year	Principal	Interest	Total	
All Series	2019	\$ 10,008,370.12	\$ 6,638,450.58	\$ 16,646,820.70	
	2020	10,336,553.80	6,217,400.22	16,553,954.02	
	2021	10,765,301.26	5,775,865.14	-16,541,166.40	
	2022	11,235,375.43	5,306,950.42	16,542,325.85	
	2023	. 10,345,000.00	4,811,307.36	15,156,307.36	
	2024-2028	54,235,000.00	16,821,854.82	71,056,854.82	
	2029-2033	37,245,000.00	5,613,975.94	42,858,975.94	
	2034-2038	6,805,000.00	523,580.30	7,328,580.30	
	2039-2043	<u>-</u>		-	
	2044-2046	~	-		
	Totals	\$ 150,975,600.61	\$ 51,709,384.78	\$ 202,684,985.39	

NOTE 7: Derivative Instruments

LU has no derivative instruments as of August 31, 2018.

NOTE 8: Leases

Operating Leases

Included in the expenditures reported in the financial statements are the following amounts of rent paid or due under operating lease obligations:

Fund Type	Amount
Auxiliary	\$14,917.44
·	
Total	\$14,917.44

LAMAR UNIVERSITY (734)

Notes to the Financial Statements

Future minimum lease rental payments under noncancelable operating leases having an initial term in excess of one year are as follows:

Fiscal Year Ended August 31	Amount
2019	\$14,917.44
2020 .	14,917.44
2021	3,729.36
2022	0.00
Total Minimum Future Lease Rental Payments	\$33,564.24

Capital Leases

LU has no capital leases as of August 31, 2018.

NOTE 9: Defined Benefit Pension Plans and Defined Contribution Plan

LU's state employees may participate in the defined benefit plan administered by the Teachers Retirement System of Texas (TRS). Additionally, LU's state employees may participate in the defined contribution plan – Optional Retirement Plan.

Liabilities associated with TRS pension benefits provided by the State for employees providing services for LU are reported by TSUS. Additionally, full disclosures of the plans as required by GASB 68 are reported by TSUS. The following disclosures are intended for overview purposes only:

Defined Benefit Pension Plan - TRS Plan

TRS is the administrator of the Teacher Retirement System Pension Plan (the "TRS Plan"), a cost-sharing, multiple-employer defined benefit pension plan with a special funding situation.

The employers of the TRS Plan include the State, TRS, the State's public schools, education service centers, charter schools, and community and junior colleges. All employees of public, state-supported education institutions in Texas who are employed for one-half or more of the standard work load and not exempted from membership under Texas Government Code, Title 8, Section 822.002 are covered by the TRS Plan. Employees of TRS and State colleges, universities, and medical schools are members of the TRS Plan.

The TRS Plan provides retirement, disability annuities, and death and survivor benefits. The benefit and contribution provisions of the TRS Plan are authorized by State law and may be amended by the Legislature.

LAMAR UNIVERSITY (734)

Notes to the Financial Statements

The audited Comprehensive Annual Financial Report for the Retirement System may be obtained from:

Teacher Retirement System of Texas 1000 Red River Street Austin, Texas 78701-2698

Defined Contribution Plan - Optional Retirement Plan

The State established an optional retirement program (ORP) for institutions of higher education. Participation in ORP is in lieu of participation in the TRS Plan and is available to certain eligible employees.

ORP is a defined contribution plan in which each participant selects from a variety of investments offered by several insurance and investment companies through annuity contracts or mutual fund investments. These types of investments are authorized by Internal Revenue Code, Section 403(b). With the purchase of these individual contracts, the state has effectively transferred the obligation for the payment of benefits to the companies. Participants vest in ORP after one year and one day of participation. Individual accounts are maintained at the insurance and investment companies selected by each ORP participant.

Additional information for ORP is included in the ORP Participation Report Summary published annually by the Texas Higher Education Coordinating Board. The report can be obtained from:

Statewide Coordinator, Optional Retirement Program Texas Higher Education Coordinating Board P. O. Box 12788 Austin, Texas 78711

The contributions made by plan members and employers for the fiscal year ended are:

	Year Ended August 31, 2018		
Member Contributions	\$	2,091,681.00	
Employer Contributions		2,278,406.00	
Total	\$	4,370,087.00	

NOTE 10: Deferred Compensation

State employees may elect to defer a portion of their earnings for income tax and investment purposes pursuant to authority granted in the Texas Government Code Annotated, Section 609.001. Two plans are

LAMAR UNIVERSITY (734)

Notes to the Financial Statements

available for employees' participation, which are administered by the Employees Retirement System. The assets of the plans do not belong to LU, TSUS or the State. LU, TSUS, or the State have no liability related to the plans. LU does not serve as administrative agency for the plans.

NOTE 11: Postemployment Benefits Other Than Pensions

In addition to providing pension benefits, the State of Texas contributes to a plan that provide health care and life insurance benefits for retired employees of LU, their spouses and beneficiaries. These other post-employment benefits (OPEB), authorized by statute and contributions, are established by the General Appropriations Act.

Employees Retirement System of Texas (ERS) administers a program that provides postemployment health care, life and dental insurance benefits to retirees through the Texas Employees Group Benefits Program as authorized by Texas Insurance Code, Chapter 1551. ERS implemented GASB Statement No. 74, Financial Reporting for Postemployment Benefit Plans Other Than Pension Plans, in fiscal 2017. Complete disclosure of the States OPEB can be found in the State of Texas' Comprehensive Annual Financial Report.

Liabilities associated with OPEB provided by the State for employees providing services for LU are reported by TSUS. Additionally, full disclosures of the plans as required by GASB 68 are reported by TSUS.

NOTE 12: Interfund Activity and Transactions

LU experienced routine transfers with other state agencies that were consistent with the activities of the fund making the transfer. Repayment of interfund balances will occur within one year from the date of the financial statements.

Individual balances and activity as of August 31, 2018, follows:

	Due fr	om other Agencies	Due To Other Agencies	Source
Agency 789, D23, Fund 7999	\$	1,525,094.46		Local Funds
Agency 320, D23, Fund 7999	<u>.</u>	35,670.40		Local Funds
Agency 721, D23, Fund 7999		32,746.56		Local Funds
Agency 758, D23, Fund 7999			8,181,722.94	Endowment Funds
Agency 721, D23, Fund 7999			8,438.60	Local Funds
Total Due From/To Other Agencies (Exh. A)	\$	1,593,511.42	\$ 8,190,161.54	_ **

LAMAR UNIVERSITY (734)

Notes to the Financial Statements

	Legislative		Legislative	Source	
	TRANSFER IN	TR	ANSFER OUT		
Agency 758, D23, Fund 0001		S	7,007,244.00	General Revenue, TRB	
Agency 403, D23, Fund 0001	258,792.00			GR-Hazlewood	
Total Legislative Transfers	\$ 258,792.00	S	7,007,244.00		

	TRANSFI	R IN	TRANSFER OUT		Source General Revenue	
Agency 902, D23, Fund 0210	\$ 1	149,164.00				
Agency 608, D23, Fund 0802				658.99	General Revenue	
Agency 347, D23, Fund 0001				1,006,354.06	General Revenue	
Agency 758, D23, Fund 7999				2,019,377.50	Designated Funds	
Agency 758, D23, Fund 7999				217,681.54	Designated Funds	
Agency 758, D23, Fund 7999				9,940,807.90	Auxiliary Funds	
Agency 758, D23, Fund 7999				6,618.41	Investment in Plant	
Total Transfers	\$ 1	49,164.00	S	13,191,498.40		

NOTE 13: Continuance Subject to Review

LU is not subject to a review of continuance.

NOTE 14: Adjustments to Fund Balances and Net Position

LU has adjustments to the beginning Net Position in the amount as follows:

Adjustment in Capital Assets	\$ 64,850.96
Adjustment in Accounts Receivable Allowance	(13,452,716.38)
Adjustment for Prior Years' Payroll Related Costs	(4,323,457.24)
Total adjustments	\$ (17,711,322.66)

NOTE 15: Contingencies and Commitments

Claims and Judgements

As of August 31, 2018, various lawsuits and claims involving LU were pending. While the ultimate liability with respect to litigation and other claims asserted against LU or the Board cannot be reasonably estimated at this time, such liability, to the extent not provided for by insurance or

LAMAR UNIVERSITY (734)

Notes to the Financial Statements

otherwise, is not likely to have a material effect on LU's financial statements.

Federal Assistance

LU has received several federal grants for specific purposes that are subject to review and audit by the grantor agencies. Such audits could lead to a request for reimbursements to grantor agencies for expenditures disallowed under the terms of the grant. Based on prior experience, management believes such disallowances, if any, will be immaterial.

Arbitrage

Rebatable arbitrage is defined by Internal Revenue Code, Section 148, as earnings on investments purchased with the gross proceeds of a bond issue in excess of the amount that would have been earned if the investment were invested at a yield equal to the yield on the bond issue. The rebatable arbitrage must be paid to the federal government.

System Administration monitors its investments to restrict earnings to a yield less than the bond issue and, therefore, limit any arbitrage liability. Systems Administration estimates that rebatable arbitrage liability, if any, will be immaterial to its overall financial condition. Consistent with TSUS's and LU's reporting of bonds at the system level, any arbitrage liability would be reported by TSUS and not LU.

Construction Commitments

LU continues to implement capital improvements to upgrade facilities. The outstanding capital commitments for the construction and renovation of various facilities are \$22,320,489.55. These projects are in various stages of completion.

Investment Funds

As of August 31, 2018, LU has no capital commitments with investment managers for future funding of investment funds.

NOTE 16: Subsequent Events

LU has no other subsequent events to report as of August 31, 2018.

NOTE 17: Risk Management

LU is exposed to a variety of civil claims resulting from the performance of its duties. It is university policy to periodically assess the proper combination of commercial insurance and retention of risk to cover losses to which it may be exposed. LU assumes substantially all risks associated with tort and liability claims due to the performance of its duties. Currently, LU manages limited risk with the purchase of commercial insurance. LU is not involved in any risk pool with other government entities for these risks. LU incurred no losses during the fiscal year ended August 31, 2018, with the exception to those related to the wind event that occurred in April 2018 and damaged several

LAMAR UNIVERSITY (734)

Notes to the Financial Statements

campus buildings.

LU is required by certain bond covenants and FEMA to carry fire and extended coverage and boiler insurance on buildings financed through the issuance of bonds using pledged Auxiliary Enterprise or other non-Educational and General Funds. The insurance protects the bond holders from a disruption to the revenue stream that is being utilized to make the bond interest and principal payments and the federal government for storm damage.

The Texas Motor Vehicle Safety Responsibility Act requires that every nongovernmental vehicle operated on a state highway be insured for minimum liability in the amount of \$20,000/\$40,000 bodily injury and \$15,000 property damage. However, LU has chosen to carry liability insurance on its licensed vehicles in the amount of \$1,000,000 combined single liability. The coverage exceeds the extent of the waivers of State immunity specified in the tort claims act.

NOTE 18: Management's Discussion and Analysis (MD&A)

Management Discussion and Analysis is a required part of the basic financial statements. Management Discussion and Analysis is omitted because LU is reported in a consolidated format with Texas State University System which is reported as a component of the State of Texas. Management Discussion and Analysis as it relates to Texas State University System can be found in the State of Texas basic financial statements.

NOTE 19: The Financial Reporting Entity

See Reporting Entity in Note 1.

NOTE 20: Stewardship, Compliance, and Accountability

There were no material violations of finance related legal or contractual provisions.

NOTE 21: Undefined by Texas Comptroller

Reserved for future use by Texas Comptroller.

NOTE 22: Donor-Restricted Endowments

Net appreciation of \$5,884,134.09 related to true endowments were classified as restricted, for expendable on the Statement of Net Position. The net appreciation included a positive fair value adjustment totaling \$1,560,260.09 for fiscal year 2018.

Distributions are calculated using the ending fair market value at August 31st of each year multiplied times an authorized distribution rate. The authorized distribution rate for the fiscal year ended August 31, 2018 was 4%. The individual endowments own units in a restricted investment pool and the annual distributions

LAMAR UNIVERSITY (734)

Notes to the Financial Statements

are allocated on a per unit basis.

Changes from Prior Year Balances

	2018		
True Endowment Funds	Increase/Decrease	Reason for Change	
Expendable Balances	\$1,831,342.39	Fair value fluctuations, earnings, fees and	_
		distributions.	
Non-expendable Balances	\$371,852.53	New gifts	

The balances, or transactions, of funds held in trust by others on behalf of Lamar University are not reflected in the financial statements. At August 31, 2018, there was one such fund for the benefit of the University. Based upon the most recent available information, the assets of this fund as reported by the Trustees are valued at \$5,912,623.31.

NOTE 23: Extraordinary and Special Items

No items have been identified meeting the criteria of extraordinary or special items.

NOTE 24: Disaggregation of Receivables and Payables Balances

Balances of receivables and payables reported on the Statement of Net Position are not obscured by aggregation. There are no significant receivable balances expected to be collected beyond one year of the date of the financial statements. Accounts receivable for tuition and student loan are presented net of allowance for doubtful accounts in the amounts of \$11,528,289.07 and \$4,682,130.43, respectively.

NOTE 25: Termination Benefits

LU has no termination benefits to report as of August 31, 2018.

NOTE 26: Segment Information

LU has no segments to report as of August 31, 2018.

NOTE 27: Service Concession Arrangements

LU has no service concession arrangements to report as of August 31, 2018.

NOTE 28: Deferred Outflows of Resources and Deferred Inflows of Resources

LU has no deferred outflows or inflows of resources to report as of August 31, 2018.

LAMAR UNIVERSITY (734)

Notes to the Financial Statements

NOTE 29: Troubled Debt Restructuring

LU has no troubled debt restructuring to report as of August 31, 2018.

NOTE 30: Non-exchange Financial Guarantees

LU has no non-exchange financial guarantees to report as of August 31, 2018.


NOTE 31: Tax Abatements

LU has no tax abatements to report as of August 31, 2018.

NOTE 32: Fund Balances

LU financial statements are presented for the business type operations.

This page intentionally left blank.





P.O. Box 10003 • Beaumont, TX 77710