

M1000.3
D262
1980
Vol. A



DATA BOOK 1980 Volume A

LIMITED ACCESS

Texas State Mental Hospitals Texas State Schools for the Mentally Retarded

Government Documents

APR 15 1981

Dallas Public Library

September 1, 1979-August 31, 1980
Texas Department of Mental Health and
Mental Retardation



D A T A B O O K 1 9 8 0

VOLUME A

TEXAS STATE MENTAL HOSPITALS

AND


TEXAS STATE SCHOOLS FOR THE MENTALLY RETARDED

MOVEMENT AND CHARACTERISTICS

SEPTEMBER 1, 1979 - AUGUST 31, 1980

Program Analysis and Statistical Research

TEXAS DEPARTMENT OF MENTAL HEALTH AND MENTAL RETARDATION




PREFACE

Volume A presents the movement and characteristics of client populations served by inpatient facilities for the mentally ill and the mentally retarded under the direction of the Texas Department of Mental Health and Mental Retardation. Derived from individual reports submitted by Texas State Mental Hospitals and Texas State Schools for the Mentally Retarded, the tabulations cover the period from September 1, 1979 through August 31, 1980. Additional information is furnished on the Register for State School Placement for the same period.

The companion Volume B deals with clients served by Community Programs either operated by or related to TDMHMR. These include Community MHMR Centers, State Hospital Outreach programs, State School Outreach programs, and State Centers for Human Development.

The reader is advised to consult the Definition of Terms in both volumes to aid in interpretation of the tables.

Special Note: During Fiscal Year 1980, Rio Grande Center reported inpatient services for the State Hospital and State School systems and are included in this volume. MH Outreach services were reported by Rio Grande and are included in Volume B. However, beginning September 1, 1980, the function of Rio Grande Center was changed to that of a State Center for Human Development. Therefore, in DATA BOOK 1981, this facility will not be included with the State Hospitals nor the State Schools in Volume A, but will be included with the State Centers for Human Development in Volume B.



DEFINITION OF TERMS

NOTE TO THE USER: All tables in this volume reflect late updates received. Figures may differ slightly from preliminary data on the current fiscal year. In addition, references in this volume to previous fiscal year data will differ slightly from last year's Volume A.

I. TEXAS STATE MENTAL HOSPITALS

MOVEMENT IN

First Admissions: Direct admissions to a facility of clients who have never been served by that facility. The Total First Admissions are those to the individual facility rather than to the TDMHMR system as a whole.

Readmissions: Direct admissions to a facility of clients who have been served previously by that facility.

Direct admissions: The sum of first admissions and readmissions. Excludes transfers-in, consignments-in, and returns from furlough, unauthorized departure, and consignment.

Transfers-in: Entries to a facility from other TDMHMR inpatient facilities and from private and public non-State facilities:

Permanent: Transfer-in of clients without expectation that they will be returned to the sending facility.

Temporary: (Consignment in) Temporary transfers from other inpatient facilities for evaluation/treatment with the expectation that there will be a return to the sending facility.

All Additions: The sum of direct admissions and all transfers-in. Returns from leave not included.

Return from Furlough/UD/Consignment: Return to residence of clients who were away from the facility on furlough, unauthorized departure, or consignment to another facility.

MOVEMENT OUT

Discharges: The discharge of clients, with or without medical advice, while in residence or while on leave from a facility.

Permanent Transfers-out: Transfers-out to another inpatient facility without expectation of the clients' return.

Death in Institution: Death occurring while client was in residence.

Death out of Institution: Death occurring while client was on furlough, unauthorized departure, or consignment status.

MOVEMENT OUT (cont'd)

Total Separations: The sum of discharges, permanent transfers-out, and deaths. Not included are placement on furlough, UD, or consignment.

Placed on Furlough/UD/Consignment:

Furlough: Leave with permission for over three days.

UD: Unauthorized departure, or leave without permission.

Consignment: Temporary transfer to another TDMHMR or non-TDMHMR medical facility for evaluation or treatment. Expected to return to sending facility.

STATUS

Caseload: The number of clients in residence plus those on furlough/UD/consignment as of the last day of the fiscal year (August 31). Note that on Table 2, Beginning Caseload is the number in residence plus those on leave status as of the last day of the previous fiscal year. The Ending Caseload is the number in residence plus those on leave as of the last day of the current fiscal year.

Residents: Number of clients physically present in a facility as of the last day of the fiscal year. On Table 2, Beginning Residents are those in residence as of the last day of the previous fiscal year. Ending Residents are those in residence as of the last day of the current fiscal year.

On Furlough/UD/Consignment: Count of clients who had been placed on furlough, unauthorized departure, or consignment, but who did not return as of the last day of the fiscal year. On Table 2, Beginning Furlough/UD/Consignment are clients who had not returned as of the last day of the previous fiscal year. Ending Furlough/UD/Consignment are clients who had not returned as of the last day of the current fiscal year.

EVALUATION

Psychiatric Diagnosis: The primary diagnosis of a client as classified by the American Psychiatric Association's Diagnostic and Statistical Manual, Second Edition (DSM-II). For admissions, the primary diagnosis at admission was selected. For residents and discharges, the most recent primary diagnosis was selected.

Physical Diagnosis: Physical evaluation as classified by the International Classification of Diseases, 9th Revision, Clinical Modification (ICD-9-CM) published by the Commission on Professional and Hospital Activities.

Sensory and Mobility Impairment: The degree of impairment in vision, hearing, or mobility (ambulation) as reported following physical examination.

OTHER CATEGORIES

Age: Admission tables report age at admission. Discharge tables report age at discharge. Resident and Caseload tables report age as of August 31.

County: Admission, Resident, and Caseload tables select county of residence. Discharge tables select county where client will reside after discharge. If discharge county is not reported, county of residence was selected for tabulation.

Length of Stay: The length of time a client is physically present in a facility. This is "net stay" which excludes time on furlough, UD, or consignment.

Type of Commitment - State Hospitals: Note. The following definitions are intended as general explanations only. For detailed legal definitions, the user is referred to the Texas Mental Health Code; Art. 5561c and Art. 5561c-1, Vernon's Texas Civil Statutes.

Voluntary: Client agrees to admit himself to a State Hospital for diagnosis, observation, care, and treatment. The categories under "Voluntary" are largely descriptive of the client's needs.

Involuntary: Client admitted under court order in one of the following ways:

Emergency: Immediate detention of a client for a 24-hour period upon written warrant of a magistrate where it is shown that the person is believed to be mentally ill, and because of his mental illness, may cause injury to himself or to others.

OPC-Order of Protective Custody: A different type of immediate detention ordered by a County Court in which an application for Temporary Hospitalization or Indefinite Commitment is pending. The client must be examined by a physician and found to be mentally ill and likely to cause injury to himself or to others. A Certificate of Medical Examination must be filed with the Court. An OPC expires after 14 days if the Application for Temporary Hospitalization has not been finalized by the Court. An OPC expires after 30 days if the petition for Indefinite Commitment has not been finalized by the Court. The OPC is also applicable to Alcoholic and Narcotic commitment procedures.

Temporary Hospitalization: Commitment for a period of 90 days or less of a client who has not been charged with a criminal offense. Client must have been examined by two physicians and found to be mentally ill and in need of observation and/or treatment in a mental hospital. The physician must examine the client within 5 days of the filing of his Certificate of Examination with the Court. An order may be issued by the Court after a hearing is held on the application.

Criminal Court: Order by the criminal court committing a person charged with a crime to hospitalization for observation/treatment.

OTHER CATEGORIES (cont'd)

Type of Commitment - State Hospitals (cont'd):

Indefinite: Commitment of a client who has been under observation and/or treatment during temporary hospitalization(s) for a period of at least 60 days within the 12 months immediately preceding the filing of the petition. Two physicians must have examined the client within 15 days immediately preceding the filing of their petitions. If the Court finds that the client is mentally ill and requires hospitalization for his own welfare and protection or the protection of others, the Court will issue an order committing the client for an indefinite period of time.

Importation: Transfer-in to a TDMHR facility from another State of a client who is under an involuntary commitment.

Alcoholism: Involuntary Commitment of a client found to be an alcoholic and likely to cause injury to himself or to others by a County Court.

Narcotic: Involuntary commitment of a client found to be addicted to narcotic drugs and likely to cause injury to himself or to others by a County Court.

M.R.: Commitment of a client evaluated as mentally retarded after a comprehensive diagnostic procedure shows that the client will benefit from long-term residential care, treatment, and training.

Referral: Categories are provided to denote the source of referral at admission and the place, agency, facility, etc. to which the client is referred at discharge.

Self, family, friend: Self-explanatory.

Outreach: (Hospital, School) A community program providing treatment/training in a non-institutional setting under Hospital or School auspices following geographic catchment areas. For Hospitals, the School Outreach referrals are included in "Other." For Schools, the Hospital Outreach referrals are included in "Other."

Community MHMR Center: Facility receiving grants-in-aid which provides a complex of community-based services (inpatient, outpatient, diagnosis, evaluation, etc.) under the direction of boards of trustees appointed by local governments.

Independent Living. A living situation which does not logically fall into categories such as halfway house, foster home, or sheltered workshop. The client either lives alone or with other clients under indirect supervision by the facility which has aided in the placement of the client. This is not the same as "Self, family, friend."

Halfway House: Community-based home with rehabilitative and supportive services to assist client in making transition from institutional to independent living. Group Living is included here for FY 80.

OTHER CATEGORIES (cont'd)

Referral (cont'd):

Sheltered Workshop: Non-institutional work setting with long-term or transitional employment for which clients receive wages.

Foster Home: A living situation with a family not the client's legal guardian, usually under supervision of a professional agency.

State/County/Social Agency: Family Service, Texas Rehabilitation Commission, Public School, Department of Human Resources, Alcoholic Anonymous, and other public agencies not elsewhere specified.

MH Professional/Non-Psychiatric Physician: Psychiatrist, psychologist, psychiatric social worker, other mental health professional, or a physician who is not a psychiatrist. Classified under "Other" for schools.

Nursing Home: Non-hospital residential setting providing nursing, personal, and other related care services on a short-term, intermediate, or long-term basis. Includes ICF-MR facilities for FY 80.

TDMHMR Institution: A Texas State Mental Hospital or a Texas State School for the Mentally Retarded.

Human Development Center: A TDMHMR-operated facility to provide the mentally retarded with such services as diagnosis and evaluation, counseling, day care, training, respite care, etc., as well as short-term domiciliary care for the mentally retarded and mentally ill. An alternative to institutional placement. Classified under "Other" for Hospital referrals.

Other MHMR Inst/Medical Facility: Non-State hospital or institution, federal hospital (USPHS, Veterans), private psychiatric hospital, private facility for the mentally retarded, general or private hospital with medical services and with or without psychiatric or psychological services.

Court, Law Enforcement Agency: County or district courts, magistrates, State or local law enforcement agencies.

Other:

Hospital Tables: Human Development Centers, School Outreach, and other categories not logically classifiable above.

School Tables: MH professional, non-psychiatric physician, Hospital Outreach, private practice MH professional, non-psychiatric physician, and any other categories not logically classifiable above.

No Referral: Facility reported that no referral was made.

Not Reported: Referral was not reported by facility.

II. TEXAS STATE SCHOOLS FOR THE MENTALLY RETARDED

NOTE: For Movement In, Movement Out, Status, Physical Diagnosis, Sensory and Mobility Impairment, Age, Referral categories, and County, refer to the definitions under State Hospitals.

EVALUATION

The following terms are reported under the coding conventions of the Manual on Terminology and Classification in Mental Retardation, 1973, American Association on Mental Deficiency.

Convulsive Disorder: Characterized by periodic motor or sensory seizures.

Motor Dysfunction: The motor disabilities of cerebral palsy.

Intelligence Quotient (IQ): Level of intellectual functioning determined on the basis of standard tests administered at State Schools. In instances where standard I.Q. tests cannot be administered, an S.Q., or Social Quotient, is used and is reported under "Other Level of Intellectual Functioning." IQ ranges may be interpreted as follows:

- 0-19 - Profound retardation
- 20-34 - Severe retardation
- 35-49 - Moderate retardation
- 50-69 - Mild retardation
- 70+ - No retardation

Adaptive Behavior Level: The degree that the individual meets standards of personal independence and social responsibility expected of his age and cultural group.

Psychiatric Impairment: Retardation following psychosis or other psychiatric disorder when there is no evidence of cerebral disorder. Not a concomitant manifestation of mental retardation.

TYPE OF COMMITMENT - Texas State Schools for the Mentally Retarded

Voluntary: Placement of a mentally retarded person in a State School without a court proceeding as follows: 1) client is admitted under his own volition; 2) minor child is admitted by a parent, guardian, or managing conservator; or 3) an adult is admitted by guardian or limited guardian for long-term residential care, specific training, or treatment.

Involuntary: Client is admitted under court order in the following ways:

1. Client admitted after a comprehensive diagnosis and evaluation indicates that the person is mentally retarded and is in need of long-term residential care, training, and treatment. (Note: This includes minors committed under Sec. 55.03 of the Family Code and adults committed under Article 46.02 of the Court of Criminal Procedure.)

II. STATE SCHOOLS (cont'd)

TYPE OF COMMITMENT (cont'd)

Involuntary (cont'd):

In some cases, the individual is ordered by a court to submit to a sequence of observations and examinations which lead to conclusions and recommendations formulated by a certified diagnosis and evaluation team. The facility is authorized to admit the person, perform the necessary evaluations, and report the findings to the Court.

2. Order of Protective Custody (OPC). A time-specific order pursuant to an application for the commitment described above. The person has been determined to be injurious to himself or others, and space is available at a facility.

MR Crisis Intervention (Respite Care): For special assistance or relief to a mentally retarded person and/or his family: 1) client is admitted under his own volition; 2) minor child is admitted by a parent, guardian, or managing conservator; 3) adult is admitted by guardian or limited guardian.

For additional information regarding commitment, consult the Mentally Retarded Persons Act of 1977.

III. THE REGISTER FOR STATE SCHOOL PLACEMENT

The Register for State School Placement is a statewide listing of applicants who are eligible for admission to Texas State Schools for the Mentally Retarded. Occasionally, placement is made in State Centers for Human Development and in the MR Unit at Rusk State Hospital. Application is made through Community MHMR Centers, State Centers for Human Development, or State Schools for the Mentally Retarded which serve the county where the applicant resides.

During Fiscal Year 1980, a new computer system was devised for the Register so that the 1,719 applicants which were deferred temporarily in the old system were not included. As these applicants apply for reactivation, they will be added to the new computer system. This accounts for the significant reduction in the number of clients deferred temporarily as shown on Table 96.

Placements During the Period: Placement of clients in residential facilities during the fiscal year. Note that placements made in Human Development Centers and in the MR Unit at Rusk State Hospital are included in Tables 94 and 96, but not in Tables 50 and 95, which are specific to State Schools only.

Additions to the Register: 1) New applicants during the fiscal year; and 2) applicants on the Register whose status changed from "deferred temporarily" to "active" during the fiscal year and who remained active at the end of the fiscal year.

Scheduled Admissions: Applicants on the Register who have not yet been placed in residential facilities, but who have been scheduled to be admitted to a residential facility.

III. THE REGISTER FOR STATE SCHOOL PLACEMENT (cont'd)

Active: Applicants on the Register who are eligible for placement in residential care facilities. Not included are those applicants who have been deferred temporarily or who have been scheduled for admission to a residential facility.

Deferred Temporarily: Applicants whose application for admission to a residential facility has been temporarily withdrawn from admission consideration at the end of the fiscal year.

TABLE OF CONTENTS

	PAGE
PREFACE	i
DEFINITION OF TERMS	iii
STATE MENTAL HOSPITALS	iii
STATE SCHOOLS FOR THE MENTALLY RETARDED	viii
REGISTER FOR STATE SCHOOL PLACEMENT	ix
PART I TEXAS STATE MENTAL HOSPITALS	
TABLE 1 MOVEMENT COMPARISON TO PREVIOUS YEAR	1
TABLE 2 TOTAL CLIENT MOVEMENT BY FACILITY	2
ADMISSIONS	
FIRST ADMISSIONS	
TABLE 3 SEX AND ETHNICITY BY FACILITY	3
TABLE 4 AGE BY FACILITY	4
TABLE 5 TYPE OF COMMITMENT BY FACILITY	6
TABLE 6 PRIMARY ADMISSION PSYCHIATRIC DIAGNOSIS BY FACILITY	7
TABLE 7 PRIMARY DIAGNOSIS OF ALCOHOLISM AND DRUG ABUSE BY FACILITY	8
TABLE 8 CHILDREN AND ADOLESCENTS - DIAGNOSTIC GROUP BY FACILITY	9
READMISSIONS	
TABLE 9 SEX AND ETHNICITY BY FACILITY	10
TABLE 10 AGE BY FACILITY	11
TABLE 11 TYPE OF COMMITMENT BY FACILITY	13
TABLE 12 PRIMARY PSYCHIATRIC DIAGNOSIS BY FACILITY	14
TABLE 13 PRIMARY DIAGNOSIS OF ALCOHOLISM AND DRUG ABUSE BY FACILITY	15
TABLE 14 CHILDREN AND ADOLESCENTS - DIAGNOSTIC GROUP BY FACILITY	16
DIRECT ADMISSIONS	
TABLE 15 SEX AND ETHNICITY BY FACILITY	17
TABLE 16 AGE BY FACILITY	18
TABLE 17 PRIMARY PSYCHIATRIC DIAGNOSIS BY FACILITY	20
TABLE 18 PRIMARY DIAGNOSIS OF ALCOHOLISM AND DRUG ABUSE BY FACILITY	21
TABLE 19 PHYSICAL DIAGNOSIS BY FACILITY	22
TABLE 20 SENSORY AND MOBILITY IMPAIRMENT BY FACILITY	23
TABLE 21 MULTIPLE SENSORY IMPAIRMENT BY FACILITY	24
TABLE 22 SOURCE OF REFERRAL BY FACILITY	25
TABLE 23 COUNTY OF RESIDENCE BY TYPE OF COMMITMENT	26
TABLE 24 COUNTY OF RESIDENCE BY FACILITY	33
DISCHARGES	
TABLE 25 SEX AND ETHNICITY BY FACILITY	40
TABLE 26 AGE BY FACILITY	41
TABLE 27 TYPE OF COMMITMENT BY FACILITY	43
TABLE 28 AGE AND NET LENGTH OF STAY BY FACILITY	44

T A B L E O F C O N T E N T S

	PAGE
TABLE 29 PRIMARY PSYCHIATRIC DIAGNOSIS BY LENGTH OF STAY	45
TABLE 30 PRIMARY PSYCHIATRIC DIAGNOSIS BY FACILITY	46
TABLE 31 PRIMARY DIAGNOSIS OF ALCOHOLISM AND DRUG ABUSE BY FACILITY	47
TABLE 32 CHILDREN AND ADOLESCENTS - DIAGNOSTIC GROUP BY FACILITY	48
TABLE 33 REFERRAL AT DISCHARGE BY FACILITY	49
TABLE 34 COUNTY OF DESTINATION BY FACILITY	50
 RESIDENTS	
TABLE 35 SEX AND ETHNICITY BY FACILITY	57
TABLE 36 AGE BY FACILITY	58
TABLE 37 TYPE OF COMMITMENT BY FACILITY	60
TABLE 38 AGE AND NET LENGTH OF STAY BY FACILITY	61
TABLE 39 PRIMARY PSYCHIATRIC DIAGNOSIS BY LENGTH OF STAY	62
TABLE 40 PRIMARY PSYCHIATRIC DIAGNOSIS BY FACILITY	63
TABLE 41 PRIMARY DIAGNOSIS OF ALCOHOLISM AND DRUG ABUSE BY FACILITY	64
TABLE 42 CHILDREN AND ADOLESCENTS - DIAGNOSTIC GROUP BY FACILITY	65
TABLE 43 PHYSICAL DIAGNOSIS BY FACILITY	66
TABLE 44 SENSORY AND MOBILITY IMPAIRMENT BY FACILITY	67
TABLE 45 MULTIPLE SENSORY IMPAIRMENT BY FACILITY	68
TABLE 46 COUNTY OF RESIDENCE BY NET LENGTH OF STAY	69
TABLE 47 COUNTY OF RESIDENCE BY AGE	76
TABLE 48 COUNTY OF RESIDENCE BY FACILITY	83
 CLIENT MOVEMENT SUMMARY	
TABLE 49 SUMMARY CLIENT MOVEMENT BY COUNTY OF RESIDENCE/DESTINATION	90
 PART II TEXAS STATE SCHOOLS FOR THE MENTALLY RETARDED	
TABLE 50 MOVEMENT COMPARISON TO PREVIOUS YEAR	97
TABLE 51 TOTAL CLIENT MOVEMENT BY FACILITY	98
 DIRECT ADMISSIONS	
TABLE 52 SEX AND ETHNICITY BY FACILITY	99
TABLE 53 AGE BY FACILITY	100
TABLE 54 TYPE OF COMMITMENT BY FACILITY	102
TABLE 55 INTELLIGENCE QUOTIENT AND ADAPTIVE BEHAVIOR LEVEL BY FACILITY	103
TABLE 56 INTELLIGENCE QUOTIENT AND ADAPTIVE BEHAVIOR LEVEL BY AGE	104
TABLE 57 SENSORY AND MOBILITY IMPAIRMENT BY FACILITY	105
TABLE 58 MULTIPLE SENSORY IMPAIRMENT BY FACILITY	106
TABLE 59 CONVULSIVE DISORDER BY FACILITY	107
TABLE 60 MOTOR DYSFUNCTION BY FACILITY	108
TABLE 61 PSYCHIATRIC IMPAIRMENT BY FACILITY	109
TABLE 62 PHYSICAL DIAGNOSIS BY FACILITY	110
TABLE 63 SOURCE OF REFERRAL BY FACILITY	111
TABLE 64 COUNTY OF RESIDENCE BY ADAPTIVE BEHAVIOR LEVEL	112
TABLE 65 COUNTY OF RESIDENCE BY FACILITY	119

T A B L E O F C O N T E N T S

DISCHARGES

		PAGE
TABLE 66	SEX AND ETHNICITY BY FACILITY	126
TABLE 67	AGE BY FACILITY	127
TABLE 68	AGE AND NET LENGTH OF STAY BY FACILITY	129
TABLE 69	INTELLIGENCE QUOTIENT AND ADAPTIVE BEHAVIOR LEVEL BY FACILITY	130
TABLE 70	INTELLIGENCE QUOTIENT AND ADAPTIVE BEHAVIOR LEVEL BY AGE	131
TABLE 71	SENSORY AND MOBILITY IMPAIRMENT BY FACILITY	132
TABLE 72	MULTIPLE SENSORY IMPAIRMENT BY FACILITY	133
TABLE 73	REFERRAL AT DISCHARGE BY FACILITY	134
TABLE 74	COUNTY OF DESTINATION BY ADAPTIVE BEHAVIOR LEVEL	135
TABLE 75	COUNTY OF DESTINATION BY FACILITY	142

CASELOAD


TABLE 76	SEX AND ETHNICITY BY FACILITY	149
TABLE 77	AGE BY FACILITY	150
TABLE 78	TYPE OF COMMITMENT BY FACILITY	152
TABLE 79	INTELLIGENCE QUOTIENT AND ADAPTIVE BEHAVIOR LEVEL BY FACILITY	153
TABLE 80	INTELLIGENCE QUOTIENT AND ADAPTIVE BEHAVIOR LEVEL BY AGE	154
TABLE 81	AGE AND NET LENGTH OF STAY BY FACILITY	155
TABLE 82	AGE AND NET LENGTH OF STAY BY ADAPTIVE BEHAVIOR LEVEL	156
TABLE 83	SENSORY AND MOBILITY IMPAIRMENT BY FACILITY	157
TABLE 84	MULTIPLE SENSORY IMPAIRMENT BY FACILITY	158
TABLE 85	CONVULSIVE DISORDER BY FACILITY	159
TABLE 86	MOTOR DYSFUNCTION BY FACILITY	160
TABLE 87	PSYCHIATRIC IMPAIRMENT BY FACILITY	161
TABLE 88	PHYSICAL DIAGNOSIS BY FACILITY	162
TABLE 89	COUNTY OF RESIDENCE BY AGE	163
TABLE 90	COUNTY OF RESIDENCE BY ADAPTIVE BEHAVIOR LEVEL	170
TABLE 91	COUNTY OF RESIDENCE BY FACILITY	177

CLIENT MOVEMENT SUMMARY


TABLE 92	SUMMARY CLIENT MOVEMENT BY COUNTY OF RESIDENCE/DESTINATION	184
----------	--	-----

REGISTER FOR STATE SCHOOL PLACEMENT

TABLE 93	ADDITIONS BY ADAPTIVE BEHAVIOR LEVEL, SEX AND AGE GROUP	191
TABLE 94	PLACEMENTS IN STATE SCHOOLS BY ADAPTIVE BEHAVIOR LEVEL, SEX AND AGE GROUP	192
TABLE 95	PLACEMENTS IN STATE SCHOOLS BY AGE, ADAPTIVE BEHAVIOR LEVEL AND FACILITY	193
TABLE 96	PLACEMENTS, ADDITIONS, SCHEDULED ADMISSIONS, ACTIVE AND DEFERRED TEMPORARILY BY COUNTY OF RESIDENCE	194



I. TEXAS STATE MENTAL HOSPITALS



TEXAS STATE MENTAL HOSPITALS
MOVEMENT COMPARISON TO PREVIOUS YEAR

MOVEMENT	FISCAL YEAR 1979*	FISCAL YEAR 1980	PERCENT CHANGE
ADDITIONS:			
DIRECT ADMISSIONS	19844	20070	+ 1.14
PERMANENT & TEMPORARY TRANSFERS-IN	603	755	+ 25.21
TOTAL ADDITIONS	20447	20825	+ 1.85
SEPARATIONS:			
DISCHARGES	19469	19724	+ 1.31
PERMANENT TRANSFERS-OUT & DEATHS	1028	951	- 7.49
TOTAL SEPARATIONS	20497	20675	+ 0.87
IN RESIDENCE AT END OF FISCAL YEAR	5508	5608	+ 1.82

*FIGURES MAY DIFFER FROM "DATA BOOK 1979 VOLUME A" DUE TO DATA RECEIVED AFTER PUBLICATION.

TOTAL CLIENT MOVEMENT BY FACILITY
TEXAS STATE MENTAL HOSPITALS
DURING THE PERIOD FROM
09/01/79 TO 08/31/80

	TOTAL	AUSTIN	BIG SPRING	KERR- VILLE	RIO GR. MH	RUSK	SAN ANTONIO	TERRELL	TRIMS	VERNON	WACO CENTER	WICHITA FALLS
BEGINNING CASELOAD	5955	903	489	661	44	942	837	893	43	498	0	645
RESIDENTS	5508	856	395	637	41	887	787	803	43	465	0	594
ON FURLOUGH/UD/ CONSIGNMENT	447	47	94	24	3	55	50	90	0	33	0	51
MOVEMENT IN												
DIRECT ADMISSIONS	20070	4043	1924	301	745	2958	3308	2784	726	1236	57	1988
FIRST ADMISSIONS	9874	1796	927	198	357	1547	1371	1320	437	896	57	968
READMISSIONS	10196	2247	997	103	388	1411	1937	1464	289	340	0	1020
TRANSFERS IN	755	341	38	8	4	74	125	100	0	19	9	37
PERMANENT	372	89	34	8	4	74	51	56	0	19	9	28
TEMPORARY	383	252	4	0	0	0	74	44	0	0	0	9
ALL ADDITIONS	20825	4384	1962	309	749	3032	3433	2884	726	1255	66	2025
RETURN FROM FUR/UD/CONSIGNMENT	6314	493	597	408	17	582	966	1419	5	1193	24	610
MOVEMENT OUT												
DISCHARGES	19724	4087	1904	277	745	2913	3241	2691	729	1188	12	1937
PERMANENT TRANSFER OUT	660	302	39	7	9	1	141	82	7	9	1	62
DEATH IN INSTITUTION	254	36	21	54	2	34	35	42	1	7	0	22
DEATH OUT OF INSTITUTION	37	1	4	10	1	4	4	1	0	11	0	1
TOTAL SEPARATIONS	20675	4426	1968	348	757	2952	3421	2816	737	1215	13	2022
PLACED ON FUR/UD/CONSIGNMENT	8849	940	1053	492	30	1013	1350	1628	13	1475	25	830
ENDING CASELOAD	6105	861	483	622	36	1022	849	961	32	538	53	648
RESIDENTS	5608	800	405	602	35	928	768	874	31	492	53	620
ON FURLOUGH/UD/ CONSIGNMENT	497	61	78	20	1	94	81	87	1	46	0	28

FIRST ADMISSIONS
TEXAS STATE MENTAL HOSPITALS
DURING THE PERIOD FROM
09/01/79 TO 08/31/80

SEX AND ETHNICITY BY FACILITY

	TOTAL	AUSTIN	BIG SPRING	KERR- VILLE	RIO GR. MH	RUSK	SAN ANTONIO	TERRELL	TRIMS	VERNON	WACO CENTER	WICHITA FALLS
SEX												
MALE	6573	1190	620	121	264	1124	926	792	193	657	26	660
FEMALE	3301	606	307	77	93	423	445	528	244	239	31	308
TOTAL	9874	1796	927	198	357	1547	1371	1320	437	896	57	968
ETHNICITY												
WHITE	7009	1256	690	177	129	1063	784	1010	287	723	43	847
SPANISH SURNAME	1296	190	160	14	217	75	424	41	29	109	8	29
BLACK	1508	336	73	7	7	404	155	262	111	58	5	90
OTHER	61	14	4	0	4	5	8	7	10	6	1	2
TOTAL	9874	1796	927	198	357	1547	1371	1320	437	896	57	968

FIRST ADMISSIONS
TEXAS STATE MENTAL HOSPITALS
DURING THE PERIOD FROM
09/01/79 TO 08/31/80

AGE BY FACILITY

AGE	TOTAL	AUSTIN	BIG SPRING	KERR- VILLE	RIO GR. MH	RUSK	SAN ANTONIO	TERRELL	TRIMS	VERNON	WACO CENTER	WICHITA FALLS
1 OR LESS	0	0	0	0	0	0	0	0	0	0	0	0
2	0	0	0	0	0	0	0	0	0	0	0	0
3	1	1	0	0	0	0	0	0	0	0	0	0
4	1	0	0	0	0	0	0	0	0	0	0	1
5	2	2	0	0	0	0	0	0	0	0	0	0
6	5	2	0	0	0	0	1	1	0	0	0	1
7	6	6	0	0	0	0	0	0	0	0	0	0
8	10	6	0	0	0	0	0	1	0	0	0	3
9	17	6	0	0	0	4	0	3	0	0	0	4
10	14	1	0	0	0	2	0	2	0	0	2	7
11	27	4	2	0	0	3	1	5	0	0	3	9
12	42	10	6	0	0	4	2	6	0	0	12	2
13	90	15	4	0	1	11	11	14	2	9	9	14
14	156	23	12	0	3	21	24	13	3	29	14	14
15	206	20	10	1	3	17	19	26	3	72	9	26
16	290	29	23	3	7	21	30	29	8	108	7	25
17	180	34	21	0	5	20	15	13	7	45	1	19
18	255	46	20	2	11	40	30	30	9	49	0	18
19	291	46	22	4	17	44	34	35	15	50	0	24
20	335	65	24	5	7	58	31	42	19	49	0	35
21	355	74	26	5	8	61	46	49	19	37	0	30
22	362	86	30	5	18	51	46	52	24	12	0	38
23	315	77	30	3	12	47	39	42	21	14	0	30
24	310	61	33	6	7	66	40	44	18	15	0	20
25	305	59	22	3	9	57	48	49	18	15	0	25
26	311	71	21	5	11	51	39	48	16	12	0	37
27	310	67	25	7	11	51	44	45	25	16	0	19
28	277	47	33	7	7	50	43	37	19	14	0	20
29	270	55	29	5	14	40	32	45	16	7	0	27
30	248	48	14	5	10	42	29	41	14	14	0	31
31	233	41	20	0	13	42	41	29	17	14	0	16
32	219	54	20	1	10	32	33	29	15	9	0	16
33	174	28	16	2	6	24	34	29	7	13	0	15
34	199	35	29	1	6	28	23	27	9	16	0	25
35	155	21	25	1	5	30	19	31	5	4	0	14
36	163	32	16	1	11	23	21	31	8	9	0	11
37	187	34	23	1	7	40	26	17	10	12	0	17
38	180	29	20	3	13	29	26	17	4	7	0	32
39	153	33	24	0	9	31	21	14	6	8	0	7
40	153	28	17	3	8	17	21	21	6	15	0	17

FIRST ADMISSIONS
TEXAS STATE MENTAL HOSPITALS
DURING THE PERIOD FROM
09/01/79 TO 08/31/80

AGE BY FACILITY

AGE	TOTAL	AUSTIN	BIG SPRING	KERR- VILLE	RIO GR. MH	RUSK	SAN ANTONIO	TERRELL	TRIMS	VERNON	MACO CENTER	WICHITA FALLS
41	128	32	14	1	5	15	20	20	4	8	0	9
42	131	30	15	1	2	16	19	27	3	9	0	9
43	137	31	14	4	6	26	22	18	2	6	0	8
44	135	26	17	2	2	19	24	15	4	9	0	17
45	147	25	14	3	5	27	25	15	3	13	0	17
46	128	20	10	1	7	26	18	12	6	9	0	19
47	106	20	8	1	6	20	11	13	5	9	0	13
48	125	28	7	4	1	20	18	15	5	8	0	19
49	117	22	12	4	3	19	19	17	2	7	0	12
50	112	19	10	4	5	18	12	17	3	13	0	11
51	119	16	8	4	8	17	27	12	4	16	0	7
52	88	16	14	3	1	13	15	10	2	6	0	8
53	76	13	8	1	3	8	16	11	2	6	0	8
54	98	17	10	2	6	13	11	18	0	11	0	10
55	91	13	8	2	4	17	16	10	4	8	0	9
56	85	14	8	0	2	16	18	11	1	5	0	10
57	63	9	7	0	1	8	9	7	2	5	0	15
58	96	9	15	5	6	26	20	7	0	1	0	7
59	72	13	5	3	5	10	9	13	0	5	0	9
60	65	15	6	3	1	13	11	5	1	5	0	5
61	79	11	4	8	6	6	21	7	2	2	0	12
62	74	8	7	4	5	13	11	11	4	2	0	9
63	74	8	8	2	2	16	16	5	2	8	0	7
64	58	6	9	0	2	12	11	8	2	2	0	6
65	47	9	3	3	3	11	8	5	1	1	0	3
66	55	8	11	1	1	5	9	6	5	5	0	4
67	39	7	3	3	0	6	8	2	2	4	0	4
68	50	6	6	4	1	8	7	10	0	4	0	4
69	46	8	6	2	2	13	4	3	0	3	0	5
70	41	3	4	3	3	6	8	6	1	4	0	3
71	36	5	2	1	1	4	7	8	2	4	0	2
72	32	1	5	0	2	6	7	2	2	1	0	6
73	33	6	4	5	0	1	2	8	0	3	0	4
74	21	2	2	2	0	3	3	4	2	2	0	1
75 & OVER	263	24	26	33	1	33	40	45	16	18	0	27
TOTAL	9874	1796	927	198	357	1547	1371	1320	437	896	57	968

FIRST ADMISSIONS
TEXAS STATE MENTAL HOSPITALS
DURING THE PERIOD FROM
09/01/79 TO 08/31/80

TYPE OF COMMITMENT BY FACILITY

TYPE OF COMMITMENT	TOTAL	AUSTIN	BIG SPRING	KERR- VILLE	RIO GR. MH	RUSK	SAN ANTONIO	TERRELL	TRIMS	VERNON	WACO CENTER	WICHITA FALLS
VOLUNTARY												
MENTAL ILLNESS	1866	309	281	25	71	83	220	295	295	50	7	230
ALCOHOLISM	1621	457	207	40	69	31	236	242	6	59	0	274
NARCOTIC	739	122	4	1	37	3	70	77	79	346	0	0
M.R.	3	0	0	0	0	0	0	0	2	1	0	0
DIAG & EVAL	161	3	0	0	0	130	15	3	0	0	0	10
ADMINISTRATIVE	10	1	0	0	0	9	0	0	0	0	0	0
OTHER	7	0	0	0	0	7	0	0	0	0	0	0
MR CRISIS INTERVEN.	0	0	0	0	0	0	0	0	0	0	0	0
TOTAL	4407	892	492	66	177	263	541	617	382	456	7	514
PERCENT	44.63	49.67	53.07	33.33	49.58	17.00	39.46	46.74	87.41	50.89	12.28	53.10
INVOLUNTARY												
EMERGENCY	688	97	93	18	121	119	32	60	0	1	0	147
OPC	1798	286	70	93	39	402	590	140	15	55	4	104
TEMPORARY	1883	438	190	9	13	214	159	454	40	165	46	155
CRIMINAL COURT	272	1	0	1	0	263	3	0	0	1	0	3
INDEFINITE	25	0	2	0	1	18	3	0	0	0	0	1
IMPORTATION	2	0	0	0	0	1	1	0	0	0	0	0
ALCOHOLIC	673	66	78	11	5	246	42	39	0	148	0	38
NARCOTIC	116	16	2	0	1	14	0	10	0	67	0	6
M.R.	10	0	0	0	0	7	0	0	0	3	0	0
TOTAL	5467	904	435	132	180	1284	830	703	55	440	50	454
PERCENT	55.37	50.33	46.93	66.67	50.42	83.00	60.54	53.26	12.59	49.11	87.72	46.90
GRAND TOTAL	9874	1796	927	198	357	1547	1371	1320	437	896	57	968
PERCENT	100.00	18.19	9.39	2.01	3.62	15.67	13.88	13.37	4.43	9.07	0.58	9.80

FIRST ADMISSIONS
TEXAS STATE MENTAL HOSPITALS
DURING THE PERIOD FROM
09/01/79 TO 08/31/80

PRIMARY ADMISSION PSYCHIATRIC DIAGNOSIS BY FACILITY

DIAGNOSIS	TOTAL	AUSTIN	BIG SPRING	KERR- VILLE	RIO GR. MH	RUSK	SAN ANTONIO	TERRELL	TRIMS	VERNON	MACO CENTER	WICHITA FALLS
SCHIZOPHRENIA	2254	527	180	20	124	418	260	358	112	72	4	179
OTHER FUNCTIONAL PSYCHOSES	724	79	59	10	17	141	95	124	51	29	1	118
PSYCHOTIC D.B.S.	424	36	36	21	16	81	28	85	36	26	0	59
NON-PSYCHOTIC D.B.S.	319	73	34	28	16	48	50	19	0	15	0	36
NEUROSES	715	103	69	7	20	92	61	158	98	40	2	65
ALCOHOLISM	2807	575	326	76	76	354	498	346	9	206	0	341
DRUG ABUSE	1197	193	58	9	40	120	120	110	83	433	0	31
PERS, TRANS, BEHAV, ETC.	945	149	140	16	30	148	130	106	32	31	42	121
MENTAL RETARDATION	101	12	9	2	6	18	18	11	8	3	4	10
NONE	136	18	4	5	3	78	21	1	0	3	0	3
NOT REPORTED	252	31	12	4	9	49	90	2	8	38	4	5
TOTAL	9874	1796	927	198	357	1547	1371	1320	437	896	57	968

FIRST ADMISSIONS
TEXAS STATE MENTAL HOSPITALS
DURING THE PERIOD FROM
09/01/79 TO 08/31/80

PRIMARY DIAGNOSIS OF ALCOHOLISM AND DRUG ABUSE BY FACILITY

	TOTAL	AUSTIN	BIG SPRING	KERR- VILLE	RIO GR. MH	RUSK	SAN ANTONIO	TERRELL	TRIMS	VERNON	WACO CENTER	WICHITA FALLS
ALCOHOLISM EPISODIC EXCESSIVE DRINKING	70	7	5	4	0	21	3	4	3	21	0	2
HABITUAL EXCESSIVE DRINKING	232	16	19	24	2	90	22	20	1	31	0	7
ALCOHOL ADDICTION	2185	535	291	11	58	154	450	311	0	146	0	229
ALCOHOLIC PSYCHOSIS	217	15	5	34	13	21	15	7	3	2	0	102
NON-PSYCHOTIC D.B.S. WITH ALCOHOL	29	2	2	0	1	16	7	0	0	1	0	0
OTHER, UNSPECIFIED	74	0	4	3	2	52	1	4	2	5	0	1
TOTAL	2807	575	326	76	76	354	498	346	9	206	0	341
PERCENT OF FIRST ADMISSIONS	28.43	32.02	35.17	38.38	21.29	22.88	36.32	26.21	2.06	22.99	0.00	35.23
DRUG DEPENDENCE HARD NARCOTICS	148	37	8	2	10	5	39	1	36	8	0	2
BARBITURATES, MINOR TRANQUILIZERS, ETC.	50	4	6	2	11	9	4	8	3	3	0	0
AMPHETAMINES AND OTHER STIMULANTS	124	46	11	3	1	15	20	13	0	15	0	2
HALLUCINOGENS	15	3	0	0	3	4	2	1	1	1	0	0
HASHISH, MARIJUANA	83	4	7	0	7	5	1	2	0	57	0	0
PSYCHOTIC D.B.S. WITH DRUG INTOX	99	29	0	2	2	48	7	7	1	1	0	2
NON-PSYCHOTIC D.B.S. WITH DRUG INTOX	16	2	1	0	2	7	2	1	0	1	0	0
OTHER, UNSPECIFIED	662	70	25	0	4	27	45	77	42	347	0	25
TOTAL	1197	193	58	9	40	120	120	110	83	433	0	31
PERCENT OF FIRST ADMISSIONS	12.12	10.75	6.26	4.55	11.20	7.76	8.75	8.33	18.99	48.33	0.00	3.20

FIRST ADMISSIONS
TEXAS STATE MENTAL HOSPITALS
DURING THE PERIOD FROM
09/01/79 TO 08/31/80

CHILDREN AND ADOLESCENTS - DIAGNOSTIC GROUP BY FACILITY

DIAGNOSTIC GROUP	TOTAL	AUSTIN	BIG SPRING	KERR- VILLE	RIO GR. MH	RUSK	SAN ANTONIO	TERRELL	TRIMS	VERNON	WACO CENTER	WICHITA FALLS
CHILDREN (0-12)												
MENTAL ILLNESS	107	29	6	0	0	12	1	17	0	0	15	27
ALCOHOLISM	0	0	0	0	0	0	0	0	0	0	0	0
DRUG ABUSE	7	0	1	0	0	0	0	0	0	0	0	0
MENTAL RETARDATION	1	0	0	0	0	0	0	1	0	0	0	0
NOT REPORTED	16	9	1	0	0	1	3	0	0	0	2	0
TOTAL	125	38	8	0	0	13	4	18	0	0	17	27
ADOLESCENTS (13-17)												
MENTAL ILLNESS	513	87	45	4	12	61	80	89	16	1	34	84
ALCOHOLISM	16	4	4	0	0	1	3	2	0	0	0	2
DRUG ABUSE	319	13	14	0	6	9	7	3	3	255	0	9
MENTAL RETARDATION	24	0	5	0	1	4	3	1	3	0	4	3
NOT REPORTED	50	17	2	0	0	15	6	0	1	7	2	0
TOTAL	922	121	70	4	19	90	99	95	23	263	40	98
GRAND TOTAL	1047	159	78	4	19	103	103	113	23	263	57	125

READMISSIONS
TEXAS STATE MENTAL HOSPITALS
DURING THE PERIOD FROM
09/01/79 TO 08/31/80

SEX AND ETHNICITY BY FACILITY

	TOTAL	AUSTIN	BIG SPRING	KERR- VILLE	RIO GR. MH	RUSK	SAN ANTONIO	TERRELL	TRIMS	VERNON	WACO CENTER	WICHITA FALLS
SEX												
MALE	6647	1415	652	69	259	1009	1317	864	125	238	0	699
FEMALE	3549	832	345	34	129	402	620	600	164	102	0	321
TOTAL	10196	2247	997	103	388	1411	1937	1464	289	340	0	1020
ETHNICITY												
WHITE	6455	1372	713	90	77	917	958	968	183	304	0	873
SPANISH SURNAME	1672	234	199	13	301	49	760	45	21	19	0	31
BLACK	2025	627	81	0	8	442	213	446	79	16	0	113
OTHER	44	14	4	0	2	3	6	5	6	1	0	3
TOTAL	10196	2247	997	103	388	1411	1937	1464	289	340	0	1020

READMISSIONS
TEXAS STATE MENTAL HOSPITALS
DURING THE PERIOD FROM
09/01/79 TO 08/31/80

AGE BY FACILITY

AGE	TOTAL	AUSTIN	BIG SPRING	KERR- VILLE	RIO GR. MH	RUSK	SAN ANTONIO	TERRELL	TRIMS	VERNON	WACO CENTER	WICHITA FALLS
1 OR LESS	0	0	0	0	0	0	0	0	0	0	0	0
2	0	0	0	0	0	0	0	0	0	0	0	0
3	0	0	0	0	0	0	0	0	0	0	0	0
4	0	0	0	0	0	0	0	0	0	0	0	0
5	0	0	0	0	0	0	0	0	0	0	0	0
6	0	0	0	0	0	0	0	0	0	0	0	0
7	1	0	0	0	0	0	0	0	0	0	0	1
8	1	0	0	0	0	0	0	0	0	0	0	1
9	3	2	0	0	0	0	0	0	0	0	0	1
10	1	0	0	0	0	0	0	0	0	0	0	1
11	2	1	0	0	0	0	0	0	0	0	0	1
12	9	3	0	0	0	0	2	0	0	0	0	4
13	12	3	0	0	0	0	2	5	0	0	0	2
14	23	2	2	0	0	2	12	2	1	1	0	1
15	36	1	0	0	3	5	8	10	0	3	0	6
16	58	9	5	0	1	4	12	14	1	7	0	5
17	52	8	6	0	2	7	14	5	0	3	0	7
18	86	14	5	0	4	8	20	22	4	1	0	8
19	142	34	11	0	10	19	26	17	1	7	0	17
20	197	36	12	2	14	31	38	36	10	5	0	13
21	241	71	9	1	6	30	45	40	9	8	0	22
22	292	77	21	1	18	34	47	47	18	7	0	22
23	301	72	39	1	11	33	60	48	5	10	0	22
24	270	52	30	1	8	39	50	46	12	5	0	27
25	327	77	32	1	18	55	59	44	12	6	0	23
26	322	93	23	0	19	27	59	51	16	3	0	31
27	330	88	25	4	15	41	51	51	16	7	0	32
28	347	102	30	4	13	44	68	44	9	6	0	27
29	320	87	20	2	14	46	67	39	14	5	0	26
30	295	83	17	0	10	46	54	52	6	4	0	23
31	265	67	22	1	10	38	42	39	13	5	0	28
32	238	64	11	0	15	42	41	40	8	5	0	12
33	236	65	22	1	13	28	41	31	6	11	0	18
34	221	54	24	2	9	28	45	28	5	8	0	18
35	220	49	20	4	15	28	47	27	5	12	0	13
36	263	55	31	2	7	40	62	28	6	8	0	24
37	225	44	16	5	6	27	54	35	10	7	0	21
38	227	44	26	1	8	39	44	31	2	6	0	26
39	223	49	20	0	16	29	50	27	5	6	0	21
40	195	43	25	1	5	22	44	24	1	11	0	19

READMISSIONS
TEXAS STATE MENTAL HOSPITALS
DURING THE PERIOD FROM
09/01/79 TO 08/31/80

AGE BY FACILITY

AGE	TOTAL	AUSTIN	BIG SPRING	KERR- VILLE	RIO GR. MH	RUSK	SAN ANTONIO	TERRELL	TRIMS	VERNON	MACO CENTER	WICHITA FALLS
41	223	48	28	0	11	32	35	34	5	12	0	18
42	197	40	26	1	7	34	27	30	3	6	0	23
43	180	46	10	1	6	29	31	27	2	4	0	24
44	191	35	25	6	4	28	34	23	3	6	0	27
45	235	48	18	3	4	45	44	24	8	13	0	28
46	167	30	22	1	4	24	28	25	0	11	0	22
47	189	31	20	5	12	26	40	22	2	9	0	22
48	198	52	25	2	4	19	34	29	2	11	0	20
49	192	42	22	2	4	26	34	33	0	6	0	23
50	202	39	38	1	3	22	33	33	4	2	0	27
51	182	37	21	4	6	24	42	21	0	7	0	20
52	169	31	22	0	4	38	30	17	1	5	0	21
53	152	23	11	1	3	27	35	17	1	8	0	26
54	143	33	16	4	3	21	23	19	1	7	0	16
55	154	29	13	3	5	14	35	23	0	9	0	23
56	145	26	16	2	4	18	34	19	2	9	0	15
57	115	25	12	4	3	17	19	15	4	3	0	13
58	110	18	10	0	5	14	19	13	5	4	0	22
59	87	13	6	1	1	23	12	18	3	0	0	10
60	102	14	12	1	5	16	20	18	1	4	0	11
61	101	25	13	2	2	13	19	9	3	5	0	10
62	85	14	11	1	1	21	19	8	2	6	0	2
63	76	16	9	1	2	10	14	15	0	1	0	8
64	84	11	10	1	4	14	18	11	3	3	0	9
65	67	13	11	3	2	9	13	9	3	3	0	1
66	54	6	15	3	1	2	9	6	3	2	0	7
67	57	5	6	3	1	11	7	12	6	2	0	4
68	64	8	12	2	1	11	7	12	2	4	0	5
69	45	7	7	2	1	4	7	4	2	3	0	8
70	36	5	7	2	0	3	4	4	2	2	0	7
71	33	5	4	1	0	3	6	7	1	2	0	4
72	37	4	4	1	4	2	9	4	2	1	0	6
73	20	1	1	0	0	7	8	0	1	0	0	2
74	21	3	3	0	0	3	3	5	2	0	0	2
75 & OVER	102	15	7	5	1	9	21	15	15	3	0	11
TOTAL	10196	2247	997	103	388	1411	1937	1464	289	340	0	1020

READMISSIONS
TEXAS STATE MENTAL HOSPITALS
DURING THE PERIOD FROM
09/01/79 TO 08/31/80

TYPE OF COMMITMENT BY FACILITY

TYPE OF COMMITMENT	TOTAL	AUSTIN	BIG SPRING	KERR- VILLE	RIO GR. MH	RUSK	SAN ANTONIO	TERRELL	TRIMS	VERNON	WACO CENTER	WICHITA FALLS
VOLUNTARY												
MENTAL ILLNESS	2616	586	327	12	109	122	474	405	233	28	0	320
ALCOHOLISM	1297	346	172	6	30	63	250	134	0	58	0	238
NARCOTIC	185	54	0	0	15	1	58	17	20	20	0	0
M.R.	1	0	0	0	0	0	0	0	1	0	0	0
DIAG & EVAL	58	3	1	0	0	31	21	2	0	0	0	0
ADMINISTRATIVE	16	0	0	0	0	15	0	1	0	0	0	0
OTHER	5	0	0	0	0	5	0	0	0	0	0	0
MR CRISIS INTERVEN.	0	0	0	0	0	0	0	0	0	0	0	0
TOTAL	4178	989	500	18	154	237	803	559	254	106	0	558
PERCENT	40.98	44.01	50.15	17.48	39.69	16.80	41.46	38.18	87.89	31.18	0.00	54.71
INVOLUNTARY												
EMERGENCY	759	124	75	7	152	140	31	79	0	0	0	151
OPC	2035	379	74	47	52	355	841	143	7	40	0	97
TEMPORARY	2329	667	205	1	15	299	216	655	28	109	0	134
CRIMINAL COURT	109	1	0	0	0	106	0	0	0	0	0	2
INDEFINITE	82	6	2	1	5	53	11	1	0	3	0	0
IMPORTATION	3	0	0	0	0	0	2	1	0	0	0	0
ALCOHOLIC	667	74	140	29	10	211	32	26	0	68	0	77
NARCOTIC	27	7	1	0	0	6	1	0	0	11	0	1
M.R.	7	0	0	0	0	4	0	0	0	3	0	0
TOTAL	6018	1258	497	85	234	1174	1134	905	35	234	0	462
PERCENT	59.02	55.99	49.85	82.52	60.31	83.20	58.54	61.82	12.11	68.82	0.00	45.29
GRAND TOTAL	10196	2247	997	103	388	1411	1937	1464	289	340	0	1020
PERCENT	100.00	22.04	9.78	1.01	3.81	13.84	19.00	14.36	2.83	3.33	0.00	10.00

READMISSIONS
TEXAS STATE MENTAL HOSPITALS
DURING THE PERIOD FROM
09/01/79 TO 08/31/80

PRIMARY PSYCHIATRIC DIAGNOSIS BY FACILITY

DIAGNOSIS	TOTAL	AUSTIN	BIG SPRING	KERR- VILLE	RIO GR. MH	RUSK	SAN ANTONIO	TERRELL	TRIMS	VERNON	WACO CENTER	WICHITA FALLS
SCHIZOPHRENIA	4614	1247	334	13	227	652	660	872	154	70	0	385
OTHER FUNCTIONAL PSYCHOSES	748	107	75	11	20	94	170	108	41	17	0	105
PSYCHOTIC O.B.S.	276	47	31	2	12	53	27	37	12	9	0	46
NON-PSYCHOTIC O.B.S.	255	63	29	4	12	36	58	10	0	9	0	34
NEUROSES	349	30	34	2	13	48	37	112	30	25	0	18
ALCOHOLISM	2596	484	377	63	52	342	556	218	3	143	0	358
DRUG ABUSE	411	98	24	1	18	47	105	46	20	37	0	15
PERS, TRANS, BEHAV, ETC.	529	105	76	4	23	79	130	43	17	10	0	42
MENTAL RETARDATION	165	38	1	1	6	12	70	14	4	6	0	13
NONE	41	12	1	0	0	13	13	0	1	1	0	0
NOT REPORTED	212	16	15	2	5	35	111	4	7	13	0	4
TOTAL	10196	2247	997	103	388	1411	1937	1464	289	340	0	1020

READMISSIONS
TEXAS STATE MENTAL HOSPITALS
DURING THE PERIOD FROM
09/01/79 TO 08/31/80

PRIMARY DIAGNOSIS OF ALCOHOLISM AND DRUG ABUSE BY FACILITY

	TOTAL	AUSTIN	BIG SPRING	KERR- VILLE	RIO GR. MH	RUSK	SAN ANTONIO	TERRELL	TRIMS	VERNON	WACO CENTER	WICHITA FALLS
ALCOHOLISM EPISODIC EXCESSIVE DRINKING	28	4	8	0	0	8	1	0	0	6	0	1
HABITUAL EXCESSIVE DRINKING	135	11	10	14	0	74	10	11	0	4	0	1
ALCOHOL ADDICTION	2050	446	347	17	35	198	516	179	0	119	0	193
ALCOHOLIC PSYCHOSIS	308	22	7	32	13	21	22	23	1	5	0	162
NON-PSYCHOTIC D.B.S. WITH ALCOHOL	34	1	3	0	0	20	7	2	0	1	0	0
OTHER, UNSPECIFIED	41	0	2	0	4	21	0	3	2	8	0	1
TOTAL	2596	484	377	63	52	342	556	218	3	143	0	358
PERCENT OF READMISSIONS	25.46	21.54	37.81	61.17	13.40	24.24	28.70	14.89	1.04	42.06	0.00	35.10
DRUG DEPENDENCE HARD NARCOTICS	84	13	2	1	8	1	46	0	9	4	0	0
BARBITURATES, MINOR TRANQUILIZERS, ETC.	22	4	5	0	3	4	1	5	0	0	0	0
AMPHETAMINES AND OTHER STIMULANTS	27	10	1	0	0	5	7	2	0	1	0	1
HALLUCINOGENS	10	0	0	0	2	1	4	2	0	1	0	0
HASHISH, MARIJUANA	12	2	1	0	1	1	3	1	0	3	0	0
PSYCHOTIC D.B.S. WITH DRUG INTOX	54	16	3	0	2	21	7	4	0	0	0	1
NON-PSYCHOTIC D.B.S. WITH DRUG INTOX	16	3	3	0	0	6	2	2	0	0	0	0
OTHER, UNSPECIFIED	186	50	9	0	2	8	35	30	11	28	0	13
TOTAL	411	98	24	1	18	47	105	46	20	37	0	15
PERCENT OF READMISSIONS	4.03	4.36	2.41	0.97	4.64	3.33	5.42	3.14	6.92	10.88	0.00	1.47

READMISSIONS
TEXAS STATE MENTAL HOSPITALS
DURING THE PERIOD FROM
09/01/79 TO 08/31/80

CHILDREN AND ADOLESCENTS - DIAGNOSTIC GROUP BY FACILITY

DIAGNOSTIC GROUP	TOTAL	AUSTIN	BIG SPRING	KERR- VILLE	RIO GR. MH	RUSK	SAN ANTONIO	TERRELL	TRIMS	VERNON	WACO CENTER	WICHITA FALLS
CHILDREN (0-12)												
MENTAL ILLNESS	14	5	0	0	0	0	0	0	0	0	0	9
ALCOHOLISM	0	0	0	0	0	0	0	0	0	0	0	0
DRUG ABUSE	1	1	0	0	0	0	0	0	0	0	0	0
MENTAL RETARDATION	1	0	0	0	0	0	1	0	0	0	0	0
NOT REPORTED	1	0	0	0	0	0	1	0	0	0	0	0
TOTAL	17	6	0	0	0	0	2	0	0	0	0	9
ADOLESCENTS (13-17)												
MENTAL ILLNESS	135	19	11	0	5	8	36	34	2	0	0	20
ALCOHOLISM	4	0	0	0	0	1	3	0	0	0	0	0
DRUG ABUSE	20	2	1	0	0	1	2	0	0	14	0	0
MENTAL RETARDATION	5	0	0	0	0	0	2	2	0	0	0	1
NOT REPORTED	17	2	1	0	1	8	5	0	0	0	0	0
TOTAL	181	23	13	0	6	18	48	36	2	14	0	21
GRAND TOTAL	198	29	13	0	6	18	50	36	2	14	0	30

DIRECT ADMISSIONS
TEXAS STATE MENTAL HOSPITALS
DURING THE PERIOD FROM
09/01/79 TO 08/31/80

SEX AND ETHNICITY BY FACILITY

	TOTAL	AUSTIN	BIG SPRING	KERR- VILLE	RIO GR. MH	RUSK	SAN ANTONIO	TERRELL	TRIMS	VERNON	WACO CENTER	WICHITA FALLS
SEX												
MALE	13220	2605	1272	190	523	2133	2243	1656	318	895	26	1359
FEMALE	6850	1438	652	111	222	825	1065	1128	408	341	31	629
TOTAL	20070	4043	1924	301	745	2958	3308	2784	726	1236	57	1988
ETHNICITY												
WHITE	13464	2628	1403	267	206	1980	1742	1978	470	1027	43	1720
SPANISH SURNAME	2968	424	359	27	518	124	1184	86	50	128	8	60
BLACK	3533	963	154	7	15	846	368	708	190	74	5	203
OTHER	105	28	8	0	6	8	14	12	16	7	1	5
TOTAL	20070	4043	1924	301	745	2958	3308	2784	726	1236	57	1988

DIRECT ADMISSIONS
TEXAS STATE MENTAL HOSPITALS
DURING THE PERIOD FROM
09/01/79 TO 08/31/80

AGE BY FACILITY

AGE	TOTAL	AUSTIN	BIG SPRING	KERR- VILLE	RIO GR. MH	RUSK	SAN ANTONIO	TERRELL	TRIMS	VERNON	MACO CENTER	WICHITA FALLS
1 OR LESS	0	0	0	0	0	0	0	0	0	0	0	0
2	0	0	0	0	0	0	0	0	0	0	0	0
3	1	1	0	0	0	0	0	0	0	0	0	0
4	1	0	0	0	0	0	0	0	0	0	0	1
5	2	2	0	0	0	0	0	0	0	0	0	0
6	5	2	0	0	0	0	1	1	0	0	0	1
7	7	6	0	0	0	0	0	0	0	0	0	1
8	11	6	0	0	0	0	0	1	0	0	0	4
9	20	8	0	0	0	4	0	3	0	0	0	5
10	15	1	0	0	0	2	0	2	0	0	2	8
11	29	5	2	0	0	3	1	5	0	0	3	10
12	51	13	6	0	0	4	4	6	0	0	12	6
13	102	18	4	0	1	11	13	19	2	9	9	16
14	179	25	14	0	3	23	36	15	4	30	14	15
15	242	21	10	1	6	22	27	36	3	75	9	32
16	348	38	28	3	8	25	42	43	9	115	7	30
17	232	42	27	0	7	27	29	18	7	48	1	26
18	341	60	25	2	15	48	50	52	13	50	0	26
19	433	80	33	4	27	63	60	52	16	57	0	41
20	532	101	36	7	21	89	69	78	29	54	0	48
21	596	145	35	6	14	91	91	89	28	45	0	52
22	654	163	51	6	36	85	93	99	42	19	0	60
23	616	149	69	4	23	80	99	90	26	24	0	52
24	580	113	63	7	15	105	90	90	30	20	0	47
25	632	136	54	4	27	112	107	93	30	21	0	48
26	633	164	44	5	30	78	98	99	32	15	0	68
27	640	155	50	11	26	92	95	96	41	23	0	51
28	624	149	63	11	20	94	111	81	28	20	0	47
29	590	142	49	7	28	86	99	84	30	12	0	53
30	543	131	31	5	20	88	83	93	20	18	0	54
31	498	108	42	1	23	80	83	68	30	19	0	44
32	457	118	31	1	25	74	74	69	23	14	0	28
33	410	93	38	3	19	52	75	60	13	24	0	33
34	420	89	53	3	15	56	68	55	14	24	0	43
35	375	70	45	5	20	58	66	58	10	16	0	27
36	426	87	47	3	18	63	83	59	14	17	0	35
37	412	78	39	6	13	67	80	52	20	19	0	38
38	407	73	46	4	21	68	70	48	6	13	0	58
39	376	82	44	0	25	60	71	41	11	14	0	28
40	348	71	42	4	13	39	65	45	7	26	0	36

DIRECT ADMISSIONS
TEXAS STATE MENTAL HOSPITALS
DURING THE PERIOD FROM
09/01/79 TO 08/31/80

AGE BY FACILITY

AGE	TOTAL	AUSTIN	BIG SPRING	KERR- VILLE	RIO GR. MH	RUSK	SAN ANTONIO	TERRELL	TRIMS	VERNON	WACO CENTER	WICHITA FALLS
41	351	80	42	1	16	47	55	54	9	20	0	27
42	328	70	41	2	9	50	46	57	6	15	0	32
43	317	77	24	5	12	55	53	45	4	10	0	32
44	326	61	42	8	6	47	58	38	7	15	0	44
45	382	73	32	6	9	72	69	39	11	26	0	45
46	295	50	32	2	11	50	46	37	6	20	0	41
47	295	51	28	6	18	46	51	35	7	18	0	35
48	323	80	32	6	5	39	52	44	7	19	0	39
49	309	64	34	6	7	45	53	50	2	13	0	35
50	314	58	48	5	8	40	45	50	7	15	0	38
51	301	53	29	8	14	41	69	33	4	23	0	27
52	257	47	36	3	5	51	45	27	3	11	0	29
53	228	36	19	2	6	35	51	28	3	14	0	34
54	241	50	26	6	9	34	34	37	1	18	0	26
55	245	42	21	5	9	31	51	33	4	17	0	32
56	230	40	24	2	6	34	52	30	3	14	0	25
57	178	34	19	4	4	25	28	22	6	8	0	28
58	206	27	25	5	11	40	39	20	5	5	0	29
59	159	26	11	4	6	33	21	31	3	5	0	19
60	167	29	18	4	6	29	31	23	2	9	0	16
61	180	36	17	10	8	19	40	16	5	7	0	22
62	159	22	18	5	6	34	30	19	6	8	0	11
63	150	24	17	3	4	26	30	20	2	9	0	15
64	142	17	19	1	6	26	29	19	5	5	0	15
65	114	22	14	6	5	20	21	14	4	4	0	4
66	109	14	26	4	2	7	18	12	8	7	0	11
67	96	12	9	6	1	17	15	14	8	6	0	8
68	114	14	18	6	2	19	14	22	2	8	0	9
69	91	15	13	4	3	17	11	7	2	6	0	13
70	77	8	11	5	3	9	12	10	3	6	0	10
71	69	10	6	2	1	7	13	15	3	6	0	6
72	69	5	9	1	6	8	16	6	4	2	0	12
73	53	7	5	5	0	8	10	8	1	3	0	6
74	42	5	5	2	0	6	6	9	4	2	0	3
75 & OVER	365	39	33	38	2	42	61	60	31	21	0	38
TOTAL	20070	4043	1924	301	745	2958	3308	2784	726	1236	57	1988

DIRECT ADMISSIONS
TEXAS STATE MENTAL HOSPITALS
DURING THE PERIOD FROM
09/01/79 TO 08/31/80

PRIMARY PSYCHIATRIC DIAGNOSIS BY FACILITY

DIAGNOSIS	TOTAL	AUSTIN	BIG SPRING	KERR- VILLE	RIO GR. MH	RUSK	SAN ANTONIO	TERRELL	TRIMS	VERNON	WACO CENTER	WICHITA FALLS
SCHIZOPHRENIA	6868	1774	514	33	351	1070	920	1230	266	142	4	564
OTHER FUNCTIONAL PSYCHOSES	1472	186	134	21	37	235	265	232	92	46	1	223
PSYCHOTIC D.B.S.	700	83	67	23	28	134	55	122	48	35	0	105
NON-PSYCHOTIC D.B.S.	574	136	63	32	28	84	108	29	0	24	0	70
NEUROSES	1064	133	103	9	33	140	98	270	128	65	2	83
ALCOHOLISM	5403	1059	703	139	128	696	1054	564	12	349	0	699
DRUG ABUSE	1608	291	82	10	58	167	225	156	103	470	0	46
PERS, TRANS, BEHAV, ETC.	1474	254	216	20	53	227	260	149	49	41	42	163
MENTAL RETARDATION	266	50	10	3	12	30	88	25	12	9	4	23
NONE	177	30	5	5	3	91	34	1	1	4	0	3
NOT REPORTED	464	47	27	6	14	84	201	6	15	51	4	9
TOTAL	20070	4043	1924	301	745	2958	3308	2784	726	1236	57	1988

DIRECT ADMISSIONS
TEXAS STATE MENTAL HOSPITALS
DURING THE PERIOD FROM
09/01/79 TO 08/31/80

PRIMARY DIAGNOSIS OF ALCOHOLISM AND DRUG ABUSE BY FACILITY

	TOTAL	AUSTIN	BIG SPRING	KERR- VILLE	RIO GR. MH	RUSK	SAN ANTONIO	TERRELL	TRIMS	VERNON	WACO CENTER	MICHITA FALLS
ALCOHOLISM EPISODIC EXCESSIVE DRINKING	98	11	13	4	0	29	4	4	3	27	0	3
HABITUAL EXCESSIVE DRINKING	367	27	29	38	2	164	32	31	1	35	0	8
ALCOHOL ADDICTION	4235	981	638	28	93	352	966	490	0	265	0	422
ALCOHOLIC PSYCHOSIS	525	37	12	66	26	42	37	30	4	7	0	264
NON-PSYCHOTIC O.B.S. WITH ALCOHOL	63	3	5	0	1	36	14	2	0	2	0	0
OTHER, UNSPECIFIED	115	0	6	3	6	73	1	7	4	13	0	2
TOTAL	5403	1059	703	139	128	696	1054	564	12	349	0	699
PERCENT OF DIRECT ADMISSIONS	26.92	26.19	36.54	46.18	17.18	23.53	31.86	20.26	1.65	28.24	0.00	35.16
DRUG DEPENDENCE HARD NARCOTICS	232	50	10	3	18	6	85	1	45	12	0	2
BARBITURATES, MINOR TRANQUILIZERS, ETC.	72	8	11	2	14	13	5	13	3	3	0	0
AMPHETAMINES AND OTHER STIMULANTS	151	54	12	3	1	20	27	15	0	16	0	3
HALLUCINOGENS	25	3	0	0	5	5	6	3	1	2	0	0
HASHISH, MARIJUANA	95	6	8	0	8	6	4	3	0	60	0	0
PSYCHOTIC O.B.S. WITH DRUG INTOX	153	45	3	2	4	69	14	11	1	1	0	3
NON-PSYCHOTIC O.B.S. WITH DRUG INTOX	32	5	4	0	2	13	4	3	0	1	0	0
OTHER, UNSPECIFIED	848	120	34	0	6	35	80	107	53	375	0	38
TOTAL	1608	291	82	10	58	167	225	156	103	478	0	46
PERCENT OF DIRECT ADMISSIONS	8.01	7.20	4.26	3.32	7.79	5.65	6.80	5.60	14.19	38.03	0.00	2.31

DIRECT ADMISSIONS
TEXAS STATE MENTAL HOSPITALS
DURING THE PERIOD FROM
09/01/79 TO 08/31/80

PHYSICAL DIAGNOSIS BY FACILITY

PHYSICAL DIAGNOSIS (ICDA)	TOTAL	AUSTIN	BIG SPRING	KERR- VILLE	RIO GR. MH	RUSK	SAN ANTONIO	TERRELL	TRIMS	VERNON	WACO CENTER	WICHITA FALLS
INFECTIVE, PARASITIC	221	26	36	2	7	47	53	14	12	11	1	12
MALIGNANT NEOPLASMS	20	2	1	1	0	4	7	2	1	2	0	0
OTHER NEOPLASMS	61	5	9	1	4	9	4	5	10	7	0	7
ENDOCRINE, METABOLIC	2299	276	115	34	130	254	477	302	134	77	4	496
BLOOD, BLOOD FMG ORG	36	4	2	0	2	9	4	0	11	4	0	0
NERVOUS SYSTEM	1255	188	174	28	44	207	250	144	45	57	7	111
CIRCULATORY	1481	326	65	43	34	268	198	196	89	91	0	171
RESPIRATORY	712	235	67	23	22	106	99	46	35	53	2	24
DIGESTIVE	728	62	111	32	31	107	177	64	32	105	0	7
GENITOURINARY	356	42	53	4	9	113	38	8	44	41	2	2
SKIN, SUBCUTANEOUS	594	53	85	3	17	139	72	78	25	47	1	74
MUSCULOSKELETAL	451	33	55	8	19	46	117	52	9	35	0	77
CONGENITAL ANOMALY	130	8	12	3	2	26	38	12	8	17	0	4
OTHER	830	296	39	13	15	127	95	108	33	46	0	58
ILL DEFINED, NONE	10200	2104	1095	102	406	1474	1554	1752	142	623	40	908
NOT REPORTED	696	383	5	4	3	22	125	1	96	20	0	37
TOTAL	20070	4043	1924	301	745	2958	3308	2784	726	1236	57	1988

DIRECT ADMISSIONS
TEXAS STATE MENTAL HOSPITALS
DURING THE PERIOD FROM
09/01/79 TO 08/31/80

SENSORY AND MOBILITY IMPAIRMENT BY FACILITY

	TOTAL	AUSTIN	BIG SPRING	KERR- VILLE	RIO GR. MH	RUSK	SAN ANTONIO	TERRELL	TRIMS	VERNON	WACO CENTER	WICHITA FALLS
VISUAL IMPAIRMENT												
MILD	2219	1017	363	76	79	71	1	414	71	33	17	77
MODERATE	526	53	46	48	13	31	2	173	36	85	4	35
SEVERE	137	18	12	7	2	6	0	69	8	8	1	6
TOTAL IMPAIRED	2882	1088	421	131	94	108	3	656	115	126	22	118
PERCENT OF DIRECT ADMISSIONS	14.36	26.91	21.88	43.52	12.62	3.65	0.09	23.56	15.84	10.19	38.60	5.94
HEARING IMPAIRMENT												
MILD	2185	995	364	77	77	70	2	413	64	32	13	78
MODERATE	487	52	43	40	12	29	0	157	36	82	0	36
SEVERE	140	19	11	8	2	7	1	68	9	8	0	7
TOTAL IMPAIRED	2812	1066	418	125	91	106	3	638	109	122	13	121
PERCENT OF DIRECT ADMISSIONS	14.01	26.37	21.73	41.53	12.21	3.58	0.09	22.92	15.01	9.87	22.81	6.09
MOBILITY IMPAIRMENT												
MILD	851	239	161	69	49	37	1	91	75	9	3	117
MODERATE	193	23	36	32	8	19	0	23	23	7	0	22
SEVERE	77	3	13	10	0	6	1	11	7	11	1	14
BEDFAST	10	0	2	1	0	0	0	2	2	1	0	2
TOTAL IMPAIRED	1131	265	212	112	57	62	2	127	107	28	4	155
PERCENT OF DIRECT ADMISSIONS	5.64	6.55	11.02	37.21	7.65	2.10	0.06	4.56	14.74	2.27	7.02	7.80

DIRECT ADMISSIONS
TEXAS STATE MENTAL HOSPITALS
DURING THE PERIOD FROM
09/01/79 TO 08/31/80

MULTIPLE SENSORY IMPAIRMENT BY FACILITY

DEGREE OF IMPAIRMENT		TOTAL	AUSTIN	BIG SPRING	KERR- VILLE	RIO GR. MH	RUSK	SAN ANTONIO	TERRELL	TRIMS	VERNON	WACO CENTER	WICHITA FALLS
VISION	HEARING												
MILD	MILD	180	42	33	19	6	20	1	42	7	1	0	9
MILD	MODERATE	60	21	13	2	3	3	0	11	2	2	0	3
MILD	SEVERE	16	6	2	1	0	0	0	3	1	1	0	2
MODERATE	MILD	62	2	4	17	2	9	0	19	4	3	1	1
MODERATE	MODERATE	28	2	4	4	0	3	0	3	6	5	0	1
MODERATE	SEVERE	11	1	0	2	0	1	0	5	1	1	0	0
SEVERE	MILD	17	0	3	1	0	2	0	7	2	1	0	1
SEVERE	MODERATE	7	0	1	0	0	0	0	3	2	1	0	0
SEVERE	SEVERE	7	0	0	1	0	1	0	1	0	0	0	4
TOTAL		388	74	60	47	11	39	1	94	25	15	1	21
PERCENT OF DIRECT ADMISSIONS		1.93	1.83	3.12	15.61	1.48	1.32	0.03	3.38	3.44	1.21	1.75	1.06

DIRECT ADMISSIONS
TEXAS STATE MENTAL HOSPITALS
DURING THE PERIOD FROM
09/01/79 TO 08/31/80

SOURCE OF REFERRAL BY FACILITY

REFERRED FROM	TOTAL	AUSTIN	BIG SPRING	KERR- VILLE	RIO GR. MH	RUSK	SAN ANTONIO	TERRELL	TRIMS	VERNON	MACO CENTER	WICHITA FALLS
SELF, FAMILY, FRIEND	5633	1492	907	23	0	335	1327	555	0	183	1	810
HOSPITAL												
OUTREACH	1331	43	59	75	438	6	18	24	630	1	1	36
COMMUNITY												
MHR CENTER	1555	1090	17	0	122	3	162	0	87	0	10	64
INDEPENDENT												
LIVING	1	0	0	0	0	0	1	0	0	0	0	0
HALFWAY												
HOUSE	91	1	6	1	0	0	0	0	0	0	0	83
SHELTERED												
WORKSHOP	1	0	1	0	0	0	0	0	0	0	0	0
FOSTER												
HOME	0	0	0	0	0	0	0	0	0	0	0	0
STATE/COUNTY/ SOCIAL AGENCY	235	25	20	0	0	6	61	0	0	6	21	96
MH PROFESSIONAL/NON- PSYCH. PHYSICIAN	619	23	3	2	0	0	3	584	0	0	0	4
NURSING												
HOME	31	8	5	13	0	0	2	0	0	0	0	3
TDMHR												
INST	57	7	14	1	0	5	4	4	9	1	10	2
OTHER MHR INST/ MEDICAL FACILITY	383	167	134	7	0	1	39	9	0	0	1	25
COURT, LAW ENF. AGENCY	9716	1183	635	179	0	2599	1608	1607	0	1044	2	859
OTHER CONTACT SOURCE	411	2	119	0	185	3	83	1	0	1	11	6
NO REFERRAL	1	0	1	0	0	0	0	0	0	0	0	0
NOT REPORTED	5	2	3	0	0	0	0	0	0	0	0	0
TOTAL	20070	4043	1924	301	745	2958	3308	2784	726	1236	57	1988

DIRECT ADMISSIONS
TEXAS STATE MENTAL HOSPITALS
DURING THE PERIOD FROM
09/01/79 TO 08/31/80

COUNTY OF RESIDENCE BY TYPE OF COMMITMENT

COUNTY OF RESIDENCE	TOTAL NUMBER	VOLUNTARY		INVOLUNTARY	
		NUMBER	PERCENT	NUMBER	PERCENT
ANDERSON	116	31	26.72	85	73.28
ANDREWS	44	22	50.00	22	50.00
ANGELINA	142	23	16.20	119	83.80
ARANSAS	31	4	12.90	27	87.10
ARCHER	27	19	70.37	8	29.63
ARMSTRONG	1	0	0.00	1	100.00
ATASCOSA	49	26	53.06	23	46.94
AUSTIN	23	11	47.83	12	52.17
BAILEY	9	1	11.11	8	88.89
BANDERA	14	6	42.86	8	57.14
BASTROP	49	29	59.18	20	40.82
BAYLOR	23	6	26.09	17	73.91
BEE	44	18	40.91	26	59.09
BELL	201	101	50.25	100	49.75
BEXAR	1858	834	44.89	1024	55.11
BLANCO	5	5	100.00	0	0.00
BORDEN	0	0	0.00	0	0.00
BOSQUE	5	2	40.00	3	60.00
BOWIE	39	17	43.59	22	56.41
BRAZORIA	110	40	36.36	70	63.64
BRAZOS	85	45	52.94	40	47.06
BREWSTER	17	10	58.82	7	41.18
BRISCOE	5	1	20.00	4	80.00
BROOKS	10	2	20.00	8	80.00
BROWN	54	24	44.44	30	55.56
BURLESON	13	8	61.54	5	38.46
BURNET	31	16	51.61	15	48.39
CALDWELL	41	16	39.02	25	60.98
CALHOUN	33	7	21.21	26	78.79
CALLAHAN	12	2	16.67	10	83.33
CAMERON	309	113	36.57	196	63.43
CAMP	12	6	50.00	6	50.00
CARSON	7	1	14.29	6	85.71
CASS	51	13	25.49	38	74.51
CASTRO	3	0	0.00	3	100.00
CHAMBERS	21	4	19.05	17	80.95
CHEROKEE	137	44	32.12	93	67.88

DIRECT ADMISSIONS
TEXAS STATE MENTAL HOSPITALS
DURING THE PERIOD FROM
09/01/79 TO 08/31/80

COUNTY OF RESIDENCE BY TYPE OF COMMITMENT

COUNTY OF RESIDENCE	TOTAL NUMBER	VOLUNTARY		INVOLUNTARY	
		NUMBER	PERCENT	NUMBER	PERCENT
CHILDRESS	39	15	38.46	24	61.54
CLAY	29	20	68.97	9	31.03
COCHRAN	7	3	42.86	4	57.14
COKE	5	3	60.00	2	40.00
COLEMAN	13	5	38.46	8	61.54
COLLIN	125	59	47.20	66	52.80
COLLINGSMORTH	14	6	42.86	8	57.14
COLORADO	52	16	30.77	36	69.23
COMAL	36	19	52.78	17	47.22
COMANCHE	19	5	26.32	14	73.68
CONCHO	2	0	0.00	2	100.00
COOKE	86	29	33.72	57	66.28
CORYELL	32	12	37.50	20	62.50
COTTLE	17	8	47.06	9	52.94
CRANE	11	9	81.82	2	18.18
CROCKETT	7	6	85.71	1	14.29
CROSBY	4	2	50.00	2	50.00
CULBERSON	3	1	33.33	2	66.67
DALLAM	5	1	20.00	4	80.00
DALLAS	1958	909	46.42	1049	53.58
DAWSON	41	15	36.59	26	63.41
DEAF SMITH	19	3	15.79	16	84.21
DELTA	8	1	12.50	7	87.50
DENTON	166	102	61.45	64	38.55
DEWITT	40	21	52.50	19	47.50
DICKENS	6	2	33.33	4	66.67
DIMMIT	24	10	41.67	14	58.33
DONLEY	16	4	25.00	12	75.00
DUVAL	13	8	61.54	5	38.46
EASTLAND	44	20	45.45	24	54.55
ECTOR	116	59	50.86	57	49.14
EDWARDS	0	0	0.00	0	0.00
ELLIS	70	38	54.29	32	45.71
EL PASO	186	52	27.96	134	72.04
ERATH	35	13	37.14	22	62.86
FALLS	12	4	33.33	8	66.67
FANNIN	39	11	28.21	28	71.79

DIRECT ADMISSIONS
TEXAS STATE MENTAL HOSPITALS
DURING THE PERIOD FROM
09/01/79 TO 08/31/80

COUNTY OF RESIDENCE BY TYPE OF COMMITMENT

COUNTY OF RESIDENCE	TOTAL NUMBER	VOLUNTARY		INVOLUNTARY	
		NUMBER	PERCENT	NUMBER	PERCENT
FAYETTE	18	14	77.78	4	22.22
FISHER	8	3	37.50	5	62.50
FLOYD	8	1	12.50	7	87.50
FOARD	10	2	20.00	8	80.00
FORT BEND	78	46	58.97	32	41.03
FRANKLIN	22	13	59.09	9	40.91
FREESTONE	19	3	15.79	16	84.21
FRIO	20	12	60.00	8	40.00
GAINES	20	16	80.00	4	20.00
GALVESTON	52	36	69.23	16	30.77
GARZA	11	5	45.45	6	54.55
GILLESPIE	26	7	26.92	19	73.08
GLASSCOCK	1	1	100.00	0	0.00
GOLIAD	3	1	33.33	2	66.67
GONZALES	36	14	38.89	22	61.11
GRAY	47	8	17.02	39	82.98
GRAYSON	167	85	50.90	82	49.10
GREGG	192	40	20.83	152	79.17
GRIMES	20	6	30.00	14	70.00
GUADALUPE	73	38	52.05	35	47.95
HALE	53	6	11.32	47	88.68
HALL	18	3	16.67	15	83.33
HAMILTON	13	6	46.15	7	53.85
HANSFORD	8	1	12.50	7	87.50
HARDEMAN	18	6	33.33	12	66.67
HARDIN	86	15	17.44	71	82.56
HARRIS	2180	1090	50.00	1090	50.00
HARRISON	51	8	15.69	43	84.31
HARTLEY	0	0	0.00	0	0.00
HASKELL	25	9	36.00	16	64.00
HAYS	68	46	67.65	22	32.35
HEMPHILL	8	2	25.00	6	75.00
HENDERSON	86	11	12.79	75	87.21
HIDALGO	140	55	39.29	85	60.71
HILL	15	5	33.33	10	66.67
HOCKLEY	35	18	51.43	17	48.57
HOOD	16	6	37.50	10	62.50

DIRECT ADMISSIONS
TEXAS STATE MENTAL HOSPITALS
DURING THE PERIOD FROM
09/01/79 TO 08/31/80

COUNTY OF RESIDENCE BY TYPE OF COMMITMENT

COUNTY OF RESIDENCE	TOTAL NUMBER	VOLUNTARY		INVOLUNTARY	
		NUMBER	PERCENT	NUMBER	PERCENT
HOPKINS	50	22	44.00	28	56.00
HOUSTON	41	4	9.76	37	90.24
HOWARD	241	156	64.73	85	35.27
HUDSPETH	5	4	80.00	1	20.00
HUNT	129	49	37.98	80	62.02
HUTCHINSON	36	9	25.00	27	75.00
IRION	0	0	0.00	0	0.00
JACK	22	14	63.64	8	36.36
JACKSON	21	5	23.81	16	76.19
JASPER	28	5	17.86	23	82.14
JEFF DAVIS	1	0	0.00	1	100.00
JEFFERSON	410	26	6.34	384	93.66
JIM HOGG	9	3	33.33	6	66.67
JIM WELLS	48	24	50.00	24	50.00
JOHNSON	51	28	54.90	23	45.10
JONES	45	21	46.67	24	53.33
KARNES	23	5	21.74	18	78.26
KAUFMAN	151	70	46.36	81	53.64
KENDALL	22	8	36.36	14	63.64
KENEDY	0	0	0.00	0	0.00
KENT	1	1	100.00	0	0.00
KERR	133	40	30.08	93	69.92
KIMBLE	15	7	46.67	8	53.33
KING	0	0	0.00	0	0.00
KINNEY	6	5	83.33	1	16.67
KLEBERG	54	34	62.96	20	37.04
KNOX	13	6	46.15	7	53.85
LAMAR	75	33	44.00	42	56.00
LAMB	19	1	5.26	18	94.74
LAMPASAS	26	19	73.08	7	26.92
LASALLE	11	4	36.36	7	63.64
LAVACA	24	6	25.00	18	75.00
LEE	20	12	60.00	8	40.00
LEON	19	5	26.32	14	73.68
LIBERTY	75	11	14.67	64	85.33
LIMESTONE	21	4	19.05	17	80.95
LIPSCOMB	3	0	0.00	3	100.00

DIRECT ADMISSIONS
TEXAS STATE MENTAL HOSPITALS
DURING THE PERIOD FROM
09/01/79 TO 08/31/80

COUNTY OF RESIDENCE BY TYPE OF COMMITMENT

COUNTY OF RESIDENCE	TOTAL NUMBER	VOLUNTARY		INVOLUNTARY	
		NUMBER	PERCENT	NUMBER	PERCENT
LIVE OAK	8	4	50.00	4	50.00
LLANO	28	7	25.00	21	75.00
LOVING	0	0	0.00	0	0.00
LUBBOCK	342	128	37.43	214	62.57
LYNN	8	5	62.50	3	37.50
MCCULLOCH	5	2	40.00	3	60.00
MCLENNAN	178	78	43.82	100	56.18
MC MULLEN	0	0	0.00	0	0.00
MADISON	9	2	22.22	7	77.78
MARION	23	3	13.04	20	86.96
MARTIN	18	11	61.11	7	38.89
MASON	14	4	28.57	10	71.43
MATAGORDA	89	29	32.58	60	67.42
MAVERICK	39	17	43.59	22	56.41
MEDINA	50	15	30.00	35	70.00
MENARD	13	3	23.08	10	76.92
MIDLAND	99	60	60.61	39	39.39
MILAM	37	18	48.65	19	51.35
MILLS	3	1	33.33	2	66.67
MITCHELL	18	8	44.44	10	55.56
MONTAGUE	54	25	46.30	29	53.70
MONTGOMERY	136	22	16.18	114	83.82
MOORE	15	9	60.00	6	40.00
MORRIS	33	10	30.30	23	69.70
MOTLEY	3	2	66.67	1	33.33
NACOGDOCHES	82	13	15.85	69	84.15
NAVARRO	89	26	29.21	63	70.79
NEWTON	19	5	26.32	14	73.68
NOLAN	31	19	61.29	12	38.71
NUECES	195	39	20.00	156	80.00
OCHILTREE	35	4	11.43	31	88.57
OLDHAM	1	0	0.00	1	100.00
ORANGE	86	8	9.30	78	90.70
PALO PINTO	74	44	59.46	30	40.54
PANOLA	28	2	7.14	26	92.86
PARKER	39	17	43.59	22	56.41
PARMER	7	3	42.86	4	57.14

DIRECT ADMISSIONS
TEXAS STATE MENTAL HOSPITALS
DURING THE PERIOD FROM
09/01/79 TO 08/31/80

COUNTY OF RESIDENCE BY TYPE OF COMMITMENT

COUNTY OF RESIDENCE	TOTAL NUMBER	VOLUNTARY		INVOLUNTARY	
		NUMBER	PERCENT	NUMBER	PERCENT
PECOS	22	6	27.27	16	72.73
POLK	45	4	8.89	41	91.11
POTTER	171	45	26.32	126	73.68
PRESIDIO	11	7	63.64	4	36.36
RAINS	9	5	55.56	4	44.44
RANDALL	33	5	15.15	28	84.85
REAGAN	11	4	36.36	7	63.64
REAL	7	3	42.86	4	57.14
RED RIVER	24	7	29.17	17	70.83
REEVES	49	25	51.02	24	48.98
REFUGIO	14	5	35.71	9	64.29
ROBERTS	4	1	25.00	3	75.00
ROBERTSON	28	12	42.86	16	57.14
ROCKWALL	18	13	72.22	5	27.78
RUNNELS	19	17	89.47	2	10.53
RUSK	97	14	14.43	83	85.57
SABINE	11	2	18.18	9	81.82
SAN AUGUSTINE	33	6	18.18	27	81.82
SAN JACINTO	19	3	15.79	16	84.21
SAN PATRICIO	123	19	15.45	104	84.55
SAN SABA	8	4	50.00	4	50.00
SCHLEICHER	3	1	33.33	2	66.67
SCURRY	36	21	58.33	15	41.67
SHACKELFORD	8	5	62.50	3	37.50
SHELBY	44	9	20.45	35	79.55
SHERMAN	1	0	0.00	1	100.00
SMITH	229	46	20.09	183	79.91
SOMERVELL	5	4	80.00	1	20.00
STARR	45	25	55.56	20	44.44
STEPHENS	24	14	58.33	10	41.67
STERLING	0	0	0.00	0	0.00
STONEWALL	8	0	0.00	8	100.00
SUTTON	10	4	40.00	6	60.00
SWISHER	21	3	14.29	18	85.71
TARRANT	486	296	60.91	190	39.09
TAYLOR	264	167	63.26	97	36.74
TERRELL	1	0	0.00	1	100.00

DIRECT ADMISSIONS
TEXAS STATE MENTAL HOSPITALS
DURING THE PERIOD FROM
09/01/79 TO 08/31/80

COUNTY OF RESIDENCE BY TYPE OF COMMITMENT

COUNTY OF RESIDENCE	TOTAL NUMBER	VOLUNTARY		INVOLUNTARY	
		NUMBER	PERCENT	NUMBER	PERCENT
TERRY	22	16	72.73	6	27.27
THROCKMORTON	7	2	28.57	5	71.43
TITUS	34	10	29.41	24	70.59
TOM GREEN	211	105	49.76	106	50.24
TRAVIS	1220	688	56.39	532	43.61
TRINITY	24	6	25.00	18	75.00
TYLER	22	4	18.18	18	81.82
UPSHUR	35	18	51.43	17	48.57
UPTON	4	2	50.00	2	50.00
UVALDE	37	24	64.86	13	35.14
VAL VERDE	50	15	30.00	35	70.00
VAN ZANDT	80	36	45.00	44	55.00
VICTORIA	60	24	40.00	36	60.00
WALKER	37	6	16.22	31	83.78
WALLER	16	7	43.75	9	56.25
WARD	51	28	54.90	23	45.10
WASHINGTON	18	5	27.78	13	72.22
WEBB	128	62	48.44	66	51.56
WHARTON	40	22	55.00	18	45.00
WHEELER	17	8	47.06	9	52.94
WICHITA	580	346	59.66	234	40.34
WILBARGER	91	41	45.05	50	54.95
WILLACY	8	3	37.50	5	62.50
WILLIAMSON	135	63	46.67	72	53.33
WILSON	28	11	39.29	17	60.71
WINKLER	31	17	54.84	14	45.16
WISE	38	17	44.74	21	55.26
WOOD	67	16	23.88	51	76.12
YOAKUM	7	3	42.86	4	57.14
YOUNG	64	19	29.69	45	70.31
ZAPATA	13	11	84.62	2	15.38
ZAVALA	27	14	51.85	13	48.15
TEXAS COUNTY UNKNOWN	153	67	43.79	86	56.21
OUT OF STATE	437	147	33.64	290	66.36
NOT REPORTED	0	0	0.00	0	0.00
TOTAL	20070	8585	42.78	11485	57.22

DIRECT ADMISSIONS
TEXAS STATE MENTAL HOSPITALS
DURING THE PERIOD FROM
09/01/79 TO 08/31/80

COUNTY OF RESIDENCE BY FACILITY

COUNTY OF RESIDENCE	TOTAL	AUSTIN	BIG SPRING	KERR- VILLE	RIO GR. MH	RUSK	SAN ANTONIO	TERRELL	TRIMS	VERNON	WACO CENTER	WICHITA FALLS
ANDERSON	116	0	0	0	0	112	1	0	0	3	0	0
ANDREWS	44	1	36	0	5	0	1	0	0	0	0	1
ANGELINA	142	1	0	0	0	136	1	0	0	4	0	0
ARANSAS	31	0	0	0	0	0	31	0	0	0	0	0
ARCHER	27	0	0	0	0	0	0	0	0	0	0	27
ARMSTRONG	1	0	0	0	0	0	0	0	0	1	0	0
ATASCOSA	49	1	0	0	0	1	47	0	0	0	0	0
AUSTIN	23	17	0	0	0	5	1	0	0	0	0	0
BAILEY	9	0	0	0	0	0	0	0	0	9	0	0
BANDERA	14	0	0	10	0	0	4	0	0	0	0	0
BASTROP	49	45	0	1	0	0	1	0	0	1	1	0
BAYLOR	23	0	0	0	0	0	0	0	0	21	0	2
BEE	44	2	0	1	0	0	40	0	0	0	0	1
BELL	201	151	0	1	0	22	0	1	0	26	0	0
BEXAR	1858	17	1	3	0	43	1779	1	0	6	7	1
BLANCO	5	4	0	1	0	0	0	0	0	0	0	0
BORDEN	0	0	0	0	0	0	0	0	0	0	0	0
BOSQUE	5	4	0	0	0	1	0	0	0	0	0	0
BOWIE	39	1	0	0	0	4	0	33	0	1	0	0
BRAZORIA	110	93	0	0	0	7	5	0	4	1	0	0
BRAZOS	85	77	0	0	1	5	0	0	0	2	0	0
BREWSTER	17	0	15	0	0	0	1	0	0	1	0	0
BRISCOE	5	1	0	0	0	0	0	0	0	4	0	0
BROOKS	10	0	0	0	7	2	1	0	0	0	0	0
BROWN	54	3	2	0	0	2	2	1	0	0	0	44
BURLESON	13	13	0	0	0	0	0	0	0	0	0	0
BURNET	31	30	0	1	0	0	0	0	0	0	0	0
CALDWELL	41	37	0	0	0	1	2	0	0	1	0	0
CALHOUN	33	0	0	0	0	0	33	0	0	0	0	0
CALLAHAN	12	0	0	0	0	0	1	0	0	1	1	9
CAMERON	309	0	0	0	289	7	11	0	0	2	0	0
CAMP	12	0	0	0	0	0	0	12	0	0	0	0
CARSON	7	0	0	0	0	0	0	0	0	7	0	0
CASS	51	0	0	0	0	2	0	47	0	2	0	0
CASTRO	3	0	0	0	0	1	0	0	0	2	0	0
CHAMBERS	21	1	0	0	0	20	0	0	0	0	0	0
CHEROKEE	137	1	0	0	0	136	0	0	0	0	0	0

DIRECT ADMISSIONS
TEXAS STATE MENTAL HOSPITALS
DURING THE PERIOD FROM
09/01/79 TO 08/31/80

COUNTY OF RESIDENCE BY FACILITY

COUNTY OF RESIDENCE	TOTAL	AUSTIN	BIG SPRING	KERR- VILLE	RIO GR. MH	RUSK	SAN ANTONIO	TERRELL	TRIMS	VERNON	MACO CENTER	WICHITA FALLS
CHILDRESS	39	0	0	0	0	0	0	0	0	38	0	1
CLAY	29	0	0	0	0	1	0	0	0	1	0	27
COCHRAN	7	0	7	0	0	0	0	0	0	0	0	0
COKE	5	0	5	0	0	0	0	0	0	0	0	0
COLEMAN	13	0	0	0	0	2	1	0	0	0	0	10
COLLIN	125	0	0	0	0	2	1	3	0	11	0	108
COLLINGSWORTH	14	0	0	0	0	0	0	0	0	14	0	0
COLORADO	52	0	0	0	0	0	52	0	0	0	0	0
COMAL	36	1	0	0	0	0	34	0	0	1	0	0
COMANCHE	19	0	0	0	0	0	2	0	0	0	1	16
CONCHO	2	0	1	0	0	0	0	0	0	1	0	0
COOKE	86	1	0	0	0	1	0	0	0	6	0	78
CORYELL	32	28	0	0	0	1	0	0	0	2	1	0
COTTLE	17	0	1	0	0	0	0	0	0	16	0	0
CRANE	11	0	11	0	0	0	0	0	0	0	0	0
CROCKETT	7	0	7	0	0	0	0	0	0	0	0	0
CROSBY	4	0	3	0	0	0	0	0	0	1	0	0
CULBERSON	3	0	3	0	0	0	0	0	0	0	0	0
DALLAM	5	0	0	0	0	0	0	0	0	5	0	0
DALLAS	1958	17	1	1	1	100	14	1720	0	90	6	8
DAWSON	41	0	35	0	0	1	0	0	0	5	0	0
DEAF SMITH	19	0	0	0	0	2	0	1	0	16	0	0
DELTA	8	0	0	0	0	1	0	7	0	0	0	0
DENTON	166	0	0	0	0	4	2	1	0	8	0	151
DEWITT	40	1	0	0	0	1	34	4	0	0	0	0
DICKENS	6	0	0	0	0	1	0	0	0	5	0	0
DIMMIT	24	0	0	0	0	0	24	0	0	0	0	0
DONLEY	16	0	0	0	0	0	0	0	0	15	0	1
DUVAL	13	0	0	0	10	0	3	0	0	0	0	0
EASTLAND	44	1	1	0	0	0	0	0	0	0	0	42
ECTOR	116	4	101	0	0	2	0	0	0	7	0	2
EDWARDS	0	0	0	0	0	0	0	0	0	0	0	0
ELLIS	70	0	0	0	0	1	0	69	0	0	0	0
EL PASO	186	4	163	1	0	9	3	0	0	5	1	0
ERATH	35	3	0	0	0	2	0	0	0	0	0	30
FALLS	12	10	0	0	0	1	1	0	0	0	0	0
FANNIN	39	0	0	0	0	2	0	36	0	1	0	0

DIRECT ADMISSIONS
TEXAS STATE MENTAL HOSPITALS
DURING THE PERIOD FROM
09/01/79 TO 08/31/80

COUNTY OF RESIDENCE BY FACILITY

COUNTY OF RESIDENCE	TOTAL	AUSTIN	BIG SPRING	KERR-VILLE	RIO GR. MH	RUSK	SAN ANTONIO	TERRELL	TRIMS	VERNON	MACO CENTER	MICHITA FALLS
HOPKINS	50	0	0	0	0	4	0	45	0	0	0	1
HOUSTON	41	1	0	0	0	40	0	0	0	0	0	0
HOWARD	241	2	236	0	0	1	2	0	0	0	0	0
HUDSPETH	5	0	4	0	0	0	0	0	0	1	0	0
HUNT	129	0	0	0	0	0	0	119	0	7	3	0
HUTCHINSON	36	0	0	0	0	0	0	0	0	35	0	1
IRION	0	0	0	0	0	0	0	0	0	0	0	0
JACK	22	0	0	0	0	0	0	0	0	0	0	22
JACKSON	21	0	0	0	0	0	21	0	0	0	0	0
JASPER	28	0	0	0	0	28	0	0	0	0	0	0
JEFF DAVIS	1	0	1	0	0	0	0	0	0	0	0	0
JEFFERSON	410	5	0	0	1	393	0	1	3	7	0	0
JIM HOGG	9	0	0	0	9	0	0	0	0	0	0	0
JIM WELLS	48	1	0	0	43	0	3	0	0	1	0	0
JOHNSON	51	42	0	0	0	8	0	0	0	0	0	1
JONES	45	1	43	0	0	0	0	0	0	1	0	0
KARNES	23	1	0	0	0	0	22	0	0	0	0	0
KAUFMAN	151	0	0	0	0	3	0	147	0	0	0	1
KENDALL	22	1	0	9	0	0	12	0	0	0	0	0
KENEDY	0	0	0	0	0	0	0	0	0	0	0	0
KENT	1	0	1	0	0	0	0	0	0	0	0	0
KERR	133	3	0	124	0	3	3	0	0	0	0	0
KIMBLE	15	0	0	14	0	0	1	0	0	0	0	0
KING	0	0	0	0	0	0	0	0	0	0	0	0
KINNEY	6	0	0	0	0	1	5	0	0	0	0	0
KLEBERG	54	0	0	0	48	2	4	0	0	0	0	0
KNOX	13	0	0	0	0	0	0	0	0	12	0	1
LAMAR	75	0	0	0	0	1	0	66	0	8	0	0
LAMB	19	0	0	0	0	2	0	0	0	16	0	1
LAMPASAS	26	23	0	0	0	1	0	0	0	1	1	0
LASALLE	11	0	0	0	0	0	11	0	0	0	0	0
LAVACA	24	1	0	0	0	0	23	0	0	0	0	0
LEE	20	18	0	0	0	0	1	0	0	1	0	0
LEON	19	0	0	0	0	19	0	0	0	0	0	0
LIBERTY	75	0	0	0	0	75	0	0	0	0	0	0
LIMESTONE	21	17	0	0	0	4	0	0	0	0	0	0
LIPSCOMB	3	0	0	0	0	0	0	0	0	3	0	0

DIRECT ADMISSIONS
TEXAS STATE MENTAL HOSPITALS
DURING THE PERIOD FROM
09/01/79 TO 08/31/80

COUNTY OF RESIDENCE BY FACILITY

COUNTY OF RESIDENCE	TOTAL	AUSTIN	BIG SPRING	KERR-VILLE	RIO GR. MH	RUSK	SAN ANTONIO	TERRELL	TRIMS	VERNON	WACO CENTER	WICHITA FALLS
LIVE OAK	8	0	0	0	0	0	8	0	0	0	0	0
LLANO	28	2	0	26	0	0	0	0	0	0	0	0
LOVING	0	0	0	0	0	0	0	0	0	0	0	0
LUBBOCK	342	5	312	0	0	11	0	1	0	9	2	2
LYNN	8	0	8	0	0	0	0	0	0	0	0	0
MCCULLOCH	5	3	2	0	0	0	0	0	0	0	0	0
MCLENNAN	178	145	0	1	0	5	1	1	0	19	4	2
MCMULLEN	0	0	0	0	0	0	0	0	0	0	0	0
MADISON	9	0	0	0	0	9	0	0	0	0	0	0
MARTIN	23	0	0	0	0	23	0	0	0	0	0	0
MARTIN	18	0	17	0	0	1	0	0	0	0	0	0
MASON	14	0	0	14	0	0	0	0	0	0	0	0
MATAGORDA	89	1	0	0	1	2	84	0	0	1	0	0
MAVERICK	39	0	0	0	0	0	39	0	0	0	0	0
MEDINA	50	0	0	2	0	2	46	0	0	0	0	0
MENARD	13	0	0	13	0	0	0	0	0	0	0	0
MIDLAND	99	0	90	0	0	3	0	0	0	4	1	1
MILAM	37	33	0	0	0	2	1	0	0	1	0	0
MILLS	3	2	0	0	0	0	0	0	0	0	1	0
MITCHELL	18	0	18	0	0	0	0	0	0	0	0	0
MONTAGUE	54	0	1	0	0	0	0	0	0	3	0	50
MONTGOMERY	136	3	0	0	0	125	0	0	5	3	0	0
MOORE	15	0	0	0	0	0	0	0	0	14	0	1
MORRIS	33	0	0	0	0	2	0	30	0	1	0	0
MOTLEY	3	0	0	0	0	0	0	0	0	3	0	0
NACOGDOCHES	82	0	0	0	0	82	0	0	0	0	0	0
NAVARRO	89	3	0	0	0	2	1	83	0	0	0	0
NEWTON	19	0	0	0	0	19	0	0	0	0	0	0
NOLAN	31	0	29	0	0	1	0	0	0	1	0	0
NUECES	195	7	0	2	0	4	181	1	0	0	0	0
OCHILTREE	35	1	0	0	1	0	0	0	0	29	0	4
OLDHAM	1	0	0	0	0	0	0	0	0	1	0	0
ORANGE	86	1	0	1	0	82	0	0	0	2	0	0
PALO PINTO	74	0	0	0	0	3	0	0	0	0	0	71
PANOLA	28	0	0	0	0	28	0	0	0	0	0	0
PARKER	39	1	0	0	0	1	0	0	0	1	0	36
PARMER	7	0	0	0	0	0	0	0	0	6	0	1

DIRECT ADMISSIONS
TEXAS STATE MENTAL HOSPITALS
DURING THE PERIOD FROM
09/01/79 TO 08/31/80

COUNTY OF RESIDENCE BY FACILITY

COUNTY OF RESIDENCE	TOTAL	AUSTIN	BIG SPRING	KERR- VILLE	RIO GR. MH	RUSK	SAN ANTONIO	TERRELL	TRIMS	VERNON	MACO CENTER	WICHITA FALLS
TERRY	22	0	22	0	0	0	0	0	0	0	0	0
THROCKMORTON	7	0	0	0	0	0	0	0	0	7	0	0
TITUS	34	0	0	0	0	2	0	32	0	0	0	0
TOM GREEN	211	5	190	3	0	6	2	1	0	3	1	0
TRAVIS	1220	1165	1	3	0	22	16	0	1	6	5	1
TRINITY	24	0	0	0	0	23	0	0	1	0	0	0
TYLER	22	0	0	0	0	21	0	0	0	0	1	0
UPSHUR	35	0	0	0	0	3	0	30	0	2	0	0
UPTON	4	0	4	0	0	0	0	0	0	0	0	0
UVALDE	37	0	0	1	0	1	35	0	0	0	0	0
VAL VERDE	50	0	0	0	0	0	48	0	0	2	0	0
VAN ZANDT	80	1	0	0	0	4	1	72	0	1	1	0
VICTORIA	60	2	0	1	0	2	53	0	0	1	1	0
WALKER	37	0	0	0	0	36	1	0	0	0	0	0
WALLER	16	14	0	0	0	1	0	0	0	0	0	1
WARD	51	0	46	1	0	1	1	0	0	1	0	1
WASHINGTON	18	16	0	0	0	1	0	1	0	0	0	0
WEBB	128	1	0	0	118	2	7	0	0	0	0	0
WHARTON	40	2	0	0	0	0	38	0	0	0	0	0
WHEELER	17	0	0	0	0	0	0	0	0	17	0	0
WICHITA	580	3	0	0	0	5	1	0	0	3	1	567
WILBARGER	91	0	0	0	0	1	0	0	0	85	0	5
WILLACY	8	0	0	0	8	0	0	0	0	0	0	0
WILLIAMSON	135	131	0	0	0	2	1	0	0	0	1	0
WILSON	28	0	0	0	0	0	28	0	0	0	0	0
WINKLER	31	0	29	0	0	0	0	0	0	1	0	1
WISE	38	1	0	0	0	1	0	0	0	0	0	36
WOOD	67	0	0	0	0	1	0	64	0	1	1	0
YOAKUM	7	0	7	0	0	0	0	0	0	0	0	0
YOUNG	64	0	3	0	0	0	0	0	0	56	0	5
ZAPATA	13	1	0	0	12	0	0	0	0	0	0	0
ZAVALA	27	0	0	0	0	0	27	0	0	0	0	0
TEXAS COUNTY UNKNOWN	153	110	0	1	2	34	5	1	0	0	0	0
OUT OF STATE	437	140	0	13	12	48	129	64	0	0	0	31
NOT REPORTED	0	0	0	0	0	0	0	0	0	0	0	0
TOTAL	20070	4043	1924	301	745	2958	3308	2784	726	1236	57	1988

DISCHARGES
TEXAS STATE MENTAL HOSPITALS
DURING THE PERIOD FROM
09/01/79 TO 08/31/80

SEX AND ETHNICITY BY FACILITY

	TOTAL	AUSTIN	BIG SPRING	KERR- VILLE	RIO GR. MH	RUSK	SAN ANTONIO	TERRELL	TRIMS	VERNON	WACO CENTER	WICHITA FALLS
SEX												
MALE	13046	2656	1259	177	526	2126	2209	1618	312	857	5	1301
FEMALE	6678	1431	645	100	219	787	1032	1073	417	331	7	636
TOTAL	19724	4087	1904	277	745	2913	3241	2691	729	1188	12	1937
ETHNICITY												
WHITE	13174	2647	1374	242	204	1932	1725	1920	474	986	7	1663
SPANISH SURNAME	2953	433	366	28	521	133	1146	84	50	129	2	61
BLACK	3484	976	155	7	14	844	353	675	185	65	3	207
OTHER	113	31	9	0	6	4	17	12	20	8	0	6
TOTAL	19724	4087	1904	277	745	2913	3241	2691	729	1188	12	1937

DISCHARGES
TEXAS STATE MENTAL HOSPITALS
DURING THE PERIOD FROM
09/01/79 TO 08/31/80

AGE BY FACILITY

AGE	TOTAL	AUSTIN	BIG SPRING	KERR- VILLE	RIO GR. MH	RUSK	SAN ANTONIO	TERRELL	TRIMS	VERNON	WACO CENTER	WICHITA FALLS
1 OR LESS	0	0	0	0	0	0	0	0	0	0	0	0
2	0	0	0	0	0	0	0	0	0	0	0	0
3	2	1	0	0	0	1	0	0	0	0	0	0
4	0	0	0	0	0	0	0	0	0	0	0	0
5	0	0	0	0	0	0	0	0	0	0	0	0
6	6	2	0	0	0	0	1	1	0	0	0	2
7	9	5	0	0	0	2	0	1	0	0	0	1
8	8	4	0	0	0	0	0	1	0	0	0	3
9	14	6	0	0	0	2	0	4	0	0	0	2
10	15	4	0	0	0	3	0	1	0	0	0	7
11	22	7	0	0	0	2	1	3	0	0	0	9
12	45	17	1	0	0	6	3	5	0	0	1	12
13	86	17	9	0	1	10	11	17	2	6	1	12
14	150	26	10	0	2	21	31	10	2	26	4	18
15	202	22	9	1	6	18	30	34	4	53	3	22
16	326	35	28	3	8	37	39	50	7	89	3	27
17	279	43	25	0	6	36	36	20	7	73	0	33
18	326	63	25	3	16	50	47	38	13	50	0	21
19	437	91	32	2	28	59	63	56	16	55	0	35
20	508	97	32	7	21	93	62	75	27	52	0	42
21	588	146	37	7	17	88	83	84	31	51	0	44
22	642	142	55	6	35	85	94	99	43	26	0	57
23	611	146	67	6	19	88	93	87	25	25	0	55
24	607	125	65	7	16	104	99	90	31	21	0	49
25	618	137	57	4	28	105	100	91	27	19	0	50
26	628	158	41	5	32	83	93	102	29	18	0	67
27	639	169	54	10	27	88	92	84	36	21	0	58
28	627	150	60	11	23	84	112	85	31	20	0	51
29	577	146	48	6	26	76	96	82	32	13	0	52
30	521	133	38	4	17	89	77	80	19	17	0	47
31	488	111	38	3	22	74	80	66	30	19	0	45
32	466	122	33	2	27	81	68	67	23	15	0	28
33	420	99	39	4	20	57	80	56	17	18	0	30
34	412	92	53	3	13	55	66	53	13	23	0	41
35	368	73	41	4	18	49	69	55	11	19	0	29
36	422	88	44	7	19	55	78	65	14	15	0	37
37	431	80	46	4	16	64	81	55	19	22	0	44
38	407	71	46	8	18	73	63	55	5	16	0	52
39	380	83	41	0	25	57	67	46	11	14	0	36
40	344	76	38	3	13	39	67	39	8	23	0	38

DISCHARGES
TEXAS STATE MENTAL HOSPITALS
DURING THE PERIOD FROM
09/01/79 TO 08/31/80

AGE BY FACILITY

AGE	TOTAL	AUSTIN	BIG SPRING	KERR- VILLE	RIO GR. MH	RUSK	SAN ANTONIO	TERRELL	TRIMS	VERNON	MACO CENTER	WICHITA FALLS
41	341	70	41	3	14	52	56	50	9	17	0	29
42	350	78	44	2	7	49	55	59	6	15	0	35
43	301	68	28	5	14	49	50	46	3	9	0	29
44	314	62	43	7	7	51	48	39	7	9	0	41
45	360	68	30	7	9	62	68	35	12	27	0	42
46	317	56	39	3	11	57	44	41	6	19	0	41
47	283	51	29	5	21	45	45	32	7	14	0	34
48	316	81	30	6	4	39	52	40	7	19	0	38
49	302	64	33	4	6	45	59	41	3	14	0	33
50	306	53	49	3	8	39	41	52	8	16	0	37
51	297	60	30	7	10	38	60	41	4	19	0	28
52	247	38	35	3	7	47	46	30	1	14	0	26
53	220	39	23	0	7	38	39	23	4	13	0	34
54	242	58	23	7	9	25	49	29	1	17	0	24
55	253	39	30	3	12	33	43	35	4	21	0	33
56	238	38	27	0	4	35	56	32	3	15	0	28
57	181	39	21	5	5	20	29	18	7	6	0	31
58	195	25	26	3	9	32	44	19	5	6	0	26
59	157	27	15	5	6	30	21	23	3	6	0	21
60	175	33	18	4	4	40	35	21	1	8	0	11
61	177	37	18	7	9	19	41	9	6	11	0	20
62	148	20	17	5	6	29	27	15	5	8	0	16
63	150	30	13	4	5	23	33	21	5	5	0	11
64	137	15	20	2	6	22	28	17	6	5	0	16
65	110	20	13	3	5	22	18	16	1	5	0	7
66	97	13	18	5	2	10	14	12	9	5	0	9
67	103	16	6	5	1	13	14	23	9	5	0	11
68	114	13	16	3	3	24	19	16	4	8	0	8
69	87	13	8	2	2	15	17	12	2	3	0	13
70	76	8	11	4	4	9	9	11	4	6	0	10
71	55	10	2	2	0	8	10	12	5	4	0	2
72	59	2	10	2	7	6	15	4	4	3	0	6
73	55	10	4	3	0	9	10	10	1	4	0	4
74	40	6	4	2	0	5	6	8	4	3	0	2
75 & OVER	290	40	18	26	2	39	58	42	30	10	0	25
TOTAL	19724	4087	1904	277	745	2913	3241	2691	729	1188	12	1937

DISCHARGES
TEXAS STATE MENTAL HOSPITALS
DURING THE PERIOD FROM
09/01/79 TO 08/31/80

TYPE OF COMMITMENT BY FACILITY

TYPE OF COMMITMENT	TOTAL	AUSTIN	BIG SPRING	KERR- VILLE	RIO GR. MH	RUSK	SAN ANTONIO	TERRELL	TRIMS	VERNON	WACO CENTER	WICHITA FALLS
VOLUNTARY												
MENTAL ILLNESS	5926	1272	779	48	248	335	932	896	530	91	2	793
ALCOHOLISM	3017	822	378	52	105	104	505	408	6	112	0	525
NARCOTIC	922	174	3	3	49	1	133	99	102	358	0	0
M.R.	3	0	0	0	0	1	0	0	2	0	0	0
DIAG & EVAL	219	7	1	0	0	164	37	3	0	0	0	7
ADMINISTRATIVE	66	1	0	0	0	64	0	1	0	0	0	0
OTHER	51	1	2	0	13	11	15	5	1	3	0	0
MR CRISIS INTERVEN.	1	0	0	0	0	1	0	0	0	0	0	0
TOTAL	10205	2277	1163	103	415	681	1622	1412	641	564	2	1325
PERCENT	51.74	55.71	61.08	37.18	55.70	23.38	50.05	52.47	87.93	47.47	16.67	68.40
INVOLUNTARY												
EMERGENCY	245	56	17	6	74	54	8	22	0	0	0	8
OPC	1265	310	37	35	121	218	329	100	20	30	1	64
TEMPORARY	5268	1264	395	40	118	826	915	1019	68	247	9	367
CRIMINAL COURT	357	5	4	0	0	339	4	0	0	0	0	5
INDEFINITE	431	45	21	24	9	171	29	46	0	46	0	40
IMPORTATION	2	0	1	0	0	1	0	0	0	0	0	0
ALCOHOLIC	1772	112	259	68	8	565	325	83	0	228	0	124
NARCOTIC	143	18	6	1	0	29	9	8	0	68	0	4
M.R.	36	0	1	0	0	29	0	1	0	5	0	0
TOTAL	9519	1810	741	174	330	2232	1619	1279	88	624	10	612
PERCENT	48.26	44.29	38.92	62.82	44.30	76.62	49.95	47.53	12.07	52.53	83.33	31.60
GRAND TOTAL												
PERCENT	100.00	20.72	9.65	1.40	3.78	14.77	16.43	13.64	3.70	6.02	0.06	9.82

DISCHARGES
TEXAS STATE MENTAL HOSPITALS
DURING THE PERIOD FROM
09/01/79 TO 08/31/80

AGE AND NET LENGTH OF STAY BY FACILITY

AGE GROUP AND LOS	TOTAL	AUSTIN	BIG SPRING	KERR- VILLE	RIO GR. MH	RUSK	SAN ANTONIO	TERRELL	TRIMS	VERNON	WACO CENTER	WICHITA FALLS
CHILDREN (0-12)												
30 DAYS OR LESS	12	7	0	0	0	1	4	0	0	0	0	0
31 - 90 DAYS	28	14	1	0	0	4	1	2	0	0	0	6
91 - 365 DAYS	70	22	0	0	0	10	0	8	0	0	1	29
1 - 5 YEARS	11	3	0	0	0	1	0	6	0	0	0	1
OVER 5 YEARS	0	0	0	0	0	0	0	0	0	0	0	0
TOTAL	121	46	1	0	0	16	5	16	0	0	1	36
ADOLESCENTS (13-17)												
30 DAYS OR LESS	310	57	33	4	20	34	49	38	17	22	1	35
31 - 90 DAYS	339	49	38	0	3	28	58	42	4	58	4	55
91 - 365 DAYS	371	33	10	0	0	48	39	45	1	167	6	22
1 - 5 YEARS	20	1	0	0	0	12	1	6	0	0	0	0
OVER 5 YEARS	3	3	0	0	0	0	0	0	0	0	0	0
TOTAL	1043	143	81	4	23	122	147	131	22	247	11	112
ADULTS (18-64)												
30 DAYS OR LESS	8879	2092	893	109	613	896	1650	888	514	290	0	934
31 - 90 DAYS	6407	1314	654	71	79	1114	977	1168	117	384	0	529
91 - 365 DAYS	1829	280	126	30	4	518	218	269	3	192	0	189
1 - 5 YEARS	302	57	35	4	0	75	49	38	0	13	0	31
OVER 5 YEARS	57	4	4	2	0	12	5	15	0	6	0	9
TOTAL	17474	3747	1712	216	696	2615	2899	2378	634	885	0	1692
SENIORS (65 & OVER)												
30 DAYS OR LESS	381	73	41	11	25	38	68	32	44	25	0	24
31 - 90 DAYS	409	47	53	18	1	73	77	54	27	22	0	37
91 - 365 DAYS	214	24	14	8	0	37	40	64	2	8	0	17
1 - 5 YEARS	55	7	2	10	0	10	4	16	0	0	0	6
OVER 5 YEARS	27	0	0	10	0	2	1	0	0	1	0	13
TOTAL	1086	151	110	57	26	160	190	166	73	56	0	97
GRAND TOTAL	19724	4087	1904	277	745	2913	3241	2691	729	1188	12	1937

DISCHARGES
TEXAS STATE MENTAL HOSPITALS
DURING THE PERIOD FROM
09/01/79 TO 08/31/80

PRIMARY PSYCHIATRIC DIAGNOSIS BY LENGTH OF STAY

DIAGNOSIS	TOTAL	30 DAYS OR LESS	31 - 90 DAYS	91 - 365 DAYS	1 - 5 YEARS	OVER 5 YEARS
SCHIZOPHRENIA	6879	2600	2846	1220	175	38
OTHER FUNCTIONAL PSYCHOSES	1350	586	556	190	17	1
PSYCHOTIC O.B.S.	616	167	215	160	55	19
NON-PSYCHOTIC O.B.S.	579	206	192	111	51	19
NEUROSES	1002	655	263	83	1	0
ALCOHOLISM	5465	3158	2211	79	16	1
DRUG ABUSE	1607	878	377	349	3	0
PERS. TRANS, BEHAV. ETC.	1549	897	410	216	26	0
MENTAL RETARDATION	282	118	76	40	39	9
NONE	175	150	19	6	0	0
NOT REPORTED	220	167	18	30	5	0
TOTAL	19724	9582	7183	2484	388	87

DISCHARGES
TEXAS STATE MENTAL HOSPITALS
DURING THE PERIOD FROM
09/01/79 TO 08/31/80

PRIMARY PSYCHIATRIC DIAGNOSIS BY FACILITY

DIAGNOSIS	TOTAL	AUSTIN	BIG SPRING	KERR- VILLE	RIO GR. MH	RUSK	SAN ANTONIO	TERRELL	TRIMS	VERNON	WACO CENTER	WICHITA FALLS
SCHIZOPHRENIA	6879	1814	553	46	345	1046	926	1161	282	155	0	551
OTHER FUNCTIONAL PSYCHOSES	1350	195	134	12	37	219	262	211	81	42	0	157
PSYCHOTIC O.B.S.	616	77	40	16	25	116	58	113	55	25	0	91
NON-PSYCHOTIC O.B.S.	579	154	63	16	24	96	118	33	0	20	0	55
NEUROSES	1002	131	100	7	33	142	104	227	127	49	1	81
ALCOHOLISM	5465	1067	699	133	131	698	1075	574	11	356	0	721
DRUG ABUSE	1607	296	68	11	62	166	238	164	100	448	0	54
PERS, TRANS, BEHAV, ETC.	1549	263	213	24	55	248	273	171	58	39	11	194
MENTAL RETARDATION	282	40	15	3	16	45	74	34	10	16	0	29
NONE	175	27	5	6	3	89	32	2	2	6	0	3
NOT REPORTED	220	23	14	3	14	48	81	1	3	32	0	1
TOTAL	19724	4087	1904	277	745	2913	3241	2691	729	1188	12	1937

DISCHARGES
TEXAS STATE MENTAL HOSPITALS
DURING THE PERIOD FROM
09/01/79 TO 08/31/80

PRIMARY DIAGNOSIS OF ALCOHOLISM AND DRUG ABUSE BY FACILITY

	TOTAL	AUSTIN	BIG SPRING	KERR- VILLE	RIO GR. MH	RUSK	SAN ANTONIO	TERRELL	TRIMS	VERNON	WACO CENTER	WICHITA FALLS
ALCOHOLISM EPISODIC EXCESSIVE DRINKING	102	10	15	5	0	35	5	8	1	18	0	5
HABITUAL EXCESSIVE DRINKING	378	21	25	61	2	165	29	32	1	25	0	17
ALCOHOL ADDICTION	4599	988	635	61	94	361	985	497	0	296	0	682
ALCOHOLIC PSYCHOSIS	217	43	10	4	29	36	39	32	4	5	0	15
NON-PSYCHOTIC D.B.S. WITH ALCOHOL	59	3	6	0	1	33	13	1	0	2	0	0
OTHER, UNSPECIFIED	110	2	8	2	5	68	4	4	5	10	0	2
TOTAL	5465	1067	699	133	131	698	1075	574	11	356	0	721
PERCENT OF DIRECT DISCHARGES	27.71	26.11	36.71	48.01	17.58	23.96	33.17	21.33	1.51	29.97	0.00	37.22
DRUG DEPENDENCE HARD NARCOTICS	228	37	13	4	18	5	86	3	53	9	0	0
BARBITURATES, MINOR TRANQUILIZERS, ETC.	73	11	7	3	15	13	7	12	2	3	0	0
AMPHETAMINES AND OTHER STIMULANTS	147	52	11	3	1	18	31	15	0	13	0	3
HALLUCINOGENS	21	2	0	0	6	4	7	1	0	1	0	0
HASHISH, MARIJUANA	80	5	7	0	8	6	3	4	0	47	0	0
PSYCHOTIC D.B.S. WITH DRUG INTOX	182	55	1	0	7	78	14	13	1	1	0	12
NON-PSYCHOTIC D.B.S. WITH DRUG INTOX	27	7	3	0	1	7	3	5	0	1	0	0
OTHER, UNSPECIFIED	849	127	26	1	6	35	87	111	44	373	0	39
TOTAL	1607	296	68	11	62	166	238	164	100	448	0	54
PERCENT OF DIRECT DISCHARGES	8.15	7.24	3.57	3.97	8.32	5.70	7.34	6.09	13.72	37.71	0.00	2.79

DISCHARGES
TEXAS STATE MENTAL HOSPITALS
DURING THE PERIOD FROM
09/01/79 TO 08/31/80

CHILDREN AND ADOLESCENTS - DIAGNOSTIC GROUP BY FACILITY

DIAGNOSTIC GROUP	TOTAL	AUSTIN	BIG SPRING	KERR- VILLE	RIO GR. MH	RUSK	SAN ANTONIO	TERRELL	TRIMS	VERNON	WACO CENTER	WICHITA FALLS
CHILDREN (0-12)												
MENTAL ILLNESS	109	40	0	0	0	16	1	15	0	0	1	36
ALCOHOLISM	0	0	0	0	0	0	0	0	0	0	0	0
DRUG ABUSE	3	1	1	0	0	0	0	1	0	0	0	0
MENTAL RETARDATION	1	1	0	0	0	0	0	0	0	0	0	0
NOT REPORTED	8	4	0	0	0	0	4	0	0	0	0	0
TOTAL	121	46	1	0	0	16	5	16	0	0	1	36
ADOLESCENTS (13-17)												
MENTAL ILLNESS	652	112	63	4	16	78	124	121	17	3	11	103
ALCOHOLISM	12	4	2	0	0	1	3	1	0	0	0	1
DRUG ABUSE	295	15	8	0	5	4	11	2	3	242	0	5
MENTAL RETARDATION	32	1	8	0	1	5	5	7	2	0	0	3
NOT REPORTED	52	11	0	0	1	34	4	0	0	2	0	0
TOTAL	1043	143	81	4	23	122	147	131	22	247	11	112
GRAND TOTAL	1164	189	82	4	23	138	152	147	22	247	12	148

DISCHARGES
TEXAS STATE MENTAL HOSPITALS
DURING THE PERIOD FROM
09/01/79 TO 08/31/80

REFERRAL AT DISCHARGE BY FACILITY

REFERRED TO	TOTAL	AUSTIN	BIG SPRING	KERR- VILLE	RIO GR. MH	RUSK	SAN ANTONIO	TERRELL	TRIMS	VERNON	WACO CENTER	WICHITA FALLS
SELF, FAMILY, FRIEND HOSPITAL	1400	113	0	122	0	454	394	16	0	51	1	249
OUTREACH COMMUNITY MHR CENTER	3545	351	400	115	315	445	555	378	474	257	0	255
INDEPENDENT LIVING HALFWAY HOUSE SHELTERED WORKSHOP	7027	1916	784	0	104	1140	893	1037	55	316	1	781
FOSTER HOME	51	0	0	0	0	0	8	0	0	43	0	0
STATE/COUNTY/ SOCIAL AGENCY	755	160	119	11	3	24	141	86	0	28	0	183
MH PROFESSIONAL/NON- PSYCH. PHYSICIAN	19	1	17	0	0	0	0	1	0	0	0	0
NURSING HOME	7	0	0	1	0	0	3	3	0	0	0	0
TDMHR INST	1628	141	31	0	1	1	568	178	0	412	3	293
OTHER MHR INST/ MEDICAL FACILITY	217	45	3	0	0	0	65	73	5	0	0	26
COURT, LAW ENF. AGENCY	328	52	30	24	2	6	56	86	1	16	0	55
OTHER CONTACT SOURCE	284	28	2	0	6	218	9	7	5	2	0	7
NO REFERRAL	385	91	17	3	19	19	123	60	10	7	0	36
NOT REPORTED	665	39	13	1	0	526	36	24	0	1	0	25
	334	44	27	0	149	25	12	47	2	0	1	27
	2349	1085	382	0	0	2	34	668	177	1	0	0
	730	21	79	0	146	53	344	27	0	54	6	0
TOTAL	19724	4087	1904	277	745	2913	3241	2691	729	1188	12	1937

DISCHARGES
TEXAS STATE MENTAL HOSPITALS
DURING THE PERIOD FROM
09/01/79 TO 08/31/80

COUNTY OF DESTINATION BY FACILITY

COUNTY	TOTAL	AUSTIN	BIG SPRING	KERR-VILLE	RIO GR. MH	RUSK	SAN ANTONIO	TERRELL	TRIMS	VERNON	MACO CENTER	WICHITA FALLS
ANDERSON	96	0	0	0	0	94	0	0	0	2	0	0
ANDREWS	31	0	29	0	0	1	1	0	0	0	0	0
ANGELINA	133	2	1	0	0	126	0	0	0	4	0	0
ARANSAS	23	1	0	0	0	0	21	0	0	1	0	0
ARCHER	22	1	0	0	0	0	0	0	0	0	0	21
ARMSTRONG	3	0	0	0	0	0	2	0	0	1	0	0
ATASCOSA	44	1	0	0	0	0	43	0	0	0	0	0
AUSTIN	18	15	0	0	0	3	0	0	0	0	0	0
BAILEY	7	0	1	0	0	0	1	0	0	5	0	0
BANDERA	11	0	0	6	0	0	5	0	0	0	0	0
BASTROP	48	46	0	0	0	0	1	0	0	1	0	0
BAYLOR	22	0	0	0	0	0	0	0	0	20	0	2
BEE	31	1	0	1	1	0	28	0	0	0	0	0
BELL	204	135	4	2	0	21	2	1	0	38	0	1
BEXAR	2010	40	4	8	0	65	1879	5	0	4	2	3
BLANCO	5	4	0	1	0	0	0	0	0	0	0	0
BORDEN	0	0	0	0	0	0	0	0	0	0	0	0
BOSQUE	6	4	0	0	0	1	0	1	0	0	0	0
BOWIE	39	1	1	1	0	6	1	28	0	0	0	1
BRAZORIA	92	83	0	0	0	5	2	0	2	0	0	0
BRAZOS	87	82	0	0	0	3	0	0	0	2	0	0
BREWSTER	13	0	12	0	0	0	0	0	0	1	0	0
BRISCOE	4	0	0	0	0	0	0	0	0	4	0	0
BROOKS	7	0	0	0	6	1	0	0	0	0	0	0
BROWN	72	3	6	0	0	1	2	0	0	11	0	49
BURLESON	15	12	0	0	0	1	0	0	0	1	0	1
BURNET	24	21	1	1	0	1	0	0	0	0	0	0
CALDWELL	33	29	0	0	0	1	2	0	0	1	0	0
CALHOUN	23	0	0	0	0	0	23	0	0	0	0	0
CALLAHAN	13	0	2	0	0	0	0	0	0	2	0	9
CAMERON	311	1	0	0	286	14	8	0	1	1	0	0
CAMP	14	0	0	0	0	0	0	12	0	2	0	0
CARSON	6	1	0	0	0	1	0	0	0	4	0	0
CASS	38	1	0	0	0	1	0	34	0	2	0	0
CASTRO	3	0	0	0	0	0	0	0	0	3	0	0
CHAMBERS	14	0	0	0	0	13	0	1	0	0	0	0
CHEROKEE	156	3	0	0	0	150	1	2	0	0	0	0

DISCHARGES
TEXAS STATE MENTAL HOSPITALS
DURING THE PERIOD FROM
09/01/79 TO 08/31/80

COUNTY OF DESTINATION BY FACILITY

COUNTY	TOTAL	AUSTIN	BIG SPRING	KERR- VILLE	RIO GR. MH	RUSK	SAN ANTONIO	TERRELL	TRIMS	VERNON	MACO CENTER	WICHITA FALLS
CHILDRESS	28	0	1	0	0	0	0	0	0	27	0	0
CLAY	19	0	0	0	0	0	0	0	0	0	0	19
COCHRAN	4	0	4	0	0	0	0	0	0	0	0	0
COKE	2	0	2	0	0	0	0	0	0	0	0	0
COLEMAN	11	0	1	0	0	0	2	0	0	0	0	8
COLLIN	119	0	0	0	0	2	0	8	0	10	0	99
COLLINGSWORTH	12	0	0	0	0	0	1	0	0	11	0	0
COLORADO	45	2	0	0	0	0	43	0	0	0	0	0
COMAL	50	2	0	0	0	1	47	0	0	0	0	0
COMANCHE	17	0	0	0	0	0	2	0	0	2	0	13
CONCHO	2	0	1	0	0	0	0	0	0	1	0	0
COOKE	66	1	0	0	0	1	0	1	0	5	0	58
CORYELL	32	26	1	0	0	2	1	1	0	1	0	0
COTTLE	20	0	0	0	0	0	0	1	0	17	0	2
CRANE	12	0	11	0	0	1	0	0	0	0	0	0
CROCKETT	6	0	4	0	0	1	0	0	0	0	0	1
CROSBY	4	0	3	0	0	0	0	0	0	1	0	0
CULBERSON	2	0	2	0	0	0	0	0	0	0	0	0
DALLAM	4	0	0	0	0	0	0	0	0	4	0	0
DALLAS	1861	28	7	0	1	107	10	1606	0	73	0	29
DAWSON	24	0	19	0	0	0	0	1	0	4	0	0
DEAF SMITH	22	0	0	0	0	2	0	0	0	20	0	0
DELTA	5	0	0	0	0	2	0	3	0	0	0	0
DENTON	195	1	0	0	0	3	1	12	0	9	0	169
DEWITT	38	1	0	0	0	1	36	0	0	0	0	0
DICKENS	4	0	0	0	0	0	0	0	0	4	0	0
DIMMIT	21	0	0	0	0	0	21	0	0	0	0	0
DONLEY	13	0	0	0	0	0	1	0	0	12	0	0
DUVAL	12	1	0	0	9	0	2	0	0	0	0	0
EASTLAND	33	1	3	0	0	0	0	0	0	0	0	29
ECTOR	126	5	108	0	0	2	0	2	0	8	0	1
EDWARDS	0	0	0	0	0	0	0	0	0	0	0	0
ELLIS	56	1	0	0	0	0	1	53	0	0	1	0
EL PASO	150	6	135	1	0	6	0	0	0	2	0	0
ERATH	29	1	0	0	0	3	0	3	0	0	0	22
FALLS	15	13	0	0	0	1	1	0	0	0	0	0
FANNIN	44	0	0	0	0	1	0	39	0	2	0	2

DISCHARGES
TEXAS STATE MENTAL HOSPITALS
DURING THE PERIOD FROM
09/01/79 TO 08/31/80

COUNTY OF DESTINATION BY FACILITY

COUNTY	TOTAL	AUSTIN	BIG SPRING	KERR-VILLE	RIO GR. MH	RUSK	SAN ANTONIO	TERRELL	TRIMS	VERNON	WACO CENTER	WICHITA FALLS
FAYETTE	16	13	0	0	0	1	0	1	1	0	0	0
FISHER	6	0	5	0	0	0	0	0	0	1	0	0
FLOYD	7	0	0	0	0	0	0	0	0	6	0	1
FOARD	9	0	0	0	0	0	0	0	0	8	0	1
FORT BEND	63	46	0	0	0	4	0	0	3	10	0	0
FRANKLIN	17	0	0	0	0	3	1	13	0	0	0	0
FREESTONE	23	0	0	0	0	23	0	0	0	0	0	0
FRIO	15	1	0	0	0	0	13	0	0	1	0	0
GAINES	17	1	16	0	0	0	0	0	0	0	0	0
GALVESTON	55	41	0	1	1	5	1	0	2	4	0	0
GARZA	12	0	12	0	0	0	0	0	0	0	0	0
GILLESPIE	27	0	0	21	0	0	6	0	0	0	0	0
GLASSCOCK	1	0	1	0	0	0	0	0	0	0	0	0
GOLIAD	2	0	0	0	0	0	2	0	0	0	0	0
GONZALES	35	1	0	1	1	1	30	1	0	0	0	0
GRAY	39	0	0	1	0	0	1	1	0	32	0	4
GRAYSON	159	2	3	0	0	10	1	4	0	7	0	132
GREGG	177	2	0	0	0	161	0	9	0	4	0	1
GRIMES	17	15	0	0	0	2	0	0	0	0	0	0
GUADALUPE	61	2	0	0	1	2	56	0	0	0	0	0
HALE	46	1	4	0	0	0	0	0	0	40	0	1
HALL	13	0	0	0	0	0	0	0	0	13	0	0
HAMILTON	14	11	0	0	0	2	0	0	0	1	0	0
HANSFORD	6	0	0	0	0	0	1	0	0	5	0	0
HARDEMAN	17	0	0	0	0	0	0	0	0	17	0	0
HARDIN	74	1	0	0	0	72	0	0	0	1	0	0
HARRIS	2175	1247	7	3	3	123	44	6	713	24	3	2
HARRISON	47	2	0	0	0	43	0	1	0	0	0	1
HARTLEY	0	0	0	0	0	0	0	0	0	0	0	0
HASKELL	18	0	0	0	0	0	0	0	0	17	0	1
HAYS	68	66	0	0	0	1	0	0	0	1	0	0
HEMPHILL	9	0	0	0	0	1	0	0	0	8	0	0
HENDERSON	81	2	0	0	0	70	1	7	0	1	0	0
HIDALGO	143	2	1	3	122	2	6	0	0	7	0	0
HILL	10	6	0	0	0	0	0	3	0	0	0	1
HOCKLEY	26	1	23	0	0	1	0	0	0	0	0	1
HOOD	14	1	0	0	0	1	0	1	0	0	0	11

DISCHARGES
TEXAS STATE MENTAL HOSPITALS
DURING THE PERIOD FROM
09/01/79 TO 08/31/80

COUNTY OF DESTINATION BY FACILITY

COUNTY	TOTAL	AUSTIN	BIG SPRING	KERR- VILLE	RIO GR. MH	RUSK	SAN ANTONIO	TERRELL	TRIMS	VERNON	WACO CENTER	WICHITA FALLS
HOPKINS	41	0	0	0	0	5	0	35	0	1	0	0
HOUSTON	30	2	0	0	2	23	2	0	0	0	0	1
HOWARD	319	1	290	0	0	25	0	0	0	1	0	2
HUDSPETH	6	0	5	0	0	0	0	0	0	1	0	0
HUNT	114	0	1	0	0	0	0	100	0	11	2	0
HUTCHINSON	27	0	0	0	0	0	0	0	0	26	0	1
IRION	1	0	0	0	0	0	0	0	0	0	0	1
JACK	21	0	0	0	0	0	0	5	0	1	0	15
JACKSON	17	0	0	0	0	0	17	0	0	0	0	0
JASPER	38	1	0	0	0	37	0	0	0	0	0	0
JEFF DAVIS	0	0	0	0	0	0	0	0	0	0	0	0
JEFFERSON	349	5	0	0	1	333	0	1	1	8	0	0
JIM HOGG	8	0	0	0	8	0	0	0	0	0	0	0
JIM WELLS	51	2	0	0	44	1	4	0	0	0	0	0
JOHNSON	48	33	0	0	0	11	1	1	0	1	0	1
JONES	36	1	32	0	0	0	0	0	0	2	0	1
KARNES	19	1	1	0	0	0	17	0	0	0	0	0
KAUFMAN	197	0	0	0	0	44	0	152	0	0	0	1
KENDALL	32	2	0	9	11	0	10	0	0	0	0	0
KENEDY	0	0	0	0	0	0	0	0	0	0	0	0
KENT	2	0	2	0	0	0	0	0	0	0	0	0
KERR	130	3	0	115	0	6	6	0	0	0	0	0
KIMBLE	13	0	3	8	0	2	0	0	0	0	0	0
KING	0	0	0	0	0	0	0	0	0	0	0	0
KINNEY	5	0	1	0	0	0	3	0	0	0	0	1
KLEBERG	55	1	0	0	49	3	2	0	0	0	0	0
KNOX	12	0	1	0	0	0	0	0	0	11	0	0
LAMAR	81	0	0	0	0	2	0	68	0	10	0	1
LAMB	13	0	4	0	0	0	0	0	0	8	0	1
LAMPASAS	25	22	0	0	0	0	0	0	0	3	0	0
LASALLE	12	0	0	0	0	0	12	0	0	0	0	0
LAVACA	19	1	0	0	0	0	18	0	0	0	0	0
LEE	15	12	0	0	0	0	1	0	0	1	1	0
LEON	14	0	0	0	0	13	0	1	0	0	0	0
LIBERTY	71	0	0	0	0	71	0	0	0	0	0	0
LIMESTONE	19	14	0	0	0	2	0	2	0	1	0	0
LIPSCOMB	4	0	0	0	0	0	0	0	0	4	0	0

DISCHARGES
TEXAS STATE MENTAL HOSPITALS
DURING THE PERIOD FROM
09/01/79 TO 08/31/80

COUNTY OF DESTINATION BY FACILITY

COUNTY	TOTAL	AUSTIN	BIG SPRING	KERR- VILLE	RIO GR. MH	RUSK	SAN ANTONIO	TERRELL	TRIMS	VERNON	WACO CENTER	WICHITA FALLS
LIVE OAK	7	0	0	0	0	0	7	0	0	0	0	0
LLANO	20	3	0	17	0	0	0	0	0	0	0	0
LOVING	0	0	0	0	0	0	0	0	0	0	0	0
LUBBOCK	339	7	301	0	0	7	2	1	0	13	0	8
LYNN	4	0	3	0	0	0	0	1	0	0	0	0
MCCULLOCH	5	4	0	0	0	0	0	0	0	0	0	1
MCLENNAN	203	148	1	1	0	14	4	6	0	23	2	4
MCMULLEN	0	0	0	0	0	0	0	0	0	0	0	0
MADISON	9	0	0	0	0	8	0	1	0	0	0	0
MARION	16	0	0	0	0	15	0	1	0	0	0	0
MARTIN	15	0	15	0	0	0	0	0	0	0	0	0
MASON	16	1	0	15	0	0	0	0	0	0	0	0
MATAGORDA	75	0	0	1	0	1	71	0	0	2	0	0
MAVERICK	37	0	0	0	0	0	36	1	0	0	0	0
MEDINA	55	1	0	1	0	1	51	0	0	1	0	0
MENARD	9	0	0	8	0	0	0	0	0	0	0	1
MIDLAND	82	4	70	1	0	4	0	0	0	2	1	0
MILAM	31	26	0	0	0	3	1	0	0	1	0	0
MILLS	1	1	0	0	0	0	0	0	0	0	0	0
MITCHELL	19	0	19	0	0	0	0	0	0	0	0	0
MONTAGUE	44	0	0	0	0	0	0	0	0	1	0	43
MONTGOMERY	120	7	0	0	0	107	0	0	2	3	0	1
MOORE	12	0	0	0	0	0	0	0	0	12	0	0
MORRIS	18	0	1	0	0	1	0	16	0	0	0	0
MOTLEY	6	0	1	0	0	0	0	2	0	3	0	0
NACOGDOCHES	111	0	0	0	0	109	0	1	0	0	0	1
NAVARRO	68	2	0	0	0	1	0	65	0	0	0	0
NEWTON	17	0	0	0	0	17	0	0	0	0	0	0
NOLAN	28	0	27	0	0	0	0	0	0	0	0	1
NUECES	171	7	2	1	1	3	153	3	0	0	0	1
OCHILTREE	31	1	0	0	0	0	0	0	0	28	0	2
OLDHAM	2	0	0	0	0	0	1	0	0	1	0	0
ORANGE	74	4	0	0	0	69	0	0	0	1	0	0
PALO PINTO	71	0	0	0	0	6	0	0	0	0	0	65
PANOLA	23	0	0	0	0	23	0	0	0	0	0	0
PARKER	34	1	0	0	0	0	0	0	0	1	0	32
PARMER	4	0	0	0	0	0	0	0	0	4	0	0

DISCHARGES
TEXAS STATE MENTAL HOSPITALS
DURING THE PERIOD FROM
09/01/79 TO 08/31/80

COUNTY OF DESTINATION BY FACILITY

COUNTY	TOTAL	AUSTIN	BIG SPRING	KERR- VILLE	RIO GR. MH	RUSK	SAN ANTONIO	TERRELL	TRIMS	VERNON	WACO CENTER	WICHITA FALLS
PECOS	16	0	14	0	0	0	0	0	0	2	0	0
POLK	53	0	0	0	0	53	0	0	0	0	0	0
POTTER	137	2	4	0	0	0	2	0	0	117	0	12
PRES IDIO	7	0	4	0	0	1	0	0	0	2	0	0
RAINS	6	0	0	0	0	0	0	6	0	0	0	0
RANDALL	29	3	1	0	0	0	0	0	0	25	0	0
REAGAN	11	0	10	0	0	0	0	1	0	0	0	0
REAL	9	0	0	8	0	0	1	0	0	0	0	0
RED RIVER	17	0	0	0	0	1	0	16	0	0	0	0
REEVES	31	0	28	0	0	0	2	0	0	1	0	0
REFUGIO	13	2	0	0	0	0	11	0	0	0	0	0
ROBERTS	2	0	0	0	0	0	0	0	0	2	0	0
ROBERTSON	27	26	0	0	0	1	0	0	0	0	0	0
ROCKWALL	16	0	0	0	0	0	0	15	0	1	0	0
RUNNELS	16	0	13	0	0	0	0	1	0	0	0	2
RUSK	81	0	0	1	0	80	0	0	0	0	0	0
SABINE	11	0	0	0	0	11	0	0	0	0	0	0
SAN AUGUSTINE	29	0	0	0	0	29	0	0	0	0	0	0
SAN JACINTO	12	0	0	0	0	12	0	0	0	0	0	0
SAN PATRICIO	110	2	1	0	0	1	106	0	0	0	0	0
SAN SABA	9	5	0	2	0	1	0	1	0	0	0	0
SCHLEICHER	3	0	0	3	0	0	0	0	0	0	0	0
SCURRY	31	1	29	0	0	0	0	0	0	0	0	1
SHACKELFORD	10	0	2	0	0	0	0	1	0	2	0	5
SHELBY	48	1	0	0	0	46	0	1	0	0	0	0
SHERMAN	2	0	0	0	0	0	0	1	0	1	0	0
SMITH	220	2	0	2	0	202	1	11	0	2	0	0
SOMERVELL	4	1	0	0	0	0	0	0	0	0	0	3
STARR	43	0	0	0	42	1	0	0	0	0	0	0
STEPHENS	23	0	0	0	0	2	0	0	0	1	0	20
STERLING	0	0	0	0	0	0	0	0	0	0	0	0
STONEWALL	7	0	2	0	0	0	0	0	0	5	0	0
SUTTON	12	0	2	9	0	0	1	0	0	0	0	0
SWISHER	23	0	0	0	0	0	0	0	0	23	0	0
TARRANT	480	15	7	0	1	63	4	28	1	30	0	331
TAYLOR	242	2	206	0	0	9	0	4	0	20	0	1
TERRELL	3	0	0	0	0	2	0	0	0	0	0	1

DISCHARGES
TEXAS STATE MENTAL HOSPITALS
DURING THE PERIOD FROM
09/01/79 TO 08/31/80

COUNTY OF DESTINATION BY FACILITY

COUNTY	TOTAL	AUSTIN	BIG SPRING	KERR-VILLE	RIO GR. MH	RUSK	SAN ANTONIO	TERRELL	TRIMS	VERNON	WACO CENTER	WICHITA FALLS
TERRY	19	0	18	0	0	0	1	0	0	0	0	0
THROCKMORTON	7	1	0	0	0	0	0	0	0	6	0	0
TITUS	34	0	0	0	0	2	0	32	0	0	0	0
TOM GREEN	206	4	186	1	0	5	3	3	0	2	0	2
TRAVIS	1414	1303	6	3	0	67	17	5	1	7	0	5
TRINITY	26	2	0	0	0	23	0	0	1	0	0	0
TYLER	26	1	0	0	0	21	0	3	0	0	0	1
UPSHUR	29	0	0	0	0	2	0	25	0	1	0	1
UPTON	5	0	5	0	0	0	0	0	0	0	0	0
UVALDE	33	0	0	1	0	3	29	0	0	0	0	0
VAL VERDE	40	0	1	0	0	1	37	0	0	1	0	0
VAN ZANDT	75	1	0	0	0	10	2	61	0	0	0	1
VICTORIA	62	1	0	1	0	1	58	0	0	1	0	0
WALKER	39	0	0	0	0	38	1	0	0	0	0	0
WALLER	17	13	0	0	0	3	0	0	0	0	0	1
WARD	32	0	29	1	0	0	1	0	0	1	0	0
WASHINGTON	18	15	0	0	0	3	0	0	0	0	0	0
WEBB	127	2	0	0	118	0	6	1	0	0	0	0
WHARTON	39	3	0	0	0	0	36	0	0	0	0	0
WHEELER	10	0	0	0	0	0	0	0	0	10	0	0
WICHITA	619	3	2	1	0	21	2	1	0	12	0	577
WILBARGER	128	0	0	0	0	7	0	2	0	114	0	5
WILLACY	12	0	1	0	11	0	0	0	0	0	0	0
WILLIAMSON	148	145	0	0	0	1	1	0	0	1	0	0
WILSON	25	0	0	0	0	0	25	0	0	0	0	0
WINKLER	24	0	23	0	0	0	0	0	0	1	0	0
WISE	28	1	1	0	0	1	0	0	0	0	0	25
WOOD	58	0	0	0	0	3	0	53	0	2	0	0
YOAKUM	9	0	7	0	0	0	1	0	0	0	0	1
YOUNG	63	0	0	0	0	0	0	0	0	57	0	6
ZAPATA	18	0	3	0	15	0	0	0	0	0	0	0
ZAVALA	20	0	0	0	0	0	19	1	0	0	0	0
TEXAS COUNTY UNKNOWN	54	45	0	0	1	1	7	0	0	0	0	0
OUT OF STATE	545	127	84	16	10	45	94	94	1	20	0	54
NOT REPORTED	1	0	0	0	0	0	0	0	0	1	0	0
TOTAL	19724	4087	1904	277	745	2913	3241	2691	729	1188	12	1937

RESIDENTS
TEXAS STATE MENTAL HOSPITALS
AS OF
08/31/80

SEX AND ETHNICITY BY FACILITY

	TOTAL	AUSTIN	BIG SPRING	KERR- VILLE	RIO GR. MH	RUSK	SAN ANTONIO	TERRELL	TRIMS	VERNON	WACO CENTER	MICHITA FALLS
SEX												
MALE	3248	467	216	276	21	620	453	465	19	314	26	371
FEMALE	2360	333	189	326	14	308	315	409	12	178	27	249
TOTAL	5608	800	405	602	35	928	768	874	31	492	53	620
ETHNICITY												
WHITE	3844	500	291	491	10	552	367	630	19	408	43	533
SPANISH SURNAME	723	78	79	68	24	48	322	29	0	50	6	19
BLACK	1016	217	34	40	1	321	79	209	12	33	3	67
OTHER	25	5	1	3	0	7	0	6	0	1	1	1
TOTAL	5608	800	405	602	35	928	768	874	31	492	53	620

RESIDENTS
TEXAS STATE MENTAL HOSPITALS
AS OF
08/31/80

AGE BY FACILITY

AGE	TOTAL	AUSTIN	BIG SPRING	KERR-VILLE	RIO GR. MH	RUSK	SAN ANTONIO	TERRELL	TRIMS	VERNON	MACO CENTER	WICHITA FALLS
1 OR LESS	0	0	0	0	0	0	0	0	0	0	0	0
2	0	0	0	0	0	0	0	0	0	0	0	0
3	0	0	0	0	0	0	0	0	0	0	0	0
4	1	0	0	0	0	0	0	0	0	0	0	1
5	0	0	0	0	0	0	0	0	0	0	0	0
6	3	2	0	0	0	0	0	0	0	0	0	1
7	2	1	0	0	0	0	0	1	0	0	0	0
8	6	3	0	0	0	0	0	0	0	0	0	3
9	9	2	0	0	0	1	0	3	0	0	0	3
10	10	5	0	0	0	0	0	3	0	0	1	1
11	9	0	0	0	0	1	0	2	0	0	2	4
12	17	2	0	0	0	1	1	1	0	0	10	2
13	24	3	1	0	0	2	1	4	0	1	10	2
14	38	6	1	0	0	8	2	6	2	3	9	1
15	80	12	1	0	0	11	3	7	0	28	10	8
16	87	7	5	0	0	9	2	11	1	41	8	3
17	68	9	4	0	0	11	7	6	0	23	3	5
18	64	6	2	0	2	12	5	11	0	20	0	6
19	82	14	4	0	0	16	8	12	2	17	0	9
20	100	17	8	0	0	25	11	8	1	19	0	11
21	101	17	9	1	1	21	12	13	2	12	0	13
22	109	26	8	1	1	25	15	18	0	4	0	11
23	114	38	7	0	1	21	18	15	1	2	0	11
24	93	14	14	0	1	26	11	19	0	2	0	6
25	114	18	12	3	0	36	19	13	2	3	0	8
26	125	25	14	0	3	28	22	18	2	4	0	9
27	114	23	8	2	1	25	17	15	3	6	0	14
28	101	22	5	3	0	30	17	14	1	2	0	7
29	124	25	11	3	1	28	24	19	0	3	0	10
30	114	25	8	1	4	26	9	21	2	4	0	14
31	104	16	6	1	1	26	19	22	0	4	0	9
32	112	27	8	2	0	19	21	16	0	6	0	13
33	83	17	4	1	0	20	15	18	0	0	0	8
34	92	22	5	0	1	16	12	17	1	11	0	7
35	66	11	8	0	2	11	7	14	0	3	0	10
36	93	15	15	3	1	21	20	12	0	3	0	3
37	91	21	7	0	0	16	18	17	1	3	0	8
38	92	13	12	0	1	23	15	19	1	2	0	6
39	84	14	9	3	1	16	17	9	0	8	0	7
40	83	16	6	1	2	16	9	19	0	3	0	11

RESIDENTS
TEXAS STATE MENTAL HOSPITALS
AS OF
08/31/80

AGE BY FACILITY

AGE	TOTAL	AUSTIN	BIG SPRING	KERR- VILLE	RIO GR. MH	RUSK	SAN ANTONIO	TERRELL	TRIMS	VERNON	WACO CENTER	WICHITA FALLS
41	71	10	8	0	1	11	13	13	0	5	0	10
42	76	15	15	0	1	14	10	10	0	4	0	7
43	76	15	3	2	0	13	13	14	0	7	0	9
44	77	9	9	1	0	13	16	13	0	5	0	11
45	78	13	4	2	0	15	10	15	0	8	0	11
46	73	15	6	3	0	11	12	16	0	5	0	5
47	50	3	7	1	0	8	12	8	0	5	0	6
48	61	11	4	1	1	8	8	15	0	3	0	10
49	83	14	6	4	0	8	13	25	0	5	0	8
50	92	15	6	5	0	7	24	15	0	9	0	11
51	75	9	10	7	1	11	12	9	0	6	0	10
52	96	17	12	6	0	19	13	13	1	9	0	6
53	72	7	3	4	0	11	16	13	0	7	0	11
54	77	20	8	3	0	9	14	14	0	2	0	7
55	81	8	6	8	0	15	10	16	0	11	0	7
56	81	10	8	11	1	9	12	15	0	9	0	6
57	64	6	1	6	0	13	10	14	0	6	0	8
58	85	12	6	6	2	14	17	9	0	4	0	15
59	83	11	7	9	0	13	9	23	1	4	0	6
60	96	10	4	17	1	14	16	10	1	9	0	14
61	78	9	5	20	0	6	9	12	0	10	0	7
62	89	5	4	21	0	11	12	13	0	11	0	12
63	66	2	4	15	0	9	9	9	0	9	0	9
64	80	11	4	18	1	10	11	10	0	5	0	10
65	81	5	4	18	0	15	14	11	1	3	0	10
66	92	6	6	30	0	14	6	15	1	3	0	11
67	84	3	5	25	0	8	8	20	0	4	0	11
68	84	6	9	25	0	2	7	14	1	13	0	7
69	80	6	1	27	1	12	6	9	0	10	0	8
70	88	3	3	34	0	8	11	10	0	5	0	14
71	90	3	5	38	1	5	11	10	0	8	0	9
72	65	5	2	24	0	6	5	3	0	5	0	15
73	59	1	3	19	0	7	5	6	0	8	0	10
74	36	1	1	11	0	6	6	4	0	4	0	3
75 & OVER	380	10	14	156	0	26	31	45	3	34	0	61
TOTAL	5608	800	405	602	35	928	768	874	31	492	53	620

RESIDENTS
TEXAS STATE MENTAL HOSPITALS
AS OF
08/31/80

TYPE OF COMMITMENT BY FACILITY

TYPE OF COMMITMENT	TOTAL	AUSTIN	BIG SPRING	KERR- VILLE	RIO GR. MH	RUSK	SAN ANTONIO	TERRELL	TRIMS	VERNON	WACO CENTER	WICHITA FALLS
VOLUNTARY												
MENTAL ILLNESS	1778	297	221	177	8	102	372	331	22	24	8	216
ALCOHOLISM	206	56	37	4	5	1	32	29	0	11	0	31
NARCOTIC	148	10	0	0	1	2	0	8	4	123	0	0
M.R.	3	1	0	0	0	0	0	0	0	2	0	0
DIAG & EVAL	6	0	0	0	0	6	0	0	0	0	0	0
ADMINISTRATIVE	52	0	0	0	0	50	1	1	0	0	0	0
OTHER	49	17	0	6	0	9	8	8	0	1	0	0
MR CRISIS INTERVEN.	0	0	0	0	0	0	0	0	0	0	0	0
TOTAL	2242	381	258	187	14	170	413	377	26	161	8	247
PERCENT	39.98	47.63	63.70	31.06	40.00	18.32	53.78	43.14	83.87	32.72	15.09	39.84
INVOLUNTARY												
EMERGENCY	29	8	2	0	6	7	0	1	0	1	0	4
OPC	190	43	15	5	9	41	37	16	0	9	2	13
TEMPORARY	1191	225	66	14	4	233	150	240	5	102	42	110
CRIMINAL COURT	148	1	0	0	0	147	0	0	0	0	0	0
INDEFINITE	1595	125	40	390	0	272	133	225	0	174	1	235
IMPORTATION	3	0	0	0	0	1	1	1	0	0	0	0
ALCOHOLIC	147	7	24	6	1	42	34	6	0	16	0	11
NARCOTIC	39	4	0	0	0	6	0	1	0	28	0	0
M.R.	24	6	0	0	1	9	0	7	0	1	0	0
TOTAL	3366	419	147	415	21	758	355	497	5	331	45	373
PERCENT	60.02	52.37	36.30	68.94	60.00	81.68	46.22	56.86	16.13	67.28	84.91	60.16
GRAND TOTAL	5608	800	405	602	35	928	768	874	31	492	53	620
PERCENT	100.00	14.27	7.22	10.73	0.62	16.55	13.69	15.58	0.55	8.77	0.95	11.06

RESIDENTS
TEXAS STATE MENTAL HOSPITALS
AS OF
08/31/80

AGE AND NET LENGTH OF STAY BY FACILITY

AGE GROUP AND LOS	TOTAL	AUSTIN	BIG SPRING	KERR- VILLE	RIO GR. NH	RUSK	SAN ANTONIO	TERRELL	TRIMS	VERNON	WACO CENTER	WICHITA FALLS
CHILDREN (0-12)												
30 DAYS OR LESS	10	3	0	0	0	0	0	2	0	0	1	4
31 - 90 DAYS	21	4	0	0	0	2	1	2	0	0	5	7
91 - 365 DAYS	23	6	0	0	0	1	0	5	0	0	7	4
1 - 5 YEARS	3	2	0	0	0	0	0	1	0	0	0	0
OVER 5 YEARS	0	0	0	0	0	0	0	0	0	0	0	0
TOTAL	57	15	0	0	0	3	1	10	0	0	13	15
ADOLESCENTS (13-17)												
30 DAYS OR LESS	66	7	4	0	0	7	3	7	3	25	4	6
31 - 90 DAYS	88	9	4	0	0	8	3	6	0	42	12	4
91 - 365 DAYS	119	11	4	0	0	19	8	18	0	29	24	6
1 - 5 YEARS	20	6	0	0	0	7	1	3	0	0	0	3
OVER 5 YEARS	4	4	0	0	0	0	0	0	0	0	0	0
TOTAL	297	37	12	0	0	41	15	34	3	96	40	19
ADULTS (18-64)												
30 DAYS OR LESS	1055	251	104	7	29	176	150	178	15	51	0	94
31 - 90 DAYS	836	147	59	12	1	214	123	132	5	56	0	87
91 - 365 DAYS	690	76	68	13	0	190	106	118	1	47	0	71
1 - 5 YEARS	834	169	55	42	3	121	148	127	1	89	0	79
OVER 5 YEARS	700	56	54	121	0	74	115	128	0	56	0	96
TOTAL	4115	699	340	195	33	775	642	683	22	299	0	427
SENIORS (65 & OVER)												
30 DAYS OR LESS	86	8	13	9	2	16	8	13	2	5	0	10
31 - 90 DAYS	88	9	8	7	0	9	12	21	2	6	0	14
91 - 365 DAYS	175	14	23	22	0	25	22	26	2	14	0	27
1 - 5 YEARS	360	13	5	103	0	35	48	57	0	48	0	51
OVER 5 YEARS	430	5	4	266	0	24	20	30	0	24	0	57
TOTAL	1139	49	53	407	2	109	110	147	6	97	0	159
GRAND TOTAL	5608	800	405	602	35	928	768	874	31	492	53	620

RESIDENTS
TEXAS STATE MENTAL HOSPITALS
AS OF
08/31/80

PRIMARY PSYCHIATRIC DIAGNOSIS BY LENGTH OF STAY

DIAGNOSIS	TOTAL	30 DAYS OR LESS	31 - 90 DAYS	91 - 365 DAYS	1 - 5 YEARS	OVER 5 YEARS
SCHIZOPHRENIA	2630	385	498	450	580	717
OTHER FUNCTIONAL PSYCHOSES	249	74	81	54	21	19
PSYCHOTIC D.B.S.	747	42	65	151	305	184
NON-PSYCHOTIC D.B.S.	396	34	39	91	137	95
NEUROSES	116	56	30	19	9	2
ALCOHOLISM	457	274	106	26	34	17
DRUG ABUSE	227	67	95	60	4	1
PERS, TRANS, BEHAV, ETC.	231	59	52	91	25	4
MENTAL RETARDATION	267	27	23	32	91	94
NONE	13	6	4	3	0	0
NOT REPORTED	275	193	40	30	11	1
TOTAL	5608	1217	1033	1007	1217	1134

RESIDENTS
TEXAS STATE MENTAL HOSPITALS
AS OF
08/31/80

PRIMARY PSYCHIATRIC DIAGNOSIS BY FACILITY

DIAGNOSIS	TOTAL	AUSTIN	BIG SPRING	KERR- VILLE	RIO GR. MH	RUSK	SAN ANTONIO	TERRELL	TRIMS	VERNON	HACO CENTER	NICHITA FALLS
SCHIZOPHRENIA	2630	445	156	331	12	489	306	474	8	164	4	241
OTHER FUNCTIONAL PSYCHOSES	249	21	17	27	3	65	29	36	2	10	1	38
PSYCHOTIC O.B.S.	747	56	35	122	2	103	49	151	1	85	0	143
NON-PSYCHOTIC O.B.S.	396	70	48	65	5	51	66	28	0	12	0	51
NEUROSES	116	14	9	8	2	12	12	34	1	13	2	9
ALCOHOLISM	457	81	71	39	7	49	76	54	1	28	0	51
DRUG ABUSE	227	19	9	1	0	32	4	8	5	144	0	5
PERS. TRANS, BEHAV. ETC.	231	33	27	3	1	38	13	44	1	4	36	31
MENTAL RETARDATION	267	33	21	1	2	18	100	36	1	9	5	41
NONE	13	3	0	1	0	6	3	0	0	0	0	0
NOT REPORTED	275	25	12	4	1	65	110	9	11	23	5	10
TOTAL	5608	800	405	602	35	928	768	874	31	492	53	620

RESIDENTS
TEXAS STATE MENTAL HOSPITALS
AS OF
08/31/80

PRIMARY DIAGNOSIS OF ALCOHOLISM AND DRUG ABUSE BY FACILITY

	TOTAL	AUSTIN	BIG SPRING	KERR- VILLE	RIO GR. MH	RUSK	SAN ANTONIO	TERRELL	TRIMS	VERNON	WACO CENTER	WICHITA FALLS
ALCOHOLISM EPISODIC EXCESSIVE DRINKING	11	1	4	0	0	2	0	1	0	3	0	0
HABITUAL EXCESSIVE DRINKING	28	2	4	0	0	13	3	2	0	3	0	1
ALCOHOL ADDICTION	292	67	55	4	6	14	62	38	0	14	0	32
ALCOHOLIC PSYCHOSIS	100	11	5	35	0	10	5	10	0	6	0	18
NON-PSYCHOTIC D.B.S. WITH ALCOHOL	10	0	1	0	0	2	6	1	0	0	0	0
OTHER, UNSPECIFIED	16	0	2	0	1	8	0	2	1	2	0	0
TOTAL	457	81	71	39	7	49	76	54	1	28	0	51
PERCENT OF RESIDENTS	8.15	10.13	17.53	6.48	20.00	5.28	9.90	6.18	3.23	5.69	0.00	8.23
DRUG DEPENDENCE HARD NARCOTICS	7	4	2	0	0	0	0	0	0	0	0	1
BARBITURATES, MINOR TRANQUILIZERS, ETC.	7	0	4	0	0	1	0	1	1	0	0	0
AMPHETAMINES AND OTHER STIMULANTS	9	4	1	0	0	4	0	0	0	0	0	0
HALLUCINOGENS	2	0	0	0	0	0	0	0	1	1	0	0
HASHISH, MARIJUANA	21	0	0	0	0	0	0	0	0	21	0	0
PSYCHOTIC D.B.S. WITH DRUG INTOX	23	2	1	1	0	16	1	2	0	0	0	0
NON-PSYCHOTIC D.B.S. WITH DRUG INTOX	6	1	1	0	0	3	1	0	0	0	0	0
OTHER, UNSPECIFIED	152	8	0	0	0	8	2	5	3	122	0	4
TOTAL	227	19	9	1	0	32	4	8	5	144	0	5
PERCENT OF RESIDENTS	4.05	2.38	2.22	0.17	0.00	3.45	0.52	0.92	16.13	29.27	0.00	0.81

RESIDENTS
TEXAS STATE MENTAL HOSPITALS
AS OF
08/31/80

CHILDREN AND ADOLESCENTS - DIAGNOSTIC GROUP BY FACILITY

DIAGNOSTIC GROUP	TOTAL	AUSTIN	BIG SPRING	KERR- VILLE	RIO GR. MH	RUSK	SAN ANTONIO	TERRELL	TRIMS	VERNON	WACO CENTER	WICHITA FALLS
CHILDREN (0-12)												
MENTAL ILLNESS	45	9	0	0	0	2	0	9	0	0	10	15
ALCOHOLISM	0	0	0	0	0	0	0	0	0	0	0	0
DRUG ABUSE	0	0	0	0	0	0	0	0	0	0	0	0
MENTAL RETARDATION	4	1	0	0	0	0	1	1	0	0	1	0
NOT REPORTED	8	5	0	0	0	1	0	0	0	0	2	0
TOTAL	57	15	0	0	0	3	1	10	0	0	13	15
ADOLESCENTS (13-17)												
MENTAL ILLNESS	146	26	8	0	0	21	9	33	1	0	33	15
ALCOHOLISM	2	0	1	0	0	0	1	0	0	0	0	0
DRUG ABUSE	95	1	0	0	0	5	0	0	1	87	0	1
MENTAL RETARDATION	11	1	0	0	0	1	1	1	0	0	4	3
NOT REPORTED	43	9	3	0	0	14	4	0	1	9	3	0
TOTAL	297	37	12	0	0	41	15	34	3	96	40	19
GRAND TOTAL	354	52	12	0	0	44	16	44	3	96	53	34

RESIDENTS
TEXAS STATE MENTAL HOSPITALS
AS OF
08/31/80

PHYSICAL DIAGNOSIS BY FACILITY

PHYSICAL DIAGNOSIS (ICDA)	TOTAL	AUSTIN	BIG SPRING	KERR- VILLE	RIO GR. MH	RUSK	SAN ANTONIO	TERRELL	TRIMS	VERNON	MACO CENTER	WICHITA FALLS
INFECTIVE, PARASITIC	70	7	9	13	0	10	12	14	0	3	1	1
MALIGNANT NEOPLASMS	18	0	2	7	0	1	3	3	0	2	0	0
OTHER NEOPLASMS	25	0	6	6	0	4	2	3	0	1	0	3
ENDOCRINE, METABOLIC	642	77	42	50	9	88	104	101	4	23	5	139
BLOOD, BLOOD FNG ORG	16	3	0	1	0	3	5	4	0	0	0	0
NERVOUS SYSTEM	746	73	68	182	3	85	126	84	1	59	8	57
CIRCULATORY	724	71	23	142	1	114	50	101	1	63	0	158
RESPIRATORY	195	35	15	28	1	25	19	28	3	33	2	6
DIGESTIVE	221	18	21	60	1	39	35	25	1	18	1	2
GENITOURINARY	107	8	17	5	0	36	13	12	0	14	2	0
SKIN, SUBCUTANEOUS	164	13	18	11	1	37	21	24	1	20	1	17
MUSCULOSKELETAL	174	6	19	28	1	20	25	16	0	15	0	44
CONGENITAL ANOMALY	44	3	5	5	0	8	13	4	0	4	0	2
OTHER	184	42	6	16	0	41	15	37	4	13	0	10
ILL DEFINED, NONE	2132	401	153	46	18	405	269	418	10	208	32	172
NOT REPORTED	146	43	1	2	0	12	56	0	6	16	1	9
TOTAL	5608	800	405	602	35	928	768	874	31	492	53	620

RESIDENTS
TEXAS STATE MENTAL HOSPITALS
AS OF
08/31/80

SENSORY AND MOBILITY IMPAIRMENT BY FACILITY

	TOTAL	AUSTIN	BIG SPRING	KERR- VILLE	RIO GR. MH	RUSK	SAN ANTONIO	TERRELL	TRIMS	VERNON	WACO CENTER	WICHITA FALLS
VISUAL IMPAIRMENT												
MILD	919	202	68	278	4	71	12	176	2	40	16	50
MODERATE	333	12	14	124	0	22	1	63	2	66	3	26
SEVERE	74	7	11	16	0	4	1	15	1	13	1	5
TOTAL IMPAIRED	1326	221	93	418	4	97	14	254	5	119	20	81
PERCENT OF RESIDENTS	23.64	27.63	22.96	69.44	11.43	10.45	1.82	29.06	16.13	24.19	37.74	13.06
HEARING IMPAIRMENT												
MILD	348	10	22	157	0	53	6	56	1	13	1	29
MODERATE	80	5	5	38	0	4	1	7	1	9	0	10
SEVERE	76	35	3	16	0	1	2	11	0	3	0	5
TOTAL IMPAIRED	504	50	30	211	0	58	9	74	2	25	1	44
PERCENT OF RESIDENTS	8.99	6.25	7.41	35.05	0.00	6.25	1.17	8.47	6.45	5.08	1.89	7.10
MOBILITY IMPAIRMENT												
MILD	449	48	45	175	2	28	13	55	6	13	2	62
MODERATE	197	13	20	84	3	26	6	21	1	4	0	19
SEVERE	136	6	8	38	0	10	5	7	0	21	1	40
BEDFAST	21	4	0	5	0	5	0	3	0	3	0	1
TOTAL IMPAIRED	803	71	73	302	5	69	24	86	7	41	3	122
PERCENT OF RESIDENTS	14.32	8.88	18.02	50.17	14.29	7.44	3.13	9.84	22.58	8.33	5.66	19.68

RESIDENTS
TEXAS STATE MENTAL HOSPITALS
AS OF
08/31/80

MULTIPLE SENSORY IMPAIRMENT BY FACILITY

DEGREE OF IMPAIRMENT		TOTAL	AUSTIN	BIG SPRING	KERR- VILLE	RIO GR. MH	RUSK	SAN ANTONIO	TERRELL	TRIMS	VERNON	WACO CENTER	WICHITA FALLS
VISION	HEARING												
MILD	MILD	199	2	9	96	0	41	3	32	1	7	0	8
MILD	MODERATE	22	4	0	11	0	0	0	4	0	0	0	3
MILD	SEVERE	19	6	2	6	0	0	0	3	0	1	0	1
MODERATE	MILD	73	1	2	39	0	11	0	9	0	5	0	6
MODERATE	MODERATE	30	0	0	19	0	3	0	2	0	5	0	1
MODERATE	SEVERE	13	1	0	5	0	1	0	3	0	2	0	1
SEVERE	MILD	13	1	2	5	0	1	1	2	0	0	0	1
SEVERE	MODERATE	10	0	1	5	0	0	0	1	1	2	0	0
SEVERE	SEVERE	12	4	0	4	0	0	0	2	0	0	0	2
TOTAL		391	19	16	190	0	57	4	58	2	22	0	23
PERCENT OF RESIDENTS		6.97	2.38	3.95	31.56	0.00	6.14	0.52	6.64	6.45	4.47	0.00	3.71

RESIDENTS
TEXAS STATE MENTAL HOSPITALS
AS OF
08/31/80

COUNTY OF RESIDENCE BY NET LENGTH OF STAY

COUNTY OF RESIDENCE	TOTAL	30 DAYS OR LESS	31 - 90 DAYS	91 - 365 DAYS	1 - 5 YEARS	OVER 5 YEARS
ANDERSON	25	7	4	6	7	1
ANDREWS	7	3	1	1	0	2
ANGELINA	36	6	8	12	6	4
ARANSAS	8	5	2	0	1	0
ARCHER	3	0	2	0	0	1
ARMSTRONG	0	0	0	0	0	0
ATASCOSA	14	6	2	0	4	2
AUSTIN	5	3	0	0	1	1
BAILEY	1	0	1	0	0	0
BANDERA	14	2	1	0	6	5
BASTROP	12	3	4	2	1	2
BAYLOR	3	1	1	0	0	1
BEE	18	5	2	3	3	5
BELL	46	13	14	7	8	4
BEXAR	437	80	72	88	127	70
BLANCO	1	0	0	0	1	0
BORDEN	1	0	0	0	0	1
BOSQUE	2	0	0	1	0	1
BOWIE	26	3	4	2	6	11
BRAZORIA	21	8	5	1	7	0
BRAZOS	14	8	1	3	2	0
BREWSTER	3	2	0	0	0	1
BRISCOE	0	0	0	0	0	0
BROOKS	3	0	1	0	0	2
BROWN	19	2	1	3	3	10
BURLESON	8	1	1	0	2	4
BURNET	5	0	2	2	1	0
CALDWELL	18	4	0	2	1	11
CALHOUN	3	2	1	0	0	0
CALLAHAN	5	0	2	1	0	2
CAMERON	38	16	2	7	6	7
CAMP	4	0	0	1	2	1
CARSON	5	2	1	0	2	0
CASS	17	3	2	4	1	7
CASTRO	1	0	0	0	1	0
CHAMBERS	5	4	0	0	0	1
CHEROKEE	45	4	9	8	16	8

RESIDENTS
TEXAS STATE MENTAL HOSPITALS
AS OF
08/31/80

COUNTY OF RESIDENCE BY NET LENGTH OF STAY

COUNTY OF RESIDENCE	TOTAL	30 DAYS OR LESS	31 - 90 DAYS	91 - 365 DAYS	1 - 5 YEARS	OVER 5 YEARS
CHILDRESS	13	3	1	2	4	3
CLAY	8	1	5	1	1	0
COCHRAN	5	1	1	0	0	3
COKE	1	0	0	0	0	1
COLEMAN	8	1	2	0	2	3
COLLIN	36	7	8	8	7	6
COLLINGSWORTH	3	0	1	0	1	1
COLORADO	12	1	2	1	5	3
COMAL	13	2	0	5	5	1
COMANCHE	12	0	0	3	1	8
CONCHO	0	0	0	0	0	0
COOKE	23	5	4	7	4	3
CORYELL	9	1	5	0	1	2
COTTLE	4	1	0	0	2	1
CRANE	2	1	0	0	0	1
CROCKETT	2	0	0	2	0	0
CROSBY	0	0	0	0	0	0
CULBERSON	1	0	0	1	0	0
DALLAM	4	2	0	1	1	0
DALLAS	633	156	133	136	111	97
DAWSON	9	3	2	2	1	1
DEAF SMITH	7	1	2	1	2	1
DELTA	7	0	2	1	2	2
DENTON	49	9	10	7	12	11
DEWITT	15	3	0	2	3	7
DICKENS	3	0	1	1	1	0
DIMMIT	3	1	0	1	1	0
DONLEY	4	0	2	0	2	0
DUVAL	5	0	0	1	0	4
EASTLAND	17	2	3	2	1	9
ECTOR	32	4	6	10	7	5
EDWARDS	2	0	0	0	1	1
ELLIS	35	3	9	8	6	9
EL PASO	110	17	11	23	17	42
ERATH	19	5	3	4	3	4
FALLS	12	0	2	0	1	9
FANNIN	27	1	4	5	9	8

RESIDENTS
TEXAS STATE MENTAL HOSPITALS
AS OF
08/31/80

COUNTY OF RESIDENCE BY NET LENGTH OF STAY

COUNTY OF RESIDENCE	TOTAL	30 DAYS OR LESS	31 - 90 DAYS	91 - 365 DAYS	1 - 5 YEARS	OVER 5 YEARS
FAYETTE	7	1	1	0	0	5
FISHER	2	0	1	0	0	1
FLOYD	6	1	1	0	4	0
FOARD	4	1	0	1	1	1
FORT BEND	14	4	4	2	3	1
FRANKLIN	5	2	1	1	1	0
FREESTONE	8	1	2	2	1	2
FRIO	7	2	1	1	2	1
GAINES	5	2	0	1	0	2
GALVESTON	32	4	5	2	11	10
GARZA	3	0	0	1	2	0
GILLESPIE	23	1	2	2	9	9
GLASSCOCK	0	0	0	0	0	0
GOLIAD	2	0	1	0	0	1
GONZALES	11	3	1	1	4	2
GRAY	19	2	5	2	4	6
GRAYSON	40	6	6	6	4	18
GREGG	56	12	14	15	8	7
GRIMES	12	2	1	1	1	7
GUADALUPE	13	1	3	3	4	2
HALE	29	6	4	2	14	3
HALL	11	1	0	2	5	3
HAMILTON	1	0	0	0	0	1
HANSFORD	2	1	1	0	0	0
HARDEMAN	12	0	3	1	4	4
HARDIN	19	4	6	3	3	3
HARRIS	491	146	101	70	117	57
HARRISON	25	3	8	6	3	5
HARTLEY	0	0	0	0	0	0
HASKELL	6	0	1	1	1	3
HAYS	10	3	3	2	0	2
HEMPHILL	1	0	0	0	1	0
HENDERSON	22	6	5	3	7	1
HIDALGO	22	5	2	3	2	10
HILL	8	1	0	1	1	5
HOCKLEY	9	3	1	4	0	1
HOOD	3	2	0	1	0	0

RESIDENTS
TEXAS STATE MENTAL HOSPITALS
AS OF
08/31/80

COUNTY OF RESIDENCE BY NET LENGTH OF STAY

COUNTY OF RESIDENCE	TOTAL	30 DAYS OR LESS	31 - 90 DAYS	91 - 365 DAYS	1 - 5 YEARS	OVER 5 YEARS
HOPKINS	19	4	2	1	4	8
HOUSTON	17	2	2	4	3	6
HOWARD	48	13	5	15	9	6
HUDSPETH	0	0	0	0	0	0
HUNT	39	5	9	10	8	7
HUTCHINSON	13	0	5	1	6	1
IRION	0	0	0	0	0	0
JACK	7	2	0	1	0	4
JACKSON	5	2	0	1	2	0
JASPER	8	3	0	2	1	2
JEFF DAVIS	1	1	0	0	0	0
JEFFERSON	143	37	37	33	20	16
JIM HOGG	3	2	0	0	0	1
JIM WELLS	7	3	0	1	0	3
JOHNSON	12	4	0	2	4	2
JONES	19	5	4	4	1	5
KARNES	13	3	2	0	4	4
KAUFMAN	48	10	7	8	12	11
KENDALL	5	1	1	0	2	1
KENEEDY	0	0	0	0	0	0
KENT	0	0	0	0	0	0
KERR	91	8	9	14	38	22
KIMBLE	14	1	2	2	6	3
KING	0	0	0	0	0	0
KINNEY	1	0	0	0	1	0
KLEBERG	5	0	0	1	1	3
KNOX	7	1	2	1	2	1
LAMAR	29	2	3	12	6	6
LAMB	11	1	0	4	4	2
LAMPASAS	6	2	1	1	1	1
LASALLE	2	1	0	0	1	0
LAVACA	8	0	3	1	2	2
LEE	1	1	0	0	0	0
LEON	7	2	0	1	1	3
LIBERTY	13	3	1	1	4	4
LIMESTONE	9	3	1	2	0	3
LIPSCOMB	1	0	0	0	1	0

RESIDENTS
TEXAS STATE MENTAL HOSPITALS
AS OF
08/31/80

COUNTY OF RESIDENCE BY NET LENGTH OF STAY

COUNTY OF RESIDENCE	TOTAL	30 DAYS OR LESS	31 - 90 DAYS	91 - 365 DAYS	1 - 5 YEARS	OVER 5 YEARS
LIVE OAK	5	1	1	0	1	2
LLANO	16	2	0	4	6	4
LOVING	0	0	0	0	0	0
LUBBOCK	82	29	17	16	7	13
LYNN	5	1	0	0	1	3
MCCULLOCH	3	0	0	0	0	3
MCLENNAN	51	13	13	8	4	13
MCMULLEN	0	0	0	0	0	0
MADISON	1	0	0	0	0	1
MARION	10	3	1	3	1	2
MARTIN	6	1	2	1	0	2
MASON	12	0	2	3	5	2
MATAGORDA	17	4	2	4	2	5
MAVERICK	5	0	2	0	2	1
MEDINA	15	5	1	3	5	1
MENARD	6	0	1	1	2	2
MIDLAND	27	10	7	3	3	4
MILAM	15	1	1	2	4	7
MILLS	1	0	1	0	0	0
MITCHELL	6	0	1	1	2	2
MONTAGUE	13	3	0	4	1	5
MONTGOMERY	37	12	10	8	6	1
MOORE	9	0	1	2	2	4
MORRIS	9	0	2	2	3	2
MOTLEY	1	0	0	0	1	0
NACOGDOCHES	20	4	4	3	3	6
NAVARRO	29	7	8	5	5	4
NEWTON	1	0	0	0	0	1
NOLAN	8	3	0	1	2	2
NUECES	64	12	17	11	9	15
OCHILTREE	8	3	1	1	2	1
OLDHAM	0	0	0	0	0	0
ORANGE	24	7	8	1	4	4
PALO PINTO	15	5	3	1	1	5
PANOLA	15	3	3	5	2	2
PARKER	19	4	3	2	2	8
PARMER	4	0	1	1	2	0

RESIDENTS
TEXAS STATE MENTAL HOSPITALS
AS OF
08/31/80

COUNTY OF RESIDENCE BY NET LENGTH OF STAY

COUNTY OF RESIDENCE	TOTAL	30 DAYS OR LESS	31 - 90 DAYS	91 - 365 DAYS	1 - 5 YEARS	OVER 5 YEARS
PECOS	4	0	0	0	0	4
POLK	14	3	1	1	6	3
POTTER	68	15	7	12	27	7
PRESIDIO	5	1	1	0	0	3
RAINS	3	2	1	0	0	0
RANDALL	10	2	1	3	2	2
REAGAN	4	1	0	0	1	2
REAL	3	0	1	1	1	0
RED RIVER	13	2	3	0	3	5
REEVES	11	5	1	1	1	3
REFUGIO	4	0	1	0	0	3
ROBERTS	2	1	0	1	0	0
ROBERTSON	9	2	1	0	4	2
ROCKWALL	6	1	1	0	4	0
RUNNELS	6	1	1	0	1	3
RUSK	30	9	7	2	7	5
SABINE	6	2	0	0	2	2
SAN AUGUSTINE	11	0	2	3	6	0
SAN JACINTO	5	2	1	0	1	1
SAN PATRICIO	26	8	7	6	3	2
SAN SABA	2	0	1	0	0	1
SCHLEICHER	3	0	0	0	2	1
SCURRY	8	4	1	0	0	3
SHACKEL FORD	1	0	0	0	0	1
SHELBY	14	2	4	4	3	1
SHERMAN	0	0	0	0	0	0
SMITH	71	13	14	19	12	13
SOMERVELL	1	0	0	0	0	1
STARR	5	1	0	0	2	2
STEPHENS	4	0	0	1	1	2
STERLING	0	0	0	0	0	0
STONEWALL	1	1	0	0	0	0
SUTTON	4	0	1	1	0	2
SWISHER	5	0	0	3	1	1
TARRANT	251	34	43	50	64	60
TAYLOR	63	18	14	16	7	8
TERRELL	0	0	0	0	0	0

RESIDENTS
TEXAS STATE MENTAL HOSPITALS
AS OF
08/31/80

COUNTY OF RESIDENCE BY NET LENGTH OF STAY

COUNTY OF RESIDENCE	TOTAL	30 DAYS OR LESS	31 - 90 DAYS	91 - 365 DAYS	1 - 5 YEARS	OVER 5 YEARS
TERRY	2	0	0	0	1	1
THROCKMORTON	2	1	0	0	0	1
TITUS	11	2	1	5	2	1
TOM GREEN	34	4	6	11	5	8
TRAVIS	187	57	42	29	39	20
TRINITY	1	0	0	1	0	0
TYLER	4	1	1	2	0	0
UPSHUR	10	0	4	0	1	5
UPTON	3	0	0	0	2	1
UVALDE	8	1	2	0	5	0
VAL VERDE	10	3	2	2	1	2
VAN ZANDT	25	3	2	6	2	12
VICTORIA	18	5	2	3	5	3
WALKER	14	3	2	4	3	2
WALLER	2	2	0	0	0	0
WARD	6	2	2	1	0	1
WASHINGTON	8	1	3	1	1	2
WEBB	16	5	3	1	3	4
WHARTON	21	1	1	2	7	10
WHEELER	9	3	1	1	4	0
WICHITA	177	30	33	30	45	39
WILBARGER	35	6	2	5	9	13
WILLACY	6	0	0	0	2	4
WILLIAMSON	24	5	7	6	3	3
WILSON	4	0	0	0	1	3
WINKLER	2	1	1	0	0	0
WISE	13	3	5	1	3	1
WOOD	17	4	2	1	5	5
YOAKUM	0	0	0	0	0	0
YOUNG	23	2	1	3	9	8
ZAPATA	0	0	0	0	0	0
ZAVALA	5	4	0	0	1	0
TEXAS COUNTY UNKNOWN	37	10	16	6	4	1
OUT OF STATE	72	23	19	14	13	3
NOT REPORTED	0	0	0	0	0	0
TOTAL	5608	1217	1033	1007	1217	1134

RESIDENTS
TEXAS STATE MENTAL HOSPITALS
AS OF
08/31/80

COUNTY OF RESIDENCE BY AGE

COUNTY OF RESIDENCE	TOTAL	0 - 12	13 - 17	18 - 24	25 - 34	35 - 44	45 - 54	55 - 64	65 & OVER
ANDERSON	25	1	1	0	5	8	1	3	6
ANDREWS	7	0	1	0	1	1	0	1	3
ANGELINA	36	1	2	4	4	7	5	9	4
ARANSAS	8	0	0	2	2	0	2	0	2
ARCHER	3	0	0	1	1	0	0	1	0
ARMSTRONG	0	0	0	0	0	0	0	0	0
ATASCOSA	14	0	0	2	2	2	1	3	4
AUSTIN	5	0	0	0	1	1	1	1	1
BAILEY	1	0	0	0	1	0	0	0	0
BANDERA	14	0	0	1	1	1	1	2	8
BASTROP	12	0	1	2	3	1	2	1	2
BAYLOR	3	0	0	0	1	1	0	0	1
BEE	18	0	1	2	5	3	3	1	3
BELL	46	0	7	12	7	4	4	2	10
BEXAR	437	1	16	44	96	72	74	58	76
BLANCO	1	0	0	0	0	0	1	0	0
BORDEN	1	0	0	0	0	0	0	0	1
BOSQUE	2	0	0	0	0	0	0	1	1
BOWIE	26	1	1	5	1	1	3	6	8
BRAZORIA	21	0	2	2	6	1	7	2	1
BRAZOS	14	0	0	5	6	0	2	1	0
BREWSTER	3	0	1	0	0	1	0	0	1
BRISCOE	0	0	0	0	0	0	0	0	0
BROOKS	3	0	0	1	1	0	1	0	0
BROWN	19	0	0	1	2	2	1	4	9
BURLESON	8	0	0	0	1	1	1	3	2
BURNET	5	2	0	0	1	0	0	1	1
CALDWELL	18	0	1	0	1	2	0	5	9
CALHOUN	3	0	0	1	1	0	0	0	1
CALLAHAN	5	0	1	1	0	0	0	2	1
CAMERON	38	0	1	3	12	8	3	4	7
CAMP	4	0	0	0	0	0	0	1	3
CARSON	5	0	0	1	3	0	0	0	1
CASS	17	0	0	3	5	1	3	3	2
CASTRO	1	0	0	0	0	0	0	0	1
CHAMBERS	5	0	0	1	1	1	0	1	1
CHEROKEE	45	0	2	1	9	3	4	14	12
CHILDRESS	13	0	0	2	0	2	3	3	3

RESIDENTS
TEXAS STATE MENTAL HOSPITALS
AS OF
08/31/80

COUNTY OF RESIDENCE BY AGE

COUNTY OF RESIDENCE	TOTAL	0 - 12	13 - 17	18 - 24	25 - 34	35 - 44	45 - 54	55 - 64	65 & OVER
CLAY	8	1	0	1	0	2	2	0	2
COCHRAN	5	0	0	0	0	2	1	1	1
COKE	1	0	0	0	0	0	0	1	0
COLEMAN	8	0	0	0	1	1	1	1	4
COLLIN	36	3	6	3	5	8	2	7	2
COLLINGSWORTH	3	0	0	0	0	1	0	2	0
COLORADO	12	0	0	0	2	3	2	0	5
COMAL	13	0	1	1	3	1	3	1	3
COMANCHE	12	0	1	0	1	1	0	1	8
CONCHO	0	0	0	0	0	0	0	0	0
COOKE	23	0	3	5	1	3	2	2	7
CORYELL	9	1	1	2	0	1	1	2	1
COTTLE	4	0	0	0	0	1	0	1	2
CRANE	2	0	0	0	0	1	0	1	0
CROCKETT	2	0	0	0	0	0	1	0	1
CROSBY	0	0	0	0	0	0	0	0	0
CULBERSON	1	0	0	0	1	0	0	0	0
DALLAM	4	0	0	1	0	0	2	0	1
DALLAS	633	5	70	87	143	97	79	58	94
DAWSON	9	0	1	1	1	2	1	1	2
DEAF SMITH	7	0	0	1	2	1	1	1	1
DELTA	7	0	0	0	0	0	2	4	1
DENTON	49	0	4	5	10	7	6	7	10
DEWITT	15	0	0	2	1	2	3	3	4
DICKENS	3	0	0	0	2	1	0	0	0
DIMMIT	3	0	0	0	2	0	0	1	0
DONLEY	4	0	1	0	0	1	1	1	0
DUVAL	5	0	0	1	0	0	0	1	3
EASTLAND	17	0	0	2	1	1	6	1	6
ECTOR	32	0	1	4	6	8	1	4	8
EDWARDS	2	0	0	0	0	0	0	0	2
ELLIS	35	0	1	2	3	8	4	11	6
EL PASO	110	0	8	16	16	18	9	20	23
ERATH	19	1	0	0	2	4	1	3	8
FALLS	12	0	0	0	1	0	0	3	8
FANNIN	27	0	0	1	1	2	5	8	10
FAYETTE	7	1	0	1	0	3	0	0	2
FISHER	2	0	0	0	0	0	1	0	1

RESIDENTS
TEXAS STATE MENTAL HOSPITALS
AS OF
08/31/80

COUNTY OF RESIDENCE BY AGE

COUNTY OF RESIDENCE	TOTAL	0 - 12	13 - 17	18 - 24	25 - 34	35 - 44	45 - 54	55 - 64	65 & OVER
FLOYD	6	0	0	0	1	3	1	1	0
FOARD	4	0	0	0	2	0	0	1	1
FORT BEND	14	1	3	5	2	1	1	1	0
FRANKLIN	5	0	1	1	2	0	1	0	0
FREESTONE	8	0	1	3	1	0	0	1	2
FRIO	7	0	0	3	1	1	1	0	1
GAINES	5	0	0	1	1	0	0	2	1
GALVESTON	32	0	1	4	6	7	3	5	6
GARZA	3	0	0	1	0	1	1	0	0
GILLESPIE	23	0	0	2	2	0	3	2	14
GLASSCOCK	0	0	0	0	0	0	0	0	0
GOLIAD	2	0	0	0	0	0	2	0	0
GONZALES	11	0	0	1	2	4	0	3	1
GRAY	19	0	1	0	4	1	4	5	4
GRAYSON	40	0	1	3	6	3	9	6	12
GREGG	56	0	4	9	9	13	7	7	7
GRIMES	12	0	1	0	4	1	2	0	4
GUADALUPE	13	0	0	0	3	3	2	2	3
HALE	29	1	1	6	7	1	6	4	3
HALL	11	0	0	2	1	0	2	1	5
HAMILTON	1	0	0	0	0	0	0	1	0
HANSFORD	2	0	0	1	1	0	0	0	0
HARDEMAN	12	0	0	1	1	2	1	3	4
HARDIN	19	0	2	3	1	2	4	4	3
HARRIS	491	2	32	71	153	77	61	43	52
HARRISON	25	0	3	4	3	4	2	6	3
HARTLEY	0	0	0	0	0	0	0	0	0
HASKELL	6	0	1	0	3	0	0	1	1
HAYS	10	1	2	2	0	0	2	1	2
HEMPHILL	1	0	0	0	0	0	1	0	0
HENDERSON	22	0	5	3	2	1	3	2	6
HIDALGO	22	0	1	2	4	3	1	9	2
HILL	8	1	0	0	0	1	1	2	3
HOCKLEY	9	0	1	3	0	3	0	1	1
HOOD	3	0	1	1	1	0	0	0	0
HOPKINS	19	0	0	0	2	4	4	4	5
HOUSTON	17	0	0	3	6	0	4	3	1
HOWARD	48	0	2	5	9	7	7	5	13

RESIDENTS
TEXAS STATE MENTAL HOSPITALS
AS OF
08/31/80

COUNTY OF RESIDENCE BY AGE

COUNTY OF RESIDENCE	TOTAL	0 - 12	13 - 17	18 - 24	25 - 34	35 - 44	45 - 54	55 - 64	65 & OVER
HUDSPETH	0	0	0	0	0	0	0	0	0
HUNT	39	1	1	5	4	6	6	7	9
HUTCHINSON	13	0	0	0	3	2	4	1	3
IRION	0	0	0	0	0	0	0	0	0
JACK	7	0	1	0	0	0	2	2	2
JACKSON	5	0	0	0	2	2	0	0	1
JASPER	8	0	0	1	0	4	0	2	1
JEFF DAVIS	1	0	0	0	0	0	0	0	1
JEFFERSON	143	0	6	23	29	29	24	17	15
JIM HOGG	3	0	0	0	1	1	0	1	0
JIM WELLS	7	0	0	0	1	3	2	1	0
JOHNSON	12	2	0	1	2	0	1	2	4
JONES	19	0	0	0	7	1	3	6	2
KARNES	13	0	0	0	1	1	2	2	7
KAUFMAN	48	1	2	5	7	3	5	6	19
KENDALL	5	0	0	0	1	1	0	1	2
KENEDY	0	0	0	0	0	0	0	0	0
KENT	0	0	0	0	0	0	0	0	0
KERR	91	0	0	2	5	6	8	11	59
KIMBLE	14	0	0	0	3	0	4	2	5
KING	0	0	0	0	0	0	0	0	0
KINNEY	1	0	0	0	0	0	1	0	0
KLEBERG	5	0	0	1	0	0	1	2	1
KNOX	7	1	0	1	0	1	0	2	2
LAMAR	29	0	0	7	2	3	8	1	8
LAMB	11	0	0	0	1	3	3	2	2
LAMPASAS	6	0	1	0	0	1	3	0	1
LASALLE	2	0	0	0	1	0	1	0	0
LAVACA	8	0	0	0	0	2	1	2	3
LEE	1	0	0	0	0	0	0	1	0
LEON	7	0	0	0	2	2	0	1	2
LIBERTY	13	0	1	0	1	4	2	2	3
LINESTONE	9	0	0	1	2	1	3	1	1
LIPSCOMB	1	0	0	0	0	0	0	0	1
LIVE OAK	5	0	0	1	0	0	1	2	1
LLANO	16	0	0	1	0	1	1	6	7
LOVING	0	0	0	0	0	0	0	0	0
LUBBOCK	82	1	4	14	8	21	13	12	9

RESIDENTS
TEXAS STATE MENTAL HOSPITALS
AS OF
08/31/80

COUNTY OF RESIDENCE BY AGE

COUNTY OF RESIDENCE	TOTAL	0 - 12	13 - 17	18 - 24	25 - 34	35 - 44	45 - 54	55 - 64	65 & OVER
LYNN	5	0	0	0	2	1	0	1	1
MCCULLOCH	3	0	0	0	0	0	0	2	1
MCLENNAN	51	2	9	5	8	7	3	8	9
MCMILLEN	0	0	0	0	0	0	0	0	0
MADISON	1	0	0	0	0	0	0	1	0
MARION	10	0	0	3	3	2	0	1	1
MARTIN	6	0	0	0	1	2	0	1	2
MASON	12	0	0	0	2	0	2	1	7
MATAGORDA	17	0	0	3	4	1	3	2	4
MAVERICK	5	0	0	0	1	0	2	1	1
MEDINA	15	0	1	1	1	3	0	5	4
MENARD	6	0	0	0	1	0	0	2	3
MIDLAND	27	2	2	6	5	5	2	1	4
MILAM	15	1	0	0	1	2	1	2	8
MILLS	1	0	1	0	0	0	0	0	0
MITCHELL	6	0	0	0	0	0	1	0	5
MONTAGUE	13	0	0	3	1	3	1	4	1
MONTGOMERY	37	0	1	8	8	6	3	5	6
MOORE	9	1	0	1	0	3	0	2	2
MORRIS	9	0	0	0	0	2	2	3	2
MOTLEY	1	0	0	0	0	0	1	0	0
NACOGDOCHES	20	0	1	2	7	1	3	4	2
NAVARRO	29	0	1	2	3	6	4	3	10
NEWTON	1	0	0	1	0	0	0	0	0
NOLAN	8	0	0	2	0	1	2	1	2
NUECES	64	0	1	6	16	10	13	11	7
OCHILTREE	8	0	1	0	1	1	2	3	0
OLDHAM	0	0	0	0	0	0	0	0	0
ORANGE	24	0	2	2	4	4	6	1	5
PALO PINTO	15	2	1	2	2	2	2	3	1
PANOLA	15	0	0	3	3	5	1	1	2
PARKER	19	0	1	2	3	1	2	2	8
PARMER	4	0	1	0	0	2	0	1	0
PECOS	4	0	0	0	0	0	1	1	2
POLK	14	0	0	3	5	0	1	0	5
POTTER	68	2	3	6	8	8	9	10	22
PRES IDIO	5	0	1	0	1	0	1	1	1
RAINS	3	0	0	0	0	0	1	2	0

RESIDENTS
TEXAS STATE MENTAL HOSPITALS
AS OF
08/31/80

COUNTY OF RESIDENCE BY AGE

COUNTY OF RESIDENCE	TOTAL	0 - 12	13 - 17	18 - 24	25 - 34	35 - 44	45 - 54	55 - 64	65 & OVER
RANDALL	10	0	1	3	1	1	0	2	2
REAGAN	4	0	0	0	1	0	1	1	1
REAL	3	0	0	0	1	1	0	0	1
RED RIVER	13	0	0	0	2	3	1	2	5
REEVES	11	0	0	1	4	0	2	1	3
REFUGIO	4	0	0	1	0	1	0	2	0
ROBERTS	2	0	0	0	1	0	0	0	1
ROBERTSON	9	0	0	1	2	2	2	0	2
ROCKWALL	6	0	0	1	1	1	0	0	3
RUNNELS	6	0	0	1	1	0	1	1	2
RUSK	30	0	1	3	6	5	4	3	8
SABINE	6	0	0	0	0	2	0	2	2
SAN AUGUSTINE	11	0	1	0	1	5	0	2	2
SAN JACINTO	5	0	0	2	1	0	1	1	0
SAN PATRICIO	26	0	2	3	8	6	2	4	1
SAN SABA	2	0	0	0	1	1	0	0	0
SCHLEICHER	3	0	0	0	0	0	1	0	2
SCURRY	8	0	0	2	1	1	1	2	1
SHACKELFORD	1	0	0	0	0	0	0	1	0
SHELBY	14	0	0	0	5	1	3	2	3
SHERMAN	0	0	0	0	0	0	0	0	0
SMITH	71	1	3	10	15	8	10	8	16
SOMERVELL	1	0	0	0	0	0	0	1	0
STARR	5	0	0	1	0	1	1	1	1
STEPHENS	4	0	0	1	0	0	2	0	1
STERLING	0	0	0	0	0	0	0	0	0
STONEWALL	1	0	0	0	0	0	1	0	0
SUTTON	4	0	0	0	1	0	0	1	2
SWISHER	5	0	1	1	0	1	0	1	1
TARRANT	251	1	14	28	54	35	24	43	52
TAYLOR	63	0	3	16	12	10	12	4	6
TERRELL	0	0	0	0	0	0	0	0	0
TERRY	2	0	0	0	0	1	0	1	0
THROCKMORTON	2	0	0	0	0	2	0	0	0
TITUS	11	1	1	3	2	1	0	0	3
TOM GREEN	34	0	2	1	7	7	3	3	11
TRAVIS	187	6	7	25	47	26	24	23	29
TRINITY	1	0	0	0	1	0	0	0	0

RESIDENTS
TEXAS STATE MENTAL HOSPITALS
AS OF
08/31/80

COUNTY OF RESIDENCE BY AGE

COUNTY OF RESIDENCE	TOTAL	0 - 12	13 - 17	18 - 24	25 - 34	35 - 44	45 - 54	55 - 64	65 & OVER
TYLER	4	0	1	0	0	0	2	1	0
UPSHUR	10	0	0	1	2	4	2	1	0
UPTON	3	0	0	0	0	2	0	0	1
UVALDE	8	0	0	1	2	1	2	0	2
VAL VERDE	10	0	1	1	2	2	0	3	1
VAN ZANDT	25	1	2	0	1	1	4	10	6
VICTORIA	18	0	2	2	4	2	3	4	1
WALKER	14	1	0	1	4	4	1	0	3
WALLER	2	0	0	0	1	0	0	1	0
WARD	6	0	0	0	0	1	2	2	1
WASHINGTON	8	0	0	1	1	3	1	1	1
WEBB	16	0	0	0	6	0	5	4	1
WHARTON	21	0	0	0	2	0	2	5	12
WHEELER	9	0	0	0	0	2	2	1	4
WICHITA	177	4	3	17	24	17	32	38	42
WILBARGER	35	0	2	1	1	2	7	8	14
WILLACY	6	0	0	0	2	1	3	0	0
WILLIAMSON	24	1	4	4	1	3	5	4	2
WILSON	4	0	0	0	1	1	1	1	0
WINKLER	2	0	0	0	1	0	1	0	0
WISE	13	0	0	4	3	1	0	4	1
WOOD	17	1	0	1	2	1	5	2	5
YOAKUM	0	0	0	0	0	0	0	0	0
YOUNG	23	0	1	1	4	1	4	5	7
ZAPATA	0	0	0	0	0	0	0	0	0
ZAVALA	5	0	0	1	1	1	1	1	0
TEXAS COUNTY UNKNOWN	37	0	1	10	13	5	2	6	0
OUT OF STATE	72	0	1	16	30	9	10	2	4
NOT REPORTED	0	0	0	0	0	0	0	0	0
TOTAL	5608	57	297	663	1083	809	757	803	1139

RESIDENTS
TEXAS STATE MENTAL HOSPITALS
AS OF
08/31/80

COUNTY OF RESIDENCE BY FACILITY

COUNTY OF RESIDENCE	TOTAL	AUSTIN	BIG SPRING	KERR- VILLE	RIO GR. MH	RUSK	SAN ANTONIO	TERRELL	TRIMS	VERNON	MACO CENTER	WICHITA FALLS
ANDERSON	25	0	0	0	0	25	0	0	0	0	0	0
ANDREWS	7	0	5	2	0	0	0	0	0	0	0	0
ANGELINA	36	0	0	0	0	35	0	0	0	1	0	0
ARANSAS	8	0	0	0	0	0	8	0	0	0	0	0
ARCHER	3	0	0	0	0	0	0	0	0	1	0	2
ARMSTRONG	0	0	0	0	0	0	0	0	0	0	0	0
ATASCOSA	14	0	0	0	0	0	14	0	0	0	0	0
AUSTIN	5	4	0	1	0	0	0	0	0	0	0	0
BAILEY	1	0	0	0	0	0	0	0	0	1	0	0
BANDERA	14	0	0	13	0	0	1	0	0	0	0	0
BASTROP	12	9	0	2	0	0	0	0	0	0	1	0
BAYLOR	3	0	0	1	0	0	0	0	0	2	0	0
BEE	18	0	0	1	0	0	16	0	0	0	0	1
BELL	46	27	0	7	0	5	0	0	0	7	0	0
BEXAR	437	2	1	33	0	20	373	1	0	2	5	0
BLANCO	1	1	0	0	0	0	0	0	0	0	0	0
BORDEN	1	0	0	1	0	0	0	0	0	0	0	0
BOSQUE	2	2	0	0	0	0	0	0	0	0	0	0
BOWIE	26	0	0	3	0	1	0	19	0	1	0	2
BRAZORIA	21	15	0	1	0	2	1	0	0	1	1	0
BRAZOS	14	12	0	0	0	2	0	0	0	0	0	0
BREWSTER	3	0	1	1	0	0	0	0	0	1	0	0
BRISCOE	0	0	0	0	0	0	0	0	0	0	0	0
BROOKS	3	0	0	0	0	1	2	0	0	0	0	0
BROWN	19	0	3	7	0	2	1	0	0	0	0	6
BURLESON	8	5	0	3	0	0	0	0	0	0	0	0
BURNET	5	5	0	0	0	0	0	0	0	0	0	0
CALDWELL	18	6	1	8	0	0	3	0	0	0	0	0
CALHOUN	3	0	0	0	0	0	3	0	0	0	0	0
CALLAHAN	5	0	0	1	0	0	1	0	0	1	0	2
CAMERON	38	0	0	5	16	3	13	0	0	1	0	0
CAMP	4	0	0	0	0	0	0	4	0	0	0	0
CARSON	5	0	0	0	0	0	0	0	0	5	0	0
CASS	17	0	0	2	0	2	0	13	0	0	0	0
CASTRO	1	0	0	0	0	0	0	0	0	1	0	0
CHAMBERS	5	0	0	0	0	5	0	0	0	0	0	0
CHEROKEE	45	1	1	0	0	43	0	0	0	0	0	0

RESIDENTS
TEXAS STATE MENTAL HOSPITALS
AS OF
08/31/80

COUNTY OF RESIDENCE BY FACILITY

COUNTY OF RESIDENCE	TOTAL	AUSTIN	BIG SPRING	KERR- VILLE	RIO GR. MH	RUSK	SAN ANTONIO	TERRELL	TRIMS	VERNON	WACO CENTER	WICHITA FALLS
CHILDRESS	13	0	0	0	0	0	0	0	0	13	0	0
CLAY	8	0	0	0	0	0	0	0	0	1	0	7
COCHRAN	5	0	3	1	0	0	0	1	0	0	0	0
COKE	1	0	0	1	0	0	0	0	0	0	0	0
COLEMAN	8	0	1	2	0	1	0	0	0	1	0	3
COLL IN	36	0	0	0	0	0	1	8	0	4	0	23
COLL INGSWORTH	3	0	0	0	0	0	0	0	0	3	0	0
COLORADO	12	0	0	0	0	2	9	1	0	0	0	0
COMAL	13	0	0	1	0	0	11	0	0	1	0	0
COMANCHE	12	0	0	2	0	0	1	0	0	0	1	8
CONCHO	0	0	0	0	0	0	0	0	0	0	0	0
COOKE	23	0	0	0	0	0	0	1	0	3	0	19
CORYELL	9	5	0	1	0	0	0	0	0	1	1	1
COTTLE	4	0	0	0	0	0	0	0	0	4	0	0
CRANE	2	0	1	1	0	0	0	0	0	0	0	0
CROCKETT	2	0	2	0	0	0	0	0	0	0	0	0
CROSBY	0	0	0	0	0	0	0	0	0	0	0	0
CULBERSON	1	0	1	0	0	0	0	0	0	0	0	0
DALLAM	4	0	0	0	0	0	0	0	0	4	0	0
DALLAS	633	9	2	30	0	43	1	487	0	42	7	12
DAWSON	9	0	6	1	0	1	0	0	0	1	0	0
DEAF SMITH	7	0	0	0	0	0	0	1	0	6	0	0
DELTA	7	0	0	0	0	0	0	7	0	0	0	0
DENTON	49	0	0	2	0	0	0	7	0	4	0	36
DEWITT	15	1	0	5	0	0	9	0	0	0	0	0
DICKENS	3	0	0	0	0	1	0	0	0	2	0	0
DIMMIT	3	0	0	0	0	0	3	0	0	0	0	0
DONLEY	4	0	0	0	0	0	0	0	0	3	0	1
DUVAL	5	0	0	3	0	0	2	0	0	0	0	0
EASTLAND	17	0	1	1	0	0	0	0	0	2	0	13
ECTOR	32	1	22	4	0	3	0	0	0	1	0	1
EDWARDS	2	0	0	2	0	0	0	0	0	0	0	0
ELLIS	35	0	0	2	0	0	1	32	0	0	0	0
EL PASO	110	4	66	25	0	7	3	0	0	3	2	0
ERATH	19	2	1	1	0	1	0	0	0	0	0	14
FALLS	12	4	0	7	0	0	0	0	0	0	0	1
FANNIN	27	0	0	0	0	0	0	25	0	0	0	2

RESIDENTS
TEXAS STATE MENTAL HOSPITALS
AS OF
08/31/80

COUNTY OF RESIDENCE BY FACILITY

COUNTY OF RESIDENCE	TOTAL	AUSTIN	BIG SPRING	KERR-VILLE	RIO GR. MH	RUSK	SAN ANTONIO	TERRELL	TRIMS	VERNON	WACO CENTER	WICHITA FALLS
HOPKINS	19	0	0	2	0	0	0	16	0	0	0	1
HOUSTON	17	0	1	0	0	16	0	0	0	0	0	0
HOWARD	48	1	39	4	0	4	0	0	0	0	0	0
HUDSPETH	0	0	0	0	0	0	0	0	0	0	0	0
HUNT	39	0	0	2	0	0	0	35	0	1	1	0
HUTCHINSON	13	0	0	1	0	0	0	0	0	12	0	0
IRION	0	0	0	0	0	0	0	0	0	0	0	0
JACK	7	0	0	0	0	0	0	0	0	1	0	6
JACKSON	5	0	0	1	0	0	4	0	0	0	0	0
JASPER	8	0	0	0	0	7	0	1	0	0	0	0
JEFF DAVIS	1	0	1	0	0	0	0	0	0	0	0	0
JEFFERSON	143	1	0	1	0	137	0	1	0	2	0	1
JIM HOGG	3	0	0	0	2	0	1	0	0	0	0	0
JIM WELLS	7	0	0	0	3	0	4	0	0	0	0	0
JOHNSON	12	5	0	3	0	1	0	2	0	0	0	1
JONES	19	0	16	3	0	0	0	0	0	0	0	0
KARNES	13	0	0	3	0	0	10	0	0	0	0	0
KAUFMAN	48	0	0	2	0	2	0	44	0	0	0	0
KENDALL	5	0	0	2	0	0	3	0	0	0	0	0
KENEDY	0	0	0	0	0	0	0	0	0	0	0	0
KENT	0	0	0	0	0	0	0	0	0	0	0	0
KERR	91	2	0	88	0	0	1	0	0	0	0	0
KIMBLE	14	0	0	13	0	0	1	0	0	0	0	0
KING	0	0	0	0	0	0	0	0	0	0	0	0
KINNEY	1	0	0	0	0	0	1	0	0	0	0	0
KLEBERG	5	0	0	1	0	0	4	0	0	0	0	0
KNOX	7	0	0	0	0	0	0	0	0	6	0	1
LAMAR	29	0	0	4	0	0	0	23	0	2	0	0
LAMB	11	0	1	1	0	0	0	0	0	9	0	0
LAMPASAS	6	3	0	1	0	0	0	0	0	1	1	0
LASALLE	2	0	0	0	0	0	2	0	0	0	0	0
LAVACA	8	0	0	3	0	0	5	0	0	0	0	0
LEE	1	1	0	0	0	0	0	0	0	0	0	0
LEON	7	0	0	1	0	6	0	0	0	0	0	0
LIBERTY	13	0	0	0	0	13	0	0	0	0	0	0
LIMESTONE	9	4	1	0	0	2	0	2	0	0	0	0
LIPSCOMB	1	0	0	0	0	0	0	0	0	1	0	0

RESIDENTS
TEXAS STATE MENTAL HOSPITALS
AS OF
08/31/80

COUNTY OF RESIDENCE BY FACILITY

COUNTY OF RESIDENCE	TOTAL	AUSTIN	BIG SPRING	KERR- VILLE	RIO GR. MH	RUSK	SAN ANTONIO	TERRELL	TRIMS	VERNON	WACO CENTER	WICHITA FALLS
LIVE OAK	5	0	0	0	0	0	5	0	0	0	0	0
LLANO	16	3	0	13	0	0	0	0	0	0	0	0
LOVING	0	0	0	0	0	0	0	0	0	0	0	0
LUBBOCK	82	1	59	4	0	7	0	0	0	4	2	5
LYNN	5	0	3	2	0	0	0	0	0	0	0	0
MCCULLOCH	3	0	0	2	0	0	1	0	0	0	0	0
MCLENNAN	51	29	1	8	0	3	0	0	0	7	3	0
MCJULLEN	0	0	0	0	0	0	0	0	0	0	0	0
MADISON	1	0	0	0	0	0	0	0	0	1	0	0
MARION	10	0	0	0	0	9	0	1	0	0	0	0
MARTIN	6	0	5	0	0	0	0	0	0	0	0	1
MASON	12	0	0	12	0	0	0	0	0	0	0	0
MATAGORDA	17	1	0	4	0	1	11	0	0	0	0	0
MAVERICK	5	0	0	0	0	0	5	0	0	0	0	0
MEDINA	15	0	0	4	0	0	11	0	0	0	0	0
MENARD	6	0	0	6	0	0	0	0	0	0	0	0
MIDLAND	27	1	19	2	0	1	0	0	0	2	0	2
MILAM	15	8	0	7	0	0	0	0	0	0	0	0
MILLS	1	0	0	0	0	0	0	0	0	0	1	0
MITCHELL	6	0	4	2	0	0	0	0	0	0	0	0
MONTAGUE	13	0	0	0	0	0	0	0	0	2	0	11
MONTGOMERY	37	0	0	0	0	33	0	0	1	3	0	0
MOORE	9	0	0	2	0	0	0	0	0	6	0	1
MORRIS	9	0	0	1	0	1	0	7	0	0	0	0
MOTLEY	1	0	0	0	0	0	0	0	0	1	0	0
NACOGDOCHES	20	0	0	0	0	20	0	0	0	0	0	0
NAVARRO	29	1	0	2	0	0	1	25	0	0	0	0
NEWTON	1	0	0	0	0	1	0	0	0	0	0	0
NOLAN	8	0	5	1	0	1	0	0	0	0	0	1
NUECES	64	1	0	4	0	3	56	0	0	0	0	0
OCHILTREE	8	0	0	0	0	1	0	0	0	7	0	0
OLDHAM	0	0	0	0	0	0	0	0	0	0	0	0
ORANGE	24	1	0	1	0	22	0	0	0	0	0	0
PALO PINTO	15	0	0	0	1	1	0	0	0	1	0	12
PANOLA	15	0	0	0	0	15	0	0	0	0	0	0
PARKER	19	0	0	1	0	0	0	0	0	3	0	15
PARMER	4	0	0	0	0	0	0	0	0	3	0	1

RESIDENTS
TEXAS STATE MENTAL HOSPITALS
AS OF
08/31/80

COUNTY OF RESIDENCE BY FACILITY

COUNTY OF RESIDENCE	TOTAL	AUSTIN	BIG SPRING	KERR- VILLE	RIO GR. MH	RUSK	SAN ANTONIO	TERRELL	TRIMS	VERNON	WACO CENTER	WICHITA FALLS
TERRY	2	0	2	0	0	0	0	0	0	0	0	0
THROCKMORTON	2	0	0	0	0	0	0	0	0	2	0	0
TITUS	11	0	0	0	0	0	0	11	0	0	0	0
TOM GREEN	34	0	23	8	0	1	0	0	0	1	1	0
TRAVIS	187	140	1	22	0	15	2	0	0	3	4	0
TRINITY	1	0	0	0	0	1	0	0	0	0	0	0
TYLER	4	0	0	0	0	3	0	0	0	0	1	0
UPSHUR	10	0	0	0	0	1	0	7	0	1	0	1
UPTON	3	0	2	1	0	0	0	0	0	0	0	0
UVALDE	8	0	0	1	0	0	7	0	0	0	0	0
VAL VERDE	10	0	0	1	0	0	8	0	0	1	0	0
VAN ZANDT	25	0	0	3	0	0	0	21	0	0	1	0
VICTORIA	18	1	0	1	0	2	13	0	0	0	1	0
WALKER	14	0	0	1	0	12	1	0	0	0	0	0
WALLER	2	2	0	0	0	0	0	0	0	0	0	0
WARD	6	0	5	1	0	0	0	0	0	0	0	0
WASHINGTON	8	6	0	1	0	0	0	1	0	0	0	0
WEBB	16	0	0	1	6	0	9	0	0	0	0	0
WHARTON	21	0	0	10	0	0	11	0	0	0	0	0
WHEELER	9	0	0	0	0	0	0	0	0	9	0	0
WICHITA	177	1	0	3	0	7	0	0	0	19	3	144
WILBARGER	35	0	0	0	0	2	0	0	0	32	0	1
WILLACY	6	0	0	0	1	0	5	0	0	0	0	0
WILLIAMSON	24	21	0	1	0	0	0	0	0	0	2	0
WILSON	4	1	0	0	0	0	3	0	0	0	0	0
WINKLER	2	0	2	0	0	0	0	0	0	0	0	0
WISE	13	0	0	0	0	0	0	1	0	0	0	12
WOOD	17	0	0	0	0	0	0	16	0	0	1	0
YDAKUM	0	0	0	0	0	0	0	0	0	0	0	0
YOUNG	23	0	0	0	0	0	0	0	0	22	0	1
ZAPATA	0	0	0	0	0	0	0	0	0	0	0	0
ZAVALA	5	0	0	0	0	0	5	0	0	0	0	0
TEXAS COUNTY UNKNOWN	37	22	0	0	0	12	1	2	0	0	0	0
OUT OF STATE	72	21	0	2	1	13	15	13	0	1	0	6
NOT REPORTED	0	0	0	0	0	0	0	0	0	0	0	0
TOTAL	5608	800	405	602	35	928	768	874	31	492	53	620

SUMMARY CLIENT MOVEMENT
TEXAS STATE MENTAL HOSPITALS
DURING THE PERIOD FROM
09/01/79 TO 08/31/80

BY COUNTY OF RESIDENCE/DESTINATION

COUNTY	RESIDENTS	FIRST ADMISSIONS	READMISSIONS	DIRECT ADMISSIONS	DISCHARGES
ANDERSON	25	73	43	116	96
ANDREWS	7	24	20	44	31
ANGEL INA	36	67	75	142	133
ARANSAS	8	17	14	31	23
ARCHER	3	7	20	27	22
ARMSTRONG	0	0	1	1	3
ATASCOSA	14	22	27	49	44
AUSTIN	5	15	8	23	18
BAILLEY	1	5	4	9	7
BANDERA	14	9	5	14	11
BASTROP	12	22	27	49	48
BAYLOR	3	17	6	23	22
BEE	18	23	21	44	31
BELL	46	117	84	201	204
BEXAR	437	700	1158	1858	2010
BLANCO	1	2	3	5	5
BORDEN	1	0	0	0	0
BOSQUE	2	4	1	5	6
BOWIE	26	24	15	39	39
BRAZORIA	21	64	46	110	92
BRAZOS	14	46	39	85	87
BREWSTER	3	10	7	17	13
BRISCOE	0	2	3	5	4
BROOKS	3	7	3	10	7
BROWN	19	28	26	54	72
BURLESON	8	9	4	13	15
BURNET	5	15	16	31	24
CALDWELL	18	18	23	41	33
CALHOUN	3	15	18	33	23
CALLAHAN	5	10	2	12	13
CAMERON	38	134	175	309	311
CAMP	4	9	3	12	14
CARSON	5	3	4	7	6
CASS	17	24	27	51	38
CASTRO	1	0	3	3	3
CHAMBERS	5	16	5	21	14
CHEROKEE	45	57	80	137	156

SUMMARY CLIENT MOVEMENT
TEXAS STATE MENTAL HOSPITALS
DURING THE PERIOD FROM
09/01/79 TO 08/31/80

BY COUNTY OF RESIDENCE/DESTINATION

COUNTY	RESIDENTS	FIRST ADMISSIONS	READMISSIONS	DIRECT ADMISSIONS	DISCHARGES
CHILDRESS	13	16	23	39	28
CLAY	8	19	10	29	19
COCHRAN	5	2	5	7	4
COKE	1	3	2	5	2
COLEMAN	8	8	5	13	11
COLLIN	36	86	39	125	119
COLLINGSWORTH	3	10	4	14	12
COLORADO	12	26	26	52	45
COMAL	13	20	16	36	50
COMANCHE	12	11	8	19	17
CONCHO	0	2	0	2	2
COOKE	23	45	41	86	66
CORYELL	9	20	12	32	32
COTTLE	4	10	7	17	20
CRANE	2	9	2	11	12
CROCKETT	2	3	4	7	6
CROSBY	0	3	1	4	4
CULBERSON	1	2	1	3	2
DALLAM	4	5	0	5	4
DALLAS	633	965	993	1958	1861
DAWSON	9	23	18	41	24
DEAF SMITH	7	11	8	19	22
DELTA	7	4	4	8	5
DENTON	49	93	73	166	195
DEWITT	15	19	21	40	38
DICKENS	3	5	1	6	4
DIMMIT	3	13	11	24	21
DONLEY	4	7	9	16	13
DUVAL	5	5	8	13	12
EASTLAND	17	30	14	44	33
ECTOR	32	61	55	116	126
EDWARDS	2	0	0	0	0
ELLIS	35	29	41	70	56
EL PASO	110	99	87	186	150
ERATH	19	18	17	35	29
FALLS	12	4	8	12	15
FANNIN	27	18	21	39	44

SUMMARY CLIENT MOVEMENT
TEXAS STATE MENTAL HOSPITALS
DURING THE PERIOD FROM
09/01/79 TO 08/31/80

BY COUNTY OF RESIDENCE/DESTINATION

COUNTY	RESIDENTS	FIRST ADMISSIONS	READMISSIONS	DIRECT ADMISSIONS	DISCHARGES
FAYETTE	7	7	11	18	16
FISHER	2	4	4	8	6
FLOYD	6	7	1	8	7
FOARD	4	9	1	10	9
FORT BEND	14	47	31	78	63
FRANKLIN	5	13	9	22	17
FREESTONE	8	14	5	19	23
FRIO	7	11	9	20	15
GAINES	5	8	12	20	17
GALVESTON	32	30	22	52	55
GARZA	3	10	1	11	12
GILLESPIE	23	18	8	26	27
GLASSCOCK	0	0	1	1	1
GOLIAD	2	0	3	3	2
GONZALES	11	17	19	36	35
GRAY	19	30	17	47	39
GRAYSON	40	86	81	167	159
GREGG	56	108	84	192	177
GRIMES	12	10	10	20	17
GUADALUPE	13	35	38	73	61
HALE	29	34	19	53	46
HALL	11	4	14	18	13
HAMILTON	1	5	8	13	14
HANSFORD	2	7	1	8	6
HARDEMAN	12	9	9	18	17
HARDIN	19	40	46	86	74
HARRIS	491	1081	1099	2180	2175
HARRISON	25	26	25	51	47
HARTLEY	0	0	0	0	0
HASKELL	6	14	11	25	18
HAYS	10	37	31	68	68
HEMPHILL	1	7	1	8	9
HENDERSON	22	45	41	86	81
HIDALGO	22	90	50	140	143
HILL	8	14	1	15	10
HOCKLEY	9	19	16	35	26
HOOD	3	13	3	16	14

SUMMARY CLIENT MOVEMENT
TEXAS STATE MENTAL HOSPITALS
DURING THE PERIOD FROM
09/01/79 TO 08/31/80

BY COUNTY OF RESIDENCE/DESTINATION

COUNTY	RESIDENTS	FIRST ADMISSIONS	READMISSIONS	DIRECT ADMISSIONS	DISCHARGES
HOPKINS	19	23	27	50	41
HOUSTON	17	14	27	41	30
HOWARD	48	94	147	241	319
HUDSPETH	0	4	1	5	6
HUNT	39	67	62	129	114
HUTCHINSON	13	27	9	36	27
IRION	0	0	0	0	1
JACK	7	15	7	22	21
JACKSON	5	10	11	21	17
JASPER	8	14	14	28	38
JEFF DAVIS	1	1	0	1	0
JEFFERSON	143	179	231	410	349
JIM HOGG	3	4	5	9	8
JIM WELLS	7	21	27	48	51
JOHNSON	12	30	21	51	48
JONES	19	27	18	45	36
KARNES	13	7	16	23	19
KAUFMAN	48	70	81	151	197
KENDALL	5	16	6	22	32
KENEDY	0	0	0	0	0
KENT	0	0	1	1	2
KERR	91	78	55	133	130
KIMBLE	14	7	8	15	13
KING	0	0	0	0	0
KINNEY	1	3	3	6	5
KLEBERG	5	27	27	54	55
KNOX	7	5	8	13	12
LAMAR	29	35	40	75	81
LAMB	11	13	6	19	13
LAMPASAS	6	11	15	26	25
LASALLE	2	2	9	11	12
LAVACA	8	11	13	24	19
LEE	1	11	9	20	15
LEON	7	8	11	19	14
LIBERTY	13	44	31	75	71
LIMESTONE	9	14	7	21	19
LIPSCOMB	1	2	1	3	4

SUMMARY CLIENT MOVEMENT
TEXAS STATE MENTAL HOSPITALS
DURING THE PERIOD FROM
09/01/79 TO 08/31/80

BY COUNTY OF RESIDENCE/DESTINATION

COUNTY	RESIDENTS	FIRST ADMISSIONS	READMISSIONS	DIRECT ADMISSIONS	DISCHARGES
LIVE OAK	5	2	6	8	7
LLANO	16	19	9	28	20
LOVING	0	0	0	0	0
LUBBOCK	82	160	182	342	339
LYNN	5	6	2	8	4
MCCULLOCH	3	2	3	5	5
MCLENNAN	51	104	74	178	203
MCMULLEN	0	0	0	0	0
MADISON	1	4	5	9	9
MARION	10	12	11	23	16
MARTIN	6	7	11	18	15
MASON	12	9	5	14	16
MATAGORDA	17	40	49	89	75
MAVERICK	5	18	21	39	37
MEDINA	15	23	27	50	55
MENARD	6	5	8	13	9
MIDLAND	27	66	33	99	82
MILAM	15	16	21	37	31
MILLS	1	2	1	3	1
MITCHELL	6	8	10	18	19
MONTAGUE	13	20	34	54	44
MONTGOMERY	37	73	63	136	120
MOORE	9	11	4	15	12
MORRIS	9	13	20	33	18
MOTLEY	1	3	0	3	6
NACOGDOCHES	20	32	50	82	111
NAVARRO	29	36	53	89	68
NEWTON	1	8	11	19	17
NOLAN	8	19	12	31	28
NUECES	64	78	117	195	171
OCHILTREE	8	25	10	35	31
OLDHAM	0	1	0	1	2
ORANGE	24	48	38	86	74
PALO PINTO	15	39	35	74	71
PANOLA	15	11	17	28	23
PARKER	19	24	15	39	34
PARMER	4	2	5	7	4

SUMMARY CLIENT MOVEMENT
TEXAS STATE MENTAL HOSPITALS
DURING THE PERIOD FROM
09/01/79 TO 08/31/80

BY COUNTY OF RESIDENCE/DESTINATION

COUNTY	RESIDENTS	FIRST ADMISSIONS	READMISSIONS	DIRECT ADMISSIONS	DISCHARGES
PECOS	4	16	6	22	16
POLK	14	24	21	45	53
POTTER	68	125	46	171	137
PRES IDIO	5	5	6	11	7
RAINS	3	5	4	9	6
RANDALL	10	19	14	33	29
REAGAN	4	4	7	11	11
REAL	3	5	2	7	9
RED RIVER	13	9	15	24	17
REEVES	11	28	21	49	31
REFUGIO	4	5	9	14	13
ROBERTS	2	3	1	4	2
ROBERTSON	9	16	12	28	27
ROCKWALL	6	12	6	18	16
RUNNELS	6	8	11	19	16
RUSK	30	44	53	97	81
SABINE	6	3	8	11	11
SAN AUGUSTINE	11	8	25	33	29
SAN JACINTO	5	14	5	19	12
SAN PATRICIO	26	50	73	123	110
SAN SABA	2	4	4	8	9
SCHLEICHER	3	1	2	3	3
SCURRY	8	15	21	36	31
SHACKEL FORD	1	4	4	8	10
SHELBY	14	16	28	44	48
SHERMAN	0	1	0	1	2
SMITH	71	108	121	229	220
SOMERVELL	1	5	0	5	4
STARR	5	14	31	45	43
STEPHENS	4	11	13	24	23
STERLING	0	0	0	0	0
STONEWALL	1	6	2	8	7
SUTTON	4	8	2	10	12
SWISHER	5	13	8	21	23
TARRANT	251	257	229	486	480
TAYLOR	63	145	119	264	242
TERRELL	0	1	0	1	3

SUMMARY CLIENT MOVEMENT
TEXAS STATE MENTAL HOSPITALS
DURING THE PERIOD FROM
09/01/79 TO 08/31/80

BY COUNTY OF RESIDENCE/DESTINATION

COUNTY	RESIDENTS	FIRST ADMISSIONS	READMISSIONS	DIRECT ADMISSIONS	DISCHARGES
TERRY	2	12	10	22	19
THROCKMORTON	2	4	3	7	7
TITUS	11	15	19	34	34
TOM GREEN	34	78	133	211	206
TRAVIS	187	459	761	1220	1414
TRINITY	1	12	12	24	26
TYLER	4	13	9	22	26
UPSHUR	10	20	15	35	29
UPTON	3	3	1	4	5
UVALDE	8	15	22	37	33
VAL VERDE	10	21	29	50	40
VAN ZANDT	25	44	36	80	75
VICTORIA	18	31	29	60	62
WALKER	14	23	14	37	39
WALLER	2	6	10	16	17
WARD	6	32	19	51	32
WASHINGTON	8	9	9	18	18
WEBB	16	58	70	128	127
WHARTON	21	16	24	40	39
WHEELER	9	14	3	17	10
WICHITA	177	216	364	580	619
WILBARGER	35	54	37	91	128
WILLACY	6	6	2	8	12
WILLIAMSON	24	63	72	135	148
WILSON	4	10	18	28	25
WINKLER	2	13	18	31	24
WISE	13	20	18	38	28
WOOD	17	32	35	67	58
YOAKUM	0	2	5	7	9
YOUNG	23	43	21	64	63
ZAPATA	0	5	8	13	18
ZAVALA	5	10	17	27	20
TEXAS COUNTY UNKNOWN	37	87	66	153	54
OUT OF STATE	72	348	89	437	545
NOT REPORTED	0	0	0	0	1
TOTAL	5608	9874	10196	20070	19724

II. TEXAS STATE SCHOOLS FOR THE MENTALLY RETARDED

TEXAS STATE SCHOOLS FOR THE MENTALLY RETARDED
MOVEMENT COMPARISON TO PREVIOUS YEAR

M O V E M E N T	FISCAL YEAR 1979*	FISCAL YEAR 1980	PERCENT CHANGE
ADDITIONS:			
DIRECT ADMISSIONS	616	597	- 3.08
ADMISSIONS FROM REGISTER FOR STATE SCHOOL PLACEMENT**	286**	235**	- 17.83**
PERMANENT & TEMPORARY TRANSFERS-IN	156	264	+ 69.23
TOTAL ADDITIONS	772	861	+ 11.53
SEPARATIONS:			
DISCHARGES	838	658	- 21.48
PERMANENT TRANSFERS-OUT & DEATHS	329	397	+ 20.67
TOTAL SEPARATIONS	1167	1055	- 9.60
IN RESIDENCE AT END OF FISCAL YEAR	10141	10012	- 1.27

*FIGURES MAY DIFFER FROM "DATA BOOK 1979 VOLUME A" DUE TO DATA RECEIVED AFTER PUBLICATION.

**ADMISSIONS FROM REGISTER FOR STATE SCHOOL PLACEMENT ARE INCLUDED IN DIRECT ADMISSIONS.

NOTE: EXCLUDED FROM THIS TABLE FOR FISCAL YEAR 1980 ARE 16 REGISTER PLACEMENTS IN NON-STATE SCHOOL FACILITIES: 12 IN THE RUSK STATE HOSPITAL MR UNIT; 4 IN THE EL PASO CENTER FOR HUMAN DEVELOPMENT.

TOTAL CLIENT MOVEMENT BY FACILITY
TEXAS STATE SCHOOLS FOR THE MENTALLY RETARDED
DURING THE PERIOD FROM
09/01/79 TO 08/31/80

	TOTAL	ABILENE	AUSTIN	BREN HAM	CORPUS CHRISTI	DENTON	FORT WORTH	LUB BOCK	LUFKIN	MEXIA	RICH MOND	RIO GR.	SAN HR	SAN ANGELO	SAN ANTONIO	TRAVIS
BEGINNING CASELOAD	11372	1371	1076	459	546	1241	459	602	706	1524	1009	159	683	199	1338	
RESIDENTS	10141	1273	920	424	484	1085	403	512	642	1387	902	115	617	194	1183	
ON FURLOUGH/UD/ CONSIGNMENT	1231	98	156	35	62	156	56	90	64	137	107	44	66	5	155	
MOVEMENT IN																
DIRECT ADMISSIONS	597	85	35	27	25	0	202	57	31	41	36	5	13	24	16	
FIRST ADMISSIONS	407	79	26	24	10	0	97	46	31	21	23	3	13	24	10	
READMISSIONS	190	6	9	3	15	0	105	11	0	20	13	2	0	0	6	
TRANSFERS IN	264	6	5	6	1	5	0	1	6	3	0	0	135	94	2	
PERMANENT	261	6	3	6	1	5	0	1	6	3	0	0	135	93	2	
TEMPORARY	3	0	2	0	0	0	0	0	0	0	0	0	0	1	0	
ALL ADDITIONS	861	91	40	33	26	5	202	58	37	44	36	5	148	118	18	
RETURN FROM FUR/UD/CONSIGNMENT	11217	889	1055	807	467	1672	600	781	954	1097	1333	211	333	341	677	
MOVEMENT OUT																
DISCHARGES	658	27	32	16	30	67	154	37	19	79	17	11	41	3	125	
PERMANENT TRANSFER OUT	249	116	29	9	8	20	0	7	2	6	10	1	0	0	41	
DEATH IN INSTITUTION	98	24	7	3	2	14	3	8	5	14	4	0	6	0	8	
DEATH OUT OF INSTITUTION	50	0	6	0	4	6	3	1	0	4	6	0	4	1	15	
TOTAL SEPARATIONS	1055	167	74	28	44	107	160	53	26	103	37	12	51	4	189	
ENDING CASELOAD	11178	1295	1042	464	528	1139	501	607	717	1465	1008	152	780	313	1167	
RESIDENTS	10012	1197	889	437	487	964	462	516	648	1274	892	116	740	305	1085	
ON FURLOUGH/UD/ CONSIGNMENT	1166	98	153	27	41	175	39	91	69	191	116	36	40	8	82	

DIRECT ADMISSIONS
TEXAS STATE SCHOOLS FOR THE MENTALLY RETARDED
DURING THE PERIOD FROM
09/01/79 TO 08/31/80

SEX AND ETHNICITY BY FACILITY

	TOTAL	ABILENE	AUSTIN	BREN HAM	CORPUS CHRISTI	DENTON	FORT WORTH	LUB BOCK	LUFKIN	MEXIA	RICH RIO MOND GR.	SAN MR ANGELO	SAN ANTONIO	TRAVIS	
SEX															
MALE	369	40	27	11	14	0	128	44	18	31	21	1	6	10	10
FEMALE	228	45	8	16	11	0	74	13	13	10	15	4	7	6	6
TOTAL	597	85	35	27	25	0	202	57	31	41	36	5	13	24	16
ETHNICITY															
WHITE	406	54	23	22	9	0	141	32	27	31	25	2	12	16	12
SPANISH SURNAME	87	20	6	1	14	0	9	20	1	1	4	3	1	5	2
BLACK	93	10	6	3	2	0	47	3	3	9	6	0	0	2	2
OTHER	11	1	0	1	0	0	5	2	0	0	1	0	0	1	0
TOTAL	597	85	35	27	25	0	202	57	31	41	36	5	13	24	16

DIRECT ADMISSIONS
TEXAS STATE SCHOOLS FOR THE MENTALLY RETARDED
DURING THE PERIOD FROM
09/01/79 TO 08/31/80

AGE BY FACILITY

AGE	TOTAL	ABILENE	AUSTIN	BREN HAM	CORPUS CHRISTI	DENTON	FORT WORTH	LUB BOCK	LUFKIN	MEXIA	RICH MOND	RIO GR.	SAN MR	SAN ANGELO	SAN ANTONIO	TRAVIS
41	0	0	0	0	0	0	0	0	0	0	0	0	0	0	0	0
42	1	0	0	0	0	0	1	0	0	0	0	0	0	0	0	0
43	2	0	0	0	0	0	0	0	1	0	0	0	0	1	0	0
44	0	0	0	0	0	0	0	0	0	0	0	0	0	0	0	0
45	0	0	0	0	0	0	0	0	0	0	0	0	0	0	0	0
46	0	0	0	0	0	0	0	0	0	0	0	0	0	0	0	0
47	1	0	0	0	0	0	0	0	1	0	0	0	0	0	0	0
48	2	0	0	1	0	0	0	0	0	0	1	0	0	0	0	0
49	3	0	0	0	0	0	2	0	0	1	0	0	0	0	0	0
50	0	0	0	0	0	0	0	0	0	0	0	0	0	0	0	0
51	2	0	0	0	0	0	0	0	0	0	0	0	0	2	0	0
52	2	0	0	0	0	0	0	0	0	0	1	0	0	1	0	0
53	1	0	0	0	0	0	0	0	0	0	0	0	0	1	0	0
54	0	0	0	0	0	0	0	0	0	0	0	0	0	0	0	0
55	0	0	0	0	0	0	0	0	0	0	0	0	0	0	0	0
56	0	0	0	0	0	0	0	0	0	0	0	0	0	0	0	0
57	1	0	0	0	0	0	1	0	0	0	0	0	0	0	0	0
58	2	1	0	0	0	0	0	0	0	1	0	0	0	0	0	0
59	1	0	0	0	0	0	0	0	0	0	0	0	0	1	0	0
60	0	0	0	0	0	0	0	0	0	0	0	0	0	0	0	0
61	1	1	0	0	0	0	0	0	0	0	0	0	0	0	0	0
62	0	0	0	0	0	0	0	0	0	0	0	0	0	0	0	0
63	0	0	0	0	0	0	0	0	0	0	0	0	0	0	0	0
64	0	0	0	0	0	0	0	0	0	0	0	0	0	0	0	0
65	0	0	0	0	0	0	0	0	0	0	0	0	0	0	0	0
66	0	0	0	0	0	0	0	0	0	0	0	0	0	0	0	0
67	0	0	0	0	0	0	0	0	0	0	0	0	0	0	0	0
68	0	0	0	0	0	0	0	0	0	0	0	0	0	0	0	0
69	0	0	0	0	0	0	0	0	0	0	0	0	0	0	0	0
70	0	0	0	0	0	0	0	0	0	0	0	0	0	0	0	0
71	0	0	0	0	0	0	0	0	0	0	0	0	0	0	0	0
72	0	0	0	0	0	0	0	0	0	0	0	0	0	0	0	0
73	0	0	0	0	0	0	0	0	0	0	0	0	0	0	0	0
74	0	0	0	0	0	0	0	0	0	0	0	0	0	0	0	0
75 & OVER	0	0	0	0	0	0	0	0	0	0	0	0	0	0	0	0
TOTAL	597	85	35	27	25	0	202	57	31	41	36	5	13	24	16	

DIRECT ADMISSIONS
TEXAS STATE SCHOOLS FOR THE MENTALLY RETARDED
DURING THE PERIOD FROM
09/01/79 TO 08/31/80

TYPE OF COMMITMENT BY FACILITY

TYPE OF COMMITMENT	TOTAL	ABILENE	AUSTIN	BREN HAM	CORPUS CHRISTI	DENTON	FORT WORTH	LUB BOCK	LUFKIN	MEXIA	RICH RIO MOND GR.	SAN MR ANGELO	SAN ANTONIO	TRAVIS	
VOLUNTARY															
NUMBER	395	67	24	22	11	0	136	3	31	32	24	3	11	21	10
PERCENT	66.16	78.82	68.57	81.48	44.00	0.00	67.33	5.26	100.00	78.05	66.67	60.00	84.62	87.50	62.50
INVOLUNTARY															
NUMBER	30	1	4	0	1	0	9	3	0	1	0	2	2	3	4
PERCENT	5.03	1.18	11.43	0.00	4.00	0.00	4.46	5.26	0.00	2.44	0.00	40.00	15.38	12.50	25.00
CRISIS INTERVENTION															
NUMBER	23	4	2	0	12	0	4	0	0	0	1	0	0	0	0
PERCENT	3.85	4.71	5.71	0.00	48.00	0.00	1.97	0.01	0.00	0.00	2.77	0.00	0.00	0.00	0.00
NOT REPORTED															
NUMBER	149	13	5	5	1	0	53	51	0	8	11	0	0	0	2
PERCENT	24.96	15.29	14.29	18.52	4.00	0.00	26.24	89.47	0.00	19.51	30.56	0.00	0.00	0.00	12.50
TOTAL															
NUMBER	597	85	35	27	25	0	202	57	31	41	36	5	13	24	16
PERCENT	100.00	14.24	5.86	4.52	4.19	0.00	33.84	9.55	5.19	6.87	6.03	0.84	2.18	4.02	2.68

DIRECT ADMISSIONS
TEXAS STATE SCHOOLS FOR THE MENTALLY RETARDED
DURING THE PERIOD FROM
09/01/79 TO 08/31/80

INTELLIGENCE QUOTIENT AND ADAPTIVE BEHAVIOR LEVEL BY FACILITY

I. Q. SCORE	TOTAL	ABILENE	AUSTIN	BREN CORPUS		FORT WORTH	LUB BOCK	LUFKIN	MEXIA	RICH MOND	RIO GR. NR	SAM ANGELO	SAN ANTONIO	TRAVIS	
				HAM	CHRISTI										DENTON
0 - 19	106	30	2	11	2	0	39	3	6	3	5	0	3	1	1
20 - 34	75	22	3	6	3	0	17	3	3	5	6	0	2	2	3
35 - 49	61	15	3	6	0	0	8	4	3	5	6	1	5	3	2
50 - 69	37	3	8	0	1	0	9	2	2	5	1	0	2	1	3
70 - 80	3	0	0	0	0	0	0	2	1	0	0	0	0	0	0
OVER 80	0	0	0	0	0	0	0	0	0	0	0	0	0	0	0
OTHER MEAS. OF INTELL. FUNCT.	103	14	15	3	2	0	3	23	15	2	12	1	1	7	5
NOT REPORTED	212	1	4	1	17	0	126	20	1	21	6	3	0	10	2
TOTAL	597	85	35	27	25	0	202	57	31	41	36	5	13	24	16
ADAPTIVE BEHAVIOR LEVEL															
PROFOUND	197	41	15	12	5	0	44	24	20	3	14	0	2	10	7
SEVERE	116	31	11	10	3	0	14	5	6	8	12	0	8	2	6
MODERATE	61	12	5	4	2	0	9	5	4	7	5	2	3	2	1
MILD	19	0	2	0	0	0	10	3	0	3	0	0	0	0	1
NO RETARDATION	1	1	0	0	0	0	0	0	0	0	0	0	0	0	0
NOT REPORTED	203	0	2	1	15	0	125	20	1	20	5	3	0	10	1
TOTAL	597	85	35	27	25	0	202	57	31	41	36	5	13	24	16

DIRECT ADMISSIONS
TEXAS STATE SCHOOLS FOR THE MENTALLY RETARDED
DURING THE PERIOD FROM
09/01/79 TO 08/31/80

INTELLIGENCE QUOTIENT AND ADAPTIVE BEHAVIOR LEVEL BY AGE

I. Q. SCORE	TOTAL	0 - 12	13 - 17	18 - 24	25 - 34	35 - 44	45 - 54	55 - 64	65 & OVER
0 - 19	106	66	13	10	8	4	4	1	0
20 - 34	75	37	20	8	5	1	2	2	0
35 - 49	61	14	27	10	3	4	2	1	0
50 - 69	37	5	8	12	8	2	1	1	0
70 - 80	3	2	1	0	0	0	0	0	0
OVER 80	0	0	0	0	0	0	0	0	0
OTHER MEAS. OF INTELL. FUNCT.	103	58	20	14	8	2	1	0	0
NOT REPORTED	212	106	60	20	20	5	1	0	0
TOTAL	597	288	149	74	52	18	11	5	0
ADAPTIVE BEHAVIOR LEVEL									
PROFOUND	197	113	26	27	16	9	5	1	0
SEVERE	116	51	35	11	8	3	4	4	0
MODERATE	61	20	22	11	6	1	1	0	0
MILD	19	1	8	5	3	2	0	0	0
NO RETARDATION	1	0	1	0	0	0	0	0	0
NOT REPORTED	203	103	57	20	19	3	1	0	0
TOTAL	597	288	149	74	52	18	11	5	0

DIRECT ADMISSIONS
TEXAS STATE SCHOOLS FOR THE MENTALLY RETARDED
DURING THE PERIOD FROM
09/01/79 TO 08/31/80

SENSORY AND MOBILITY IMPAIRMENT BY FACILITY

VISUAL IMPAIRMENT	TOTAL	ABILENE	AUSTIN	BREN CORPUS		DENTON	FORT WORTH	LUB BOCK	LUFKIN	MEXIA	RICH RIO		SAN		SAN ANTONIO	TRAVIS
				HAM	CHRISTI						MOND GR.	MR	ANGELO	ANTONIO		
MILD	81	12	5	2	0	0	25	4	4	7	9	0	5	4	4	4
MODERATE	46	7	2	2	0	0	21	2	2	4	3	0	1	1	1	1
SEVERE	82	20	2	2	2	0	35	12	3	1	1	0	0	2	2	2
TOTAL IMPAIRED	209	39	9	6	2	0	81	18	9	12	13	0	6	7	7	7
PERCENT OF DIRECT ADMISSIONS	35.01	45.88	25.71	22.22	8.00	0.00	40.10	31.58	29.03	29.27	36.11	0.00	46.15	29.17	43.75	43.75
HEARING IMPAIRMENT																
MILD	40	6	1	0	0	0	14	0	1	2	6	0	1	5	4	4
MODERATE	16	4	1	1	0	0	6	0	0	1	3	0	0	0	0	0
SEVERE	21	4	0	1	0	0	4	4	2	1	3	0	1	0	1	1
TOTAL IMPAIRED	77	14	2	2	0	0	24	4	3	4	12	0	2	5	5	5
PERCENT OF DIRECT ADMISSIONS	12.90	16.47	5.71	7.41	0.00	0.00	11.88	7.02	9.68	9.76	33.33	0.00	15.38	20.83	31.25	31.25
MOBILITY IMPAIRMENT																
MILD	90	16	3	1	1	0	38	6	3	3	11	0	2	4	2	2
MODERATE	40	8	2	3	0	0	17	1	0	0	4	0	2	1	2	2
SEVERE	102	26	6	2	0	0	43	11	7	0	5	0	0	2	0	0
BEDFAST	74	4	1	3	1	0	23	18	14	2	2	0	0	6	0	0
TOTAL IMPAIRED	306	54	12	9	2	0	121	36	24	5	22	0	4	13	4	4
PERCENT OF DIRECT ADMISSIONS	51.26	63.53	34.29	33.33	8.00	0.00	59.90	63.16	77.42	12.20	61.11	0.00	30.77	54.17	25.00	25.00

**DIRECT ADMISSIONS
TEXAS STATE SCHOOLS FOR THE MENTALLY RETARDED
DURING THE PERIOD FROM
09/01/79 TO 08/31/80**

MULTIPLE SENSORY IMPAIRMENT BY FACILITY

DEGREE OF IMPAIRMENT		TOTAL	ABILENE	AUSTIN	BREN HAM	CORPUS CHRISTI	DENTON	FORT WORTH	LUB BOCK	LUFKIN	MEXIA	RICH MOND	RIO GR. MR	SAN ANGELO	SAN ANTONIO	TRAVIS
VISION	HEARING															
MILD	MILD	8	1	0	0	0	0	2	0	0	0	3	0	0	0	2
MILD	MODERATE	4	0	0	0	0	0	3	0	0	0	1	0	0	0	0
MILD	SEVERE	3	1	0	0	0	0	0	0	0	1	1	0	0	0	0
MODERATE	MILD	6	0	0	0	0	0	1	0	0	2	1	0	0	1	1
MODERATE	MODERATE	0	0	0	0	0	0	0	0	0	0	0	0	0	0	0
MODERATE	SEVERE	3	0	0	0	0	0	0	1	1	0	0	0	1	0	0
SEVERE	MILD	8	2	0	0	0	0	4	0	0	0	0	0	0	1	1
SEVERE	MODERATE	6	4	0	1	0	0	0	0	0	0	1	0	0	0	0
SEVERE	SEVERE	9	2	0	1	0	0	2	3	1	0	0	0	0	0	0
TOTAL		47	10	0	2	0	0	12	4	2	3	7	0	1	2	4
PERCENT OF DIRECT ADMISSIONS		7.87	11.76	0.00	7.41	0.00	0.00	5.94	7.02	6.45	7.32	19.44	0.00	7.69	8.33	25.00

DIRECT ADMISSIONS
TEXAS STATE SCHOOLS FOR THE MENTALLY RETARDED
DURING THE PERIOD FROM
09/01/79 TO 08/31/80

CONVULSIVE DISORDER BY FACILITY

CONVULSIVE DISORDER	TOTAL	ABILENE	AUSTIN	BREN HAM	CORPUS CHRISTI	DENTON	FORT WORTH	LUB BOCK	LUFKIN	MEXIA	RICH MOND	RIO GR.	SAN MR	SAN ANGELO	SAN ANTONIO	TRAVIS
AKINETIC	2	0	0	0	0	0	1	0	0	0	0	0	0	0	1	0
AUTONOMIC	1	0	1	0	0	0	0	0	0	0	0	0	0	0	0	0
FOCAL	3	1	0	1	0	0	0	0	0	0	1	0	0	0	0	0
MAJOR MOTOR	104	30	15	4	0	0	10	11	14	1	6	0	0	0	7	6
MYOCLONIC	9	1	1	0	0	0	3	1	0	1	2	0	0	0	0	0
PETIT MAL	5	1	0	0	0	0	1	1	0	2	0	0	0	0	0	0
PSYCHOMOTOR	2	0	0	0	0	0	1	0	0	1	0	0	0	0	0	0
OTHER	32	10	4	1	0	0	11	2	1	0	1	0	0	0	2	0
UNSPECIFIED	90	2	0	7	1	0	56	9	3	3	5	0	3	1	0	0
TOTAL	248	45	21	13	1	0	83	24	18	8	15	0	3	11	6	6
NONE	301	39	13	14	1	0	113	31	13	27	18	3	8	12	9	9
NOT REPORTED	48	1	1	0	23	0	6	2	0	6	3	2	2	1	1	1
GRAND TOTAL	597	85	35	27	25	0	202	57	31	41	36	5	13	24	16	16

DIRECT ADMISSIONS
TEXAS STATE SCHOOLS FOR THE MENTALLY RETARDED
DURING THE PERIOD FROM
09/01/79 TO 08/31/80

MOTOR DYSFUNCTION BY FACILITY

MOTOR DYSFUNCTION	TOTAL	ABILENE	AUSTIN	BREN CORPUS		FORT WORTH	LUB		MEXIA	RICH RIO		SAN		SAN ANTONIO	TRAVIS
				HAM	CHRISTI		BOCK	LUFKIN		MOND	GR.	MR	ANGELO		
ATAXIA	3	1	0	0	0	0	1	0	0	0	1	0	0	0	0
HYPOTONIA	44	15	1	2	2	0	10	8	0	4	2	0	0	0	0
CHOREDATHETOSIS	3	1	0	0	0	0	0	0	0	2	0	0	0	0	0
DYSTONIA	1	1	0	0	0	0	0	0	0	0	0	0	0	0	0
RIGIDITY	6	0	4	0	0	0	1	0	1	0	0	0	0	0	0
TREMORS	2	0	2	0	0	0	0	0	0	0	0	0	0	0	0
SPASTICITY	133	22	2	5	1	0	61	12	11	2	6	0	1	8	2
OTHER	28	7	1	0	0	0	14	1	2	0	2	0	0	1	0
UNSPECIFIED	74	35	0	2	0	0	2	9	11	4	7	0	2	0	2
TOTAL	294	82	10	9	3	0	89	30	25	12	18	0	3	9	4
NONE	257	2	24	18	0	0	107	25	6	24	15	3	8	14	11
NOT REPORTED	46	1	1	0	22	0	6	2	0	5	3	2	2	1	1
GRAND TOTAL	597	85	35	27	25	0	202	57	31	41	36	5	13	24	16

DIRECT ADMISSIONS
TEXAS STATE SCHOOLS FOR THE MENTALLY RETARDED
DURING THE PERIOD FROM
09/01/79 TO 08/31/80

PSYCHIATRIC IMPAIRMENT BY FACILITY

PSYCHIATRIC IMPAIRMENT	TOTAL	ABILENE	AUSTIN	BREN CORPUS		FORT WORTH	LUB		MEXIA	RICH RIO		SAN		SAN ANTONIO	TRAVIS
				HAM	CHRISTE		BOCK	LUFKIN		MOND	GR.	MR	ANGELO		
PSYCHOSIS	2	0	0	0	0	0	1	0	0	0	0	0	0	1	0
NEUROSIS	1	0	0	0	0	1	0	0	0	0	0	0	0	0	0
CHARACTER	19	0	1	0	0	13	3	0	0	2	0	0	0	0	0
PSYCHOGENIC	2	0	0	0	0	1	0	0	1	0	0	0	0	0	0
OTHER	4	0	3	0	0	1	0	0	0	0	0	0	0	0	0
UNSPECIFIED	18	0	2	3	0	6	1	1	1	3	0	1	0	0	0
TOTAL	46	0	6	3	0	22	5	1	2	5	0	1	1	1	0
NONE	503	84	28	24	2	174	49	30	34	28	3	10	22	15	
NOT REPORTED	48	1	1	0	23	0	6	3	0	5	3	2	2	1	1
GRAND TOTAL	597	85	35	27	25	0	202	57	31	41	36	5	13	24	16

DIRECT ADMISSIONS
TEXAS STATE SCHOOLS FOR THE MENTALLY RETARDED
DURING THE PERIOD FROM
09/01/79 TO 08/31/80

PHYSICAL DIAGNOSIS BY FACILITY

PHYSICAL DIAGNOSIS (ICDA)	TOTAL	ABILENE	AUSTIN	BREN CORPUS		FORT WORTH	LUB		MEXIA	RICH RIO MOND GR.	SAN		SAN ANTONIO	TRAVIS	
				HAM	CHRISTI		BOCK	LUFKIN			MR	ANGELO			
INFECTIVE, PARASITIC	6	3	0	0	0	0	2	0	0	0	0	0	1	0	0
MALIGNANT NEOPLASMS	1	0	0	0	0	0	0	0	1	0	0	0	0	0	0
OTHER NEOPLASMS	1	0	0	0	0	0	1	0	0	0	0	0	0	0	0
ENDOCRINE, METABOLIC	13	0	0	0	1	0	3	1	0	3	1	1	2	1	0
BLOOD, BLOOD FNG DRG	1	0	0	0	0	0	1	0	0	0	0	0	0	0	0
NERVOUS SYSTEM	144	28	0	6	0	0	50	9	23	4	6	0	3	6	9
CIRCULATORY	5	1	1	0	0	0	2	0	0	0	0	0	1	0	0
RESPIRATORY	5	0	0	0	0	0	2	0	0	2	0	1	0	0	0
DIGESTIVE	4	1	0	0	1	0	2	0	0	0	0	0	0	0	0
GENITOURINARY	2	0	0	0	0	0	0	0	0	0	0	0	0	1	1
SKIN, SUBCUTANEOUS	2	0	1	0	0	0	0	0	0	0	0	0	0	1	0
MUSCULOSKELETAL	6	0	0	0	0	0	0	0	1	3	1	0	0	0	1
CONGENITAL ANOMALY	80	20	0	5	2	0	30	7	3	9	1	0	1	2	0
OTHER	21	6	0	0	0	0	13	0	0	1	0	0	0	1	0
ILL DEFINED, NONE	266	25	32	16	0	0	90	38	3	15	24	3	5	11	4
NOT REPORTED	40	1	1	0	21	0	6	2	0	4	3	0	0	1	1
TOTAL	597	85	35	27	25	0	202	57	31	41	36	5	13	24	16

DIRECT ADMISSIONS
TEXAS STATE SCHOOLS FOR THE MENTALLY RETARDED
DURING THE PERIOD FROM
09/01/79 TO 08/31/80

SOURCE OF REFERRAL BY FACILITY

REFERRED FROM	TOTAL	ABILENE	AUSTIN	BREN HAM	CORPUS CHRISTI	DENTON	FORT WORTH	LUB BOCK	LUFKIN	MEXIA	RICH MOND	RIO GR.	SAN MR ANGELO	SAN ANTONIO	TRAVIS
SELF, FAMILY, FRIEND SCHOOL	166	1	19	9	11	0	29	21	31	23	1	0	0	16	5
OUTREACH COMMUNITY MHR CENTER	4	0	2	0	0	0	0	0	0	0	0	0	0	0	2
INDEPENDENT LIVING HALFWAY HOUSE SHELTERED WORKSHOP	114	34	5	10	8	0	0	14	0	8	28	3	0	0	4
FOSTER HOME	0	0	0	0	0	0	0	0	0	0	0	0	0	0	0
STATE/COUNTY/ SOCIAL AGENCY HUMAN DEVELOPMENT CENTER	3	0	0	0	0	0	1	0	0	2	0	0	0	0	0
NURSING HOME	0	0	0	0	0	0	0	0	0	0	0	0	0	0	0
TDMHR INST	0	0	0	0	0	0	0	0	0	0	0	0	0	0	0
OTHER MHR INST/ MEDICAL FACILITY	194	4	2	4	2	0	170	7	0	3	1	0	0	0	1
COURT, LAW ENF. AGENCY	22	10	0	3	0	0	0	7	0	0	1	0	0	0	1
OTHER CONTACT SOURCE	2	1	0	0	0	0	1	0	0	0	0	0	0	0	0
NO REFERRAL	47	29	5	1	1	0	1	2	0	3	0	0	2	1	2
NOT REPORTED	7	1	1	0	0	0	0	3	0	1	0	0	0	1	0
TOTAL	8	1	0	0	3	0	0	3	0	1	0	0	0	0	0
	24	3	1	0	0	0	0	0	0	0	5	2	11	1	1
	1	1	0	0	0	0	0	0	0	0	0	0	0	0	0
	5	0	0	0	0	0	0	0	0	0	0	0	0	5	0
TOTAL	597	85	35	27	25	0	202	57	31	41	36	5	13	24	16

DIRECT ADMISSIONS
TEXAS STATE SCHOOLS FOR THE MENTALLY RETARDED
DURING THE PERIOD FROM
09/01/79 TO 08/31/80

COUNTY OF RESIDENCE BY ADAPTIVE BEHAVIOR LEVEL

COUNTY OF RESIDENCE	TOTAL	PROFOUND	SEVERE	MODERATE	MILD	NO RETARDATION	NOT REPORTED
ANDERSON	1	1	0	0	0	0	0
ANDREWS	1	0	1	0	0	0	0
ANGELINA	6	5	1	0	0	0	0
ARANSAS	0	0	0	0	0	0	0
ARCHER	0	0	0	0	0	0	0
ARMSTRONG	0	0	0	0	0	0	0
ATASCOSA	0	0	0	0	0	0	0
AUSTIN	0	0	0	0	0	0	0
BAILEY	0	0	0	0	0	0	0
BANDERA	1	0	1	0	0	0	0
BASTROP	2	0	1	0	0	0	1
BAYLOR	0	0	0	0	0	0	0
BEE	0	0	0	0	0	0	0
BELL	8	2	2	3	0	0	1
BEXAR	28	10	5	3	0	0	10
BLANCO	0	0	0	0	0	0	0
BORDEN	0	0	0	0	0	0	0
BOSQUE	2	0	1	1	0	0	0
BOWIE	2	1	0	1	0	0	0
BRAZORIA	2	2	0	0	0	0	0
BRAZOS	1	0	0	1	0	0	0
BREWSTER	0	0	0	0	0	0	0
BRISCOE	0	0	0	0	0	0	0
BROOKS	0	0	0	0	0	0	0
BROWN	1	0	1	0	0	0	0
BURLESON	0	0	0	0	0	0	0
BURNET	0	0	0	0	0	0	0
CALDWELL	0	0	0	0	0	0	0
CALHOUN	0	0	0	0	0	0	0
CALLAHAN	0	0	0	0	0	0	0
CAMERON	4	1	1	0	0	0	2
CAMP	0	0	0	0	0	0	0
CARSON	0	0	0	0	0	0	0
CASS	1	0	0	1	0	0	0
CASTRO	0	0	0	0	0	0	0
CHAMBERS	0	0	0	0	0	0	0
CHEROKEE	1	0	1	0	0	0	0

DIRECT ADMISSIONS
TEXAS STATE SCHOOLS FOR THE MENTALLY RETARDED
DURING THE PERIOD FROM
09/01/79 TO 08/31/80

COUNTY OF RESIDENCE BY ADAPTIVE BEHAVIOR LEVEL

COUNTY OF RESIDENCE	TOTAL	PROFOUND	SEVERE	MODERATE	MILD	NO RETARDATION	NOT REPORTED
CHILDRESS	0	0	0	0	0	0	0
CLAY	0	0	0	0	0	0	0
COCHRAN	1	0	1	0	0	0	0
COKE	0	0	0	0	0	0	0
COLEMAN	1	1	0	0	0	0	0
COLLIN	4	3	0	0	0	0	1
COLLINGSWORTH	0	0	0	0	0	0	0
COLORADO	1	1	0	0	0	0	0
COMAL	1	1	0	0	0	0	0
COMANCHE	2	1	1	0	0	0	0
CONCHO	0	0	0	0	0	0	0
COOKE	0	0	0	0	0	0	0
CORYELL	1	0	0	0	1	0	0
COTTLE	0	0	0	0	0	0	0
CRANE	0	0	0	0	0	0	0
CROCKETT	0	0	0	0	0	0	0
CROSBY	1	0	0	0	0	0	1
CULBERSON	0	0	0	0	0	0	0
DALLAM	0	0	0	0	0	0	0
DALLAS	99	22	9	7	4	0	57
DAWSON	1	1	0	0	0	0	0
DEAF SMITH	1	1	0	0	0	0	0
DELTA	0	0	0	0	0	0	0
DENTON	3	1	2	0	0	0	0
DEWITT	0	0	0	0	0	0	0
DICKENS	0	0	0	0	0	0	0
DIMMIT	0	0	0	0	0	0	0
DONLEY	0	0	0	0	0	0	0
DUVAL	1	0	0	0	0	0	1
EASTLAND	2	1	1	0	0	0	0
ECTOR	2	1	1	0	0	0	0
EDWARDS	0	0	0	0	0	0	0
ELLIS	4	2	1	0	0	0	1
EL PASO	5	5	0	0	0	0	0
ERATH	3	0	2	0	0	0	1
FALLS	0	0	0	0	0	0	0
FANNIN	0	0	0	0	0	0	0

DIRECT ADMISSIONS
TEXAS STATE SCHOOLS FOR THE MENTALLY RETARDED
DURING THE PERIOD FROM
09/01/79 TO 08/31/80

COUNTY OF RESIDENCE BY ADAPTIVE BEHAVIOR LEVEL

COUNTY OF RESIDENCE	TOTAL	PROFOUND	SEVERE	MODERATE	MILD	NO RETARDATION	NOT REPORTED
FAYETTE	0	0	0	0	0	0	0
FISHER	0	0	0	0	0	0	0
FLOYD	0	0	0	0	0	0	0
FOARD	0	0	0	0	0	0	0
FORT BEND	5	0	1	2	0	0	2
FRANKLIN	0	0	0	0	0	0	0
FREESTONE	1	0	1	0	0	0	0
FRIO	0	0	0	0	0	0	0
GAINES	1	1	0	0	0	0	0
GALVESTON	4	3	1	0	0	0	0
GARZA	0	0	0	0	0	0	0
GILLESPIE	0	0	0	0	0	0	0
GLASSCOCK	0	0	0	0	0	0	0
GOLIAD	0	0	0	0	0	0	0
GONZALES	0	0	0	0	0	0	0
GRAY	3	1	1	0	0	0	1
GRAYSON	5	4	1	0	0	0	0
GREGG	5	0	2	2	1	0	0
GRIMES	0	0	0	0	0	0	0
GUADALUPE	2	1	1	0	0	0	0
HALE	6	2	4	0	0	0	0
HALL	0	0	0	0	0	0	0
HAMILTON	1	0	1	0	0	0	0
HANSFORD	0	0	0	0	0	0	0
HARDEMAN	0	0	0	0	0	0	0
HARDIN	1	1	0	0	0	0	0
HARRIS	42	18	16	6	0	0	2
HARRISON	3	1	2	0	0	0	0
HARTLEY	0	0	0	0	0	0	0
HASKELL	0	0	0	0	0	0	0
HAYS	1	0	1	0	0	0	0
HEMPHILL	0	0	0	0	0	0	0
HENDERSON	0	0	0	0	0	0	0
HIDALGO	2	1	0	0	0	0	1
HILL	1	0	0	0	0	0	1
HOCKLEY	4	0	0	1	0	0	3
HOOD	1	1	0	0	0	0	0

DIRECT ADMISSIONS
TEXAS STATE SCHOOLS FOR THE MENTALLY RETARDED
DURING THE PERIOD FROM
09/01/79 TO 08/31/80

COUNTY OF RESIDENCE BY ADAPTIVE BEHAVIOR LEVEL

COUNTY OF RESIDENCE	TOTAL	PROFOUND	SEVERE	MODERATE	MILD	NO RETARDATION	NOT REPORTED
HOPKINS	1	0	0	0	0	0	1
HOUSTON	0	0	0	0	0	0	0
HOWARD	1	0	0	0	1	0	0
HUDSPETH	0	0	0	0	0	0	0
HUNT	0	0	0	0	0	0	0
HUTCHINSON	1	1	0	0	0	0	0
IRION	0	0	0	0	0	0	0
JACK	0	0	0	0	0	0	0
JACKSON	3	1	2	0	0	0	0
JASPER	1	0	0	1	0	0	0
JEFF DAVIS	0	0	0	0	0	0	0
JEFFERSON	2	1	0	0	0	0	1
JIM HOGG	1	0	0	0	0	0	1
JIM WELLS	0	0	0	0	0	0	0
JOHNSON	4	2	0	0	1	0	1
JONES	2	2	0	0	0	0	0
KARNES	0	0	0	0	0	0	0
KAUFMAN	3	2	1	0	0	0	0
KENDALL	1	1	0	0	0	0	0
KENEDY	0	0	0	0	0	0	0
KENT	0	0	0	0	0	0	0
KERR	4	0	2	1	1	0	0
KIMBLE	0	0	0	0	0	0	0
KING	1	0	1	0	0	0	0
KINNEY	0	0	0	0	0	0	0
KLEBERG	2	0	0	1	0	0	1
KNOX	0	0	0	0	0	0	0
LAMAR	3	2	0	0	1	0	0
LAMB	1	1	0	0	0	0	0
LAMPASAS	0	0	0	0	0	0	0
LASALLE	0	0	0	0	0	0	0
LAVACA	0	0	0	0	0	0	0
LEE	0	0	0	0	0	0	0
LEON	1	0	0	0	0	0	1
LIBERTY	1	1	0	0	0	0	0
LIMESTONE	3	0	0	2	1	0	0
LIPSCOMB	0	0	0	0	0	0	0

DIRECT ADMISSIONS
TEXAS STATE SCHOOLS FOR THE MENTALLY RETARDED
DURING THE PERIOD FROM
09/01/79 TO 08/31/80

COUNTY OF RESIDENCE BY ADAPTIVE BEHAVIOR LEVEL

COUNTY OF RESIDENCE	TOTAL	PROFOUND	SEVERE	MODERATE	MILD	NO RETARDATION	NOT REPORTED
LIVE OAK	0	0	0	0	0	0	0
LLANO	0	0	0	0	0	0	0
LOVING	0	0	0	0	0	0	0
LUBBOCK	24	9	1	2	1	0	11
LYNN	1	0	0	0	0	0	1
MCCULLOCH	0	0	0	0	0	0	0
MCLENNAN	13	1	1	1	0	0	10
MC MULLEN	0	0	0	0	0	0	0
MADISON	1	1	0	0	0	0	0
MARION	0	0	0	0	0	0	0
MARTIN	0	0	0	0	0	0	0
MASON	0	0	0	0	0	0	0
MATAGORDA	0	0	0	0	0	0	0
MAVERICK	0	0	0	0	0	0	0
MEDINA	0	0	0	0	0	0	0
MENARD	0	0	0	0	0	0	0
MIDLAND	8	4	0	1	0	0	3
MILAM	0	0	0	0	0	0	0
MILLS	1	0	0	0	0	0	1
MITCHELL	1	1	0	0	0	0	0
MONTAGUE	0	0	0	0	0	0	0
MONTGOMERY	5	0	2	2	0	0	1
MOORE	0	0	0	0	0	0	0
MORRIS	1	1	0	0	0	0	0
MOTLEY	0	0	0	0	0	0	0
NACOGDOCHES	1	0	1	0	0	0	0
NAVARRO	6	0	2	1	1	0	2
NEWTON	1	1	0	0	0	0	0
NOLAN	2	1	0	1	0	0	0
NUJES	9	1	1	0	0	0	7
OCHILTREE	0	0	0	0	0	0	0
OLDHAM	0	0	0	0	0	0	0
ORANGE	4	2	2	0	0	0	0
PALO PINTO	0	0	0	0	0	0	0
PANOLA	0	0	0	0	0	0	0
PARKER	0	0	0	0	0	0	0
PARMER	1	1	0	0	0	0	0

DIRECT ADMISSIONS
TEXAS STATE SCHOOLS FOR THE MENTALLY RETARDED
DURING THE PERIOD FROM
09/01/79 TO 08/31/80

COUNTY OF RESIDENCE BY ADAPTIVE BEHAVIOR LEVEL

COUNTY OF RESIDENCE	TOTAL	PROFOUND	SEVERE	MODERATE	MILD	NO RETARDATION	NOT REPORTED
PECOS	1	0	0	1	0	0	0
POLK	2	1	1	0	0	0	0
POTTER	8	6	0	1	1	0	0
PRESIDIO	0	0	0	0	0	0	0
RAINS	0	0	0	0	0	0	0
RANDALL	0	0	0	0	0	0	0
REAGAN	2	0	1	1	0	0	0
REAL	0	0	0	0	0	0	0
RED RIVER	0	0	0	0	0	0	0
REEVES	0	0	0	0	0	0	0
REFUGIO	0	0	0	0	0	0	0
ROBERTS	0	0	0	0	0	0	0
ROBERTSON	1	0	0	0	0	0	1
ROCKWALL	0	0	0	0	0	0	0
RUNNELS	0	0	0	0	0	0	0
RUSK	1	0	0	1	0	0	0
SABINE	2	1	1	0	0	0	0
SAN AUGUSTINE	0	0	0	0	0	0	0
SAN JACINTO	1	1	0	0	0	0	0
SAN PATRICIO	4	0	1	1	0	0	2
SAN SABA	0	0	0	0	0	0	0
SCHLEICHER	0	0	0	0	0	0	0
SCURRY	0	0	0	0	0	0	0
SHACKELFORD	0	0	0	0	0	0	0
SHELBY	2	1	1	0	0	0	0
SHERMAN	0	0	0	0	0	0	0
SMITH	4	1	1	2	0	0	0
SOMERVELL	0	0	0	0	0	0	0
STARR	0	0	0	0	0	0	0
STEPHENS	1	0	0	1	0	0	0
STERLING	0	0	0	0	0	0	0
STONEWALL	0	0	0	0	0	0	0
SUTTON	0	0	0	0	0	0	0
SWISHER	1	1	0	0	0	0	0
TARRANT	99	17	7	6	5	0	64
TAYLOR	10	2	6	2	0	0	0
TERRELL	0	0	0	0	0	0	0

DIRECT ADMISSIONS
 TEXAS STATE SCHOOLS FOR THE MENTALLY RETARDED
 DURING THE PERIOD FROM
 09/01/79 TO 08/31/80

COUNTY OF RESIDENCE BY ADAPTIVE BEHAVIOR LEVEL

COUNTY OF RESIDENCE	TOTAL	PROFOUND	SEVERE	MODERATE	MILD	NO RETARDATION	NOT REPORTED
TERRY	0	0	0	0	0	0	0
THROCKMORTON	0	0	0	0	0	0	0
TITUS	1	1	0	0	0	0	0
TOM GREEN	3	2	0	0	0	1	0
TRAVIS	19	11	5	1	0	0	2
TRINITY	2	2	0	0	0	0	0
TYLER	0	0	0	0	0	0	0
UPSHUR	2	1	1	0	0	0	0
UPTON	0	0	0	0	0	0	0
UVALDE	0	0	0	0	0	0	0
VAL VERDE	2	0	2	0	0	0	0
VAN ZANDT	1	1	0	0	0	0	0
VICTORIA	5	1	0	2	0	0	2
WALKER	0	0	0	0	0	0	0
WALLER	2	2	0	0	0	0	0
WARD	1	1	0	0	0	0	0
WASHINGTON	1	1	0	0	0	0	0
WEBB	2	0	0	0	0	0	2
WHARTON	5	3	2	0	0	0	0
WHEELER	1	0	0	1	0	0	0
WICHITA	3	2	1	0	0	0	0
WILBARGER	1	0	1	0	0	0	0
WILLACY	0	0	0	0	0	0	0
WILLIAMSON	3	2	1	0	0	0	0
WILSON	0	0	0	0	0	0	0
WINKLER	0	0	0	0	0	0	0
WISE	0	0	0	0	0	0	0
HOOD	4	0	3	0	0	0	1
YOAKUM	0	0	0	0	0	0	0
YOUNG	1	0	0	0	0	0	1
ZAPATA	0	0	0	0	0	0	0
ZAVALA	0	0	0	0	0	0	0
TEXAS COUNTY UNKNOW	0	0	0	0	0	0	0
OUT OF STATE	2	2	0	0	0	0	0
NOT REPORTED	0	0	0	0	0	0	0
TOTAL	597	197	116	61	19	1	203

DIRECT ADMISSIONS
TEXAS STATE SCHOOLS FOR THE MENTALLY RETARDED
DURING THE PERIOD FROM
09/01/79 TO 08/31/80

COUNTY OF RESIDENCE BY FACILITY

COUNTY OF RESIDENCE	TOTAL	ABILENE	AUSTIN	BREN CORPUS		FORT WORTH	LUB BOCK	LUFKIN	MEXIA	RICH RIO		SAN ANGELO		SAN ANTONIO	TRAVIS
				HAM	CHRISTI					MOND	GR.	MR	ANGELO		
TERRY	0	0	0	0	0	0	0	0	0	0	0	0	0	0	0
THROCKMORTON	0	0	0	0	0	0	0	0	0	0	0	0	0	0	0
TITUS	1	0	0	0	0	0	0	1	0	0	0	0	0	0	0
TOM GREEN	3	3	0	0	0	0	0	0	0	0	0	0	0	0	0
TRAVIS	19	1	15	0	0	0	0	0	1	0	0	0	0	0	2
TRINITY	2	0	0	0	0	0	0	2	0	0	0	0	0	0	0
TYLER	0	0	0	0	0	0	0	0	0	0	0	0	0	0	0
UPSHUR	2	1	0	0	0	0	0	1	0	0	0	0	0	0	0
UPTON	0	0	0	0	0	0	0	0	0	0	0	0	0	0	0
UVALDE	0	0	0	0	0	0	0	0	0	0	0	0	0	0	0
VAL VERDE	2	2	0	0	0	0	0	0	0	0	0	0	0	0	0
VAN ZANDT	1	0	0	0	0	0	1	0	0	0	0	0	0	0	0
VICTORIA	5	0	0	0	4	0	0	0	0	0	1	0	0	0	0
WALKER	0	0	0	0	0	0	0	0	0	0	0	0	0	0	0
WALLER	2	0	0	2	0	0	0	0	0	0	0	0	0	0	0
WARD	1	1	0	0	0	0	0	0	0	0	0	0	0	0	0
WASHINGTON	1	0	0	1	0	0	0	0	0	0	0	0	0	0	0
WEBB	2	0	0	0	1	0	0	0	0	0	0	0	0	0	1
WHARTON	5	1	0	1	0	0	0	0	0	3	0	0	0	0	0
WHEELER	1	1	0	0	0	0	0	0	0	0	0	0	0	0	0
WICHITA	3	1	1	0	0	0	1	0	0	0	0	0	0	0	0
WILBARGER	1	1	0	0	0	0	0	0	0	0	0	0	0	0	0
WILLACY	0	0	0	0	0	0	0	0	0	0	0	0	0	0	0
WILLIAMSON	3	0	1	0	0	0	0	0	0	0	0	0	0	0	2
WILSON	0	0	0	0	0	0	0	0	0	0	0	0	0	0	0
WINKLER	0	0	0	0	0	0	0	0	0	0	0	0	0	0	0
WISE	0	0	0	0	0	0	0	0	0	0	0	0	0	0	0
WOOD	4	1	0	1	0	0	1	0	1	0	0	0	0	0	0
YOAKUM	0	0	0	0	0	0	0	0	0	0	0	0	0	0	0
YOUNG	1	0	0	0	0	0	1	0	0	0	0	0	0	0	0
ZAPATA	0	0	0	0	0	0	0	0	0	0	0	0	0	0	0
ZAVALA	0	0	0	0	0	0	0	0	0	0	0	0	0	0	0
TEXAS COUNTY UNKNOWN	0	0	0	0	0	0	0	0	0	0	0	0	0	0	0
OUT OF STATE	2	0	0	0	0	0	2	0	0	0	0	0	0	0	0
NOT REPORTED	0	0	0	0	0	0	0	0	0	0	0	0	0	0	0
TOTAL	597	85	35	27	25	0	202	57	31	41	36	5	13	24	16

DISCHARGES
TEXAS STATE SCHOOLS FOR THE MENTALLY RETARDED
DURING THE PERIOD FROM
09/01/79 TO 08/31/80

SEX AND ETHNICITY BY FACILITY

	TOTAL	ABILENE	AUSTIN	BREN HAM	CORPUS CHRISTI	DENTON	FORT WORTH	LUB BOCK	LUFKIN	MEXIA	RICH MOND	RIO GR.	SAN MR	SAN ANGELO	SAN ANTONIO	TRAVIS
SEX																
MALE	371	11	16	8	16	27	94	29	6	50	10	6	18	2	78	
FEMALE	287	16	16	8	14	40	60	8	13	29	7	5	23	1	47	
TOTAL	658	27	32	16	30	67	154	37	19	79	17	11	41	3	125	
ETHNICITY																
WHITE	437	18	22	8	8	58	106	18	16	53	12	1	34	0	83	
SPANISH SURNAME	99	7	4	1	21	2	6	11	0	6	1	9	4	1	26	
BLACK	117	2	6	7	1	7	38	7	3	20	4	1	3	2	16	
OTHER	5	0	0	0	0	0	4	1	0	0	0	0	0	0	0	
TOTAL	658	27	32	16	30	67	154	37	19	79	17	11	41	3	125	

DISCHARGES
TEXAS STATE SCHOOLS FOR THE MENTALLY RETARDED
DURING THE PERIOD FROM
09/01/79 TO 08/31/80

AGE BY FACILITY

AGE	TOTAL	ABILENE	AUSTIN	BREN CORPUS		DENTON	FORT WORTH	LUB BOCK	LUFKIN	MEXIA	RICH RIO		SAN		SAN ANTONIO	TRAVIS
				HAM	CHRISTI						MOND	GR. MR	ANGELO	ANTONIO		
1 OR LESS	5	0	0	0	0	0	2	3	0	0	0	0	0	0	0	0
2	12	0	0	0	0	0	1	9	2	0	0	0	0	0	0	0
3	11	0	0	0	0	0	10	0	0	0	1	0	0	0	0	0
4	11	0	0	0	0	0	7	4	0	0	0	0	0	0	0	0
5	5	1	0	0	1	0	3	0	0	0	0	0	0	0	0	0
6	6	0	0	0	1	0	5	0	0	0	0	0	0	0	0	0
7	16	0	3	0	0	0	12	0	0	1	0	0	0	0	0	0
8	13	0	0	0	2	0	9	1	0	0	1	0	0	0	0	0
9	9	0	0	0	0	0	7	1	0	1	0	0	0	0	0	0
10	8	0	0	0	0	1	2	3	0	2	0	0	0	0	0	0
11	11	0	0	1	0	0	6	0	0	4	0	0	0	0	0	0
12	16	1	2	0	1	0	7	3	0	2	0	0	0	0	0	0
13	21	1	0	0	2	1	9	3	0	3	2	0	0	0	0	0
14	26	2	0	0	1	0	12	4	0	3	0	2	0	1	1	1
15	17	1	1	0	1	0	9	3	0	1	0	1	0	0	0	0
16	21	1	1	0	4	0	5	2	1	4	1	2	0	0	0	0
17	19	0	0	1	3	4	6	1	0	2	2	0	0	0	0	0
18	16	3	2	0	2	1	2	0	1	1	3	0	0	0	0	1
19	17	0	1	2	1	5	3	0	0	3	1	1	0	0	0	0
20	12	1	0	0	1	2	1	2	1	1	0	2	0	0	0	1
21	18	1	1	3	1	5	2	1	0	3	0	0	0	0	0	1
22	15	0	1	1	0	2	3	1	1	3	1	1	0	0	0	1
23	11	1	1	2	1	1	1	1	0	1	0	0	0	1	1	1
24	16	2	1	1	1	4	0	1	2	2	1	0	0	0	0	1
25	16	0	0	1	2	5	2	0	3	1	0	0	0	0	0	2
26	9	1	3	0	0	1	2	0	0	1	1	0	0	0	0	0
27	25	0	3	2	2	6	3	0	1	3	0	0	0	1	4	4
28	14	0	2	0	0	2	0	0	2	2	1	0	0	0	0	5
29	21	1	1	0	2	7	2	0	3	2	0	0	0	0	0	3
30	12	0	1	0	0	2	0	1	0	2	0	0	0	0	0	6
31	13	1	0	0	0	4	0	0	1	1	1	0	1	0	0	4
32	19	1	0	0	0	4	1	0	1	2	0	0	0	3	0	7
33	14	0	1	1	0	1	1	0	1	1	1	1	0	0	0	6
34	13	1	0	1	1	0	7	0	0	0	0	0	0	0	0	3
35	11	0	0	0	0	0	1	0	0	6	0	0	0	0	0	4
36	9	1	0	0	0	1	0	0	1	4	0	0	0	0	0	2
37	12	1	1	0	0	1	2	0	0	4	0	0	0	0	0	3
38	4	0	0	0	0	0	0	0	0	2	0	0	0	0	0	2
39	4	0	0	0	0	0	0	0	0	3	0	0	0	0	0	1
40	7	0	0	0	0	1	0	0	0	0	0	0	1	0	0	5

DISCHARGES
 TEXAS STATE SCHOOLS FOR THE MENTALLY RETARDED
 DURING THE PERIOD FROM
 09/01/79 TO 08/31/80

AGE BY FACILITY

AGE	TOTAL	ABILENE	AUSTIN	BREN CORPUS		FORT WORTH	LUB BOCK	LUFKIN	MEXIA	RICH MONO	RIO GR.	SAN		TRAVIS	
				HAM	CHRISTI							ANGELO	ANTONIO		
41	10	1	0	0	0	1	0	0	1	0	0	1	0	6	
42	6	0	0	0	0	2	0	0	1	0	1	0	0	2	
43	4	0	0	0	0	0	0	0	0	0	0	1	0	3	
44	5	1	0	0	0	0	0	0	0	0	0	1	0	3	
45	8	0	0	0	0	0	0	0	1	0	0	3	0	4	
46	2	0	0	0	0	0	0	0	0	0	0	0	0	2	
47	4	0	0	0	0	0	0	0	0	0	0	1	0	3	
48	7	0	0	0	0	0	0	0	0	0	0	3	0	4	
49	7	2	0	0	0	0	1	0	1	0	0	2	0	1	
50	2	0	0	0	0	0	0	0	0	0	0	1	0	1	
51	3	0	1	0	0	0	0	0	0	0	0	1	0	1	
52	2	0	0	0	0	0	0	0	1	0	0	1	0	0	
53	5	0	0	0	0	0	0	0	0	0	0	3	0	2	
54	3	0	0	0	0	0	0	0	0	0	0	3	0	0	
55	6	0	0	0	0	0	0	0	0	0	0	3	0	3	
56	3	0	0	0	0	0	0	0	0	0	0	0	0	3	
57	3	0	0	0	0	0	0	0	0	0	0	1	0	2	
58	2	1	0	0	0	0	0	0	0	0	0	0	0	1	
59	3	0	1	0	0	1	0	0	0	0	0	1	0	0	
60	6	0	0	0	0	0	0	0	0	0	0	3	0	3	
61	3	0	1	0	0	0	0	0	0	0	0	0	0	2	
62	6	0	0	0	0	0	0	0	1	0	0	4	0	1	
63	5	0	0	0	0	0	0	0	0	0	0	1	0	4	
64	2	0	0	0	0	0	0	0	0	0	0	0	0	2	
65	4	0	1	0	0	0	0	0	2	0	0	0	0	1	
66	2	0	1	0	0	0	0	0	0	0	0	1	0	0	
67	2	0	0	0	0	1	0	0	0	0	0	1	0	0	
68	1	0	1	0	0	0	0	0	0	0	0	0	0	0	
69	0	0	0	0	0	0	0	0	0	0	0	0	0	0	
70	1	0	0	0	0	0	0	0	0	0	0	0	0	1	
71	0	0	0	0	0	0	0	0	0	0	0	0	0	0	
72	1	0	0	0	0	0	0	0	0	0	0	0	0	1	
73	2	0	0	0	0	0	0	0	0	0	0	0	0	2	
74	1	0	0	0	0	0	0	0	0	0	0	0	0	1	
75 & OVER	2	0	0	0	0	0	0	0	0	0	0	0	0	2	
TOTAL	658	27	32	16	30	67	154	37	19	79	17	11	41	3	125

DISCHARGES
TEXAS STATE SCHOOLS FOR THE MENTALLY RETARDED
DURING THE PERIOD FROM
09/01/79 TO 08/31/80

AGE AND NET LENGTH OF STAY BY FACILITY

AGE GROUP AND LOS	TOTAL	ABILENE	AUSTIN	BREN HAM	CORPUS CHRISTI	DENTON	FORT WORTH	LUB BOCK	LUFKIN	MEXIA	RICH MOND	RIO GR.	SAN MR ANGELO	SAN ANTONIO	TRAVIS
CHILDREN (0-12)															
30 DAYS OR LESS	96	0	4	0	5	0	64	13	0	9	1	0	0	0	0
31 - 90 DAYS	21	1	1	1	0	0	14	2	0	1	1	0	0	0	0
91 - 365 DAYS	2	0	0	0	0	1	1	0	0	0	0	0	0	0	0
1 - 5 YEARS	2	0	0	0	0	1	0	1	0	0	0	0	0	0	0
OVER 5 YEARS	2	1	0	0	0	0	0	1	0	0	0	0	0	0	0
TOTAL	123	2	5	1	5	2	79	17	0	10	2	0	0	0	0
ADOLESCENTS (13-17)															
30 DAYS OR LESS	56	0	2	0	5	3	26	7	0	7	3	2	0	1	0
31 - 90 DAYS	20	1	0	0	0	0	12	3	0	2	1	1	0	0	0
91 - 365 DAYS	6	1	0	0	0	0	2	0	0	1	0	2	0	0	0
1 - 5 YEARS	13	2	0	1	2	1	1	2	1	2	0	0	0	0	1
OVER 5 YEARS	9	1	0	0	4	1	0	1	0	1	1	0	0	0	0
TOTAL	104	5	2	1	11	5	41	13	1	13	5	5	0	1	1
ADULTS (18-64)															
30 DAYS OR LESS	80	0	4	2	1	7	20	2	0	4	5	2	0	1	32
31 - 90 DAYS	14	2	0	0	0	1	6	0	0	2	3	0	0	0	0
91 - 365 DAYS	19	2	0	1	1	3	7	0	0	1	0	1	1	1	1
1 - 5 YEARS	57	3	7	9	7	6	1	1	0	2	0	1	9	0	11
OVER 5 YEARS	245	13	11	2	5	42	0	4	18	45	2	2	29	0	72
TOTAL	415	20	22	14	14	59	34	7	18	54	10	6	39	2	116
SENIORS (65 & OVER)															
30 DAYS OR LESS	7	0	0	0	0	0	0	0	0	0	0	0	0	0	7
31 - 90 DAYS	0	0	0	0	0	0	0	0	0	0	0	0	0	0	0
91 - 365 DAYS	1	0	0	0	0	0	0	0	0	1	0	0	0	0	0
1 - 5 YEARS	2	0	1	0	0	0	0	0	0	0	0	0	0	0	1
OVER 5 YEARS	6	0	2	0	0	1	0	0	0	1	0	0	2	0	0
TOTAL	16	0	3	0	0	1	0	0	0	2	0	0	2	0	8
GRAND TOTAL	658	27	32	16	30	67	154	37	19	79	17	11	41	3	125

DISCHARGES
TEXAS STATE SCHOOLS FOR THE MENTALLY RETARDED
DURING THE PERIOD FROM
09/01/79 TO 08/31/80

INTELLIGENCE QUOTIENT AND ADAPTIVE BEHAVIOR LEVEL BY FACILITY

I. Q. SCORE	TOTAL	ABILENE	AUSTIN	BREN CORPUS		DENTON	FORT WORTH	LUB BOCK LUFKIN		MEXIA	RICH RIO MOND GR.	SAN		SAN ANTONIO	TRAVIS	
				HAM	CHRISTI			MR	ANGELO							
0 - 19	75	7	2	1	2	12	12	2	2	8	1	0	2	1	23	
20 - 34	79	3	1	0	11	6	9	1	6	14	1	2	10	1	14	
35 - 49	118	6	6	4	4	13	10	3	5	19	3	1	16	0	28	
50 - 69	130	11	12	10	1	29	9	4	6	16	3	3	11	1	14	
70 - 80	19	0	6	0	0	3	0	2	0	5	0	0	1	0	2	
OVER 80	2	0	2	0	0	0	0	0	0	0	0	0	0	0	0	
OTHER MEAS. OF INTELL. FUNCT.	67	0	2	0	1	4	2	8	0	0	4	1	1	0	44	
NOT REPORTED	168	0	1	1	11	0	112	17	0	17	5	4	0	0	0	
TOTAL	658	27	32	16	30	67	154	37	19	79	17	11	41	3	125	
ADAPTIVE BEHAVIOR LEVEL																
PROFOUND	136	4	3	0	4	17	16	8	1	5	4	0	2	1	71	
SEVERE	104	9	6	1	6	2	5	2	7	30	3	1	14	0	18	
MODERATE	155	8	5	7	6	21	12	6	6	20	4	2	21	2	35	
MILD	85	6	14	7	3	25	7	3	5	6	1	3	4	0	1	
NO RETARDATION	10	0	3	0	0	2	2	1	0	1	0	1	0	0	0	
NOT REPORTED	168	0	1	1	11	0	112	17	0	17	5	4	0	0	0	
TOTAL	658	27	32	16	30	67	154	37	19	79	17	11	41	3	125	

DISCHARGES
TEXAS STATE SCHOOLS FOR THE MENTALLY RETARDED
DURING THE PERIOD FROM
09/01/79 TO 08/31/80

INTELLIGENCE QUOTIENT AND ADAPTIVE BEHAVIOR LEVEL BY AGE

I. Q. SCORE	TOTAL	0 - 12	13 - 17	18 - 24	25 - 34	35 - 44	45 - 54	55 - 64	65 & OVER
0 - 19	75	12	9	16	14	9	9	2	4
20 - 34	79	11	8	9	20	10	6	10	5
35 - 49	118	7	15	14	31	24	11	13	3
50 - 69	130	10	21	21	37	14	11	11	5
70 - 80	19	2	2	4	3	6	0	0	2
OVER 80	2	0	0	0	1	0	0	1	0
OTHER MEAS. OF INTELL. FUNCT.	67	9	15	7	27	4	3	2	0
NOT REPORTED	168	89	45	12	20	1	1	0	0
TOTAL	658	140	115	83	153	68	41	39	19
ADAPTIVE BEHAVIOR LEVEL									
PROFOUND	136	24	18	19	41	15	10	6	3
SEVERE	104	7	12	13	26	13	10	15	8
MODERATE	155	14	22	18	37	26	17	16	5
MILD	85	4	14	20	28	12	3	2	2
NO RETARDATION	10	2	4	1	1	1	0	0	1
NOT REPORTED	168	89	45	12	20	1	1	0	0
TOTAL	658	140	115	83	153	68	41	39	19

DISCHARGES
TEXAS STATE SCHOOLS FOR THE MENTALLY RETARDED
DURING THE PERIOD FROM
09/01/79 TO 08/31/80

SENSORY AND MOBILITY IMPAIRMENT BY FACILITY

VISUAL IMPAIRMENT	TOTAL	ABILENE	AUSTIN	BREN CORPUS		FORT	LUB	LUFKIN	MEXIA	RICH RIO	SAN	SAN	SAN	TRAVIS	
				HAM	CHRISTI										DENTON
MILD	108	10	3	6	5	16	19	4	3	10	6	1	18	0	7
MODERATE	57	2	2	0	5	6	17	0	0	7	2	0	11	0	5
SEVERE	50	0	1	0	2	1	27	6	0	2	0	0	2	1	8
TOTAL IMPAIRED	215	12	6	6	12	23	63	10	3	19	8	1	31	1	20
PERCENT OF DISCHARGES	32.67	44.44	18.75	37.50	40.00	34.33	40.91	27.03	15.79	24.05	47.06	9.09	75.61	33.33	16.00
HEARING IMPAIRMENT															
MILD	39	2	0	0	0	6	8	0	1	6	2	0	13	0	1
MODERATE	14	0	1	0	0	2	5	1	0	2	0	0	2	1	0
SEVERE	17	2	2	0	0	1	4	3	0	0	1	1	1	0	2
TOTAL IMPAIRED	70	4	3	0	0	9	17	4	1	8	3	1	16	1	3
PERCENT OF DISCHARGES	10.64	14.81	9.38	0.00	0.00	13.43	11.04	10.81	5.26	10.13	17.65	9.09	39.02	33.33	2.40
MOBILITY IMPAIRMENT															
MILD	68	2	2	2	1	10	24	4	0	5	4	0	7	1	6
MODERATE	24	0	1	2	2	2	11	1	2	0	1	0	0	0	2
SEVERE	89	2	1	0	3	4	34	4	0	1	4	0	0	0	36
BEDFAST	54	2	0	0	2	10	20	12	0	5	1	0	0	0	2
TOTAL IMPAIRED	235	6	4	4	8	26	89	21	2	11	10	0	7	1	46
PERCENT OF DISCHARGES	35.71	22.22	12.50	25.00	26.67	38.81	57.79	56.76	10.53	13.92	58.82	0.00	17.07	33.33	36.80

DISCHARGES
TEXAS STATE SCHOOLS FOR THE MENTALLY RETARDED
DURING THE PERIOD FROM
09/01/79 TO 08/31/80

MULTIPLE SENSORY IMPAIRMENT BY FACILITY

DEGREE OF IMPAIRMENT		TOTAL	ABILENE	AUSTIN	BREN HAM	CORPUS CHRISTI	DENTON	FORT WORTH	LUB BOCK	LUFKIN	MEXIA	RICH MOND	RIO GR.	SAN MR	SAN ANGELO	SAN ANTONIO	TRAVIS
VISION	HEARING																
MILD	MILD	20	0	0	0	0	6	1	0	1	1	2	0	8	0	1	
MILD	MODERATE	6	0	0	0	0	0	2	1	0	1	0	0	2	0	0	
MILD	SEVERE	4	2	0	0	0	0	0	0	0	0	1	0	1	0	0	
MODERATE	MILD	5	0	0	0	0	0	0	0	0	1	0	0	4	0	0	
MODERATE	MODERATE	2	0	0	0	0	1	0	0	0	1	0	0	0	0	0	
MODERATE	SEVERE	2	0	1	0	0	1	0	0	0	0	0	0	0	0	0	
SEVERE	MILD	3	0	0	0	0	0	2	0	0	1	0	0	0	0	0	
SEVERE	MODERATE	2	0	0	0	0	1	0	0	0	0	0	0	0	1	0	
SEVERE	SEVERE	4	0	0	0	0	0	2	1	0	0	0	0	0	0	1	
TOTAL		48	2	1	0	0	9	7	2	1	5	3	0	15	1	2	
PERCENT OF DISCHARGES		7.29	7.41	3.13	0.00	0.00	13.43	4.55	5.41	5.26	6.33	17.65	0.00	36.59	33.33	1.60	

DISCHARGES
TEXAS STATE SCHOOLS FOR THE MENTALLY RETARDED
DURING THE PERIOD FROM
09/01/79 TO 08/31/80

REFERRAL AT DISCHARGE BY FACILITY

REFERRED TO	TOTAL	ABILENE	AUSTIN	BREN CORPUS			FORT WORTH	LUB BOCK		MEXIA	RICH MOND	RIO GR.	SAN		SAN ANTONIO	TRAVIS
				HAM	CHRISTI	DENTON		LUFKIN	ANGELO				ANTONIO			
SELF, FAMILY, FRIEND SCHOOL	311	12	4	4	22	37	141	31	18	30	7	2	3	0	0	
OUTREACH COMMUNITY	6	0	2	1	0	0	0	0	0	0	0	0	0	0	3	
MHMR CENTER INDEPENDENT LIVING	148	1	13	0	0	0	0	1	0	4	6	4	0	2	117	
HALFWAY HOUSE	3	1	2	0	0	0	0	0	0	0	0	0	0	0	0	
SHELTERED WORKSHOP	53	3	0	7	0	18	5	1	0	10	0	0	5	0	4	
FOSTER HOME	3	0	0	0	1	0	0	0	0	0	0	2	0	0	0	
STATE/COUNTY/ SOCIAL AGENCY HUMAN DEVELOPMENT CENTER	0	0	0	0	0	0	0	0	0	0	0	0	0	0	0	
NURSING HOME	5	0	1	1	0	0	1	0	0	2	0	0	0	0	0	
TDMHMR INST	7	2	0	0	0	0	0	1	0	1	2	0	0	0	1	
OTHER MHMR INST/ MEDICAL FACILITY	28	1	0	1	1	12	0	1	1	11	0	0	0	0	0	
COURT, LAW ENF. AGENCY	9	1	1	0	3	0	3	0	0	0	1	0	0	0	0	
OTHER CONTACT SOURCE	27	6	0	1	1	0	1	0	0	18	0	0	0	0	0	
NO REFERRAL	4	0	2	0	0	0	0	1	0	0	0	0	0	1	0	
NOT REPORTED	51	0	7	1	2	0	1	1	0	2	1	3	33	0	0	
TOTAL	0	0	0	0	0	0	0	0	0	0	0	0	0	0	0	
TOTAL	3	0	0	0	0	0	2	0	0	1	0	0	0	0	0	
TOTAL	658	27	32	16	30	67	154	37	19	79	17	11	41	3	125	

DISCHARGES
TEXAS STATE SCHOOLS FOR THE MENTALLY RETARDED
DURING THE PERIOD FROM
09/01/79 TO 08/31/80

COUNTY OF DESTINATION BY ADAPTIVE BEHAVIOR LEVEL

COUNTY	TOTAL	PROFOUND	SEVERE	MODERATE	MILD	NO RETARDATION	NOT REPORTED
ANDERSON	1	0	0	0	1	0	0
ANDREWS	0	0	0	0	0	0	0
ANGELINA	3	0	0	2	1	0	0
ARANSAS	0	0	0	0	0	0	0
ARCHER	0	0	0	0	0	0	0
ARMSTRONG	0	0	0	0	0	0	0
ATASCOSA	0	0	0	0	0	0	0
AUSTIN	1	0	0	0	1	0	0
BAILEY	0	0	0	0	0	0	0
BANDERA	1	0	1	0	0	0	0
BASTROP	2	0	0	1	0	0	1
BAYLOR	0	0	0	0	0	0	0
BEE	0	0	0	0	0	0	0
BELL	2	0	0	1	0	0	1
BEXAR	19	9	2	5	2	1	0
BLANCO	0	0	0	0	0	0	0
BORDEN	0	0	0	0	0	0	0
BOSQUE	1	0	1	0	0	0	0
BOWIE	2	1	0	0	1	0	0
BRAZORIA	6	1	4	1	0	0	0
BRAZOS	1	0	0	0	1	0	0
BREWSTER	0	0	0	0	0	0	0
BRISCOE	0	0	0	0	0	0	0
BROOKS	1	0	0	1	0	0	0
BROWN	1	0	1	0	0	0	0
BURLESON	0	0	0	0	0	0	0
BURNET	0	0	0	0	0	0	0
CALDWELL	0	0	0	0	0	0	0
CALHOUN	0	0	0	0	0	0	0
CALLAHAN	0	0	0	0	0	0	0
CAMERON	11	1	6	2	0	0	2
CAMP	0	0	0	0	0	0	0
CARSON	0	0	0	0	0	0	0
CASS	0	0	0	0	0	0	0
CASTRO	0	0	0	0	0	0	0
CHAMBERS	1	0	0	1	0	0	0
CHEROKEE	0	0	0	0	0	0	0

DISCHARGES
TEXAS STATE SCHOOLS FOR THE MENTALLY RETARDED
DURING THE PERIOD FROM
09/01/79 TO 08/31/80

COUNTY OF DESTINATION BY ADAPTIVE BEHAVIOR LEVEL

COUNTY	TOTAL	PROFOUND	SEVERE	MODERATE	MILD	NO RETARDATION	NOT REPORTED
CHILDRESS	0	0	0	0	0	0	0
CLAY	1	0	0	1	0	0	0
COCHRAN	0	0	0	0	0	0	0
COKE	1	0	1	0	0	0	0
COLEMAN	0	0	0	0	0	0	0
COLLIN	2	1	1	0	0	0	0
COLLINGSWORTH	0	0	0	0	0	0	0
COLORADO	1	0	0	0	1	0	0
COMAL	0	0	0	0	0	0	0
COMANCHE	0	0	0	0	0	0	0
CONCHO	0	0	0	0	0	0	0
COOKE	0	0	0	0	0	0	0
CORYELL	1	0	1	0	0	0	0
COTTLE	0	0	0	0	0	0	0
CRANE	0	0	0	0	0	0	0
CROCKETT	0	0	0	0	0	0	0
CROSBY	1	0	0	0	0	0	1
CULBERSON	0	0	0	0	0	0	0
DALLAM	0	0	0	0	0	0	0
DALLAS	117	21	10	17	20	1	48
DAWSON	0	0	0	0	0	0	0
DEAF SMITH	0	0	0	0	0	0	0
DELTA	3	1	0	1	1	0	0
DENTON	8	1	2	5	0	0	0
DEWITT	0	0	0	0	0	0	0
DICKENS	0	0	0	0	0	0	0
DIMMIT	0	0	0	0	0	0	0
DOONLEY	0	0	0	0	0	0	0
DUVAL	2	0	1	0	0	0	1
EASTLAND	3	0	1	1	1	0	0
ECTOR	0	0	0	0	0	0	0
EDWARDS	0	0	0	0	0	0	0
ELLIS	3	1	0	1	0	0	1
EL PASO	6	2	4	0	0	0	0
ERATH	1	0	0	0	0	0	1
FALLS	1	1	0	0	0	0	0
FANNIN	0	0	0	0	0	0	0

DISCHARGES
TEXAS STATE SCHOOLS FOR THE MENTALLY RETARDED
DURING THE PERIOD FROM
09/01/79 TO 08/31/80

COUNTY OF DESTINATION BY ADAPTIVE BEHAVIOR LEVEL

COUNTY	TOTAL	PROFOUND	SEVERE	MODERATE	MILD	NO RETARDATION	NOT REPORTED
FAYETTE	0	0	0	0	0	0	0
FISHER	0	0	0	0	0	0	0
FLOYD	0	0	0	0	0	0	0
FOARD	0	0	0	0	0	0	0
FORT BEND	3	0	0	1	0	0	2
FRANKLIN	0	0	0	0	0	0	0
FREESTONE	0	0	0	0	0	0	0
FRIO	0	0	0	0	0	0	0
GAINES	1	0	0	1	0	0	0
GALVESTON	2	1	1	0	0	0	0
GARZA	0	0	0	0	0	0	0
GILLESPIE	0	0	0	0	0	0	0
GLASSCOCK	0	0	0	0	0	0	0
GOLIAD	0	0	0	0	0	0	0
GONZALES	1	0	0	0	0	0	1
GRAY	0	0	0	0	0	0	0
GRAYSON	6	3	0	1	2	0	0
GREGG	3	0	0	1	2	0	0
GRIMES	1	0	0	0	1	0	0
GUADALUPE	1	0	1	0	0	0	0
HALE	1	0	0	1	0	0	0
HALL	0	0	0	0	0	0	0
HAMILTON	1	0	1	0	0	0	0
HANSFORD	0	0	0	0	0	0	0
HARDEMAN	0	0	0	0	0	0	0
HARDIN	1	0	0	0	1	0	0
HARRIS	15	3	3	5	2	0	2
HARRISON	1	0	0	0	0	1	0
HARTLEY	0	0	0	0	0	0	0
HASKELL	1	0	1	0	0	0	0
HAYS	0	0	0	0	0	0	0
HEMPHILL	0	0	0	0	0	0	0
HENDERSON	1	0	1	0	0	0	0
HIDALGO	3	0	0	0	2	0	1
HILL	1	0	0	0	0	0	1
HOCKLEY	3	0	0	1	0	0	2
HOOD	0	0	0	0	0	0	0

DISCHARGES
TEXAS STATE SCHOOLS FOR THE MENTALLY RETARDED
DURING THE PERIOD FROM
09/01/79 TO 08/31/80

COUNTY OF DESTINATION BY ADAPTIVE BEHAVIOR LEVEL

COUNTY	TOTAL	PROFOUND	SEVERE	MODERATE	MILD	NO RETARDATION	NOT REPORTED
HOPKINS	0	0	0	0	0	0	0
HOUSTON	0	0	0	0	0	0	0
HOWARD	2	0	1	0	1	0	0
HUDSPETH	0	0	0	0	0	0	0
HUNT	0	0	0	0	0	0	0
HUTCHINSON	0	0	0	0	0	0	0
IRION	0	0	0	0	0	0	0
JACK	0	0	0	0	0	0	0
JACKSON	0	0	0	0	0	0	0
JASPER	3	1	0	1	1	0	0
JEFF DAVIS	0	0	0	0	0	0	0
JEFFERSON	24	1	14	4	3	1	1
JIM HOGG	1	0	0	0	0	0	1
JIM WELLS	0	0	0	0	0	0	0
JOHNSON	2	0	0	0	0	0	2
JONES	3	0	2	1	0	0	0
KARNES	0	0	0	0	0	0	0
KAUFMAN	1	1	0	0	0	0	0
KENDALL	0	0	0	0	0	0	0
KENEDY	0	0	0	0	0	0	0
KENT	0	0	0	0	0	0	0
KERR	1	0	0	1	0	0	0
KIMBLE	0	0	0	0	0	0	0
KING	0	0	0	0	0	0	0
KINNEY	0	0	0	0	0	0	0
KLEBERG	2	0	0	1	0	0	1
KNOX	0	0	0	0	0	0	0
LAMAR	1	0	0	1	0	0	0
LAMB	0	0	0	0	0	0	0
LAMPASAS	0	0	0	0	0	0	0
LASALLE	0	0	0	0	0	0	0
LAVACA	0	0	0	0	0	0	0
LEE	0	0	0	0	0	0	0
LEON	2	0	0	1	0	0	1
LIBERTY	0	0	0	0	0	0	0
LIMESTONE	2	0	0	1	1	0	0
LIPSCOMB	0	0	0	0	0	0	0

DISCHARGES
TEXAS STATE SCHOOLS FOR THE MENTALLY RETARDED
DURING THE PERIOD FROM
09/01/79 TO 08/31/80

COUNTY OF DESTINATION BY ADAPTIVE BEHAVIOR LEVEL

COUNTY	TOTAL	PROFOUND	SEVERE	MODERATE	MILD	NO RETARDATION	NOT REPORTED
LIVE OAK	1	0	0	1	0	0	0
LLANO	0	0	0	0	0	0	0
LOVING	0	0	0	0	0	0	0
LUBBOCK	19	4	2	2	1	0	10
LYNN	1	0	0	0	0	0	1
MCCULLOCH	0	0	0	0	0	0	0
MCLENNAN	20	0	3	6	2	0	9
MCMULLEN	0	0	0	0	0	0	0
MADISON	0	0	0	0	0	0	0
MARION	1	0	0	1	0	0	0
MARTIN	0	0	0	0	0	0	0
MASON	0	0	0	0	0	0	0
MATAGORDA	0	0	0	0	0	0	0
MAVERICK	0	0	0	0	0	0	0
MEDINA	0	0	0	0	0	0	0
MENARD	0	0	0	0	0	0	0
MIDLAND	6	1	0	2	0	0	3
MILAM	2	0	0	1	1	0	0
MILLS	1	0	0	0	0	0	1
MITCHELL	0	0	0	0	0	0	0
MONTAGUE	0	0	0	0	0	0	0
MONTGOMERY	2	0	0	1	0	0	1
MOORE	0	0	0	0	0	0	0
MORRIS	0	0	0	0	0	0	0
MOTLEY	0	0	0	0	0	0	0
NACOGDOCHES	2	1	0	0	1	0	0
NAVARRO	5	1	3	1	0	0	0
NEWTON	0	0	0	0	0	0	0
NOLAN	1	0	0	1	0	0	0
NUECES	9	1	3	0	0	1	4
OCHILTREE	0	0	0	0	0	0	0
OLDHAM	0	0	0	0	0	0	0
ORANGE	2	0	0	1	1	0	0
PALO PINTO	0	0	0	0	0	0	0
PANOLA	0	0	0	0	0	0	0
PARKER	1	0	0	0	0	0	1
PARMER	0	0	0	0	0	0	0

DISCHARGES
TEXAS STATE SCHOOLS FOR THE MENTALLY RETARDED
DURING THE PERIOD FROM
09/01/79 TO 08/31/80

COUNTY OF DESTINATION BY ADAPTIVE BEHAVIOR LEVEL

COUNTY	TOTAL	PROFOUND	SEVERE	MODERATE	MILD	NO RETARDATION	NOT REPORTED
PECOS	0	0	0	0	0	0	0
POLK	0	0	0	0	0	0	0
POTTER	1	0	0	0	1	0	0
PRESIDIO	0	0	0	0	0	0	0
RAINS	0	0	0	0	0	0	0
RANDALL	0	0	0	0	0	0	0
REAGAN	0	0	0	0	0	0	0
REAL	0	0	0	0	0	0	0
RED RIVER	0	0	0	0	0	0	0
REEVES	0	0	0	0	0	0	0
REFUGIO	0	0	0	0	0	0	0
ROBERTS	0	0	0	0	0	0	0
ROBERTSON	1	0	0	0	0	0	1
ROCKWALL	0	0	0	0	0	0	0
RUNNELS	0	0	0	0	0	0	0
RUSK	1	0	1	0	0	0	0
SABINE	0	0	0	0	0	0	0
SAN AUGUSTINE	6	0	2	4	0	0	0
SAN JACINTO	0	0	0	0	0	0	0
SAN PATRICIO	4	1	1	0	0	0	2
SAN SABA	0	0	0	0	0	0	0
SCHLEICHER	0	0	0	0	0	0	0
SCURRY	1	0	0	0	1	0	0
SHACKELFORD	0	0	0	0	0	0	0
SHELBY	0	0	0	0	0	0	0
SHERMAN	0	0	0	0	0	0	0
SMITH	2	0	0	2	0	0	0
SOMERVELL	0	0	0	0	0	0	0
STARR	0	0	0	0	0	0	0
STEPHENS	0	0	0	0	0	0	0
STERLING	0	0	0	0	0	0	0
STONEWALL	0	0	0	0	0	0	0
SUTTON	1	0	0	0	1	0	0
SWISHER	0	0	0	0	0	0	0
TARRANT	90	5	3	13	8	2	59
TAYLOR	8	1	0	7	0	0	0
TERRELL	0	0	0	0	0	0	0

DISCHARGES
TEXAS STATE SCHOOLS FOR THE MENTALLY RETARDED
DURING THE PERIOD FROM
09/01/79 TO 08/31/80

COUNTY OF DESTINATION BY ADAPTIVE BEHAVIOR LEVEL

COUNTY	TOTAL	PROFOUND	SEVERE	MODERATE	MILD	NO RETARDATION	NOT REPORTED
TERRY	0	0	0	0	0	0	0
THROCKMORTON	0	0	0	0	0	0	0
TITUS	0	0	0	0	0	0	0
TOM GREEN	18	0	6	9	3	0	0
TRAVIS	129	70	14	30	13	1	1
TRINITY	0	0	0	0	0	0	0
TYLER	0	0	0	0	0	0	0
UPSHUR	0	0	0	0	0	0	0
UPTON	0	0	0	0	0	0	0
UVALDE	1	0	0	0	0	1	0
VAL VERDE	1	0	0	0	1	0	0
VAN ZANDT	3	0	1	2	0	0	0
VICTORIA	3	0	0	1	0	0	2
WALKER	0	0	0	0	0	0	0
WALLER	1	0	0	0	1	0	0
WARD	0	0	0	0	0	0	0
WASHINGTON	0	0	0	0	0	0	0
WEBB	1	0	0	0	0	0	1
WHARTON	2	0	1	1	0	0	0
WHEELER	0	0	0	0	0	0	0
WICHITA	3	0	0	2	1	0	0
WILBARGER	0	0	0	0	0	0	0
WILLACY	0	0	0	0	0	0	0
WILLIAMSON	0	0	0	0	0	0	0
WILSON	0	0	0	0	0	0	0
WINKLER	1	0	0	0	1	0	0
WISE	0	0	0	0	0	0	0
WOOD	1	0	0	0	0	0	1
YOAKUM	0	0	0	0	0	0	0
YOUNG	1	0	0	0	1	0	0
ZAPATA	0	0	0	0	0	0	0
ZAVALA	1	0	0	1	0	0	0
TEXAS COUNTY UNKNOWN	0	0	0	0	0	0	0
OUT OF STATE	10	1	3	4	1	1	0
NOT REPORTED	0	0	0	0	0	0	0
TOTAL	658	136	104	155	85	10	168

DISCHARGES
TEXAS STATE SCHOOLS FOR THE MENTALLY RETARDED
DURING THE PERIOD FROM
09/01/79 TO 08/31/80

COUNTY OF DESTINATION BY FACILITY

COUNTY	TOTAL	ABILENE	AUSTIN	BREN HAM	CORPUS CHRISTI	DENTON	FORT WORTH	LUB BOCK	LUFKIN	MEXIA	RICH MOND	RIO GR.	SAN ANGELO	SAN ANTONIO	TRAVIS
TERRY	0	0	0	0	0	0	0	0	0	0	0	0	0	0	0
THROCKMORTON	0	0	0	0	0	0	0	0	0	0	0	0	0	0	0
TITUS	0	0	0	0	0	0	0	0	0	0	0	0	0	0	0
TOM GREEN	18	1	0	0	0	0	0	0	0	1	0	0	16	0	0
TRAVIS	129	0	19	0	1	0	0	0	0	2	0	0	0	0	107
TRINITY	0	0	0	0	0	0	0	0	0	0	0	0	0	0	0
TYLER	0	0	0	0	0	0	0	0	0	0	0	0	0	0	0
UPSHUR	0	0	0	0	0	0	0	0	0	0	0	0	0	0	0
UPTON	0	0	0	0	0	0	0	0	0	0	0	0	0	0	0
UVALDE	1	0	1	0	0	0	0	0	0	0	0	0	0	0	0
VAL VERDE	1	1	0	0	0	0	0	0	0	0	0	0	0	0	0
VAN ZANDT	3	0	0	0	0	0	0	0	0	2	0	0	1	0	0
VICTORIA	3	0	1	0	2	0	0	0	0	0	0	0	0	0	0
WALKER	0	0	0	0	0	0	0	0	0	0	0	0	0	0	0
WALLER	1	0	0	1	0	0	0	0	0	0	0	0	0	0	0
WARD	0	0	0	0	0	0	0	0	0	0	0	0	0	0	0
WASHINGTON	0	0	0	0	0	0	0	0	0	0	0	0	0	0	0
WEBB	1	0	0	0	1	0	0	0	0	0	0	0	0	0	0
WHARTON	2	0	0	0	0	0	0	0	0	0	2	0	0	0	0
WHEELER	0	0	0	0	0	0	0	0	0	0	0	0	0	0	0
WICHITA	3	0	0	0	0	2	0	0	0	0	0	0	1	0	0
WILBARGER	0	0	0	0	0	0	0	0	0	0	0	0	0	0	0
WILLACY	0	0	0	0	0	0	0	0	0	0	0	0	0	0	0
WILLIAMSON	0	0	0	0	0	0	0	0	0	0	0	0	0	0	0
WILSON	0	0	0	0	0	0	0	0	0	0	0	0	0	0	0
WINKLER	1	1	0	0	0	0	0	0	0	0	0	0	0	0	0
WISE	0	0	0	0	0	0	0	0	0	0	0	0	0	0	0
WOOD	1	0	0	0	0	0	1	0	0	0	0	0	0	0	0
YOAKUM	0	0	0	0	0	0	0	0	0	0	0	0	0	0	0
YOUNG	1	0	0	0	0	1	0	0	0	0	0	0	0	0	0
ZAPATA	0	0	0	0	0	0	0	0	0	0	0	0	0	0	0
ZAVALA	1	0	0	0	1	0	0	0	0	0	0	0	0	0	0
TEXAS COUNTY UNKNOWN	0	0	0	0	0	0	0	0	0	0	0	0	0	0	0
OUT OF STATE	10	0	1	0	0	4	0	0	0	3	0	0	0	0	2
NOT REPORTED	0	0	0	0	0	0	0	0	0	0	0	0	0	0	0
TOTAL	658	27	32	16	30	67	154	37	19	79	17	11	41	3	125

CASELOAD
TEXAS STATE SCHOOLS FOR THE MENTALLY RETARDED
AS OF
08/31/80

SEX AND ETHNICITY BY FACILITY

	TOTAL	ABILENE	AUSTIN	BREN HAM	CORPUS CHRISTI	DENTON	FORT WORTH	LUB BOCK	LUFKIN	MEXIA	RICH RIO MOND GR.	SAN MR ANGELO	SAN ANTONIO	TRAVIS	
SEX															
MALE	6222	653	449	235	285	640	272	378	412	631	575	77	394	173	1048
FEMALE	4956	642	593	229	243	499	229	229	305	834	433	75	386	140	119
TOTAL	11178	1295	1042	464	528	1139	501	607	717	1465	1008	152	780	313	1167
ETHNICITY															
WHITE	7928	957	667	340	192	985	395	441	568	1121	646	39	619	139	819
SPANISH SURNAME	1674	208	222	16	311	43	23	101	16	73	117	106	95	160	183
BLACK	1533	122	151	107	25	106	76	60	131	266	241	7	65	12	164
OTHER	43	8	2	1	0	5	7	5	2	5	4	0	1	2	1
TOTAL	11178	1295	1042	464	528	1139	501	607	717	1465	1008	152	780	313	1167

CASELOAD
TEXAS STATE SCHOOLS FOR THE MENTALLY RETARDED
AS OF
08/31/80

AGE BY FACILITY

AGE	TOTAL	ABILENE	AUSTIN	BREN HAM	CORPUS CHRISTI	DENTON	FORT WORTH	LUB BOCK	LUFKIN	MEXIA	RICH MOND	RIO GR.	SAN MR	SAN ANGELO	SAM ANTONIO	TRAVIS
1 OR LESS	8	1	0	0	0	0	0	5	2	0	0	0	0	0	0	0
2	10	5	0	0	0	0	0	2	2	0	1	0	0	0	0	0
3	12	5	0	2	0	0	3	1	1	0	0	0	0	0	0	0
4	18	10	0	1	0	0	4	0	1	0	2	0	0	0	0	0
5	21	12	0	2	1	0	1	1	2	0	2	0	0	0	0	0
6	29	13	0	2	1	0	7	2	0	2	2	0	0	0	0	0
7	48	9	3	7	2	2	9	6	2	1	6	0	0	0	1	0
8	66	16	0	15	3	6	7	3	2	3	8	0	0	0	2	1
9	89	18	1	9	9	8	18	9	1	2	14	0	0	0	0	0
10	141	22	5	16	12	13	27	13	5	5	20	0	0	0	2	1
11	125	25	2	13	8	14	16	13	3	9	16	0	0	0	5	1
12	150	22	3	15	16	12	15	18	7	11	21	0	0	0	6	4
13	156	24	5	17	17	17	16	13	6	9	17	5	0	0	4	6
14	198	24	4	13	10	13	23	13	19	15	42	4	0	0	8	10
15	268	43	19	17	21	30	21	24	14	12	47	1	0	0	9	10
16	319	38	16	26	36	33	24	24	29	25	38	6	0	0	10	14
17	338	39	23	16	24	32	17	26	31	39	60	6	0	0	16	9
18	312	35	33	16	26	27	21	23	34	30	42	6	0	0	12	7
19	332	44	37	9	22	30	20	27	34	35	38	7	0	0	12	17
20	372	36	42	13	20	46	25	27	37	34	52	10	0	0	11	19
21	390	35	51	13	19	51	18	31	35	39	45	10	1	0	20	22
22	389	51	36	13	21	52	16	36	38	41	47	3	2	0	13	20
23	412	41	51	18	29	66	20	26	24	38	46	5	1	0	15	32
24	368	44	55	10	24	49	14	35	24	35	35	7	0	0	12	24
25	402	39	59	14	24	56	15	38	24	37	39	7	4	0	11	35
26	351	34	46	13	25	65	8	22	21	29	32	4	3	0	16	33
27	374	41	40	15	22	53	16	25	22	35	42	6	4	0	14	39
28	314	39	36	7	18	53	16	26	26	26	31	4	3	0	6	23
29	294	32	38	12	10	40	15	17	26	39	24	4	5	0	13	19
30	276	23	43	7	10	39	8	9	19	43	28	6	6	0	8	27
31	261	30	34	9	16	36	9	19	8	36	23	2	8	0	8	23
32	282	29	26	13	16	45	8	12	15	45	22	8	8	0	9	26
33	292	40	27	13	14	39	8	14	10	44	21	1	16	0	12	33
34	238	20	17	10	11	40	6	12	10	37	14	5	17	0	8	31
35	201	8	24	9	10	33	5	8	8	36	17	1	12	0	5	25
36	180	21	17	7	6	18	12	6	8	36	13	4	9	0	6	17
37	198	16	14	9	6	14	4	7	13	58	11	4	14	0	5	23
38	154	10	15	7	3	21	4	4	10	44	5	1	12	0	2	16
39	147	18	9	7	4	13	5	4	12	28	7	2	18	0	2	18
40	118	14	10	6	4	12	1	0	7	25	9	1	8	0	3	18

CASELOAD
TEXAS STATE SCHOOLS FOR THE MENTALLY RETARDED
AS OF
08/31/80

AGE BY FACILITY

AGE	TOTAL	ABILENE	AUSTIN	BREN CORPUS		DENTON	FORT WORTH	LUB BOCK	LUFKIN	MEXIA	RICH RIO		SAN	SAN	TRAVIS
				HAM	CHRISTI						MOND GR.	MR	ANGELO	ANTONIO	
41	101	7	8	6	2	6	3	0	3	21	7	4	10	1	23
42	128	14	11	5	1	9	0	0	10	28	8	2	15	3	22
43	124	8	3	2	2	3	3	3	7	27	7	4	20	0	35
44	106	8	8	3	1	3	0	2	11	19	4	1	22	0	24
45	92	8	6	2	1	2	3	0	7	20	3	0	16	0	24
46	96	8	8	3	0	7	1	1	8	18	4	1	16	1	20
47	104	11	8	3	0	1	0	0	10	25	7	0	18	2	19
48	86	9	3	1	0	1	0	0	7	14	7	1	22	2	19
49	115	11	9	4	0	4	3	0	5	21	2	0	27	0	29
50	113	16	9	5	1	6	1	0	5	20	3	3	19	2	23
51	89	8	10	0	0	1	1	0	7	17	4	0	23	2	16
52	95	8	4	1	0	4	1	0	4	18	4	0	30	3	18
53	85	8	5	1	0	1	0	0	2	16	3	2	26	0	21
54	87	11	10	1	0	1	0	0	6	9	0	1	28	0	20
55	92	8	5	1	0	1	0	0	5	17	1	0	25	0	29
56	89	10	8	2	0	2	0	0	4	12	1	1	29	1	19
57	78	12	7	1	0	4	0	0	2	12	1	0	25	2	12
58	82	5	12	1	0	1	1	0	4	10	0	1	29	2	16
59	82	12	12	0	0	1	0	0	2	12	0	1	19	1	22
60	68	8	8	1	0	0	0	0	1	9	0	0	26	2	13
61	84	9	6	0	0	0	2	0	6	9	1	0	32	2	17
62	68	7	5	0	0	0	0	0	3	9	0	0	30	0	14
63	44	4	3	0	0	1	0	0	1	7	0	0	14	0	14
64	39	4	2	0	0	0	0	0	0	16	0	0	13	0	4
65	60	12	4	0	0	0	0	0	1	13	1	0	19	0	10
66	46	4	6	0	0	1	0	0	2	7	0	0	15	1	10
67	43	6	1	0	0	0	0	0	2	8	1	0	13	0	12
68	36	5	5	0	0	0	0	0	0	3	0	0	9	0	14
69	35	3	1	0	0	0	0	0	0	13	0	0	12	0	6
70	28	5	3	0	0	0	0	0	0	4	0	0	9	0	7
71	21	1	1	0	0	0	0	0	0	7	0	0	7	0	5
72	16	4	1	0	0	0	0	0	0	7	0	0	1	0	3
73	13	1	2	0	0	0	0	0	0	7	0	0	2	0	1
74	16	0	2	0	0	0	0	0	0	4	0	0	4	0	6
75 & OVER	64	14	5	0	0	1	0	0	0	23	0	0	4	0	17
TOTAL	11178	1295	1042	464	528	1139	501	607	717	1465	1008	152	780	313	1167

CASELOAD
TEXAS STATE SCHOOLS FOR THE MENTALLY RETARDED
AS OF
08/31/80

TYPE OF COMMITMENT BY FACILITY

TYPE OF COMMITMENT	TOTAL	ABILENE	AUSTIN	BREN CORPUS		DENTON	FORT WORTH	LUB BOCK LUFKIN		MEXIA	RICH RIO MOND GR.	SAN ANGELO		SAN ANTONIO	TRAVIS
				HAM	CHRISTI										
VOLUNTARY															
NUMBER	2822	277	125	270	258	108	340	105	122	129	741	34	59	119	135
PERCENT	25.25	21.39	12.00	58.19	48.86	9.48	67.86	17.30	17.02	8.81	73.51	22.37	7.56	38.02	11.57
INVOLUNTARY															
NUMBER	2433	524	499	193	4	1	33	1	1	31	15	26	367	183	555
PERCENT	21.77	40.46	47.89	41.59	0.76	0.09	6.59	0.16	0.14	2.12	1.49	17.11	47.05	58.47	47.56
CRISIS INTERVENTION															
NUMBER	47	1	0	0	30	13	1	1	0	0	0	0	1	0	0
PERCENT	0.41	0.08	0.01	0.00	5.68	1.14	0.20	0.17	0.01	0.01	0.00	0.01	0.13	0.00	0.00
NOT REPORTED *															
NUMBER	5876	493	418	1	236	1017	127	500	594	1305	252	92	353	11	477
PERCENT	52.57	38.07	40.12	0.22	44.70	89.29	25.35	82.37	82.85	89.08	25.00	60.53	45.26	3.51	40.87
TOTAL															
NUMBER	11178	1295	1042	464	528	1139	501	607	717	1465	1008	152	780	313	1167
PERCENT	100.00	11.59	9.32	4.15	4.72	10.19	4.48	5.43	6.41	13.11	9.02	1.36	6.98	2.80	10.44

* PRIOR TO 1972, TYPE OF COMMITMENT WAS NOT A REQUIRED ITEM FOR STATE SCHOOL REPORTING PURPOSES.

CASELOAD
TEXAS STATE SCHOOLS FOR THE MENTALLY RETARDED
AS OF
08/31/80

INTELLIGENCE QUOTIENT AND ADAPTIVE BEHAVIOR LEVEL BY FACILITY

I. Q. SCORE	TOTAL	ABILENE	AUSTIN	BREN CORPUS		DENTON	FORT WORTH	LUB BOCK	LUFKIN	MEXIA	RICH RIO MOND GR.	SAN		SAN ANTONIO	TRAVIS	
				HAM	CHRISTI							MR	ANGELO			
0 - 19	3738	701	173	125	185	276	294	93	219	535	458	34	83	84	478	
20 - 34	2489	236	192	166	140	211	88	91	156	341	236	37	258	29	308	
35 - 49	1704	177	214	74	42	214	41	121	92	196	116	34	177	36	170	
50 - 69	1472	98	180	33	34	143	39	127	87	249	87	27	188	20	160	
70 - 80	139	10	17	1	4	18	1	7	9	12	6	3	34	2	15	
OVER 80	50	4	6	0	7	6	3	2	1	0	7	0	8	0	6	
OTHER MEAS. OF INTELL. FUNCT.	1528	68	256	65	108	271	19	163	152	128	97	17	32	124	28	
NOT REPORTED	58	1	4	0	8	0	16	3	1	4	1	0	0	18	2	
TOTAL	11178	1295	1042	464	528	1139	501	607	717	1465	1008	152	780	313	1167	
ADAPTIVE BEHAVIOR LEVEL																
PROFOUND	4677	596	378	188	298	561	265	257	213	585	550	26	65	207	488	
SEVERE	3706	471	306	170	144	264	156	93	349	569	265	62	386	59	412	
MODERATE	2086	164	241	85	61	272	51	128	109	251	129	53	273	26	243	
MILD	624	61	110	19	16	41	14	116	44	52	59	11	55	4	22	
NO RETARDATION	39	3	6	2	4	1	0	10	1	5	5	0	1	0	1	
NOT REPORTED	46	0	1	0	5	0	15	3	1	3	0	0	0	17	1	
TOTAL	11178	1295	1042	464	528	1139	501	607	717	1465	1008	152	780	313	1167	

CASELOAD
TEXAS STATE SCHOOLS FOR THE MENTALLY RETARDED
AS OF
08/31/80

INTELLIGENCE QUOTIENT AND ADAPTIVE BEHAVIOR LEVEL BY AGE

I. Q. SCORE	TOTAL	0 - 12	13 - 17	18 - 24	25 - 34	35 - 44	45 - 54	55 - 64	65 & OVER
0 - 19	3738	320	424	920	1041	449	298	179	107
20 - 34	2489	102	242	519	673	373	274	203	103
35 - 49	1704	49	181	346	544	265	144	119	56
50 - 69	1472	10	66	301	447	235	168	163	82
70 - 80	139	2	2	26	29	22	19	23	16
OVER 80	50	2	2	10	12	5	8	7	4
OTHER MEAS. OF INTELL. FUNCT.	1528	214	343	441	334	104	51	31	10
NOT REPORTED	58	18	19	12	4	4	0	1	0
TOTAL	11178	717	1279	2575	3084	1457	962	726	378
ADAPTIVE BEHAVIOR LEVEL									
PROFOUND	4677	488	695	1207	1218	496	281	184	108
SEVERE	3706	147	337	729	1022	557	419	312	183
MODERATE	2086	54	178	464	611	315	216	181	67
MILD	624	13	50	156	215	82	43	45	20
NO RETARDATION	39	0	4	8	16	5	3	3	0
NOT REPORTED	46	15	15	11	2	2	0	1	0
TOTAL	11178	717	1279	2575	3084	1457	962	726	378

CASELOAD
TEXAS STATE SCHOOLS FOR THE MENTALLY RETARDED
AS OF
08/31/80

AGE AND NET LENGTH OF STAY BY FACILITY

AGE GROUP AND LOS	TOTAL	ABILENE	AUSTIN	BREN HAM	CORPUS CHRISTI	DENTON	FORT WORTH	LUB BOCK	LUFKIN	MEXIA	RICH RIO MOND GR.	MR	SAN ANGELO	SAN ANTONIO	TRAVIS
CHILDREN (0-12)															
30 DAYS OR LESS	22	4	3	1	1	0	6	2	1	0	1	0	0	3	0
31 - 90 DAYS	39	5	0	8	2	0	7	3	3	1	3	0	0	7	0
91 - 365 DAYS	127	47	4	6	4	1	24	13	11	7	5	0	0	4	1
1 - 5 YEARS	288	48	2	53	21	6	70	19	4	21	40	0	0	2	2
OVER 5 YEARS	241	54	5	14	24	48	0	36	9	4	43	0	0	0	4
TOTAL	717	158	14	82	52	55	107	73	28	33	92	0	0	16	7
ADOLESCENTS (13-17)															
30 DAYS OR LESS	16	0	1	0	1	2	6	0	0	0	2	0	0	4	0
31 - 90 DAYS	20	3	0	2	0	0	2	0	2	1	4	0	0	6	0
91 - 365 DAYS	93	21	7	5	2	0	13	2	11	6	4	3	0	12	7
1 - 5 YEARS	320	40	14	35	19	6	80	21	3	21	34	19	0	25	3
OVER 5 YEARS	830	104	45	47	86	117	0	77	83	72	160	0	0	0	39
TOTAL	1279	168	67	89	108	125	101	100	99	100	204	22	0	47	49
ADULTS (18-64)															
30 DAYS OR LESS	38	2	4	2	1	5	7	3	1	1	2	0	1	7	2
31 - 90 DAYS	86	0	4	1	1	0	8	2	3	0	0	0	42	22	3
91 - 365 DAYS	273	11	14	7	5	3	19	14	6	11	9	8	108	52	6
1 - 5 YEARS	1158	71	50	86	70	27	259	62	28	75	89	70	89	168	14
OVER 5 YEARS	7249	830	858	197	291	922	0	353	547	1149	610	52	445	0	995
TOTAL	8804	914	930	293	368	957	293	434	585	1236	710	130	685	249	1020
SENIORS (65 & OVER)															
30 DAYS OR LESS	0	0	0	0	0	0	0	0	0	0	0	0	0	0	0
31 - 90 DAYS	0	0	0	0	0	0	0	0	0	0	0	0	0	0	0
91 - 365 DAYS	2	0	0	0	0	0	0	0	0	0	0	0	2	0	0
1 - 5 YEARS	6	1	0	0	0	0	0	0	0	3	0	0	1	1	0
OVER 5 YEARS	370	54	31	0	0	2	0	0	5	93	2	0	92	0	91
TOTAL	378	55	31	0	0	2	0	0	5	96	2	0	95	1	91
GRAND TOTAL	11178	1295	1042	464	528	1139	501	607	717	1465	1008	152	780	313	1167

CASELOAD
TEXAS STATE SCHOOLS FOR THE MENTALLY RETARDED
AS OF
08/31/80

AGE AND NET LENGTH OF STAY BY ADAPTIVE BEHAVIOR LEVEL

AGE GROUP AND LOS	TOTAL	PROFOUND	SEVERE	MODERATE	MILD	NO RETARDATION	NOT REPORTED
CHILDREN (0-12)							
30 DAYS OR LESS	22	9	3	2	0	0	8
31 - 90 DAYS	39	21	9	2	0	0	7
91 - 365 DAYS	127	80	33	11	3	0	0
1 - 5 YEARS	288	186	69	26	7	0	0
OVER 5 YEARS	241	192	33	13	3	0	0
TOTAL	717	488	147	54	13	0	15
ADOLESCENTS (13-17)							
30 DAYS OR LESS	16	1	2	1	2	0	10
31 - 90 DAYS	20	7	7	2	0	0	4
91 - 365 DAYS	93	41	28	18	4	1	1
1 - 5 YEARS	320	146	93	60	19	2	0
OVER 5 YEARS	830	500	207	97	25	1	0
TOTAL	1279	695	337	178	50	4	15
ADULTS (18-64)							
30 DAYS OR LESS	38	14	3	6	6	0	9
31 - 90 DAYS	86	33	31	10	6	0	6
91 - 365 DAYS	273	113	97	46	15	1	1
1 - 5 YEARS	1158	400	407	247	98	6	0
OVER 5 YEARS	7249	2826	2501	1478	416	28	0
TOTAL	8804	3386	3039	1787	541	35	16
SENIORS (65 & OVER)							
30 DAYS OR LESS	0	0	0	0	0	0	0
31 - 90 DAYS	0	0	0	0	0	0	0
91 - 365 DAYS	2	1	1	0	0	0	0
1 - 5 YEARS	6	2	3	1	0	0	0
OVER 5 YEARS	370	105	179	66	20	0	0
TOTAL	378	108	183	67	20	0	0
GRAND TOTAL	11178	4677	3706	2086	624	39	46

CASELOAD
TEXAS STATE SCHOOLS FOR THE MENTALLY RETARDED
AS OF
08/31/80

SENSORY AND MOBILITY IMPAIRMENT BY FACILITY

VISUAL IMPAIRMENT	TOTAL	ABILENE	AUSTIN	BREN CORPUS		FORT	LUB	LUFKIN	MEXIA	RICH RIO	SAN	SAN	SAN	SAN	TRAVIS
				HAM	CHRISTI										
MILD	2319	207	198	94	118	305	90	45	90	301	239	25	383	48	176
MODERATE	957	80	94	20	64	78	42	29	27	127	159	8	88	16	125
SEVERE	968	176	101	20	46	74	51	57	28	189	81	4	12	23	106
TOTAL IMPAIRED	4244	463	393	134	228	457	183	131	145	617	479	37	483	87	407
PERCENT OF CASELOAD	37.97	35.75	37.72	28.88	43.18	40.12	36.53	21.58	20.22	42.12	47.52	24.34	61.92	27.80	34.88
HEARING IMPAIRMENT															
MILD	935	53	117	43	14	101	34	13	22	110	110	4	168	56	90
MODERATE	377	29	35	9	6	31	14	16	11	52	54	5	44	14	57
SEVERE	378	49	59	9	7	32	12	32	14	59	41	0	15	9	40
TOTAL IMPAIRED	1690	131	211	61	27	164	60	61	47	221	205	9	227	79	187
PERCENT OF CASELOAD	15.12	10.12	20.25	13.15	5.11	14.40	11.98	10.05	6.56	15.09	20.34	5.92	29.10	25.24	16.02
MOBILITY IMPAIRMENT															
MILD	2121	278	178	55	97	207	92	88	73	347	264	40	148	57	197
MODERATE	829	120	106	28	33	80	39	33	40	116	93	7	22	20	92
SEVERE	1203	220	68	20	79	222	113	102	33	64	139	0	1	26	116
BEDFAST	874	100	46	36	102	50	41	81	111	147	84	0	2	35	39
TOTAL IMPAIRED	5027	718	398	139	311	559	285	304	257	674	580	47	173	138	444
PERCENT OF CASELOAD	44.97	55.44	38.20	29.96	58.90	49.08	56.89	50.08	35.84	46.01	57.54	30.92	22.18	44.09	38.05

CASELOAD
TEXAS STATE SCHOOLS FOR THE MENTALLY RETARDED
AS OF
08/31/80

MULTIPLE SENSORY IMPAIRMENT BY FACILITY

DEGREE OF IMPAIRMENT		TOTAL	ABILENE	AUSTIN	BREN HAM	CORPUS CHRISTI	DENTON	FORT WORTH	LUB BOCK	LUFKIN	MEXIA	RICH RLD MOND GR.	SAN MR ANGELO	SAN ANTONIO	TRAVIS	
VISION	HEARING															
MILD	MILD	337	15	33	12	4	45	7	0	7	34	50	2	96	12	20
MILD	MODERATE	87	4	8	4	0	9	6	2	3	7	7	3	26	3	5
MILD	SEVERE	54	6	10	1	0	9	1	0	1	8	5	0	6	0	7
MODERATE	MILD	126	8	10	7	0	6	8	0	0	15	17	0	28	3	24
MODERATE	MODERATE	75	1	7	1	2	7	2	1	1	9	21	1	10	1	11
MODERATE	SEVERE	46	5	12	1	1	1	1	4	1	6	5	0	2	0	7
SEVERE	MILD	109	5	15	0	7	6	7	3	0	27	11	1	2	6	19
SEVERE	MODERATE	87	13	6	3	1	5	2	3	1	16	10	1	1	2	23
SEVERE	SEVERE	116	22	3	5	4	7	5	9	3	28	19	0	2	4	5
TOTAL		1037	79	104	34	19	95	39	22	17	150	145	8	173	31	121
PERCENT OF CASELOAD		9.28	6.10	9.98	7.33	3.60	8.34	7.78	3.62	2.37	10.24	14.38	5.26	22.18	9.90	10.37

CASELOAD
TEXAS STATE SCHOOLS FOR THE MENTALLY RETARDED
AS OF
08/31/80

CONVULSIVE DISORDER BY FACILITY

CONVULSIVE DISORDER	TOTAL	ABILENE	AUSTIN	BREN HAM	CORPUS CHRISTI	DENTON	FORT WORTH	LUB BOCK	LUFKIN	MEXIA	RICH MOND	RIO GR.	SAN MR. ANGELO	SAN ANTONIO	TRAVIS
AKINETIC	32	3	2	2	0	2	2	1	2	3	11	0	1	2	1
AUTONOMIC	23	0	1	0	2	0	0	0	0	3	1	0	0	0	16
FOCAL	26	1	6	1	3	1	2	3	1	0	6	0	1	0	1
MAJOR MOTOR	3093	613	180	66	149	468	72	192	281	295	211	1	110	85	370
MYOCLONIC	52	3	12	2	7	0	3	5	3	1	15	0	0	1	0
PETIT MAL	122	15	24	2	2	9	8	11	6	8	16	2	2	2	15
PSYCHOMOTOR	44	2	8	3	2	2	0	0	4	5	11	0	1	1	5
OTHER	230	24	33	6	9	28	30	6	9	8	55	2	0	17	3
UNSPECIFIED	1085	35	49	85	118	134	111	44	20	178	165	22	76	9	39
TOTAL	4707	696	315	167	292	644	228	262	326	501	491	27	191	117	450
NONE	6373	598	722	297	219	495	269	344	391	962	515	69	587	190	715
NOT REPORTED	98	1	5	0	17	0	4	1	0	2	2	56	2	6	2
GRAND TOTAL	11178	1295	1042	464	528	1139	501	607	717	1465	1008	152	780	313	1167

CASELOAD
TEXAS STATE SCHOOLS FOR THE MENTALLY RETARDED
AS OF
08/31/80

MOTOR DYSFUNCTION BY FACILITY

MOTOR DYSFUNCTION	TOTAL	ABILENE	AUSTIN	BREN HAM	CORPUS CHRISTI	DENTON	FORT WORTH	LUB BOCK	LUFKIN	MEXIA	RICH MOND	RIO GR.	SAN MR	SAN ANGELO	SAN ANTONIO	TRAVIS
ATAXIA	288	5	11	10	6	20	5	7	17	173	12	1	9	10	2	
HYPOTONIA	457	66	12	16	70	44	20	24	17	122	37	1	5	7	16	
CHOREOATHETOSIS	71	10	11	1	12	10	0	2	6	2	13	1	0	1	2	
DYSTONIA	79	9	22	2	3	4	5	4	5	13	8	0	0	2	2	
RIGIDITY	232	18	19	1	8	129	10	3	1	16	7	0	8	7	5	
TREMORS	79	4	4	1	1	7	3	0	0	18	11	0	13	1	16	
SPASTICITY	2526	291	214	81	173	388	173	184	169	183	260	4	16	86	304	
OTHER	293	66	39	7	25	7	19	12	31	3	69	0	2	5	8	
UNSPECIFIED	2096	742	85	33	107	63	13	81	65	396	253	6	38	6	208	
TOTAL	6121	1211	417	152	405	672	248	317	311	926	670	13	91	125	563	
NONE	4958	83	620	312	106	467	249	289	406	537	336	83	687	181	602	
NOT REPORTED	99	1	5	0	17	0	4	1	0	2	2	56	2	7	2	
GRAND TOTAL	11178	1295	1042	464	528	1139	501	607	717	1465	1008	152	780	313	1167	

CASELOAD
TEXAS STATE SCHOOLS FOR THE MENTALLY RETARDED
AS OF
08/31/80

PSYCHIATRIC IMPAIRMENT BY FACILITY

PSYCHIATRIC IMPAIRMENT	TOTAL	ABILENE	AUSTIN	BREN HAM	CORPUS CHRISTI	DENTON	FORT WORTH	LUB BOCK	LUFKIN	MEXIA	RICH MOND	RIO GR.	SAN MR	SAN ANGELO	SAN ANTONIO	TRAVIS
PSYCHOSIS	220	1	3	32	4	26	2	12	36	16	53	0	16	5	14	
NEUROSIS	63	0	3	0	4	8	1	13	4	11	11	0	3	1	4	
CHARACTER	532	5	2	4	15	52	39	50	28	102	169	3	1	2	60	
PSYCHOGENIC	20	0	0	1	2	6	3	2	2	1	2	0	0	0	1	
OTHER	125	2	8	3	7	11	7	5	40	3	29	0	0	2	8	
UNSPECIFIED	561	5	9	45	78	100	16	17	42	73	59	9	57	6	45	
TOTAL	1521	13	25	85	110	203	68	99	152	206	323	12	77	16	132	
NONE	9558	1281	1012	379	401	936	429	506	565	1257	684	84	701	290	1033	
NOT REPORTED	99	1	5	0	17	0	4	2	0	2	1	56	2	7	2	
GRAND TOTAL	11178	1295	1042	464	528	1139	501	607	717	1465	1008	152	780	313	1167	

CASELOAD
TEXAS STATE SCHOOLS FOR THE MENTALLY RETARDED
AS OF
08/31/80

PHYSICAL DIAGNOSIS BY FACILITY

PHYSICAL DIAGNOSIS (ICDA)	TOTAL	ABILENE	AUSTIN	BREN HAM	CORPUS CHRISTI	DENTON	FORT WORTH	LUB BOCK	LUFKIN	MEXIA	RICH MOND	RIO GR.	SAN MR ANGELO	SAN ANTONIO	TRAVIS
INFECTIVE, PARASITIC	129	69	2	0	0	8	3	0	1	5	0	2	8	1	30
MALIGNANT NEOPLASMS	11	1	0	0	0	0	0	0	1	2	0	0	2	0	5
OTHER NEOPLASMS	22	2	0	2	1	4	0	0	2	1	1	0	4	0	5
ENDOCRINE, METABOLIC	293	33	2	9	10	40	10	3	14	71	9	3	41	21	27
BLOOD, BLOOD FMG ORG	17	3	0	1	0	2	0	1	1	1	3	0	0	1	4
NERVOUS SYSTEM	3394	528	25	65	212	67	137	66	353	665	286	48	195	127	620
CIRCULATORY	291	14	3	2	3	19	5	3	17	104	10	6	51	1	53
RESPIRATORY	83	6	21	0	1	5	2	1	7	10	2	3	14	2	9
DIGESTIVE	119	2	2	3	4	23	4	0	12	13	1	3	21	2	29
GENITOURINARY	95	2	2	6	1	14	2	0	20	4	3	0	8	8	25
SKIN, SUBCUTANEDUS	119	6	4	2	4	29	1	0	4	9	5	4	14	8	29
MUSCULOSKELETAL	274	16	3	2	20	29	5	1	31	103	10	0	22	6	26
CONGENITAL ANOMALY	1228	259	9	97	88	73	80	23	37	229	139	7	55	57	75
OTHER	206	125	6	2	5	6	34	0	0	5	3	3	7	3	7
ILL DEFINED, NONE	4841	229	947	273	162	820	214	507	215	242	534	65	338	74	221
NOT REPORTED	56	0	16	0	17	0	4	2	2	1	2	8	0	2	2
TOTAL	11178	1295	1042	464	528	1139	501	607	717	1465	1008	152	780	313	1167

CASELOAD
TEXAS STATE SCHOOLS FOR THE MENTALLY RETARDED
AS OF
08/31/80

COUNTY OF RESIDENCE BY AGE

COUNTY OF RESIDENCE	TOTAL	0 - 12	13 - 17	18 - 24	25 - 34	35 - 44	45 - 54	55 - 64	65 & OVER
ANDERSON	29	5	2	6	8	3	3	2	0
ANDREWS	7	1	3	1	2	0	0	0	0
ANGELINA	90	5	9	19	20	14	10	7	6
ARANSAS	8	1	3	1	2	1	0	0	0
ARCHER	4	0	0	3	0	1	0	0	0
ARMSTRONG	2	0	0	0	1	1	0	0	0
ATASCOSA	19	0	1	6	7	3	1	1	0
AUSTIN	15	0	2	5	1	2	1	4	0
BAILEY	12	0	1	6	1	0	1	2	1
BANDERA	9	0	1	2	4	2	0	0	0
BASTROP	20	0	1	4	4	5	4	1	1
BAYLOR	4	0	0	2	0	1	0	1	0
BEE	12	0	0	4	3	3	1	1	0
BELL	97	7	9	22	32	8	7	8	4
BEXAR	629	19	70	158	205	77	43	39	18
BLANCO	3	0	0	1	0	0	1	1	0
BORDEN	0	0	0	0	0	0	0	0	0
BOSQUE	13	0	1	0	3	3	5	0	1
BOWIE	58	0	9	12	21	6	6	3	1
BRAZORIA	90	3	11	17	35	12	5	4	3
BRAZOS	68	7	7	20	16	6	4	3	5
BREWSTER	6	1	0	2	0	1	1	1	0
BRISCOE	1	0	0	1	0	0	0	0	0
BROOKS	8	0	1	2	1	4	0	0	0
BROWN	33	2	4	4	7	3	5	6	2
BURLESON	19	4	3	2	5	3	1	1	0
BURNET	18	0	1	3	5	3	4	2	0
CALDWELL	14	0	1	2	5	3	2	1	0
CALHOUN	17	2	3	3	7	1	0	1	0
CALLAHAN	16	1	0	6	3	3	0	2	1
CAMERON	104	5	19	33	26	8	7	4	2
CAMP	6	1	0	3	2	0	0	0	0
CARSON	8	0	0	5	2	1	0	0	0
CASS	32	2	6	5	7	6	1	5	0
CASTRO	6	0	0	1	3	1	0	0	1
CHAMBERS	9	0	3	2	1	3	0	0	0
CHEROKEE	55	4	5	9	14	8	6	5	4
CHILDRESS	7	0	1	1	1	1	2	0	1

CASELOAD
TEXAS STATE SCHOOLS FOR THE MENTALLY RETARDED
AS OF
08/31/80

COUNTY OF RESIDENCE BY AGE

COUNTY OF RESIDENCE	TOTAL	0 - 12	13 - 17	18 - 24	25 - 34	35 - 44	45 - 54	55 - 64	65 & OVER
CLAY	4	1	0	2	0	1	0	0	0
COCHRAN	6	1	0	1	3	0	0	0	0
COKE	3	0	0	1	1	0	0	1	0
COLEMAN	18	2	2	4	5	1	3	0	1
COLLIN	74	5	8	16	28	9	5	3	0
COLLINGSWORTH	2	1	0	1	0	0	0	0	0
COLORADO	24	0	1	7	9	4	1	1	1
COMAL	19	2	1	1	6	4	3	2	0
COMANCHE	16	0	1	0	5	4	2	2	2
CONCHO	2	0	0	0	1	1	0	0	0
COOKE	20	2	0	4	7	3	2	2	0
CORYELL	20	1	4	8	2	4	0	1	0
COTTLE	3	0	0	2	0	0	0	0	1
CRANE	4	0	2	0	1	0	1	0	0
CROCKETT	6	0	0	1	3	1	1	0	0
CROSBY	9	0	1	4	2	0	1	1	0
CULBERSON	1	0	0	1	0	0	0	0	0
DALLAM	5	0	1	0	0	2	0	0	2
DALLAS	1133	101	148	316	296	131	74	45	22
DAWSON	19	1	2	5	3	4	1	2	1
DEAF SMITH	26	3	5	8	8	0	1	1	0
DELTA	4	0	1	0	0	0	1	1	1
DENTON	107	6	14	21	47	9	3	7	0
DEWITT	21	1	3	3	6	2	3	2	1
DICKENS	5	0	2	0	0	2	0	1	0
DIMMIT	9	1	1	1	2	1	3	0	0
DONLEY	3	0	0	1	1	0	1	0	0
DUVAL	12	2	3	3	4	0	0	0	0
EASTLAND	31	1	1	5	8	6	5	3	2
ECTOR	70	4	7	15	25	6	6	3	4
EDWARDS	1	0	0	0	1	0	0	0	0
ELLIS	45	3	3	7	12	8	2	6	4
EL PASO	149	12	20	35	41	12	13	12	4
ERATH	15	1	3	4	3	0	1	3	0
FALLS	28	1	2	9	4	3	4	5	0
FANNIN	13	0	0	2	4	4	1	1	1
FAYETTE	14	0	1	1	3	3	1	3	2
FISHER	9	0	3	2	0	1	0	2	1

CASELOAD
TEXAS STATE SCHOOLS FOR THE MENTALLY RETARDED
AS OF
08/31/80

COUNTY OF RESIDENCE BY AGE

COUNTY OF RESIDENCE	TOTAL	0 - 12	13 - 17	18 - 24	25 - 34	35 - 44	45 - 54	55 - 64	65 & OVER
FLOYD	20	2	2	3	5	1	1	3	3
FOARD	1	0	0	0	1	0	0	0	0
FORT BEND	66	3	12	18	16	8	7	1	1
FRANKLIN	7	0	0	1	2	2	2	0	0
FREESTONE	19	1	1	3	5	2	3	1	3
FRIO	7	0	0	1	3	2	1	0	0
GAINES	12	1	1	3	0	4	1	2	0
GALVESTON	130	7	18	30	36	13	13	7	6
GARZA	4	0	0	1	2	0	1	0	0
GILLESPIE	10	0	1	1	4	0	1	3	0
GLASS COCK	0	0	0	0	0	0	0	0	0
GOLIAD	6	1	0	1	1	2	0	1	0
GONZALES	15	0	2	3	5	0	1	3	1
GRAY	24	4	1	7	4	5	2	0	1
GRAYSON	83	2	4	14	31	13	11	4	4
GREGG	83	2	13	21	20	14	7	5	1
GRIMES	22	4	2	2	5	6	0	2	1
GUADALUPE	33	2	3	7	10	3	1	4	3
HALE	44	3	3	9	18	4	5	1	1
HALL	2	0	0	0	1	0	1	0	0
HAMILTON	9	1	1	2	0	0	1	4	0
HANSFORD	4	0	1	0	2	1	0	0	0
HARDEMAN	12	0	1	4	4	2	0	1	0
HARDIN	24	4	2	7	4	4	2	0	1
HARRIS	1384	124	205	316	399	173	84	60	23
HARRISON	45	5	4	3	12	7	5	5	4
HARTLEY	0	0	0	0	0	0	0	0	0
HASKELL	5	0	0	0	1	1	3	0	0
HAYS	38	0	3	8	13	5	4	3	2
HEMPHILL	4	0	1	1	1	0	0	1	0
HENDERSON	38	0	2	7	7	10	6	3	3
HI DALGO	121	9	14	32	41	17	4	3	1
HILL	31	1	2	7	8	5	1	6	1
HOCKLEY	19	3	2	2	6	5	0	1	0
HOOD	11	0	0	2	4	3	1	1	0
HOPKINS	18	0	1	4	4	2	3	2	2
HOUSTON	22	1	1	4	5	3	4	3	1
HOWARD	49	0	6	11	14	7	6	3	2

CASELOAD
TEXAS STATE SCHOOLS FOR THE MENTALLY RETARDED
AS OF
08/31/80

COUNTY OF RESIDENCE BY AGE

COUNTY OF RESIDENCE	TOTAL	0 - 12	13 - 17	18 - 24	25 - 34	35 - 44	45 - 54	55 - 64	65 & OVER
HUDSPETH	4	0	0	1	0	1	1	0	1
HUNT	39	3	1	6	16	6	1	5	1
HUTCHINSON	18	0	2	5	8	2	1	0	0
IRION	2	0	0	1	0	0	1	0	0
JACK	4	0	0	1	1	1	0	1	0
JACKSON	24	2	1	7	8	2	3	0	1
JASPER	34	1	5	14	3	4	4	3	0
JEFF DAVIS	0	0	0	0	0	0	0	0	0
JEFFERSON	182	6	26	35	52	28	20	10	5
JIM HOGG	2	0	1	1	0	0	0	0	0
JIM WELLS	27	0	2	8	13	1	2	1	0
JOHNSON	53	1	8	10	16	6	6	1	5
JONES	28	1	2	4	7	3	6	5	0
KARNES	11	0	2	1	6	2	0	0	0
KAUFMAN	36	4	8	4	12	3	3	0	2
KENDALL	7	0	0	2	1	2	1	1	0
KENEDY	3	0	0	0	0	3	0	0	0
KENT	1	0	0	0	0	1	0	0	0
KERR	19	0	2	3	7	4	1	1	1
KIMBLE	4	0	2	0	1	0	1	0	0
KING	1	0	1	0	0	0	0	0	0
KINNEY	2	0	0	1	1	0	0	0	0
KLEBERG	19	1	0	6	8	1	2	1	0
KNOX	6	0	1	1	1	1	1	0	1
LAMAR	31	2	4	4	5	6	4	4	2
LAMB	26	1	6	5	7	4	0	3	0
LAMPASAS	10	0	0	1	1	0	4	2	2
LASALLE	4	0	2	1	0	0	0	0	1
LAVACA	14	2	1	3	1	1	3	1	2
LEE	8	0	0	1	1	2	1	3	0
LEON	10	1	1	0	3	3	0	2	0
LIBERTY	46	3	2	10	15	6	5	3	2
LIMESTONE	135	3	7	13	29	26	22	20	15
LIPSCOMB	4	0	0	0	2	1	0	1	0
LIVE OAK	6	0	1	2	2	1	0	0	0
LLANO	10	0	0	1	4	3	0	2	0
LOVING	0	0	0	0	0	0	0	0	0
LUBBOCK	256	24	34	65	79	29	10	10	5

CASELOAD
TEXAS STATE SCHOOLS FOR THE MENTALLY RETARDED
AS OF
08/31/80

COUNTY OF RESIDENCE BY AGE

COUNTY OF RESIDENCE	TOTAL	0 - 12	13 - 17	18 - 24	25 - 34	35 - 44	45 - 54	55 - 64	65 & OVER
LYNN	15	0	1	8	5	0	1	0	0
MCCULLOCH	9	0	0	2	3	1	0	3	0
MCLENNAN	184	13	21	33	43	26	23	18	7
MC MULLEN	2	0	0	1	0	0	0	1	0
MADISON	6	1	0	1	0	0	1	2	1
MARION	7	0	1	1	4	0	1	0	0
MARTIN	6	0	0	1	3	0	1	0	1
MASON	1	0	0	0	0	1	0	0	0
MATAGORDA	27	0	1	8	7	6	3	2	0
MAVERICK	12	0	3	5	2	0	1	1	0
MEDINA	10	1	0	3	3	1	2	0	0
MENARD	4	0	0	1	1	0	1	1	0
MIDLAND	57	6	5	9	18	8	7	3	1
MILAM	36	1	4	5	12	5	4	4	1
MILLS	7	0	1	0	1	3	0	1	1
MITCHELL	7	2	1	1	0	3	0	0	0
MONTAGUE	12	0	2	2	2	0	1	2	3
MONTGOMERY	90	5	13	22	25	14	6	3	2
MOORE	9	1	1	3	3	1	0	0	0
MORRIS	15	2	2	3	3	2	0	1	2
MOTLEY	3	0	1	0	0	0	1	1	0
NACOGDOCHES	35	0	4	13	5	5	6	2	0
NAVARRO	57	6	6	13	7	9	5	7	4
NEWTON	6	1	2	1	2	0	0	0	0
NOLAN	34	5	4	5	11	2	5	2	0
NUECES	245	10	28	72	80	28	16	6	5
OCHILTREE	3	0	0	0	2	0	1	0	0
OLDHAM	2	0	1	1	0	0	0	0	0
ORANGE	77	7	12	21	13	16	4	2	2
PALO PINTO	21	2	1	6	4	2	2	3	1
PANOLA	15	1	1	1	4	2	2	3	1
PARKER	30	1	2	11	10	1	2	2	1
PARNER	10	1	0	3	2	1	0	2	1
PECOS	16	3	4	2	5	0	2	0	0
POLK	22	1	1	6	9	2	0	0	3
POTTER	102	13	10	28	27	9	9	6	0
PRESIDIO	4	2	0	0	0	0	1	1	0
RAINS	2	0	0	1	0	0	1	0	0

CASELOAD
TEXAS STATE SCHOOLS FOR THE MENTALLY RETARDED
AS OF
08/31/80

COUNTY OF RESIDENCE BY AGE

COUNTY OF RESIDENCE	TOTAL	0 - 12	13 - 17	18 - 24	25 - 34	35 - 44	45 - 54	55 - 64	65 & OVER
RANDALL	14	0	2	5	2	3	1	0	1
REAGAN	7	3	0	0	2	2	0	0	0
REAL	3	0	0	1	1	0	0	1	0
RED RIVER	15	0	2	2	6	2	1	1	1
REEVES	18	1	3	1	4	3	2	1	3
REFUGIO	8	0	1	2	2	0	1	2	0
ROBERTS	3	0	0	0	2	1	0	0	0
ROBERTSON	23	0	1	5	9	5	1	2	0
ROCKWALL	8	1	0	4	1	0	2	0	0
RUNNELS	11	1	4	1	1	1	2	1	0
RUSK	38	1	3	14	7	3	3	3	4
SABINE	13	1	4	3	2	1	2	0	0
SAN AUGUSTINE	13	0	0	5	3	1	2	1	1
SAN JACINTO	11	1	0	3	2	3	1	1	0
SAN PATRICIO	45	4	7	15	8	3	5	2	1
SAN SABA	5	0	1	0	1	1	0	0	2
SCHLEICHER	3	1	0	2	0	0	0	0	0
SCURRY	16	1	2	4	2	4	2	1	0
SHACKELFORD	3	0	0	1	1	0	0	1	0
SHELBY	23	2	3	6	3	3	3	0	3
SHERMAN	2	0	1	0	0	1	0	0	0
SMITH	90	9	10	27	19	10	9	3	3
SOMERVELL	3	0	0	0	1	0	1	0	1
STARR	4	1	1	1	1	0	0	0	0
STEPHENS	13	1	0	2	7	0	2	0	1
STERLING	2	0	1	1	0	0	0	0	0
STONEWALL	3	0	0	1	0	2	0	0	0
SUTTON	3	0	1	0	1	0	1	0	0
SWISHER	15	2	0	5	5	2	0	1	0
TARRANT	680	48	85	166	195	96	49	25	16
TAYLOR	153	21	16	35	40	17	5	11	8
TERRELL	2	0	0	1	1	0	0	0	0
TERRY	20	2	2	4	6	1	2	1	2
THROCKMORTON	1	0	0	0	1	0	0	0	0
TITUS	12	1	1	1	4	2	1	1	1
TOM GREEN	149	6	8	12	23	25	35	25	15
TRAVIS	412	15	26	87	128	66	43	31	16
TRINITY	10	2	0	5	2	1	0	0	0

CASELOAD
TEXAS STATE SCHOOLS FOR THE MENTALLY RETARDED
AS OF
08/31/80

COUNTY OF RESIDENCE BY AGE

COUNTY OF RESIDENCE	TOTAL	0 - 12	13 - 17	18 - 24	25 - 34	35 - 44	45 - 54	55 - 64	65 & OVER
TYLER	14	0	1	5	3	1	2	2	0
UPSHUR	23	1	3	7	8	1	3	0	0
UPTON	6	1	1	0	0	1	3	0	0
UVALDE	11	0	0	1	2	3	3	2	0
VAL VERDE	14	2	2	2	3	3	1	1	0
VAN ZANDT	24	1	1	7	5	2	5	2	1
VICTORIA	60	6	7	12	18	6	6	4	1
WALKER	20	1	2	5	5	2	3	2	0
WALLER	20	4	1	5	5	1	2	1	1
WARD	12	3	2	3	2	0	2	0	0
WASHINGTON	18	3	2	3	4	2	2	1	1
WEBB	53	2	10	15	11	10	3	2	0
WHARTON	46	5	4	9	12	7	4	4	1
WHEELER	6	1	1	1	1	0	0	1	1
WICHITA	95	6	15	20	26	12	6	7	3
WILBARGER	19	2	2	6	2	2	2	1	2
WILLACY	18	0	1	8	6	2	0	1	0
WILLIAMSON	64	0	8	12	12	11	9	11	1
WILSON	13	0	0	5	2	1	2	2	1
WINKLER	3	1	0	0	2	0	0	0	0
WISE	23	1	4	3	5	3	1	5	1
WOOD	30	1	7	4	9	3	3	3	0
YOAKUM	8	1	0	1	3	0	3	0	0
YOUNG	17	1	2	4	3	3	1	3	0
ZAPATA	0	0	0	0	0	0	0	0	0
ZAVALA	6	0	0	1	3	0	1	1	0
TEXAS COUNTY UNKNOWN	67	0	1	2	11	11	14	14	14
OUT OF STATE	428	7	36	103	113	63	51	33	22
NOT REPORTED	0	0	0	0	0	0	0	0	0
TOTAL	11178	717	1279	2575	3084	1457	962	726	378

CASELOAD
TEXAS STATE SCHOOLS FOR THE MENTALLY RETARDED
AS OF
08/31/80

COUNTY OF RESIDENCE BY ADAPTIVE BEHAVIOR LEVEL

COUNTY OF RESIDENCE	TOTAL	PROFOUND	SEVERE	MODERATE	MILD	NO RETARDATION	NOT REPORTED
ANDERSON	29	7	13	8	1	0	0
ANDREWS	7	3	2	2	0	0	0
ANGELINA	90	32	40	15	3	0	0
ARANSAS	8	4	4	0	0	0	0
ARCHER	4	0	3	1	0	0	0
ARMSTRONG	2	1	1	0	0	0	0
ATASCOSA	19	7	8	3	1	0	0
AUSTIN	15	6	4	4	1	0	0
BAILEY	12	4	3	4	1	0	0
BANDERA	9	5	2	0	2	0	0
BASTROP	20	7	7	5	1	0	0
BAYLOR	4	2	1	1	0	0	0
BEE	12	6	2	4	0	0	0
BELL	97	41	30	21	5	0	0
BEXAR	629	315	181	98	18	1	16
BLANCO	3	0	1	2	0	0	0
BORDEN	0	0	0	0	0	0	0
BOSQUE	13	4	5	3	1	0	0
BOWIE	58	24	18	12	4	0	0
BRAZORIA	90	38	33	12	7	0	0
BRAZOS	68	30	24	13	1	0	0
BREWSTER	6	3	2	1	0	0	0
BRISCOE	1	0	0	1	0	0	0
BROOKS	8	4	2	1	1	0	0
BROWN	33	7	14	10	2	0	0
BURLESON	19	9	6	3	1	0	0
BURNET	18	5	11	2	0	0	0
CALDWELL	14	1	10	2	1	0	0
CALHOUN	17	6	8	3	0	0	0
CALLAHAN	16	10	0	4	2	0	0
CAMERON	104	59	20	21	3	0	1
CAMP	6	3	1	2	0	0	0
CARSON	8	3	0	3	2	0	0
CASS	32	12	17	3	0	0	0
CASTRO	6	2	2	2	0	0	0
CHAMBERS	9	4	2	2	1	0	0
CHEROKEE	55	19	19	12	5	0	0

CASELOAD
TEXAS STATE SCHOOLS FOR THE MENTALLY RETARDED
AS OF
09/31/80

COUNTY OF RESIDENCE BY ADAPTIVE BEHAVIOR LEVEL

COUNTY OF RESIDENCE	TOTAL	PROFOUND	SEVERE	MODERATE	MILD	NO RETARDATION	NOT REPORTED
CHILDRESS	7	0	4	3	0	0	0
CLAY	4	2	0	1	1	0	0
COCHRAN	6	1	3	2	0	0	0
COKE	3	2	0	1	0	0	0
COLEMAN	18	10	6	2	0	0	0
COLLIN	74	37	21	16	0	0	0
COLLINGSWORTH	2	0	2	0	0	0	0
COLORADO	24	14	3	6	1	0	0
COMAL	19	6	6	5	2	0	0
COMANCHE	16	7	5	2	2	0	0
CONCHO	2	1	0	1	0	0	0
COOKE	20	5	9	6	0	0	0
CORYELL	20	8	5	3	4	0	0
COTTLE	3	2	0	1	0	0	0
CRANE	4	0	4	0	0	0	0
CROCKETT	6	1	3	2	0	0	0
CROSBY	9	1	4	0	4	0	0
CULBERSON	1	1	0	0	0	0	0
DALLAM	5	1	2	1	0	1	0
DALLAS	1133	458	379	237	49	2	8
DAWSON	19	9	3	6	1	0	0
DEAF SMITH	26	15	6	2	3	0	0
DELTA	4	1	3	0	0	0	0
DENTON	107	40	30	30	7	0	0
DEWITT	21	12	5	4	0	0	0
DICKENS	5	1	1	2	1	0	0
DIMMIT	9	4	5	0	0	0	0
DONLEY	3	3	0	0	0	0	0
DUVAL	12	4	5	3	0	0	0
EASTLAND	31	14	12	4	1	0	0
ECTOR	70	22	23	13	11	1	0
EDWARDS	1	1	0	0	0	0	0
ELLIS	45	17	16	9	3	0	0
EL PASO	149	71	47	24	7	0	0
ERATH	15	6	7	1	0	1	0
FALLS	28	10	12	6	0	0	0
FANNIN	13	5	5	3	0	0	0

CASELOAD
TEXAS STATE SCHOOLS FOR THE MENTALLY RETARDED
AS OF
08/31/80

COUNTY OF RESIDENCE BY ADAPTIVE BEHAVIOR LEVEL

COUNTY OF RESIDENCE	TOTAL	PROFOUND	SEVERE	MODERATE	MILD	NO RETARDATION	NOT REPORTED
FAYETTE	14	3	6	5	0	0	0
FISHER	9	1	3	4	1	0	0
FLOYD	20	5	9	3	2	1	0
FOARD	1	0	1	0	0	0	0
FORT BEND	66	35	16	9	5	1	0
FRANKLIN	7	1	4	2	0	0	0
FREESTONE	19	6	8	4	1	0	0
FRIO	7	3	3	1	0	0	0
GAINES	12	6	1	5	0	0	0
GALVESTON	130	68	34	21	7	0	0
GARZA	4	1	2	0	1	0	0
GILLESPIE	10	3	4	2	1	0	0
GLASSCOCK	0	0	0	0	0	0	0
GOLIAD	6	5	1	0	0	0	0
GONZALES	15	5	4	6	0	0	0
GRAY	24	13	7	3	0	0	1
GRAYSON	83	35	28	16	4	0	0
GREGG	83	29	40	7	6	1	0
GRIMES	22	12	6	1	3	0	0
GUADALUPE	33	13	12	6	2	0	0
HALE	44	17	12	9	4	2	0
HALL	2	2	0	0	0	0	0
HAMILTON	9	3	3	2	1	0	0
HANSFORD	4	1	0	2	1	0	0
HARDEMAN	12	3	5	4	0	0	0
HARDIN	24	13	10	1	0	0	0
HARRIS	1384	636	415	245	80	8	0
HARRISON	45	16	20	9	0	0	0
HARTLEY	0	0	0	0	0	0	0
HASKELL	5	2	3	0	0	0	0
HAYS	38	15	14	7	2	0	0
MEMPHILL	4	2	0	2	0	0	0
HENDERSON	38	13	14	8	3	0	0
HIDALGO	121	66	28	23	4	0	0
HILL	31	11	14	5	1	0	0
HOCKLEY	19	8	4	4	2	0	1
HOOD	11	6	2	1	2	0	0

CASELOAD
TEXAS STATE SCHOOLS FOR THE MENTALLY RETARDED
AS OF
08/31/80

COUNTY OF RESIDENCE BY ADAPTIVE BEHAVIOR LEVEL

COUNTY OF RESIDENCE	TOTAL	PROFOUND	SEVERE	MODERATE	MILD	NO RETARDATION	NOT REPORTED
HOPKINS	18	7	10	1	0	0	0
HOUSTON	22	5	9	7	1	0	0
HOWARD	49	14	17	14	4	0	0
HUDSPETH	4	2	1	1	0	0	0
HUNT	39	10	14	14	1	0	0
HUTCHINSON	18	6	6	5	1	0	0
IRION	2	0	0	0	2	0	0
JACK	4	1	1	2	0	0	0
JACKSON	24	6	10	3	4	1	0
JASPER	34	14	12	5	2	1	0
JEFF DAVIS	0	0	0	0	0	0	0
JEFFERSON	182	75	66	34	7	0	0
JIM HOGG	2	1	1	0	0	0	0
JIM WELLS	27	11	13	2	1	0	0
JOHNSON	53	25	18	6	4	0	0
JONES	28	10	13	5	0	0	0
KARNES	11	6	3	1	1	0	0
KAUFMAN	36	11	13	10	1	1	0
KENDALL	7	6	0	1	0	0	0
KENEDY	3	1	0	1	1	0	0
KENT	1	1	0	0	0	0	0
KERR	19	4	9	2	4	0	0
KIMBLE	4	2	1	1	0	0	0
KING	1	0	1	0	0	0	0
KINNEY	2	1	1	0	0	0	0
KLEBERG	19	11	6	2	0	0	0
KNOX	6	3	1	2	0	0	0
LAMAR	31	12	12	4	3	0	0
LAMB	26	11	5	7	2	1	0
LAMPASAS	10	4	3	3	0	0	0
LASALLE	4	2	0	2	0	0	0
LAVACA	14	6	5	1	2	0	0
LEE	8	1	2	5	0	0	0
LEON	10	2	6	1	1	0	0
LIBERTY	46	23	16	6	1	0	0
LINESTONE	135	59	54	18	4	0	0
LIPSCOMB	4	2	1	1	0	0	0

CASELOAD
TEXAS STATE SCHOOLS FOR THE MENTALLY RETARDED
AS OF
08/31/80

COUNTY OF RESIDENCE BY ADAPTIVE BEHAVIOR LEVEL

COUNTY OF RESIDENCE	TOTAL	PROFOUND	SEVERE	MODERATE	MILD	NO RETARDATION	NOT REPORTED
LIVE OAK	6	0	5	1	0	0	0
LLANO	10	5	2	2	1	0	0
LOVING	0	0	0	0	0	0	0
LUBBOCK	256	101	50	52	49	3	1
LYNN	15	6	3	5	1	0	0
MCCULLOCH	9	2	4	2	1	0	0
MCLENNAN	184	83	60	36	3	0	2
MC MULLEN	2	2	0	0	0	0	0
MADISON	6	1	5	0	0	0	0
MARION	7	2	5	0	0	0	0
MARTIN	6	3	1	1	1	0	0
MASON	1	0	1	0	0	0	0
MATAGORDA	27	16	8	1	2	0	0
MAVERICK	12	7	5	0	0	0	0
MEDINA	10	6	3	0	0	0	1
MENARD	4	0	3	1	0	0	0
MIDLAND	57	23	17	14	3	0	0
MILAM	36	17	10	8	1	0	0
MILLS	7	2	1	3	1	0	0
MITCHELL	7	2	4	1	0	0	0
MONTAGUE	12	4	3	4	1	0	0
MONTGOMERY	90	39	26	16	9	0	0
MOORE	9	3	3	1	2	0	0
MORRIS	15	6	5	4	0	0	0
MOTLEY	3	3	0	0	0	0	0
NACOGDOCHES	35	12	16	6	1	0	0
NAVARRO	57	11	34	8	2	0	2
NEWTON	6	3	2	0	1	0	0
NOLAN	34	8	12	12	2	0	0
NUECES	245	114	77	31	18	2	3
OCHILTREE	3	2	1	0	0	0	0
OLDHAM	2	0	0	0	2	0	0
ORANGE	77	39	20	14	4	0	0
PALO PINTO	21	11	3	5	2	0	0
PANOLA	15	6	6	3	0	0	0
PARKER	30	11	7	11	1	0	0
PARMER	10	6	2	1	1	0	0

CASELOAD
TEXAS STATE SCHOOLS FOR THE MENTALLY RETARDED
AS OF
08/31/80

COUNTY OF RESIDENCE BY ADAPTIVE BEHAVIOR LEVEL

COUNTY OF RESIDENCE	TOTAL	PROFOUND	SEVERE	MODERATE	MILD	NO RETARDATION	NOT REPORTED
PECOS	16	4	5	6	1	0	0
POLK	22	6	11	2	3	0	0
POTTER	102	44	29	19	10	0	0
PRESIDIO	4	4	0	0	0	0	0
RAINS	2	2	0	0	0	0	0
RANDALL	14	7	1	3	2	1	0
REAGAN	7	4	1	2	0	0	0
REAL	3	1	2	0	0	0	0
RED RIVER	15	8	4	3	0	0	0
REEVES	18	6	5	4	3	0	0
REFUGIO	8	3	3	1	1	0	0
ROBERTS	3	2	1	0	0	0	0
ROBERTSON	23	6	13	3	1	0	0
ROCKWALL	8	2	3	2	1	0	0
RUNNELS	11	5	6	0	0	0	0
RUSK	38	15	17	2	4	0	0
SABINE	13	6	4	2	1	0	0
SAN AUGUSTINE	13	7	4	2	0	0	0
SAN JACINTO	11	4	4	2	1	0	0
SAN PATRICIO	45	23	12	9	1	0	0
SAN SABA	5	2	2	1	0	0	0
SCHLEICHER	3	0	2	1	0	0	0
SCURRY	16	6	4	2	4	0	0
SHACKELFORD	3	2	0	1	0	0	0
SHELBY	23	9	11	3	0	0	0
SHERMAN	2	0	1	1	0	0	0
SMITH	90	37	27	20	6	0	0
SOMERVELL	3	2	1	0	0	0	0
STARR	4	2	2	0	0	0	0
STEPHENS	13	2	8	1	2	0	0
STERLING	2	0	1	0	1	0	0
STONEWALL	3	1	1	0	1	0	0
SUTTON	3	1	1	1	0	0	0
SWISHER	15	5	1	5	4	0	0
TARRANT	680	285	203	152	32	2	6
TAYLOR	153	54	71	18	9	1	0
TERRELL	2	0	0	2	0	0	0

CASELOAD
TEXAS STATE SCHOOLS FOR THE MENTALLY RETARDED
AS OF
08/31/80

COUNTY OF RESIDENCE BY ADAPTIVE BEHAVIOR LEVEL

COUNTY OF RESIDENCE	TOTAL	PROFOUND	SEVERE	MODERATE	MILD	NO RETARDATION	NOT REPORTED
TERRY	20	8	6	4	2	0	0
THROCKMORTON	1	0	1	0	0	0	0
TITUS	12	4	7	1	0	0	0
TOM GREEN	149	28	85	28	7	1	0
TRAVIS	412	164	128	87	28	4	1
TRINITY	10	3	5	1	1	0	0
TYLER	14	4	7	2	1	0	0
UPSHUR	23	9	10	4	0	0	0
UPTON	6	2	3	1	0	0	0
UVALDE	11	0	9	1	0	1	0
VAL VERDE	14	2	9	2	1	0	0
VAN ZANDT	24	10	9	5	0	0	0
VICTORIA	60	26	25	8	0	0	1
WALKER	20	7	8	4	1	0	0
WALLER	20	5	9	3	3	0	0
WARD	12	6	1	4	1	0	0
WASHINGTON	18	9	4	4	1	0	0
WEBB	53	30	16	6	0	0	1
WHARTON	46	19	17	9	1	0	0
WHEELER	6	1	3	1	1	0	0
WICHITA	95	35	43	17	0	0	0
WILBARGER	19	9	5	5	0	0	0
WILLACY	18	7	6	5	0	0	0
WILLIAMSON	64	18	26	15	5	0	0
WILSON	13	5	3	4	1	0	0
WINKLER	3	0	1	1	1	0	0
WISE	23	9	6	8	0	0	0
WOOD	30	11	12	7	0	0	0
YOAKUM	8	2	1	4	1	0	0
YOUNG	17	3	7	4	2	0	1
ZAPATA	0	0	0	0	0	0	0
ZAVALA	6	3	2	1	0	0	0
TEXAS COUNTY UNKNOWN	67	35	20	9	3	0	0
OUT OF STATE	428	192	152	58	25	1	0
NOT REPORTED	0	0	0	0	0	0	0
TOTAL	11178	4677	3706	2086	624	39	46

CASELOAD
TEXAS STATE SCHOOLS FOR THE MENTALLY RETARDED
AS OF
08/31/80

COUNTY OF RESIDENCE BY FACILITY

COUNTY OF RESIDENCE	TOTAL	ABILENE	AUSTIN	BREN HAM	CORPUS CHRISTI	DENTON	FORT WORTH	LUB BOCK	LUFKIN	MEXIA	RICH MOND	RIO GR.	SAN MR	SAN ANGELO	SAN ANTONIO	TRAVIS
ANDERSON	29	0	2	0	0	2	0	0	14	7	1	0	1	0	2	
ANDREWS	7	4	0	0	0	0	0	3	0	0	0	0	0	0	0	
ANGELINA	90	2	4	1	0	2	0	0	63	7	1	0	6	0	4	
ARANSAS	8	0	0	0	6	0	0	0	0	1	0	0	0	0	1	
ARCHER	4	2	1	0	0	1	0	0	0	0	0	0	0	0	0	
ARMSTRONG	2	0	0	0	0	0	0	1	0	0	0	0	0	0	1	
ATASCOSA	19	0	6	0	4	0	0	0	0	3	0	0	0	2	4	
AUSTIN	15	0	3	2	0	0	0	0	1	1	5	0	1	0	2	
BAILEY	12	1	0	0	0	0	0	8	0	0	0	0	2	0	1	
BANDERA	9	0	7	0	0	0	0	0	1	0	0	0	0	0	1	
BASTROP	20	0	8	1	0	0	0	0	0	2	0	0	0	0	9	
BAYLOR	4	1	0	0	0	1	0	0	0	1	0	0	1	0	0	
BEE	12	0	2	0	8	0	0	0	0	0	0	0	1	0	1	
BELL	97	2	26	3	1	3	0	2	2	30	1	0	4	0	23	
BEXAR	629	18	118	8	9	6	1	6	9	32	3	8	13	298	100	
BLANCO	3	0	1	0	0	0	0	0	0	0	0	0	2	0	0	
BORDEN	0	0	0	0	0	0	0	0	0	0	0	0	0	0	0	
BOSQUE	13	3	2	0	0	0	0	0	0	5	0	0	1	0	2	
BOWIE	58	10	3	1	1	13	2	1	11	5	1	0	3	0	7	
BRAZORIA	90	2	8	4	0	1	0	0	3	11	46	0	4	0	11	
BRAZOS	68	2	4	27	0	1	4	0	2	15	2	0	1	0	10	
BREWSTER	6	4	0	0	0	0	0	0	1	0	0	0	1	0	0	
BRISCOE	1	0	0	0	0	0	0	1	0	0	0	0	0	0	0	
BROOKS	8	0	0	0	5	0	0	0	0	0	0	2	0	0	1	
BROWN	33	18	0	0	0	1	0	1	0	2	0	0	11	0	0	
BURLESON	19	1	1	12	0	0	0	0	0	3	0	0	0	0	2	
BURNET	18	1	6	0	1	0	0	0	1	3	0	0	1	0	5	
CALDWELL	14	0	6	0	1	0	0	0	0	1	0	0	2	0	4	
CALHOUN	17	1	1	0	13	0	0	0	0	0	0	0	1	0	1	
CALLAHAN	16	10	2	0	0	0	1	0	0	1	0	0	1	0	1	
CAMERON	104	4	9	0	39	0	0	0	1	2	0	33	2	0	14	
CAMP	6	0	0	0	0	2	1	0	2	1	0	0	0	0	0	
CARSON	8	0	0	0	0	0	0	7	0	1	0	0	0	0	0	
CASS	32	1	0	1	0	8	2	1	9	5	0	0	2	0	3	
CASTRO	6	1	0	0	0	0	0	3	0	0	0	0	1	0	1	
CHAMBERS	9	1	1	2	0	0	0	0	2	0	2	0	1	0	0	
CHEROKEE	55	1	2	2	3	1	0	0	29	9	0	0	3	0	5	

CASELOAD
TEXAS STATE SCHOOLS FOR THE MENTALLY RETARDED
AS OF
08/31/80

COUNTY OF RESIDENCE BY FACILITY

COUNTY OF RESIDENCE	TOTAL	COUNTY OF RESIDENCE BY FACILITY													
		ABILENE	AUSTIN	BREN HAM	CORPUS CHRISTI	DENTON	FORT WORTH	LUB BOCK	LUFKIN	HEXIA	RICH MOND	RIO GR.	SAN MR ANGELO	SAN ANTONIO	TRAVIS
CHILDRESS	7	2	0	0	0	0	0	3	0	0	0	0	2	0	0
CLAY	4	1	0	0	0	2	1	0	0	0	0	0	0	0	0
COCHRAN	6	0	0	0	0	0	0	5	0	0	0	0	1	0	0
COKE	3	2	0	0	0	0	0	0	0	0	0	0	1	0	0
COLEMAN	18	16	0	0	0	0	0	0	0	0	0	0	1	0	1
COLLIN	74	8	2	1	0	38	4	2	2	9	0	0	5	0	3
COLLINGSWORTH	2	1	0	0	0	0	0	1	0	0	0	0	0	0	0
COLORADO	24	1	5	2	0	0	0	0	0	1	7	0	0	0	8
COMAL	19	0	13	0	0	0	0	0	0	0	0	1	1	0	4
COMANCHE	16	6	1	0	0	1	1	0	0	1	0	0	4	0	2
CONCHO	2	1	0	0	0	0	0	0	0	0	0	0	1	0	0
COOKE	20	1	0	1	0	13	1	0	0	0	0	0	4	0	0
CORYELL	20	3	2	0	0	0	0	0	0	10	0	0	2	0	3
COTTLE	3	2	0	0	0	0	0	1	0	0	0	0	0	0	0
CRANE	4	3	0	0	0	0	0	0	0	0	0	0	0	0	1
CROCKETT	6	1	1	0	0	0	1	0	0	0	0	0	3	0	0
CROSBY	9	3	0	0	0	0	0	4	0	0	0	0	2	0	0
CULBERSON	1	1	0	0	0	0	0	0	0	0	0	0	0	0	0
DALLAM	5	1	0	0	0	0	0	2	0	1	0	0	1	0	0
DALLAS	1133	76	33	11	8	413	222	23	29	194	1	2	37	0	84
DAWSON	19	4	0	0	0	0	0	8	1	1	0	0	3	0	2
DEAF SMITH	26	6	0	0	0	0	0	20	0	0	0	0	0	0	0
DELTA	4	0	0	0	0	0	0	0	0	2	0	0	1	0	1
DENTON	107	8	3	0	0	65	12	3	1	5	0	0	7	0	3
DEWITT	21	0	6	0	8	0	0	0	0	1	0	0	1	0	5
DICKENS	5	1	0	0	0	0	0	2	0	0	0	0	1	0	1
DIMMIT	9	0	3	0	2	0	0	0	0	1	0	0	1	0	2
DONLEY	3	1	0	0	0	0	0	1	0	0	0	0	0	0	1
DUVAL	12	0	1	0	9	0	0	0	0	0	0	2	0	0	0
EASTLAND	31	18	1	0	0	0	0	0	0	5	0	0	4	0	3
ECTOR	70	42	2	0	1	0	0	10	0	3	0	0	10	0	2
EDWARDS	1	0	1	0	0	0	0	0	0	0	0	0	0	0	0
ELLS	45	1	0	0	0	7	0	0	2	26	0	0	7	0	2
EL PASO	149	81	1	1	1	0	0	20	2	5	0	2	27	0	9
ERATH	15	12	0	0	0	1	0	0	0	0	0	0	0	0	2
FALLS	28	1	1	2	0	0	0	0	0	16	0	0	2	0	6
FANNIN	13	3	0	0	0	7	0	1	0	1	0	0	1	0	0

CASELOAD
TEXAS STATE SCHOOLS FOR THE MENTALLY RETARDED
AS OF
08/31/80

COUNTY OF RESIDENCE BY FACILITY

COUNTY OF RESIDENCE	TOTAL	ABILENE	AUSTIN	BREN CORPUS		FORT WORTH	LUB BOCK	LUFKIN	MEXIA	RICH RIO		SAN		SAN ANTONIO	TRAVIS
				HAM	CHRISTI					MOND GR.	MR ANGELO				
FAYETTE	14	0	2	1	0	0	0	1	1	2	0	0	5	0	2
FISHER	9	6	1	0	0	0	0	0	0	0	0	0	1	0	1
FLOYD	20	4	0	0	0	0	0	9	0	2	0	0	4	0	1
FOARD	1	1	0	0	0	0	0	0	0	0	0	0	0	0	0
FORT BEND	66	1	4	2	0	1	0	0	0	4	50	0	2	0	2
FRANKLIN	7	2	0	0	0	1	0	0	1	1	0	0	0	0	2
FREESTONE	19	1	0	0	0	1	0	0	0	17	0	0	0	0	0
FRIO	7	0	3	0	1	0	0	1	0	0	0	0	0	0	2
GAINES	12	1	0	0	0	0	0	5	0	0	0	0	4	0	2
GALVESTON	130	5	8	6	1	1	0	1	10	12	63	0	6	0	17
GARZA	4	1	0	0	0	0	0	3	0	0	0	0	0	0	0
GILLESPIE	10	0	7	0	0	0	0	0	0	1	0	0	0	0	2
GLASSCOCK	0	0	0	0	0	0	0	0	0	0	0	0	0	0	0
GOLIAD	6	0	2	0	3	0	0	0	0	0	0	0	0	0	1
GONZALES	15	1	6	2	0	0	0	0	0	1	0	0	2	0	3
GRAY	24	13	0	0	0	0	1	6	0	0	0	0	1	0	3
GRAYSON	83	5	2	0	0	37	4	1	1	18	0	1	11	0	3
GREGG	83	5	1	0	1	14	0	2	36	13	1	0	8	0	2
GRIMES	22	1	2	10	0	0	0	0	1	4	2	0	0	0	2
GUADALUPE	33	1	17	1	1	0	0	0	0	4	0	0	2	2	5
HALE	44	10	0	0	0	0	0	26	0	0	0	0	5	0	3
HALL	2	1	0	0	0	1	0	0	0	0	0	0	0	0	0
HAMILTON	9	2	0	1	0	1	0	0	0	0	0	0	5	0	0
HANSFORD	4	0	0	0	0	0	0	3	0	0	0	0	0	0	1
HARDEMAN	12	4	0	0	0	1	2	4	0	0	0	0	1	0	0
HARDIN	24	1	1	5	0	1	0	0	7	4	1	0	0	0	4
HARRIS	1384	60	98	142	14	17	2	11	102	129	639	12	42	0	116
HARRISON	45	2	1	0	1	6	2	0	14	5	0	0	3	0	11
HARTLEY	0	0	0	0	0	0	0	0	0	0	0	0	0	0	0
HASKELL	5	2	0	0	0	0	0	0	0	1	0	0	1	0	1
HAYS	38	3	16	0	0	1	0	0	0	0	1	0	2	0	15
HENPHILL	4	2	0	0	0	0	0	1	0	0	0	0	0	0	1
HENDERSON	38	1	1	0	0	5	0	0	9	16	1	0	3	0	2
HIDALGO	121	8	12	0	42	1	0	0	1	9	2	29	2	0	15
HILL	31	3	0	0	0	6	1	0	0	17	0	1	2	0	1
HOCKLEY	19	1	0	0	0	0	0	15	0	0	0	0	1	0	2
HOOD	11	2	0	0	0	1	0	1	0	4	0	0	1	0	2

CASELOAD
TEXAS STATE SCHOOLS FOR THE MENTALLY RETARDED
AS OF
08/31/80

COUNTY OF RESIDENCE BY FACILITY

COUNTY OF RESIDENCE	TOTAL	ABILENE	AUSTIN	BREN HAM	CORPUS CHRISTI	DENTON	FORT WORTH	LUB BOCK	LUFKIN	MEXIA	RICH MOND	RIO GR.	SAN MR	SAN ANGELO	SAN ANTONIO	TRAVIS
HOPKINS	18	4	0	0	0	4	1	0	1	3	0	0	3	0	2	
HOUSTON	22	0	0	1	0	0	0	0	11	2	0	0	2	0	6	
HOWARD	49	28	2	0	0	0	0	4	0	2	0	0	10	0	3	
HUDSPETH	4	2	0	0	0	0	0	0	0	1	0	0	1	0	0	
HUNT	39	2	1	1	0	11	8	0	1	9	0	0	4	0	2	
HUTCHINSON	18	6	0	0	0	1	0	8	0	0	0	0	1	0	2	
IRION	2	1	0	0	0	0	0	0	0	0	0	0	0	0	1	
JACK	4	0	1	0	0	1	0	0	0	2	0	0	0	0	0	
JACKSON	24	2	4	0	8	0	0	0	0	1	2	0	1	0	6	
JASPER	34	1	4	0	1	0	0	0	19	4	3	0	1	0	1	
JEFF DAVIS	0	0	0	0	0	0	0	0	0	0	0	0	0	0	0	
JEFFERSON	182	13	13	59	0	0	0	0	23	15	35	0	6	0	18	
JIM HOGG	2	0	0	0	0	0	0	0	0	0	0	1	0	0	1	
JIM WELLS	27	0	2	0	19	0	0	0	0	0	0	5	1	0	0	
JOHNSON	53	5	1	1	0	9	5	0	2	24	0	0	3	0	3	
JONES	28	17	0	0	0	0	0	0	0	2	0	0	5	0	4	
KARNES	11	0	5	0	4	0	0	0	0	0	0	0	0	0	2	
KAUFMAN	36	6	1	0	1	6	1	0	4	9	0	0	2	0	6	
KENDALL	7	1	2	0	0	0	0	0	0	1	0	1	0	0	2	
KENEDY	3	0	1	0	0	0	0	0	0	0	0	0	0	0	2	
KENT	1	1	0	0	0	0	0	0	0	0	0	0	0	0	0	
KERR	19	1	9	0	0	2	0	0	0	1	0	0	1	0	5	
KIMBLE	4	2	0	1	0	1	0	0	0	0	0	0	0	0	0	
KING	1	1	0	0	0	0	0	0	0	0	0	0	0	0	0	
KINNEY	2	1	0	0	0	0	0	0	0	0	0	0	0	0	1	
KLEBERG	19	1	1	0	12	0	0	0	0	1	0	1	0	0	3	
KNOX	6	3	0	0	0	0	0	1	0	0	0	0	0	0	2	
LAMAR	31	5	1	0	0	10	1	1	1	6	0	0	3	0	3	
LAMB	26	7	1	0	0	0	0	16	0	0	0	0	2	0	0	
LAMPASAS	10	4	2	0	0	0	0	0	0	1	0	0	2	0	1	
LASALLE	4	0	1	0	2	0	0	0	0	0	0	0	0	0	1	
LAVACA	14	1	4	1	0	0	0	0	0	2	0	0	3	0	3	
LEE	8	0	1	3	0	0	0	0	0	1	0	0	2	0	1	
LEON	10	0	1	0	0	0	0	0	1	7	0	0	0	0	1	
LIBERTY	46	0	2	10	0	1	0	0	14	4	8	1	2	0	4	
LIMESTONE	135	4	1	2	0	0	0	0	0	124	0	0	3	0	1	
LIPSCOMB	4	2	0	0	0	0	0	2	0	0	0	0	0	0	0	

CASELOAD
TEXAS STATE SCHOOLS FOR THE MENTALLY RETARDED
AS OF
08/31/80

COUNTY OF RESIDENCE BY FACILITY

COUNTY OF RESIDENCE	TOTAL	ABILENE	AUSTIN	BREN HAM	CORPUS CHRISTI	DENTON	FORT WORTH	LUB BOCK	LUFKIN	MEXIA	RICH MOND	RIO GR.	SAN MR	SAN ANGELO	SAN ANTONIO	TRAVIS
LIVE OAK	6	0	0	0	4	0	0	0	1	0	0	0	0	0	0	1
LLANO	10	0	3	0	0	0	0	0	0	1	2	0	2	0	0	2
LOVING	0	0	0	0	0	0	0	0	0	0	0	0	0	0	0	0
LUBBOCK	256	29	3	0	1	0	0	182	0	12	0	1	22	0	0	6
LYNN	15	4	0	0	0	0	0	8	0	0	1	1	1	0	0	0
MCCULLOCH	9	4	0	0	0	0	0	0	0	2	0	0	2	0	0	1
MCLENNAN	184	10	6	1	0	5	0	3	2	121	1	0	8	0	0	27
MCMULLEN	2	0	1	0	0	0	0	0	0	0	0	0	0	0	0	1
MADISON	6	1	0	1	0	0	0	0	0	1	0	0	2	0	0	1
MARION	7	0	0	0	0	1	0	0	3	1	1	0	1	0	0	0
MARTIN	6	2	0	0	0	0	0	2	0	0	0	0	1	0	0	1
MASON	1	0	0	0	0	0	0	0	0	0	0	0	1	0	0	0
MATAGORDA	27	0	2	1	0	0	0	0	0	3	13	0	5	0	0	3
MAVERICK	12	1	3	0	6	0	0	0	0	0	0	1	1	0	0	0
MEDINA	10	0	1	0	0	0	0	0	0	0	0	0	1	7	1	1
MENARD	4	1	0	0	0	0	0	0	0	0	0	0	2	0	0	1
MIDLAND	57	29	1	0	0	1	1	4	0	1	0	0	14	0	0	6
MILAM	36	1	8	13	0	1	0	0	0	2	0	0	1	0	0	10
MILLS	7	1	0	0	0	0	0	1	0	2	0	0	3	0	0	0
MITCHELL	7	5	0	0	0	0	0	0	0	0	0	0	2	0	0	0
MONTAGUE	12	0	0	0	0	5	0	0	0	1	0	0	6	0	0	0
MONTGOMERY	90	2	8	32	0	1	0	0	11	7	23	0	1	0	0	5
MOORE	9	1	1	0	0	0	0	6	0	1	0	0	0	0	0	0
MORRIS	15	2	0	0	0	5	0	0	3	4	0	0	1	0	0	0
MOTLEY	3	1	0	0	0	0	0	1	0	1	0	0	0	0	0	0
NACOGDOCHES	35	1	2	1	0	1	0	0	26	2	0	0	2	0	0	0
NAVARRO	57	0	0	0	0	3	0	0	1	42	0	0	8	0	0	3
NEWTON	6	2	0	0	0	0	0	0	3	1	0	0	0	0	0	0
NOLAN	34	26	0	0	0	0	0	3	1	0	0	0	4	0	0	0
NUECES	245	6	22	0	169	2	0	3	0	12	2	2	12	1	14	14
OCHILTREE	3	1	0	0	0	0	0	1	0	0	0	0	1	0	0	0
OLDHAM	2	1	0	0	0	0	0	1	0	0	0	0	0	0	0	0
ORANGE	77	1	4	23	1	0	0	1	23	6	8	0	5	0	0	5
PALO PINTO	21	8	3	0	0	1	1	1	0	4	0	0	3	0	0	0
PANOLA	15	1	1	1	0	0	1	0	5	1	0	0	3	0	0	2
PARKER	30	5	1	0	0	12	4	0	2	3	0	0	3	0	0	0
PARMER	10	2	2	0	0	0	0	3	0	0	0	0	2	0	0	1

CASELOAD
TEXAS STATE SCHOOLS FOR THE MENTALLY RETARDED
AS OF
08/31/80

COUNTY OF RESIDENCE BY FACILITY

COUNTY OF RESIDENCE	TOTAL	ABILENE	AUSTIN	BREN HAM	CORPUS CHRISTI	DENTON	FORT WORTH	LUB BOCK	LUFKIN	MEXIA	RICH MOND	RIO GR.	SAN MR ANGELO	SAN ANTONIO	TRAVIS
TERRY	20	8	1	0	0	0	0	7	0	1	0	1	1	0	1
THROCKMORTON	1	1	0	0	0	0	0	0	0	0	0	0	0	0	0
TITUS	12	1	0	0	0	2	2	0	5	1	0	0	1	0	0
TOM GREEN	149	36	0	0	0	1	0	0	0	3	0	0	107	0	2
TRAVIS	412	9	261	1	3	4	6	3	2	9	1	8	9	0	96
TRINITY	10	0	0	0	0	0	0	0	9	0	0	0	0	0	1
TYLER	14	1	0	0	0	2	0	0	7	1	1	0	1	0	1
UPSHUR	23	1	2	0	0	5	3	0	9	2	0	0	1	0	0
UPTON	6	4	0	0	0	0	0	0	0	0	0	0	2	0	0
UVALDE	11	2	2	0	0	0	0	0	0	0	0	0	4	2	1
VAL VERDE	14	8	0	0	0	0	0	1	0	0	0	1	1	0	3
VAN ZANDT	24	6	1	0	0	9	1	0	0	6	0	1	0	0	0
VICTORIA	60	2	10	0	27	0	0	1	0	2	3	1	4	0	10
WALKER	20	0	1	6	0	1	0	0	5	2	0	0	2	0	3
WALLER	20	1	2	12	0	0	0	0	0	1	0	0	1	0	3
WARD	12	8	0	0	0	0	0	1	0	0	0	0	2	0	1
WASHINGTON	18	0	5	12	0	1	0	0	0	0	0	0	0	0	0
WEBB	53	1	6	0	27	1	0	1	0	1	0	12	1	0	3
WHARTON	46	1	4	3	0	1	0	0	1	3	25	0	3	0	5
WHEELER	6	3	0	0	0	0	1	1	0	0	0	0	1	0	0
WICHITA	95	32	2	0	1	31	6	2	0	8	0	0	9	0	4
WILBARGER	19	8	0	0	0	0	0	5	0	2	0	2	2	0	0
WILLACY	18	1	0	0	9	0	0	0	0	0	0	8	0	0	0
WILLIAMSON	64	1	29	0	0	2	0	0	0	5	2	0	3	0	22
WILSON	13	0	4	0	2	0	0	0	0	1	1	0	2	1	2
WINKLER	3	2	0	0	0	0	0	1	0	0	0	0	0	0	0
WISE	23	2	1	0	0	15	1	0	0	2	0	0	2	0	0
WOOD	30	1	2	1	0	7	0	1	6	8	0	0	2	0	2
YOAKUM	8	0	0	0	0	0	0	5	0	1	0	0	2	0	0
YOUNG	17	6	0	0	0	3	2	0	0	2	0	1	1	0	2
ZAPATA	0	0	0	0	0	0	0	0	0	0	0	0	0	0	0
ZAVALA	6	1	3	0	1	0	0	0	0	0	0	0	1	0	0
TEXAS COUNTY UNKNOWN	67	0	0	0	0	1	0	1	0	1	0	1	1	0	62
OUT OF STATE	428	40	47	4	6	54	10	1	21	85	32	4	36	0	88
NOT REPORTED	0	0	0	0	0	0	0	0	0	0	0	0	0	0	0
TOTAL	11178	1295	1042	464	528	1139	501	607	717	1465	1008	152	780	313	1167

SUMMARY CLIENT MOVEMENT
TEXAS STATE SCHOOLS FOR THE MENTALLY RETARDED
DURING THE PERIOD FROM
09/01/79 TO 08/31/80

BY COUNTY OF RESIDENCE/DESTINATION

COUNTY	CASELOAD	FIRST ADMISSIONS	READMISSIONS	DIRECT ADMISSIONS	DISCHARGES
ANDERSON	29	1	0	1	1
ANDREWS	7	1	0	1	0
ANGELINA	90	6	0	6	3
ARANSAS	8	0	0	0	0
ARCHER	4	0	0	0	0
ARMSTRONG	2	0	0	0	0
ATASCOSA	19	0	0	0	0
AUSTIN	15	0	0	0	1
BAILEY	12	0	0	0	0
BANDERA	9	1	0	1	1
BASTROP	20	0	2	2	2
BAYLOR	4	0	0	0	0
BEE	12	0	0	0	0
BELL	97	4	4	8	2
BEXAR	629	27	1	28	19
BLANCO	3	0	0	0	0
BORDEN	0	0	0	0	0
BOSQUE	13	1	1	2	1
BOWIE	58	2	0	2	2
BRAZORIA	90	1	1	2	6
BRAZOS	68	1	0	1	1
BREWSTER	6	0	0	0	0
BRISCOE	1	0	0	0	0
BROOKS	8	0	0	0	1
BROWN	33	1	0	1	1
BURLESON	19	0	0	0	0
BURNET	18	0	0	0	0
CALDWELL	14	0	0	0	0
CALHOUN	17	0	0	0	0
CALLAHAN	16	0	0	0	0
CAMERON	104	4	0	4	11
CAMP	6	0	0	0	0
CARSON	8	0	0	0	0
CASS	32	1	0	1	0
CASTRO	6	0	0	0	0
CHAMBERS	9	0	0	0	1
CHEROKEE	55	1	0	1	0

SUMMARY CLIENT MOVEMENT
TEXAS STATE SCHOOLS FOR THE MENTALLY RETARDED
DURING THE PERIOD FROM
09/01/79 TO 08/31/80

BY COUNTY OF RESIDENCE/DESTINATION

COUNTY	CASELOAD	FIRST ADMISSIONS	READMISSIONS	DIRECT ADMISSIONS	DISCHARGES
CHILDRESS	7	0	0	0	0
CLAY	4	0	0	0	1
COCHRAN	6	1	0	1	0
COKE	3	0	0	0	1
COLEMAN	18	1	0	1	0
COLLIN	74	4	0	4	2
COLLINGSWORTH	2	0	0	0	0
COLORADO	24	1	0	1	1
COMAL	19	1	0	1	0
COMANCHE	16	1	1	2	0
CONCHO	2	0	0	0	0
COOKE	20	0	0	0	0
CORDYELL	20	1	0	1	1
COTTLE	3	0	0	0	0
CRANE	4	0	0	0	0
CROCKETT	6	0	0	0	0
CROSBY	9	1	0	1	1
CULBERSON	1	0	0	0	0
DALLAM	5	0	0	0	0
DALLAS	1133	49	50	99	117
DAWSON	19	1	0	1	0
DEAF SMITH	26	1	0	1	0
DELTA	4	0	0	0	3
DENTON	107	3	0	3	8
DEWITT	21	0	0	0	0
DICKENS	5	0	0	0	0
DIMMIT	9	0	0	0	0
DONLEY	3	0	0	0	0
DUVAL	12	0	1	1	2
EASTLAND	31	1	1	2	3
ECTOR	70	2	0	2	0
EDWARDS	1	0	0	0	0
ELLIS	45	3	1	4	3
EL PASO	149	5	0	5	6
ERATH	15	1	2	3	1
FALLS	28	0	0	0	1
FANNIN	13	0	0	0	0

SUMMARY CLIENT MOVEMENT
TEXAS STATE SCHOOLS FOR THE MENTALLY RETARDED
DURING THE PERIOD FROM
09/01/79 TO 08/31/80

BY COUNTY OF RESIDENCE/DESTINATION

COUNTY	CASELOAD	FIRST ADMISSIONS	READMISSIONS	DIRECT ADMISSIONS	DISCHARGES
FAYETTE	14	0	0	0	0
FISHER	9	0	0	0	0
FLOYD	20	0	0	0	0
FOARD	1	0	0	0	0
FORT BEND	66	4	1	5	3
FRANKLIN	7	0	0	0	0
FREESTONE	19	1	0	1	0
FRIO	7	0	0	0	0
GAINES	12	0	1	1	1
GALVESTON	130	2	2	4	2
GARZA	4	0	0	0	0
GILLESPIE	10	0	0	0	0
GLASSCOCK	0	0	0	0	0
GOLIAD	6	0	0	0	0
GONZALES	15	0	0	0	1
GRAY	24	2	1	3	0
GRAYSON	83	5	0	5	6
GREGG	83	5	0	5	3
GRIMES	22	0	0	0	1
GUADALUPE	33	1	1	2	1
HALE	44	6	0	6	1
HALL	2	0	0	0	0
HAMILTON	9	1	0	1	1
HANSFORD	4	0	0	0	0
HARDEMAN	12	0	0	0	0
HARDIN	24	1	0	1	1
HARRIS	1384	32	10	42	15
HARRISON	45	3	0	3	1
HARTLEY	0	0	0	0	0
HASKELL	5	0	0	0	1
HAYS	38	1	0	1	0
HEMPHILL	4	0	0	0	0
HENDERSON	38	0	0	0	1
HIDALGO	121	2	0	2	3
HILL	31	0	1	1	1
HOCKLEY	19	3	1	4	3
HOOD	11	1	0	1	0

SUMMARY CLIENT MOVEMENT
TEXAS STATE SCHOOLS FOR THE MENTALLY RETARDED
DURING THE PERIOD FROM
09/01/79 TO 08/31/80

BY COUNTY OF RESIDENCE/DESTINATION

COUNTY	CASELOAD	FIRST ADMISSIONS	READMISSIONS	DIRECT ADMISSIONS	DISCHARGES
HOPKINS	18	1	0	1	0
HOUSTON	22	0	0	0	0
HOWARD	49	1	0	1	2
HUDSPETH	4	0	0	0	0
HUNT	39	0	0	0	0
HITCHINSON	18	1	0	1	0
IRION	2	0	0	0	0
JACK	4	0	0	0	0
JACKSON	24	1	2	3	0
JASPER	34	1	0	1	3
JEFF DAVIS	0	0	0	0	0
JEFFERSON	182	2	0	2	24
JIM HOGG	2	0	1	1	1
JIM WELLS	27	0	0	0	0
JOHNSON	53	3	1	4	2
JONES	28	2	0	2	3
KARNES	11	0	0	0	0
KAUFMAN	36	3	0	3	1
KENDALL	7	1	0	1	0
KENEDY	3	0	0	0	0
KENT	1	0	0	0	0
KERR	19	4	0	4	1
KIMBLE	4	0	0	0	0
KING	1	1	0	1	0
KINNEY	2	0	0	0	0
KLEBERG	19	0	2	2	2
KNOX	6	0	0	0	0
LAHAR	31	3	0	3	1
LAMB	26	1	0	1	0
LAMPASAS	10	0	0	0	0
LASALLE	4	0	0	0	0
LAVACA	14	0	0	0	0
LEE	8	0	0	0	0
LEON	10	1	0	1	2
LIBERTY	46	1	0	1	0
LIMESTONE	135	2	1	3	2
LIPSCOMB	4	0	0	0	0

SUMMARY CLIENT MOVEMENT
TEXAS STATE SCHOOLS FOR THE MENTALLY RETARDED
DURING THE PERIOD FROM
09/01/79 TO 08/31/80

BY COUNTY OF RESIDENCE/DESTINATION

COUNTY	CASELOAD	FIRST ADMISSIONS	READMISSIONS	DIRECT ADMISSIONS	DISCHARGES
LIVE OAK	6	0	0	0	1
LLANO	10	0	0	0	0
LOVING	0	0	0	0	0
LJBBOCK	256	15	9	24	19
LYNN	15	1	0	1	1
MCCULLOCH	9	0	0	0	0
MCLENNAN	184	4	9	13	20
MCMULLEN	2	0	0	0	0
MADISON	6	1	0	1	0
MARION	7	0	0	0	1
MARTIN	6	0	0	0	0
MASON	1	0	0	0	0
MATAGORDA	27	0	0	0	0
MAVERICK	12	0	0	0	0
MEDINA	10	0	0	0	0
MENARD	4	0	0	0	0
MIDLAND	57	7	1	8	6
MILAM	36	0	0	0	2
MILLS	7	1	0	1	1
MITCHELL	7	0	1	1	0
MONTAGUE	12	0	0	0	0
MONTGOMERY	90	4	1	5	2
MOORE	9	0	0	0	0
MORRIS	15	1	0	1	0
MOTLEY	3	0	0	0	0
NACOGDOCHES	35	1	0	1	2
NAVARRO	57	3	3	6	5
NEWTON	6	1	0	1	0
NOLAN	34	2	0	2	1
NUECES	245	4	5	9	9
OCHILTREE	3	0	0	0	0
OLDHAM	2	0	0	0	0
ORANGE	77	4	0	4	2
PALO PINTO	21	0	0	0	0
PANOLA	15	0	0	0	0
PARKER	30	0	0	0	1
PARNER	10	1	0	1	0

SUMMARY CLIENT MOVEMENT
TEXAS STATE SCHOOLS FOR THE MENTALLY RETARDED
DURING THE PERIOD FROM
09/01/79 TO 08/31/80

BY COUNTY OF RESIDENCE/DESTINATION

COUNTY	CASELOAD	FIRST ADMISSIONS	READMISSIONS	DIRECT ADMISSIONS	DISCHARGES
PEGOS	16	0	1	1	0
POLK	22	2	0	2	0
POTTER	102	8	0	8	1
PRESIDIO	4	0	0	0	0
RAINS	2	0	0	0	0
RANDALL	14	0	0	0	0
REAGAN	7	1	1	2	0
REAL	3	0	0	0	0
RED RIVER	15	0	0	0	0
REEVES	18	0	0	0	0
REFUGIO	8	0	0	0	0
ROBERTS	3	0	0	0	0
ROBERTSON	23	1	0	1	1
ROCKWALL	8	0	0	0	0
RUNNELS	11	0	0	0	0
RUSK	38	1	0	1	1
SABINE	13	2	0	2	0
SAN AUGUSTINE	13	0	0	0	4
SAN JACINTO	11	1	0	1	0
SAN PATRICIO	45	2	2	4	4
SAN SABA	5	0	0	0	0
SCHLEICHER	3	0	0	0	0
SCURRY	16	0	0	0	1
SHACKEL FORD	3	0	0	0	0
SHELBY	23	2	0	2	0
SHERMAN	2	0	0	0	0
SMITH	90	4	0	4	2
SOMERVELL	3	0	0	0	0
STARR	4	0	0	0	0
STEPHENS	13	1	0	1	0
STERLING	2	0	0	0	0
STONEWALL	3	0	0	0	0
SUTTON	3	0	0	0	1
SWISHER	15	1	0	1	0
TARRANT	680	46	53	99	90
TAYLOR	153	9	1	10	8
TERRELL	2	0	0	0	0

SUMMARY CLIENT MOVEMENT
TEXAS STATE SCHOOLS FOR THE MENTALLY RETARDED
DURING THE PERIOD FROM
09/01/79 TO 08/31/80

BY COUNTY OF RESIDENCE/DESTINATION

COUNTY	CASELOAD	FIRST ADMISSIONS	READMISSIONS	DIRECT ADMISSIONS	DISCHARGES
TERRY	20	0	0	0	0
THROCKMORTON	1	0	0	0	0
TITUS	12	1	0	1	0
TOM GREEN	149	3	0	3	18
TRAVIS	412	13	6	19	129
TRINITY	10	2	0	2	0
TYLER	14	0	0	0	0
UPSHUR	23	2	0	2	0
UPTON	6	0	0	0	0
UVALDE	11	0	0	0	1
VAL VERDE	14	2	0	2	1
VAN ZANDT	24	1	0	1	3
VICTORIA	60	2	3	5	3
WALKER	20	0	0	0	0
WALLER	20	2	0	2	1
WARD	12	1	0	1	0
WASHINGTON	18	1	0	1	0
WEBB	53	1	1	2	1
WHARTON	46	3	2	5	2
WHEELER	6	1	0	1	0
WICHITA	95	3	0	3	3
WILBARGER	19	1	0	1	0
WILLACY	18	0	0	0	0
WILLIAMSON	64	2	1	3	0
WILSON	13	0	0	0	0
WINKLER	3	0	0	0	1
WISE	23	0	0	0	0
WOOD	30	4	0	4	1
YOAKUM	8	0	0	0	0
YOUNG	17	1	0	1	1
ZAPATA	0	0	0	0	0
ZAVALA	6	0	0	0	1
TEXAS COUNTY UNKNOWN	67	0	0	0	0
OUT OF STATE	428	2	0	2	10
NOT REPORTED	0	0	0	0	0
TOTAL	11178	407	190	597	658

III. REGISTER FOR STATE SCHOOL PLACEMENT

ADDITIONS TO THE REGISTER FOR STATE SCHOOL PLACEMENT
DURING THE PERIOD FROM
09/01/79 TO 08/31/80

ADAPTIVE BEHAVIOR LEVEL BY SEX AND AGE GROUP

ADAPTIVE BEHAVIOR LEVEL	SEX	TOTAL	0-12	13-17	18-24	25-34	35-44	45-54	55-64	65 & OVER
PROFOUND	MALE	168	82	33	25	14	10	3	1	0
	FEMALE	108	54	22	15	11	3	2	1	0
SEVERE	MALE	126	40	33	27	13	7	3	2	1
	FEMALE	82	22	19	13	13	5	6	2	2
MODERATE	MALE	77	24	24	17	9	1	2	0	0
	FEMALE	39	9	16	8	3	2	1	0	0
MILD	MALE	19	4	12	3	0	0	0	0	0
	FEMALE	2	0	0	1	1	0	0	0	0
NOT REPORTED	MALE	0	0	0	0	0	0	0	0	0
	FEMALE	0	0	0	0	0	0	0	0	0
TOTAL	MALE	390	150	102	72	36	18	8	3	1
	FEMALE	231	85	57	37	28	10	9	3	2
GRAND TOTAL		621	235	159	109	64	28	17	6	3

PLACEMENTS IN STATE SCHOOLS*
FROM THE REGISTER FOR STATE SCHOOL PLACEMENT
DURING THE PERIOD FROM
09/01/79 TO 08/31/80

ADAPTIVE BEHAVIOR LEVEL BY SEX AND AGE GROUP

ADAPTIVE BEHAVIOR LEVEL	SEX	TOTAL	0-12	13-17	18-24	25-34	35-44	45-54	55-64	65 & OVER
PROFOUND	MALE	76	43	10	13	6	2	2	0	0
	FEMALE	39	23	5	7	2	2	0	0	0
SEVERE	MALE	44	16	12	7	2	3	2	2	0
	FEMALE	35	10	12	3	5	3	1	1	0
MODERATE	MALE	26	6	12	4	2	1	1	0	0
	FEMALE	20	5	8	3	1	2	1	0	0
MILD	MALE	11	3	8	0	0	0	0	0	0
	FEMALE	0	0	0	0	0	0	0	0	0
NOT REPORTED	MALE	0	0	0	0	0	0	0	0	0
	FEMALE	0	0	0	0	0	0	0	0	0
TOTAL	MALE	157	68	42	24	10	6	5	2	0
	FEMALE	94	38	25	13	8	7	2	1	0
GRAND TOTAL		251	106	67	37	18	13	7	3	0

*NOTE: INCLUDED IN THIS TABLE ARE 16 PLACEMENTS FROM THE REGISTER IN NON-STATE SCHOOL FACILITIES; 12 IN THE RUSK STATE HOSPITAL MR UNIT; 4 IN THE EL PASO CENTER FOR HUMAN DEVELOPMENT.

PLACEMENTS IN STATE SCHOOLS*
FROM THE REGISTER FOR STATE SCHOOL PLACEMENT
DURING THE PERIOD FROM
09/01/79 TO 08/31/80

AGE GROUP BY ADAPTIVE BEHAVIOR LEVEL AND FACILITY

AGE GROUP ADAPTIVE BEHAVIOR LEVEL	TOTAL	ABILENE	AUSTIN	BREN CORPUS		FORT WORTH	LUB		HEXIA	RICH RIO		SAN		SAN ANTONIO	TRAVIS
				HAM	CHRISTI		BOCK	LUFKIN		MOND	GRANDE	ANGELO			
0 - 12 YRS															
PROFOUND	66	19	4	5	1	0	8	4	13	1	7	0	0	4	0
SEVERE	26	10	0	4	3	0	2	1	1	4	0	0	0	1	0
MODERATE	11	5	0	1	0	0	2	1	0	0	1	0	0	1	0
MILD	2	0	0	0	0	0	0	2	0	0	0	0	0	0	0
NOT REPORTED	0	0	0	0	0	0	0	0	0	0	0	0	0	0	0
TOTAL	105	34	4	10	4	0	12	8	14	5	8	0	0	6	0
13 - 17 YRS															
PROFOUND	15	1	0	0	1	0	2	3	2	0	2	0	0	1	3
SEVERE	24	4	3	0	2	0	3	0	5	0	5	0	0	2	0
MODERATE	15	4	0	2	0	0	2	0	2	1	2	1	0	0	1
MILD	0	0	0	0	0	0	0	0	0	0	0	0	0	0	0
NOT REPORTED	0	0	0	0	0	0	0	0	0	0	0	0	0	0	0
TOTAL	54	9	3	2	3	0	7	3	9	1	9	1	0	3	4
18 - 64 YRS															
PROFOUND	34	4	4	2	2	0	5	3	6	0	2	0	0	5	1
SEVERE	28	3	2	1	0	0	4	1	1	0	2	0	5	4	5
MODERATE	14	2	3	0	1	0	0	0	0	0	1	0	5	0	2
MILD	0	0	0	0	0	0	0	0	0	0	0	0	0	0	0
NOT REPORTED	0	0	0	0	0	0	0	0	0	0	0	0	0	0	0
TOTAL	76	9	9	3	3	0	9	4	7	0	5	0	10	9	8
65 & OVER															
PROFOUND	0	0	0	0	0	0	0	0	0	0	0	0	0	0	0
SEVERE	0	0	0	0	0	0	0	0	0	0	0	0	0	0	0
MODERATE	0	0	0	0	0	0	0	0	0	0	0	0	0	0	0
MILD	0	0	0	0	0	0	0	0	0	0	0	0	0	0	0
NOT REPORTED	0	0	0	0	0	0	0	0	0	0	0	0	0	0	0
TOTAL	0	0	0	0	0	0	0	0	0	0	0	0	0	0	0
TOTAL ALL AGES															
PROFOUND	115	24	8	7	4	0	15	10	21	1	11	0	0	10	4
SEVERE	78	17	5	5	5	0	9	2	7	4	7	0	5	7	5
MODERATE	40	11	3	3	1	0	4	1	2	1	4	1	5	1	3
MILD	2	0	0	0	0	0	0	2	0	0	0	0	0	0	0
NOT REPORTED	0	0	0	0	0	0	0	0	0	0	0	0	0	0	0
TOTAL	235	52	16	15	10	0	28	15	30	6	22	1	10	18	12

*NOTE: EXCLUDED FROM THIS TABLE ARE 16 REGISTER PLACEMENTS IN NON-STATE SCHOOL FACILITIES;
12 IN THE RUSK STATE HOSPITAL MR UNIT; 4 IN THE EL PASO CENTER FOR HUMAN DEVELOPMENT.

PLACEMENTS, ADDITIONS, SCHEDULED ADMISSIONS, ACTIVE AND DEFERRED TEMPORARILY

REGISTER FOR STATE SCHOOL PLACEMENT

BY COUNTY OF RESIDENCE

COUNTY OF RESIDENCE	PLACEMENTS IN STATE SCHOOLS DURING THE PERIOD FROM 09/01/79 TO 08/31/80	ADDITIONS TO REGISTER DURING THE PERIOD FROM 09/01/79 TO 08/31/80	SCHEDULED ADMISSIONS AS OF 08/31/80	ACTIVE AS OF 08/31/80	DEFERRED TEMPORARILY AS OF 08/31/80
ANDERSON	1	3	0	0	2
ANDREWS	0	0	0	0	0
ANGELINA	4	7	1	0	2
ARANSAS	0	0	0	0	0
ARCHER	0	0	0	0	0
ARMSTRONG	0	0	0	0	0
ATASCOSA	0	0	0	0	0
AUSTIN	0	0	0	0	0
BAILEY	0	0	0	0	0
BANDERA	0	1	0	0	1
BASTROP	1	2	0	0	1
BAYLOR	0	2	0	0	2
BEE	0	0	0	0	0
BELL	7	11	0	0	0
BEXAR	19	62	17	4	20
BLANCO	0	0	0	0	0
BORDEN	0	0	0	0	0
BOSQUE	0	0	0	0	0
BOWIE	3	6	0	0	0
BRAZORIA	2	9	2	2	3
BRAZOS	0	2	1	0	1
BREWSTER	0	0	0	0	0
BRISCOE	0	0	0	0	0
BROOKS	0	0	0	0	0
BROWN	1	3	0	2	0
BURLESON	0	1	0	0	0
BURNET	0	0	0	0	0
CALDWELL	0	0	0	0	0
CALHOUN	0	1	0	0	0
CALLAHAN	0	0	0	0	0
CAMERON	1	2	1	0	0
CAMP	0	1	0	0	1
CARSON	0	1	0	0	0
CASS	1	1	0	0	1
CASTRO	0	2	0	0	1
CHAMBERS	0	0	0	0	0
CHEROKEE	0	0	0	0	0

REGISTER FOR STATE SCHOOL PLACEMENT

BY COUNTY OF RESIDENCE

COUNTY OF RESIDENCE	PLACEMENTS IN STATE SCHOOLS DURING THE PERIOD FROM 09/01/79 TO 08/31/80	ADDITIONS TO REGISTER DURING THE PERIOD FROM 09/01/79 TO 08/31/80	SCHEDULED ADMISSIONS AS OF 08/31/80	ACTIVE AS OF 08/31/80	DEFERRED TEMPORARILY AS OF 08/31/80
CHILDRESS	0	0	0	0	0
CLAY	0	0	0	0	0
COCHRAN	0	0	0	0	0
COKE	0	0	0	0	0
COLEMAN	1	1	0	0	0
COLLIN	1	4	0	1	1
COLLINGSWORTH	0	0	0	0	0
COLORADO	1	1	0	0	0
COMAL	0	2	2	0	0
COMANCHE	2	3	0	1	0
CONCHO	0	0	0	0	0
COOKE	0	1	0	0	1
CORYELL	0	0	0	0	0
COTTLE	0	0	0	0	0
CRANE	0	0	0	0	0
CROCKETT	0	0	0	0	0
CROSBY	0	0	0	0	0
CULBERSON	1	1	0	0	0
DALLAM	0	2	0	0	2
DALLAS	21	47	6	2	17
DAWSON	0	1	1	0	0
DEAF SMITH	0	1	0	1	0
DELTA	0	0	0	0	0
DENTON	2	3	1	0	0
DEWITT	0	1	0	0	1
DICKENS	0	0	0	0	0
DIMMIT	0	0	0	0	0
DONLEY	0	1	1	0	0
DUVAL	0	0	0	0	0
EASTLAND	2	2	0	0	0
ECTOR	1	3	1	0	1
EDWARDS	0	0	0	0	0
ELLIS	1	1	0	0	0
EL PASO	4	10	2	0	3
ERATH	1	1	0	0	0
FALLS	0	0	0	0	0
FANNIN	0	0	0	0	0

REGISTER FOR STATE SCHOOL PLACEMENT

BY COUNTY OF RESIDENCE

COUNTY OF RESIDENCE	PLACEMENTS IN STATE SCHOOLS DURING THE PERIOD FROM 09/01/79 TO 08/31/80	ADDITIONS TO REGISTER DURING THE PERIOD FROM 09/01/79 TO 08/31/80	SCHEDULED ADMISSIONS AS OF 08/31/80	ACTIVE AS OF 08/31/80	DEFERRED TEMPORARILY AS OF 08/31/80
FAYETTE	0	0	0	0	0
FISHER	0	0	0	0	0
FLOYD	0	0	0	0	0
FOARD	0	0	0	0	0
FORT BEND	0	9	3	1	5
FRANKLIN	0	0	0	0	0
FREESTONE	0	1	1	0	0
FRIO	0	0	0	0	0
GAINES	0	0	0	0	0
GALVESTON	3	7	0	1	3
GARZA	0	1	0	0	1
GILLESPIE	0	0	0	0	0
GLASSCOCK	0	0	0	0	0
GOLIAD	0	0	0	0	0
GONZALES	1	1	0	0	0
GRAY	1	4	0	2	1
GRAYSON	1	4	1	0	2
GREGG	3	5	0	0	2
GRIMES	0	0	0	0	0
GUADALUPE	1	2	1	0	0
HALE	3	5	1	0	1
HALL	1	1	0	0	0
HAMILTON	0	0	0	0	0
HANSFORD	0	0	0	0	0
HARDEMAN	0	1	0	0	1
HARDIN	1	3	0	0	2
HARRIS	29	115	20	10	43
HARRISON	3	4	0	1	0
HARTLEY	0	0	0	0	0
HASKELL	0	0	0	0	0
HAYS	1	2	1	0	0
HEMPHILL	0	0	0	0	0
HENDERSON	0	1	0	0	1
HIDALGO	1	2	1	0	0
HILL	0	0	0	0	0
HOCKLEY	0	1	0	0	1
HOOD	1	1	0	0	0

REGISTER FOR STATE SCHOOL PLACEMENT

BY COUNTY OF RESIDENCE

COUNTY OF RESIDENCE	PLACEMENTS IN STATE SCHOOLS DURING THE PERIOD FROM 09/01/79 TO 08/31/80	ADDITIONS TO REGISTER DURING THE PERIOD FROM 09/01/79 TO 08/31/80	SCHEDULED ADMISSIONS AS OF 08/31/80	ACTIVE AS OF 08/31/80	DEFERRED TEMPORARILY AS OF 08/31/80
HOPKINS	2	3	0	0	1
HOUSTON	0	1	0	0	1
HOWARD	0	0	0	0	0
HUDSPETH	0	0	0	0	0
HUNT	0	0	0	0	0
HUTCHINSON	1	4	0	1	2
IRION	0	0	0	0	0
JACK	0	0	0	0	0
JACKSON	2	2	0	0	0
JASPER	1	1	0	0	0
JEFF DAVIS	0	0	0	0	0
JEFFERSON	2	9	3	1	3
JIM HOGG	0	0	0	0	0
JIM WELLS	0	0	0	0	0
JOHNSON	0	3	1	1	0
JONES	0	1	1	0	0
KARNES	0	0	0	0	0
KÄUFMAN	3	7	0	2	2
KENDALL	0	0	0	0	0
KENEDY	0	0	0	0	0
KENT	0	0	0	0	0
KERR	2	5	2	0	1
KIMBLE	0	0	0	0	0
KING	0	0	0	0	0
KINNEY	0	0	0	0	0
KLEBERG	0	1	1	0	0
KNOX	0	0	0	0	0
LAMAR	2	3	0	0	1
LAMB	0	1	0	0	1
LAMPASAS	0	0	0	0	0
LASALLE	0	0	0	0	0
LAVACA	0	1	0	0	1
LEE	0	0	0	0	0
LEON	0	0	0	0	0
LIBERTY	0	2	1	1	0
LIMESTONE	1	1	0	0	0
LIPSCOMB	0	0	0	0	0

REGISTER FOR STATE SCHOOL PLACEMENT

BY COUNTY OF RESIDENCE

COUNTY OF RESIDENCE	PLACEMENTS IN STATE SCHOOLS DURING THE PERIOD FROM 09/01/79 TO 08/31/80	ADDITIONS TO REGISTER DURING THE PERIOD FROM 09/01/79 TO 08/31/80	SCHEDULED ADMISSIONS AS OF 08/31/80	ACTIVE AS OF 08/31/80	DEFERRED TEMPORARILY AS OF 08/31/80
LIVE OAK	0	0	0	0	0
LLANO	0	0	0	0	0
LOVING	0	0	0	0	0
LUBBOCK	6	16	1	1	8
LYNN	0	0	0	0	0
MCCULLOCH	0	0	0	0	0
MCLENNAN	2	10	2	4	2
MCMULLEN	0	0	0	0	0
MADISON	1	1	0	0	0
MARION	0	0	0	0	0
MARTIN	0	0	0	0	0
MASON	0	0	0	0	0
MATAGORDA	0	0	0	0	0
MAVERICK	0	0	0	0	0
MEDINA	0	0	0	0	0
MENARD	0	0	0	0	0
MIDLAND	1	3	0	2	0
MILAM	0	1	0	0	1
MILLS	0	0	0	0	0
MITCHELL	1	1	0	0	0
MONTAGUE	0	0	0	0	0
MONTGOMERY	3	5	0	0	2
MOORE	0	0	0	0	0
MORRIS	0	1	0	0	1
MOTLEY	0	0	0	0	0
NACOGDOCHES	1	2	0	1	0
NAVARRO	0	1	1	0	0
NEWTON	1	2	0	1	0
NOLAN	2	2	0	0	0
NUECES	1	3	1	0	1
OCHILTREE	0	0	0	0	0
OLDHAM	0	0	0	0	0
ORANGE	1	5	2	1	1
PALO PINTO	0	0	0	0	0
PANOLA	0	1	0	1	0
PARKER	0	1	0	0	1
PARMER	1	1	0	0	0

REGISTER FOR STATE SCHOOL PLACEMENT

BY COUNTY OF RESIDENCE

COUNTY OF RESIDENCE	PLACEMENTS IN STATE SCHOOLS DURING THE PERIOD FROM 09/01/79 TO 08/31/80	ADDITIONS TO REGISTER DURING THE PERIOD FROM 09/01/79 TO 08/31/80	SCHEDULED ADMISSIONS AS OF 08/31/80	ACTIVE AS OF 08/31/80	DEFERRED TEMPORARILY AS OF 08/31/80
PECOS	0	0	0	0	0
POLK	1	1	0	0	0
POTTER	5	11	0	2	4
PRESIDIO	1	1	0	0	0
RAINS	0	0	0	0	0
RANDALL	0	2	0	0	2
REAGAN	1	1	0	0	0
REAL	0	0	0	0	0
RED RIVER	0	0	0	0	0
REEVES	0	0	0	0	0
REFUGIO	0	0	0	0	0
ROBERTS	0	1	0	1	0
ROBERTSON	0	2	0	1	0
ROCKWALL	0	0	0	0	0
RUNNELS	0	1	0	0	1
RUSK	1	1	0	0	0
SABINE	2	2	0	0	0
SAN AUGUSTINE	0	0	0	0	0
SAN JACINTO	1	1	0	0	0
SAN PATRICIO	2	3	0	0	1
SAN SABA	0	1	0	0	1
SCHLEICHER	0	0	0	0	0
SCURRY	0	0	0	0	0
SHACKELFORD	0	0	0	0	0
SHELBY	2	2	0	0	0
SHERMAN	0	1	0	0	1
SMITH	4	9	0	2	3
SOMERVELL	0	0	0	0	0
STARR	0	1	0	1	0
STEPHENS	0	1	0	0	1
STERLING	0	0	0	0	0
STONEWALL	0	0	0	0	0
SUTTON	0	0	0	0	0
SWISHER	1	1	0	0	0
TARRANT	19	40	7	4	11
TAYLOR	5	5	0	0	0
TERRELL	0	0	0	0	0

REGISTER FOR STATE SCHOOL PLACEMENT

BY COUNTY OF RESIDENCE

COUNTY OF RESIDENCE	PLACEMENTS IN STATE SCHOOLS* DURING THE PERIOD FROM 09/01/79 TO 08/31/80	ADDITIONS TO REGISTER DURING THE PERIOD FROM 09/01/79 TO 08/31/80	SCHEDULED ADMISSIONS AS OF 08/31/80	ACTIVE AS OF 08/31/80	DEFERRED TEMPORARILY AS OF 08/31/80
TERRY	2	2	0	0	1
THROCKMORTON	0	0	0	0	0
TITUS	1	1	0	0	0
TOM GREEN	2	2	0	0	0
TRAVIS	10	14	0	1	3
TRINITY	1	1	0	0	0
TYLER	2	2	0	0	0
UPSHUR	2	2	0	0	0
UPTON	0	0	0	0	0
UYALDE	0	0	0	0	0
VAL VERDE	0	0	0	0	0
VAN ZANDT	2	2	0	0	0
VICTORIA	4	5	0	0	1
WALKER	0	0	0	0	0
WALLER	0	1	0	0	1
WARD	0	0	0	0	0
WASHINGTON	1	2	0	1	0
WEBB	0	1	1	0	0
WHARTON	2	4	1	0	1
WHEELER	3	3	0	0	0
WICHITA	1	2	1	0	0
WILBARGER	1	3	0	1	1
WILLACY	0	0	0	0	0
WILLIAMSON	3	4	1	0	0
WILSON	0	1	0	0	1
WINKLER	0	0	0	0	0
WISE	0	0	0	0	0
WOOD	3	6	1	1	1
YDAKUM	0	0	0	0	0
YOUNG	1	1	0	0	0
ZAPATA	0	0	0	0	0
ZAVALA	0	0	0	0	0
TEXAS COUNTY UNKNOWN	0	0	0	0	0
OUT OF STATE	0	0	0	0	0
NOT REPORTED	0	0	0	0	0
TOTAL	251	621	101	62	194

*NOTE: INCLUDED IN PLACEMENTS ON THIS TABLE ARE 16 REGISTER PLACEMENTS IN NON-STATE SCHOOL FACILITIES: 12 IN THE RUSK STATE HOSPITAL MR UNIT; 4 IN THE EL PASO CENTER FOR HUMAN DEVELOPMENT.



1913