THE UNIVERSITY OF TEXAS AT DALLAS



OPERATING BUDGET FISCAL YEAR ENDING AUGUST 31, 2020

Adopted by the U. T. System Board of Regents August 15, 2019



THE UNIVERSITY OF TEXAS AT DALLAS



OPERATING BUDGET FISCAL YEAR ENDING AUGUST 31, 2020

Adopted by the U. T. System Board of Regents August 15, 2019


		,			
					,
				•	
	e e e e e e e e e e e e e e e e e e e				
				•	
					٠.

THE UNIVERSITY OF TEXAS AT DALLAS

TABLE OF CONTENTS

	PAGE
Budget Rules and Regulations	A. 1
All Funds Operating Budget Summary	B. 1
	C. 1
Summary of Faculty Salaries, Departmental Operating Expenses, and Instructional Administration	D. 1
Educational and General Funds	E. 1
Instruction	E. 1
Executive VPAA and Provost	E. 1
School of Arts and Humanities	E. 2
School of Natural Sciences and Mathematics	E. 3
School of Economic, Political, & Policy Sciences	E. 6
School of Management	E. 8
School of Behavioral and Brain Sciences	E. 9
School of Interdisciplinary Studies	E. 10
School of Engineering & Computer Science	E. 11
School of Arts, Technology, Emerging Communication	E. 14
Other Instructional Programs	E. 15
Academic Support	E. 18
Organized Activities	E. 18
Special Item Instructional Support	E. 21
·	E. 21
	E. 22
	E. 24
Research Enhancement	E. 24
Special Item Directed Research	E. 30
Center for Applied Biology	E. 30
	E. 31
9.	E. 32
	E. 33
, c	E. 35
Organized Activities	E. 36
Special Items Public Service	E. 39
Special Items	E. 39
Institutional Support	E. 41
• •	E. 44

	PAGE
	F.46
Staff Benefits to Eligible Employees	E. 40
Operation and Maintenance of Plant	E. 48
Plant Support Services	E. 48
Building Maintenance	E. 50
Staff Benefits to Eligible Employees Operation and Maintenance of Plant Plant Support Services Building Maintenance Custodial Services Grounds Maintenance	E. 51
Grounds Maintenance	E. 52
Utilities pecial Items Operation & Maintenance of Plant	E. 53
pecial Items Operation & Maintenance of Plant	E. 55
cholarships & Fellowships	E. 57
ervice Departments & Revolving Funds	F. 1
Designated Funds	G. 1
Auxiliary Enterprises	H. 1
Postricted Funds Contracts 9. Grants	1 7
Restricted Funds – Contracts & Grants	J. 1
ndex by Cost Center	K. 1



THE UNIVERSITY OF TEXAS SYSTEM

BUDGET RULES AND PROCEDURES

For Fiscal Year Ending August 31, 2020

A. INITIAL BUDGET

- 1. Any transfers subsequent to the approval of the initial budget shall be made only after careful consideration of the allocations, transfer limitations, and general provisions of the current general appropriations act. (See B: Budget Amendments)
- 2. All appointments are subject to the provisions of the U. T. System Board of Regents' *Rules and Regulations ("Regents' Rules")* for the governance of The University of Texas System.
- 3. The established merit policy will be observed in determining salary rates.
- 4. All academic salary rates in the instructional departments of the academic institutions are nine-month rates (September 1 May 31) unless otherwise specified. In the health-related institutions, all salary rates are twelve-month rates unless otherwise specified.
- 5. All appointments of classified personnel are based on twelve-month rates and are made within appropriate salary ranges as defined by the classified personnel Pay Plan approved by the president or Chancellor. All appointments of administrative and professional personnel are based on twelve-month rates.
- 6. Compensation for continuing personnel services (for a period longer than one month), though paid for on an hourly basis, is not to be paid out of maintenance and equipment, or like appropriations, except upon specific approval of the president of the institution or the Chancellor.
- 7. All maintenance and operation, equipment, and travel appropriations are for twelve months (September 1 August 31) and should be budgeted and expended accordingly.

B. BUDGET AMENDMENTS

- 1. Items requiring approval of the U. T. System Administration and subsequent approval by the U. T. System Board of Regents through the Consent Agenda
 - a. New appointments of tenured faculty (Regents' Rule 31007).
 - b. Award of tenure to any faculty member (Regents' Rule 31007).
 - c. New appointments as Regental Professor (Regents' *Rule* 31001). Titles set forth in Regents' *Rule* 20301 including Chancellor Emeritus, President Emeritus and similar honorary designations are conferred by the U. T. System Board of Regents through the full agenda.
 - d. Appointments, promotions, and salary increases involving the president (Regents' Rules 20201, 20202, 20203).
 - e. New contracts or contract changes involving athletic directors or head coaches whose total annual compensation, or total contractual compensation, equals or exceeds the amounts specified by Regents' *Rule* 10501 Section 2.2.12.
 - f. Compensation changes for employees whose total annual compensation is \$1,000,000 or above (Regents' Rule 20204).
 - g. Compensation changes for Key Executives as defined by Regents' Rule 20203.
 - h. Increases in budgeted amounts from income or unappropriated balances for Educational and General, Auxiliary Enterprises, Designated Funds, Service Departments, Revolving Funds, and Plant Funds, subject to the thresholds established in B.5 below.
 - i. Increases to Plant Funds which result from transfers from Educational and General Funds, Auxiliary Enterprises, Designated Funds, Service Departments, and Revolving Funds, subject to the thresholds established in B.5 below.
- 2. Items requiring approval of U. T. System Administration (no Consent Agenda approval required)
 - a. Reappropriation of prior year Educational and General Fund balances, subject to the thresholds established in B.5 below.
 - b. Increases in budgeted amounts from income or unappropriated balances for Educational and General, Auxiliary Enterprises, Designated Funds, Service Departments, Revolving Funds, and Plant Funds, subject to the thresholds established in B.5 below.

- c. Increases to Plant Funds which result from transfers from Educational and General Funds, Auxiliary Enterprises, Designated Funds, Service Departments, and Revolving Funds, subject to the thresholds established in B.5 below.
- d. Compensation changes for employees whose total annual compensation is \$500,000 or more but less than \$1,000,000 (Regents' *Rule* 20204).
- e. Compensation increases involving tenured faculty of \$10,000 or more at academic institutions and \$25,000 or more at health-related institutions. This includes one-time merit payments. Incentive payments and other compensation that are part of a tenured health faculty member's approved compensation plan (i.e. the XYZ Plan) do not require approval from U. T. System so long as the payments are within the approved plan maximum totals and the total of all compensation does not equal or exceed \$500,000.
- f. Appointments and promotions involving administrative and professional personnel reporting directly to the president.
- g. Compensation increases of \$10,000 or more involving administrative and professional personnel reporting directly to the president. This includes one-time merit payments.
- 3. Items requiring approval of the president only (Chancellor for U. T. System Administration)
 - a. All interdepartmental transfers.
 - b. All budget transfers between line-item appropriations within a department.
 - c. Increases in budgeted amounts from income or unappropriated balances for Educational and General Funds, Auxiliary Enterprises, Designated Funds, Service Departments, and Revolving Funds, subject to the thresholds established in B.5 below.
 - d. Reallocation of unallocated Faculty Salaries. All unfilled and uncommitted line-item faculty salary positions will lapse to the institutional "Unallocated Faculty Salaries" account.
 - e. Reappropriation of Prior Year Educational and General Fund Balances, subject to the thresholds established in B.5 below. f.
 - Promotions involving tenured faculty.
 - g. New honorary title appointments as Dean Emeritus, Chair Emeritus, Professor Emeritus, and similar honorary designations (Regents' Rule 31001).

- h. Transactions involving all other personnel except those specified in B.1b, B.1c, B.1d, B.1e, B.1f, B.1g, B.1h, B.2d, B.2e, B.2f, and B.2g as defined above.
- i. Changes in sources of funds, changes in time assignments, and other changes in status for personnel categorized in Item B.1, provided no change in the individual's salary rate is involved. In the case of Medical Faculty, this provision applies to "Total Compensation."
- j. Summer Session Budgets.
- k. Clinical faculty appointments or changes, including medical or hospital staff, without salary.

4. Effective date of appointments and compensation increases

- a. Any increase in approved compensation for the current fiscal year without a change in classification or position is not to be effective prior to the first day of the month in which the required final approval of the rate change is obtained.
- b. A compensation increase resulting from an appointment to another classification or to a position involving new and different duties may be made effective to the time of the first performance of duties under the new appointment.
- c. The effective date of an appointment is the date on which the individual is first to perform service for the institution under that appointment.
- d. The original appointment during a fiscal year of a person not in a budget for that year or not under an existing appointment for that year may relate back to the first performance of duties during the fiscal year although such person may have been employed in a previous fiscal year and although increased compensation for the same classification or position is involved.

5. Budget amendment criteria

- a. Institutions other than U. T. System Administration with budgeted revenue, including transfers from the Available University Fund, of \$1 billion or more will have a threshold of:
 - i. For B.1h and B.1i Equal to or greater than \$5,000,000 (budget increase approval on Consent Agenda)
 - ii. For B.2a Equal to or greater than \$2,000,000 (reappropriation of E&G balances approval by U. T. System Administration)
 - iii. For B.2b and B.2c Equal to or greater than \$2,000,000 and less than \$5,000,000 (budget increase approval by U. T. System Administration)
 - iv. For B.3c and B.3e Less than \$2,000,000 (approval by president)

- b. Institutions other than U. T. System Administration with budgeted revenue, including transfers from the Available University Fund, between \$250 million and \$1 billion will have a threshold of:
 - i. For B.1h and B.1i Equal to or greater than \$2,500,000 (budget increase approval on Consent Agenda)
 - ii. For B.2a Equal to or greater than \$1,000,000 (reappropriation of E&G balances approval by U. T. System Administration)
 - iii. For B.2b and B.2c Equal to or greater than \$1,000,000 and less than \$2,500,000 (budget increase approval by U. T. System Administration)
 - iv. For B.3c and B.3e Less than \$1,000,000 (approval by president)
- c. Institutions other than U. T. System Administration with budgeted revenue, including transfers from the Available University Fund, less than \$250 million will have a threshold of:
 - i. For B.1h and B.1i Equal to or greater than \$1,000,000 (budget increase approval on Consent Agenda)
 - ii. For B.2a Equal to or greater than \$250,000 (reappropriation of E&G balances approval by U. T. System Administration)
 - iii. For B.2b and B.2c Equal to or greater than \$250,000 and less than \$1,000,000 (budget increase approval by U. T. System Administration)
 - iv. For B.3c and B.3e Less than \$250,000 (approval by president)
- d. U. T. System Administration will have a threshold of:
 - i. For B.1h and B.1i Equal to or greater than \$1,000,000 (budget increase approval on Consent Agenda)
 - ii. For B.2a and B.3e All amounts may be approved by the Chancellor (reappropriation of E&G balances)
 - iii. For B.2b, B.2c, and B.3c All amounts less than \$1,000,000 may be approved by the Chancellor (budget increase approval)
 - iv. Notwithstanding i., ii., and iii., the Chancellor may authorize any budget amendment in the U. T. System revolving insurance funds without limitation.

C. OTHER CONSIDERATIONS

- 1. All appropriations not actually expended or encumbered by August 31 will automatically lapse to the Unappropriated Balance Account except for those reallocated pursuant to Item B.2a and Item B.3e.
- 2. Compensation indicated as "MSRDP Funds," "DSRDP Funds," "PRS Funds," "FSRDP Funds, "Allied Health Faculty Services Plan" or "Nursing Clinical Enterprise Health Services, Research and Development Plan" is contingent upon its being earned or available in accordance with the regulations applicable to the appropriate Medical Service Research and Development Plan, Dental Service Research and Development Plan, Physicians Referral Service Plan, Faculty Services Research and Development Plan, Allied Health Faculty Services Plan, or Nursing Clinical Enterprise Health Services Research and Development Plan.
- 3. Budgeted expenditures authorized from sources of funds other than Educational and General Funds are contingent upon receipt of such funds. Appointments from such fund sources will not become an obligation of the institution in the event the supplemental or grant funds are not realized.
- 4. Leaves of Absence may be granted only in accordance with provisions contained in Regents' Rule 30201.
- 5. In these Rules, Compensation means total annual compensation as defined by Regents' *Rule* 20204 or total compensation under a multiyear contract.
- 6. Appropriations of the Available University Fund are subject to the appropriation limitations and notice requirements found in the General Appropriations Act.

THE UNIVERSITY OF TEXAS SYSTEM

ACADEMIC WORKLOAD REQUIREMENTS FOR ACADEMIC INSTITUTIONS

For Fiscal Year Ending August 31, 2020

Academic Workload Requirements for General Academic Institutions

The general workload requirements for U. T. System academic institutions are set forth in Regents' *Rule* 31006. Through established shared governance processes, each academic institution has been authorized by the U. T. System Board of Regents to establish a faculty workload policy that adheres to the provisions and reporting requirements of *Rule* 31006. As required by *Texas Education Code Section* 51.402 and *Rule* 31006, each academic institution has included their faculty workload policy in this operating budget.

UTDPP1060 - Faculty Workload and Reporting Requirements Policy Statement

The University of Texas at Dallas recognizes that teaching (including classroom and on-line delivery), creative productivity and professional achievement, service, administrative activities, and professional development are important elements of faculty workloads.

Reason for Policy

Regents' Rules and Regulations Rule 31006 requires that each academic institution establish a faculty workload policy.

Scope

This policy applies to all faculty members who hold a title defined in Regents' Rules and Regulations Rule 31001.

Contacts

Office of the Vice President for Academic Affairs and Provost

Responsibilities and Procedures

Faculty members at The University of Texas at Dallas have workload responsibility in the following broad areas:

- Teaching: Through teaching that is imaginative, effective, innovative, and interactive, we seek to prepare students to take leading roles in scholarship, their future professions, public service, and the lives of their communities.
- Creative Productivity and Professional Achievement: We seek to engage in research, scholarship, and creative and professional activities that are significant, substantive, and impactful.
- Service: Service activities support our university of scholars and students and our wider professional communities. Service obligations are commitments to scholarship, education, and to the university and external communities.
- Professional Development: Faculty are encouraged to take advantage of opportunities to develop as scholars and educators. In some Schools and disciplines, professional development is a formal requirement of accreditation agencies.

Each School, and in some cases departments/programs, shall establish, publish, and monitor specific academic unit workload requirements that set forth equitable and fair guidelines that permit each academic unit to best deploy its faculty members, in accordance with this policy, to foster student success, and to advance the university, school, and department/program missions. All workload decisions should be made with educational mission and financial implications in mind.

A dean or department/program head may assign differential teaching loads in recognition of differing individual circumstances such as large class sizes, team-taught courses, research productivity, time bought out by external grants, significant administrative or service assignments, significant advising responsibilities, or other activities aligned with the institution's mission and/or critical to student success.

The workload requirements shall give appropriate weight to the teaching, creative productivity and professional achievement, service (including administrative service), and professional development responsibilities and expectations of:

- Tenured and tenure-track faculty who have active programs in creative productivity and professional achievement;
- · Tenured faculty who are less active or no longer active in creative productivity and professional achievement; and
- · Nontenure-system faculty.

Specific Academic Unit Workload Requirements

Teaching load shall be set by Schools and departments/programs to be aligned with their disciplines and peers, based on faculty members total contribution in teaching, creative productivity and professional achievement, and service. It is expected that tenured faculty members with marginal research and service contributions teach up to eight courses per academic year as a recognition that teaching is their primary contribution to the unit.

Specific academic unit workload requirements for tenured/tenure-track faculty:

- · Faculty appointed in the tenure system have responsibilities for teaching, creative productivity and professional achievement, and service.
- Each specific academic unit must establish the following criteria:
 - 1. a minimum undergraduate class size;
 - 2. a minimum graduate class size;
 - 3. a maximum buyout of organized courses and of SCH; and
 - 4. principles that would justify an exception.
- Prior to the academic year, the dean, in consultation with the provost, shall set teaching workload standards or goals for the School's tenured and tenure-track faculty as a whole, including the number of classes they will teach and the semester credit hours (SCH) they will generate.
- Each specific academic unit shall establish a teaching workload for probationary tenure-track faculty that is nationally competitive. For tenured faculty, teaching workloads may be adjusted up or down for teaching productivity as measured in SCH (i.e., significantly smaller or larger class enrollments), for either high or marginal scholarly productivity, for either high or marginal productivity in the supervision of externally funded research measured in numbers of externally supported research assistants, and for significant service and administrative assignments.

Adjustment to teaching workload may also arise from the buyout of courses from funds derived from external research grants or from income
derived from endowed faculty appointments.

Specific academic unit workload requirements for full-time nontenure-system faculty:

- The primary responsibility of full-time nontenure-system faculty is organized course instruction, service, and professional development unless otherwise specified in their appointment letters. The standard teaching load of such faculty is equivalent to eight three semester credit hours of organized instruction per academic year.
- Prior to the academic year, the dean, in consultation with the provost, shall set teaching workload standards or goals for the School's nontenure-system faculty as a whole, including the number of classes they will teach and the SCH they will generate.
- Teaching workloads may be adjusted for high teaching productivity as measured in SCH (i.e., significantly larger class enrollments), for significant scholarly productivity, for significant service and administrative assignments, and for professional development as required by accreditation boards, such as AACSB and ABET.

Compliance and ReportingRequirements

Each dean is responsible for reviewing and approving the workload requirements in her/his School. Workload requirements are subject to approval by the provost and shall be filed with the Office of the Provost once every three years.

Each department/program head is responsible for ensuring that faculty members within their academic unit are in compliance with their stated workload requirements each year.

The President has designated the Provost as the University's officer responsible for monitoring workload, preparing and reviewing appropriate reports, and reporting faculty workload information to the Texas Higher Education Coordinating Board and to the University of Texas System Administration that shows evidence of compliance with requirements established by this policy and the University of Texas System Board of Regents, *Regents' Rules and Regulations* Rule 31006.

Related Statutes, Policies, Requirements or Standards

Regents' Rules and Regulations Rule 31006 Faculty Workload and Reporting Requirements https://www.utsystem.edu/board-of-regents/rules/31006-faculty-workload-and-reporting-requirements

Regents' Rules and Regulations Rule 31001 Faculty Appointments and Titles https://www.utsystem.edu/board-of- regents/rules/31001-faculty-appointments-and-titles

Texas Education Code 51.402 Report of Institutional and Academic Duties https://statutes.capitol.texas.gov/Docs/ ED/htm/ED.51.htm#51.402

Policy History

Issued: 1976-04-15
Revised: 1977-04-15
Revised: 1978-01-05
Revised: 1979-08-01
Revised: 1998-11-13


Editorial Amendments: 2000-09-01Editorial Amendments: 2010-03-05

• Revised: 2019-01-11

Policy Links

- Permalink for this policy: https://policy.utdallas.edu/utdpp1060
- Link to PDF version: https://policy.utdallas.edu/pdf/utdpp1060
- Link to printable version: https://policy.utdallas.edu/print/utdpp1060

		•
	•	
		÷
		•



The University of Texas at Dallas 2019 - 2020 Operating Budget All Funds Operating Budget Summary

Fund Group	2018-19 Recommended	% of Budget	2019-20 Recommended	% of Budget	Increase (Decrease)	% Inc (% Dec)
Educational & General Funds	\$197,996,493	26.38%	\$216,496,516	25.73%	\$18,500,023	9.34%
Designated Funds	\$365,659,039	48.73%	\$411,051,827	48.84%	\$45,392,788	12.41%
Auxiliary Enterprise Funds	\$88,944,455	11.85%	\$89,899,110	10.68%	\$954,655	1.07%
Restricted Current Funds - Contracts	\$67,149,125	8.95%	\$89,544,337	10.64%	\$22,395,212	33.35%
Restricted Current Funds - Gifts	\$30,673,135	4.09%	\$34,589,682	4.11%	\$3,916,547	12.77%
Unexpended Plant Funds	\$0	0.00%	\$0	0.00%	\$0	0.00%
Sub-totals	\$750,422,247	100.00%	\$841,581,472	100.00%	\$91,159,225	12.15%
Adjustments:						
Tuition Discounting	(\$89,200,704)		(\$121,223,007)		(\$32,022,303)	35.90%
Capital Outlay	(\$12,578,983)		(\$13,768,902)		(\$1,189,919)	9.46%
Debt Principal Transfers	(\$35,953,001)		(\$34,752,001)		\$1,201,000	-3.34%
Depreciation Expense	\$84,381,017		\$86,146,119		\$1,765,102	2.09%
Total	\$697,070,576		\$757,983,681		\$60,913,105	8.74%

The University of Texas at Dallas Operating Budget - Expenses by Functional Classification Fiscal Year Ending August 31, 2020

Adjusted FY 2019 Budget		Educational and General	Designated	Auxiliary	Available University Fund	Restricted	Unexpended Plant Funds	Subtotal	Adjustments	FY 2020 Total Operating Budget
	Operating Revenues:			24 400 024				443,950,274		443,950,274
	Tuition and Fees (Gross)	67,918,557	344,542,883	31,488,834				443,930,274	(121,223,007)	(121,223,007
(89,200,704)	Less Discounts and Allowances	•		•	-	44 404 367	-	EC ECO 105	(121,223,007)	56,568,195
36,435,250	Federal Sponsored Programs	: .	15,086,828			41,481,367		56,568,195		
	State Sponsored Programs	21,557,112	128,416			2,989,259		24,674,787		24,674,787
	Local and Private Sponsored Programs	-	2,364,622			11,268,216		13,632,838		13,632,838
29,647,240	Net Sales and Services of Educational Activities	7,286,850	27,189,058			1,417,994		35,893,902		35,893,902
-	Net Sales and Services of Hospital and Clinics							•		•
-	Net Professional Fees							-		
62,850,175	Net Auxiliary Enterprises			63,231,955				63,231,955		63,231,955
4,413,252	Other Operating Revenues		3,595,765			1,152,000		4,747,765		4,747,76
465,044,525	Total Operating Revenues	96,762,519	392,907,572	94,720,789	-	58,308,836		642,699,716	· (121,223,007)	521,476,70
	Operating Expenses:									
196,026,608	Instruction	126,836,144	89,862,735			3,019,725		219,718,604	(7,550,404)	212,168,200
62,966,463	Academic Support	14,948,442	51,178,292			4,800,895		70,927,629	(4,219,787)	66,707,842
78,393,952	Research	24,302,245	28,091,080			73,068,751		125,462,076	(12,684,652)	112,777,424
9,290,275	Public Service	3,331,515	5,794,849			3,527,820		12,654,184	(135,171)	12,519,01
	Hospitals and Clinics	-	-			-		•	-	
57.017.896	Institutional Support	7,253,060	49,731,255			2,306,724		59,291,039	(249,605)	59,041,434
	Student Services	233,451	20,057,100			391,271		20,681,822	(410,569)	20,271,25
	Operation and Maintenance of Plant	12,946,033	37,471,688			245,097		50,662,818	(717,494)	49,945,32
	Scholarships and Fellowships	12,983,700	107,177,519			36,692,171		156,853,390	(106,598,377)	50,255,01
	Auxiliary Enterprises	, ,	, ,	63,782,831				63,782,831	(2,425,850)	61,356,98
	Depreciation and Amortization	_		-	-				86,146,119	86,146,119
	Total Operating Expenses	202,834,590	389,364,518	63,782,831		124,052,454	-	780,034,393	(48,845,790)	731,188,60
	Operating Surplus/Deficit	(106,072,071)	3,543,054	30,937,958		(65,743,618)		(137,334,677)	(72,377,217)	(209,711,89
	Budgeted Nonoperating Revenues (Expenses):									
114 886 378	State Appropriations	124,241,185						124,241,185		124,241,185
	Federal Sponsored Programs - Nonoperating	,,				33,805,495		33,805,495		33,805,495
. 30,003,130	State Sponsored Programs - Nonoperating		2,184,181					2,184,181		2,184,183
12 050 403	Gifts in Support of Operations		6,000			13,515,842		13,521,842		13,521,84
, ,	Net Investment Income	600,000	13,226,868			18,505,838		32,332,706		32,332,70
31,200,893	Other Non-Operating Revenue	500,000	15,120,000					,,		,,
•	· -									
190,635,951	Other Non-Operating (Expenses) Net Budgeted Non-Operating Revenue/(Expenses)	124,841,185	15,417,049	-		65,827,175	-	206,085,409	-	206,085,409
	Transfers and Other:									
	AUF Transfers Received							_		
-								_		
	AUF Transfers (Made)	(4,792,638)	(6,568,093)	(15,407,782)		(26,565)		(26,795,078)		(26,795,078
(28,758,921)						(55,000)		(34,752,001)		(34,752,00
	Transfers for Debt Service - Principal	(8,869,288)	(15,119,216)	(10,708,497)		100,000		(510,719)		(510,719
(501,169)	Budget Transfers	(5,107,188)	4,496,469	(25.446.270)		18,435		(62,057,798)	-	(62,057,79)
(65,213,091)	Total Transfers and Other	(18,769,114)	(17,190,840)	(26,116,279)	•	10,433		(62,037,798)		(62,037,736
(77,844,270)	Budget Surplus (Deficit)		1,769,263	4,821,679		101,992	-	6,692,934	(72,377,217)	(65,684,283
655,680,476	Total Revenues and AUF Transfers	221,603,704	408,324,621	94,720,789		124,136,011	-	848,785,125	(121,223,007)	727,562,118
	Total Expenses and Transfers for Interest	(207,627,228)	(395,932,611)	(79,190,613)	• -	(124,079,019)	-	(806,829,471)	48,845,790	(757,983,681
	Excess (Deficiency) of Revenue over Expenses	13,976,476	12,392,010	15,530,176	-	56,992		41,955,654	(72,377,217)	(30,421,563

The University of Texas at Dallas Explanations of Adjustments to Operating Budget - Functional Classification Fiscal Year Ending August 31, 2020

Tuttion Discounting (Non-Cash Reduction of Revenue and Expenses) Reduction of Scholarship Expenses in:			FY 2019	FY 2020
Reduction of Scholarship Expenses in:	1) Tuition D	iscounting (Non-Cash Reduction of Revenue and Expenses)		
Instruction		Reduction of Tuition and Fee Income of:	89,200,704	121,223,007
Academic Support 344,121 171,325 Research 8,621,675 6,275,605 Public Service		Reduction of Scholarship Expenses in:		
Research 8,621,675 6,275,605 Public Service - - Institutional Support - - Student Services - - Operation and Maintenance of Plant 73,503,444 106,598,377 Auxillary Enterprises - 1,005,155 Total Reduction of Expenses 89,200,704 121,223,007 2) Capital Outlay Included in Budgeted Fund Totals 231,820 377,859 Instruction 231,820 377,859 Academic Support 2,599,918 4,048,645 Research 7,734,494 6,409,047 Public Service 36,505 135,171 Hospitals and Clinics - - Institutional Support 153,873 249,605 Student Services 1,199,612 410,569 Operation and Maintenance of Plant 309,902 777,749 Scholarships and Fellowships - - Total 11,275,983 13,768,902 3) Depreciation Expense 84,381,017 86,146,119 Auxilla		Instruction	6,731,464	7,172,545
Public Service Hospitals and Clinics		Academic Support	344,121	171,325
Hospitals and Clinics 1		Research	8,621,675	6,275,605
Institutional Support Student Services Studen		Public Service	<u>.</u>	•
Student Services		Hospitals and Clinics	•	-
Operation and Maintenance of Plant Scholarships and Fellowships 73,503,444 106,598,377 Auxiliary Enterprises 1,005,155 Total Reduction of Expenses 89,200,704 121,223,007		Institutional Support	,	4
Scholarships and Fellowships 73,503,444 106,598,377 Auxiliary Enterprises 1,005,155 Total Reduction of Expenses 89,200,704 121,223,007 2) Capital Outlay Included in Budgeted Fund Totals 389,200,704 121,223,007 Instruction 231,820 377,859 Academic Support 2,599,918 4,048,452 Research 7,734,494 6,409,047 Public Service 36,505 135,171 Hospitals and Clinics - - Institutional Support 153,873 249,605 Student Services 1,199,612 410,569 Operation and Maintenance of Plant 309,302 717,494 Scholarships and Fellowships 3 1,420,695 Auxiliary Enterprises 313,459 1,420,695 Total 12,578,983 13,768,902 3) Depreciation Expense 84,381,017 86,146,119 4) Transfers for Debt Service - Principal 35,953,001 34,752,001 Recap of Impact on Revenues and Expenditures: (89,200,704) (121,223,007) Net		Student Services	-	-
Auxiliary Enterprises 1,005,155 105,105		Operation and Maintenance of Plant	· -	-
Total Reduction of Expenses 89,200,704 121,223,007		Scholarships and Fellowships	73,503,444	106,598,377
		Auxiliary Enterprises	<u>-</u>	1,005,155
Instruction		Total Reduction of Expenses	89,200,704	121,223,007
Academic Support Research Research Research Research Robit Service Public Service Hospitals and Clinics Institutional Support Student Services Operation and Maintenance of Plant Scholarships and Fellowships Auxiliary Enterprises Total 12,578,983 13,768,902 3) Depreciation Expense 84,381,017 Recap of Impact on Revenues and Expenditures: Net Increase (Decrease) in Revenue: Ret increase (Decrease) in Revenue: Net (Increase) Decrease in Expenditures (89,200,704) (121,223,007) Research Recap of Impact on Revenues and Expenditures: Ret increase (Decrease) in Revenue: (89,200,704) (121,223,007) Ret (Increase) Decrease in Expenditures: (17,398,670) (121,223,007)	2) Capital O	utlay Included in Budgeted Fund Totals		
Academic Support Research Research Research Research Robit Service Public Service Hospitals and Clinics Institutional Support Student Services Operation and Maintenance of Plant Scholarships and Fellowships Auxiliary Enterprises Total 12,578,983 13,768,902 3) Depreciation Expense 84,381,017 Recap of Impact on Revenues and Expenditures: Net Increase (Decrease) in Revenue: Ret increase (Decrease) in Revenue: Net (Increase) Decrease in Expenditures (89,200,704) (121,223,007) Research Recap of Impact on Revenues and Expenditures: Ret increase (Decrease) in Revenue: (89,200,704) (121,223,007) Ret (Increase) Decrease in Expenditures: (17,398,670) (121,223,007)	• • • • • • • • • • • • • • • • • • • •	•	231,820	377,859
Public Service 36,505 135,171 Hospitals and Clinics 153,873 249,605 Institutional Support 153,873 249,605 Student Services 1,199,612 410,569 Operation and Maintenance of Plant 309,302 717,494 Scholarships and Fellowships 1,420,695 Auxiliary Enterprises 313,459 1,420,695 Total 12,578,983 13,768,902 3) Depreciation Expense 84,381,017 86,146,119 4) Transfers for Debt Service - Principal 35,953,001 34,752,001 Recap of Impact on Revenues and Expenditures: (89,200,704) (121,223,007) Net (Increase (Decrease) in Revenue: (89,200,704) 49,845,790		Academic Support	2,599,918	4,048,462
Hospitals and Clinics 153,873 249,605 Institutional Support 153,873 249,605 Student Services 1,199,612 410,569 Operation and Maintenance of Plant 309,302 717,494 Scholarships and Fellowships		Research	7,734,494	6,409,047
Institutional Support		Public Service	36,505	135,171
Student Services 1,19,612 410,569 Operation and Maintenance of Plant 309,302 717,494 Scholarships and Fellowships 313,459 1,420,695 Auxillary Enterprises 12,578,983 13,768,902 3) Depreciation Expense 84,381,017 86,146,119 4) Transfers for Debt Service - Principal 35,953,001 34,752,001 Recap of Impact on Revenues and Expenditures: Net increase (Decrease) in Revenue: (89,200,704) (121,223,007) Net (Increase) Decrease in Expenditures 17,398,670 48,845,790		Hospitals and Clinics	· •	
Operation and Maintenance of Plant Scholarships and Fellowships 309,302 717,494 Auxillary Enterprises Total 313,459 1,220,695 3) Depreciation Expense 84,381,017 86,146,119 4) Transfers for Debt Service - Principal 35,953,001 34,752,001 Recap of Impact on Revenues and Expenditures:		Institutional Support	153,873	249,605
Scholarships and Fellowships Auxiliary Enterprises 313,499 1,420,695 Total 12,578,983 13,768,902 3) Depreciation Expense 84,381,017 86,146,119 4) Transfers for Debt Service - Principal 35,953,001 34,752,001 Recap of Impact on Revenues and Expenditures: Net increase (Decrease) in Revenue: (89,200,704) (121,223,007) Net (Increase) Decrease in Expenditures 17,398,670 48,845,790		Student Services	1,199,612	410,569
Auxiliary Enterprises Total 313,459 1,420,695 Total 12,578,983 13,768,902 3) Depreciation Expense 84,381,017 86,146,119 4) Transfers for Debt Service - Principal 35,953,001 34,752,001 Recap of Impact on Revenues and Expenditures:		Operation and Maintenance of Plant	309,302	717,494
Total 12,578,983 13,768,902 3) Depreciation Expense 84,381,017 86,146,119 4) Transfers for Debt Service - Principal 35,953,001 34,752,001 Recap of Impact on Revenues and Expenditures:		Scholarships and Fellowships	· •	
3) Depreciation Expense 84,381,017 86,146,119 4) Transfers for Debt Service - Principal 35,953,001 34,752,001 Recap of Impact on Revenues and Expenditures: Net Increase (Decrease) in Revenue: Net (Increase) Decrease in Expenditures 17,398,670 48,845,790		Auxiliary Enterprises	313,459	1,420,695
4) Transfers for Debt Service - Principal 35,953,001 34,752,001 Recap of Impact on Revenues and Expenditures: Net increase (Decrease) in Revenue: (89,200,704) (121,223,007) Net (Increase) Decrease in Expenditures 17,398,670 48,845,790		Total	12,578,983	13,768,902
Recap of Impact on Revenues and Expenditures: (89,200,704) (121,223,007) Net Increase (Decrease) in Revenue: (89,200,704) 48,845,790 Net (Increase) Decrease in Expenditures 17,398,670 48,845,790	3) Depreciat	tion Expense	84,381,017	86,146,119
Net increase (Decrease) in Revenue: (89,200,704) (121,223,007) Net (Increase) Decrease in Expenditures 17,398,670 48,845,790	4) Transfers	for Debt Service - Principal	35,953,001	34,752,001
Net increase (Decrease) in Revenue: (89,200,704) (121,223,007) Net (Increase) Decrease in Expenditures 17,398,670 48,845,790	Recap of Impa	act on Revenues and Expenditures:		
Net (Increase) Decrease in Expenditures 17,398,670 48,845,790		· ·	(89,200,704)	(121,223,007)
			• • • •	

The University of Texas at Dallas Operating Budget - Expenses by Natural Classification Fiscal Year Ending August 31, 2020

	Adjusted FY 2019		Educational			Available University		Unexpended			FY 2020 Total Operating
	Budget		and General	Designated	Auxiliary	Fund	Restricted	Plant Funds	Subtotal	Adjustments	Budget
		Operating Revenues:							442.050.274		443,950,274
\$		Tuition and Fees	67,918,557	344,542,883	31,488,834	-	-	•	443,950,274	(434 333 007)	
	(89,200,704)		-	-	•	-	-	-		(121,223,007)	(121,223,007
		Federal Sponsored Programs		15,086,828		•	41,481,367	*	56,568,195		56,568,195
	18,842,080	State Sponsored Programs	21,557,112	128,416	-	-	2,989,259	-	24,674,787		24,674,787
		Local and Private Sponsored Programs	-	2,364,622	-	-	11,268,216	=	13,632,838		13,632,838
		Net Sales and Services of Educational Activities	7,286,850	27,189,058	-	-	1,417,994	-	35,893,902		35,893,902
		Net Sales and Services of Hospital and Clinics	•	•	-	-	•	-	•		•
		Net Professional Fees	-	-		-	-	-			
	62,850,175	Net Auxiliary Enterprises	-	-	63,23 1,9 55	-	-	-	63,231,955		63,231,955
		Other Operating Revenues	-	3, <u>59</u> 5,765	- _		1,152,000		4,747,765		4,747,765
	465,044,525	Total Operating Revenues	96,762,519	392,907,572	94,720,789	-	58,308,836		642,699,716	(121,223,007)	521,476,709
		Operating Expenses:									
	126,449,100	Compensation - Faculty	87,810,999	38,706,028	13,721	-	14,913,934		141,444,682		141,444,682
		Compensation - Non-Faculty	48,427,161	76,826,227	15,869,585	-	10,473,797		151,596,770		151,596,770
	42,217,223		579,982	25,726,574	4,181,703	_	15,489,765		45,978,024		45,978,024
	80,795,249	=	40,996,016	35,153,361	5,930,002	_	6,481,703		88,561,082		88,561,082
_		Personnel Costs	177,814,158	176,412,190	25,995,011		47,359,199		427,580,558		427,580,558
	12,632,746		177,814,138	12,632,746	20,000,011	_	47,555,155		12,632,746		12,632,746
			21 122 700	116,070,047	1,457,132		40,190,681		178,841,560		178,841,560
	, ,	Scholarships and Fellowships	21,123,700	110,070,047	1,457,132	-	40,150,081		178,541,500	(121,223,007)	(121,223,007
		Less Discounts and Allowances	2 000 722	-	36,330,688	-	36,502,574	-	160,979,529	(121,225,007)	160,979,529
		Operations, Maintenance and Travel	3,896,732	84,249,535	30,330,000	•	36,302,374		100,373,323	(13,768,902)	
	(12,578,983)	•	-	-	•	-	-	•	•		(13,768,902
		Depreciation and Amortization					404.057.454		700 004 200	86,146,119	86,146,119
		Total Operating Expenses	202,834,590	389,364,518	63,782,831			<u> </u>	780,034,393	(48,845,790)	731,188,603
_	(203,267,130)	Operating Surplus/Deficit	(106,072,071)	3,543,054	30,937,958		(65,743,618)		(137,334,677)	(72,377,217)	(209,711,894
		Budgeted Nonoperating Revenues (Expenses):									
	114.886.378	State Appropriations	124,241,185	-	<u>.</u>		-	-	124,241,185		124,241,185
		Federal Sponsored Programs - Nonoperating		-	-	_	33,805,495	-	33,805,495		33,805,495
	-	State/Local Sponsored Programs - Nonoperating		2,184,181	-	_		_	2,184,181		2,184,181
	13 859 482	Gifts in Support of Operations	_	6,000			13,515,842	-	13,521,842		13,521,842
		Net investment income	600,000	13,226,868	_	-	18,505,838	_	32,332,706		32,332,706
	31,200,833	Other Non-Operating Revenue		13,220,000	_	_	,	_	-		,,
		Other Non-Operating (Expenses)		_	_		_	_			_
	190,635,951	Net Budgeted Non-Operating Revenue/(Expenses)	124,841,185	15,417,049			65,827,175		206,085,409		206,085,409
		· · · · · · · · · · · · · · · · · · ·									
		Transfers and Other:									
	-	AUF Transfers Received	-	-	-	•	•	-	•		-
	÷	AUF Transfers (Made)			-	-		-			/a.c. = a.c
		Transfers for Debt Service - Interest	(4,792,638)	(6,568,093)	(15,407,782)	-	(26,565)	-	(26,795,078)		(26,795,078
	(35,953,001)	·	(8,869,288)	(15,119,216)	(10,708,497)	-	(55,000)	-	(34,752,001)		(34,752,001
_	(501,169)		(5,107,188)	4,496,469	_ _	<u>:</u>	100,000		(510,719)		(510,719
_	(65,213,091)	Total Transfers and Other	(18,769,114)	(17,190,840)	(26,116,279)		18,435		(62,057,798)		(62,057,798
\$	(77,844,270)	Budget Surplus (Deficit)	_	1,769,263	4,821,679		101,992	<u> </u>	6,692,934	(72,377,217)	(65,684,283
Ś	655 680.476	Total Revenues and AUF Transfers	221,603,704	408,324,621	94,720,789	_	124,136,011		848,785,125	(121,223,007)	727,562,118
~		and the second s	(207,627,228)	(395,932,611)	(79,190,613)	-	(124,079,019)		(806,829,471)	48,845,790	(757,983,681
	(697,070,576)										

The University of Texas at Dallas Explanations of Adjustments to Operating Budget - Natural Classification Fiscal Year Ending August 31, 2020

	FY 2019	FY 2020
1) Tuition Discounting (Non-Cash Reduction of Revenue and Expenses)		
Reduction of Tuition and Fee Income of:	89,200,704	121,223,007
Reduction of Scholarship Expenses in:	89,200,704	121,223,007
2) Capital Outlay Included in Budgeted Fund Totals	12,578,983	13,768,902
3) Depreciation Expense	84,381,017	86,146,119
4) Transfers for Debt Service - Principal	35,953,001	34,752,001
Recap of Impact on Revenues and Expenditures:		
Net Increase (Decrease) in Revenue:	(89,200,704)	(121,223,007)
Net (Increase) Decrease in Expenditures	17,398,670	48,845,790
Net Increase (Decrease) in Budget Surplus	(71,802,034)	(72,377,217)





SUMMARY - EDUCATIONAL AND GENERAL BUDGET

Comparison of Adjusted 2019 with 2020 Budget

		Adjusted		Increase or (I	Decrease)
Item		2019	2020	Amount	Percent
METHOD OF FINANCING					
GENERAL REVENUE					
General Appropriations Act	\$	88,858,840 \$	99,082,898 \$	10,224,058	11.5%
GAA Article IX Appropriation		0	500,000	500,000	
Transfer from Higher Education Group Insurance		9,530,339	8,292,174	(1,238,165)	(13.0%)
Transfer from System - NSERL Debt Service		5,559,511	4,905,451	(654,060)	(11.8%)
Benefits Paid By the State		10,937,688	11,460,662	522,974	4.8%
Subtotal - General Revenue		114,886,378	124,241,185	9,354,807	8.1%
ESTIMATED EDUCATIONAL & GENERAL INCOME					
Tuition		63,113,485	65,746,040	2,632,555	4.2%
Tuition		56,401,529	58,537,984	2,136,455	3.8%
Tuition Differential		6,711,956	7,208,056	496,100	7.4%
Student Fees		1,788,000	2,172,517	384,517	21.5%
Interest on Time Deposits		150,000	600,000	450,000	300.0%
Organized Activities		6,176,865	7,286,850	1,109,985	18.0%
Organized Activities Relating to Instruction		6,176,865	7,286,850	1,109,985	18.0%
Other Income		0	0	0	
Transfers of E&G Income		(5,011,686)	(5,107,188)	(95,502)	1.9%
Transfer for Texas Public Education Grants		(5,011,686)	(5,107,188)	(95,502)	1.9%
Subtotal - Estimated Educational & General Income		66,216,664	70,698,219	4,481,555	6.8%
OTHER SOURCES					
Transfers from/to Other Funds		0	0	0	
Transfer from Other Funds		0	0	0	(
State/Federal Grants, Contracts and Transfers		16,893,451	21,557,112	4,663,661	27.6%
THECB - College Work Study		100,000	100,000	0	0.0%
THECB - TEXAS Grant Program		9,500,000	12,082,032	2,582,032	27.2%
THECB - Top 10% Scholarship		20,000	0	(20,000)	(100.0%)
THECB - 5th Year Accounting Scholarship		25,948	25,948	. 0	0.0%
Miscellaneous State Awards		305,401	902,448	597,047	195.5%
Perm Fund - Military and Veterans Exemptions		280,453	282,261	1,808	0.6%
Texas Veterans Commission - Hazlewood		161,649	164,423	2,774	1.7%

SUMMARY - EDUCATIONAL AND GENERAL BUDGET

Comparison of Adjusted 2019 with 2020 Budget

	Adjusted		Increase or (Decrease)
Item	2019	2020	Amount	Percent
Available National Research University Fund	6,500,000	8,000,000	1,500,000	23.1%
Subtotal - Other Sources	16,893,451	21,557,112	4,663,661	27.6%
TOTAL RESOURCES	\$ 197,996,493 \$	216,496,516 \$	18,500,023	9.3%

SUMMARY - EDUCATIONAL AND GENERAL BUDGET

Comparison of Adjusted 2019 with 2020 Budget

		Adjusted		Increase or (Decrease)		
Item		2019	2020	Amount	Percent	
JDGETED EXPENDITURES						
INSTRUCTION AND ACADEMIC SUPPORT						
Academic	\$	97,831,401 \$	106,462,207 \$	8,630,806	8.8%	
Faculty Salaries		76,535,464	84,580,021	8,044,557	10.5%	
Departmental Operating Expense		15,324,221	15,627,843	303,622	2.0%	
Instructional Administration		5,971,716	6,254,343	282,627	4.7%	
Library		0	0	0		
Organized Activities		2,671,013	2,943,128	272,115	10.2%	
Special Items - Instructional Support		1,307,499	1,566,262	258,763	19.8%	
Science, Engineering and Math		1,143,041	1,156,178	13,137	1.1%	
Academic Bridge Program (Instr Supt)		164,458	410,084	245,626	149.4%	
Subtotal - Instruction and Academic Support		101,809,913	110,971,597	9,161,684	9.0%	
RESEARCH						
Research Enhancement		16,325,744	18,969,800	2,644,056	16.2%	
Special Items - Research		1,699,877	2,258,688	558,811	32.9%	
Center for Applied Biology		273,866	281,564	7,698	2.8%	
Center for Nanotechnology Research		110,474	111,961	1,487	1.39	
Middle School Brain Years		1,248,453	1,805,964	557,511	44.79	
Science, Engineering and Math (Rsrch)		67,084	59,199	(7,885)	(11.8%	
Subtotal - Research		18,025,621	21,228,488	3,202,867	17.8%	
PUBLIC SERVICE						
Public Service		1,989,889	2,903,775	913,886	45.9%	
Public Service		0	97,920	97,920		
Public Service - Organized Activities		1,989,889	2,805,855	815,966	41.0%	
Special Items - Public Service		323,457	297,377	(26,080)	(8.1%	
Academic Bridge Program		279,411	253,331	(26,080)	(9.3%	
African American Museum Internship		44,046	44,046	0	0.0%	
Subtotal - Public Service		2,313,346	3,201,152	887,806	38.4%	
INSTITUTIONAL SUPPORT						
Institutional Support		5,354,620	4,168,473	(1,186,147)	(22.2%	
Subtotal - Institutional Support		5,354,620	4,168,473	(1,186,147)	(22.2%	

SUMMARY - EDUCATIONAL AND GENERAL BUDGET

Comparison o	f Adjusted	2019 with	2020 Budge	et
--------------	------------	-----------	------------	----

Adjusted			Increase or (Decrease)			
Item	2019	2020	Amount	Percent		
STUDENT SERVICES						
Student Services	746,911	174,187	(572,724)	(76.7%)		
Subtotal - Student Services	746,911	174,187	(572,724)	(76.7%)		
STAFF BENEFITS						
Staff Benefits	36,698,456	40,832,012	4,133,556	11.3%		
Old Age and Survivors Insurance	9,264,536	9,601,525	336,989	3.6%		
Staff Group Insurance Premiums	17,172,682	19,584,422	2,411,740	14.0%		
Longevity Pay	681,095	673,533	(7,562)	(1.1%)		
Workers Compensation Insurance	87,164	117,584	30,420	34.9%		
Retirement Contributions	8,418,651	9,499,577	1,080,926	12.8%		
Unemployment Compensation Insurance	50,839	39,280	(11,559)	(22.7%)		
Accrued Vacation and Sick Leave	1,023,489	1,316,091	292,602	28.6%		
Subtotal - Staff Benefits	36,698,456	40,832,012	4,133,556	11.3%		
OPERATION & MAINTENANCE OF PLANT						
Operation and Maintenance of Plant	9,085,105	9,274,981	189,876	2.1%		
Plant Support Services	5,398,369	5,553,550	155,181	2.9%		
Building Maintenance	1,482,923	1,520,405	37,482	2.5%		
Custodial Services	443,034	458,832	15,798	3.6%		
Grounds Maintenance	859,437	840,224	(19,213)	(2.2%)		
Utilities	901,342	901,970	628	0.1%		
Special Items - O&M of Plant	14,316,573	13,661,926	(654,647)	(4.6%)		
Debt Service - NSERL	5,559,511	4,905,451	(654,060)	(11.8%)		
Tuition Revenue Bond Retirement	8,757,062	8,756,475	(587)	0.0%		
Subtotal - Operation & Maintenance of Plant	23,401,678	22,936,907	(464,771)	(2.0%)		
SCHOLARSHIPS & FELLOWSHIPS						
Scholarships and Fellowships	9,645,948	12,983,700	3,337,752	34.6%		
Scholarships	9,645,948	12,983,700	3,337,752	34.6%		
Subtotal - Scholarships & Fellowships	9,645,948	12,983,700	3,337,752	34.6%		
TOTAL BUDGETED EXPENDITURES	\$ 197,996,493 \$	216,496,516 \$	18,500,023	9.3%		
E & G Capital Projects	0	0	0			
GRAND TOTAL	197,996,493	216,496,516	18,500,023	9.3%		
Excess of Resources Over Estimated Expenditures	0	0				

SUMMARY - EDUCATIONAL AND GENERAL BUDGET

Comparison of Adjusted 2019 with 2020 Budget

Estimated Unappropriated Balance, September 1:

Estimated Unappropriated Balance, August	\$ 0 \$	0
Operating Budget	0	0
E&G Capital Projects	0	0


THE UNIVERSITY OF TEXAS AT DALLAS SUMMARY - EDUCATIONAL AND GENERAL BUDGET

BUDGETED EXPENDITURES INSTRUCTION AND ACADEMIC SUPPORT Academic	84,580,021	Gen	eral Revenue	Othe	r E&G Income	Other	Sources
	84,580,021	\$					
Academic	84,580,021	\$					
Academic			66,800,644	\$	39,661,563	\$	
Faculty Salaries	15 (27 042		53,070,475		31,509,546		
Departmental Operating Expense	15,627,843		9,805,827		5,822,016		
Instructional Administration	6,254,343		3,924,342		2,330,001		
Library							1
Organized Activities	2,943,128				2,943,128		-
Special Items Instructional Support	1,566,262		410,084		1,156,178		
Science, Engineering, & Math	1,156,178				1,156,178		
Academic Bridge Program	410,084	-	410,084	<u> </u>	-		-
Subtotal - INSTRUCTION AND ACADEMIC SUPPORT	110,971,597		67,210,728		43,760,869		
RESEARCH							
Research Enhancement	18,969,800		9,632,572		•		9,337,228
Special Items - Research	2,258,688		1,928,602		330,086		
Center for Applied Biology	281,564		270,786		10,778		-
Center for Nanotechnology Research	111,961		108,315		3,646		
Middle School Brain Years	1,805,964		1,490,302		315,662		-
Science, Engineering, & Math	59,199		59,199				
Subtotal - RESEARCH	21,228,488		11,561,174		330,086		9,337,228
PUBLIC SERVICE							
Public Service - Organized Activities	2,903,775		1,821,999		1,081,776		
Special Items - Public Service	297,377		297,377				
Academic Bridge Program	253,331		253,331				No. 1 to 1
African American Internship Program	44,046		44,046			-	-
Subtotal - PUBLIC SERVICE	3,201,152		2,119,376		1,081,776		
INSTITUTIONAL SUPPORT							
Institutional Support	4,168,473		2,615,545		1,552,928		
Special Items - Institutional Support	<u> </u>	-	<u> </u>				-
Subtotal - INSTITUTIONAL SUPPORT	4,168,473		2,615,545		1,552,928		
STUDENT SERVICES							
Student Services	174,187		109,295		64,892		
Subtotal - STUDENT SERVICES	174,187		109,295		64,892		-

THE UNIVERSITY OF TEXAS AT DALLAS SUMMARY - EDUCATIONAL AND GENERAL BUDGET

	Budget		Method of Finance	
BUDGETED EXPENDITURES	2020	General Revenue	Other E&G Income	Other Sources
STAFF BENEFITS				
Staff Benefits	40,832,012	21,143,473	19,688,539	
Old Age and Survivors Insurance	9,601,525	5,760,915	3,840,610	
Staff Group Insurance Premiums	19,584,422	8,292,174	11,292,248	
Longevity Pay	673,533	422,614	250,919	
Worker's Compensation Insurance	117,584	117,584		
Retirement Contribution	9,499,577	5,699,746	3,799,831	
Unemployment Compensation Insurance	39,280	24,647	14,633	
Accrued Vacation and Sick Leave	1,316,091	825,793	490,298	-
Subtotal - STAFF BENEFITS	40,832,012	21,143,473	19,688,539	
OPERATION & MAINTENANCE OF PLANT				
Operation & Maintenance of Plant	9,274,981	5,819,668	3,455,313	
Plant Support Services	5,553,550	3,484,624	2,068,926	
Building Maintenance	1,520,405	953,991	566,414	
Custodial Service	458,832	287,898	170,934	
Grounds Maintenance	840,224	527,206	313,018	
Utilities	901,970	565,949	336,021	
Special Items - Operations & Maintenance of Plant	13,661,926	13,661,926		
Debt Service - NSERL	4,905,451	4,905,451		
Tuition Revenue Bond Retirement	8,756,475	8,756,475		<u> </u>
Subtotal - OPERATIONS & MAINTENANCE OF PLANT SCHOLARSHIPS & FELLOWSHIPS	22,936,907	19,481,594	3,455,313	
Special Items - Scholarships & Fellowships	12,983,700		763,816	12,219,884
THECB - College Work Study	100,000			100,000
THECB - TEXAS Grant Program	12,082,032			12,082,032
THECB - Top 10% Scholarship				-
THECB - 5th Year Accounting Scholarships	25,948			25,948
Educational Aide Exemption	11,904			11,904
Scholarship Exemptions	763,816	<u> </u>	763,816	
Subtotal - SCHOLARSHIPS & FELLOWSHIPS	12,983,700	<u> </u>	763,816	12,219,884
TOTAL - Budgeted Expenditures	\$ 216,496,516	\$ 124,241,185	\$ 70,698,219	\$ 21,557,112

This Schedule complies with Article III, Section 6 of the General Appropriations Act.



THE UNIVERSITY OF TEXAS AT DALLAS
2019 - 2020 BUDGET
SUMMARY OF FACULTY SALARIES, DEPARTMENTAL OPERATING EXPENSES, AND INSTRUCTIONAL ADMINISTRATION

		2018-2019 2019-2020						
		FACULTY		INSTRUCTIONAL		FACULTY		INSTRUCTIONAL
	TOTAL	SALARIES	DOE	ADMINISTRATION	TOTAL	SALARIES	DOE	ADMINISTRATION
PROVOST AND V.P. ACADEMIC AFFAIRS	\$694,833	\$0	\$0	\$694,833	\$851,084	\$0	\$0	\$851,084
SCHOOL OF ARTS AND HUMANITIES	\$7,133,922	\$5,801,232	\$340,680	\$992,010	\$7,617,766	\$6,049,632	\$297,966	\$1,270,168
SCHOOL OF NATURAL SCIENCES AND MATHEMATICS	\$15,070,902	\$12,097,891	\$1,622,317	\$1,350,694	\$17,835,723	\$14,882,090	\$1,620,449	\$1,333,184
SCHOOL OF ECONOMIC, POLITICAL & POLICY SCIENCES	\$6,059,825	\$5,723,217	\$131,319	\$205,289	\$7,915,569	\$7,514,384	\$185,935	\$215,250
SCHOOL OF MANAGEMENT	\$30,839,663	\$25,428,243	\$5,411,420	\$0	\$31,732,877	\$25,614,377	\$6,118,500	\$0
SCHOOL OF BEHAVIORAL AND BRAIN SCIENCES	\$6,091,541	\$5,552,412	\$0	\$539,129	\$6,229,623	\$5,641,215	\$0	\$588,408
SCHOOL OF INTERDISCIPLINARY STUDIES	\$1,618,633	\$1,020,391	\$348,500	\$249,742	\$1,338,906	\$704,542	\$351,819	\$282,545
SCHOOL OF ENGINEERING AND COMPUTER SCIENCE	\$22,714,578	\$17,562,902	\$3,408,372	\$1,743,304	\$24,817,386	\$20,860,578	\$2,368,104	\$1,588,704
SCHOOL OF ARTS, TECHNOLOGY, EMERGING COMMUNICATION	\$4,349,445	\$3,275,673	\$1,073,772	\$0	\$4,638,347	\$3,313,203	\$1,325,144	\$0
OTHER INSTRUCTIONAL SUPPORT	\$3,258,059	\$73,503	\$2,987,841	\$196,715	\$3,484,926	\$0	\$3,359,926	\$125,000
TOTAL OF FACULTY SALARIES, DOE, AND INSTRUCTIONAL ADMINISTRATION	\$97,831,401	\$76,535,464	\$15,324,221	\$5,971,716	\$106,462,207	\$84,580,021	\$15,627,843	\$6,254,343



INSTRUCTION

Executive VPAA and Provost

•		2018	3-2019			2019	-2020	
		SALARIES	OTHER			SALARIES	OTHER	
APPROPRIATION ITEMS	FTE	and WAGES	EXPENSES	TOTAL	FTE	and WAGES	EXPENSES	TOTAL
F2 Acad Supp Provost		*						
21022001								
Budget - Admin Salaries	2.1385	\$489,672	\$0	\$489,672	5.4900	\$475,704	\$0	\$475,704
Budget - Classified Salaries	4.0000	\$205,141	\$0	\$205,141	7.0000	\$374,885	\$0	\$374,885
Budget - M&O	0.0000	\$0	\$20	\$20	0.0000	\$0	\$495	\$495
	6.1385	\$694,813	\$20	\$694,833	12.4900	\$850,589	\$495	\$851,084
Total Executive VPAA and Provost								
Budget - Admin Salaries	2.1385	\$489,672	\$0	\$489,672	5.4900	\$475,704	\$0	\$475,704
Budget - Classified Salaries	4.0000	\$205,141	\$0	\$205,141	7.0000	\$374,885	\$0	\$374,885
Budget - M&O	0.0000	\$0	\$20	\$20	0.0000	\$0	\$495	\$495
	6.1385	\$694,813	\$20	\$694,833	12.4900	\$850,589	\$495	\$851,084

INSTRUCTION

School of Arts and Humanities

		2018	3-2019			2019	-2020	
		SALARIES	OTHER			SALARIES	OTHER	
APPROPRIATION ITEMS	FTE	and WAGES	EXPENSES	TOTAL	FTE	and WAGES	EXPENSES	TOTAL
A&H FS - Summer								
31021004								
Budget - Fac Salaries-Lump Sum	0.0000	\$196.558	\$0	\$196,558	0.0000	\$0	\$0	\$0
	0.0000	\$196,558	\$0	\$196,558	0.0000	\$0	\$0	\$0
A&H FS - NTT		, ,						
31021006								
Budget - Admin Salaries	1.0000	\$91,800	\$0	\$91,800	3.0000	\$297,966	\$0	\$297,966
Budget - Faculty Salaries	27.8500	\$1,524,240	\$0	\$1,524,240	30.2167	\$1,744,773	\$0	\$1,744,773
Budget - Fac Salaries-Lump Sum	0.0000	\$0	\$0	\$0	0.0000	\$14,999	\$0	\$14,999
	28.8500	\$1,616,040	\$0	\$1,616,040	33.2167	\$2,057,738	\$0	\$2,057,738
AH FS - Academic								
31022001								
Budget - Admin Salaries	1.7500	\$248,880	\$0	\$248,880	0.0000	\$0	\$0	\$0
Budget - Faculty Salaries	37.7500	\$3,735,990	\$0	\$3,735,990	35.7500	\$3,733,981	\$0	\$3,733,981
	39.5000	\$3,984,870	\$0	\$3,984,870	35.7500	\$3,733,981	\$0	\$3,733,981
A&H Deans Office Salary								
31022002								
Budget - Admin Salaries	5.0000	\$457,866	\$0 -	\$457,866	6.0000	\$560,452	\$0	\$560,452
Budget - Classified Salaries	11.5000	\$532,955	\$0	\$532,955	14.9800	\$709,716	\$0	\$709,716
Budget - M&O	0.0000	\$0	\$1,189	\$1,189	0.0000	\$0	\$0	\$0
	16.5000	\$990,821	\$1,189	\$992,010	20.9800	\$1,270,168	\$0	\$1,270,168
A&H FS - NTT Fund 2								
31022004								
Budget - Faculty Salaries	6.0000	\$344,444	\$0	\$344,444	9.0000	\$555,879	\$0	\$555,879
	6.0000	\$344,444	\$0	\$344,444	9.0000	\$555,879	\$0	\$555,879
Total School of Arts and Humanities								
Budget - Admin Salaries	7.7500	\$798,546	\$0	\$798,546	9.0000	\$858,418	\$0	\$858,418
Budget - Faculty Salaries	71.6000	\$5,604,674	\$0	\$5,604,674	74.9667	\$6,034,633	\$0	\$6,034,633
Budget - Fac Salaries-Lump Sum	0.0000	\$196,558	\$0	\$196,558	0.0000	\$14,999	\$0	\$14,999
Budget - Classified Salaries	11.5000	\$532,955	\$0	\$532,955	14.9800	\$709,716	\$0	\$709,716
Budget - M&O	0.0000	\$0	\$1,189	\$1,189	0.0000	\$0	\$0	\$0
	90.8500	\$7,132,733	\$1,189	\$7,133,922	98.9467	\$7,617,766	\$0	\$7,617,766

INSTRUCTION

School of Natural Sciences and Math

			3-2019				-2020	•
•		SALARIES	OTHER			SALARIES	OTHER	
APPROPRIATION ITEMS	FTE	and WAGES	EXPENSES	TOTAL	FTE	and WAGES	EXPENSES	TOTAL
NS&M Dean Offc - Admin Salary								
32121005								
Budget - Faculty Salaries	1.0000	\$157,617	\$0	\$157,617	0.0000	\$0	\$0	\$(
Budget - Lecturers	0.0000	\$204,435	\$0	\$204,435	0.0000	\$0	\$0	ş
Budget - Classified Salaries	3.0000	\$167,429	\$0	\$167,429	0.0000	\$0	\$0	\$0
Budget - M&O	0.0000	\$0	\$20,000	\$20,000	0.0000	\$0	\$0	\$(
	4.0000	\$529,481	\$20,000	\$549,481	0.0000	\$0	\$0	\$(
NS&M Dean Office Salary								
32122001					•			
Budget - Admin Salaries	4.7500	\$798,880	\$0	\$798,880	5.9500	\$893,054	\$0	\$893,054
Budget - Faculty Salaries	7.0000	\$664,622	\$0	\$664,622	0.0000	\$0	\$0	\$0
Budget - Classified Salaries	3.5000	\$266,654	\$0	\$266,654	6.5000	\$440,130	\$0	\$440,130
Budget - M&O	0.0000	\$0	\$97,731	\$97,731	0.0000	\$0	\$0	\$0
	15.2500	\$1,730,156	\$97,731	\$1,827,887	12.4500	\$1,333,184	\$0	\$1,333,184
NS&M FS - Chemistry Academic							·	
32221001								
Budget - Faculty Salaries	14.5000	\$1,674,920	\$0	\$1,674,920	17.6600	\$2,202,945	\$0	\$2,202,945
•	14.5000	\$1,674,920	\$0	\$1,674,920	17.6600	\$2,202,945	\$0	\$2,202,945
NS&M FS - Chemistry NTT						. , ,	·	, , ,
32221003								
Budget - Faculty Salaries	0.0000	\$0	\$0	\$0	7.0000	\$367,674	\$0	\$367,674
Budget - Lecturers	0.0000	\$200,000	\$0	\$200,000	0.0000	\$0	\$0	\$0
,	0.0000	\$200,000	\$0	\$200,000	7.0000	\$367,674	\$0	\$367,674
NS&M Chemistry - Adm Salary		,,	***	,,		4-2-7-		,
32221004								
Budget - Admin Salaries	1.4600	\$102,199	\$0	\$102,199	1.0000	\$77,132	\$0	\$77,132
Budget - Fac Salaries-Lump Sum	0.0000	\$59,394	\$0	\$59,394	0.0000	\$70,090	\$0	\$70,090
Budget - Classified Salaries	5.0000	\$232,321	\$0	\$232,321	6.0000	\$312,289	\$0	\$312,289
Budget - M&O	0.0000	\$0	\$20,000	\$20,000	0.0000	\$0	\$0	\$0
244500 1140	6.4600	\$393,914	\$20,000	\$413,914	7.0000	\$459,511	· \$0	\$459,511
NS&M FS - Geoscience Academic	0.1000	4222,211	Q20,000	Q413,314	7.0000	Q433,311	Ç	Q433,311
32321001								
Budget - Faculty Salaries	7.0000	\$802,058	\$0	\$802,058	9.0000	\$1,110,881	\$0	\$1,110,881
badger radurely bararres	7.0000	\$802,058	\$0	\$802,058	9.0000	\$1,110,881	\$0	\$1,110,881
NS&M FS - Geoscience Summer	7.0000	Ψ002, 0 30	ŲÜ	5002,030	7.0000	71,110,001	ŲŪ	01,110,001
32321002								
Budget - Faculty Salaries	0.2500	\$38,443	\$0	\$38,443	0.2500	\$38,443	\$0	\$38,443
badget ractity balaites	0.2500	\$38,443	\$0	\$38,443	0.2500	\$38,443	\$0	\$38,443
NS&M FS - Geoscience NTT	0.2300	430,443	٠,٠	330,443	0.2500	220,443	\$0	230,442
32321003								
Budget - Faculty Salaries	3.0000	\$152,672	\$0	\$152,672	3.0000	\$155,725	\$0	\$155,725
Budget - Faculty Salaries Budget - Lecturers	0.0000	\$152,672	\$0 \$0	\$152,672	0.0000	\$155,725 \$0	\$0 \$0	
auder - recruters	3.0000							\$155 735
	3.00000	\$187,672	\$0	\$187,672	3.0000	\$155,725	\$0	\$155,725

INSTRUCTION

School of Natural Sciences and Math

School of Macdial Sciences and Mach		2018	-2019			2019	9-2020	
-		SALARIES	OTHER			SALARIES	OTHER	
APPROPRIATION ITEMS	FTE	and WAGES	EXPENSES	TOTAL	FTE	and WAGES	EXPENSES	TOTAL
NS&M Geoscience - Admin Salary								
32321004								
Budget - Fac Salaries-Lump Sum	0.0000	\$38,829	\$0	\$38,829	0.0000	\$38,829	\$0	\$38,829
Budget - Classified Salaries	2.0000	\$91,145	\$0	\$91,145	3.0000	\$139,652	\$0	\$139,652
Budget - Other Salary & Wages	0.0000	\$5,000	\$0	\$5,000	0.0000	\$0	\$0	\$0
Budget - M&O	0,0000	\$0	\$5,000	\$5,000	0.0000	\$0	\$0	\$0
_	2.0000	\$134,974	\$5,000	\$139,974	3.0000	\$178,481	\$0	\$178,481
NS&M Lith - Admin Salary								
32321014								
Budget - Classified Salaries	1.0000	\$46,053	\$0	\$46,053	0.0000	\$0	\$0	\$0
	1.0000	\$46,053	, \$0	\$46,053	0.0000	\$0	\$0	\$0
NS&M FS Lithospheric Academic								
32321017								
Budget - Faculty Salaries	2.0000	\$362,154	\$0	\$362,154	0.0000	\$0	\$0	\$0
	2.0000	\$362,154	\$0	\$362,154	0.0000	\$0	\$0	\$0
NS&M FS - Math Science Acad								
32421001								
Budget - Faculty Salaries	31.0000	\$3,340,765	\$0	\$3,340,765	32.7500	\$3,631,633	\$0	\$3,631,633
	31.0000	\$3,340,765	\$0	\$3,340,765	32.7500	\$3,631,633	\$0	\$3,631,633
NS&M FS - Math Science NTT								
32421003								
Budget - Faculty Salaries	16.9900	\$1,013,385	\$0	\$1,013,385	21.9900	\$1,291,064	\$0	\$1,291,064
Budget - Lecturers	0.0000	\$250,000	\$0	\$250,000	0.0000	\$0	\$0	\$0
	16.9900	\$1,263,385	\$0	\$1,263,385	21.9900	\$1,291,064	\$0	\$1,291,064
NS&M Math Science Admin Salary								
32421004								
Budget - Fac Salaries-Lump Sum	0.0000	\$69,388	\$0	\$69,388	0.0000	\$97,653	\$0	\$97,653
Budget - Classified Salaries	4.0000	\$175,746	\$0	\$175,746	4.0000	\$175,558	\$0	\$175,558
Budget - M&O	0.0000	\$0	\$2,616	\$2,616	0.0000	\$0	\$0	\$0
	4.0000	\$245,134	\$2,616	\$247,750	4.0000	\$273,211	\$0	\$273,211
NS&M FS - Biology Academic								
32521001								
Budget - Faculty Salaries	13.6200	\$1,576,784	\$0	\$1,576,784	17.1300	\$1,981,125	\$0	\$1,981,125
	13.6200	\$1,576,784	\$0	\$1,576,784	17.1300	\$1,981,125	\$0	\$1,981,125
NS&M FS - Biology NTT								
32521003								
Budget - Faculty Salaries	13.6300	\$785,293	\$0	\$785,293	15.6300	\$896,865	\$0	\$896,865
Budget - Lecturers	0.0000	\$100,000	\$0	\$100,000	0.0000	\$0	\$0	\$0
-	13.6300	\$885,293	\$0	\$885,293	15.6300	\$896,865	\$0	\$896,865
NS&M Biology Admin Salary								
32521004								
Budget - Fac Salaries-Lump Sum	0.0000	\$69,494	\$0	\$69,494	0.0000	\$26,967	\$0	\$26,967
Budget - Classified Salaries	8.0000	\$340,582	\$0	\$340,582	8.0000	\$349,880	\$0	\$349,880
Budget - M&O	0.0000	\$0	\$26,000	\$26,000	0.0000	\$0	\$0	\$0
	8.0000	\$410,076	\$26,000	\$436,076	8.0000	\$376,847	\$0	\$376,847
		•						

INSTRUCTION

School of Natural Sciences and Math

School of Natural Sciences and Math		2018	-2019			2019-2020		
		SALARIES	OTHER			SALARIES	OTHER	
APPROPRIATION ITEMS	FTE	and WAGES	EXPENSES	TOTAL	FTE	and WAGES	EXPENSES	TOTAL
NS&M FS - Physics Academic								•
32721001								
Budget - Faculty Salaries	0.0000	\$0	\$0	\$0	22.5000	\$2,551,196	\$0	\$2,551,196
	0.0000	\$0	\$0	\$0	22.5000	\$2,551,196	\$0	\$2,551,196
NS&M FS - Physics NTT								
32721003								
Budget - Faculty Salaries	2.0000	\$104,731	\$0	\$104,731	2.0000	\$107,431	\$0	\$107,431
Budget - Fac Salaries-Lump Sum	0.0000	\$0	\$0	\$0 .	0.0000	\$5,568	\$0	\$5,568
Budget - Lecturers	0.0000	\$50,000	\$0	\$50,000	0.0000	\$0	\$0	\$0
	2.0000	\$154,731	\$0	\$154,731	2.0000	\$112,999	\$0	\$112,999
NS&M Physics - Admin Salary 32721004								
Budget - Fac Salaries-Lump Sum	0.0000	\$33,499	\$0	\$33,499	0.000	\$33,499	\$0	\$33,499
Budget - Classified Salaries	4.0000	\$206,137	\$0	\$206,137	4.0000	\$211,537	\$0	\$211,537
Budget - M&O	0.0000	\$0	\$11,325	\$11,325	0.0000	\$0	\$0	\$0
_	4.0000	\$239,636	\$11,325	\$250,961	4.0000	\$245,036	\$0	\$245,036
NS&M FS - Sci Ed Academic								
32821001								
Budget - Admin Salaries	1.0000	\$74,860	\$0	\$74,860	1.0000	\$76,357	\$0	\$76,357
Budget - Faculty Salaries	1.0000	\$98,838	\$0	\$98,838	1.0000	\$102,804	\$0	\$102,804
	2.0000	\$173,698	\$0	\$173,698	2.0000	\$179,161	\$0	\$179,161
NS&M FS - Sci Ed-NTT								
32821003								
Budget - Admin Salaries	2.0000	\$114,110	\$0	\$114,110	2.0000	\$116,392	\$0	\$116,392
Budget - Faculty Salaries	3.0000	\$153,570	\$0	\$153,570	3.0000	\$159,698	\$0	\$159,698
Budget - Lecturers	0.0000	\$50,000	\$0	\$50,000	0.0000	\$0	\$0	\$0
	5.0000	\$317,680	\$0	\$317,680	5.0000	\$276,090	\$0	\$276,090
NS&M Science Ed - Admin Salary 32821005								
Budget - Fac Salaries-Lump Sum	0.0000	\$12,000	\$0	\$12,000	0.0000	\$12,000	\$0	\$12,000
Budget - Classified Salaries	3.5000	\$157,223	\$0	\$157,223	3.5000	\$161,652	\$0	\$161,652
Budget - M&O	0.0000	\$0	\$12,000	\$12,000	0.0000	\$0	\$0	\$0
•	3.5000	\$169,223	\$12,000	\$181,223	3.5000	\$173,652	\$0	\$173,652
Total School of Natural Sciences and M								
Budget - Admin Salaries	9.2100	\$1,090,049	\$0	\$1,090,049	9.9500	\$1,162,935	\$0	\$1,162,935
Budget - Faculty Salaries	115.9900	\$10,925,852	\$0	\$10,925,852	152.9100	\$14,597,484	\$0	\$14,597,484
Budget - Fac Salaries-Lump Sum	0.0000	\$282,604	\$0	\$282,604	0.0000	\$284,606	\$0	\$284,606
Budget - Lecturers	0.0000	\$889,435	\$0	\$889,435	0.0000	\$0	\$0	\$0
Budget - Classified Salaries	34.0000	\$1,683,290	\$0	\$1,683,290	35.0000	\$1,790,698	\$0	\$1,790,698
Budget - Other Salary & Wages	0.0000	\$5,000	\$0	\$5,000	0.000	\$0	\$0	\$0
Budget - M&O	0.0000	\$0	\$194,672	\$194,672	0.0000	\$0	\$0	\$0
	159.2000	\$14,876,230	\$194,672	\$15,070,902	197.8600	\$17,835,723	\$0	\$17,835,723

INSTRUCTION

School of Economic Political & Policy Sciences

		2018	3-2019			2019	-2020	
		SALARIES	OTHER			SALARIES	OTHER	
APPROPRIATION ITEMS	FTE	and WAGES	EXPENSES	TOTAL	FTE	and WAGES	EXPENSES	TOTAL
EPPS FS - Academic								
33021002							•	
Budget - Faculty Salaries	44.9450	\$5,023,301	\$0	\$5,023,301	55.8300	\$6,827,595	\$0	\$6,827,595
Budget - M&O	0.0000	\$0	\$483	\$483	0.0000	\$0	\$0	\$0
	44.9450	\$5,023,301	\$483	\$5,023,784	55.8300	\$6,827,595	\$0	\$6,827,595
EPPS Admin Salaríes 33021011								
Budget - Admin Salaries	2.0000	\$130,836	\$0	\$130,836	2.0000	\$147,935	\$0	\$147,935
Budget - Classified Salaries	0.0000	\$0	<u></u> \$0	\$0	1.0000	\$38,000		\$38,000
	2.0000	\$130,836	\$0	\$130,836	3.0000	\$185,935	\$0	\$185,935
EPPS Dean Office Salary 33022002								
Budget - Admin Salaries	1.0000	\$203,352	\$0	\$203,352	1.0000	\$215,250	\$0	\$215,250
Budget - Faculty Salaries	3.7200	\$651,916	\$0	\$651,916	3.5075	\$594,389	\$0	\$594,389
Budget - Fac Salaries-Lump Sum	0.0000	\$0	\$0	\$0	0.0000	\$6,000	\$0	\$6,000
Budget - M&O	0.0000	\$0	\$1,937	\$1,937	0.0000	\$0	\$0	\$0
·	4.7200	\$855,268	\$1,937	\$857,205	4.5075	\$815,639	\$0	\$815,639
Admin Stipends - Crimology 33022003								
Budget - Fac Salaries-Lump Sum	0.0000	\$12,000	. \$0	\$12,000	0.0000	\$0	\$0	\$0
	0.0000	\$12,000	\$0	\$12,000	0.0000	. \$0	\$0	\$0
Admin Stipends - Economics 33022004								
Budget - Fac Salaries-Lump Sum	0.0000	\$12,000	\$0	\$12,000	0.0000	\$20,400	\$0	\$20,400
	0.0000	\$12,000	\$0	\$12,000	0.0000	\$20,400	\$0	\$20,400
Admin Stipends - Pol Science 33022005								
Budget - Fac Salaries-Lump Sum	0.0000	\$6,000	<u></u> \$0	\$6,000	0.0000	\$15,000	\$0	\$15,000
	0.0000	\$6,000	\$0	\$6,000	0.0000	\$15,000	\$0	\$15,000
Admin Stipends - Public & Nonp 33022006								
Budget - Fac Salaries-Lump Sum	0.0000	\$6,000	\$0	\$6,000	0.0000	\$18,000	\$0	\$18,000
	0.0000	\$6,000	\$0	\$6,000	0.0000	\$18,000	\$0	\$18,000
Admin Stipends - GIS 33022007								
Budget - Fac Salaries-Lump Sum	0.0000	\$6,000	\$0	\$6,000	0.0000	\$18,000	. \$0	\$18,000
-	0.0000	\$6,000	\$0	\$6,000	0.0000	\$18,000	\$0	\$18,000
Admin Stipends - IPE PPPE 33022008		÷						
Budget - Fac Salaries-Lump Sum	0.0000	\$6,000	\$0	\$6,000	0.0000	\$15,000	\$0	\$15,000
-	0.0000	\$6,000	\$0	\$6,000	0.0000	\$15,000	\$0	\$15,000

INSTRUCTION

School of Economic Political & Policy Sciences

		2018	-2019			2019	-2020	
		SALARIES	OTHER			SALARIES	OTHER	
APPROPRIATION ITEMS	FTE	and WAGES	expenses	TOTAL	FTE	and WAGES	expenses	TOTAL
Total School of Economic Political & F	Policy Sciences							
Budget - Admin Salaries	3.0000	\$334,188	\$0	\$334,188	3.0000	\$363,185	\$0	\$363,185
Budget - Faculty Salaries	48.6650	\$5,675,217	\$0	\$5,675,217	59.3375	\$7,421,984	\$0	\$7,421,984
Budget - Fac Salaries-Lump Sum	0.0000	\$48,000	\$0	\$48,000	0.0000	\$92,400	\$0	\$92,400
Budget - Classified Salaries	0.0000	\$0	. \$0	\$0	1.0000	\$38,000	\$0	\$38,000
Budget - M&O	0.0000	\$0	\$2,420	\$2,420	0.0000	\$0	\$0	\$0
	51.6650	\$6,057,405	\$2,420	\$6,059,825	63.3375	\$7,915,569	\$0	\$7,915,569

INSTRUCTION

School of Management

School of Management		2018	3-2019			2019	-2020	
		SALARIES	OTHER			SALARIES	OTHER	
APPROPRIATION ITEMS	PTE	and WAGES	EXPENSES	TOTAL	FTE	and WAGES	EXPENSES	TOTAL
MGMT FS - Academic								
34021001		•						
Budget - Faculty Salaries	88.3333	\$16,562,928	\$0	\$16,562,928	82.1833	\$15,959,367	\$0	\$15,959,367
Budget - Fac Salaries-Lump Sum	0.0000	\$364,134	\$0	\$364,134	0.0000	\$729,798	\$0	\$729,798
	88.3333	\$16,927,062	\$0	\$16,927,062	82.1833	\$16,689,165	\$0	\$16,689,165
JSOM FS - NTT								
34021008								
Budget - Faculty Salaries	97.2220	\$8,501,181	\$0	\$8,501,181	94.8635	\$8,421,078	\$0	\$8,421,078
Budget - Fac Salaries-Lump Sum	0.0000	\$0	\$0	\$0	0.0000	\$504,134	\$0	\$504,134
	97.2220	\$8,501,181	. \$0	\$8,501,181	94.8635	\$8,925,212	\$0	\$8,925,212
Mgmt Admin Staff Salary								
34021011								
Budget - Admin Salaries	15.5000	\$1,261,986	\$0	\$1,261,986	16.5000	\$1,332,702	\$0	\$1,332,702
Budget - Classified Salaries	83.2500	\$3,781,042	\$0	\$3,781,042	95.2500	\$4,402,959	\$0	\$4,402,959
	98.7500	\$5,043,028	\$0	\$5,043,028	111.7500	\$5,735,661	. \$0	\$5,735,661
DOE Cohort MBA								
34021015								
Budget - Admin Salaries	2.0000	\$217,091	\$0	\$217,091	2.0000	\$227,609	\$0	\$227,609
Budget - Classified Salaries	3.0000	\$151,301	\$0	\$151,301	3.0000	\$155,230	\$0	\$155,230
	5.0000	\$368,392	\$0	\$368,392	5.0000	\$382,839	\$0	\$382,839
Total School of Management					,			
Budget - Admin Salaries	17.5000	\$1,479,077	\$0	\$1,479,077	18.5000	\$1,560,311	\$0	\$1,560,311
Budget - Faculty Salaries	185.5553	\$25,064,109	\$0	\$25,064,109	177.0468	\$24,380,445	\$0	\$24,380,445
Budget - Fac Salaries-Lump Sum	0.0000	\$364,134	\$0	\$364,134	0.0000	\$1,233,932	\$0	\$1,233,932
Budget - Classified Salaries	86.2500	\$3,932,343	\$0	\$3,932,343	98.2500	\$4,558,189	\$0	\$4,558,189
-	289.3053	\$30,839,663	\$0	\$30,839,663	293.7968	\$31,732,877	\$0	\$31,732,877

INSTRUCTION

School of Behavioral and Brain Sciences

		2018	3-2019	•		2019		
		SALARIES	OTHER		7,5	SALARIES	OTHER	-
APPROPRIATION ITEMS	FTE	and WAGES	expenses	TOTAL	FTE	and WAGES	EXPENSES	TOTAL
BBS FS - Academic								
35021001		•		•				
Budget - Faculty Salaries	47.4500	\$5,066,131	\$0	\$5,066,131	45.5100	\$5,151,937	\$0	\$5,151,937
Budget - Fac Salaries-Lump Sum	0.0000	\$55,407	\$0	\$55,407	0.0000	\$114,936	\$0	\$114,936
	47.4500	\$5,121,538	\$0	\$5,121,538	45.5100	\$5,266,873	\$0	\$5,266,873
BBS Dean Office Salary								
35022001								
Budget - Admin Salaries	4.0000	\$539,129	\$0	\$539,129	2.0000	\$588,408	\$0	\$588,408
Budget - Faculty Salaries	3.0000	\$362,442	\$0	\$362,442	3.0000	\$374,342	\$0	\$374,342
Budget - Fac Salaries-Lump Sum	0.0000	\$68,432	\$0	\$68,432	0.0000	\$0	\$0	\$0
	7.0000	\$970,003	\$0	\$970,003	5.0000	\$962,750	\$0	\$962,750
Total School of Behavioral and Brain Sc	ciences							
Budget - Admin Salaries	4.0000	\$539,129	\$0	\$539,129	2.0000	\$588,408	\$0	\$588,408
Budget - Faculty Salaries	50.4500	\$5,428,573	\$0	\$5,428,573	48.5100	\$5,526,279	\$0	\$5,526,279
Budget - Fac Salaries-Lump Sum	0.0000	\$123,839	\$0	\$123,839	0.0000	\$114,936	\$0	\$114,936
	54.4500	\$6,091,541	\$0	\$6,091,541	50.5100	\$6,229,623	\$0	\$6,229,623

INSTRUCTION

School of Interdisciplinary Studies

• •	2018-2019			2019-2020				
•		SALARIES	OTHER			SALARIES	OTHER	
APPROPRIATION ITEMS	FTE	and WAGES	EXPENSES	TOTAL	FTE	and WAGES	EXPENSES	TOTAL
IS FS - Academic								
36021001							•	
Budget - Faculty Salaries	2.0000	\$204,112	\$0	\$204,112	2,0000	\$204,112	\$0	\$204,112
	2.0000	\$204,112	\$0	\$204,112	2.0000	\$204,112	\$0	\$204,112
S FS - Teach Ed Academic								
36021002								
Budget - Faculty Salaries	3.0000	\$185,898	\$0	\$185,898	2.0000	\$125,376	\$0	\$125,376
Budget - Lecturers	0.0000	\$372,000	\$0	\$372,000	0.0000	\$0	\$0	\$0
Budget - Other Salary & Wages	0.0000	\$10,000	\$0	\$10,000	0.0000	\$0	\$0	\$0
	3.0000	\$567,898	\$0	\$567,898	2.0000	\$125,376	\$0	\$125,376
S FS - NTT								
36021006					•			
Budget - Faculty Salaries	3.2500	\$199,638	\$0	\$199,638	5.9336	\$374,890	\$0	\$374,890
Budget - Fac Salaries-Lump Sum	0.0000	\$18,124	\$0	\$18,124	0.0000	\$8	\$0	\$8
Budget - Lecturers	0.0000	\$12,012	. \$0	\$12,012	0.0000	\$0	\$0	\$0
	3.2500	\$229,774	\$0	\$229,774	5.9336	\$374,898	\$0	\$374,898
S Admin Staff Salary								
36021010								
Budget - Classified Salaries	1.8000	\$77,214	\$0	\$77,214	1.8500	\$81,958	\$0	\$81,958
	1.8000	\$77,214	\$0	\$77,214	1.8500	\$81,958	\$0	\$81,958
S Teach Ed Admin Salary 36021012								
Budget - Admin Salaries	3.0000	\$192,383	\$0	\$192,383	3.0000	\$199,106	\$0	\$199,106
Budget - Classified Salaries	1.8500	\$68,903	\$0	\$68,903	1.8500	\$70.755	\$0	\$70,755
Dadgee Classified Balaries	4.8500	\$261,286	\$0	\$261,286	4.8500	\$269,861	\$0	\$269,861
S Dean Office Salary		, - ,	·				·	
36022001								
Budget - Admin Salaries	1.7000	\$203,202	\$0	\$203,202	2.1000	\$235,074	\$0	\$235,074
Budget - Fac Salaries-Lump Sum	0.0000	\$28,607	\$0	\$28,607	0.0000	\$156	\$0	\$156
Budget - Classified Salaries	1.0000	\$46,540	\$0	\$46,540	1.0000	\$47,471	\$0	\$47,471
	2.7000	\$278,349	\$0	\$278,349	3.1000	\$282,701	\$0	\$282,701
Total School of Interdisciplinary Stud	ies							
Budget - Admin Salaries	4.7000	\$395,585	\$0	\$395,585	5.1000	\$434,180	\$0	\$434,180
Budget - Faculty Salaries	8.2500	\$589,648	\$0	\$589,648	9.9336	\$704,378	\$0	\$704,378
Budget - Fac Salaries-Lump Sum	0.0000	\$46,731	\$0	\$46,731	0.0000	\$164	\$0	\$164
Budget - Lecturers	0.0000	\$384,012	\$0	\$384,012	0.0000	\$0	\$0	\$0
Budget - Classified Salaries	4.6500	\$192,657	\$0	\$192,657	4.7000	\$200,184	\$0	\$200,184
Budget - Other Salary & Wages	0.0000	\$10,000	\$0	\$10,000	0.0000	\$0	\$0	\$0
	17.6000	\$1,618,633	\$0	\$1,618,633	19.7336	\$1,338,906	\$0	\$1,338,906

INSTRUCTION

School of Engineering and Computer Science

		2018	3-2019			2019	-2020	
_		SALARIES	OTHER			SALARIES	OTHER	
APPROPRIATION ITEMS	FTE	and WAGES	EXPENSES	TOTAL	PTE	and WAGES	EXPENSES	TOTAL
ECS Dean Office Adm Salary			*					
37022002								•
Budget - Admin Salaries	3.0000	\$270,727	\$0	\$270,727	3.0000	\$278,544	\$0	\$278,544
Budget - Fac Salaries-Lump Sum	0.0000	\$0	. \$0	\$0	0.0000	\$126,652	\$0	\$126,652
Budget - Classified Salaries	20.8700	\$1,178,088	\$0	\$1,178,088	18.8200	\$1,037,466	\$0	\$1,037,466
Budget - Other Salary & Wages	0.0000	\$26,826	\$0	\$26,826	0.0000	\$0	\$0	\$0
Budget - M&O	0.0000	\$0	\$192	\$192	0.0000	\$0	\$0	\$0
_	23.8700	\$1,475,641	\$192	\$1,475,833	21.8200	\$1,442,662	\$0	\$1,442,662
ECS Dean Office Salary								
37022005								
Budget - Admin Salaries	1.0000	\$91,800	\$0	\$91,800	1.0000	\$96,390	\$0	\$96,390
Budget - Faculty Salaries	2.0000	\$157,028	\$0	\$157,028	2.0000	\$160,169	\$0	\$160,169
Budget - Teaching Asst-Salary	0.0000	\$1,057,745	\$0	\$1,057,745	0.0000	\$0	\$0	\$0
Budget - Classified Salaries	3.1300	\$175,671	\$0	\$175,671	3.1300	\$176,304	\$0	\$176,304
· ·	6.1300	\$1,482,244	\$0	\$1,482,244	6.1300	\$432,863	\$0	\$432,863
ECS FS - MSE Academic								
37122001								
Budget - Faculty Salaries	7.8700	\$1,183,711	\$0	\$1,183,711	8.1256	\$1,247,467	. \$0	\$1,247,467
<u>.</u>	7.8700	\$1,183,711	\$0	\$1,183,711	8.1256	\$1,247,467	\$0	\$1,247,467
ECS MSE Adm Staff Salary						•		
37122003								
Budget - Admin Salaries	0.5000	\$42,588	\$0	\$42,588	0.0000	\$0	\$0	\$0
Budget - Classified Salaries	6.6000	\$335,419	\$0	\$335,419	6.6000	\$332,028	\$0	\$332,028
Budget - M&O	0.0000	\$0	\$0	\$0	0.0000	\$0	\$17,564	\$17,564
	7.1000	\$378,007	\$0	\$378,007	6.6000	\$332,028	\$17,564	\$349,592
ECS FS - EE Academic								
37222001								
Budget - Faculty Salaries	0.0000	\$0	\$0	\$0	14.5100	\$1,746,182	\$0	\$1,746,182
Budget - Fac Salaries-Lump Sum	0.0000	\$94,677	\$0	\$94,677	0.0000	\$0	\$0	\$0
· · · · · · · · · · · · · · · · · · ·	0.0000	\$94,677	\$0	\$94,677	14.5100	\$1,746,182	\$0	\$1,746,182
ECS FS - EE NTT		. ,	,	•				
37222003								•
Budget - Faculty Salaries	0.0000	\$0	\$0	\$0	10.7500	\$931,134	\$0	\$931,134
	0.0000	\$0	\$0	\$0	10.7500	\$931,134	\$0	\$931,134
ECS EE Adm Staff Salary		, -	• •	•			4	
37222004				•				
Budget - Classified Salaries	14.0000	\$593,945	\$0	\$593,945	14.0000	\$590,315	\$.O	\$590,315
	14.0000	\$593,945	\$0	\$593,945	14.0000	\$590,315	\$0	\$590,315
		, ,						

INSTRUCTION

School of Engineering and Computer Science

benedicting and angular a		2018	3-2019			2019	9-2020	
		SALARIES	OTHER			SALARIES	OTHER	
APPROPRIATION ITEMS	FTE	and WAGES	expenses	TOTAL	FTE	and WAGES	EXPENSES	TOTAL
ECS FS - Biomed Academic								
37322001								
Budget - Admin Salaries	0.0000	\$0	\$0	\$0	0.5000	\$56,100	\$0	\$56,100
Budget - Faculty Salaries	14.0654	\$1,627,629	\$0	\$1,627,629	13.4700	\$1,644,997	\$0	\$1,644,997
Budget - Fac Salaries-Lump Sum	0.0000	\$60	\$0	\$60	0.0000	\$0	\$0	\$0
Budget - M&O	0,0000	\$0	\$4,088	\$4,088	0.0000	\$0	\$0	\$0
,	14.0654	\$1,627,689	\$4,088	\$1,631,777	13.9700	\$1,701,097	\$0	\$1,701,097
ECS Biomedical Adm Staff								
37322002								
Budget - Classified Salaries	9.0000	\$450,940	· \$0	\$450,940	9.0000	\$454,318	\$0	\$454,318
	9.0000	\$450,940	\$0	\$450,940	9.0000	\$454,318	\$0	\$454,318
ECS FS - Biomed NTT								
37322009								
Budget - Faculty Salaries	9.0000	\$730,075	\$0	\$730,075	9.0000	\$738,041	\$0	\$738,041
	9.0000	\$730,075	\$0	\$730,075	9.0000	\$738,041	\$0	\$738,041
ECS FS - CS Academic								
37422001								
Budget - Faculty Salaries	48.3400	\$6,755,478	\$0	\$6,755,478	47.3400	\$6,730,557	\$0	\$6,730,557
Saages laudie, sainte	48.3400	\$6,755,478	\$0	\$6,755,478	47.3400	\$6,730,557	\$0	\$6,730,557
ECS FS - CS NTT		, . , ,	, .					
37422002								
Budget - Faculty Salaries	37.4654	\$3,174,217	\$0	\$3,174,217	38.4700	\$3,317,027	\$0	\$3,317,027
badget radate, batarres	37.4654	\$3,174,217	\$0	\$3,174,217	38.4700	\$3,317,027	\$0	\$3,317,027
ECS CS Adm Staff Salary		40,0.0,00.	7 -	, ,				
37422003								
Budget - Faculty Salaries	0.6946	\$59,360	\$0	\$59,360	0.6900	\$60,184	\$0	\$60,184
Budget - Classified Salaries	12.0000	\$489,836	\$0	\$489,836	12.0000	\$487,985	\$0	\$487,985
Budget - Classified Salaries	12.6946	\$549,196	. \$0	\$549,196	12.6900	\$548,169	\$0	\$548,169
ECS FS - ME Academic	20.0310	40-57-50		,		, ,		
37522001								
Budget - Faculty Salaries	23.7702	\$2,882,373	\$0	\$2,882,373	24.0000	\$3,048,332	\$0	\$3,048,332
Budget - M&O	0.0000	\$0	\$26	\$26	0.0000	\$0	\$0	\$0
Budget - M&O	23.7702	\$2,882,373	\$26	\$2,882,399	24.0000	\$3,048,332	\$0	\$3,048,332
ECS FS - ME NTT	25.7702	<i>\$2,002,373</i>	425	42,002,000		, - , ,	, -	
37522002								
Budget - Faculty Salaries	6.0000	\$522,921	\$0	\$522,921	6.0000	\$532,524	\$0	\$532,524
budget - raculty sataties	6.0000	\$522,921	\$0	\$522,921	6,0000	\$532,524	\$0	\$532,524
ECS ME Admin Staff	0.0000	120,3204	ŞÜ	7722/722	0.000	7,	45	+ ,52
37522003								
Budget - Admin Salaries	0.7000	\$63,000	\$0	\$63,000	0.7000	\$58,798	\$0	\$58,798
=	8.0000	\$370,785	\$0	\$370,785	8.0000	\$370,996	\$0	\$370,996
Budget - Classified Salaries		\$433,785	\$0	\$433,785	8.7000	\$429,794	\$0	\$429,794
	8.7000	\$433,785	\$0	3433,703	8.7000	P447,134	\$0	94471174

INSTRUCTION

School of Engineering and Computer Science

		2018	3-2019			2019	9-2020	
		SALARIES	OTHER			SALARIES	OTHER	
APPROPRIATION ITEMS	FTE	and WAGES	EXPENSES	TOTAL	FTE	and WAGES	EXPENSES	TOTAL
ECS FS - SE Academic								
37722001								
Budget - Faculty Salaries	1.4983	\$375,373	\$0	\$375,373	2.5000	\$577,312	\$0	\$577,312
*	1.4983	\$375,373	\$0	\$375,373	2.5000	\$577,312	\$0	\$577,312
Total School of Engineering and Comput	ter Science							
Budget - Admin Salaries	5.2000	\$468,115	\$0	\$468,115	5.2000	\$489,832	\$0	\$489,832
Budget - Faculty Salaries	150.7039	\$17,468,165	\$0	\$17,468,165	176.8556	\$20,733,926	\$0	\$20,733,926
Budget - Fac Salaries-Lump Sum	0.0000	\$94,737	\$0	\$94,737	0.0000	\$126,652	\$0	\$126,652
Budget - Teaching Asst-Salary	0.0000	\$1,057,745	\$0	\$1,057,745	0.0000	\$0	\$0	\$0
Budget - Classified Salaries	73.6000	\$3,594,684	\$0	\$3,594,684	71.5500	\$3,449,412	\$0	\$3,449,412
Budget - Other Salary & Wages	0.0000	\$26,826	\$0	\$26,826	0.0000	\$0	\$0	\$0
Budget - M&O	0.0000	\$0	\$4,306	\$4,306	0.0000	\$0	\$17,564	\$17,564
	229.5039	\$22,710,272	\$4,306	\$22,714,578	253.6056	\$24,799,822	\$17,564	\$24,817,386

INSTRUCTION

School of Arts, Technology, Emerging Communication

		2018	-2019			7500 \$2,845,661 \$0 0000 \$956 \$0 7500 \$2,846,617 \$0 0000 \$134,232 \$0 0000 \$886,987 \$0 0000 \$0 \$0 0000 \$1,021,219 \$0 0000 \$466,362 \$0 0000 \$224 \$0		
_		SALARIES	OTHER			SALARIES	OTHER	
APPROPRIATION ITEMS	FTE	and WAGES	EXPENSES	TOTAL	FTE	and WAGES	EXPENSES	TOTAL
ATEC FS - F1 Academic Salaries								
38021001								
Budget - Faculty Salaries	35.0000	\$3,173,673	\$0	\$3,173,673	35.7500	\$2,845,661	\$0	\$2,845,661
Budget - Fac Salaries-Lump Sum _	0.0000	\$0	\$0	\$0	0.0000	<u>\$9</u> 56	\$0	\$956
budget rue bururrab bump tum _	35.0000	\$3,173,673	\$0	\$3,173,673	35.7500	\$2,846,617	\$0	\$2,846,617
ATEC - F1 Admin Salaries								
38021003							4.0	****
Budget - Admin Salaries	1.0000	\$175,440	\$0	\$175,440	2.0000	·		\$134,232
Budget - Classified Salaries	0.0000	\$0	\$0	\$0	15.0000		•	\$886,987
Budget - Other Salary & Wages _	0.0000	\$951	\$0	\$951	0.0000			\$0
	1.0000	\$176,391	\$0	\$176,391	17.0000	\$1,021,219	\$0	\$1,021,219
ATEC FS - F2 Academic Salaries								
38022001								
Budget - Faculty Salaries	1.0000	\$102,000	\$0	\$102,000	4.0000	\$466,362	\$0	\$466,362
Budget - Fac Salaries-Lump Sum _	0.0000	\$0	\$0	\$0	0.0000	\$224	\$0	\$224
	1.0000	\$102,000	\$0	\$102,000	4.0000	\$466,586	. \$0	\$466,586
ATEC - F2 Admin Salaries								
38022003								
Budget - Admin Salaries	2.0000	\$131,600	\$0	\$131,600	2.0000	\$263,925	\$0	\$263,925
Budget - Classified Salaries	14.0000	\$765,781	\$0	\$765,781	1.0000	\$40,000	\$0	\$40,000
	16.0000	\$897,381	\$0	\$897,381	3.0000	\$303,925	\$0	\$303,925
Total School of Arts, Technology, Emerg	ing Communicatio	on						
Budget - Admin Salaries	3.0000	\$307,040	\$0	\$307,040	4.0000	\$398,157	\$0	\$398,157
Budget - Faculty Salaries	36.0000	\$3,275,673	\$0	\$3,275,673	39.7500	\$3,312,023	\$0	\$3,312,023
Budget - Fac Salaries-Lump Sum	0.0000	\$0	\$0	\$0	0.0000	\$1,180	\$0	\$1,180
Budget - Classified Salaries	14.0000	\$765,781	\$0	\$765,781	16.0000	\$926,987	\$0	\$926,987
Budget - Other Salary & Wages	0.0000	\$951	\$0	\$951	0.0000	\$0	\$0	\$0
	53.0000	\$4,349,445	\$0	\$4,349,445	59.7500	\$4,638,347	\$0	\$4,638,347

INSTRUCTION

Other Instructional Programs

Other Institutional Flograms		2018	2018-2019 2019-2020				2019-2020			
		SALARIES	OTHER			SALARIES	OTHER			
APPROPRIATION ITEMS	FTE	and WAGES	EXPENSES	TOTAL	FTE	and WAGES	EXPENSES	TOTAL		
Res New Faculty Initiative										
10021001		·								
Budget - M&O	0.0000	\$0	\$120,000	\$120,000	0.0000	\$0	\$0	\$0		
	0.0000	\$0	\$120,000	\$120,000	0.0000	\$0	\$0	\$0		
McDermott Scholars										
10322001										
Budget - Admin Salaries	6.0000	\$394,229	\$0	\$394,229	2.0000	\$204,919	\$0	\$204,919		
Budget - Classified Salaries	1.0000	\$40,941	\$0	\$40,941	5.0000	\$240,897	\$0	\$240,897		
Budget - M&O	0.0000	\$0	\$3,717	\$3,717	0.0000	\$0	\$0	\$0		
3	7.0000	\$435,170	\$3,717	\$438,887	7.0000	\$445,816	\$0	\$445,816		
Institutnl Scholarship Admin										
10322004										
Budget - Admin Salaries	1.0000	\$108,170	\$0	\$108,170	1.0000	\$110,333	\$0	\$110,333		
Budget - Fac Salaries-Lump Sum	0.0000	\$24,000	\$0	\$24,000	0.0000	\$0	\$0	\$0		
Budget - Other Salary & Wages	0.0000	\$1,080	\$0	\$1,080	0.0000	\$0	\$0	\$0		
badges somer barary a mages	1.0000	\$133,250	\$0	\$133,250	1.0000	\$110,333	\$0	\$110,333		
Academic Governance		, - /	**	,,		, ,	,			
10322005				•						
Budget - Fac Salaries-Lump Sum	0.0000	\$49,503	\$0	\$49,503	0.0000	\$0	\$0	\$0		
Budget - Classified Salaries	1.0000	\$41,616	\$0	\$41,616	1.0000	\$42,716	\$0	\$42,716		
Budget - Classified Salaries	0.0000	\$0	\$55,034	\$55,034	0.0000	\$0	\$0	\$0		
baage o Mao	1.0000	\$91,119	\$55,034	\$146,153	1.0000	\$42,716	\$0	\$42,716		
Technology Commercial Salaries	1.0000	431,113	455,651	Q110/133	2.5000	4227.25	*-	,,		
14022003										
Budget - Admin Salaries	1.0000	\$155,000	\$0	\$155,000	1.0000	\$158,100	\$0	\$158,100		
Budget - Classified Salaries	8.0000	\$544,185	\$0 \$0	\$544,185	9.0000	\$644,039	\$0	\$644,039		
Budget - Classified Safaffes	9.0000	\$699,185	\$0	\$699,185	10.0000	\$802,139	\$0	\$802,139		
Research Compliance Salaries	9.0000	Q022,103	70	Q077,103	10.0000	Q002,133	40	4002,233		
14022004										
Budget - Admin Salaries	2.0000	\$260,142	\$0	\$260,142	1.0000	\$90,300	\$0	\$90,300		
Budget - Classified Salaries	6.0000	\$296,411	\$0	\$296,411	7.0000	\$388,640	\$0	\$388,640		
budget - Classified Barafies	8.0000	\$556,553	\$0	\$556,553	8.0000	\$478,940	\$0	\$478,940		
Academic Assessment F2	8.0000	\$550,000	ŞŪ	2230,223	8.0000	Q470,540	Ψ.	Q1/0/310		
21022009										
Budget - Admin Salaries	1.0000	\$76,500	\$0	\$76,500	1.0000	\$78,030	\$0	\$78,030		
Budget - Admin Salaries	1.0000	\$76,500	\$0	\$76,500	1.0000	\$78,030	\$0	\$78,030		
T 1 double trade and a	1.0000	\$ 76,500	\$0	\$76,500	1.0000	\$76,030	Şū	\$78,030		
Undergraduate Education										
21222001	2 5000	¢100 060	ė.o.	¢100 060	4.0000	\$323,049	\$0	\$323,049		
Budget - Admin Salaries	2.5000	\$199,869	\$0	\$199,869		\$323,049	\$0 \$0	\$359,402		
Budget - Classified Salaries	8.5000	\$463,930	\$0	\$463,930	6.5000		\$0 \$0			
Budget - Other Salary & Wages	0.0000	\$35,622	\$0	\$35,622	0.0000	\$0	\$0	\$0		
	11.0000	\$699,421	\$0	\$699,421	10.5000	\$682,451	\$0	\$682,451		

INSTRUCTION

Other Instructional Programs

Other Instructional Programs						0010 0000				
		2018	-2019			2019	9-2020			
		SALARIES	OTHER			SALARIES	OTHER			
APPROPRIATION ITEMS	FTE	and WAGES	expenses	TOTAL	FTE	and WAGES	EXPENSES	TOTAL		
Graduate Studies - F2										
21622000										
Budget - Admin Salaries	2.5000	\$245,350	\$0	\$245,350	2.0000	\$181,851	\$'0	\$181,851		
Budget - Classified Salaries	0.0000	\$0	\$0	\$0	12.0000	\$560,090	\$0	\$560,090		
Budget - M&O	0.0000	\$0	\$40,900	\$40,900	0.0000	\$0	\$0	\$0		
- -	2.5000	\$245,350	\$40,900	\$286,250	14.0000	\$741,941	\$0	\$741,941		
Honors Programs										
22022001										
Budget - Classified Salaries	2.0000	\$100,060	\$0	\$100,060	2.0000	\$102,560	\$0	\$102,560		
Budget - Other Salary & Wages	0.0000	\$1,800	\$0	\$1,800	0.0000	\$0	\$0	\$0		
. · · · · · · · · · · · · · · · · · · ·	2.0000	\$101,860	\$0	\$101,860	2.0000	\$102,560	\$0	\$102,560		
Total Other Instructional Programs										
Budget - Admin Salaries	16.0000	\$1,439,260	\$0	\$1,439,260	12.0000	\$1,146,582	\$0	\$1,146,582		
Budget - Fac Salaries-Lump Sum	0.0000	\$73,503	\$0	\$73,503	0.0000	\$0	\$0	\$0		
Budget - Classified Salaries	26.5000	\$1,487,143	\$0	\$1,487,143	42.5000	\$2,338,344	\$0	\$2,338,344		
Budget - Other Salary & Wages	0.0000	\$38,502	\$0	\$38,502	0.0000	\$0	\$0	\$0		
Budget - M&O	0.0000	\$0	\$219,651	\$219,651	0.0000	\$0	\$0	\$0		
	42.5000	\$3,038,408	\$219,651	\$3,258,059	54.5000	\$3,484,926	\$0	\$3,484,926		

INSTRUCTION

		2018	-2019			2019	-2020	
		SALARIES	OTHER			SALARIES	OTHER	
APPROPRIATION ITEMS	FTE	and WAGES	EXPENSES	TOTAL	FTE	and WAGES	EXPENSES	TOTAL
Total INSTRUCTION								
Budget - Admin Salaries	72.4985	\$7,340,661	\$0	\$7,340,661	74.2400	\$7,477,712	\$0	\$7,477,712
Budget - Faculty Salaries	667.2142	\$74,031,911	\$0	\$74,031,911	739.3102	\$82,711,152	\$0	\$82,711,152
Budget - Fac Salaries-Lump Sum	0.0000	\$1,230,106	. \$0	\$1,230,106	0.0000	\$1,868,869	\$0	\$1,868,869
Budget - Lecturers	0.0000	\$1,273,447	\$0	\$1,273,447	0.0000	\$0	\$0	\$0
Budget - Teaching Asst-Salary	0.0000	\$1,057,745	\$0	\$1,057,745	0.0000	\$0	\$0	\$0
Budget - Classified Salaries	254.5000	\$12,393,994	\$0	\$12,393,994	290.9800	\$14,386,415	\$0	\$14,386,415
Budget - Other Salary & Wages	0.0000	\$81,279	\$0	\$81,279	0.0000	\$0	\$0	\$0
Budget - M&O	0.0000	\$0	\$422,258	\$422,258	0.0000	\$0	\$18,059	\$18,059
	994.2127	\$97,409,143	\$422,258	\$97,831,401	1,104.5302	\$106,444,148	\$18,059	\$106,462,207

ACADEMIC SUPPORT Organized Activities

Olyanized Accivicies		2018	-2019		2019-2020				
•		SALARIES	OTHER		***	SALARIES	OTHER		
APPROPRIATION ITEMS	FTE	and WAGES	expenses	TOTAL	FTE	and WAGES	EXPENSES	TOTAL	
G-11i Contingongy									
Callier - Contingency 35729001									
Budget - M&O	0.000	\$0	\$1,113	\$1,113	0.0000	\$0	\$4,000	\$4,000	
Budget - Mao	0.0000	\$0	\$1,113	\$1,113	0.0000	\$0	\$4,000	\$4,000	
Callier - Administration									
35729002									
Budget - M&O	0.0000	\$0	\$2,782	\$2,782	0.0000	\$0	\$4,990	\$4,990	
Budget - Travel	0.0000	\$0	\$416	\$416	0.0000	\$0	\$500	\$500	
-	0.0000	\$0	\$3,198	\$3,198	0.0000	\$0	\$5,490	\$5,490	
Callier - Speech Language Path									
35729003						4	**	400.000	
Budget - Other Salary & Wages	0.0000	\$5,286	\$0	\$5,286	0.0000	\$20,000	\$0	\$20,000	
Budget - M&O	0.0000	\$0	\$5,564	\$5,564	0.0000	\$0	\$16,000	\$16,000	
	0.0000	\$5,286	\$5,564	\$10,850	0.0000	\$20,000	\$16,000	\$36,000	
Callier - Educ Programs		,							
35729012									
Budget - Classified Salaries	1.1000	\$38,700	\$0	\$38,700	1.1000	\$40,053	\$0	\$40,053	
Budget - Longevity Pay	0.0000	\$990	\$0	\$990	0.0000	\$1,032	\$0	\$1,032	
Budget - M&O	0.0000	\$0	\$2,226	\$2,226	0.0000	\$0	\$10,000	\$10,000	
	1.1000	\$39,690	\$2,226	\$41,916	1.1000	\$41,085	\$10,000	\$51,085	
Callier - Audiology									
35729014									
Budget - Other Salary & Wages	0.0000	\$2,226	\$0	\$2,226	0.0000	\$2,226	\$0	\$2,226	
Budget - M&O	0.0000	\$0	\$10,680	\$10,680	0.0000	\$0	\$15,000	\$15,000	
	0.0000	\$2,226	\$10,680	\$12,906	0.0000	\$2,226	\$15,000	\$17,226	
Callier - Technical Service									
35729016									
Budget - M&O	0.0000	\$0	\$4,452	\$4,452	0.0000	\$0	\$5,000	\$5,000	
Budget - Travel	0.0000	\$0	\$139	\$139	0.0000	\$0	\$139	\$139	
	0.0000	\$0	\$4,591	\$4,591	0.0000	\$0	\$5,139	\$5,139	
Callier - Business Office									
35729017									
Budget - M&O	0.0000	\$0	\$69,278	\$69,278	0.0000	\$0	\$280,000	\$280,000	
Budget - Travel	0.0000	\$0	\$278	\$278	0.0000	\$0	\$278	\$278	
•	0.0000	\$0	\$69,556	\$69,556	0.0000	\$0	\$280,278	\$280,278	
Callier - Clinical Support									
35729020									
Budget - Admin Salaries	19.0000	\$1,336,778	\$0	\$1,336,778	17.8900	\$1,335,304	\$0	\$1,335,304	
Budget - Classified Salaries	24.8000	\$1,108,876	\$0	\$1,108,876	24.4700	\$1,160,499	\$0	\$1,160,499	
Budget - Other Salary & Wages	0.0000	\$16,693	\$0	\$16,693	0.0000	\$16,693	\$0	\$16,693	
Budget - Longevity Pay	0.0000	\$31,150	\$0	\$31,150	0.0000	\$31,414	\$0	\$31,414	
		\$0	\$33,386	\$33,386	0.0000	\$0	\$0	\$0	
Budget - M&O	0.0000		\$33,300	333,300	0.0000	7 -		\$2,543,910	

ACADEMIC SUPPORT Organized Activities

		2018	-2019			2019	-2020	:020	
		SALARIES	OTHER	i .		SALARIES	OTHER		
APPROPRIATION ITEMS	FTE	and WAGES	EXPENSES	TOTAL	FTE	and WAGES	EXPENSES	TOTAL	
Total Organized Activities									
Budget - Admin Salaries	19.0000	\$1,336,778	\$0	\$1,336,778	17.8900	\$1,335,304	\$0	\$1,335,304	
Budget - Classified Salaries	25.9000	\$1,147,576	\$0	\$1,147,576	25.5700	\$1,200,552	\$0	\$1,200,552	
Budget - Other Salary & Wages	0.0000	\$24,205	\$0	\$24,205	0.0000	\$38,919	\$0	\$38,919	
Budget - Longevity Pay	0.0000	\$32,140	\$0	\$32,140	0.0000	\$32,446	\$0	\$32,446	
Budget - M&O	0.0000	\$0	\$129,481	\$129,481	0.0000	\$0	\$334,990	\$334,990	
Budget - Travel	0.0000	\$0	\$833	\$833	0.0000	\$0	\$917	\$917	
	44.9000	\$2,540,699	\$130,314	\$2,671,013	43.4600	\$2,607,221	\$335,907	\$2,943,128	

ACADEMIC SUPPORT

		2018	-2019			2019	-2020	
ADDODDIAMION IMPAG	FTE	SALARIES and WAGES	OTHER EXPENSES	TOTAL	FTE	SALARIES and WAGES	OTHER EXPENSES	TOTAL
APPROPRIATION ITEMS	FIE	and wages	EXF BROBO					
Total ACADEMIC SUPPORT								
Budget - Admin Salaries	19.0000	\$1,336,778	\$0	\$1,336,778	17.8900	\$1,335,304	\$0	\$1,335,304
Budget - Classified Salaries	25.9000	\$1,147,576	\$0	\$1,147,576	25.5700	\$1,200,552	\$0	\$1,200,552
Budget - Other Salary & Wages	0.0000	\$24,205	\$0	\$24,205	0.0000	\$38,919	\$0	\$38,919
Budget - Longevity Pay	0.0000	\$32,140	\$0	\$32,140	0.0000	\$32,446	\$0	\$32,446
Budget - M&O	0.0000	\$0	\$129,481	\$129,481	0.0000	\$0	\$334,990	\$334,990
Budget - Travel	0.0000	\$0	\$833	\$833	0.0000	\$0	\$917	\$917
	44.9000	\$2,540,699	\$130,314	\$2,671,013	43.4600	\$2,607,221	\$335,907	\$2,943,128

SPECIAL ITEM INSTRUCTIONAL SUPPORT Science, Engineering, and Math

2019-2020 2018-2019 SALARIES OTHER SALARIES OTHER EXPENSES TOTAL APPROPRIATION ITEMS FTE and WAGES EXPENSES TOTAL FTE and WAGES SI-SEM Special Asst Pres F2 10322002 \$376,113 \$376,113 1.6000 \$380,110 \$0 \$380,110 1.6000 \$0 Budget - Admin Salaries \$0 \$0 \$5,000 \$0 \$5,000 0.0000 \$0 Budget - Fac Salaries-Lump Sum 0.0000 \$196,856 0.0000 \$0 \$196,856 Budget - M&O 0.0000 \$191,856 \$191,856 \$380,110 1.6000 \$196,856 \$576,966 1.6000 \$381,113 \$191,856 \$572,969 NS&M FS - F2 SI Sem 32822001 \$403,538 \$0 Budget - Admin Salaries 5.0000 \$396,571 \$0 \$396.571 5,0000 \$403,538 \$174,032 \$173,166 \$0 \$173,166 2.0000 \$174,032 \$0 Budget - Faculty Salaries 2.0000 \$1,642 \$335 0.0000 \$1,642 Budget - M&O 0.0000 \$335 7.0000 \$577,570 \$1,642 \$579,212 7.0000 \$569,737 \$335 \$570,072 Total Science, Engineering, and Math \$783,648 \$0 \$783.648 \$772,684 \$0 \$772,684 6.6000 Budget - Admin Salaries 6.6000 \$174,032 Budget - Faculty Salaries 2,0000 \$173,166 \$0 \$173,166 2.0000 \$174.032 \$0 \$0 \$5,000 0.0000 \$0 \$0 \$0 \$5,000 Budget - Fac Salaries-Lump Sum 0.0000 \$198,498 0.0000 \$198,498 Budget - M&O 0.0000 \$0 \$192,191 \$192,191 \$0 \$198,498 \$1,156,178 8.6000 \$957,680 8.6000 \$950,850 \$192,191 \$1,143,041

SPECIAL ITEM INSTRUCTIONAL SUPPORT Academic Bridge Program

		2018	-2019		2019-2020				
APPROPRIATION ITEMS	FTE	SALARIES and WAGES	OTHER Expenses	TOTAL	PTE	SALARIES and WAGES	OTHER EXPENSES	TOTAL	
Academic Bridge Program Op Exp 36021017									
Budget - M&O	0.0000	\$0	\$164,458	\$164,458	0.0000	\$0	\$410,084	\$410,084	
Budget - Mao	0.0000	\$0	\$164,458	\$164,458	0.0000	\$0	\$410,084	\$410,084	
Total Academic Bridge Program	0.000	\$0	\$164,458	\$164,458	0.0000	\$0	\$410,084	\$410,084	
Budget - M&O	0.0000	\$0	\$164,458	\$164,458	0.0000	\$0	\$410,084	\$410,084	

SPECIAL ITEM INSTRUCTIONAL SUPPORT

		2018	-2019			2019	-2020	
		SALARIES	OTHER			SALARIES	OTHER	
APPROPRIATION ITEMS	FTE	and WAGES	EXPENSES	TOTAL	FTE	and WAGES	EXPENSES	TOTAL
Total SPECIAL ITEM INSTRUCTIONAL SUPPO	D.M.							
Budget - Admin Salaries	6.6000	\$772,684	\$0	\$772,684	6.6000	\$783,648	\$0	\$783,648
Budget - Faculty Salaries	2.0000	\$173,166	\$0	\$173,166	2.0000	\$174,032	\$0	\$174,032
Budget - Fac Salaries-Lump Sum	0.0000	\$5,000	\$0	\$5,000	0.0000	\$0	\$0	\$0
Budget - M&O	0.0000	\$0	\$356,649	\$356,649	0.0000	.\$0	\$608,582	\$608,582
	8.6000	\$950,850	\$356,649	\$1,307,499	8.6000	\$957,680	\$608,582	\$1,566,262

Research Enhancement		2016	-2019		2019-2020				
•		SALARIES	OTHER		SALARIES OTHER				
APPROPRIATION ITEMS	FTE	and WAGES	EXPENSES	TOTAL	FTE	and WAGES	EXPENSES	TOTAL	
Rsch Supp - Cent Res Off									
14021009									
Budget - Admin Salaries	0.0000	\$0	\$0	\$0	0.0000	\$142,146	\$0	\$142,146	
Budget - M&O	0.0000	\$0	\$226,054	\$226,054	0.0000	\$0	\$0	\$0	
Budget - M&O	0.0000	\$0	\$226,054	\$226,054	0.0000	\$142,146	\$0	\$142,146	
Clean Room Salaries									
14021011					•				
Budget - Admin Salaries	3.0000	\$383,885	\$0	\$383,885	3.0000	\$378,546	\$0	\$378,546	
Budget - Classified Salaries	5.0000	\$361,802	\$0	\$361,802	6.0000	\$436,302	\$0	\$436,302	
-	8.0000	\$745,687	\$0	\$745,687	9.0000	\$814,848	\$0	\$814,848	
Research Info System Salaries									
14021012									
Budget - Admin Salaries	1.0000	\$134,608	\$0	\$134,608	2.0000	\$279,800	\$0	\$279,800	
Budget - Classified Salaries	11.0000	\$640,717	\$0	\$640,717	9.0000	\$558,535	\$0	\$558,535	
	12.0000	\$775,325	\$0	\$775,325	11.0000	\$838,335	\$0	\$838,335	
Lab Safety Salaries									
14021013									
Budget - Admin Salaries	1.0000	\$96,900	\$0	\$96,900	1.0000	\$101,745	\$0	\$101,745	
Budget - Classified Salaries	14.0000	\$733,990	\$0	\$733,990	13.0000	\$737,670	\$0	\$737,670	
	15.0000	\$830,890	\$0	\$830,890	14.0000	\$839,415	\$0	\$839,415	
Lab Bldg Facilities Salaries									
14021014									
Budget - Admin Salaries	1.0000	\$91,800	\$0	\$91,800	1.0000	\$94,554	\$0	\$94,554	
Budget - Classified Salaries	12.0000	\$526,574	\$0	\$526,574	11.0000	\$551,817	\$0	\$551,817	
	13.0000	\$618,374	\$0	\$618,374	12.0000	\$646,371	\$0	\$646,371	
Digital MEMS									
14021016									
Budget - Admin Salaries	0.0000	\$0	\$0	\$0	1.7000	\$161,957	\$0	\$161,957	
Budget - Faculty Salaries	0.0000	· \$0	\$0	\$0	0.9445	\$262,207	\$0	\$262,207	
Budget - Classified Salaries	0.0000	\$0	\$0	\$0	1.3700	\$72,968	\$0	\$72,968	
	0.0000	. \$0	\$0	\$0	4.0145	\$497,132	\$0	\$497,132	
Brain Health Institute									
14521003									
Budget - Admin Salaries	0.0000	\$0	\$0	· \$0	3.3200	\$355,277	\$0	\$355,277	
Budget - Research Asst-Salary	0.0000	\$0	\$0	\$0	0.0000	\$1,132	\$0	\$1,132	
Budget - Classified Salaries	0.0000	\$0	\$0	\$0	9.6400	\$493,338	\$0	\$493,338	
Budget - Admin Salaries	2.4400	\$300,124	\$0	\$300,124	0.0000	\$0	\$0	\$0	
Budget - Classified Salaries	10.0000	\$531,630	\$0	\$531,630	0.0000	\$0	\$0	\$0	
Budget - Other Salary & Wages	0.0000	\$69	\$0	\$69	0.0000	\$0	\$0	\$0	
-	12.4400	\$831,823	\$0	\$831,823	12.9600	\$849,747	\$0	\$849,747	

Research Enhancement	•	201	8-2019		2019-2020				
	SALARIES OTHER				SALARIES OTHER				
APPROPRIATION ITEMS	FTE	and WAGES	EXPENSES	TOTAL	FTE	and WAGES	EXPENSES	TOTAL	
Medical Devices Operations									
21421005									
Budget - Admin Salaries	0.4982	\$58,015	\$0	\$58,015	0.0000	\$0	\$0	\$0	
Budget - Fac Salaries-Lump Sum	0.0000	\$24,000	\$0	\$24,000	0.0000	\$0	\$0	. \$0	
Budget - Classified Salaries	4.7500	\$266,585	\$0	\$266,585	0.0000	\$0	\$0	\$0	
Budget - M&O	0.0000	\$0	\$1,400	\$1,400	0.0000	\$0	\$0	\$0	
	5.2482	\$348,600	\$1,400	\$350,000	0.0000	\$0	\$0	\$0	
CEI Operations									
21421007									
Budget - Admin Salaries	2.6025	\$262,079	\$0	\$262,079	0.0000	\$0	\$0	\$0	
Budget - Classified Salaries	0.6300	\$37,782	\$0	\$37,782	0.0000	\$0	\$0	\$0	
Budget - M&O	0.0000	\$0	\$139	\$139	0.0000	\$0	\$0	\$0	
	3.2325	\$299,861	\$139	\$300,000	0.0000	\$0	\$0	\$0	
Rsch Supp - CVL									
21821013									
Budget - Admin Salaries	1.0000	\$88,000	\$0	\$88,000	1.0000	\$100,800	\$0	\$100,800	
Budget - Faculty Salaries	0.0750	\$848	\$0	\$848	0.0750	\$848	\$0	\$848	
Budget - Fac Salaries-Lump Sum	0.0000	\$42,000	\$0	\$42,000	0.000	\$42,000	\$0	\$42,000	
Budget - Classified Salaries	7.0000	\$449,069	\$0	\$449,069	7.0000	\$431,476	\$0	\$431,476	
Budget - Other Salary & Wages	0.0000	\$5,000	\$0	\$5,000	0.0000	\$3,600	\$0	\$3,600	
Budget - M&O	0.0000	\$0	\$23,207	\$23,207	0.0000	\$0	\$41,057	\$41,057	
	8.0750	\$584,917	\$23,207	\$608,124	8.0750	\$578,724	\$41,057	\$619,781	
Foundation Modern Euro CIV									
21922001									
Budget - Admin Salaries	0.9700	\$103,790	\$0	\$103,790	0.9700	\$105,866	\$0	\$105,866	
Budget - Fac Salaries-Lump Sum	0.0000	\$24,000	\$0	\$24,000	0.0000	\$24,000	\$0	\$24,000	
Budget - Classified Salaries	2.0000	\$93,199	\$0	\$93,199	2.0000	\$95,063	\$0	\$95,063	
Budget - M&O	0.0000	\$0	\$15,049	\$15,049	0.0000	\$0	\$0	\$0	
	2.9700	\$220,989	\$15,049	\$236,038	2.9700	\$224,929	\$0	\$224,929	
Rsch Supp - NSM									
32021001									
Budget - Admin Salaries	0.0000	\$0	\$0	\$0	0.5000	\$75,378	\$0	\$75,378	
Budget - M&O	0.0000	\$0	\$1,076,097	\$1,076,097	0.0000	\$0	\$641,469	\$641,469	
	0.0000	\$0	\$1,076,097	\$1,076,097	0.5000	\$75,378	\$641,469	\$716,847	
Startup - Julia Chan									
32221021									
Budget - Admin Salaries	0.0000	\$0	\$0	\$0	2,0000	\$90,900	\$0	\$90,900	
	0.0000	\$0	\$0	\$0	2.0000	\$90,900	\$0	\$90,900	
Startup - Duane Winkler									
32521012						i			
Budget - Faculty Salaries	0.9400	\$32,179	\$0	\$32,179	0.9400	\$32,220	\$0	\$32,220	
	0.9400	\$32,179	\$0	\$32,179	0.9400	\$32,220	\$0	\$32,220	

Research Enhancement		2018	-2019	2019-2020				
	-	SALARIES OTHER				SALARIES	OTHER	
APPROPRIATION ITEMS	FTE	and WAGES	EXPENSES	TOTAL	FTE	and WAGES	EXPENSES	TOTAL
Startup - Heng Du		<u></u>						
32521024								
Budget - Faculty Salaries	0.4700	\$30,000	\$0	\$30,000	0.0000	\$0	\$0	\$(
· .	0.4700	\$30,000	\$0	\$30,000	0.0000	\$0	\$0	\$0
Startup - Tae Hoon Kim								
32521025								
Budget - Admin Salaries	1.0000	\$54,075	\$0	\$54,075	1.0000	\$54,075	\$0	\$54,075
	1.0000	\$54,075	\$0	\$54,075	1.0000	\$54,075	\$0	\$54,075
Rsh Development Mac Institute								
32621007								
Budget - Admin Salaries	0.0000	\$0	\$0	\$0	2.7246	\$262,415	\$0	\$262,415
Budget - Faculty Salaries	0.0000	\$0	\$0	. \$0	1.3900	\$307,171	\$0	\$307,171
Budget - Classified Salaries	0.0000	\$0	\$0	\$0	1.0000	\$64,541	\$0	\$64,541
	0.0000	\$0	\$0	\$0	5.1146	\$634,127	\$0	\$634,127
Rsch Supp - EPPS		•						
33021062								
Budget - Faculty Salaries	0.4700	\$142,511	\$0	\$142,511	0.4700	\$142,511	\$0	\$142,511
Budget - M&O	0.0000	\$0	\$1,120	\$1,120	0.0000	\$.0	\$1,120	\$1,120
	0.4700	\$142,511	\$1,120	\$143,631	0.4700	\$142,511	\$1,120	\$143,631
Rsch Supp - BBS								
35021087								
Budget - Admin Salaries	1.0000	\$281,520	\$0	\$281,520	1.0000	\$287,150	\$0	\$287,150
Budget - Faculty Salaries	2.0000	\$532,710	\$0	\$532,710	2.0000	\$543,365	\$0	\$543,365
Budget - Fac Salaries-Lump Sum	0.0000	\$0	\$0	\$0	0.0000	\$24,928	\$0	\$24,928
Budget - Research Asst-Salary	0.0000	\$46,776	\$0	\$46,776	0.0000	\$0	\$0	\$0
-	3.0000	\$861,006	\$0	\$861,006	3.0000	\$855,443	\$0	\$855,443
BBS Autism Grant Program								
35021088								
Budget - Admin Salaries	4.0000	\$231,360	\$0	\$231,360	0.0000	\$0	\$0	\$0
Budget - Longevity Pay	0.0000	\$1,080	\$0	\$1,080	0.0000	\$0	\$0	\$0
Budget - Benefits	0.0000	\$0	\$72,961	\$72,961	0.0000	\$0	\$0	\$0
_	4.0000	\$232,440	\$72,961	\$305,401	0.0000	\$0	\$0	\$0
AY18-19 BBS Autism Grant R&D						*		
35021089								•
Budget - Admin Salaries	0.0000	\$0	\$0	\$0	0.6225	\$38,669	\$0	\$38,669
Budget - Fac Salaries-Lump Sum	0.0000	\$0	\$0	\$0	0.0000	\$39,738	\$0	\$39,738
Budget - Research Asst-Salary	0.0000	\$0	\$0	\$0	0.0000	\$26,574	\$0	\$26,574
Budget - Classified Salaries	0.0000	\$0	\$0	\$0	4.1125	\$192,430	\$0	\$192,430
Budget - Other Salary & Wages	0.0000	\$0	\$0	\$0	0.0000	\$10,000	\$0	\$10,000
Budget - Longevity Pay	0.0000	\$0	\$0	\$0	0.0000	\$597	\$0	\$597
Budget - Benefits	0.0000	\$0	\$0	\$0	0.0000	\$0	\$87,353	\$87,353
Budget - M&O	0.0000	\$0	\$0	\$0	0.0000	\$0	\$261,335	\$261,335
Budget - Travel	0.0000	\$0	\$0	\$0	0.0000	\$0	\$5,000	\$5,000
	0.0000	\$0	\$0	\$0	4.7350	\$308,008	\$353,688	\$661,696

		2018	3-2019		2019-2020				
		SALARIES	OTHER			SALARIES	OTHER		
APPROPRIATION ITEMS	FTE	and WAGES	EXPENSES	TOTAL	PTE	and WAGES	expenses	TOTAL	
AY18-19 BBS Autism Grant PT									
35021090									
Budget - Research Asst-Salary	0.0000	\$0	\$0	\$0	0.000	\$48,000	\$0	\$48,000	
Budget - M&O	0.0000	\$0	\$0	\$0	0.0000	\$0	\$153,721	\$153,721	
Budget - Travel	0.0000	\$0	\$0	\$0	0.0000	\$0	\$27,127	\$27,127	
	0.0000	\$0	\$0	\$0	0.0000	\$48,000	\$180,848	\$228,848	
Rsch Supp - ECS 37021009									
		. 40	40	40	2 2222	**** ****	\$0	\$98,953	
Budget - Fac Salaries-Lump Sum	0.0000	\$0	\$0	\$0	0.0000	\$98,953			
	0.0000	\$0	\$0	\$0	0.0000	\$98,953	\$0	\$98,953	
ECS FS - MSE Academic 37121009									
Budget - Admin Salaries	0.5000	\$42,588	\$0	\$42,588	1.0000	\$86,879	\$0	\$86,879	
Budget - Faculty Salaries	6.1300	\$907,389	\$0	\$907,389	5.0944	\$789,065	\$0	\$789,065	
Budget - Fac Salaries-Lump Sum	0.0000	\$4,444	\$0	\$4,444	0.0000	\$0	\$0	\$0	
· · · · · · · · · · · · · · · · · · ·	6,6300	\$954,421	\$0	\$954,421	6.0944	\$875,944	\$0	\$875,944	
ECS FS - BE Academic									
37321004									
Budget - Faculty Salaries	2.7200	\$404,068	\$0	\$404,068	2.7200	\$417,728	\$0	\$417,728	
Budget - M&O	0.0000	\$0	\$449	\$449	0.0000	\$0	\$0	\$0	
	2.7200	\$404,068	\$449	\$404,517	2.7200	\$417,728	. \$0	\$417,728	
A&H RA T&F			, -			, ,	·		
40024001									
Budget - Other Expenses	0.0000	\$0	\$0	\$0	0.0000	\$0	\$10,600	\$10,600	
	0.0000	\$0	\$0	\$0	0.0000	\$0	\$10,600	\$10,600	
ATEC RA T&F	0.0000	7.		7.5		*-	+ ,	, ,	
40024002					_				
Budget - Other Expenses	0.0000	\$0	\$0	\$0	0.0000	\$0	\$137,600	\$137,600	
baagee outer impenses	0.0000	\$0	\$0	\$0	0.0000	\$0	\$137,600	\$137,600	
BBS RA T&F		. 40	,,,,,,,,,,,,,,,,,,,,,,,,,,,,,,,,,,,,,,,	70	0.0000	4.0	413,7000	4-57,000	
40024003									
Budget - Other Expenses	0.0000	\$0	\$0	\$0	0.0000	\$0	\$626,700	\$626,700	
Budget - Other Expenses	0.0000	\$0	\$0	\$0	0.0000	\$0	\$626,700	\$626,700	
ECS RA T&F	0.0000	40	ŞU	ŞU	0.0000	γo	9020,700	Q020,700	
40024004									
Budget - Other Expenses	0.0000	\$0	\$0	\$0	0.0000	\$0	\$4,960,400	\$4,960,400	
budget - Other Expenses	0.0000	\$0 \$0	\$0	\$0	0.0000	\$0	\$4,960,400	\$4,960,400	
EPPS RA T&F	0.0000	ŞU	ŞU	ŞU	0.0000	φu	\$4,900,400	\$4,500,400	
40024005									
	0.0000	\$0	**	Ċ0	0.0000	¢0	\$180,400	\$180,400	
Budget - Other Expenses	0.0000		\$0	\$0		\$0 \$0	•		
TON DA TOT	0.0000	\$0	\$0	\$0	0.0000	Şu	\$180,400	\$180,400	
JSOM RA T&F									
40024006			4.5				4254 000	4254 000	
Budget - Other Expenses	0.0000	\$0	\$0	\$0	0.0000	\$0	\$354,900	\$354,900	
	0.0000	\$0	\$0	\$0	0.0000	\$0	\$354,900	\$354,900	

Research Ennancement		201	8-2019		2019-2020				
		SALARIES	OTHER		** (SALARIES	OTHER		
APPROPRIATION ITEMS	FTE	and WAGES	EXPENSES	TOTAL	FTE	and WAGES	EXPENSES	TOTAL	
NSM RA T&F					1. 1. 1. 1. 1. 1. 1. 1. 1. 1. 1. 1. 1. 1				
40024007									
Budget - Other Expenses	0.0000	\$0	\$0	\$0	0,0000	. \$0	\$1,286,800	\$1,286,800	
	0.0000	\$0	\$0	\$0	0.0000	\$0	\$1,286,800	\$1,286,800	
Administrative RA T&F									
40024009									
Budget - Other Expenses	0.0000	\$0	\$0	\$0	0.0000	\$0	\$450,000	\$450,000	
	0.0000	\$0	\$0	\$0	0.0000	\$0	\$450,000	\$450,000	
Hazlewood - TVC									
41021025									
Budget - M&O	0.0000	\$0	\$280,453	\$280,453	0.0000	\$0	\$282,261	\$282,261	
	0.0000	\$0	\$280,453	\$280,453	0.0000	\$0	\$282,261	\$282,261	
Hazlewood - Mltry Vets Exempt									
41024002									
Budget - M&O	0.0000	\$0	\$161,649	\$161,649	0.0000	\$0	\$164,423	\$164,423	
	0.0000	\$0	\$161,649	\$161,649	0.0000	\$0	\$164,423	\$164,423	
NRUF									
43024001									
Budget - Other Expenses	0.0000	\$0	\$6,500,000	\$6,500,000	0.0000	\$0	\$232,600	\$232,600	
	0.0000	\$0	\$6,500,000	\$6,500,000	0.0000	\$0	\$232,600	\$232,600	
Total Research Enhancement									
Budget - Admin Salaries	20.0107	\$2,128,744	\$0	\$2,128,744	22.8371	\$2,616,157	\$0	\$2,616,157	
Budget - Faculty Salaries	12.8050	\$2,049,705	\$0	\$2,049,705	13.6339	\$2,495,115	\$0	\$2,495,115	
Budget - Fac Salaries-Lump Sum	0.0000	\$94,444	\$0	\$94,444	0.0000	\$229,619	\$0	\$229,619	
Budget - Research Asst-Salary	0.0000	\$46,776	\$0	\$46,776	0.000	\$75,706	\$0	\$75,706	
Budget - Classified Salaries	66.3800	\$3,641,348	\$0	\$3,641,348	64.1225	\$3,634,140	\$0	\$3,634,140	
Budget - Other Salary & Wages	0.0000	\$5,069	\$0	\$5,069	0.0000	\$13,600	\$0	\$13,600	
Budget - Longevity Pay	0.0000	\$1,080	\$0	\$1,080	0.0000	\$597	\$0	\$597	
Budget - Benefits	0.0000	\$0	\$72,961	\$72,961	0.000	\$0	\$87,353	\$87,353	
Budget - M&O	0.0000	\$0	\$1,785,617	\$1,785,617	0.0000	\$0	\$1,545,386	\$1,545,386	
Budget - Travel	0.0000	\$0	\$0	\$0	0.0000	\$0	\$32,127	\$32,127	
Budget - Other Expenses	0.0000	\$0	\$6,500,000	\$6,500,000	0.0000	\$0	\$8,240,000	\$8,240,000	
	99.1957	\$7,967,166	\$8,358,578	\$16,325,744	100.5935	\$9,064,934	\$9,904,866	\$18,969,800	

BASIC RESEARCH

		2018-2019				201	9-2020	
		SALARIES	OTHER			SALARIES	OTHER	
APPROPRIATION ITEMS	FTE	and WAGES	EXPENSES	TOTAL	FTE	and WAGES	EXPENSES	TOTAL
Total BASIC RESEARCH								
Budget - Admin Salaries	20.0107	\$2,128,744	\$0	\$2,128,744	22.8371	\$2,616,157	\$0	\$2,616,157
Budget - Faculty Salaries	12.8050	\$2,049,705	\$0	\$2,049,705	13.6339	\$2,495,115	\$0	\$2,495,115
Budget - Fac Salaries-Lump Sum	0.0000	\$94,444	\$0	\$94,444	0.0000	\$229,619	\$0	\$229,619
Budget - Research Asst-Salary	0.0000	\$46,776	\$0	\$46,776	0.0000	\$75,706	. \$0	\$75,706
Budget - Classified Salaries	66.3800	\$3,641,348	\$0	\$3,641,348	64.1225	\$3,634,140	\$0	\$3,634,140
Budget - Other Salary & Wages	0.0000	\$5,069	\$0	\$5,069	0.0000	\$13,600	\$0	\$13,600
Budget - Longevity Pay	0.0000	\$1,080	\$0	\$1,080	0.0000	\$597	\$0	\$597
Budget - Benefits	0.0000	\$0	\$72,961	\$72,961	0.0000	\$0	\$87,353	\$87,353
Budget - M&O	0.0000	\$0	\$1,785,617	\$1,785,617	0.0000	\$0	\$1,545,386	\$1,545,386
Budget - Travel	0.0000	. \$0	\$0	\$0	0.0000	\$0	\$32,127	\$32,127
Budget - Other Expenses	0.0000	\$0	\$6,500,000	\$6,500,000	0.0000	\$0	\$8,240,000	\$8,240,000
	99.1957	\$7,967,166	\$8.358.578	\$16.325.744	100.5935	\$9.064.934	\$9.904.866	\$18,969,800

SPECIAL ITEMS DIRECTED RESEARCH Center for Applied Biology

Center for Applied Blology									
		2018	-2019		2019-2020				
		SALARIES	OTHER			SALARIES	OTHER		
APPROPRIATION ITEMS	FTE	and WAGES	expenses	TOTAL	FTE	and WAGES	EXPENSES	TOTAL	
S.I. Center Applied Biology									
32121013						•			
Budget - Admin Salaries	0.0500	\$4,422	\$0	\$4,422	0.0500	\$6,103	\$0	\$6,103	
Budget - Faculty Salaries	1.0000	\$152,217	\$0	\$152,217	2.0000	\$248,733	\$0	\$248,733	
Budget - M&O	0.0000	\$0	\$117,227	\$117,227	0.0000	\$0	\$15,950	\$15,950	
	1.0500	\$156,639	\$117,227	\$273,866	2.0500	\$254,836	\$15,950	\$270,786	
SI Center Applied Biology 2									
32121016									
Budget - M&O	0.0000	\$0	\$0	\$0	0.0000	\$0	\$10,778	\$10,778	
	0.0000	\$ 0	\$0	\$0	0.0000	\$0	\$10,778	\$10,778	
Total Center for Applied Biology									
Budget - Admin Salaries	0.0500	\$4,422	\$0	\$4,422	0.0500	\$6,103	\$0	\$6,103	
Budget - Faculty Salaries	1.0000	\$152,217	\$0	\$152,217	2.0000	\$248,733	\$0	\$248,733	
Budget - M&O	0.0000	<u>\$0</u>	\$117,227	\$117,227	0.0000	\$0	\$26,728	\$26,728	
.	1.0500	\$156,639	\$117,227	\$273,866	2.0500	\$254,836	\$26,728	\$281,564	

SPECIAL ITEMS DIRECTED RESEARCH Center for Nanotechnology Research

2018-2019 2019-2020 SALARIES OTHER SALARIES OTHER EXPENSES APPROPRIATION ITEMS and WAGES EXPENSES TOTAL FTE and WAGES TOTAL FTE Nano Technology S.I. 32621003 Budget - Faculty Salaries 0.6100 \$52,196 \$0 \$52,196 0.6100 \$52,863 \$0 \$52,863 Budget - Fac Salaries-Lump Sum \$17,337 0.0000 \$0 \$0 0.0000 \$17,337 \$0 \$0 \$41,760 Budget - Classified Salaries 1.0000 \$40,941 \$0 \$40,941 1.0000 \$41,760 \$0 \$13,692 Budget - M&O 0.0000 \$13,692 0.0000 \$0 \$0 \$110,474 \$0 \$110,474 1.6100 \$94,623 \$13,692 \$108,315 1.6100 Nano Technology S.I. F2 32622003 Budget - M&O 0.0000 \$0 \$0 \$0 0.0000 \$3,646 \$3,646 0.0000 \$0 \$3,646 \$3,646 0.0000 \$0 \$0 \$0 Total Center for Nanotechnology Research Budget - Faculty Salaries 0.6100 \$52,196 \$0 \$52,196 0.6100 \$52,863 \$0 \$52,863 \$0 \$0 Budget - Fac Salaries-Lump Sum 0.0000 \$17,337 \$0 \$17.337 0.0000 \$0 \$41,760 \$40,941 1.0000 \$41,760 \$0 Budget - Classified Salaries 1.0000 \$40,941 \$0 Budget - M&O 0.0000 \$0 0.0000 \$17,338 \$17,338 \$94,623 \$17,338 \$111,961 \$110,474 \$0 \$110,474 1.6100 1.6100

SPECIAL ITEMS DIRECTED RESEARCH Middle School Brain Years

		2018	3-2019			2019	-2020	
		SALARIES	OTHER			SALARIES	OTHER	
APPROPRIATION ITEMS	FTE	and WAGES	expenses	TOTAL	FTE	and WAGES	EXPENSES	TOTAL
F1 Middle School Brain Years				-			4	
14521002								
Budget - Admin Salaries	2.0000	\$173,541	\$0	\$173,541	1.0000	\$127,247	\$0	\$127,247
Budget - Classified Salaries	16.5300	\$836,176	\$0	\$836,176	16.0000	\$863,172	\$0	\$863,172
Budget - Other Salary & Wages	0.0000	\$388	\$0	\$388	0.0000	\$0	\$0	\$0
Budget - M&O	0.0000	\$0	\$0	\$0	0.0000	\$0	\$500,000	\$500,000
	18.5300	\$1,010,105	\$0	\$1,010,105	17.0000	\$990,419	\$500,000	\$1,490,419
F2 Middle School Brain Years								
14522002								
Budget - Admin Salaries	0.0000	\$0	\$0	\$0	1.5200	\$175,660	\$0	\$175,660
Budget - Research Asst-Salary	0.0000	\$0	\$0	\$0	0.0000	\$1,508	\$0	\$1,508
Budget - Classified Salaries	3.8500	\$238,077	\$0	\$238,077	2.1100	\$107,082	\$0	\$107,082
Budget - Other Salary & Wages	0.0000	\$271	\$0	\$271	0.0000	\$0	\$0	\$0
Budget - M&O	0.0000	\$0	\$0	\$0	0.0000	\$0	\$31,295	\$31,295
	3.8500	\$238,348	\$0	\$238,348	3.6300	\$284,250	\$31,295	\$315,545
Total Middle School Brain Years								
Budget - Admin Salaries	2.0000	\$173,541	\$0	\$173,541	2.5200	\$302,907	\$0	\$302,907
Budget - Research Asst-Salary	0.0000	\$0	\$0	\$0	0.000	\$1,508	\$0	\$1,508
Budget - Classified Salaries	20.3800	\$1,074,253	\$0	\$1,074,253	18.1100	\$970,254	\$0	\$970,254
Budget - Other Salary & Wages	0.0000	\$659	\$0	\$659	0.000	\$0	\$0	\$0
Budget - M&O	0.0000	\$0	\$0	\$0	0.0000	. \$0	\$531,295	\$531,295
	22.3800	\$1,248,453	\$0	\$1,248,453	20.6300	\$1,274,669	\$531,295	\$1,805,964

SPECIAL ITEMS DIRECTED RESEARCH Science, Engineering and Math

actence, Engineering and Mach								
		2018	3-2019			2019	-2020	
•		SALARIES	OTHER			SALARIES	OTHER	
APPROPRIATION ITEMS	FTE	and WAGES	EXPENSES	TOTAL	FTE	and WAGES	EXPENSES	TOTAL
SI SEM NT Center								
32621006					4			
Budget - Admin Salaries	0.3600	\$28,091	\$0	\$28,091	0.2754	\$20,656	\$0	\$20,656
Budget - Classified Salaries	1.0000	\$38,543	. \$0	\$38,543	1.0000	\$38,543	\$0	\$38,543
Budget - M&O	0.0000	\$0	\$450	\$450	0.0000	\$0	\$0	\$0
	1.3600	\$66,634	\$450	\$67,084	1.2754	\$59,199	\$0	\$59,199
Total Science, Engineering and Math								
Budget - Admin Salaries	0.3600	\$28,091	\$0	\$28,091	0.2754	\$20,656	\$0	\$20,656
Budget - Classified Salaries	1.0000	\$38,543	\$0	\$38,543	1.0000	\$38,543	\$0	\$38,543
Budget - M&O	0.0000	\$0	\$450	\$450	0.0000	\$0	\$0	\$0
	1.3600	\$66,634	\$450	\$67,084	1.2754	\$59,199	\$0	\$59,199

SPECIAL ITEMS DIRECTED RESEARCH

-		2018	-2019		2019-2020				
•		SALARIES	OTHER			SALARIES	OTHER		
APPROPRIATION ITEMS	FTE	and WAGES	EXPENSES	TOTAL	FTE	and WAGES	expenses	TOTAL	
Total SPECIAL ITEMS DIRECTED RESEARCH									
Budget - Admin Salaries	2.4100	\$206,054	\$0	\$206,054	2.8454	\$329,666	\$0	\$329,666	
Budget - Faculty Salaries	1.6100	\$204,413	\$0	\$204,413	2.6100	\$301,596	\$0	\$301,596	
Budget - Fac Salaries-Lump Sum	0.0000	\$17,337	\$0	\$17,337	0.0000	\$0	\$0	\$0	
Budget - Research Asst-Salary	0.0000	\$0	\$0	\$0	0.0000	\$1,508	\$0	\$1,508	
Budget - Classified Salaries	22.3800	\$1,153,737	\$0	\$1,153,737	20.1100	\$1,050,557	\$0	\$1,050,557	
Budget - Other Salary & Wages	0.0000	\$659	\$0	\$659	0.0000	\$0	\$0	\$0	
Budget - M&O	0.0000	\$0	\$117,677	\$117,677	0.0000	\$0	\$575,361	\$575,361	
•	26.4000	\$1,582,200	\$117,677	\$1,699,877	25.5654	\$1,683,327	\$575,361	\$2,258,688	

PUBLIC SERVICE Public Service

		2018	-2019		2019-2020				
APPROPRIATION ITEMS	FTE	SALARIES and WAGES	OTHER EXPENSES	TOTAL	FTE	SALARIES and WAGES	OTHER EXPENSES	TOTAL	
SEEC Salary 10322009									
Budget - Classified Salaries	0.0000	\$0	\$0	\$0	1.0000	\$97,920	\$0	\$97,920	
	0.0000	\$0	\$0	\$0	1.0000	\$97,920	\$0	\$97,920	
Total Public Service									
Budget - Classified Salaries	0.0000	\$0	\$0	\$0	1.0000	\$97,920	\$0	\$97,920	
	0.0000	\$0	\$0	\$0	1.0000	\$97,920	\$0	\$97,920	

PUBLIC SERVICE Organized Activities

		2018	3-2019		2019-2020				
		SALARIES	OTHER			SALARIES	OTHER		
APPROPRIATION ITEMS	FTE	and WAGES	EXPENSES	TOTAL	FTE	and WAGES	expenses	TOTAL	
Callier - Organized Activity									
35729000									
Budget - M&O	0.0000	\$0	\$0	\$0	0.0000	\$0	\$5,000	\$5,000	
Budget Huo	0.0000	\$0	\$0	\$0	0.0000	\$0	\$5,000	\$5,000	
Cochlear Implant Service									
35729005									
Budget - M&O	0.0000	\$0	\$3,339	\$3,339	0.0000	\$0	\$3,500	\$3,500	
Budget - Travel	0.0000	\$0	\$696	\$696	0.0000	\$0	\$696	\$696	
	0.0000	\$0	\$4,035	\$4,035	0.0000	\$0	\$4,196	\$4,196	
DISD Speech									
35729006									
Budget - Admin Salaries	1.5000	\$106,713	\$0	\$106,713	1.0000	\$74,285	\$0	\$74,285	
Budget - Faculty Salaries	0.5000	\$29,724	\$0	\$29,724	0.5000	\$30,616	\$0	\$30,616	
Budget - Other Salary & Wages	0.0000	\$31,995	\$0	\$31,995	0.0000	\$40,000	\$0	\$40,000	
Budget - Longevity Pay	0.0000	\$260	\$0	\$260	0.0000	\$480	\$0	\$480	
Budget - M&O	0.0000	\$0	\$4,173	\$4,173	0.0000	\$0	\$20,350	\$20,350	
•	2.0000	\$168,692	\$4,173	\$172,865	1.5000	\$145,381	\$20,350	\$165,731	
Callier - Hearing Aid Disp									
35729008									
Budget - Other Salary & Wages	0.0000	\$1,669	\$0	\$1,669	0.0000	\$20,000	\$0	\$20,000	
Budget - M&O	0.0000	\$0	\$46,966	\$46,966	0.0000	\$0	\$382,000	\$382,000	
	0.0000	\$1,669	\$46,966	\$48,635	0.0000	\$20,000	\$382,000	\$402,000	
Callier - DayCallier - re									
35729013									
Budget - Admin Salaries	0.0000	\$0	\$0	\$0	0.0000	\$3,000	\$0	\$3,000	
Budget - Classified Salaries	46.9000	\$1,577,328	\$0	\$1,577,328	45.9000	\$1,589,801	\$0	\$1,589,801	
Budget - Other Salary & Wages	0.0000	\$134,142	\$0	\$134,142	0.0000	\$152,619	\$0	\$152,619	
Budget - Longevity Pay	0.0000	\$33,270	\$0	\$33,270	0.0000	\$41,008	\$0	\$41,008	
Budget - M&O	0.0000	\$0	\$19,614	\$19,614	0.0000	\$0	\$182,500	\$182,500	
	46.9000	\$1,744,740	\$19,614	\$1,764,354	45.9000	\$1,786,428	\$182,500	\$1,968,928	
Callier Child Food Service									
35729024									
Budget - Classified Salaries	0.0000	\$0	\$0	\$0	2.0000	\$54,366	\$0	\$54,366	
Budget - Other Salary & Wages	0.0000	\$0	\$0	\$0	0.0000	\$16,000	\$0	\$16,000	
Budget - Longevity Pay	0.0000	\$0	\$0	\$0	0.0000	\$1,880	\$0	\$1,880	
Budget - M&O	0.0000	\$0	\$0	\$0	0.0000	\$0	\$82,754	\$82,754	
_	0.0000	\$0	\$0	\$0	2.0000	\$72,246	\$82,754	\$155,000	
Callier Adult Lunch Program									
35729025									
Budget - Classified Salaries	0.0000	\$0	\$0	\$0	1.0000	\$37,296	\$0	\$37,296	
Budget - Other Salary & Wages	0.0000	\$0	\$0	\$0	0.0000	\$7,000	\$0	\$7,000	
Budget - Longevity Pay	0.0000	\$0	\$0	\$0	0.0000	\$240	\$0	\$240	
Budget - M&O	0.0000	\$0	\$0	\$0	0.0000	\$0	\$60,464	\$60,464	
	0.0000	\$0	\$0	\$0	1.0000	\$44,536	\$60,464	\$105,000	

PUBLIC SERVICE Organized Activities

		2018	-2019	2019-2020				
		SALARIES	OTHER			SALARIES	OTHER	
APPROPRIATION ITEMS	FTE	and WAGES	EXPENSES	TOTAL	FTE	and WAGES	EXPENSES	TOTAL
Total Organized Activities								
Budget - Admin Salaries	1.5000	\$106,713	\$ 0	\$106,713	1.0000	\$77,285	\$0	\$77,285
Budget - Faculty Salaries	0.5000	\$29,724	\$0	\$29,724	0.5000	\$30,616	\$0	\$30,616
Budget - Classified Salaries	46.9000	\$1,577,328	\$0	\$1,577,328	48.9000	\$1,681,463	\$0	\$1,681,463
Budget - Other Salary & Wages	0.0000	\$167,806	\$0	\$167,806	0.0000	\$235,619	\$0	\$235,619
Budget - Longevity Pay	0.0000	\$33,530	\$0	\$33,530	0.0000	\$43,608	\$0	\$43,608
Budget - M&O	0.0000	\$0	\$74,092	\$74,092	0.0000	\$0	\$736,568	\$736,568
Budget - Travel	0.0000	\$0	\$696	\$696	0.0000	\$0	\$696	\$696
	48.9000	\$1,915,101	\$74,788	\$1,989,889	50.4000	\$2,068,591	\$737,264	\$2,805,855

PUBLIC SERVICE

		2018	-2019		2019-2020				
		SALARIES	OTHER		-	SALARIES	OTHER		
APPROPRIATION ITEMS	FTE	and WAGES	expenses	TOTAL	FTE	and WAGES	EXPENSES	TOTAL	
Total PUBLIC SERVICE									
Budget - Admin Salaries	1.5000	\$106,713	\$0	\$106,713	1.0000	\$77,285	\$0	\$77,285	
Budget - Faculty Salaries	0.5000	\$29,724	\$0	\$29,724	0.5000	\$30,616	\$0	\$30,616	
Budget - Classified Salaries	46.9000	\$1,577,328	\$0	\$1,577,328	49.9000	\$1,779,383	\$0	\$1,779,383	
Budget - Other Salary & Wages	0.0000	\$167,806	\$0	\$167,806	0.0000	\$235,619	\$0	\$235,619	
Budget - Longevity Pay	0.0000	\$33,530	\$0	\$33,530	0.0000	\$43,608	\$0	\$43,608	
Budget - M&O	0.0000	\$0	\$74,092	\$74,092	0.0000	\$0	\$736,568	\$736,568	
Budget - Travel	0.0000	\$0	\$696	\$696	0.0000	\$0	\$696	\$696	
- -	48.9000	\$1,915,101	\$74,788	\$1,989,889	. 51.4000	\$2,166,511	\$737,264	\$2,903,775	

SPECIAL ITEMS PUBLIC SERVICE Special Items

		2018	3-2019	2019-2020				
		SALARIES	OTHER			SALARIES	OTHER	
APPROPRIATION ITEMS	FTE	and WAGES	expenses	TOTAL	FTE	and WAGES	EXPENSES	TOTAL
Academic Bridge Program								
36021016								
Budget - Admin Salaries	3.5000	\$235,450	\$0	\$235,450	3.0000	\$208,491	\$0	\$208,491
Budget - Classified Salaries	1.0000	\$43,961	\$0	\$43,961	1.0000	\$44,840	\$0	\$44,840
_	4.5000	\$279,411	\$0	\$279,411	4.0000	\$253,331	\$0	\$253,331
African American Museum								
40021010								
Budget - M&O	0.000	\$0	, \$ 0	. \$0	0.0000	\$0	\$44,046	\$44,046
Budget - M&O	0.000	\$0	\$44,046	\$44,046	0.000	\$0	\$0	\$0
	0.0000	\$0	\$44,046	\$44,046	0.0000	\$0	\$44,046	\$44,046
Total Special Items								
Budget - Admin Salaries	3.5000	\$235,450	\$0	\$235,450	3.0000	\$208,491	\$0	\$208,491
Budget - Classified Salaries	1.0000	\$43,961	\$0	\$43,961	1.0000	\$44,840	\$0	\$44,840
Budget - M&O	0.000	\$0	\$44,046	\$44,046	0.0000	\$0	\$44,046	\$44,046
	4.5000	\$279,411	\$44,046	\$323,457	4.0000	\$253,331	\$44,046	\$297,377

THE UNIVERSITY OF TEXAS AT DALLAS 2019-2020 BUDGET

EDUCATIONAL AND GENERAL FUNDS

SPECIAL ITEMS PUBLIC SERVICE

		2018	3-2019		2019-2020			
APPROPRIATION ITEMS	FTE	SALARIES and WAGES	OTHER EXPENSES	TOTAL	FTE	SALARIES and WAGES	OTHER EXPENSES	TOTAL
Total SPECIAL ITEMS PUBLIC SERVICE						****	*^	4000 403
Budget - Admin Salaries	3.5000	\$235,450	\$0	\$235,450	3.0000	\$208,491	\$0	\$208,491
Budget - Classified Salaries	1.0000	\$43,961	\$0	\$43,961	1.0000	\$44,840	\$0	\$44,840
Budget - M&O	0.0000	\$0	\$44,046	\$44,046	0.0000	\$0	\$44,046	\$44,046
	4.5000	\$279,411	\$44,046	\$323,457	4.0000	\$253,331	\$44,046	\$297,377

INSTITUTIONAL SUPPORT Institutional Support

### ADMANDER PIES MARKES PIES	Institutional Support		2016	2-2010	2019-2020					
### PREFORMATION ITMES FIR										
101222006 Budget - Classified Salaries	APPROPRIATION ITEMS	FTE			TOTAL	FTE			TOTAL	
10320206 200 20 396,757 50 396,757 0.000 20 30 30 30 30 30 30	Title IX Initiatives Salary					•				
## Budget - Classified Salaries 1,000 \$80,000 \$0 \$80,000 1,000 \$82,500 \$0 \$0 \$0 \$0 \$0 \$0 \$0	•									
## Budget - Classified Salaries 1,000 \$80,000 \$0 \$80,000 1,000 \$82,500 \$0 \$0 \$0 \$0 \$0 \$0 \$0	Budget - Admin Salaries	1.0000	\$96.757	\$0	\$96.757	0.0000	\$0	\$0	\$0	
Compliance Salary 10322007 10000 \$176,757 \$0 \$176,757 \$0 \$176,757 \$0 \$176,757 \$0 \$276,757 \$0 \$20000 \$325,000 \$0 \$0 \$0 \$0 \$0 \$0 \$0	Budget - Classified Salaries	1.0000	, ,	•	\$80,000	1.0000	\$82,500		\$82,500	
Compliance Salary	, and the second	2.0000	\$176,757	\$0	\$176,757	1,0000	\$82,500	\$0	\$82,500	
## Budget - Classified Salaries ## 4.000	- · · · · · · · · · · · · · · · · · · ·		•	·						
## Budget - Classified Salaries ## 4.000	Budget - Admin Salaries	1.0000	\$130,000	\$0	\$130,000	2.0000	\$364,400	\$0	\$364,400	
### Table	Budget - Classified Salaries	4.0000		•		1.0000	\$64.727	·	\$64,727	
Budget - Admin Salaries	3	5.0000			\$351,006	3.0000	\$429,127	\$0	\$429,127	
Budget - Classified Salaries 1,000 \$60,934 \$0 \$60,934 1,000 \$84,150 \$0 \$10,000 \$151,969 \$0 \$151,969 \$2,000 \$177,006 \$0 \$0 \$10,000 \$177,006 \$0 \$0 \$10,0000 \$10,000 \$10,000 \$10,000 \$10,000 \$10,000 \$10,000			,,		, ,				, ,	
## Budget - Classified Salaries	Budget - Admin Salaries	1.0000	\$91,035	. \$0	\$91,035	1.0000	\$92,856	\$0	\$92,856	
Planning & Analysis	Budget - Classified Salaries	1.0000							\$84,150	
Planning & Analysis 15021001 Budget - Admin Salaries	·	2.0000		\$0	\$151,969	2.0000	\$177,006	\$0	\$177,006	
Budget - Research Asst-Salary 0.0000 \$1,204 \$0 \$1,204 0.0000 \$0 \$0 \$0 \$0 \$0 \$0 \$0 \$0 \$0 \$0 \$0 \$0										
Budget - Classified Salaries 9,000 \$617,588 \$0 \$617,588 7,000 \$538,052 \$0	Budget - Admin Salaries	1.0000	\$92,001	\$0	\$92,001	1.0000	\$93,841	\$0	\$93,841	
10.0000 \$710,793 \$0 \$710,793 \$0 \$0000 \$631,893 \$0 \$00000 \$000000 \$000000 \$000000 \$000000 \$000000 \$000000 \$00000000	Budget - Research Asst-Salary	0.0000	\$1,204	\$0	\$1,204	0.0000	\$0	\$0	\$0	
No	Budget - Classified Salaries	9.0000	\$617,588	\$0	\$617,588	7.0000	\$538,052	\$0	\$538,052	
16022001 Budget - Admin Salaries		10.0000	\$710,793	\$0	\$710,793	8.0000	\$631,893	\$0	\$631,893	
Budget - Admin Salaries 1.0000 \$220,416 \$0 \$220,416 0.0000 \$0 \$0 \$0 \$0 \$0 \$0 \$0 \$0 \$0 \$0 \$0 \$0	VP Public Affairs									
Budget - Classified Salaries	16022001									
Budget - M&O	Budget - Admin Salaries	1.0000	\$220,416	\$0	\$220,416	0.0000	\$0	\$0	\$0	
2,0000 \$275,131 \$20,540 \$295,671 0.0000 \$0 \$0 \$0 \$0 \$0 \$0	Budget - Classified Salaries	1.0000	\$54,715	\$0	\$54,715	0.0000	\$0	\$0	\$0	
Galerstein Gender Center 17022002 Budget - Admin Salaries	Budget - M&O	0.0000	\$0	\$20,540	\$20,540	0.0000	\$0	\$0	\$0	
17022002 Budget - Admin Salaries 2.0000 \$132,565 \$0 \$132,565 2.0000 \$167,684 \$0 Budget - Classified Salaries 1.1393 \$49,788 \$0 \$49,788 1.1400 \$61,499 \$0 \$0 \$0 \$0 \$0 \$0 \$0		2.0000	\$275,131	\$20,540	\$295,671	0.0000	\$0	\$0	\$0	
Budget - Admin Salaries 2.0000 \$132,565 \$0 \$132,565 2.0000 \$167,684 \$0 Budget - Classified Salaries 1.1393 \$49,788 \$0 \$49,788 1.1400 \$61,499 \$0 Budget - Other Salary & Wages 0.0000 \$40,719 \$0 \$40,719 0.0000 \$0 \$0 \$0 \$0 \$0 \$0 \$0 \$0 \$0 \$0 \$0 \$0	Galerstein Gender Center									
Budget - Classified Salaries 1.1393 \$49,788 \$0 \$49,788 1.1400 \$61,499 \$0 \$0 \$0 \$0 \$0 \$0 \$0 \$0 \$0 \$0 \$0 \$0 \$0	17022002				•					
Budget - Other Salary & Wages	Budget - Admin Salaries	2.0000	\$132,565	\$0	\$132,565	2.0000	\$167,684	\$0	\$167,684	
3.1393 \$223,072 \$0 \$223,072 3.1400 \$229,183 \$0	Budget - Classified Salaries	1.1393	\$49,788	\$0	\$49,788	1.1400	\$61,499	\$0	\$61,499	
Commeng Salaries 17022003 Budget - Admin Salaries	Budget - Other Salary & Wages	0.0000	\$40,719	\$0	\$40,719	0.0000	\$0	\$0	\$0	
17022003 Budget - Admin Salaries 1.0000 \$51,518 \$0 \$51,518 1.0000 \$52,548 \$0 Budget - Classified Salaries 1.0000 \$34,999 \$0 \$34,999 1.0000 \$35,061 \$0 Budget - Other Salary & Wages 0.0000 \$62 \$0 \$62 0.0000 \$0 \$0 2.0000 \$86,579 \$0 \$86,579 2.0000 \$87,609 \$0 VP Diversity Salary 17022005 Budget - Admin Salaries 0.0620 \$5,274 \$0 \$5,274 0.0000 \$5,284 \$0 Budget - Other Salary & Wages 0.0000 \$10 \$0 \$0 Solution Salary \$0 \$0 \$0000 \$0 \$0 Solution Salaries \$0.0620 \$5,274 \$0 \$0.0000 \$5,284 \$0 Budget - Other Salary & Wages 0.0000 \$10 \$0 \$0 \$0 Solution Salary \$0.0000 \$0 \$0 Solution Salary \$0.0000 \$0.0000 \$0 Solution So		3.1393	\$223,072	\$0	\$223,072	3.1400	\$229,183	\$0	\$229,183	
Budget - Classified Salaries 1.0000 \$34,999 \$0 \$34,999 1.0000 \$35,061 \$0 Budget - Other Salary & Wages 0.0000 \$62 \$0 \$62 0.0000 \$0 \$0 VP Diversity Salary 17022005 80 \$0 \$5,274 \$0 \$5,274 0.0000 \$5,284 \$0 Budget - Admin Salaries 0.0000 \$10 \$0 \$10 0.0000 \$0 \$0	-									
Budget - Other Salary & Wages 0.0000 \$62 \$0 \$62 0.0000 \$0 \$0 2.0000 \$86,579 \$0 \$86,579 2.0000 \$87,609 \$0 VP Diversity Salary 17022005 Budget - Admin Salaries 0.0620 \$5,274 \$0 \$5,274 0.0000 \$5,284 \$0 Budget - Other Salary & Wages 0.0000 \$10 \$0 \$10 0.0000 \$0 \$0	Budget - Admin Salaries	1.0000	\$51,518	\$0	\$51,518	1.0000	\$52,548	\$0	\$52,548	
2.0000 \$86,579 \$0 \$86,579 2.0000 \$87,609 \$0 VP Diversity Salary 17022005 Budget - Admin Salaries 0.0620 \$5,274 \$0 \$5,274 0.0000 \$5,284 \$0 Budget - Other Salary & Wages 0.0000 \$10 \$0 \$10 0.0000 \$0 \$0	Budget - Classified Salaries	1.0000	\$34,999	\$0	\$34,999	1.0000	\$35,061	\$0	\$35,061	
VP Diversity Salary 17022005 Budget - Admin Salaries 0.0620 \$5,274 \$0 \$5,274 0.0000 \$5,284 \$0 Budget - Other Salary & Wages 0.0000 \$10 \$0 \$10	Budget - Other Salary & Wages	0.0000	\$62	\$0	\$62	0.0000	\$0	\$0	\$0	
17022005 Budget - Admin Salaries 0.0620 \$5,274 \$0 \$5,274 0.0000 \$5,284 \$0 Budget - Other Salary & Wages 0.0000 \$10 \$0 \$10 0.0000 \$0 \$0		2.0000	\$86,579	\$0	\$86,579	2.0000	\$87,609	\$0	\$87,609	
Budget - Other Salary & Wages 0.0000 \$10 \$0 \$10 0.0000 \$0 \$0										
	Budget - Admin Salaries	0.0620	\$5,274	\$0	\$5,274	0.0000	\$5,284	\$0	\$5,284	
	Budget - Other Salary & Wages	0.0000	\$10	\$0	\$10	0.0000	\$0	\$0	\$0	
0.0620 \$5,284 \$0 \$5,284 0.0000 \$5,284 \$0		0.0620	\$5,284	\$0	\$5,284	0.0000	\$5,284	\$0	\$5,284	

INSTITUTIONAL SUPPORT Institutional Support

·		2018	3-2019		2019-2020				
		SALARIES	OTHER			SALARIES	OTHER		
APPROPRIATION ITEMS	FTE	and WAGES	expenses	TOTAL	FTE	and WAGES	expenses	TOTAL	
Salary Savings Reserve Fund 1									
43021038									
Budget - Admin Salaries	0.0000	\$0	\$0	\$0	0.0000	(\$630,881)	\$0	(\$630,881)	
	0.0000	\$0	\$0	\$0	0.0000	(\$630,881)	\$0	(\$630,881)	
Salary Savings Reserve Fund 2									
43022028									
Budget - M&O	0.0000	\$0	\$2,299	\$2,299	0.0000	\$0	\$0	\$0	
	0.0000	\$0	\$2,299	\$2,299	0.0000	. \$0	\$0	\$0	
Procurement - State Operating							*		
44122001							4.0	*****	
Budget - Classified Salaries	18.0000	\$762,580	\$0	\$762,580	17.0000	\$781,862	\$0	\$781,862	
	18.0000	\$762,580	\$0	\$762,580	17.0000	\$781,862	\$0	\$781,862	
OFED Salaries									
50022000						405 000	ė n	\$95,000	
Budget - Admin Salaries	0.0000	\$0	\$0	\$0	1.0000	\$95,000	\$0	\$95,000	
Budget - Classified Salaries	9.6625	\$489,684	\$0	\$489,684	3.0000	\$140,291 \$0	\$0 \$0		
Budget - Other Salary & Wages	0.0000	\$13,068	\$0	\$13,068	0.0000	\$235,291	\$0	\$0 \$235,291	
	9.6625	\$502,752	\$0	\$502,752	4.0000	\$235,291	Şυ	\$235,291	
HR - State Salaries									
55022001					7 0000	6460 146	Ć0	\$460,146	
Budget - Admin Salaries	4.0000	\$521,682	\$0	\$521,682	3.0000	\$460,146	\$0	\$1,186,638	
Budget - Classified Salaries	19.0000	\$1,030,341	\$0	\$1,030,341	18.5000	\$1,186,638 \$0	\$0 \$0		
Budget - Other Salary & Wages	0.0000	\$4,922	\$0	\$4,922	0.0000		\$0	\$1,646,784	
	23.0000	\$1,556,945	\$0	\$1,556,945	21.5000	\$1,646,784	\$0	\$1,646,764	
VPSA State									
60022001					2 0000	, 4275 505	¢0	\$375,505	
Budget - Admin Salaries	3.0000	\$363,793	\$0	\$363,793	3.0000	\$375,505	\$0	\$117,310	
Budget - Classified Salaries	2.0000	\$114,419	\$0	\$114,419	2.0000	\$117,310	\$0 \$0		
Budget - M&O	0.0000	\$0	\$50,701	\$50,701	0.0000	\$0	\$0	\$0 \$492,815	
	5.0000	\$478,212	\$50,701	\$528,913	5.0000	\$492,815	\$U	\$492,815	
Total Institutional Support								** *** ***	
Budget - Admin Salaries	15.0620	\$1,705,041	\$0	\$1,705,041	14.0000	\$1,076,383	\$0	\$1,076,383	
Budget - Research Asst-Salary	0.0000	\$1,204	\$0	\$1,204	0.0000	\$0	\$0	\$0	
Budget - Classified Salaries	66.8018	\$3,516,054	\$0	\$3,516,054	52.6400	\$3,092,090	\$0	\$3,092,090	
Budget - Other Salary & Wages	0.0000	\$58,781	\$0	\$58,781	0.0000	\$0	\$0	\$0	
Budget - M&O	0.0000	\$0	\$73,540	\$73,540	0.0000	\$0	\$0	\$0	
	81.8638	\$5,281,080	\$73,540	\$5,354,620	66.6400	\$4,168,473	\$0	\$4,168,473	

INSTITUTIONAL SUPPORT

		2018		2019-2020				
		SALARIES	OTHER			SALARIES	OTHER	
APPROPRIATION ITEMS	FTE	and WAGES	EXPENSES	TOTAL	FTE	and WAGES	EXPENSES	TOTAL
Total INSTITUTIONAL SUPPORT								
Budget - Admin Salaries	15.0620	\$1,705,041	\$0	\$1,705,041	14.0000	\$1,076,383	\$0	\$1,076,383
Budget - Research Asst-Salary	0.0000	\$1,204	\$0	\$1,204	0.0000	\$0	\$0	\$0
Budget - Classified Salaries	66.8018	\$3,516,054	\$0	\$3,516,054	52.6400	\$3,092,090	\$0	\$3,092,090
Budget - Other Salary & Wages	0.0000	\$58,781	\$0	\$58,781	0.0000	\$0	\$0	\$0
Budget - M&O	0.0000	\$0	\$73,540	\$73,540	0.0000	\$0	\$0	\$0
•	81.8638	\$5,281,080	\$73,540	\$5,354,620	66.6400	\$4,168,473	\$0	\$4,168,473

STUDENT SERVICES
Student Services

		_2018	3-2019		2019-2020			
		SALARIES	OTHER			SALARIES	OTHER	
APPROPRIATION ITEMS	FTE	and WAGES	EXPENSES	TOTAL	FTE	and WAGES	EXPENSES	TOTAL
Chess Competition								
10322003								
Budget - Admin Salaries	2.0000	\$120,264	\$0	\$120,264	2.0000	\$128,746	\$0	\$128,746
Budget - Classified Salaries	0.8181	\$36,687	\$0	\$36,687	1.0000	\$45,441	\$0	\$45,441
•	2.8181	\$156,951	\$0	\$156,951	3.0000	\$174,187	\$0	\$174,187
Career Center Intern Program								
61022001								
Budget - Admin Salaries	1.0000	\$71,76 7	\$0	\$71,767	0.0000	\$0	\$0	\$0
Budget - Classified Salaries	1.0000	\$40,940	\$0	\$40,940	0.0000	, \$0	\$0	\$0
Budget - Other Salary & Wages	0.0000	\$5,242	\$10	\$5,242	0.0000	\$0	\$0	\$0
•	2.0000	\$117,949	\$0	\$117,949	0.0000	\$0	\$0	\$0
Student Accessability								
61022003								
Budget - Admin Salaries	1.0000	\$63,672	\$0	\$63,672	0.0000	\$0	\$0	\$0
Budget - Classified Salaries	3.0000	\$132,737	\$0	\$132,737	0.0000	\$0	\$0	\$.0
Budget - Other Salary & Wages	0.0000	\$10,600	\$0	\$10,600	0.000	\$0	\$0	\$0
Budget - M&O	0.0000	\$0	\$265,002	\$265,002	0.0000	\$0	\$0	\$0
-	4.0000	\$207,009	\$265,002	\$472,011	0.0000	\$0	\$0	\$0
Total Student Services								
Budget - Admin Salaries	4.0000	\$255,703	\$0	\$255,703	2.0000	\$128,746	\$0	\$128,746
Budget - Classified Salaries	4.8181	\$210,364	\$0	\$210,364	1.0000	\$45,441	\$0	\$45,441
Budget - Other Salary & Wages	0.0000	\$15,842	\$0	\$15,842	0.0000	\$0	\$0	\$0
Budget - M&O	0.0000	\$0	\$265,002	\$265,002	0.0000	\$0	\$0	\$0
•	8.8181	\$481,909	\$265,002	\$746,911	3.0000	\$174,187	\$0	\$174,187

STUDENT SERVICES

		2018	-2019			2019-2020				
APPROPRIATION ITEMS	FTE	SALARIES and WAGES	OTHER EXPENSES	TOTAL	PTE	SALARIES and WAGES	OTHER EXPENSES	TOTAL		
						4264 776644	DATE DATE DE			
Total STUDENT SERVICES										
Budget - Admin Salaries	4.0000	\$255,703	\$0	\$255,703	2.0000	\$128,746	\$0	\$128,746		
Budget - Classified Salaries	4.8181	\$210,364	\$0	\$210,364	1.0000	\$45,441	÷0	\$45,441		
Budget - Other Salary & Wages	0.0000	\$15,842	\$0	\$15,842	0.0000	\$0	\$0	\$0		
Budget - M&O	0.0000	\$0	\$265,002	\$265,002	0.0000	\$0	\$0	\$0		
	8.8181	\$481,909	\$265,002	\$746,911	3.0000	\$174,187	\$0	\$174,187		

STAFF BENEFITS TO ELIGIBLE EMPLOYEES Staff Benefits to Eligible Employees

	201	8-2019			201	<u> 9-2020</u>	•
	SALARIES	OTHER			SALARIES	OTHER	
FTE	and WAGES	EXPENSES	TOTAL	FTE	and WAGES	EXPENSES	TOTAL
0.0000	\$0	\$1,515,963	\$1,515,963	0.0000	\$0		\$1,537,867
0.0000	\$0	\$1,515,963	\$1,515,963	0.0000	\$0	\$1,537,86 7	\$1,537,867
0.0000	\$0	\$20,705,513	\$20,705,513				\$23,746,028
0.0000	\$0	\$1,113,672	\$1,113,672	0.0000			\$1,506,704
0.0000	\$0	\$21,819,185	\$21,819,185	0.000	\$0	\$25,252,732	\$25,252,732
		4					
0.0000	\$648,955						\$673,533
0.0000	\$648,955	\$0	\$648,955	0.0000	\$673,533	\$0	\$673,533
0.0000	\$0	\$11,971,611	\$11,971,611	•	·		\$12,746,909
0.0000	\$0	\$742,742					\$620,971
0.0000	\$0	\$12,714,353	\$12,714,353	0.0000	\$0	\$13,367,880	\$13,367,880
vees							
-	\$648,955	\$0	\$648,955	0.000	\$673,533	. \$0	\$673,533
0.0000	\$0	\$34,193,087	\$34,193,087	0.0000	\$0	\$38,030,804	\$38,030,804
0.0000	\$0	\$1,856,414	\$1,856,414	0.0000	\$0	\$2,127,675	\$2,127,675
					\$673,533		\$40,832,012
	0.0000 0.0000 0.0000 0.0000 0.0000 0.0000 0.0000 0.0000 0.0000	SALARIES and WAGES 0.0000 \$0 0.0000 \$0 0.0000 \$0 0.0000 \$0 0.0000 \$0 0.0000 \$648,955 0.0000 \$648,955 0.0000 \$0 0.00	FTE and WAGES EXPENSES 0.0000 \$0 \$1,515,963 0.0000 \$0 \$1,515,963 0.0000 \$0 \$20,705,513 0.0000 \$0 \$1,113,672 0.0000 \$0 \$21,819,185 0.0000 \$648,955 \$0 0.0000 \$648,955 \$0 0.0000 \$0 \$742,742 0.0000 \$0 \$12,714,353 Oyees \$0 \$34,193,087	SALARIES and WAGES OTHER EXPENSES TOTAL 0.0000 \$0 \$1,515,963 \$1,515,963 0.0000 \$0 \$1,515,963 \$1,515,963 0.0000 \$0 \$20,705,513 \$20,705,513 0.0000 \$0 \$1,113,672 \$1,113,672 0.0000 \$0 \$21,819,185 \$21,819,185 0.0000 \$648,955 \$0 \$648,955 0.0000 \$648,955 \$0 \$648,955 0.0000 \$0 \$11,971,611 \$11,971,611 0.0000 \$0 \$742,742 \$742,742 0.0000 \$0 \$12,714,353 \$12,714,353 0.0000 \$648,955 \$0 \$648,955 0.0000 \$0 \$12,714,353 \$12,714,353	SALARIES And WAGES EXPENSES TOTAL FTE	SALARIES and WAGES OTHER and WAGES SALARIES and WAGES 0.0000 \$0 \$1,515,963 \$1,515,963 0.0000 \$0 \$0 0.0000 \$0 \$1,515,963 \$1,515,963 0.0000 \$0 0.0000 \$0 \$20,705,513 \$20,705,513 0.0000 \$0 0.0000 \$0 \$1,113,672 \$1,113,672 0.0000 \$0 0.0000 \$0 \$21,819,185 \$21,819,185 0.0000 \$0 0.0000 \$648,955 \$0 \$648,955 0.0000 \$673,533 0.0000 \$0 \$11,971,611 \$11,971,611 0.0000 \$0 0.0000 \$0 \$742,742 \$742,742 0.0000 \$0 0.0000 \$0 \$12,714,353 \$12,714,353 0.0000 \$673,533 0.0000 \$648,955 \$0 \$648,955 0.0000 \$0 0.0000 \$0 \$12,714,353 \$12,714,353 0.0000 \$673,533 0.0000 \$0	SALARIES OTHER And WAGES EXPENSES TOTAL FTE SALARIES OTHER AND WAGES EXPENSES

STAFF BENEFITS TO ELIGIBLE EMPLOYEES

		201	8-2019			0.0000 \$673,533 \$0 \$673			
		SALARIES	OTHER			SALARIES	OTHER		
APPROPRIATION ITEMS	FTE	and WAGES	EXPENSES	TOTAL	FTE	and WAGES	EXPENSES	TOTAL	
Total STAFF BENEFITS TO ELIGIBLE E	MPLOYEES								
Budget - Longevity Pay	0.0000	\$648,955	\$0	\$648,955	0.0000	\$673,533	\$0	\$673,533	
Budget - Benefits	0.0000	\$0	\$34,193,087	\$34,193,087	0.0000	\$0	\$38,030,804	\$38,030,804	
Budget - Unallocated	0.0000	\$0	\$1,856,414	\$1,856,414	0.0000	\$0	\$2,127,675	\$2,127,675	
	0.0000	\$648,955	\$36,049,501	\$36,698,456	0.0000	\$673,533	\$40,158,479	\$40,832,012	

OPERATION AND MAINTENANCE OF PLANT Plant Support Services

2019-2020 2018-2019 SALARIES OTHER SALARIES OTHER and WAGES EXPENSES TOTAL EXPENSES TOTAL FTE and WAGES APPROPRIATION ITEMS FTE EH&S - State Salaries 1 51021000 \$296,677 \$290,860 3.0000 \$296,677 \$0 3.0000 \$290,860 \$0 Budget - Admin Salaries \$300,938 \$0 \$300,938 \$262,843 5.9470 \$262,843 \$0 Budget - Classified Salaries 5.0000 \$0 0.0000 \$32,882 \$0 \$32,882 0.0000 Budget - Other Salary & Wages \$597,615 \$0 \$597.615 8.9470 \$586,585 \$586,585 \$0 8.0000 EH&S - State Salaries 2 51022000 \$128,109 \$127,264 2.0530 \$128,109 \$0 3.0000 \$127,264 \$0 Budget - Classified Salaries \$0 \$0 0.0000 0.0000 Budget - Other Salary & Wages \$128.109 \$128,109 ŚΩ \$127,265 2.0530 3.0000 \$127,265 \$0 FM Support Svcs 52021001 \$210,475 \$193,525 \$0 \$193.525 1.5100 \$210,475 \$0 Budget - Admin Salaries 1.3600 \$447,546 \$447,546 9.1000 \$0 \$0 \$338,258 8.1500 \$338,258 Budget - Classified Salaries \$0 0.0000 \$24.514 \$0 \$24,514 0.0000 Budget - Other Salary & Wages \$658,021 10.6100 \$658,021 \$0 \$556,297 \$0 \$556,297 9.5100 FM Engineering 52021002 \$75,500 \$75,500 \$0 \$91,081 0.4200 Budget - Admin Salaries 0.5200 \$91,081 \$0 \$319,225 4.7500 \$335,431 \$0 \$335,431 \$0 Budget - Classified Salaries 4.6100 \$319,225 0.0000 \$0 \$0 \$11,546 Budget - Other Salary & Wages 0.0000 \$11,546 \$410,931 5.1700 \$410.931 \$0 5.1300 \$421,852 \$0 \$421,852 University Police 56021003 \$0 \$150.000 1.0000 \$150,000 \$0 \$146,132 1.0000 \$146,132 Budget - Admin Salaries \$2,230,783 \$2,230,783 \$2,194,031 \$0 \$2,194,031 45.0000 \$0 Budget - Classified Salaries 45.0000 \$88,909 \$0 \$88,909 \$145,679 0.0000 \$145,679 \$0 0.0000 Budget - Other Salary & Wages \$2,469,692 \$2,485,842 46.0000 \$2,469,692 46.0000 \$2,485,842 \$0 Police - CA South CB 56021004 \$247,072 \$181,226 \$0 \$181.226 8.0000 \$247,072 \$0 Budget - Classified Salaries 6.0000 \$10,187 0.0000 \$10,187 \$0 \$0 \$10,187 Budget - Other Salary & Wages 0.0000 \$10,187 \$191,413 \$0 \$191,413 8.0000 \$257,259 \$0 \$257,259 6.0000 Police - Salaries 56022001 \$0 \$531,955 10.0000 \$531,955 \$515,424 \$0 \$515,424 10.0000 Budget - Classified Salaries \$15.534 \$15,534 0.0000 \$0 0.0000 \$0 Budget - Other Salary & Wages 10.0000 \$547,489 \$547,489 \$0 \$515,424 \$515,424 10.0000

OPERATION AND MAINTENANCE OF PLANT Plant Support Services

2018-2019 2019-2020 SALARIES OTHER SALARIES OTHER APPROPRIATION ITEMS and WAGES FTE EXPENSES TOTAL FTE and WAGES EXPENSES TOTAL Logistics & Dist Serv Salaries 57022001 Budget - Admin Salaries 0.0000 0.0900 \$0 \$0 \$0 \$8,128 \$0 \$8,128 Budget - Classified Salaries 14.0000 \$500,436 \$0 \$500,436 13.2000 \$476,306 \$0 \$476,306 Budget - Other Salary & Wages 0.0000 \$13,255 0.0000 \$0 \$0 \$13,255 14.0000 \$513,691 \$0 \$513,691 13.2900 \$484,434 \$0 \$484,434 Total Plant Support Services Budget - Admin Salaries 5.8800 \$721,598 \$0 \$721,598 6.0200 \$740,780 \$0 \$740,780 Budget - Classified Salaries \$4,438,707 \$4,698,140 95.7600 \$0 \$4,438,707 98.0500 \$4,698,140 \$0 Budget - Other Salary & Wages 0.0000 \$238,064 \$238,064 \$114,630 \$0 0.0000 \$114,630 \$0 101.6400 \$5,398,369 \$5,398,369 104.0700 \$5,553,550 \$5,553,550

OPERATION AND MAINTENANCE OF PLANT Building Maintenance

2019-2020 2018-2019 SALARIES OTHER OTHER SALARIES EXPENSES TOTAL and WAGES FTE and WAGES EXPENSES TOTAL APPROPRIATION ITEMS FTE FM Bldg Maintenance 52021003 \$172,531 \$0 \$172,531 \$132,305 1.5000 \$0 3.3000 \$132,305 Budget - Admin Salaries \$920,672 \$920,672 \$0 21.5000 20.3500 \$828.631 \$0 \$828,631 Budget - Classified Salaries 0.0000 \$0 \$77,304 \$77.304 \$0 0.0000 Budget - Other Salary & Wages \$1,093,203 \$1,093,203 \$0 23.0000 21.6500 \$1,038,240 \$0 \$1,038,240 FM Bldg Maintenance - CA 52021004 \$195,578 \$0 \$195,578 \$0 \$192.741 4.2500 \$192,741 4.4000 Budget - Classified Salaries 0.0000 \$11,699 \$11,699 Budget - Other Salary & Wages 0.0000 \$195,578 4.2500 \$195,578 \$0 \$0 \$204,440 \$204,440 4.4000 FM Key Access 52021005 0.1000 \$9,112 \$0 \$9,112 \$0 \$8,679 \$8,679 0.1000 Budget - Admin Salaries \$123,664 \$123,664 \$0 \$109,623 3.1500 3.1500 \$109,623 \$0 Budget - Classified Salaries \$15.596 0.0000 \$0 \$15,596 \$0 0.0000 Budget - Other Salary & Wages \$132,776 \$132,776 \$0 3.2500 \$133,898 3.2500 \$133,898 \$0 FM Bldg Maintenance - CBH 52021006 2.1000 \$98.848 \$0 \$98,848 \$0 \$99,334 \$99,334 Budget - Classified Salaries 2.2000 \$0 \$0 \$7,011 0.0000 \$7,011 Budget - Other Salary & Wages 0.0000 \$98,848 \$98,848 2.1000 \$106,345 \$106,345 2.2000 Total Building Maintenance \$140,984 1.6000 \$181,643 \$0 \$181,643 1.4000 \$140.984 \$0 Budget - Admin Salaries \$1,338,762 31.0000 \$1,338,762 \$0 \$1,230,329 30.1000 \$1,230,329 \$0 Budget - Classified Salaries 0.0000 \$111,610 \$0 \$111,610 0.0000 Budget - Other Salary & Wages \$1,520,405 \$1,520,405 32,6000 \$0 \$1,482,923 31.5000 \$1,482,923

OPERATION AND MAINTENANCE OF PLANT Custodial Services

Cubcodiai Belvices							22,781 \$0 \$22,781 36,051 \$0 \$436,051 \$0 \$0 \$0 58,832 \$0 \$458,832			
		2018	3-2019		SALARIES OTHER FTE and WAGES EXPENSES TO					
		SALARIES	OTHER			SALARIES	OTHER			
APPROPRIATION ITEMS	FTE	and WAGES	expenses	TOTAL	FTE	and WAGES	expenses	TOTAL		
FM Custodial Services										
52021007					*					
Budget - Admin Salaries	0.2500	\$21,696	\$0	\$21,696	0.2500	\$22,781	\$0	\$22,781		
Budget - Classified Salaries	14.0000	\$396,754	\$0	\$396,754	14.0000	\$436,051	\$0	\$436,051		
Budget - Other Salary & Wages	0.0000	\$24,584	\$0	\$24,584	0.0000	\$0	\$0	\$0		
	14.2500	\$443,034	\$0	\$443,034	14.2500	\$458,832	\$0	\$458,832		
Total Custodial Services										
Budget - Admin Salaries	0.2500	\$21,696	\$0	\$21,696	0.2500	\$22,781	\$0	\$22,781		
Budget - Classified Salaries	14.0000	\$396,754	\$0	\$396,754	14.0000	\$436,051	\$0	\$436,051		
Budget - Other Salary & Wages	0.0000	\$24,584	\$0	\$24,584	0.0000	\$0	\$0	\$0		
	14.2500	\$443,034	\$0	\$443,034	14.2500	\$458,832	\$0	\$458,832		

OPERATION AND MAINTENANCE OF PLANT Grounds Maintenance

Grounds Maintenance		2018	3-2019			2019	-2020	
•		SALARIES	OTHER		<u></u>	SALARIES	OTHER	
APPROPRIATION ITEMS	FTE	and WAGES	EXPENSES	TOTAL	FTE	and WAGES	EXPENSES	TOTAL
FM Grounds Maintenance								
52021010								
Budget - Admin Salaries	0.3000	\$26,035	\$0	\$26,035	0.3000	\$27,337	\$0	\$27,337
Budget - Fac Salaries-Lump Sum	0.0000	\$7,262	\$0	\$7,262	0.0000	\$0	\$0	\$0
Budget - Classified Salaries	23.0000	\$704,594	\$0	\$704,594	22.5000	\$752,807	\$0	\$752,807
Budget - Other Salary & Wages	0.0000	\$73,241	\$0	\$73,241	0.0000	\$0	\$0	\$0
	23.3000	\$811,132	\$0	\$811,132	22.8000	\$780,144	\$0	\$780,144
FM Garage	, i							
52021012								
Budget - Admin Salaries	0.1000	\$8,679	\$0	\$8,679	0.1000	\$9,112	\$0	\$9,112
Budget - Classified Salaries	0.6000	\$22,501	\$0	\$22,501	1.2500	\$50,968	\$0	\$50,968
Budget - Other Salary & Wages	0.0000	\$17,125	\$0	\$17,125	0.0000	\$0	\$0	\$0
	0.7000	\$48,305	\$0	\$48,305	1.3500	\$60,080	\$0	\$60,080
Total Grounds Maintenance								
Budget - Admin Salaries	0.4000	\$34,714	\$0	\$34,714	0.4000	\$36,449	\$0	\$36,449
Budget - Fac Salaries-Lump Sum	0.0000	\$7,262	\$0	\$7,262	0.0000	\$0	\$0	\$0
Budget - Classified Salaries	23.6000	\$727,095	\$0	\$727,095	23.7500	\$803,775	\$0	\$803,775
Budget - Other Salary & Wages	0.0000	\$90,366	\$0	\$90,366	0.0000	\$0	\$0	\$0
	24.0000	\$859,437	\$0	\$859,437	24.1500	\$840,224	\$0	\$840,224

OPERATION AND MAINTENANCE OF PLANT Utilities

		2018	-2019			\$130,469 \$0 \$130 \$0 \$0 \$771,501 \$0 \$771 \$0 \$0 \$901,970 \$0 \$901		
		SALARIES	OTHER			SALARIES	OTHER	
APPROPRIATION ITEMS	FTE	and WAGES	EXPENSES	TOTAL	FTE	and WAGES	EXPENSES	TOTAL
FM EMS								
52021013								
Budget - Admin Salaries	0.9200	\$125,731	\$0	\$125,731	0.9200	\$130,469	\$0	\$130,469
Budget - Fac Salaries-Lump Sum	0.0000	\$9,600	\$0	\$9,600	0.0000	\$0	\$0	\$0
Budget - Classified Salaries	14.1000	\$729,746	\$0	\$729,746	14.0000	\$771,501	\$0 -	\$771,501
Budget - Other Salary & Wages	0.0000	\$36,265	\$0	\$36,265	0.0000	\$0	\$0	\$0
	15.0200	\$901,342	\$0	\$901,342	14.9200	\$901,970	\$0	\$901,970
Total Utilities								•
Budget - Admin Salaries	0.9200	\$125,731	\$0	\$125,731	0.9200	\$130,469	\$0	\$130,469
Budget - Fac Salaries-Lump Sum	0.0000	\$9,600	\$0	\$9,600	0.0000	\$0	\$0	\$0
Budget - Classified Salaries	14.1000	\$729,746	\$0	\$729,746	14.0000	\$771,501	\$0	\$771,501
Budget - Other Salary & Wages	0.0000	\$36,265	\$0	\$36,265	0.0000	\$0	\$0	\$0
	15.0200	\$901,342	\$0	\$901,342	14.9200	\$901,970	\$0	\$901,970

OPERATION AND MAINTENANCE OF PLANT

		2018	-2019			2019	-2020	
		SALARIES	OTHER			SALARIES	OTHER	
APPROPRIATION ITEMS	FTE	and WAGES	expenses	TOTAL	FTE	and WAGES	EXPENSES	TOTAL
Total OPERATION AND MAINTENANCE OF PLA	ANT							
Budget - Admin Salaries	8.8500	\$1,044,723	\$0	\$1,044,723	9.1900	\$1,112,122	\$0	\$1,112,122
Budget - Fac Salaries-Lump Sum	0.0000	\$16,862	\$0	\$16,862	0.0000	· \$0	\$0	\$0
Budget - Classified Salaries	177.5600	\$7,522,631	\$0	\$7,522,631	180.8000	\$8,048,229	\$0	\$8,048,229
Budget - Other Salary & Wages	0.0000	\$500,889	\$0	\$500,889	0.0000	\$114,630	\$0	\$114,630
-	186.4100	\$9,085,105	\$0	\$9,085,105	189.9900	\$9,274,981	\$0	\$9,274,981

SPECIAL ITEMS OPERATION & MAINTENANCE OF PLANT Special Items - Operation & Maintenance of Plant

		201	8-2019			. 201			
		SALARIES	OTHER	•					
APPROPRIATION ITEMS	FTE	and WAGES	EXPENSES	TOTAL	FTE	and WAGES	EXPENSES	TOTAL	
Tuition Rev Bond Retirement									
Budget - M&O	0.0000	\$0	\$14,316,573	\$14,316,573	0.0000	\$0	\$0	\$0	
Budget - M&O Budget - Unallocated	0.0000	. \$0	\$0	\$0	0.0000			\$13,661,926	
	0.0000	\$0	\$14,316,573	\$14,316,573	0.0000	\$0	\$13,661,926	\$13,661,926	
Total Special Items - Operation &	Maintenance of Plant								
Budget - M&O	0.000	\$0	\$14,316,573	\$14,316,573	0.0000	\$0	\$0	\$0	
Budget - Unallocated	0.0000	\$0	\$0	\$0	0.0000	\$0	\$13,661,926	\$13,661,926	
	0.0000	\$0	\$14,316,573	\$14,316,573	0.0000	\$0	\$13,661,926	\$13,661,926	

THE UNIVERSITY OF TEXAS AT DALLAS

2019-2020 BUDGET

EDUCATIONAL AND GENERAL FUNDS

SPECIAL ITEMS OPERATION & MAINTENANCE OF PLANT

		201	8-2019		2019-2020				
APPROPRIATION ITEMS	FTE	SALARIES and WAGES	OTHER EXPENSES	TOTAL	FTE	SALARIES and WAGES	OTHER EXPENSES	TOTAL	
Total SPECIAL ITEMS OPERATION &	MAINTENANCE OF PLANT								
Budget - M&O	0.0000	\$0	\$14,316,573	\$14,316,573	0.000	\$0	\$0	\$0	
Budget - Unallocated	0.0000	\$0	\$0	\$0	0.0000	\$0	\$13,661,926	\$13,661,926	
· ·	0.0000	50	\$14 316 573	\$14.316.573	0.0000	\$0	\$13.661.926	\$13.661.926	

SCHOLARSHIPS & FELLOWSHIPS Scholarships & Fellowships

Scholarships & Fellowships		201	8-2019			201	19-2020	
		SALARIES	OTHER			SALARIES	OTHER	
APPROPRIATION ITEMS	FTE	and WAGES	EXPENSES	TOTAL	FTE	and WAGES	EXPENSES	TOTAL
Texas Grant								
18021007								
Budget - Other Expenses	0.0000	\$0	\$9,500,000	\$9,500,000	0.0000	\$0	\$12,082,032	\$12,082,032
1	0.0000	\$0	\$9,500,000	\$9,500,000	0.0000	\$0	\$12,082,032	\$12,082,032
Scholar - 5th Year 18021008								
Budget - Other Expenses	0.0000	\$0	\$25,948	\$25,948	0.0000	\$0	\$25,948	\$25,948
-	0.0000	\$0	\$25,948	\$25,948	0.0000	\$0	\$25,948	\$25,948
18-19 Top 10% Scholarship 18021010								
Budget - Other Expenses	0.0000	\$0	\$20,000	\$20,000	0.0000	\$0	\$0	\$0
-	0.0000	\$0	\$20,000	\$20,000	0.0000	\$0	\$0	\$0
Educational Aide Exemption 18021012								
Budget - Other Expenses	0.0000	\$0	\$0	\$0	0.0000	\$0	\$11,904	\$11,904
	0.0000	\$0	\$0	\$0	0.0000	\$0	\$11,904	\$11,904
E&G Budget Reporting 43022034								
Budget - Other Expenses	0.0000	\$0	\$0	\$0	0.0000	\$0	\$763,816	\$763,816
Fin Aid - TX College Wk Study	0.0000	\$0	\$0	\$0	0.0000	\$0	\$763,816	\$763,816
61021000		44.00.000	•	4100 000	0.0000	\$100,000	\$0	\$100,000
Budget - Other Salary & Wages	0.0000	\$100,000	\$0	\$100,000			\$0 \$0	\$100,000
	0.0000	\$100,000	\$0	\$100,000	0.0000	\$100,000		\$100,000
Total Scholarships & Fellowships					•			
Budget - Other Salary & Wages	0.0000	\$100,000	\$0	\$100,000	0.0000	\$100,000	\$0	\$100,000
Budget - Other Expenses	0.0000	\$0	\$9,545,948	\$9,545,948	0.0000	\$0	\$12,883,700	\$12,883,700
	0.0000	\$100,000	\$9,545,948	\$9,645,948	0.0000	\$100,000	\$12,883,700	\$12,983,700

SCHOLARSHIPS & FELLOWSHIPS

		2018	3-2019			201	9-2020	
		SALARIES	OTHER			SALARIES	OTHER	
APPROPRIATION ITEMS	FTE	and WAGES	EXPENSES	TOTAL	FTE	and WAGES	EXPENSES	TOTAL
Total SCHOLARSHIPS & FELLOWSHIPS			•					
Budget - Other Salary & Wages	0.0000	\$100,000	\$0	\$100,000	0.0000	\$100,000	\$0	\$100,000
Budget - Other Expenses	0.0000	\$0	\$9,545,948	\$9,545,948	0.0000	\$0	\$12,883,700	\$12,883,700
	0.0000	\$100,000	\$9,545,948	\$9,645,948	0.0000	\$100,000	\$12,883,700	\$12,983,700

		201	L8-2019			20:	L9-2020	
	•	SALARIES	OTHER			SALARIES	OTHER	
APPROPRIATION ITEMS	PTE	and WAGES	EXPENSES	TOTAL	FTE	and WAGES	EXPENSES	TOTAL
Total EDUCATIONAL AND GENERAL FUNDS								
Budget - Admin Salaries	153.4312	\$15,132,551	\$0	\$15,132,551	153.6025	\$15,145,514	\$0	\$15,145,514
Budget - Faculty Salaries	684.1292	\$76,488,919	\$0	\$76,488,919	758.0541	\$85,712,511	\$0	\$85,712,511
Budget - Fac Salaries-Lump Sum	0.0000	\$1,363,749	\$0	\$1,363,749	0.0000	\$2,098,488	\$0	\$2,098,488
Budget - Lecturers	0.0000	\$1,273,447	\$0	\$1,273,447	0.0000	\$0	\$0	\$0
Budget - Teaching Asst-Salary	0.0000	\$1,057,745	\$0	\$1,057,745	0.0000	\$0	\$0	\$(
Budget - Research Asst-Salary	0.0000	\$47,980	\$0	\$47,980	0.0000	\$77,214	\$0	\$77,214
Budget - Classified Salaries	666.2399	\$31,206,993	\$0	\$31,206,993	686.1225	\$33,281,647	\$0	\$33,281,64
Budget - Other Salary & Wages	0.0000	\$954,530	\$0	\$954,530	0.0000	\$502,768	\$0	\$502,768
Budget - Longevity Pay	0.0000	\$715,705	\$0	\$715,705	0.0000	\$750,184	\$0	\$750,184
Budget - Benefits	0.0000	\$0	\$34,266,048	\$34,266,048	0.0000	\$0	\$38,118,157	\$38,118,15
Budget - M&O	0.0000	\$0	\$17,584,935	\$17,584,935	0.0000	\$0	\$3,862,992	\$3,862,992
Budget - Travel	0.0000	\$0	\$1,529	\$1,529	0.0000	\$0	\$33,740	\$33,740
Budget - Other Expenses	0.0000	\$0	\$16,045,948	\$16,045,948	0.0000	\$0	\$21,123,700	\$21,123,70
Budget - Unallocated	0.0000	\$0	\$1,856,414	\$1,856,414	0.000	. \$0	\$15,789,601	\$15,789,60
	1,503,8003	\$128,241,619	\$69.754.874	\$197.996.493	1.597.7791	\$137,568,326	\$78,928,190	\$216,496,516

		v			
				•	
			,		
	÷				
				•	



THE UNIVERSITY OF TEXAS AT DALLAS 2019-2020 BUDGET SERVICE DEPARTMENTS AND REVOLVING FUNDS

TRANSFERS IN (OUT	TRAN	SFRRS	IN	(OUT
-------------------	------	-------	----	------

		ESTIMATED	BUDGETED	DEBT		EXCESS	BEGINNING	ENDING
DEPARTMENT	COST CENTER	INCOME	expenses	SERVICE	OTHER	INCOME	BALANCE	BALANCE
DGAC Revenue - Internal	11039011	\$262,572	\$308,015	\$0	\$0	(\$45,443)	\$45,443	\$0
OIT - Texas Schools Project	12039012	\$9,290	\$9,287	\$0	\$0	\$3	\$0	\$3
Clean Room Service	14039006	\$25,058	\$27,388	\$0	(\$29,670)	(\$32,000)	\$32,000	\$0
Adv Elec Character Lab	14039020	\$13,404	\$13,404	\$0	\$0	\$0	\$0	\$0
Imaging & Histology Core SC	14039022	\$0	\$33,250	\$0	\$0	(\$33,250)	\$33,250	\$0
SC Capital Reserve Clean Room	14039023	\$0	\$29,670	\$0	\$29,670	\$0	\$0	\$0
Genome Center Service Center	14039025	\$143,343	\$150,000	\$0	\$0	(\$6,657)	\$6,657	\$0
FACS Core Service Center	14039026	\$0	\$1,900	\$0	\$0	(\$1,900)	\$1,900	\$0
MoPAC Service Center	14039029	\$37,632	\$50,000	\$0	\$0	(\$12,368)	\$12,368	\$0
Vivarium Service Center	14039031	\$695,874	\$792,497	· \$0	(\$152,886)	(\$249,509)	\$249,509	\$0
SC Capital Reserve Vivarium	14039032	\$0	\$152,886	\$0	\$152,886	\$0	\$0	\$0
Media Services Revenue Acct	21039043	\$45,128	\$45,128	\$0	. \$0	\$0	\$0	\$0
Chemical Storeroom	32239004	\$117,601	\$220,800	\$0	\$0	(\$103,199)	\$103,199	\$0
Liquid Nitrogen Service Center	32239011	\$55,073	\$55,073	. \$0	\$0	\$0	\$0	\$0
Callier Copy Service	35739002	\$19,945	\$20,390	\$0	. \$0	(\$445)	\$445	\$0
ECS Machine Shop Service CC	37039015	\$70,306	\$72,777	\$0	(\$14,316)	(\$16,787)	\$16,787	\$0
SC Capital Reserve MachineShop	37039020	\$0	\$14,316	\$0	\$14,316	\$0	\$0	\$0
EM Facility	37139002	\$202,373	\$184,347	\$0	(\$90,568)	(\$72,542)	\$72,542	\$0
SC Surface & Material Facility	37139012	\$0	\$2,700	\$0	(\$22,286)	(\$24,986)	\$24,986	\$0
SC Capital Reserve EM Facility	37139017	\$0	\$90,568	. \$0	\$90,568	\$0	\$0	\$0
SC Capital Reserve Surf & Mate	37139018	\$0	\$22,286	\$0	\$22,286	\$0	\$0	\$0
Leave Benefit Revolving Fund	43039005	\$1,417,366	\$1,261,527	\$0	\$0	\$155,839	\$0	\$155,839
FM Purchase Service Center	52039004	\$950,000	\$950,000	\$0	. \$0	\$0	\$0	\$0
FM Garage Service Center	52039006	\$177,609	\$137,235	\$0	\$0	\$40,374	\$0	\$40,374
FM Maintenance Svc Center	52039008	\$1,411,481	\$1,399,825	\$0	(\$11,656)	\$0	\$0	\$0
FM Parts Inventory	52039009	\$100,000	\$100,000	\$0	\$0	\$0	\$0	\$0
FM Maint Svc Center Equipment	52039013	\$0	\$11,656	\$0	\$11,656	\$0	\$0	\$0
University Events	56039000	\$0	\$29,358	\$0	\$0	(\$29,358)	\$29,358	\$0
University Shipping/Receiving	57139002	\$12,903	\$9,300	\$0	\$0	\$3,603	\$0	\$3,603
Print Copy Internal	57339002	\$1,772,000	\$1,217,937	\$0	(\$593)	\$553,470	\$0	\$553,470
SC Capital Reserve Print/Copy	57339005	\$0	\$593	\$0	\$593	\$0	\$0	\$0
Total SERVICE DEPTS. REVOLVING		\$7,538,958	\$7,414,113	\$0	\$0	\$124,845	\$628,444	\$753,289

	•		
	·		
		·	



THE UNIVERSITY OF TEXAS AT DALLAS 2019-2020 BUDGET DESIGNATED FUNDS

TRANSFERS IN (OUT)

		ESTIMATED	BUDGETED	DEBT	(00-)	EXCESS	BEGINNING	ENDING
DEPARTMENT	COST CENTER	INCOME	EXPENSES	SERVICE	OTHER	INCOME	BALANCE	BALANCE
Pres Office - Designated	10030002	\$0	\$153,007	\$0	\$153,007	\$0	\$0	\$0
Presidents Office	10030011	\$0	\$471,595	\$0	\$471,595	\$0	\$0	\$0
President - Other	10030012	\$0	\$7,002	\$0	\$7,002	\$0	\$0	\$0
New Faculty Initiative	10030014	\$0	\$120,000	\$0	\$120,000	\$0	\$0	\$0
McDermott Schol - Designated	10330007	\$0	\$55,616	\$0	\$55,616	\$0	\$0	\$0
Chess Competition Designated	10330009	\$0	\$194,342	\$0	\$194,342	\$0	\$0	\$0
Scholar - Chess	10330010	\$0	\$122,685	\$0	\$122,685	\$0	\$0	\$0
Support of Regents Prof	10330011	\$0	\$100,000	\$0	\$100,000	\$0	\$0	\$0
Shoah Education and Outreach	10330012	\$0	\$62,453	\$0	\$62,453	\$0	\$0	\$0
AES - FY18 Stipend	10330013	\$0	\$1,900,000	\$0	\$1,900,000	\$0	\$0	\$0
AES - FY17 Stipend	10330014	\$0	\$1,340,000	\$0	\$1,340,000	\$0	\$0	\$0
AES - FY16 Stipend	10330015	\$0	\$1,380,000	\$0	\$1,380,000	\$0	\$0	\$0
AES - FY15 Stipend	10330016	\$0	\$20,000	\$0	\$20,000	\$0	\$0	\$0
AES - FY19 Stipend	10330019	\$0	\$2,011,443	\$0	\$2,011,443	\$0	\$0	\$0
Compliance Operations	10330021	. \$0	\$152,296	\$0	\$152,296	\$0	\$0	\$0
Compliance Salary - Designated	10330025	\$0	\$48,000	\$0	\$48,000	\$0	\$0	\$0
VP COS Operating	10330028	\$0	\$1,479,246	\$0	\$1,479,246	\$0	\$0	\$0
University Attorney	10330029	\$0	\$25,000	\$0	\$25,000	\$0	\$0	\$0
Rsch Enh - Marjorie Zielke	10337002	\$0	\$132,385	\$0	\$0	(\$132,385)	\$132,385	\$0
VP for Developmnt - Designated	11030001	\$0	\$608,470	\$0	\$608,470	\$0	\$0	\$0
Strength In Numbers	11030003	\$0	\$302,417	\$0	\$302,417	\$0	\$0	\$0
Student AMBAssadors	11030004	\$0	\$15,000	\$0	\$15,000	\$0	\$0	\$0
Commencement Expense	11030005	\$0	\$200,000	\$0	\$200,000	\$0	\$ 0	\$0
DGAC Operations - Designated	11030006	\$0	\$163,000	\$0	\$163,000	\$0	<u></u> \$0	\$0
VP For Development	11030007	\$0	\$3,721,234	\$0	\$3,721,234	\$0	\$0	\$0
Funding Development	11035004	\$2,230,000	\$2,200,000	\$0	(\$30,000)	\$0	\$0	\$0
Campus Enh - Alcorn	11039007	\$977	\$977	\$0	\$0	\$0	\$0	\$0
Davidson-Gundy Alumni Quasi	11039009	\$5,467	\$5,467	\$0	\$0	\$0	\$0	\$0
DGAC Revenue - External	11039010	\$125,000	\$125,000	\$0	\$0	\$0	\$0	\$0
UGTech Fee - Ops TCS	12031021	\$0	\$1,300,627	\$0	\$1,300,627	\$0	\$0	\$0
UGTech Fee - Ops OIR	12031026	\$0	\$10,762,657	\$0	\$10,762,657	\$0	\$0	\$0
OIT Student Business Services	12031036	\$0	\$1,134,338	\$0	\$1,134,338	\$0	\$0	\$0
OIT - Systems and Operations	12031037	\$ 0	\$4,534,508	\$0	\$4,534,508	\$0	\$0	\$0
UG Info Tech - Systems & Opera	12031038	\$0	\$871,401	\$0	\$871,401	\$0	\$0	\$0
Learn	12039006	\$633,982	\$655,582	. \$0	\$0	(\$21,600)	\$21,600	\$0
Internal Audit	13030002	\$0	\$73,330	\$0	\$73,330	\$0	\$0	\$0
Internal Audit Salaries	13030003	\$0	\$806,150	\$0	\$806,150	\$0	\$0	\$0
Vivar Op 2	14030001	\$0	\$223,022	\$0	\$223,022	\$0	\$0	\$0
Other Admin Support Salaries	14030017	\$0	\$209,588	\$0	\$209,588	\$0	\$0	\$0
Vice President for Research	14030018	\$0	\$901,534	\$0	\$901,534	\$0	. \$0	\$0
Sponsored Project/OPM Salaries	14030019	\$0	\$1,319,425	\$0	\$1,319,425	\$0	\$0	\$0
Venture Development Ctr Salary	14030020	\$0	\$150,858	\$0	\$150,858	\$0	\$0	\$0
Rsch Enh - VPR	14037002	\$0	\$814,377	\$0	\$814,377	\$0	\$0	\$0
ICR - Clean Room	14037005	\$0	\$300,000	\$0	\$300,000	\$0	\$0	\$0
ICR - Nanocharacter	14037006	\$0	\$200,000	\$0	\$200,000	\$0	\$0	\$0
ICR - NSERL Building	14037009	\$0	\$300,000	\$0	\$300,000	\$0	\$0	\$ Û
OTC Expenses	14037011	\$0	\$210,835	\$0	\$210,835	\$0	\$0	\$0

THE UNIVERSITY OF TEXAS AT DALLAS 2019-2020 BUDGET DESIGNATED FUNDS

TRANSFERS IN (OUT)

				TRANSFERS	IN (OUI)			
	•	ESTIMATED	BUDGETED	DEBT		EXCESS	BEGINNING	ENDING
DEPARTMENT	COST CENTER	INCOME	EXPENSES	SERVICE	OTHER	INCOME	BALANCE	BALANCE
Lab Safety - Operating	14037026	\$0	\$400,000	\$0	\$400,000	\$0	\$0	\$0
Research Support	14037029	\$0	\$200,000	\$0	\$200,000	\$0	\$0	\$0
Research Travel & Memberships	14037030	\$0	\$120,000	\$0	\$120,000	\$0	\$0	\$0
Lab Animal Res Ctr Salaries	14037032	\$10	\$715,351	\$0	\$715,351	\$0	\$0	\$0
Research Core Facilities Salar	14037033	\$0	\$711,889	\$0	\$711,889	\$0	\$0	\$0
Clean Room Doe	14039004	\$100,000	\$100,000	\$0	\$0	\$0	\$0	\$0
VDC - Operating	14039012	\$225,000	\$225,000	\$0	\$0	\$0	\$0	\$0
Licensing Revenue	14039013	\$3,000,000	\$3,000,000	\$0	\$0	\$0	\$0	\$0
Startup - Rypma	14530001	\$0	\$6,000	\$0	\$0	(\$6,000)	\$6,000	\$0
TRIP - Brainhealth Research	14538005	\$0	\$129,804	\$0	\$0	(\$129,804)	\$129,804	\$0
TRIP - Computational Neuroscie	14538017	\$0	\$217,401	\$0	\$0	(\$217,401)	\$217,401	\$0
Lecture Series	14539002	\$60,000	\$60,000	\$0	\$0	\$0	\$0	\$0
TAG - Think Ahead Group	14539003	\$12,000	\$12,000	\$0	\$0	\$0	\$0	\$0
Brain Performance Forum	14539005	\$23,000	\$23,000	\$0	\$0	\$0	\$0	\$0
CBH Miscellaneous Sales	14539006	\$8,000	\$8,000	\$0	\$0	\$0	\$0	\$0
Chair - The Meadow Foundation	14539008	\$25,048	\$36,478	\$0	\$0	(\$11,430)	\$11,430	\$0
Corporate Services	14539010	\$300,000	\$300,000	\$0	\$D	\$0	\$0	\$0
1725 ENHANCEMENT OF COGNITIVE	14539011	\$1,125,000	\$1,044,131	\$0	\$0	\$80,869	\$0	\$80,869
Chair - Bert Moore	14539014	\$24,661	\$10,000	\$0	\$0	\$14,661	\$0	\$14,661
Adult SMART Services	14539015	\$475,000	\$458,442	\$0	\$0	\$16,558	\$0	\$16,558
Youth Social Cognition Service	14539016	\$185,000	\$175,132	\$0	\$0	\$9,868	\$0	\$9,868
BPI Brain Phyiscals	14539017	\$150,000	\$159,350	\$0	\$0	(\$9,350)	\$9,350	\$0
Fellow - Dianne Cash Graduate	14539018	\$2,545	\$0	\$0	\$0	\$2,545	\$0	\$2,545
Teen Services	14539019	\$30,000	\$17,522	\$0	\$0	\$12,478	\$0	\$12,478
Adult Social Cognition Service	14539020	\$82,000	\$97,391	\$0	\$0	(\$15,391)	\$15,391	\$0
BPI Sales Pool	14539024	\$155,165	\$155,165	\$0	\$0	\$0	\$0	\$0
SPA - Designated	15030001	\$0	\$492,315	\$0	\$492,315	\$0	\$0	\$0
OSPA RS	15032001	\$3,000	\$3,000	\$0	\$0	\$0	\$0	\$0
VP Public Affairs Operating	16030001	\$0	\$337,561	\$0	\$337,561	\$0	\$0	\$0
- -	17030002	\$0	\$43,551	\$0	\$43,551	\$0	\$0	\$0
VP Diversity Comm Engagement	17030002	\$0	\$188,854	\$0	\$188,854	\$0	\$0	\$0
VP Diversity - Designated		\$0	\$31,187	\$0	\$31,187	\$0	\$0	\$0
Galerstein Gender Center	17030008	\$0 \$0	\$374,000	\$0	\$374,000	\$0	\$0	\$0
Scholar - UTD Diversity	17030009	\$0 \$0	\$371,639	\$0	\$371,639	\$0	\$0	\$0
VP Diversity Salary	17030012	\$0 \$0	\$50,193	\$0	\$50,193	\$0	\$0	\$0
Community Engagement Salary	17030013	\$0 \$0		\$0	\$4,116	\$0	\$0	\$0
Multicultural Ctr - Central	17030015		\$4,116	\$0 \$0	\$4,118	\$,0 \$0	\$0	\$0
Galerstein Gender Center Fund	17039007	\$2,307	\$2,307	\$0 \$0	\$0 \$0	\$0 \$0	. \$0	\$0
Multicultural Center Licensing	17039011	\$200	\$200	•	•	\$0	\$0	\$0
Fin Aid - UTD Promise	18030008	\$0	\$100,000	\$0	\$100,000	\$0 \$0	\$0	\$0
Fin Aid - EAG UG	18030011	\$0	\$18,293,969	\$0	\$18,293,969		\$0	\$0 \$0
Fin Aid - EAG GR	18030012	\$0	\$3,499,594	\$0	\$3,499,594	\$0	•	
18-19 Texas B-On-Time Loan	18030025	\$400,000	\$400,000	\$0	\$0	\$0	\$0	\$0
19-20 Texas B-On-Time Loan	18030026	\$50,000	\$50,000	\$0	\$0	\$0	\$0	\$0
A&E Main M&O - Operating	18031002	\$0	\$644,097	\$0	\$644,097	\$0	\$0	\$0
A&E Main Salaries - Operating	18031008	\$0	\$3,260,917	\$0	\$3,260,917	\$0	\$0	\$0
A&E Recruiting - Operating	18031009	\$0	\$732,200	\$0	\$732,200	\$0	\$0	\$0
FA Salaries - Operating	18031013	\$0	\$1,940,851	\$0	\$1,940,851	\$0	\$ 0	\$0

#ARR - Operating	DEPARTMENT	COST CENTER	ESTIMATED INCOME	BUDGETED EXPENSES	DEBT SERVICE	OTHER	EXCESS INCOME	BEGINNING BALANCE	ENDING BALANCE
RATH - Operating 18011015 50 \$178,425 50 \$178,425 50 \$18,000 50 \$18 \$0 \$18 \$0 \$18 \$0 \$18 \$0 \$18 \$0 \$18 \$0 \$250,000 \$0 \$250,000 \$0 \$250,000 \$0 \$250,000 \$0 \$0 \$0 \$0 \$0 \$0 \$0					···			***	
PA - Operating 10013016 50 \$16,000 50 \$20,000 50 \$20 \$00 \$					•				
Name Rectagge Operating 18031117 50 \$250,000 \$0 \$250,000 \$0 \$0 \$0 \$0 \$0 \$0 \$0			· ·						
Fart Magnet Shared - Operating 18031018 50 \$57,725 \$0 \$50 \$50 \$50 \$40			,				•	· ·	· ·
Application See 18032002 \$1,849,624 \$0			\$0		•		\$0	•	
ARE ADP Fee NAO - Operating 18032013 \$0 \$215,925 \$0 \$215,925 \$0			\$1,849,624		•		•	·	·
Fin Aid - EAG - CR RCS	A&E App Fee M&O - Operating	18032013		\$215,925	\$0		\$0	\$0	
Fin Aid - EAG - UB ECS	Fin Aid - EAG - GR ECS	18032018	\$0		\$0	\$49,146	\$0	\$0	\$0
Fin Aid - EMG - UG JSOM	Fin Aid - EAG - UG ECS	18032019	\$0		\$0		\$0	. \$0	\$0
Fin Aid - EMG - UN ATEC	Fin Aid - EAG - GR JSOM	18032020	\$0	\$353,897	\$0	\$353,897	\$0	\$0	\$0
Fin Aid - EAG - GR ATEC	Fin Aid - EAG - UG JSOM	18032021	\$0	\$703,534	\$0	\$703,534	\$0	\$0	\$0
Fin Aid - EAG - GR PA	Fin Aid - EAG - UG ATEC	18032022	\$0	\$129,094	\$0	\$129,094	\$0	\$0	\$0
Fin Aid - ERG - ERG NEAU	Fin Aid - EAG - GR ATEC	18032023	\$0	\$5,326	\$0	\$5,326	\$0	\$0	\$0
Fin Aid - EAG - EGR SPAU	Fin Aid - EAG - GR PA	18032024	\$0	\$6,014	\$0	\$6,014	\$0	\$0	\$0
Fin Aid - TPEG Resident 18039004 \$0 \$3,263,852 \$0 \$3,263,852 \$0 \$0 \$0 \$0 \$0 \$0 \$0 \$0 \$0 \$0 \$0 \$0 \$0	Fin Aid - EAG - GR SPAU	18032025	\$0	\$38,240	\$0		\$0	\$0	\$0
Fin Aid - TPEG Non Resident 18039005 \$0 \$1,332,617 \$0 \$1,332,617 \$0 \$0 \$0 \$0 \$0 \$0 \$0 \$0 \$0 \$0 \$0 \$0 \$0	A&E App Fee Salaries - Op	18032028	\$0	\$639,335	\$0	\$639,335	\$0	\$0	\$0
Financial Aid Administration 18039006 \$32,000 \$31,000 \$0 \$0 \$0 \$0 \$0 \$0 \$0 \$0 \$0 \$0 \$0 \$0	Fin Aid - TPEG Resident	18039004	\$0	\$3,263,852	\$0	\$3,263,852	\$0	\$0	\$0
Scholar - Mathew Sisters 18039007 \$1,331 \$1,331 \$1,331 \$0<	Fin Aid - TPEG Non Resident	18039005	\$0	\$1,332,617	\$0	\$1,332,617	\$0	\$0	\$0
Scholar - First Graduates Pund 18039008 \$1,331 \$1,331 \$0 \$0 \$0 \$0 \$0 Rec & Reg Electronic Diploma 18039009 \$2,500 \$2,500 \$0	Financial Aid Administration	18039006	\$32,000	\$32,000	\$0	\$0	\$0	\$0	\$0
Scholar - First Graduates Fund 18039008 \$1,331 \$1,331 \$0 \$0 \$0 \$0 \$0 Rec & Reg Electronic Diploma 18039019 \$2,500 \$2,500 \$0	Scholar - Mathew Sisters	18039007	\$1,331	\$1,331	\$0	\$0	\$0	\$0	\$0
VA Admin 18039010 \$10,000 \$10,000 \$	Scholar - First Graduates Fund	18039008	\$1,331	\$1,331	\$0	\$0	\$0	\$0	
Communications - Designated 19030001 \$0 \$79,678 \$0 \$79,678 \$0 \$0 \$0 \$0 \$0 \$0 \$0 \$0 \$0 \$0 \$0 \$0 \$0	Rec & Reg Electronic Diploma	18039009	\$2,500	\$2,500	\$0	\$0	\$0	\$0	\$0
Communications - Designated 19030001 \$0 \$79,678 \$0 \$79,678 \$0 \$0 \$0 \$0 \$0 \$0 \$0 \$0 \$0 \$0 \$0 \$0 \$0	VA Admin	18039010	\$10,000	\$10,000	\$0	\$0	\$0	\$0	\$0
University MAG Campaign 19030003 \$0 \$264,000 \$0 \$264,000 \$0 \$0 \$0 \$0 \$0 \$0 \$0 \$0 \$0 \$0 \$0 \$0	Communications - Designated	19030001	\$0	\$79,678	\$0	\$79,678		\$0	
University Marketing 19030004 \$0 \$45,000 \$0 \$45,000 \$0 \$0 \$0 \$0 \$0 \$0 \$0 \$0 \$0 \$0 \$0 \$0	_	19030002	\$0	\$100,000	\$0	\$100,000	\$0	\$0	
University Marketing 19030004 \$0 \$45,000 \$0 \$45,000 \$0 \$0 \$0 \$0 \$0 \$0 \$0 \$0 \$0 \$0 \$0 \$0	University MAG Campaign	19030003	\$0	\$264,000	\$0	\$264,000	\$0	\$0	\$0
Institutional Advertising 19030006 \$0 \$139,000 \$0 \$139,000 \$0 \$0 \$0 \$0 \$0 \$0 \$0 \$0 \$0 \$0 \$0 \$0	University Marketing	19030004	\$0		\$0				
Web Services - Designated 19030008 \$0 \$45,000 \$0 \$45,000 \$0 </td <td>Designated - Salaries</td> <td>19030005</td> <td>\$0</td> <td>\$53,000</td> <td>\$0</td> <td>\$53,000</td> <td>\$0</td> <td>\$0</td> <td>\$0</td>	Designated - Salaries	19030005	\$0	\$53,000	\$0	\$53,000	\$0	\$0	\$0
VP Communications 19030010 \$0 \$3,004,635 \$0 \$3,004,635 \$0 \$0 \$0 Issues in Science Technology 19039005 \$45,000 \$45,000 \$0 <td>Institutional Advertising</td> <td>19030006</td> <td>\$0</td> <td>\$139,000</td> <td>\$0</td> <td>\$139,000</td> <td>\$0</td> <td>\$0</td> <td>\$0</td>	Institutional Advertising	19030006	\$0	\$139,000	\$0	\$139,000	\$0	\$0	\$0
Issues in Science Technology 19039005 \$45,000 \$45,000 \$	Web Services - Designated	19030008	\$0	\$45,000	\$0	\$45,000	\$0	\$0	\$0
Academic Program Review 21030002 \$0 \$20,000 \$0 \$20,000 \$0 \$0 \$0 \$0 \$0 \$0 \$0 \$0 \$0 \$0 \$0 \$0	VP Communications	19030010	\$0	\$3,004,635	\$0	\$3,004,635	\$0	\$0	\$0
Provost - SACS 21030004 \$0 \$40,000 \$0 \$40,000 \$0	Issues in Science Technology	19039005	\$45,000	\$45,000	\$0	\$0	\$0	\$0	. \$0
Provost Designated - Travel 21030006 \$0 \$5,000,000 \$0 \$5,000,000 \$0	Academic Program Review	21030002	\$0	\$20,000	\$0	\$20,000	\$0	\$0	\$0
Provost Office M&O 21030016 \$0 \$100,000 \$0 \$100,000 \$0 \$0 \$0 \$0 Faculty Mentoring 21030019 \$0 \$15,000 \$0 \$15,000 \$0 <td< td=""><td>Provost - SACS</td><td>21030004</td><td>\$0</td><td>\$40,000</td><td>\$0</td><td>\$40,000</td><td>\$0</td><td>\$0</td><td>\$0</td></td<>	Provost - SACS	21030004	\$0	\$40,000	\$0	\$40,000	\$0	\$0	\$0
Faculty Mentoring 21030019 \$0 \$15,000 \$0 \$15,000 \$0 \$0 \$0 \$0 \$0 \$0 \$0 \$0 \$0 \$0 \$0 \$0	Provost Designated - Travel	21030006	\$0	\$5,000,000	\$0	\$5,000,000	\$0	\$0	\$0
Rsch Supp - Inga Musselman 21030027 \$0 \$72,978 \$0 \$0 \$72,978 \$0 Academic Affairs Reserve 21030041 \$0 \$971,917 \$0 \$971,917 \$0 \$0 \$0	Provost Office M&O	21030016	\$0	\$100,000	\$0	\$100,000	\$0	\$0	\$0
Academic Affairs Reserve 21030041 \$0 \$971,917 \$0 \$971,917 \$0 \$0	Faculty Mentoring	21030019	\$0	\$15,000	\$0	\$15,000	\$0	\$0	\$0
	Rsch Supp - Inga Musselman	21030027	\$0	\$72,978	\$0	\$0	(\$72,978)	\$72,978	\$0
Scholar - HI TECC Support 21030043 \$0 \$40,000 \$0 \$40,000 \$0 \$0 \$0	Academic Affairs Reserve	21030041	\$0	\$971,917	\$0	\$971,917	\$0	\$0	\$0
	Scholar - HI TECC Support	21030043	\$0	\$40,000	\$0	\$40,000	\$0	\$0	\$0
HIPAA Privacy 21030067 \$0 \$69,803 \$0 \$69,803 \$0 \$0	HIPAA Privacy	21030067	\$0	\$69,803	\$0	\$69,803	\$0	\$0	\$0
DT Provost Office Salaries 21030072 \$0 \$1,515,898 \$0 \$1,515,898 \$0 \$0	DT Provost Office Salaries	21030072	\$0	\$1,515,898	\$0	\$1,515,898	\$0	\$0	\$0
Provost Diversity Initiatives 21030073 \$0 \$53,084 \$0 \$53,084 \$0 \$0	Provost Diversity Initiatives	21030073	\$0	\$53,084	\$0	\$53,084	\$0	\$0	\$0
Teaching and Learning Center 21030077 \$0 \$525,409 \$0 \$525,409 \$0 \$0	Teaching and Learning Center	21030077	\$0	\$525,409	\$0	\$525,409	\$0	\$0	\$0
Green Fellows - Des 21030080 \$0 \$27,631 \$0 \$27,631 \$0 \$0	Green Fellows - Des	21030080	\$0	\$27,631	\$0	\$27,631	\$0	\$0	\$0
Learning Tech Operations 21030089 \$0 \$150,000 \$0 \$150,000 \$0 \$0	Learning Tech Operations	21030089	\$0	\$150,000	\$0	\$150,000	\$0	\$0	\$0
QEP - Orbit 21030091 \$0 \$155,700 \$0 \$155,700 \$0 \$0	QEP - Orbit	21030091	\$0	\$155,700	\$0	\$155,700	\$0	\$0	\$0

		ESTIMATED	BUDGETED	DEBT	. (55-7	EXCESS	BEGINNING	ENDING
DEPARTMENT	COST CENTER	INCOME	EXPENSES	SERVICE	OTHER	INCOME	BALANCE	BALANCE
Media Services	21031028	\$0	\$1,693,759	\$0	\$1,693,759	\$0	\$0	\$0
ExEd Fee - MS JAL	21034001	\$40,000	\$105,615	\$0	\$0	(\$65,615)	\$65,615	\$0
Advance Placement Inst	21039017	\$250,000	\$250,000	\$0	\$0	\$0	\$0	\$0
F Fellow - McDermott Prof #1	21039032	\$14,191	\$14,191	\$0	\$0	\$0	\$0	\$0
F Fellow - McDermott Prof #2	21039033	\$14,195	\$14,195	\$0	\$0	\$0	\$0	\$0
F Fellow - McDermott Prof #3	21039034	\$14,191	\$14,191	\$0	\$0	\$0	\$0	\$0
F Fellow - McDermott Prof #4	21039035	\$14,147	\$14,147	\$0	\$0	\$0	\$0	\$0
F Fellow - McDermott Prof #10	21039036	\$9,389	\$9,389	\$0	\$0	\$0	. \$0	\$0
Eugene McDermott Prof #11	21039042	\$11,150	\$11,150	\$0	\$0	\$0	\$0	\$0
Archer Prog Washington DC	21039045	\$625,000	\$625,000	\$0	\$0	\$0	\$0	\$0
Dean Of Undergrad Education	21230026	\$0	\$377,367	\$0	\$377,367	\$0	\$0	\$0
UGAdvFee - Central UG Advising	21231005	\$0	\$745,373	\$0	\$745,373	\$0	\$0	\$0
UGAdvFee - Hlth Prof Advising	21231006	· \$0	\$447,886	\$0	\$447,886	\$0	\$0	\$0
UGAdvFee - Legal Prof Advising	21231008	\$0	\$204,461	\$0	\$204,461	\$0	\$0	\$0
UGAdvFee - GEMS	21231006	\$0	\$1,218,255	\$0	\$1,218,255	\$0	\$0	\$0
UGAdvFee - Dean of UG Edu Oper	21231020	\$0	\$249,990	\$0	\$249,990	\$0	\$0	\$0
First Year Leader Program	21231021	\$0	\$10,000	\$0	\$10,000	\$0	\$0	\$0
UG Education Mentor Program	21231021	\$0	\$30,000	\$0	\$30,000	\$0	\$0	\$0
UG Success Scholars Program	21231023	\$0	\$30,000	\$0	\$30,000	\$0	\$0	\$0
Cultural Scholars Program	21231023	\$0	\$17,000	\$0	\$17,000	\$0	\$0	\$0
MCAT Review	21231024	\$11,500	\$9,000	\$0	\$0	\$2,500	\$0	\$2,500
ALEKS	21239007	\$100,000	\$100,000	\$0	\$0	\$0	\$0	\$0
	21239009	\$20,000	\$20,000	\$0	\$0	\$0	\$0	\$0
Learning Resources	21239009	\$5,035	\$5,035	\$0	\$0	\$0	\$0	\$0
Champagne Undergraduate Rsch	21239018	\$63,565	\$81,177	\$0	\$0	(\$17,612)	\$17,612	\$0
Graduation Help Desk	21330001	\$03,383	\$642,593	\$0	\$642,593	\$0	\$0	\$0
Eodiah - Designated	21330001	.\$0	\$145,099	\$0	\$145,099	\$0	\$0	\$0
Translation Center	21330004	\$0	\$80,000	\$0	\$80,000	\$0	\$0	\$0
Cuslai	21330008	\$0	\$2,000,000	\$0	\$2,000,000	\$0	\$0	\$0
Crow MAA - Operating		\$503,474	\$500,618	\$0	\$0	\$2,856	\$0	\$2,856
Other-EODIAH Fund Quasi-Endow	21339005	\$303,474 \$0	\$4,934,675	\$0	\$4,934,675	\$0	\$0	\$0
Library Acquisition - Central	21531002	\$0 \$0	\$2,973,814	\$0	\$2,973,814	\$0	\$0	\$0
Library Salaries	21531004	\$0	\$2,973,814	\$0	\$317,599	\$0	\$0	\$0
Library Des - Operating	21531005	\$25,000	\$25,000	\$0	\$0	\$0	\$0	\$0
Library Fine Lost Book	21532001	\$25,000	\$3,000	\$0	\$0	\$0	\$0	\$0
GFT - Mcdermott Friends	21535001	\$5,000	\$5,000 \$5,000	\$0	\$0	\$0	\$0	\$0
Special Collection - Operating	21539002		\$206,076	\$0	\$206,076	\$0	\$0	\$0
DT-Graduate Studies Operating	21630005	\$0 \$0	\$245,400	\$0	\$245,400	\$0	\$0	\$0
Dean GR Adv Fee - Grad Studies	21631003	•		\$0 \$0	\$90,000	\$0	\$0	\$0
CVL Outreach - Designated	21830003	\$0	\$90,000	\$0	\$90,000	(\$33,839)	\$33,839	\$0
Rsch Enh - Park D	21836001	\$0 \$0	\$33,839 \$99,793	\$0	, şç	(\$99,793)	\$99,793	\$0
Rsch Enh - Rugg M	21836003	,	, , ,	•	\$0	\$0	\$0	\$0
D Chair - ELL New - BBS	21839006	\$58,707	\$58,707	\$0 \$0	\$0 \$15,049	\$0	\$0	\$0
Ackerman Operations- Designate	21930005	\$0	\$15,049	·	\$15,049 \$160,000	\$0	\$0	\$0
Archer Housing	22030001	\$0	\$160,000	\$0		\$0	\$0	\$0
Honors Advisement	22030002	\$0	\$30,000	\$0 2 0	\$30,000	\$0 \$0	\$0 \$0	\$0
NMSP Operations	22030003	\$0	\$60,000	\$0	\$60,000	\$0 \$0	\$0	\$0
Phi Kappa Phi Operations - DT	22030005	\$0	\$20,000	\$0	\$20,000	នុប	ŞU	⊅ບ

				TRANSFERS	IN (CUI)			
		ESTIMATED	BUDGETED	DEBT		EXCESS	BEGINNING	ENDING
DEPARTMENT	COST CENTER	INCOME	EXPENSES	SERVICE	OTHER	INCOME	BALANCE	BALANCE
Honors Operations - Designated	22030006	\$0	\$994,382	\$0		\$0	\$0	\$0
CV Courses - Designated	22030007	\$0	\$330,000	\$0		\$0	\$0	\$0
Terry Scholarship Program - DT	22030008	\$0	\$167,222	\$0	\$167,222	\$0	\$0	\$0
National Merit FY15 Stipend	22030012	\$0	\$64,500	\$0	\$64,500	\$0	\$0	\$0
National Merit FY16 Stipend	22030013	\$0	\$983,800	. \$0	\$983,800	\$0	\$0	\$0
National Merit FY17 Stipend	22030014	\$0	\$1,541,900	\$0	\$1,541,900	\$0	\$0	\$0
National Merit FY18 Stpend	22030016	\$0	\$2,069,150	\$0	\$2,069,150	\$0	\$0	\$0
National Merit FY19 Stipend	22030018	\$0	\$1,202,045	\$0	\$1,202,045	\$0	\$0	\$0
Dean Honors Oper - Designated	22030019	\$0	\$191,953	\$0	\$191,953	\$0	\$0	\$0
Dean of Honors College	22039003	\$5,304	\$5,304	\$0	\$0	\$0	\$0	\$0
Debate Program Support	22130001	\$0	\$198,725	\$0	\$198,725	\$0	\$0	\$0
Scholar - Debate	22130002	\$0	\$87,130	\$0	\$87,130	\$0	\$0	. \$0
Debate Camp	22139002	\$300,000	\$75,000	\$0	\$0	\$225,000	. \$0	\$225,000
Theater and Dance	31030003	\$0	\$100,000	\$0	\$100,000	\$0	\$0	\$0
A&H Deans - Operating	31030007	\$0	\$248,000	\$0	\$248,000	\$0	\$0	\$0
A&H - TA	31030011	\$0	\$1,065,000	\$0	\$1,065,000	\$0	\$0	\$0
A&H - TA Summer	31030012	\$0	\$55,000	\$0	\$55,000	\$0	\$0	\$0
Center For Values	31030019	\$0	\$50,000	\$0	\$50,000	\$0	. \$0	\$0
A&H Program Staff Salaries	31030020	\$0	\$151,000	\$0	\$151,000	\$0	\$0	\$0
A&H FS - 3000	31030021	\$0	\$1,310,041	\$0	\$1,310,041	\$0	\$0	\$0
AH Visual Arts	31030712	\$0	\$20,000	\$0	\$20,000	\$0	\$0	\$0
UGAdvFee - A&H	31031001	\$0	\$217,538	\$0	\$217,538	\$0	\$0	\$0
Infra Fee - A&H	31031004	\$0	\$89,386	\$0	\$89,386	\$0	\$0	\$0
CV4 Sales Revenue	31039004	\$1,500	\$0	\$0	\$0	\$1,500	\$0	\$1,500
Reunion Journal	31039005	\$250	\$250	\$0	\$0	\$0	\$0	\$0
Raw Grad Student Symposium	31039007	\$1,200	\$1,100	\$0	\$0	\$100	\$0	\$100
CI - Community Class	31039806	\$75,000	\$75,000	\$0	\$0	\$0	\$0	\$0
A &P Curricular Account	31230005	\$0	\$63,000	\$0	\$63,000	\$0	\$0	\$0
A &P Season Budget	31230005	\$0	\$74,000	\$0	\$74,000	\$0	\$0	\$0
Arts and Perform Use Fee	31230008	\$1,500	\$1,500	\$0	\$0	\$0	\$0	\$0
Rsch Supp R Draper Fund	32039001	\$477	\$477	\$0	\$0	\$0	\$0	\$0
	32130004	\$0	\$1,235,192	\$0	\$1,235,192	\$0	\$0	\$0
NS&M Deans - Operating		\$0 \$0	\$229,455	\$0	\$229,455	\$0	\$0	\$0
DT SI Center Deans	32130024	\$0 \$0	\$125,000	\$0	\$125,000	. \$0	\$0	\$0
Infra Fee - NS&M	32131004	•		\$0	\$527,062	\$0	\$0	\$0
UGAdvFee - NS&M UG Support	32131005	\$0	\$527,062			\$0	\$0	\$0
NS&M Chemistry - Operating	32230003	\$0	\$150,000	\$0	\$150,000	\$0 \$0	\$0 _. \$0	\$0
NS&M - TA Chemistry	32230005	\$0	\$1,200,000	\$0	\$1,200,000	\$0 \$0	\$0 \$0	\$0
NS&M - TA Chemistry Summer	32230007	\$0	\$200,000	\$0	\$200,000	•	,	\$0 \$0
NS&M FS - Chem NTT	32230027	\$0	\$392,000	\$0	\$392,000	\$0	\$0	
Infrastructure - Chemistry	32231001	\$0	\$200,000	\$0	\$200,000	\$0	\$0	\$0 \$0
NS&M Geoscience - Operating	32330002	\$0	\$55,000	\$0	\$55,000	\$0	\$0	\$0
NS&M - TA Geoscience	32330004	\$0	\$280,000	\$0	\$280,000	\$0	\$0	\$0
NS&M - TA Geoscience Sum	32330006	\$0	\$70,000	\$0	\$70,000	\$0	\$0	\$0
Rsh Development DT Geo	32330010	\$0	\$50,000	\$0	\$50,000	\$0	\$0	\$0
DES NSM FS GEOSCI NTT	32330014	\$0	\$55,000	\$0	\$55,000	\$0	\$0	\$0
Infrastructure - Geoscience	32331001	\$0	\$100,000	\$0	\$100,000	\$0	\$0	\$0
FTrip Fee - Geoscience Accts	32332001	\$28,074	\$28,074	\$0	\$0	\$0	. \$0	\$0

		ESTIMATED	BUDGETED	DEBT		EXCESS	BEGINNING	ENDING
DEPARTMENT	COST CENTER	INCOME	EXPENSES	SERVICE	OTHER	INCOME	BALANCE	BALANCE
Geophysical Consortion Fund	32339005	\$304,212	\$177,794	\$0	\$0	\$126,418	\$0	\$126,418
NS&M Math - Operating	32430002	\$0	\$45,000	\$0	\$45,000	\$0	\$0	\$,0
NS&M - TA Math Science	32430004	\$0	\$1,539,000	\$0	\$1,539,000	\$0	\$0	\$0
NS&M - TA Math Sci Summer	32430006	\$0	\$450,000	\$0	\$450,000	\$0	\$0	\$0
DES NSM FS MATH NTT	32430026	\$0	\$220,000	\$0	\$220,000	\$0	\$0	\$0
Infra Fee - Math S	32431001	\$0	\$100,000	\$0	\$100,000	\$0	\$0	\$0
NS&M Biology - Operating	32530002	\$0	\$70,000	\$0	\$70,000	\$0	\$0	\$0
NS&M - TA Biology	32530004	\$0	\$855,000	\$0	\$855,000	\$0	\$0	\$0
NS&M - TA Biology Summer	32530006	\$0	\$200,000	\$0	\$200,000	\$0	\$0	\$0
NS&M FS - Biology NTT	32530021	\$0	\$121,000	\$0	\$121,000	\$0	\$0	\$0
Infra Fee - Biology	32531001	\$0	\$200,000	\$0	\$200,000	\$0	\$0	\$0
Rsch Enh - Draper R	32536003	\$0	\$175,800	\$0	\$0	(\$175,800)	\$175,800	\$0
Rsch Enh - Ru-Hung Wang	32536025	\$0	\$124,543	\$0	\$0	(\$124,543)	\$124,543	\$0
Rsch Enh - Nicole De Nisco	32536026	\$0	\$41,670	\$0	\$0	(\$41,670)	\$41,670	\$0
Nanotech Revenue 639452	32639002	\$0	\$53,424	\$0	\$0	(\$53,424)	\$53,424	\$0
NS&M Physics - Operating	32730004	\$0	\$95,000	\$0	\$95,000	\$0	\$0	\$0
NS&M - TA Physics	32730006	\$0	\$825,000	\$0	\$825,000	\$0	\$0	, \$0
NS&M - TA Physics Summer	32730009	\$0	\$165,000	\$0	\$165,000	\$0	\$0	\$0
Rsh Development DT Phys	32730016	\$0	\$50,000	\$0	\$50,000	\$0	\$0	\$0
DES NSM FS PHYSICS NTT	32730023	\$0	\$40,000	\$0	\$40,000	\$0	\$0	\$0
Infra Fee - Physics	32731002	\$0	\$125,000	\$0	\$125,000	\$0	\$0	\$0
NS&M Sci Ed - Operating	32830005	. \$0	\$26,900	\$0	\$26,900	\$0	\$0	\$0
NS&M - TA Science Education	32830007	\$0	\$70,000	\$0	\$70,000	\$0	\$0	\$0
NS&M - TA Science Ed Summer	32830009	\$0	\$50,000	\$0	\$50,000	\$0	\$0	\$0
DES NSM FS SCIED NTT	32830015	\$0	\$11,000	\$0	\$11,000	\$0	\$0	\$0
Infrastructure - NS&M Sci Ed	32831001	\$0	\$50,000	\$0	\$50,000	\$0	\$0	\$0
C-SER General Account	32839002	\$150,000	\$150,000	\$0	\$0	\$0	\$0	\$0
Hanson Center	32930001	\$0	\$157,314	\$0	\$157,314	\$0	\$0	\$0
EPPS Deans Office - Operating	33030015	\$0	\$68,861	\$0	\$68,861	\$0	\$0	\$0
Rsch Supp - EPPS ARC	33030026	\$0	\$15,000	\$0	\$15,000	\$0	\$0	\$0
EPPS PNM Student Enrichment	33030028	\$0	\$51,000	\$0	\$51,000	\$0	\$0	\$0
CJS Program Budget - DT	33030032	\$0	\$28,500	\$0	\$28,500	\$0	\$0	\$0
Economic Program Budget	33030033	\$0	\$30,500	\$0 -	\$30,500	\$0	\$0	\$0
Geography GIS Prg Budget - DT	33030034	\$0	\$16,250	\$0	\$16,250	\$0	\$0	\$0
Govt Pol Sci Prg Budget - DT	33030035	\$0	\$29,250	\$0	\$29,250	\$0	\$0	\$0
PPPE Program Act - Designated	33030036	\$0	\$26,750	\$0	\$26,750	\$0	\$0	\$0
PNM Program Account	33030037	\$0	\$20,000	\$0	\$20,000	\$0	\$0	\$0
EPPS - TA Stipend Crim	33030045	\$0	\$189,000	\$0	\$189,000	\$0	\$0	\$0
EPPS - TA Stipend Econ	33030046	\$0	\$270,000	\$0	\$270,000	\$0	\$0	\$0
EPPS - TA Stipend Gis	33030047	\$0	\$135,000	\$0	\$135,000	\$0	\$0	\$0
EPPS - TA Stipend Pol Sci	33030048	\$0	\$216,000	\$0	\$216,000	\$0	\$0	\$0
EPPS - TA Stipend PNM	33030049	\$0	\$108,000	\$0	\$108,000	\$0	\$0	\$0
EPPS - TA Stipend IPE PPPE	33030050	\$0	\$216,000	\$0	\$216,000	\$0	\$0	\$0
Development Fund	33030051	\$0	\$10,000	\$0	\$10,000	\$0	\$0	\$0
EPPS Graduate Program Admin Sa	33030058	\$0	\$157,560	\$0	\$157,560	\$0	. \$0	\$0
EPPS FS - T/TT	33030060	\$0	\$267,829	\$0	\$267,829	\$0	\$0	\$0
EPPS FS - NTT	33030061	\$0	\$653,595	\$0	\$653,595	\$0.	\$0	\$0

DEPARTMENT COST CENTER INCOME EXPENSES SERVICE OTHER INCOME BALANCE Academic Admin Appt - EPPS 33030073 \$0 \$167,129 \$0 \$167,129 \$0 <t< th=""><th>\$0 \$0 \$0 \$0</th></t<>	\$0 \$0 \$0 \$0
Academic Admin Appt - EPPS 33030073 \$0 \$167,129 \$0 \$167,129 \$0 \$0 \$0 \$0 \$0 \$0 \$0 \$0 \$0 \$0 \$0 \$0 \$0	\$0
Infra Fee - EPPS 33031006 \$0 \$291,485 \$0 \$291,485 \$0 \$0	
	\$0
UGAdvFee - EEPS 33031007 \$0 \$410,763 \$0 \$410,763 \$0 \$0	
IUPR - External Sales 33039014 \$100,000 \$100,000 \$0 \$0 \$0 \$0	\$0
Prof - Holmes Jr. Prof Qausi-U 33039017 \$2,430 \$2,430 \$0 \$0 \$0 \$0	\$0
Community Council of Greater D 33039019 \$100,000 \$100,000 \$0 \$0 \$0 \$0	\$0
Research Expenditure 34030001 \$0 \$1,500,000 \$0 \$1,500,000 \$0 \$0	\$0
JSOM Deans Office - Operating 34030008 \$0 \$1,940,777 \$0 \$1,940,777 \$0 \$0	\$0
JSOM - TA 34030011 \$0 \$3,375,000 \$0 \$3,375,000 \$0 \$0	\$0
JSOM - GSS TA 34030012 \$0. \$100,000 \$0 \$100,000 \$0 \$0	\$0
JSOM - TA Summer 34030013 \$0 \$750,000 \$0 \$750,000 \$0 \$0	\$0
JSOM Rsch Stanimir Markov 34030021 \$0 \$2,000 \$0 \$2,000 \$0 \$0	\$0
JSOM Rsch Ashiq Ali 34030022 \$0 \$10,000 \$0 \$10,000 \$0 \$0	\$0
JSOM Rsch Gil Sadka 34030023 \$0 \$12,000 \$0 \$12,000 \$0 \$0	\$0
JSOM Rsch Chris Linsteadt 34030024 \$0 \$1,000 \$0 \$1,000 \$0 \$0	\$0
JSOM Rsch Jieying Zhang 34030025 \$0 \$12,000 \$0 \$12,000 \$0 \$0	\$0
JSOM Rsch Indranil Bardhan 34030028 \$0 \$10,000 \$0 \$10,000 \$0 \$0	\$0
JSOM Rsch Jennifer Johnson 34030029 \$0 \$2,000 \$0 \$2,000 \$0 \$0	\$0
JSOM Rsch Naim Ozel 34030031 \$0 \$15,000 \$0 \$15,000 \$0 \$0	\$0
JSOM Rsch Maria Loumioti 34030032 \$0 \$18,000 \$0 \$18,000 \$0 \$0	\$0
JSOM Rsch Mary Beth Goodrich 34030033 \$0 \$2,000 \$0 \$2,000 \$0 \$0	\$0
JSOM Rsch Matt Polze 34030034 \$0 \$2,000 \$0 \$2,000 \$0 \$0	\$0
JSOM Rsch Ramachandran Nataraj 34030035 \$0 \$6,000 \$0 \$6,000 \$0 \$0	\$0
JSOM Rsch Rebecca Files 34030036 \$0 \$7,000 \$0 \$7,000 \$0 \$0	\$0
JSOM Rsch Richard Bowen 34030037 \$0 \$2,000 \$0 \$2,000 \$0 \$0	\$0
JSOM Rsch John Gamino 34030039 \$0 \$2,000 \$0 \$2,000 \$0 \$0	\$0
JSOM Rsch Steven Solcher 34030040 \$0 \$2,000 \$0 \$2,000 \$0 \$0	\$0
JSOM Rsch Suresh Radhakrishnan 34030041 \$0 \$10,000 \$0 \$10,000 \$0 \$0	\$0
JSOM Rsch Surva Janakiraman 34030042 \$0 \$4,000 \$0 \$4,000 \$0 \$0	\$0
JSOM Rsch Tiffany Bortz 34030043 \$0 \$2,000 \$0 \$2,000 \$0 \$0	\$0
JSOM Rsch Joseph Mauriello 34030044 \$0 \$2,000 \$0 \$2,000 \$0 \$0	\$0
JSOM Rsch Umit Gurun 34030045 \$0 \$17,000 \$0 \$17,000 \$0 \$0	\$0
JSOM Rsch Lale Guler 34030046 \$0 \$4,000 \$0 \$4,000 \$0 \$0	\$0
JSOM Rsch William Cready 34030047 \$0 \$10,000 \$0 \$10,000 \$0 \$0	\$0
JSOM Rsch Ying Huang 34030048 \$0 \$16,000 \$0 \$16,000 \$0 \$0	\$0
JSOM Rsch Yibin Zhou 34030049 \$0 \$8,000 \$0 \$8,000 \$0 \$0	\$0
JSOM Rsch Zhonglan Dai 34030050 \$0 \$6,000 \$0 \$6,000 \$0 \$0	. \$0
JSOM Rsch Alejandro Zentner 34030051 \$0 \$7,000 \$0 \$7,000 \$0 \$0	\$0
JSOM Rsch Amal El-Ashmawi 34030052 \$0 \$2,000 \$0 \$2,000 \$0 \$0	\$0
JSOM Rsch Jean-Marie Meier 34030053 \$0 \$15,000 \$0 \$15,000 \$0 \$0	\$0
JSOM Rsch Xiaoxiao Tang 34030054 \$0 \$7,000 \$0 \$7,000 \$0 \$0	\$0
JSOM Rsch David Cordell 34030055 \$0 \$5,000 \$0 \$5,000 \$0 \$0	\$0
JSOM Rsch Christian Vondrathan 34030056 \$0 \$15,000 \$0 \$15,000 \$0 \$0	\$0
JSOM Rach David Springate 34030057 \$0 \$3,000 \$0 \$3,000 \$0 \$0	\$0
JSOM Rsch Feng Zhao 34030058 \$0 \$8,000 \$0 \$0 \$0	\$0
JSOM Rsch Frank Anderson 34030059 \$0 \$2,000 \$0 \$2,000 \$0 \$0	\$0
JSOM Rsch George Decoursy 34030060 \$0 \$2,000 \$0 \$2,000 \$0 \$0	\$0

				TRANSFERS I	N (OUT)			
		ESTIMATED	BUDGETED	DEBT		EXCESS	BEGINNING	ENDING
DEPARTMENT	COST CENTER	INCOME	EXPENSES	SERVICE	OTHER	INCOME	BALANCE	BALANCE
JSOM Rsch Harold Zhang	34030061	\$0	\$9,000	\$0	\$9,000	\$0	\$0	\$0
JSOM Rsch James Richards	34030062	\$0	\$2,000	\$0	\$2,000	\$0	\$0	\$0
JSOM Rsch Vikram Nanda	34030063	\$0	\$10,000	\$0	\$10,000	\$0	\$0	\$0
JSOM Rsch Kelsey Wei	34030064	\$0	\$10,000	\$0	\$10,000	\$0	\$0	\$0
JSOM Rsch Michael Rebello	34030065	\$0	\$10,000	\$0	\$10,000	\$0	\$0	\$0
JSOM Rsch Simon Siegenthaler	34030066	\$0	\$15,000	\$0	\$15,000	\$0	\$0	\$0
JSOM Rsch Nina Baranchuk	34030067	\$0	\$4,000	\$0	\$4,000	\$0	\$0	\$0
JSOM Rsch Peter Lewin	34030068	\$0	\$2,500	\$0	\$2,500	\$0	\$0	\$0
JSOM Rsch Robert Kieschnick	34030069	\$0	\$8,000	\$0	\$8,000	\$0	\$0	\$0
JSOM Rsch Stanley Liebowitz	34030070	\$0	\$10,000	\$0	\$10,000	\$0	\$0	\$0
JSOM Rsch Ted Day	34030071	\$0	\$5,000	\$0	\$5,000	\$0	\$0	\$0
JSOM Rsch Valery Polkovnichenk	34030072	\$0	\$12,000	\$0	\$12,000	\$0	\$0	\$0
JSOM Rsch Yexiao Xu	34030073	\$0	\$7,000	\$0	\$7,000	\$0	\$0	\$0
JSOM Rsch Forney Fleming	34030074	\$0	\$1,000	\$0	\$1,000	\$0	\$0	\$0
JSOM Rsch Alain Bensoussan	34030075	\$0	\$10,000	\$0	\$10,000	\$0	\$0	\$0
JSOM Rsch Avanti Sethi	34030076	\$0	\$1,000	\$0	\$1,000	\$0	\$0	\$0
JSOM Rsch Yingjie Zhang	34030077	\$0	\$10,000	\$0	\$10,000	\$0	\$0	\$0
JSOM Rsch Atanu Lahiri	34030078	\$0	\$10,000	\$0	\$10,000	. \$0	\$0	\$0
JSOM Rsch Divakar Rajamani	34030079	\$0	\$2,000	\$0	\$2,000	\$0	\$0	\$0
JSOM RSCH Divakar kajamani JSOM Rsch Ganesh Janakiraman	34030075	\$0	\$7,000	\$0	\$7,000	\$0	\$0	\$0
JSOM Rsch Harpreet Singh	34030082	\$0	\$8,000	\$0	\$8,000	\$0	\$0	\$0
JSOM Rsch Shaojie Tang	34030083	\$0	\$10,000	\$0	\$10,000	\$0	\$0	\$0
JSOM Rsch Huseyin Cavusoglu	34030084	\$0	\$9,000	\$0	\$9,000	\$0	\$0	\$0
JSOM Rsch Vivek Arora	34030085	\$0	\$2,000	\$0	\$2,000	\$0	\$0	\$0
	34030085	\$0	\$4,000	\$0	\$4,000	\$0	\$0	\$0
JSOM Rsch John Wiorkowski	34030087	\$0	\$2,000	\$0	\$2,000	\$0	\$0	\$0
JSOM Rsch Judd Bradbury	34030087	\$0	\$12,000	\$0	\$12,000	\$0	\$0	\$0
JSOM Rsch Zhe Zhang	34030089	\$0	\$2,000	\$0	\$2,000	\$0	\$0	\$0
JSOM Rsch Kannan Ramanathan		\$0	\$10,000	\$0	\$10,000	\$0	\$0	\$0
JSOM Rsch Kathryn Stecke	34030090	\$0	\$2,000	\$0	\$2,000	\$0	\$0	\$0
JSOM Rsch Lou Thompson	34030091	\$0 \$0	\$2,000	\$0	\$2,000	\$0	\$0	\$0
JSOM Rsch Mark Thouin	34030092	\$0	\$9,000	\$0	\$9,000	\$0	\$0	\$0
JSOM Rsch Metin Cakanyildirim	34030093	\$0	\$2,000	\$0	\$2,000	\$0	\$0	\$0
JSOM Rsch Athena Alimirzaei	34030094	\$0 \$0	\$10,000	\$0	\$10,000	\$0	\$0	\$0
JSOM Rsch Milind Dawande	34030095	\$0	\$10,000	\$0	\$10,000	\$0	\$0	\$0
JSOM Rsch Ozalp Ozer	34030096	•		\$0	\$15,000	\$0	\$0	\$0
JSOM Rsch Radha Mookerjee	34030098	\$0	\$15,000 \$3,000	\$0	\$3,000	\$0	\$0	\$0
JSOM Rsch Shawn Alborz	34030099	\$0		\$0	\$7,000	\$0	\$0	\$0
JSOM Rsch Kutsal Dogan	34030100	\$0	\$7,000	\$0	\$10,000	\$0	\$0	\$0
JSOM Rsch Srinivasan Raghunath	34030101	\$0	\$10,000	·	\$7,000	\$0	\$0	\$0
JSOM Rsch Sumit Majumdar	34030102	\$0	\$7,000	\$0	\$10,000	\$0	\$0	\$0
JSOM Rsch Sumit Sarkar	34030103	\$0	\$10,000	\$0		\$0	\$0	\$0
JSOM Rsch Suresh Sethi	34030104	\$0	\$10,000	\$0	\$10,000	\$0	\$0	\$0
JSOM Rsch Syam Menon	34030105	\$0	\$7,000	\$0	\$7,000	•	\$0	\$0
JSOM Rsch Varghese Jacob	34030106	\$0	\$10,000	\$0	\$10,000	\$0 \$0	\$0 \$0	\$0 \$0
JSOM Rsch Vijay Mookerjee	34030107	\$0	\$10,000	\$0	\$10,000	\$0 \$0	\$0	\$0 \$0
JSOM Rsch Xianjun Geng	34030108	\$0	\$9,000	\$0	\$9,000	\$0 \$0	\$0 \$0	\$0 \$0
JSOM Rsch Young Ryu	34030109	\$0	\$10,000	\$0	\$10,000	ŞU	پ ن	ŞO

				TRANSFERS I	N (CUI)			
		ESTIMATED	BUDGETED	DEBT		EXCESS	BEGINNING	ENDING
DEPARTMENT	COST CENTER	INCOME	EXPENSES	SERVICE	OTHER	INCOME	BALANCE	BALANCE
JSOM Rsch Zhiqiang -Eric Zheng	34030110	\$0	\$9,000	\$0	\$9,000	\$0		\$0
JSOM Rsch Abhijit Biswas	34030111	\$0	\$2,000	\$0	\$2,000	\$0		\$0
JSOM Rsch Alexander Edsel	34030112	\$0	\$2,000	\$0	\$2,000	\$0		\$0
JSOM Rsch Parneet Pahwa	34030113	\$0	\$4,000	\$0	\$4,000	\$0		\$0
JSOM Rsch Ashutosh Prasad	34030114	\$0	\$6,000	\$0	\$6,000	\$0		\$0
JSOM Rsch Bps Murthi	34030115	\$0	\$6,000	\$0	\$6,000	\$0		\$0
JSOM Rsch Brian Ratchford	34030116	\$0	\$5,000	\$0	\$5,000	\$0		\$0
JSOM Rsch Ernan Haruvy	34030117	\$0	\$9,000	\$0	\$9,000	\$0		\$0
JSOM Rsch Fang Wu	34030118	\$0	\$5,000	\$0	\$5,000	\$0	\$0	\$0
JSOM Rsch Guido Tirone	34030119	\$0	\$6,000	\$0	\$6,000	\$0	\$0	\$0
JSOM Rsch Julie Hayworth	34030120	\$0	\$2,000	\$0	\$2,000	\$0	\$0	\$0
JSOM Rsch Nanda Kumar	34030121	. \$0	\$9,000	\$0	\$9,000	\$0	\$0	\$0
JSOM Rsch Norris Bruce	34030122	\$0	\$10,000	\$0	\$10,000	\$0	\$0	\$0
JSOM Rsch Ram Rao	34030123	\$0	\$10,000	\$0	\$10,000	\$0	\$0	. \$0
JSOM Rsch Upender Subramanian	34030124	\$0	\$8,000	\$0	\$8,000	\$0	\$0	\$0
JSOM Rsch Jerome Gafford	34030125	\$0	\$4,000	\$0	\$4,000	\$0	\$0	\$0
JSOM Rsch Charlie Hazzard	34030127	\$0	\$1,000	\$0	\$1,000	\$0	\$0	\$0
JSOM Rsch Cuili Quan	34030128	\$0	\$16,000	\$0	\$16,000	\$0	. \$0	\$0
JSOM Rsch David Ford	34030129	\$0	\$6,000	\$0	\$6,000	\$0	\$0	\$0
JSOM Rsch Diane Mcnulty	34030130	\$0	\$3,000	\$0	\$3,000	\$0	\$0	\$0
JSOM Rsch Eric Tsang	34030131	\$0	\$10,000	\$0	\$10,000	\$0		\$0
JSOM Rsch Hubert Zydorek	34030132	\$0	\$2,000	\$0	\$2,000	\$0		\$0
JSOM Rsch Habte Woldu	34030134	\$0	\$2,500	\$0	\$2,500	\$0		\$0
JSOM Rsch Jack Kimzey	34030135	\$0	\$2,000	\$0	\$2,000	\$0	·	\$0
JSOM Rsch Kathryn Lookadoo	34030139	\$0	\$1,500	\$0	\$1,500	\$0		\$0
JSOM Rsch Laurie Ziegler	34030139	\$0	\$2,500	\$0	\$2,500	\$0		\$0
JSOM Rsch Livia Markoczy	34030141	\$0	\$5,000	\$0	\$5,000	\$0	•	\$0
JSOM Rsch Maria Hasenhuttl	34030141	\$0 \$0	\$2,000	\$0	\$2,000	\$0		\$0
JSOM Rsch Marilyn Kaplan	34030143	\$0	\$4,000	\$0	\$4,000	\$0		\$0
		\$0	\$2,000	\$0 \$0	\$2,000	\$0		\$0
JSOM Rsch Mcclain Watson	34030145			\$0	\$10,000	\$0		\$0
JSOM Rsch Mike Peng	34030146	\$0	\$10,000		\$3,000	\$0		\$0
JSOM Rsch Britt Berrett	34030147	\$0	\$3,000	\$0				\$0
JSOM Rsch Orlando Richard	34030148	\$0	\$8,000	\$0	\$8,000	\$0		\$0 \$0
JSOM Rsch Toyah Miller	34030149	\$0	\$12,000	\$0	\$12,000	\$0		\$0 \$0
JSOM Rsch Rajiv Shah	34030150	\$0	\$1,000	\$0	\$1,000	. \$0		•
JSOM Rsch Richard Harrison	34030151	\$0	\$5,000	\$0	\$5,000	\$0		\$0
JSOM Rsch Victoria Mccrady	34030152	\$0	\$1,500	\$ O.	\$1,500	\$0		\$0
JSOM Rsch Sheen Levine	34030153	\$0	\$10,000	\$0	\$10,000	\$0		\$0
JSOM Rsch Seung-Hyun Lee	34030154	\$0	\$16,000	\$0	\$16,000	\$0		\$0
JSOM Rsch Tevfik Dalgic	34030155	\$0	\$2,000	\$0	\$2,000	\$0		\$0
JSOM Rsch David Ritchey	34030156	\$0	\$2,000	\$0	\$2,000	\$0		\$0
JSOM Rsch Zhiang John Lin	34030157	\$0	\$8,000	\$0	\$8,000	\$0		\$0
JSOM Rsch Alejandro Rivera	34030159	\$0	\$15,000	\$0	\$15,000	\$0		\$0
JSOM Rsch Ayfer Gurun	34030160	\$0	\$2,000	\$0	\$2,000	\$0		\$0
JSOM Rsch Steven Xiao	34030161	\$0	\$15,000	\$0	\$15,000	\$0	\$0	\$0
JSOM Rsch Han Xia	34030162	\$0	\$8,000	\$0	\$8,000	\$0	\$0	\$0
JSOM RschJuliann Chapman	34030164	\$0	\$2,000	\$0	\$2,000	\$0	\$0	\$0

				TRANSFERD I	u (001)	EXCESS	BEGINNING	ENDING
		ESTIMATED	BUDGETED	DEBT		INCOME	BALANCE	BALANCE
DEPARTMENT	COST CENTER	INCOME	EXPENSES	SERVICE	OTHER	INCOME \$0		\$0
JSOM Rsch Sanjay Jain	34030165	\$0	\$10,000	\$0	\$10,000	\$0	·	\$0
JSOM Rsch Hal Lindholm	34030166	\$0	\$8,000	\$0	\$8,000	\$0		\$0
JSOM Rsch Jiangqing Chen	34030167	\$0	\$9,000	\$0	\$9,000	\$0 \$0		\$0
JSOM Rsch Emily Choi	34030168	\$0	\$10,000	\$0	\$10,000			\$0
JSOM Rsch Ahmet Simsek	34030169	\$0	\$15,000	\$0	\$15,000	\$0		\$0
JSOM Rsch Sarah Moore	34030170	\$0	\$1,500	\$0	\$1,500	\$0	· ·	\$0
JSOM Rsch Larr Chasteen	34030171	\$0	\$2,500	\$0	\$2,500	\$0		·
Enternal Affairs	34030172	\$0	\$330,000	\$0	\$330,000	\$0		\$0
JSOM FS - T/TT	34030175	\$0	\$180,000	\$0	\$180,000	\$0		\$0
JSOM Rsch Jeff Weekley	34030176	\$0	\$6,000	\$0	\$6,000	\$0		\$0
JSOM Rsch Sora Jun	34030177	\$0	\$15,000	\$0	\$15,000	\$0		\$0
JSOM Rsch Bin Li	34030178	\$0	\$8,000	\$0	\$8,000	\$0		. \$0
JSOM Rsch Meng Li	34030179	\$0	\$8,000	\$0	\$8,000	\$0		\$0
JSOM Rsch Ningzhong Li	34030180	\$0	\$8,000	\$0	\$8,000	\$0		\$0
JSOM Rsch Yuan Zhang	34030181	\$0	\$10,000	\$0	\$10,000	\$0		\$0
JSOM Rsch Gary Bolton	34030182	\$0	\$10,000	\$0	\$10,000	\$0		\$0
JSOM Rsch Jun Li	34030183	\$0	\$8,000	\$0	\$8,000	\$0		\$0
JSOM Rsch Alessio Saretto	34030184	\$0	\$8,000	\$0	\$8,000	\$0		\$0
JSOM Rsch Randall Guttery	34030185	\$0	\$4,000	\$0	\$4,000	\$0		\$0
JSOM Rerch Robert Molina	34030186	\$0	\$2,000	\$0	\$2,000	\$0		\$0
JSOM Rerch Mehmet Ayvaci	34030187	\$0	\$8,000	\$0	\$8,000	\$0	\$0	\$0
JSOM Rerch Eleana Katok	34030188	\$0	\$10,000	\$0	\$10,000	\$0	\$0	\$0
JSOM Rsch Sonia Leach	34030189	\$0	\$2,000	\$0	\$2,000	\$0	\$0	\$0
JSOM Rsch Monica Brussolo	34030190	\$0	\$2,000	\$0	\$2,000	\$0	\$0	\$0
JSOM Rsch Howard Dover	34030191	\$0	\$5,000	\$0	\$5,000	\$0	\$0	\$0
JSOM Rerch Dmitri Kuksov	34030192	\$0	\$12,000	\$0	\$12,000	\$0	\$0	\$0
JSOM Rsch Ying Xie	34030193	\$0	\$10,000	\$0	\$10,000	\$0	\$0	\$0
JSOM Rsch Kristen Lawson	34030194	\$0	\$1,500	\$0	\$1,500	\$0	\$0	\$0
JSOM Rsch Ling Ge	34030195	\$0	\$3,000	\$0	\$3,000	\$0	\$0	\$0
JSOM Rsch Kathy Zolton	34030196	\$0	\$1,500	\$0	\$1,500	\$0	\$0	\$0
JSOM Rsch Robert Wright	34030197	\$0	\$1,500	\$0	\$1,500	\$0	\$0	\$0
JSOM Rsch Semiramis Amirpour	34030198	\$0	\$2,000	\$0	\$2,000	\$0	\$0	\$0
JSOM Rsch Shawn Carraher	34030199	\$0	\$3,000	\$0	\$3,000	\$0	\$0	\$0
JSOM Rsch - Dennis Park	34030200	\$0	\$4,000	\$0	\$4,000	\$0	\$0	\$0
JSOM Rsch Jun Xia	34030201	\$0	\$10,000	\$0	\$10,000	\$0	\$0	\$0
JSOM Rsch Junfeng Wu	34030202	\$0	\$15,000	\$0	\$15,000	\$0	\$0	\$0
JSOM Rsch Margaret Smallwood	34030202	\$0	\$1,500	\$0	\$1,500	\$0	\$0	\$0
JSOM Rsch Riki Takeuchi	34030203	\$0	\$15,000	\$0	\$15,000	\$0		\$0
JSOM RSCH RIKI TAKEUCHI JSOM Rsch Jeff Hicks	34030205	\$0	\$1,500	\$0	\$1,500	\$0	Y	\$0
	34030205	\$0	\$10,000	\$0	\$10,000	\$0	·	\$0
JSOM Rsch Dorothee Honhon		\$0	\$4,000	\$0	\$4,000	\$0		\$0
JSOM Rsch Dawn Owens	34030207	\$0	\$2,000	\$0	\$2,000	\$0	•	\$0
JSOM Rsch Ravi Narayan	34030208	\$0	\$10,000	. \$0	\$10,000	\$0		\$0
JSOM Rsch Kyle Hyndman	34030209	\$0 \$0	\$3,000	\$0 \$0	\$3,000	\$0	•	\$0
JSOM Rsch Ying (Amy) Quan	34030211	\$0 . \$0		\$0 \$0	\$2,000	\$0		\$0
JSOM Rsch Moran Bluestein	34030213	•	\$2,000	\$0 \$0	\$2,000	\$0	· ·	\$0
JSOM Rsch Liping Ma	34030214	\$0	\$2,000	\$0 \$0	\$10,000	\$0		\$0
JSOM Rsch Xiaofei Zhao	34030216	\$0	\$10,000	ŞU	\$10,000	30	Şu	Şo

				IRANSFERS I	H (001)			
		ESTIMATED	BUDGETED	DEBT		EXCESS	BEGINNING	ENDING
DEPARTMENT	COST CENTER	INCOME	EXPENSES	SERVICE	OTHER	INCOME	BALANCE	BALANCE
JSOM Rsch Stephen Peabody	34030219	\$0	\$4,000	\$0	\$4,000	\$0	\$0	\$0
JSOM Rsch Anyan Qi	34030221	\$0	\$10,000	\$0	\$10,000	\$0	\$0	\$0
JSOM Rsch Daniel Rajaratnam	34030222	\$0	\$3,000	\$0	\$3,000	\$0	\$0	\$0
JSOM Rsch Caroline Reichert	34030224	\$0	\$2,500	\$0	\$2,500	\$0	\$0	\$0
JSOM Rsch Edward Meda	34030225	\$0	\$2,000	\$0	\$2,000	\$0	\$0	\$0
JSOM Rsch Debra Richardson	34030226	\$0	\$3,100	\$0	\$3,100	\$0	\$0	\$0
JSOM Rsch William Heffley	34030227	\$0	\$6,000	\$0	\$6,000	\$0	\$0	\$0
JSOM Rsch Prithi Narasimham	34030228	\$0	\$1,500	\$0	\$1,500	\$0	\$0	\$0
JSOM Rsch Nassim Sohaee	34030229	\$0	\$2,000	\$0	\$2,000	\$0	\$0	\$0
JSOM Rsch Amit Mehra	34030230	\$0	\$15,000	\$0	\$15,000	\$0	\$0	\$0
Rsch Supp - Manzi J	34030231	\$0	\$2,000	\$0	\$2,000	\$0	\$0	\$0
JSOM Rsch Kashif Saeed	34030232	\$0	\$2,000	\$0	\$2,000	\$0	\$0	\$0
JSOM Rsch Khai Xiang Chiong	34030234	\$0	\$15,000	\$0	\$15,000	. \$0	\$0	\$0
JOSM Rsch Shouqiang Wang	34030235	\$0	\$15,000	\$0	\$15,000	\$0	\$0	\$0
JSOM Rsch Ching-Chung Kuo	34030236	\$0	\$5,000	\$0	\$5,000	\$0	\$0	\$0
JSOM Rsch Revasiddha Khanapure	34030237	\$0	\$2,000	\$0	\$2,000	\$0	\$0	\$0
JSOM Rsch Ravavir Bose	34030240	\$0	\$4,000	\$0	\$4,000	\$0	\$0	\$0
JSOM Rsch Jason Parker	34030241	\$0	\$4,000	\$0	\$4,000	\$0	\$0	\$0
JSOM Rsch Mohammad Naseri	34030242	\$0	\$2,000	\$0	\$2,000	\$0	\$0	\$0
JSOM Rsch David Parks	34030243	\$0	\$4,000	\$0	\$4,000	\$0	\$0	\$0
JSOM FS - Acad Term	34030244	\$0.	\$7,716,264	\$0	\$7,716,264	\$0	\$0	\$0
JSOM Dean Office Salary	34030245	\$0	\$484,701	\$0	\$484,701	\$0	\$0	\$0
JSOM Rsch Aysegul Bilhan	34030247	\$0	\$2,500	\$0	\$2,500	\$0	\$0	\$0
JSOM Rsch Ramesh Subramoniam	34030248	\$0	\$2,500	. \$0	\$2,500	\$0	\$0	\$0
JSOM Rsch Khatereh Ahadi	34030249	\$0	\$2,500	\$0	\$2,500	\$0	\$0	\$0 .
JSOM Rsch Negin Ahangar	34030250	\$0	\$2,500	\$0	\$2,500	\$0	\$0	\$0
JSOM Rsch Bin Hu	34030251	\$0	\$10,000	\$0	\$10,000	\$0	\$0	\$0
JSOM Rsch Andrew Frazelle	34030252	\$0	\$10,000	\$0	\$10,000	\$0	\$0	\$0
JSOM Rsch Shervin Tehrani	34030253	\$0	\$10,000	\$0	\$10,000	\$0	\$0	. \$0
JSOM Rsch Joonhwi Joo	34030254	\$0	\$10,000	\$0	\$10,000	\$0	\$0	\$0
JSOM Rsch James Scott	34030255	\$0	\$2,500	\$0	\$2,500	\$0	\$0	\$0
JSOM Rsch Naser Islam	34030256	\$0	\$2,500	\$0	\$2,500	\$0	\$0	. \$0
JSOM Rsch Sourav Chatterjee	34030257	\$0	\$2,500	\$ 0	\$2,500	\$0	\$0	\$0
Development	34030258	\$0	\$185,000	\$0	\$185,000	\$0	\$0	\$0
JSOM NTT	34030259	\$0	\$1,700,000	\$0	\$1,700,000	\$0	\$0	\$0
UGAdvFee - Management	34031002	\$0	\$1,433,923	\$0	\$1,433,923	\$0	\$0	\$0
Infra Fee - JSOM	34031006	\$0	\$1,090,789	\$0	\$1,090,789	\$0	\$0	\$0
Global MBA	34032002	\$1,500,000	\$860,000	\$0	\$0	\$640,000	\$0	\$640,000
FTrip Fee - Cohort MBA Trip	34032003	\$0	\$121,000	\$0	\$121,500	\$500	\$0	\$500
FTrip Fee - JSOM Poland	34032003	\$300,000	\$300,000	\$0	\$0	\$0	\$0	\$0
Chec Fee - Collin County	34032005	\$109,200	\$109,200	\$0	\$0	\$0	\$0	\$0
AIMCPA Fee - Ethics CPA Review	34034001	\$40,000	\$40,000	\$0	\$0	\$0	\$0	\$0
AIMNTU Fee - AIMPqmwith NTU	34034001	\$1,337,400	\$646,700	\$0	\$0	\$690,700	\$0	\$690,700
ExEd Fee - Hold Corporate	34034006	\$1,337,400	\$646,700	\$0	\$0	\$200,000	\$0	\$200,000
ExEd Fee - Hold Corporate ExEd Fee - Hold Degree		\$2,775,000	\$361,000	\$0 \$0	(\$3,156,250)	(\$742,250)	\$742,250	\$0
	34034007		\$200,000	\$0	(\$3,156,250)	\$0	\$742,230	\$0
ExEd Fee - Hold Coach	34034011	\$200,000		\$0	\$0 \$0	\$0	\$0	\$0 \$0
AIMCPA Fee - CPA Review Course	34034016	\$327,000	\$327,000	\$0	\$0	ŞU	ŞU	ŞU

TRANSFERS IN (OUT)

				TRANSFERS I	N (OBT)			
		ESTIMATED	BUDGETED	DEBT		EXCESS	BEGINNING	ENDING
DEPARTMENT	COST CENTER	INCOME	expenses	SERVICE	OTHER	INCOME	BALANCE	BALANCE
ExEd Fee - Hold Project Mgmt	34034018	\$100,000	\$0	\$0	\$0	\$100,000	\$0	\$100,000
ExEd Fee - Holding Med Mgmt	34034019	\$100,000	\$0	\$0	\$0	\$100,000	\$0	\$100,000
ExEd Fee - PMBA Program	34034020	\$20,250	\$60,300	\$0	\$40,050	\$0	\$0	\$0
ExEd Fee - LBOE Science Center	34034024	\$0	\$45,000	\$0	\$45,000	\$0	\$0	\$0
ExEd Fee - Supp Chn Ldrship Co	34034026	\$450	\$450	\$0	\$0	\$0	\$0	\$0
MS Finance - Cohort	34034027	\$864,400	\$330,000	\$0	\$0	\$534,400	\$0	\$534,400
ExEd Fee - Finance Activities	34034030	\$0	\$11,000	\$0	\$12,000	\$1,000	\$0	\$1,000
ExEd Fees-Accounting Activity	34034038	\$0	\$12,000	\$0	\$12,000	\$0	\$0	\$0
AIMFERM Fee - Fin Eng Risk Mgt	34034041	\$490,000	\$434,988	\$0	\$0	\$55,012	\$0	\$55,012
Healthcare Management Programs	34034042	\$0	\$12,000	\$0	\$12,000	\$0	\$0	\$0
Bus Analytics Area Expenses	34034043	\$0	\$7,750	\$0	\$7,750	\$0	\$0:	\$0
Student Research Scholarship	34034048	\$0	\$50,000	\$0	\$50,000	\$0	\$0	\$0
Student Research Travel	34034049	\$0	\$50,000	\$0	\$50,000	\$0	\$0	\$0
GFT - Real Estate	34035002	\$3,000	\$2,000	\$0	\$0	\$1,000	\$0	\$1,000
Scholar - Deans Excel Scholars	34039014	\$0	\$1,800,000	\$0	\$1,800,000	\$0	\$0	\$0
SEM Program	34039018	\$443,912	\$268,051	\$0	\$0	\$175,861	\$0	\$175,861
JSOM External Affairs	34039025	\$0	\$150,000	\$0	\$150,000	\$0	\$0	\$0
GMAT Prep Course	34039027	\$160,000	\$108,050	\$0	(\$40,050)	\$11,900	\$0	\$11,900
SAP Certification	34039028	\$35,000	\$35,000	\$0	\$0	\$0	\$0	\$0
BASSI4MS Conference	34039029	\$32,485	\$30,715	\$0	\$0	\$1,770	\$0	\$1,770
JSOM Support	34039033	\$0	\$150,000	\$0	\$150,000	\$0	\$0	\$0
Health Care Lean Six Sigma	34039173	\$15,000	\$3,000	\$0	(\$12,000)	\$0	\$0	\$0
Management Honors Program	34039188	\$0	\$115,000	\$0	\$115,000	, \$ 0	\$0	\$0
Undergraduate Dean Funding	34039189	\$0	\$15,000	\$0	\$15,000	\$0	, \$D	\$0
Graduate Dean Funding	34039190	\$0	\$25,000	\$0	\$25,000	\$0	\$0	\$0
IT Area Expenditures	34039191	\$0	\$35,000	\$0	\$35,000	\$0	\$0	\$0
CPIM Prep Course	34039193	\$17,000	\$17,000	\$0	\$0	\$0	\$0	\$0
Graduate Marketing Activity	34039194	\$0	\$16,500	\$0	\$16,500	\$0	\$0	\$0
Career Connection	34039216	\$0	\$90,000	\$0	\$90,000	\$0	\$0	\$0
Marketing Competitions	34039217	\$5,000	\$5,300	\$0	\$5,000	\$4,700	\$0	\$4,700
Recruiting Expenditures	34039219	\$0	\$100,000	\$0	\$100,000	\$0	\$0	\$0
Davidson Mgmt Honors Program	34039220	\$179,488	\$179,488	\$0	\$0	. \$0	\$0	. \$0
Naveen Jindal Student Support	34039221	\$401,082	\$401,082	\$0	\$0	\$0	\$0	\$0
Naveen Jindal Scholars Program	34039222	\$162,382	\$162,382	\$0	\$0	\$0	\$0	\$0
Sales Operations	34039244	\$12,000	\$212,000	\$0	\$200,000	\$0	\$0	\$0
UG Marketing Activity	34039247	\$0	\$14,500	\$0	\$14,500	\$0	\$0	\$0
CMA Review Course	34039250	\$29,600	\$16,000	\$0	\$0	\$13,600	\$0	\$13,600
Scholar Q - Steven W Lyle	34039250	\$700	\$700	\$0	\$0	\$0	\$0	\$0
Scholar - CITM Academic Excell	34039253	\$1,332	\$1,332	\$0	\$0	\$0	\$0	\$0
	34039254	\$2,786	\$2,786	\$0	\$0	\$0	\$0	\$0
Sales Enable Soc Opp Fund JSOM Development	34039255	\$0	\$50,000	\$0	\$50,000	\$0	\$0	\$0
-	34039257	\$1,159	\$1,159	\$0	\$0	\$0	\$0	\$0
Scholar - Ray Hemmig Leader	34039257	\$2,226	\$2,226	\$0	\$0	\$0	\$0	\$0
Mike Brodie Family Prof (Q-U)	34039258	\$25,243	\$25,243	\$0	\$0	\$0	\$0	\$0
Chair - Lars Magnus Ericsson Q		\$70,105	\$70,105	\$0	\$0	\$0	\$0	\$0
Rsch Supp - Jindal Faculty	34039351	\$1,847	\$1,847	\$0	\$0	\$0	\$0	\$0
Scholar - Moore Leadership	34039352			\$0	\$0	\$3,381	\$0	\$3,381
Quickbooks Certification	34039355	\$20,000	\$16,619	\$0	ąυ	\$3,361	30	43,301

		ECTIMATED F		TRANSFERS I.	N (001)	EXCESS BEGINNING		ING ENDING	
		ESTIMATED	BUDGETED	DEBT					
DEPARTMENT	COST CENTER	INCOME	EXPENSES	SERVICE	OTHER	INCOME	BALANCE	BALANCE	
Opp Fund Info Tech and Mgmt	34039357	\$2,106	\$2,106	\$0	\$0	\$0	\$0	\$0	
Opp Fund EMBA 195	34039358	\$826	\$826	\$0	\$0	\$0	\$0	\$0	
Opp Fund - Graves Foundation	34039359	\$1,207	\$1,207	\$0	\$0	\$0	\$0	\$0	
Scholar/Fellow - Peter Buffet	34039360	\$1,286	\$1,286	\$0	\$0	\$0	\$0	\$0	
Scholar - Angelica Barriga (Q)	34039368	\$1,340	\$1,340	\$0	\$0	\$0	\$0	\$0	
JSOM Fund for Excellence	34039369	\$248,832	\$248,832	\$0	\$0	\$0	\$0	\$0	
Steven Penson Leadership Schol	34039371	\$1,734	\$1,734	\$0	\$0	\$0	\$0	\$0	
ITS Academy	34039372	\$12,000	\$12,000	\$0	\$12,000	\$12,000	\$0	\$12,000	
Fellow Lars Magnus Ericsson Q	34039373	\$1,511	\$1,511	\$0	\$0	\$0	\$0	\$0	
Scholar - Lars Mag Ericsson Q	34039374	\$800	\$800	\$0	\$0	\$0	\$0	\$0	
D Prof Constantine Konstans Q	34039375	\$956	\$956	\$0	\$0	\$0	\$0	\$0	
Center for Internal Auditing Q	34039380	\$1,708	\$1,708	\$0	\$0	\$0	\$0	\$0	
D Prof - Joseph Picken Quasi-U	34039381	\$2,451	\$2,451	\$0	\$0	\$0	\$0	\$0	
Capital One Opp IIE Quasi	34039383	\$1,855	\$1,855	\$0	\$0	\$0	\$0	\$0	
Scholar - Ebby Halliday Quasi	34039384	\$952	\$952	\$0	\$0	\$0	\$0	\$0	
Enterprise Holdings Opp Quasi	34039385	\$1,104	\$1,104	\$0	\$0	\$0	\$0	\$0	
Rsch - Jindal School Fnd Fin	34039386	\$20,810	\$20,810	. \$0	\$0	\$0	. \$0	\$0	
Rsch - Jindal School Fnd Acct	34039387	\$32,412	\$32,412	\$0	\$0	\$0	\$0	\$0	
Rsch - Jindal Schl Fnd Op Mgmt	34039388	\$46,489	\$46,489	\$0	\$0	\$0	\$0	\$0	
Conference Fee - Research Trip	34039389	\$0	\$0	\$0	(\$20,000)	(\$20,000)	\$20,000	\$0	
Ins Council of Tx Edu Fnd Opp	34039391	\$449	\$449	\$0	\$0	. \$0	\$0	\$0	
Scholar - State Farm Qausi	34039395	\$1,122	\$1,122	\$0	\$0	\$0	\$0	\$0	
Cntr for Professional Sales Op	34039396	\$1,889	\$1,889	\$0	\$0	\$0	\$0	\$0	
Scholar - T W Conner Leadershp	34051030	\$2,464	\$2,464	\$0	\$0	\$0	. \$0	\$0	
ExEd Fee - Corporate Progs	34134001	\$585,089	\$585,089	\$0	\$0	\$0	\$0	\$0	
ExEd Fee - Executive Mba	34134002	\$1,495,842	\$1,075,136	\$0	\$0	\$420,706	\$0	\$420,706	
Org Behavior Coaching/Consult	34134004	\$1,776,478	\$1,657,936	\$0	\$0	\$118,542	· \$0	\$118,542	
ExEd Fee - Dean Education	34134009	\$1,535,039	\$1,466,789	\$0	(\$68,250)	\$0	\$0	\$0	
Project Management Fee	34134010	\$1,050,854	\$919,297	\$0	\$0	\$131,557	\$0	\$131,557	
GLEMBA Fee	34134013	\$601,338	\$577,990	\$0	\$0	\$23,348	\$0	\$23,348	
Alliance Physician Leadership	34134015	\$817,705	\$735,831	\$0	\$0	\$81,874	\$0	\$81,874	
Healthcare Leadership & Mgmt	34134019	\$414,722	\$414,722	\$0	\$0	\$0	. \$0	\$0	
ExEd Fee - Leadership Center	34134020	\$600,000	\$240,000	\$0	\$0	\$360,000	\$0	\$360,000	
DOD Thurgood Assignment	34139002	\$100,000	\$100,000	\$0	\$0	\$0	\$0	\$0	
ExEd Fee - Product Lifecycle	34234007	\$200,000	\$120,000	\$0	\$0	\$80,000	\$0	\$80,000	
Center - Finstrat Innov	34239001	\$10,000	\$9,000	\$0	\$0	\$1,000	\$0	\$1,000	
Intell Supply NTW Center	34239003	\$150,000	\$100,000	\$0	\$0	\$50,000	\$0	\$50,000	
Center Intl Accounting Dev	34239005	\$0	\$80,000	\$0	\$80,000	\$0	\$0	\$0	
Adv Intl Program Oil Gas	34239005	\$120,000	\$40,000	\$0	(\$80,000)	\$0	\$0	\$0	
Corporate Governance	34239007	\$85,000	\$62,531	\$0	\$0	\$22,469	\$0	\$22,469	
Risk Management	34239007	\$83,000	\$62,692	\$0	\$0	(\$62,692)	\$62,692	\$0	
_		\$10,000	\$10,000	\$0	\$0	\$0	\$0	\$0	
Asia Pacific Journal	34239009			\$0	\$0	(\$140,000)	\$140,000	\$0	
Innovation	34337001	\$0	\$140,000	\$0 \$0	\$0 \$0	(\$140,000)	\$140,000	\$0	
Wyly Fam Opp Fnd in IIE (Q-U)	34339004	\$2,319	\$2,319	•	·	\$0 \$0	\$0	\$0	
Instructional Faculty Salary	35030009	\$0	\$478,009	\$0	\$478,009	\$0 \$0	\$0	\$0	
BBS - Operating	35030010	\$0	\$389,315	\$0	\$389,315	·	\$0 \$0	\$0	
BBS - TA	35030014	\$0	\$1,606,500	\$0	\$1,606,500	\$0	\$0	\$0	

				TRANSFERS I	N (0017			
		ESTIMATED	BUDGETED	DEBT		EXCESS	BEGINNING	ENDING
DEPARTMENT	COST CENTER	INCOME	expenses	SERVICE	OTHER	INCOME	BALANCE	BALANCE
BBS Student Scholarships	35030015	\$0	\$20,000	\$0	\$20,000	\$0	\$0	\$0
BBS - TA Summer	35030016	\$0	\$535,500	\$0	\$535,500	\$0	\$0	\$0
CCF - Operating	35030026	\$0	\$215,238	\$0	\$215,238	\$0	\$0	\$0
Neuroscience UG Discretionary	35030031	\$0	\$1,000	\$0	\$1,000	\$0	\$0	\$0
Psychological Science MS Discr	35030032	\$0	\$5,000	\$0	\$5,000	\$0	\$0	\$0
Psychological Sci PhD Discr	35030033	\$0	\$12,500	\$0	\$12,500	\$0	\$0	. \$0
Cognition/Nsc PhD Discr	35030034	\$0	\$15,000	\$0	\$15,000	\$0	. \$0	\$0
HDCD MS Discretionary	35030035	\$0	\$2,500	\$0	\$2,500	\$0	\$0	\$0
Psychology UG Discretionary	35030036	\$0	\$1,000	\$0	\$1,000	\$0	\$0	\$0
ACN Discretionary	35030037	\$0	\$1,500	\$0	\$1,500	\$0	\$0	\$0
PR - Orlowski	35030038	\$0	\$5,000	\$0	\$5,000	\$0	\$0	\$0
Development Dir Discretionary	35030039	\$0	\$6,200	\$0	\$6,200	\$0	\$0	\$0
BBS FS - NTT	35030040	\$0	\$1,717,380	\$0	\$1,717,380	\$0	\$0	\$0
BBS Staff Salary	35030041	\$0	\$1,014,642	\$0	\$1,014,642	\$0	\$0	\$0
BBS FS - Administrative	35030042	\$0	\$84,000	\$0	\$84,000	\$0	\$0	\$0
Cog/NSC Program Operating	35030053	\$0	\$30,000	\$0	\$30,000	\$0	\$0	\$0
Psych Sci - Operating	35030068	\$0	\$26,000	\$0	\$26,000	\$0	\$0	\$0
Comm Sciences - Operating	35030069	\$0	\$31,000	\$0	\$31,000	\$0	\$0	\$0
AUD - Operating	35030070	\$0	\$26,000	\$0	\$26,000	\$0	\$0	\$0
BBS FS - Summer Instruction	35030074	\$0	\$600,000	\$0	\$600,000	\$0	\$0	\$0
BBS Recruitment	35030075	\$0	\$15,000	\$0	\$15,000	\$0	\$0	\$0
BBS - CN Sci Program Support	35030076	\$0	\$10,000	\$0	\$10,000	\$0	\$0	\$0
BBS Colloquium	35030077	\$0	\$15,000	\$0	\$15,000	\$0	\$0	\$0
Neuroscience Lecture Series	35030080	\$0	\$15,000	\$0	\$15,000	\$0	\$0	\$0
Research Support-Sasson	35030081	\$0	\$7,500	\$0	\$7,500	\$0	\$0	\$0
Research Support - Pinkham	35030082	\$0	\$10,000	\$0	\$10,000	\$0	\$0	\$0
Infra Fee - BBS	35031011	\$0	\$483,469	\$0	\$483,469	\$0	\$0	\$0
UGAdvFee - BBS	35031013	\$0	\$427,544	\$0	\$427,544	\$0	\$0	\$0
UGAdvFee - BBS Operating	35031017	\$0	\$30,000	\$0	\$30,000	\$0	\$0	\$0
Rsch Enh - Underwood M	35036016	\$0	\$6,925	\$0	\$0	(\$6,925)	\$6,925	\$0
Hart UTSW Clinical Income	35039011	\$50,000	\$50,000	\$0	\$0	\$0	\$0	\$0
CCF External Sales	35039012	\$4,000	\$4,000	\$0	\$0	\$0	\$0	\$0
D Chair - In Neuroscience	35039013	\$52,514	\$38,997	\$0	\$0	\$13,517	\$0	\$13,517
Callier Benefits - Designated	35730003	\$0	\$700,000	\$0	\$700,000	\$0	\$0	\$0
Callier Library Fine	35732001	\$300	\$300	\$0	\$0	\$0	\$0	\$0
Preverbal Program	35739003	\$40,000	\$31,920	\$0	\$0	\$8,080	\$0	\$8,080
Group Activity Fee	35739005	\$7,500	\$3,000	\$0	\$0	\$4,500	\$0	\$4,500
Callier UTSW Parking	35739007	\$7,300	\$4,000	\$0	\$0	\$3,300	\$0	\$3,300
COMD Practicum	35739010	\$1,000	\$1,000	\$0	\$0	\$0	\$0	\$0
Callier Azusa Scale	35739014	\$2,400	\$1,000	\$0	\$0	\$1,400	\$0	\$1,400
Student liability insurance	35739018	\$4,515	\$4,515	\$0	\$0	\$0	\$0	\$0
Acad Bridge Program - DT	36030002	\$0	\$320,132	\$0	\$320,132	\$0	\$0	\$0
IS Deans Office - Operating	36030004	\$0	\$214,583	\$0	\$214,583	\$0	\$0	\$0
IS Teach Ed - Operating	36030005	\$0	\$20,000	\$0	\$20,000	\$0	\$0	\$0
Scholar - ABP Leadrshp Housing	36030013	\$0	\$700,000	\$0	\$700,000	\$0	\$0	\$0
IS Teach Ed Fac Salary - NTT	36030015	\$0	\$435,000	\$0	\$435,000	\$0	\$0	\$0
IS FS - NTT	36030016	\$0	\$412,195	\$0	\$412,195	\$0	\$0	\$0
		, -	. ,	•		•		

				I CAMBRAI	IN (CBI)			
		ESTIMATED	BUDGETED	DEBT		EXCESS	BEGINNING	ENDING
DEPARTMENT	COST CENTER	INCOME	EXPENSES	SERVICE	OTHER	INCOME	BALANCE	BALANCE
Infra Fee - GS	36031005	\$0	\$30,000	\$0	\$30,000	\$0	\$0	\$0
UGAdvFee - GS	36031006	\$0	\$281,460	\$0	\$281,460	\$0	\$0	\$0
Student Teaching Fee	36032001	\$20,000	\$20,000	\$0	\$0	\$0	\$0	\$0
Physical Instructure Fee	36032003	\$6,000	\$6,000	\$0	\$0	\$0	\$0	\$0
SGS Distance Education Fee	36032005	\$60,000	\$60,000	\$0	\$0	\$0	\$0	\$0
ECS - Deans - Operating	37030004	\$0	\$357,167	\$0	\$357,167	\$0	\$0	\$0
ECS - TA	37030005	\$0	\$5,022,815	\$0	\$5,022,815	\$0	\$0	\$0
ECS Associate Dean Rsh - Oper	37030019	\$0	\$10,000	\$0	\$10,000	\$0	\$0	\$0
ECS Dean Off Adm Sal 37022002	37030020	\$0	\$1,327,939	\$0	\$1,327,939	\$0	\$0	\$0
ECS FS - Summer 37022001	37030021	\$0	\$1,500,725	\$0	\$1,500,725	\$0	\$0	\$0
Assessment 37022004	37030022	\$0	\$87,394	\$0	\$87,394	\$0	\$0	\$0
ECS Dean Off Salary 37022005	37030023	\$0	\$1,853,212	\$0	\$1,853,212	\$0	\$0	\$0
ECS GR Advising	37030028	. \$0	\$35,000	\$0	\$35,000	\$0	\$0	\$0
Distinguished Lecture Series	37030030	\$0	\$35,000	\$0	\$35,000	\$0	\$0	\$0
ECS School Events	37030031	\$0	\$65,000	\$0	\$65,000	\$0	\$0	\$0
ECS School Communications	37030032	\$0	\$40,000	\$0	\$40,000	\$0	\$0	\$0
ECS School Dev Initiative	37030033	\$0	\$60,500	\$0	\$60,500	\$0	\$0	\$0
Infra Fee - ECS DOE	37031006	\$0	\$50,000	\$0	\$50,000	\$0	\$0	\$0
Infrastructure - ECS Tech	37031008	\$0	\$862,291	\$0	\$862,291	\$0	\$0	\$0
Infrastructure - CS ECS Tech	37031012	\$0	\$630,530	\$0	\$630,530	\$0	\$0	\$0
EIPP Fee - Indust Practice Pgm	37034002	\$11,400	\$17,700	\$0	\$0	(\$6,300)	\$6,300	\$0
Chair - Bioengineering Fund	37039012	\$155,381	\$155,381	\$0	\$0	\$0	\$0	\$0
ECS UTDesign	37039014	\$409,462	\$409,462	\$0	\$0	\$0	\$0	\$0
E-Plan Service	37039016	\$800,000	\$800,000	\$0	\$0	\$0	\$0	\$0
D Chair - In Engineering	37039021	\$52,514	\$52,514	\$0	\$0	\$0	\$0	\$0
Chair - Jonsson School 1	37039022	\$26,257	\$26,257	\$0	\$0	\$0	\$0	\$0
Chair - Jonsson School 2	37039023	\$26,257	\$32,857	\$0	\$0	(\$6,600)	\$6,600	\$0
D Prof - Engineering	37039024	\$19,316	\$19,316	\$0	\$0	\$0	\$0	\$0
D Prof - Jonsson School 1	37039025	\$13,129	\$13,129	\$0	\$0	\$0	\$0	\$0
D Prof - Jonsson School 2	37039026	\$13,129	\$13,129	\$0	\$0	\$0	\$0	\$0
ECS MSE Adm Staff Sal 37122003	37130005	\$0	\$23,230	\$0	\$23,230	\$0	\$0	\$0
MSE Graduate Advising	37131003	\$0	\$46,920	\$0	\$46,920	\$0	\$0	\$0
Advanced Polymer Research Lab	37139007	\$40,000	\$42,691	\$0	\$0	(\$2,691)	\$2,691	\$0
XPS External Sales - Walker	37139011	\$1,000	\$1,500	\$0	\$0	(\$500)	\$500	\$0
Corporate Affiliate Pgm -M Kim	37139013	\$30,000	\$30,000	\$0	\$0	\$0	\$0	\$0
LabSurface & Nanostructure Mod	37139015	\$54,350	\$54,350	\$0	\$0	\$0	\$0	\$0
ECS EE - Operating	37230001	\$0	\$80,000	\$0	\$80,000	\$0	\$0	\$0
ECS EE Adm Staff Sal 37222004	37230001	\$0	\$36,460	\$0	\$36,460	\$0	\$0	\$0
ECS FS - EE Academic	37230017	\$0	\$4,337,479	\$0	\$4,337,479	\$0	\$0	\$0
ECS EE Teaching Lab	37230017	\$0	\$75,000	\$0	\$75,000	\$0	\$0	\$0
EE Photonics Lab - Coleman	37230019	\$0	\$86,343	\$0	\$0	(\$86,343)	\$86,343	\$0
Infra Fee - ECS Lab	37231002	\$0	\$5,000	\$0	\$5,000	\$0	\$0	\$0
	37231002	\$0 \$0	\$141,140	\$0 \$0	\$141,140	\$0	\$0	\$0
ECE-Grad Advising Rsch Enh - Pourkamali A	37231004	\$0	\$70,200	\$0	\$141,140	(\$70,200)	\$70,200	\$0
		. \$0	\$80,000	\$0 . \$0	\$80,000	(\$70,200)	\$70,200	\$0
ECS BM - Operating	37330001	\$0		. \$0	\$80,000 \$75,000	\$0 \$0	\$0	\$U
BE Wet Lab Consumable Supplies	37330003	•	\$75,000	•		\$0 \$0	. \$0	\$0
ECS FS - Biomed Acad, 37322001	37330006	\$0	\$91,035	\$0	\$91,035	, Ş0	\$0	ŞU

		ESTIMATED	BUDGETED	DEBT		EXCESS	BEGINNING	ENDING
DEPARTMENT	COST CENTER	INCOME	EXPENSES	SERVICE	OTHER	INCOME	BALANCE	BALANCE
ECS Biomed Adm Staff 37322002	37330007	\$0	\$24,230	\$0	\$24,230	\$0	\$ 0	\$0
BE GR Advising	37331001	\$0	\$41,595	\$0	\$41,595	\$0	\$0	\$0
ECS CS - Operating	37430001	\$0	\$80,000	\$0	\$80,000	\$0	\$0	\$0
ECS CS Adm Staff Sal 37422003	37430008	\$0	\$87,869	\$0	\$87,869	\$0	\$0	\$0
CS Graduate Advising	37431003	\$0	\$136,297	\$0	\$136,297	\$0	\$0	\$0
ExEd Fee - Computer Science	37434001	\$153,582	\$153,582	\$0	\$0	\$0	\$0	\$0
K-12 Classes & Camp Fee	37439010	\$600,000	\$600,000	\$0	\$0	\$0	\$0	\$0
ECS ME - Operatng	37530001	\$0	\$70,809	\$0	\$70,809	\$0	\$0	\$0
ME Machine Shop Lab Consumable	37530005	\$0	\$75,000	\$0	\$75,000	\$0	\$0	\$0
ME Teaching Lab Consumable Sup	37530006	\$0	\$65,000	\$0	\$65,000	\$0	\$0	\$0
ECS ME Admin Staff - 37522003	37530008	\$0°	\$24,230	\$0	\$24,230	\$0	\$0	\$0
ME GR Advising	37531000	\$0	\$80,599	\$0	\$80,599	\$0	. \$0	\$0
Rsch Enh - Leonardi S	37536009	\$0	\$59,089	\$0	\$0	(\$59,089)	\$59,089	\$0
Wind Tunnel External Sales	37539010	\$50,000	\$50,000	\$0	\$0	\$0	\$0	\$0
Indstrl Practice Pgm 37622002	37630003	\$0	\$272,718	\$0	\$272,718	\$0	\$0	\$0
ECS OUGA - Operating	37630004	\$0	\$15,000	\$0	\$15,000	\$0	\$0	\$0
UGAdvFee - ECS	37631001	\$0	\$732,917	\$0	\$732,917	\$0	\$0	\$0
Employer Spotlight	37639001	\$10,000	\$10,000	\$0	\$0	·\$0	\$0	\$0
Scholar - Marple Cantrel Quasi	37639002	\$790	\$790	\$0	\$0	\$0	\$0	\$0
ECS - SE - Operating	37730002	\$0	\$14,682	\$0	\$14,682	\$0	\$0	\$0
System Engineering - 37722002	37730003	\$0	\$167,341	\$0	\$167,341	\$0	\$0	\$0
SE GR Advising	37731001	\$0	\$41,310	\$0	\$41,310	\$0	\$0	\$0
GFT - Elsevier-Reza Moheimani	37735001	\$0	\$3,000	\$0	\$0	(\$3,000)	\$3,000	\$0
TxAce Operations	37837005	\$0	\$299,118	\$0	\$0	(\$299,118)	\$299,118	\$0
ATEC FS - Academic	38030001	\$0	\$1,258,970	\$0	\$1,258,970	\$0	\$0	\$0
ATEC FS - Summer	38030002	\$0	\$180,000	\$0	\$180,000	\$0	\$0	\$0
ATEC Administrative Salaries	38030003	\$0	\$626,011	\$0	\$626,011	\$0	\$0	\$0
ATEC - Operating	38030004	\$0	\$179,990	\$0	\$179,990	\$0	\$0	\$0
ATEC Events	38030008	\$0	\$100,000	\$0	\$100,000	\$0	\$0	\$0
ATEC Facilities	38030012	\$0	\$30,000	\$0	\$30,000	\$0	\$0	\$0
ATEC Graduate Student Services	38030014	\$0	\$116,809	\$0	\$116,809	\$0	\$0	\$0
AREA-Animation and Games	38030015	\$0	\$15,000	\$0	\$15,000	\$0	\$0	\$0
AREA-Critical Media Studies	38030016	\$0	\$10,000	\$0	\$10,000	\$0	\$0	\$0
AREA-Design, Production, Creat	38030017	\$0	\$10,000	\$0	\$10,000	\$0	\$0	\$0
ATEC Comms Operating	38030018	\$0	\$50,000	\$0	\$50,000	\$0	\$0	\$0
Rsch Supp - Olivia Banner	38030022	\$0	\$5,000	\$0	\$5,000	\$0	\$0	\$0
Rsch Supp - Eric Farrar	38030036	\$0	\$11,555	\$0	\$11,555	\$0	\$0	\$0
Rsch Supp - Todd Fetchter	38030045	\$0	\$5,000	\$0	\$5,000	\$0	\$0	\$0
Rsch Supp - Kim Knight	38030048	\$0	\$11,333	\$0	\$11,333	\$0	\$0	\$0
Rsch Supp - Angela Lee	38030049	\$0	\$5,000	\$0	\$5,000	\$0	\$0	\$0
ATEC ADF - David Marks	38030053	\$0	\$12,000	\$0	\$12,000	\$0	\$0	\$0
Rsch Supp - Sean McComber	38030054	\$0	\$5,000	\$0	\$5,000	\$0	\$0	\$0
Rsch Supp - Mihai Nadin	38030059	\$0	\$50,000	\$0	\$50,000	\$0	\$0	\$0
Rsch Supp - Josef Nguyen	38030061	\$0	\$5,000	\$0	\$5,000	\$0	\$0	\$0
Rsch Supp - Andrew Scott	38030066	\$0	\$10,000	\$0	\$10,000	\$0	\$0	\$0
Rsch Supp - Wendy Sung	38030067	\$0	\$7,500	\$0	\$7,500	\$0	\$0	\$0
Rsch Supp - Hong-An Wu	38030074	\$0	\$5,000	\$0	\$5,000	\$0	\$0	. \$0
-								

				TRANSFERS	IN (OUT)				
		ESTIMATED	BUDGETED	DEBT		EXCESS	BEGINNING	ENDING	
DEPARTMENT	COST CENTER	INCOME	EXPENSES	SERVICE	OTHER	INCOME	BALANCE	BALANCE	
Rsch Supp - Juan Llamas Rodrig	38030075	\$0	\$10,000	\$0	\$10,000	\$0	\$0	\$0	
Infrastructure - ATEC	38031001	\$0	\$542,138	\$0	\$542,138	\$0	\$0	\$0	
UGAdvFee - ATEC	38031002	\$0	\$320,075	\$0	\$320,075	\$0	\$ 0	\$0	
Investment Earnings	40030024	\$8,600,000	\$0	\$0	\$0	\$8,600,000	\$0	\$8,600,000	
Misc Building Leases	40030029	\$0	\$693,459	\$0	\$693,459	\$0	\$0	\$0	
Synergy Park North Center	40030030	\$0	\$3,010,154	\$0	\$3,010,154	\$0	\$0	\$0	
AES FY16 T&F	40030204	\$0	\$104,700	\$0	\$104,700	\$0	\$0	\$0	
AES FY17 T&F	40030205	\$0	\$6,409,700	\$0	\$6,409,700	\$0	\$0	\$0	
AES FY20 T&F	40030206	\$0	\$12,756,800	\$0	\$12,756,800	\$0	\$0	\$0	
National Merit FY16 T&F	40030234	\$0	\$25,100	\$0	\$25,100	\$0	\$0	\$0	
National Merit FY17 T&F	40030235	\$0	\$1,303,300	\$0	\$1,303,300	\$0	\$0	\$0	
National Merit FY20 T&F	40030236	\$0	\$2,618,100	\$0	\$2,618,100	\$0	\$0	\$0	
A&H TA T&F	40030250	\$0	\$930,500	\$0	\$930,500	\$0	\$0	\$0	
ECS TA T&F	40030253	\$0	\$3,010,800	\$0	\$3,010,800	\$0	\$0	\$0	
NS&M TA T&F	40030256	\$0	\$3,012,700	\$0	\$3,012,700	\$0	\$0	\$0	
PTK T&F	40030270	\$0	\$1,005,800	\$0	\$1,005,800	\$0	\$0	\$0	
Comet Transfer T&F	40030271	\$0	\$4,542,800	\$0	\$4,542,800	\$0	\$0	\$0	
Startup - ECS Moheimani - FY16	40030405	\$0	\$204,813	\$0	\$0	(\$204,813)	\$204,813	\$0	
Startup - ECS Qin - FY16	40030407	\$D	\$203,000	\$0	\$0	(\$203,000)	\$203,000	\$0	
Startup - ECS Varner - FY16	40030412	\$0	\$48,000	\$0	\$0	(\$48,000)	\$48,000	\$0	
Startup - ECS Zhang - FY16	40030413	. \$0	\$80,000	\$0	\$0	(\$80,000)	\$80,000	\$0	
Startup - ECS Ware - FY16	40030414	\$0	\$26,648	\$0	\$0	(\$26,648)	\$26,648	\$0	
Startup - NSM Campbell - FY16	40030415	\$0	\$43,692	\$0	\$0	(\$43,692)	\$43,692	\$0	
Startup - NSM D'Arcy - FY16	40030416	\$0	\$48,960	\$0	\$0	(\$48,960)	\$48,960	\$0	
Startup - NSM Meloni - FY16	40030419	\$0	\$48,000	\$0	\$0	(\$48,000)	\$48,000	\$0	
Startup - NSM Morcos - FY16	40030420	\$0	\$54,162	\$0	\$0	(\$54,162)	\$54,162	\$0	
Startup - ECS Majewicz - FY14	40030428	\$0	\$48,000	\$0	\$0	(\$48,000)	\$48,000	\$0	
Startup - ECS Wang - FY14	40030438	\$0	\$52,020	\$0	\$0	(\$52,020)	\$52,020	\$0	
Startup - ECS Rotea - FY17	40030463	\$0	\$140,000	\$0	\$0	(\$140,000)	\$140,000	\$0	
Startup - BBS Goffman - FY17	40030465	\$0	\$48,960	\$0	\$0	(\$48,960)	\$48,960	\$0	
Startup - ECS Dai - FY17	40030467	\$0	\$46,000	\$0	\$0	(\$46,000)	\$46,000	\$0	
Startup - ECS Tan - FY17	40030473	\$0	\$51,810	\$0	\$0	(\$51,810)	\$51,810	\$0	
Strtup - ECS Vandenberghe FY17	40030474	\$0	\$67,594	\$0	\$0	(\$67,594)	\$67,594	\$0	
Startup - NSM Dodani - FY17	40030475	\$0	\$39,000	. \$0	\$0	(\$39,000)	\$39,000	\$0	
Startup - NSM Lumley - FY17	40030476	\$0	\$106,200	\$0	\$0	(\$106,200)	\$106,200	\$0	
Startup - NSM Stoneback - FY17	40030477	\$0	\$106,100	\$0	\$0	(\$106,100)	\$106,100	\$0	
AES FY18 T&F	40030479	\$0	\$7,612,800	\$0	\$7,612,800	\$0	\$0	\$0	
National Merit FY18 T&F	40030480	\$0	\$1,904,200	\$0	\$1,904,200	\$0	\$0	\$0	
Startup - Michael Burton	40030483	\$0	\$108,000	\$0	\$0	(\$108,000)	\$108,000	\$0	
Startup - Baowei Fei	40030486	\$0	\$101,298	\$0	\$0	(\$101,298)	\$101,298	\$0	
Startup - Carols Arreche	40030495	\$0	\$48,450	\$0	\$0	(\$48,450)	\$48,450	\$0	
Startup - NSM Williams - FY18	40030501	\$0	\$22,500	\$0	\$0	(\$22,500)	\$22,500	\$0	
Startup - K Palmer - FY2013	40030510	\$0	\$50,172	\$0	\$0	(\$50,172)	\$50,172	\$0	
Startup - M Zhang - FY2010	40030511	\$0	\$121,010	\$0	\$0	(\$121,010)	\$121,010	\$0	
AES FY19 T&F	40030512	\$0	\$10,527,500	\$0	\$10,527,500	\$0	\$0	\$0	
National Merit FY19 T&F	40030513	\$0	\$2,400,700	\$0	\$2,400,700	\$0	\$0	\$0	

		ESTIMATED	BUDGETED	DEBT		EXCESS	BEGINNING	ENDING
DEPARTMENT	COST CENTER	INCOME	EXPENSES	SERVICE	OTHER	INCOME	BALANCE	BALANCE
ATEC TA T&F	40031005	\$0	\$277,000	\$0	\$277,000	\$0	\$0	\$0
BBS TA T&F	40031006	\$0	\$756,500	\$0	\$756,500	\$0	\$0	\$0
EPPS TA T&F	40031008	\$0	\$924,300	\$0	\$924,300	\$0	\$0	\$0
JSOM TA T&F	40031009	\$0	\$1,050,300	\$0	\$1,050,300	\$0	\$0	\$0
Faculty Startup Holding	40037008	. \$0	\$3,085,611	\$0	\$5,000,000	\$1,914,389	\$0	\$1,914,389
IDC Revenue	40037009	\$17,579,866	\$406,006	\$0	(\$15,052,452)	\$2,121,408	\$0	\$2,121,408
NRUF Central Holding-Provost	40037011	\$0	\$6,080,000	\$0	\$6,080,000	\$0	\$0	\$0
OBF Central Supplies	40130001	\$0	\$46,933	\$0	\$46,933	\$0	\$0	\$0
VP Bud & Finance - Operating	40130021	\$0	\$109,072	\$0	\$109,072	\$0	\$0	\$0
External Audit Fee	40130025	\$0	\$5,000	\$0	\$5,000	\$0	\$0	\$0
Designated Salaries	40130026	\$0	\$532,200	\$0	\$532,200	\$0	\$0	\$0
CBO - Operating	40230001	. \$0	\$17,890	\$0	\$17,890	\$0	\$0	\$0
Designated Salaries	40230002	\$0	\$330,906	\$0	\$330,906	\$0	\$0	\$0
Debt Service - DT	41030002	\$0	\$0	(\$19,994,714)	\$19,994,714	\$0	, \$0	\$0
Conv Fee - Bursar Credit Card	41032001	\$748,000	\$748,000	\$0	\$0	\$0	\$0	\$0
Finance - Operating	41130001	\$0	\$95,939	\$0	\$95,939	\$0	\$0	\$0
AFR - Operating	41130002	\$0	\$13,282	\$0	\$13,282	\$0	\$0	\$0
Finance - Banking	41130003	\$0	\$78,000	\$0	\$78,000	\$0	\$0	\$0
Designated Salaries	41130011	\$0	\$1,324,362	\$0	\$1,324,362	\$0	\$0	\$0
SBS Fee - Bursar	41131003	\$0	\$1,098,697	\$0	\$1,098,697	\$0	. \$0	\$0
Bursar BPA - Operating	41131005	\$0	\$218,734	\$0	\$218,734	\$0	\$0	\$0
Bursar Late Fee - Operating	41132002	\$0	\$98,000	\$0	\$98,000	\$0	\$0	\$0
FMS Finance-Salary	41132003	\$0	\$1,198,988	\$0	\$1,198,988	\$0	\$0	\$0
AFR Endowment Fee	41135002	\$0	\$30,000	\$0	\$30,000	\$0	\$0	\$0
Designated Tuition	43030001	\$216,025,362	\$0	\$0	(\$227,184,633)	(\$11,159,271)	\$11,159,271	\$0
DT - Reserve	43030029	\$0	\$600,000	\$0	\$600,000	\$0	\$0	\$0
Benefits Designated	43030030	\$0	\$18,727,810	\$0	\$18,727,810	\$0	\$0	\$0
Debt Service Setaside	43030039	\$1,043,241	\$0	\$0	\$1,043,241	\$2,086,482	\$0	\$2,086,482
Fin Aid - DT Setaside UG	43030047	\$18,293,969	\$0	\$0	(\$18,293,969)	\$0	\$0	\$0
DT Set Aside Graduate	43030049	\$3,499,594	\$0	\$0	(\$3,499,594)	\$0	\$0	\$0
Salary Savings Reserve Fund DT	43030055	\$0	\$801,663	\$0	\$801,663	\$0	\$0	\$0
ORP Supplemental	43030056	\$0	\$1,107,146	\$0	\$1,107,146	\$0	\$0	\$0
Pending Allocations	43030060	\$0	\$1,800,000	\$0	\$1,800,000	\$0	\$0	\$0
Desig Budget Reporting	43030061	\$8,411,541	\$10,627,903	\$ 0	\$0	(\$2,216,362)	\$2,216,362	\$0
Records Processing Fee	43031001	\$215,000	. \$0	\$0	\$0	\$215,000	\$0	\$215,000
UG Advising Fee	43031009	\$11,527,571	\$0	\$0	(\$9,336,725)	\$2,190,846	\$0	\$2,190,846
UGAdvFee - Ben 1500	43031010	\$0	\$2,002,478	\$0	\$2,002,478	\$0	\$0	\$0
Graduate Advising Fee	43031014	\$1,968,007	\$0	\$0	(\$969,807)	\$998,200	\$0	\$998,200
GR Adv Fee - Benefits	43031015	* \$ 0	\$236,546	\$0	\$236,546	\$0	\$0	\$0
Library Acquisition Fee	43031017	\$9,221,354	\$0	\$0	(\$9,382,247)	(\$160,893)	\$160,893	\$0
Library Acquisition - Benefits	43031021	\$0	\$1,156,159	\$0	\$1,156,159	\$0	\$0	\$0
InfoTech Fee - Revenue	43031025	\$21,664,060	\$0	\$0	(\$21,303,051)	\$361,009	\$0	\$361,009
InfoTech Fee - Ben 1700	43031026	\$0	\$3,012,664	\$0	\$3,012,664	\$0	\$0	\$0
UGTech Fee - Admin System	43031032	\$0	, \$0	(\$1,692,595)	\$1,692,595	\$0	\$0	\$0
Infra Fee - University	43031033	\$11,359,483	\$0	\$0	(\$12,035,358)	(\$675,875)	\$675,875	\$0
Infra Fee - Ben 1700	43031034	\$0	\$1,052,484	\$0	\$1,052,484	\$0	\$0	\$0
SBS Fee - Revenue	43031046	\$13,149,179	\$0	\$0	(\$15,922,932)	(\$2,773,753)	\$2,773,753	\$0
		•					-	•

DEPARTMENT	COST CENTER	ESTIMATED INCOME	BUDGETED EXPENSES	DEBT SERVICE	OWNER	EXCESS	BEGINNING BALANCE	ENDING
Student Bus Ser Benefit 1700	43031050	\$0	\$3,135,451	\$ERVICE \$0	OTHER \$3,135,451	\$0	\$0	BALANCE \$0
Application Fee - Benefits	43032002	\$0	\$267,470	\$0	\$267,470	\$0	\$0	\$0
LT GR Fee - Rec Late Reinstate	43032011	\$125,000	\$0	\$0	\$0	\$125,000	\$0	\$125,000
UG Support DT - ATEC	43032014	\$770,530	\$0	\$0	(\$770,530)	\$0	\$0	\$0
GR Support DT - BBS	43032015	\$306,135	\$0	\$0	(\$306,135)	\$0	\$0	\$0
UG Support DT - ECS	43032016	\$4,224,361	\$0	\$0	(\$4,224,361)	\$0	\$0	\$0
GR Support DT - EPPS	43032017	\$43,928	\$0	. \$0	(\$43,928)	\$0	\$0	\$0
UG Support DT - JSOM	43032018	\$4,218,992	\$0	\$0	(\$4,218,992)	.\$0	\$0	\$0
GR Support DT - ATEC	43032019	\$45,210	\$0	\$0	(\$45,210)	\$0	\$0	\$0
GR Support DT - JSOM	43032020	\$6,527,012	\$0	\$0	(\$6,527,012)	\$0	\$0	\$0
GR Support DT - ECS	43032021	\$2,145,688	\$0	\$0	(\$2,145,688)	\$0	\$0	\$0
Bursar Fee - Late	43032024	\$1,000,000	\$0	\$0	(\$1,704,718)	(\$704,718)	\$704,718	\$0
Bursar Fee - Benefit	43032025	\$0	\$375,327	\$0	\$375,327	\$0	\$0	\$0
DT Set Aside - UG - ATEC REV	43032029	\$129,094	\$0	\$0	(\$129,094)	\$0	\$0	\$0
DT Set Aside - UG - ECS Rev	43032032	\$677,080	\$0	\$0	(\$677,080)	\$0	\$0	. \$0
DT Set Aside - UG - JSOM Rev	43032033	\$703,534	\$0	\$0	(\$703,534)	. \$0	\$0	\$0
DT Set Aside - Grad - ECS Rev	43032034	\$49,146	\$0	\$0	(\$49,146)	\$0	\$0	\$0
DT Set Aside - Grad - JSOM Rev	43032035	\$353,897	\$0	\$0	(\$353,897)	\$0	\$0	\$0
DT Set Aside - Grad - ATEC Rev	43032036	\$5,326	\$0	\$0	(\$5,326)	\$0	\$0	\$0
DT Set Aside - Grad - PA Rev	43032037	\$6,014	\$0	\$0	(\$6,014)	\$0	\$0	\$0
DT Set Aside - Grad - SPAU Rev	43032038	\$38,240	\$0	\$0	(\$38,240)	\$0	\$0	\$0
General Activities	43037004	\$0	\$0	\$0	(\$181,750)	(\$181,750)	\$181,750	\$0
TRIP Match - FY20 Holding	43038010	\$2,184,181	\$2,037,923	\$0	\$0	\$146,258	\$0	\$146,258
Academic Excellence Quasi	43039010	\$96,252	\$0	\$0	\$0	\$96,252	\$0	\$96,252
External Sales-Budget Reporting	43039011	\$677,061	\$0	\$0	\$0	\$677,061	\$0	\$677,061
Designated - Budget	43130005	\$0	\$852,207	\$0	\$852,207	\$0	\$0	\$0
Procurement Mgmt - Operating	44130001	\$0	\$18,282	\$0	\$18,282	\$0	\$0	\$0
Campus Monthly Travel Fee	44130004	\$0	\$75,000	\$0	\$75,000	\$0	\$0	\$0
Designated Salaries	44130006	\$0	\$532,519	\$0	\$532,519	so	\$0	\$0
Vendor Rebates & Misc	44139001	\$50,000	\$50,000	\$0	\$0	\$0	\$0	\$0
Contract Administration	46130001	\$0	\$348,399	\$0	\$348,399	\$0	\$0	\$0
Payroll - Operating	47130000	\$0	\$18,959	\$0	\$18,959	\$0	\$0	\$0
Designated Salaries	47130001	\$0	\$606,696	\$0	\$606,696	\$0	\$0	\$0
Info Security - Operating	48130001	\$0	\$1,615,092	\$0	\$1,615,092	\$0	\$0	\$0
Infra Fee - Info Sec	48131003	\$0	\$726,626	\$0	\$726,626	\$ 0	\$0	\$0
VPA - Operating	50030005	\$0	\$158,681	\$0	\$158,681	\$0	\$0	\$0
VPFED - Operating	50032002	\$0	\$32,403	\$0	\$32,403	\$0	\$0	\$0
Annual Golf Tournament	50039006	\$25,000	\$25,000	\$0	\$0	\$0	\$0	\$0
EH&S - Operating	51030001	\$0	\$73,732	\$0	\$73,732	\$0	\$0	\$0
EH&S - Indoor Air Quality	51030018	\$0	\$15,000	\$0	\$15,000	\$0	\$0	\$0
EH&S - Asbestos Testing	51030019	\$0	\$15,000	\$0	\$15,000	\$0	\$0	\$0
EH&S - Fire & Life Safety	51030020	\$0	\$150,000	\$0	\$150,000	. \$0	\$0	\$0
EH&S - Records Rentention	51030021	\$0	\$500	\$0	\$500	, \$0	\$0	\$0
EH&S - Occupational Safety	51030022	\$0	\$5,000	\$0	\$5,000	\$0	\$0	\$0
EH&S' - Continuity Planning	51030024	\$0	\$12,000	\$0	\$12,000	\$0	\$0	\$0
EH&S -Environmental Management	51030025	\$0	\$5,000	\$0	\$5,000	\$0	\$0	\$0
EH&S - Emergency Management	51030026	\$0	\$20,000	\$0	\$20,000	\$0	\$0	\$0

		ESTIMATED	BUDGETED	DEBT	•	EXCESS	BEGINNING	ENDING
DEPARTMENT	COST CENTER	INCOME	EXPENSES	SERVICE	OTHER	INCOME	BALANCE	BALANCE
GA - General Insurance	51037001	\$0	\$250,000	\$0	\$250,000	\$0	\$0	\$0
FM Bldg Maint - Callier	52030001	\$0	\$100,000	\$0	\$100,000	\$0	\$0	\$0
FM Custodial Svc - Callier	52030002	\$0	\$150,000	\$0	\$150,000	\$0	\$0	\$0
FM Bldg Maint - CBH	52030003	\$0	\$44,000	\$0	\$44,000	\$0	\$0	\$0
FM Custodial Svc - CBH	52030004	\$0	\$87,000	\$0	\$87,000	\$0	\$0	\$0
Facilities Management	52030005	\$0	\$35,000	\$0	\$35,000	\$0	\$0	\$0
FM Support Svcs	52030006	\$0	\$75,000	\$0	\$75,000	\$0	\$0	\$0
FM Engineering	52030007	\$0	\$640,796	\$0	\$640,796	\$0	\$0	\$0
FM Bldg Maint	52030008	\$0	\$1,559,403	\$0	\$1,559,403	\$0	\$0	\$0
FM Grounds Maintenance - CA	52030009	\$0	\$13,000	\$0	\$13,000	\$0	\$0	\$0
FM Key Access	52030010	\$0	\$105,000	\$0	\$105,000	\$0	\$0	\$0
FM Custodial Svc	52030011	\$0	\$2,205,000	\$0	\$2,205,000	\$0	\$0	\$0
FM Grounds Mainitenance - CBH	52030012	\$0	\$15,000	\$0	\$15,000	\$ 0	\$0	\$0
FM Grounds Maint	52030014	\$0	\$640,000	\$0	\$640,000	\$0	\$0	\$0
FM Garage	52030015	\$0	\$4,000	\$0	\$4,000	\$0	\$0	\$0
FM EMS	52030016	\$0	\$530,000	\$0	\$530,000	\$0	\$0	\$0
FM Bldg Maintenance - Evening	52030017	\$0	\$192,822	\$0	\$192,822	\$0	\$0	\$0
FM Energy - Sustainability	52030018	\$0	\$22,000	\$0	\$22,000	\$0	\$0	\$0
FM BSB Building Operations	52030020	\$0	\$500,000	\$0	\$500,000	\$0	\$0	\$0
FM New Building Operations	52030021	\$0	\$90,738	\$0	\$90,738	\$0	\$0	\$0
Purchase Utilities	52030100	\$0	\$11,870,341	\$0	\$11,870,341	\$0	\$0	\$0
Purchase Utility - Callier	52030101	\$0	\$270,000	\$0	\$270,000	\$0	\$.0	\$0
Purchas Utility ~ CBH	52030102	\$0	\$215,000	\$0	\$215,000	\$0	. \$0	\$0
FM Grounds Maintenance - BPI	52030103	\$0	\$21,481	\$0	\$21,481	\$0	\$0	\$0
FM Purchased Utilities - BPI	52030104	\$0	\$277,405	\$0	\$277,405	\$0	\$0	\$0
FM Building Maintenance - BPI	52030105	\$0	\$192,091	\$0	\$192,091	\$0	\$0	. \$0
FM Custodial Services - BPI	52030106	\$0	\$77,406	\$0	\$77,406	\$0	\$0	\$0
FM NSERL Building Operations	52030107	\$0	\$802,192	\$0	\$802,192	\$0	\$0	\$0
Infra Fee - Maintenance	52031003	\$0	\$579,301	\$0	\$579,301	\$0	\$0	\$0
FM Morale Recognition	52039002	\$10,000	\$10,000	\$0	\$0	\$0	\$0	\$0
Rev Energy Con Susta	52039015	\$1,000	\$1,000	\$0	\$0	\$0	\$0	\$0
Employee Assist Program	55030000	\$0	\$35,000	\$0	\$35,000	\$0	\$0	\$0
HR - Operating	55030001	\$0	\$43,715	. \$0	\$43,715	\$0	\$0	\$0
Emp Reg - Deaf Inter	55030002	\$0	\$19,003	\$0	\$19,003	\$0	\$0	\$0
Equifax ACA	55030006	\$0	\$45,900	\$0	\$45,900	\$0	\$0	\$0
HR- Local Salaries	55030007	\$0	\$150,020	\$0	\$150,020	\$0	\$0	\$0
Police - Designated	56030001	\$0	\$1,330,850	\$0	\$1,330,850	\$0	\$0	\$0
Security Technology	56030002	\$0	\$127,727	\$0	\$127,727	\$0 ·	\$0	\$0
Logistics M &O	57030001	\$0	\$39,396	\$0	\$39,396	\$0	\$0	\$0
Surplus Sales Expense	57239001	\$50,000	\$50,000	\$0	\$0	\$0	\$0	\$0
Print Shop External	57339004	\$30,000	\$0	\$0	\$0	\$30,000	\$0	\$30,000
VPSA - Designated	60030002	\$0	\$543	\$0	\$543	\$0	\$0	\$0
Program for Minors	60030003	\$0	\$128,545	\$0	\$128,545	, \$0	\$0	\$0
VPSA Main	60031001	\$0	\$220,447	\$0	\$220,447	; \$0	\$0	\$0
International Education	61030011	\$0	\$264,065	\$0	\$264,065	\$0	\$ D	\$0
Comet Card Office	61030012	\$0	\$343,666	\$0	\$343,666	\$0	\$0	\$0
Wellness - Operating	61030013	\$0	\$44,006	\$0	\$44,006	\$0	\$0	\$0
		• -		,		•	,	

		ESTIMATED	BUDGETED	DEBT		EXCESS	BEGINNING	ENDING
DEPARTMENT	COST CENTER	INCOME	EXPENSES	SERVICE	OTHER	INCOME	BALANCE	BALANCE
Scholar - Study Abroad	61031003	\$259,830	\$259,830	\$0	\$0	\$0	\$0	\$0
Student AccessAbility	61031004	\$0	\$467,936	\$0	\$467,936	\$0	\$0	\$0
Intern Program	61031005	\$0	\$120,204	\$0	\$120,204	\$0	. \$0	\$0
Practical Training	61032003	\$460,807	\$460,807	\$0	\$0	\$0	\$0	\$0
International Student Spec Fee	61032004	\$0	\$1,876,992	\$0	\$1,876,992	\$0	\$0	\$0
International Travel Ins Fee	61032007	\$66,000	\$66,000	. \$0	\$0	\$0	\$0	\$0
SA Fee - Application	61032008	\$41,400	\$41,400	\$0	\$0	. \$0	\$0	\$0
International Student Spec Fee	61032009	\$1,400,000	\$0	\$0	(\$1,876,992)	(\$476,992)	\$476,992	\$0
Employer Services	61039001	\$153,500	\$146,155	\$0	\$0	\$7,345	. \$0	\$7,345
Men & Women Tennis Camp	61039002	\$10,000	\$8,350	\$0	\$0	\$1,650	\$0	\$1,650
Mens Basketball Camp	61039003	\$15,000	\$15,000	\$0	\$0	\$0	\$0	\$0
Mens Soccer Camp	61039004	\$30,000	\$30,000	\$0	\$0	\$0	\$0	\$0
Womens Basketball Cam	61039005	\$7 ,750	\$7,750	\$0	\$0	\$0	\$0	\$0 [*]
Field Maintenance	61039006	\$275,000	\$177,563	\$0	\$0	\$97,437	\$0	\$97,437
Softball Camp	61039007	\$5,075	\$5,075	\$0	\$0	\$0	\$0	\$0
Baseball Camp	61039008	\$3,500	\$3,225	\$0	\$0	\$275	\$0	\$275
Volleyball Camp	61039009	\$6,500	\$6,500	\$0	\$0	\$0	. \$0	\$0
Womens Soccer Camp	61039012	\$15,000	\$15,000	\$0	\$0	\$0	\$0	\$0
Bystander Intervention Program	61039013	\$30,904	\$30,904	\$0	\$0	\$0	\$0	\$0
After Hours Crisis Line	61039014	\$5,486	\$5,486	\$0	\$0	\$0	\$0	\$0
Transfer Student Orientation	61132001	\$167,500	\$167,500	\$0	\$0	\$0	\$0	\$0
New Student Orientation	61132002	\$450,000	\$450,000	\$0	\$0	\$0	\$0	\$0
Intl Student Orientation	61132003	\$125,000	\$114,367	\$0	\$0	\$10,633	\$0	\$10,633
GFT - Alt Spring Break	61135001	\$15,000	\$15,000	\$0	\$0	\$0	\$0	\$0
Comet Camp	61139001	\$66,000	\$66,000	\$0	\$0	\$0	\$0	\$0
Family Day	61139002	\$36,000	\$36,000	\$0	\$0	\$0	\$0	\$0
Total DESIGNATED FUNDS		\$408,324,621	\$389,364,518	(\$21,687,309)	\$4,496,469	\$1,769,263	\$22,998,346	\$24,767,609

	÷			
		•		

THE UNIVERSITY OF TEXAS AT DALLAS 2019-2020 BUDGET Budgeted Tuition and Student Fees

2018-19

2019-20

	General	Designated 2016-1	Auxillary	Total	General	Designated	Auxillary	Total
Tuition								
Tuition	56,401,529	223,657,584		280,059,113	57,778,685	258,063,112		315,841,797
Tuition Differential	6,711,956			6,711,956	7,208,056			7,208,056
Exemption					759,299	6,416,762		7,176,061
Net Tuition	63,113,485	223,657,584		286,771,069	65,746,040	264,479,874		330,225,914
Laboratory & Supplemental Fees								
Laboratory Fees	550,000			550,000	580,000			580,000
Excessive Hours	550,000			550,000	489,000			489,000
Three Peat Fee	650,000			650,000	1,056,000			1,056,000
Supplementary Fees	38,000			38,000	43,000			43,000
Exemption					4,517			4,517
Total Laboratory & Supplemental Fees	1,788,000			1,788,000	2,172,517			2,172,517
Mandatory Student Fees								
Athletic Program Fee			2,669,099	2,669,099			2,758,699	2,758,699
Graduate Advising Fee		1,616,996	2,003,033	1,616,996		1,968,007	2,738,033	1,968,007
Information Technology Fee		20,468,536		20,468,536				
Infrastructure Fee						21,664,060		21,664,060
		10,411,936		10,411,936		11,359,483		11,359,483
Library Acquisition Fee		8,776,223		8,776,223		9,221,354		9,221,354
Medical Service Fee			2,180,011	2,180,011			2,197,759	2,197,759
Recreation Fee			3,755,174	3,755,174			3,842,535	3,842,535
Student Business Services Fee		12,566,539		12,566,539		13,149,179		13,149,179
Student Services Fee			11,655,576	11,655,576			12,198,863	12,198,863
Student Services Building Fee			4,211,463	4,211,463			4,352,933	4,352,933
Student Union Fee			3,466,210	3,466,210			3,546,626	3,546,626
Transportation Fee			1,100,000	1,100,000			1,188,287	1,188,287
Undergraduate Advising Fee		10,309,642		10,309,642		11,527,571		11,527,571
Exemption						1,994,779	1,403,132	3,397,911
Total Mandatory Student Fees		64,149,872	29,037,533	93,187,405		70,884,433	31,488,834	102,373,267
Program, Course Related & Other Incidental Fees								
AIMFERM Fee - Fin Eng Risk Mgt		723,500		723,500				
Bursar Fees, Late Fees		550,000		550.000		4 000 000		
						1,000,000		1,000,000
Chec Collin County		109,200		109,200		109,200		109,200
Credit Card Services Fee		575,000		575,000		748,000		748,000
Debt Service - Setaside		989,219		989,219		1,043,241		1,043,241
Domestic Application Fee		2,500,000		2,500,000		1,849,624		1,849,624
EIPP Fee - Indust Practice Pgm		11,400		11,400		11,400		11,400
Ftrip Fee - Geosciences		28,074		28,074		28,074		28,074
General Studies Distance Fee		60,000		60,000		60,000		60,000
Global MBA Distance Fee		1,100,000		1,100,000		1,500,000		1,500,000
GR International Education Fee		175,082		175,082		259,830		259,830
International Student Orientation Fee		125,000		125,000		125,000		125,000
International Student Special Serv Fee		1,469,000		1,469,000		1,400,000		1,400,000
Library Fines/Lost Book Fund		25,000		25,000		25,000		25,000
Physical Instruction Fee		6,000		6,000		6,000		6,000
Practice Training Fee		460,807		460,807		460,807		460,807
Record Late/Reinstatement Fee		150,000		150,000		125,000		125,000
SA Fee - Participation		66,000		66,000		66,000		66,000
SA Fee - Application		41.400						
School of Management Poland Tour		300,000		41,400		41,400		41,400
Student Teaching Fee				300,000		300,000		300,000
Total Program, Course Related & Other Fees		20,000 9,484,682		20,000 9,484,682		20,000 9,178,576		20,000 9,178,576
					THE RESERVE			3,170,370
Total Tuition and Student Fees	64,901,485	297,292,138	29,037,533	391,231,156	67,918,557	344,542,883	31,488,834	443,950,274

The University of Texas at Dallas Reconciliation for Designated Tuition posted on G.22

		FY2020
43030001	Designated Tuition (0100)	216,025,362
43032018	Ug Supplemental Designated Tuition - Management	4,218,992
43032020	Gr Supplemental Designated Tuition - Management	6,527,012
43032016	Ug Supplemental Designated Tuition - ECS	4,224,361
43032021	Gr Supplemental Designated Tuition - ECS	2,145,688
43032014	Ug Supplemental Designated Tuition - ATEC	770,530
43032019	Gr Supplemental Designated Tuition - ATEC	45,210
43032015	Gr Supplemental Designated Tuition - BBS	306,135
43032017	Gr Supplemental Designated Tuition - EPPS	43,928
43030047	DT Set Aside Undergrad	18,293,969
43032029	DT Set Aside-Undergrad-ATEC	129,094
43032036	DT Set Aside-Grad-ATEC	5,326
43030049	DT Set Aside Graduate	3,499,594
43032037	DT Set Aside-Grad-PA	6,014
43032038	DT Set Aside-Grad-SPAU	38,240
43032035	DT Set Aside-Graduate-SOM	353,897
43032034	DT Set Aside-Graduate- E&CS	49,146
43032033	DT Set Aside-Undergrad-SOM	703,534
43032032	DT Set Aside-Undergrad-E&CS	677,080
		258,063,112

	COST	2018-2019 BUDGET	2019-2020 BUDGET
ESTIMATED INCOME			
Student Tuition and Fees - Revenue	43030001	\$187,532,475	\$216,025,362
TOTAL ESTIMATED INCOME		\$187,532,475	\$216,025,362
TRANSFERS			
Transfer to PRES OFFICE - DESIGNATED	10030002	(\$148,711)	(\$153,007)
Transfer to PRESIDENTS OFFICE	10030011	(\$213,435)	(\$471,595)
Transfer to PRESIDENT - OTHER	10030012	(\$7,002)	(\$7,002)
Transfer to NEW FACULTY INITIATIVE	10030014	\$0	(\$120,000)
Transfer to DIGITAL MEMS	10330001	(\$200,000)	\$0
Transfer to EXEC VP - OPERATING	10330002	(\$1,443,240)	\$0
Transfer to MCDERMOTT SCHOL - DESIGNATED	10330007	(\$154,554)	(\$55,616)
Transfer to CHESS COMPETITION DESIGNATED	10330009	(\$208,425)	(\$194,342)
Transfer to SCHOLAR - CHESS	10330010	(\$444,314)	(\$122,685)
Transfer to SUPPORT OF REGENTS PROF	10330011	(\$100,000)	(\$100,000)
Transfer to SHOAH EDUCATION AND OUTREACH	10330012	(\$61,971)	(\$62,453)
Transfer to AES - FY18 STIPEND	10330013	(\$1,900,000)	(\$1,900,000)
Transfer to AES - FY17 STIPEND	10330014	(\$1,340,000)	(\$1,340,000)
Transfer to AES - FY16 STIPEND	10330015	(\$1,380,000)	(\$1,380,000)
Transfer to AES - FY15 STIPEND	10330016	(\$20,000)	(\$20,000)
Transfer to AES - FY19 STIPEND	10330019	(\$2,011,443)	(\$2,011,443)
Transfer to TITLE IX INITIATIVE OPERATIONS	5 10330020	(\$23,543)	\$0
Transfer to COMPLIANCE OPERATIONS	10330021	(\$150,862)	(\$152,296)
Transfer to INSTITUTIONAL EQUITY OPERATION	N 10330022	(\$23,131)	\$0
Transfer to COMPLIANCE SALARY - DESIGNATED	0 10330025	\$0	(\$48,000)
Transfer to VP COS OPERATING	10330028	so	(\$1,479,246)
Transfer to UNIVERSITY ATTORNEY	10330029	\$0	(\$25,000)
Transfer to VP FOR DEVELOPMNT - DESIGNATED	11030001	(\$602,579)	(\$608,470)
Transfer to STRENGTH IN NUMBERS	11030003	(\$315,631)	(\$302,417)
Transfer to STUDENT AMBASSADORS	11030004	(\$15,000)	(\$15,000)
Transfer to COMMENCEMENT EXPENSE	11030005	(\$200,000)	(\$200,000)
Transfer to DGAC OPERATIONS - DESIGNATED	11030006	(\$160,000)	(\$163,000)
Transfer to VP FOR DEVELOPMENT	11030007	(\$3,614,869)	(\$3,721,234)
Transfer to INTERNAL AUDIT	13030002	(\$77,000)	(\$73,330)
Transfer to INTERNAL AUDIT SALARIES	13030003	(\$706,500)	(\$806,150)
Transfer to VIVAR OP 2	14030001	(\$400,000)	(\$223,022)
Transfer to RSCH SUPP - OPS	14030008	(\$200,000)	\$0
Transfer to RSCH SUPP TRAVEL & MEMBERSHIPS		(\$120,000)	\$0
Transfer to RSCH SUPP - OTC OPERATING	14030012	(\$300,000)	\$0
Transfer to RSCH SUPP - LAB SAFETY OPS	14030014	(\$400,000)	\$0
Transfer to BSB RESEARCH CENTER	14030016	(\$401,000)	\$0
Transfer to OTHER ADMIN SUPPORT SALARIES	14030017	(\$256,179)	(\$209,588)
Transfer to VICE PRESIDENT FOR RESEARCH	14030017	(\$864,299)	(\$901,534)
Transfer to SPONSORED PROJECT/OPM SALARIES		(\$1,004,587)	(\$1,319,425)
Transfer to VENTURE DEVELOPMENT CTR SALARY		(\$299,585)	(\$150,858)
Transfer to VPR OPERATING SUPPORT	14030020	(\$761,377)	\$0
Transfer to CLEAN ROOM OPS	14030021	(\$300,000)	\$0
The state of the s	11030022	(9300,000)	30

	COST	2018-2019 BUDGET	2019-2020 BUDGET
Transfer to NANOCHARACTER OPS	14030023	(\$200,000)	\$0
Transfer to NSERL/BSB BUILDING OPS	14030024	(\$300,000)	\$0
Transfer to LAB ANIMAL RES CTR SALARIES	14030025	(\$537,452)	\$0
Transfer to SPA - DESIGNATED	15030001	(\$392,828)	(\$492,315)
Transfer to VP PUBLIC AFFAIRS OPERATING	16030001	\$0	(\$337,561)
Transfer to VP DIVERSITY COMM ENGAGEMENT	17030002	(\$43,551)	(\$43,551)
Transfer to VP DIVERSITY - DESIGNATED	17030003	(\$162,948)	(\$188,854)
Transfer to GALERSTEIN GENDER CENTER	17030008	(\$31,187)	(\$31,187)
Transfer to SCHOLAR - UTD DIVERSITY	17030009	(\$374,000)	(\$374,000)
Transfer to VP DIVERSITY SALARY	17030012	(\$390,392)	(\$371,639)
Transfer to COMMUNITY ENGAGEMENT SALARY	17030013	(\$48,739)	(\$50,193)
Transfer to MULTICULTURAL CTR - CENTRAL	17030015	(\$4,070)	(\$4,116)
Transfer to FIN AID - UTD PROMISE	18030008	(\$100,000)	(\$100,000)
Transfer to COMMUNICATIONS - DESIGNATED	19030001	(\$158,069)	(\$79,678)
Transfer to OPERATING - MEDIA RELATIONS	19030002	(\$65,000)	(\$100,000)
Transfer to UNIVERSITY MAG CAMPAIGN	19030003	(\$285,000)	(\$264,000)
Transfer to UNIVERSITY MARKETING	19030004	(\$45,000)	(\$45,000)
Transfer to DESIGNATED - SALARIES	19030005	(\$35,000)	(\$53,000)
Transfer to INSTITUTIONAL ADVERTISING	19030006	(\$139,000)	(\$139,000)
Transfer to ISSUES IN SCI&TECH -DESIGNATED	19030007	(\$125,000)	\$0
Transfer to WEB SERVICES - DESIGNATED	19030008	(\$45,000)	(\$45,000)
Transfer to VP COMMUNICATIONS	19030010	(\$2,800,701)	(\$3,004,635)
Transfer to ACADEMIC PROGRAM REVIEW	21030002	(\$40,000)	(\$20,000)
Transfer to PROVOST - SACS	21030004	(\$75,000)	(\$40,000)
Transfer to PROVOST DESIGNATED - TRAVEL	21030006	(\$40,000)	(\$5,000,000)
Transfer to PROVOST OFFICE M&O	21030016	(\$200,000)	(\$100,000)
Transfer to FACULTY MENTORING	21030019	(\$15,000)	(\$15,000)
Transfer to AA TECHNOLOGY SERVICES	21030022	(\$10,000)	\$0
Transfer to ACADEMIC AFFAIRS RESERVE	21030041	(\$1,013,127)	(\$971,917)
Transfer to SCHOLAR - HI TECC SUPPORT	21030043	(\$40,000)	(\$40,000)
Transfer to FIN AID - DIST PROV GR ASSIST	21030059	(\$34,560)	\$0
Transfer to HIPAA PRIVACY	21030067	(\$89,728)	(\$69,803)
Transfer to PROVOST OPERATIONS	21030070	(\$300,000)	\$0
Transfer to DT PROVOST OFFICE SALARIES	21030072	(\$1,971,920)	(\$1,515,898)
Transfer to PROVOST DIVERSITY INITIATIVES	21030073	(\$52,043)	(\$53,084)
Transfer to TEACHING AND LEARNING CENTER	21030077	(\$513,074)	(\$525,409)
Transfer to GREEN FELLOWS - DES	21030080	(\$27,089)	(\$27,631)
Transfer to LEARNING TECH OPERATIONS	21030089	\$0	(\$150,000)
Transfer to QEP - ORBIT	21030091	\$0	(\$155,700)
Transfer to RESEARCH COUNCIL	21030144	(\$290,066)	\$0
Transfer to TIME ACCELERATED PRE-MED DEGRE	21230010	(\$424,741)	\$0
Transfer to DEAN OF UNDERGRAD EDUCATION	21230026	(\$314,591)	(\$377,367)
Transfer to EODIAH - DESIGNATED	21330001	(\$631,851)	(\$642,593)
Transfer to TRANSLATION CENTER	21330004	(\$142,651)	(\$145,099)
Transfer to CUSLAI	21330008	(\$80,000)	(\$80,000)
Transfer to CROW MAA - OPERATING	21330014	\$0	(\$2,000,000)
Transfer to DT-GRADUATE STUDIES OPERATING	21630005	(\$45,000)	(\$206,076)

	COST	2018-2019	2019-2020
	CENTER	BUDGET	BUDGET
The second of the second secon	2122222	(\$90,000)	(\$90,000)
Transfer to CVL OUTREACH - DESIGNATED	21830003		
Transfer to ACKERMAN OPERATIONS- DESIGNATE		\$0	(\$15,049)
Transfer to ARCHER HOUSING	22030001	(\$160,000)	(\$160,000)
Transfer to HONORS ADVISEMENT	22030002	(\$30,000)	(\$30,000)
Transfer to NMSP OPERATIONS	22030003	(\$50,000)	(\$60,000)
Transfer to PHI KAPPA PHI OPERATIONS - DT		(\$20,000)	(\$20,000)
Transfer to HONORS OPERATIONS - DESIGNATED		(\$1,020,259)	(\$994,382)
Transfer to CV COURSES - DESIGNATED	22030007	(\$320,000)	(\$330,000)
Transfer to TERRY SCHOLARSHIP PROGRAM - DT		(\$190,700)	(\$167,222)
Transfer to NATIONAL MERIT FY15 STIPEND	22030012	(\$64,500)	(\$64,500)
Transfer to NATIONAL MERIT FY16 STIPEND	22030013	(\$983,800)	(\$983,800)
Transfer to NATIONAL MERIT FY17 STIPEND	22030014	(\$1,541,900)	(\$1,541,900)
Transfer to NATIONAL MERIT FY18 STPEND	22030016	(\$2,069,150)	(\$2,069,150)
Transfer to NATIONAL MERIT FY19 STIPEND	22030018	(\$1,202,045)	(\$1,202,045)
Transfer to DEAN HONORS OPER - DESIGNATED	22030019	(\$187,272)	(\$191,953)
Transfer to DEBATE PROGRAM SUPPORT	22130001	(\$196,057)	(\$198,725)
Transfer to SCHOLAR - DEBATE	22130002	(\$87,130)	(\$87,130)
Transfer to THEATER AND DANCE	31030003	(\$88,000)	(\$100,000)
Transfer to A&H DEANS - OPERATING	31030007	(\$245,000)	(\$248,000)
Transfer to A&H - TA	31030011	(\$1,080,000)	(\$1,065,000)
Transfer to A&H - TA SUMMER	31030012	(\$80,000)	(\$55,000)
Transfer to CENTER FOR VALUES	31030019	(\$50,000)	(\$50,000)
Transfer to A&H PROGRAM STAFF SALARIES	31030020	(\$621,527)	(\$151,000)
Transfer to A&H FS - 3000	31030021	(\$1,029,817)	(\$1,310,041)
Transfer to AH VISUAL ARTS	31030712	(\$115,000)	(\$20,000)
Transfer to A &P CURRICULAR ACCOUNT	31230005	(\$50,000)	(\$63,000)
Transfer to A &P SEASON BUDGET	31230006	(\$64,000)	(\$74,000)
Transfer to NS&M DEANS - OPERATING	32130004	(\$1,032,485)	(\$1,235,192)
Transfer to DT SI CENTER DEANS	32130024	(\$224,956)	(\$229,455)
Transfer to NS&M CHEMISTRY - OPERATING	32230003	(\$150,000)	(\$150,000)
Transfer to NS&M - TA CHEMISTRY	32230005	(\$1,200,000)	(\$1,200,000)
Transfer to NS&M - TA CHEMISTRY SUMMER	32230007	(\$200,000)	(\$200,000)
Transfer to RSH DEVELOPMENT DT CHEM	32230016	(\$117,936)	\$0
Transfer to STARTUP - JIYONG LEE - DESIG	32230019	(\$42,654)	\$0
Transfer to NS&M FS - CHEM NTT	32230027	(\$453,041)	(\$392,000)
Transfer to NS&M GEOSCIENCE - OPERATING	32330002	(\$50,000)	(\$55,000)
Transfer to NS&M - TA GEOSCIENCE	32330004	(\$280,000)	(\$280,000)
Transfer to NS&M - TA GEOSCIENCE SUM	32330006	(\$35,000)	(\$70,000)
Transfer to RSH DEVELOPMENT DT GEO	32330010	(\$50,000)	(\$50,000)
Transfer to NS&M TA LITHOSPHERIC	32330012	(\$35,000)	\$0
Transfer to DES NSM FS GEOSCI NTT	32330014	\$0	(\$55,000)
Transfer to NS&M MATH - OPERATING	32430002	(\$45,000)	(\$45,000)
Transfer to NS&M - TA MATH SCIENCE	32430004	(\$1,539,000)	(\$1,539,000)
Transfer to NS&M - TA MATH SCI SUMMER	32430006	(\$200,000)	(\$450,000)
Transfer to DES NSM FS MATH NTT	32430026	\$0	(\$220,000)
Transfer to NS&M BIOLOGY - OPERATING	32530002	(\$70,000)	(\$70,000)
Transfer to NS&M - TA BIOLOGY	32530004	(\$855,000)	(\$855,000)

Transfer to NSAM - TA BIOLOGY SUMMER 32530026 (\$200,000) (\$200,000) Transfer to NSAM PS - BIOLOGY ACADEMIC 32530021 (\$184,946) (\$200,000) Transfer to NSAM PS - BIOLOGY NTT ST 32530021 (\$184,946) (\$0 Transfer to NSAM PS - BIOLOGY NTT ST 32530021 (\$0 Transfer to NSAM PS - BIOLOGY NTT ST 32530021 (\$0 Transfer to NSAM PS - BIOLOGY NTT ST 32530021 (\$0 Transfer to NSAM PS - BIOLOGY NTT ST 32530021 (\$0 Transfer to NSAM PS - BIOLOGY NTT ST 32530021 (\$0 Transfer to NSAM PS - BIOLOGY NTT ST 32530021 (\$0 Transfer to NSAM PS - BIOLOGY NTT ST 32730006 (\$825,000) (\$925,000) Transfer to NSAM - TA PHYSICS 32730006 (\$825,000) (\$825,000) Transfer to NSAM TO PHYSICS - ACADEMIC 32730015 (\$2,424,134) (\$0 Transfer to NSAM DT PHYSICS - ACADEMIC 32730015 (\$2,424,134) (\$0 Transfer to SSA NS PS PHYSICS NTT 32730015 (\$2,424,134) (\$0 Transfer to NSAM TO PHYSICS NTT 32730015 (\$2,426,134) (\$0 Transfer to NSAM ST PHYSICS NTT 32730016 (\$109,371) (\$50,000) Transfer to NSAM TA SCIENCE EDUCATION 32830007 (\$70,000) (\$70,000) (\$26,900) Transfer to NSAM - TA SCIENCE EDUCATION 32830007 (\$70,000) (\$70,000) (\$71,000) Transfer to NSAM - TA SCIENCE EDUCATION 32830007 (\$70,000) (\$70,000) (\$71,000) Transfer to NSAM - TA SCIENCE EDUCATION 32830001 (\$00,000) (\$15,73,14) Transfer to HANSON CENTER 32930011 (\$100,000) (\$15,73,14) Transfer to ROSCONSTON CENTER 32930011 (\$200,000) (\$68,861) Transfer to ROSCONSTON CENTER 32930011 (\$200,000) (\$68,861) Transfer to ROSCONSTON CENTER 31030026 (\$15,000) (\$68,861) Transfer to ROSCONSTON CENTER 31030027 (\$5,000) (\$68,861) Transfer to ROSCONSTON CENTER 31030027 (\$5,000) (\$68,861) Transfer to EPPS DEANS TUDENT ENRICHMENT 31030028 (\$50,000) (\$61,000) Transfer to EPPS PRM STUDENT ENRICHMENT 31030028 (\$50,000) (\$62,500) Transfer to EPPS PRM STUDENT ENRICHMENT 31030034 (\$50,000) (\$62,500) Transfer to EPPS PRM STUDENT ENRICHMENT 31030037 (\$50,000) (\$62,500) Transfer to EPPS - TA STIPEND CRIM 31030037 (\$50,000) (\$62,500) Transfer to EPPS - TA STIPEND CRIM 31030037 (\$60,000) (\$60,000) (\$60,000) Transfer to EPPS - TA STIPEND CRIM		COST	2018-2019	2019-2020
Transfer to NSAM FS - BIOLOGY ACADEMIC 32530020 (\$184,946) 90 (\$121,000) Transfer to NSAM FS - BIOLOGY NTT 32530021 \$0 (\$121,000) Transfer to NSAM PHYSICS - OPERATING 32730004 (\$95,000) (\$95,000) (\$95,000) (\$95,000) Transfer to NSAM - TA PHYSICS 32730006 (\$925,000) (\$95,000) (\$95,000) Transfer to NSAM - TA PHYSICS 32730006 (\$925,000) (\$95,000) (\$15,000) Transfer to NSAM - TA PHYSICS SUMMER 32730009 (\$115,000) (\$165,000) Transfer to NSAM - TA PHYSICS SUMMER 32730015 (\$24,024,114) \$0 (\$100,000) Transfer to RSAM DEVELOPMENT DT PHYS 32730015 (\$24,024,114) \$0 (\$100,000) Transfer to DSAN DT PHYSICS - ACADEMIC 32730015 (\$100,000) \$100,000] \$100,		CENTER	BUDGET	BUDGET
Transfer to NSAM PS - BIOLOGY ACADEMIC 32530020 (\$184,946) 90 (\$121,000) Transfer to NSAM PS - BIOLOGY NTT 32530021 \$0 (\$121,000) Transfer to NSAM PHYSICS - OPERATING 32730004 (\$95,000) (\$95,000) (\$95,000) (\$75,000) Transfer to NSAM - TA PHYSICS 32730006 (\$9325,000) (\$925,00				
Transfer to NSAM FS - BIOLOCY NTT 32530021 \$0 (\$121,000) Transfer to NSAM PHYSICS - OPERATING 32730004 (\$617,984) \$0 Transfer to NSAM PHYSICS 32730006 (\$825,000) (\$95,000) Transfer to NSAM - TA PHYSICS 32730006 (\$825,000) (\$825,000) Transfer to NSAM - TA PHYSICS 32730006 (\$825,000) (\$625,000) Transfer to NSAM - TA PHYSICS 32730016 (\$115,000) (\$165,000) Transfer to NSAM - TA PHYSICS 32730015 (\$2,426,134) \$0 Transfer to NSAM DT PHYSICS - ACADEMIC 32730015 (\$2,426,134) \$0 Transfer to NSAM DT PHYSICS - ACADEMIC 32730015 (\$2,426,134) \$0 Transfer to RSH DEVELOPMENT DT PHYS 32730016 (\$10,9371) (\$50,000) Transfer to DES NSM PS PHYSICS NTT 32730023 \$0 (\$40,000) Transfer to NSAM - TA SCIENCE EDUCATION 32830007 (\$26,900) (\$26,900) Transfer to NSAM - TA SCIENCE EDUCATION 32830007 (\$70,000) (\$70,000) Transfer to DES NSM PS SCIED NTT 32830007 (\$70,000) (\$70,000) Transfer to DES NSM PS SCIED NTT 32830007 (\$70,000) (\$70,000) Transfer to DES NSM PS SCIED NTT 32830007 (\$70,000) (\$51,000) Transfer to DES NSM PS SCIED NTT 32830007 (\$70,000) (\$51,000) Transfer to DES NSM PS SCIED NTT 3293001 (\$100,000) (\$157,314) Transfer to DES NSM PS SCIED NTT 3293001 (\$100,000) (\$157,314) Transfer to DES NSM PS SCIED NTT 3293001 (\$100,000) (\$157,314) Transfer to DES NSM PS SCIED NTT 3293001 (\$100,000) (\$157,314) Transfer to DES NSM PS SCIED NTT 3293001 (\$100,000) (\$157,314) Transfer to DES NSM PS SCIED NTT 3293001 (\$100,000) (\$150,000) Transfer to DES NSM PS SCIED NTT 3293001 (\$100,000) (\$150,000) Transfer to DES NSM PS SCIED NTT 3293001 (\$100,000) (\$150,000) Transfer to DES NSM PS SCIED NTT 3293001 (\$100,000) (\$150,000) Transfer to DES NSM PS SCIED NTT 3293001 (\$100,000) (\$100,000) Transfer to DES NSM PS SCIED NTT 3293001 (\$100,000) (\$100,000) Transfer to DES NSM PS SCIED NTT 3293001 (\$100,000) (\$100,000) Transfer to DES NSM PS SCIED NTT 3293001 (\$100,000) (\$100,000) Transfer to DES NSM PS SCIED NTT 3293001 (\$100,000) (\$100,000) Transfer to DES NSM PS SCIED NTT 3293001 (\$100,000) (\$100,000) Transfer to DES NSM PS SCIED NTT 3293001 (\$100,000) (\$				
Transfer to RSH DEVELOPMENT DT MAC INSTI 32630004 (\$617,984) (\$95,000) (\$95,000) Transfer to NSGM PHYSICS 32730006 (\$825,000) (\$95,000) Transfer to NSGM - TA PHYSICS 32730006 (\$825,000) (\$825,000) Transfer to NSGM - TA PHYSICS SUMMER 32730009 (\$115,000) (\$165,000) Transfer to NSGM - TRA PHYSICS - ACADEMIC 32730016 (\$109,371) (\$50,000) Transfer to RSH DEVELOPMENT DT PHYS 32730016 (\$109,371) (\$50,000) Transfer to RSH DEVELOPMENT DT PHYS 32730016 (\$109,371) (\$50,000) Transfer to NSGM SHYSICS NTT 32730023 \$0 (\$26,900) (\$26,900) Transfer to NSGM SCI ED - OPERATING 32830005 (\$26,900) (\$26,900) (\$26,900) Transfer to NSGM - TA SCIENCE EDUCATION 32830007 (\$70,000) (\$70,000) Transfer to NSGM - TA SCIENCE ED SUMMER 32830009 \$0 (\$50,000) Transfer to DES NSM FS SCIED NTT 32830015 \$0 (\$11,000) (\$157,314) Transfer to DES NSM FS SCIED NTT 32830015 \$0 (\$11,000) (\$157,314) Transfer to DES NSM FS SCIED NTT 32830015 (\$20,000) (\$68,861) Transfer to RSCH SUPP - SEPE ACC 33030026 (\$15,000) (\$157,314) Transfer to RSCH SUPP - SEPE ACC 33030026 (\$15,000) (\$15,000) Transfer to RSCH SUPP - SEPE ACC 33030026 (\$15,000) (\$28,500) (\$28,500) Transfer to RSCH SUPP - SEPE ACC 33030026 (\$15,000) (\$28,500) (\$28,500) Transfer to RSCH SUPP - SEPE ACC 33030026 (\$15,000) (\$28,500) (\$28,				
Transfer to NSEM PHYSICS - OPERATING 32730004 (\$95,000) (\$855,000) (\$825,000) Transfer to NSEM - TA PHYSICS SUMMER 32730009 (\$115,000) (\$165,000) Transfer to NSEM - TA PHYSICS SUMMER 32730015 (\$2,426,134) \$0 (\$165,000) Transfer to NSEM DT PHYSICS - ACADEMIC 32730015 (\$2,426,134) \$0 (\$400,000) Transfer to DSE NSM FS PHYSICS NTT 32730016 (\$109,371) (\$50,000) Transfer to DSE NSM FS PHYSICS NTT 32730023 \$0 (\$40,000) Transfer to DSE NSM FS PHYSICS NTT 32730023 \$0 (\$40,000) Transfer to NSEM SCI ED - OPERATING 32830005 (\$26,900) (\$26,900) Transfer to NSEM - TA SCIENCE EDUCATION 32830007 (\$70,000) (\$70,000) Transfer to NSEM - TA SCIENCE EDUCATION 32830009 \$0 (\$50,000) Transfer to DSE NSM FS SCIED NTT 32830015 \$0 (\$50,000) Transfer to DSE NSM FS SCIED NTT 32830015 \$0 (\$50,000) Transfer to DSE NSM FS SCIED NTT 32830015 \$0 (\$50,000) Transfer to DSE NSM FS SCIED NTT 32830015 \$0 (\$50,000) (\$151,000) Transfer to EPPS DEANS OFFICE - OPERATING 33030015 (\$20,000) (\$157,314) Transfer to EPPS DEANS OFFICE - OPERATING 33030026 (\$15,000) (\$68,861) Transfer to DECONTATION CENTER 33030027 (\$5,000) (\$68,861) Transfer to DECONTATION CENTER 33030027 (\$5,000) (\$61,000) Transfer to EPPS PND STUDENT ERRICHMENT 33030027 (\$5,000) (\$51,000) Transfer to GEOGRAPHY GIS FRO BUDGET - DT 33030032 (\$50,000) (\$51,000) Transfer to GEOGRAPHY GIS FRO BUDGET - DT 33030034 (\$16,250) (\$26,500) (\$26,500) Transfer to GEOGRAPHY GIS FRO BUDGET - DT 33030035 (\$29,250) (\$29,250) (\$29,250) (\$20,000) Transfer to EPPS FRO BUDGET - DT 33030036 (\$26,750) (\$26,750) (\$26,750) Transfer to EPPS TA STIPEND CRIM 33030036 (\$26,750) (\$26,750) (\$26,750) Transfer to EPPS TA STIPEND CRIM 33030036 (\$26,750) (\$26,750				
Transfer to NSEM - TA PHYSICS 32730006 (\$825,000) (\$825,000) Transfer to NSEM - TA PHYSICS SUMMER 32730019 (\$115,000) (\$165,000) Transfer to NSEM DT PHYSICS - ACADEMIC 32730015 (\$2,46,134) \$0 Transfer to RSH DEVELOPMENT DT PHYS 32730016 (\$109,371) (\$50,000) Transfer to RSH DEVELOPMENT DT PHYS 32730016 (\$109,371) (\$50,000) Transfer to DSE NSM FS PHYSICS NTT 32730023 \$0 (\$26,900) (\$26,900) Transfer to NSEM - TA SCIENCE DUCATION 32830005 (\$26,900) (\$26,900) Transfer to NSEM - TA SCIENCE DUCATION 32830007 (\$70,000) (\$70,000) Transfer to NSEM - TA SCIENCE DUCATION 32830007 (\$70,000) Transfer to DSE NSM FS SCIED NTT 32830015 \$0 (\$11,000) Transfer to DSE NSM FS SCIED NTT 32830015 \$0 (\$11,000) Transfer to DES NSM FS SCIED NTT 32830015 \$0 (\$11,000) Transfer to DSE NSM FS SCIED NTT 32830015 (\$20,000) (\$157,314) Transfer to DSE NSM FS SCIED NTT 32830015 (\$20,000) (\$68,861) Transfer to RSCC SUPP - EPPS ARC 33030026 (\$15,000) (\$157,314) Transfer to RSCC SUPP - EPPS ARC 33030026 (\$15,000) (\$158,000) Transfer to RSCC SUPP - EPPS ARC 33030028 (\$50,000) (\$51,000) Transfer to CEDS NSM STUDENT ERRICHMENT 33030028 (\$50,000) (\$51,000) Transfer to CEDS RNG BUDGET - DT 33030033 (\$30,500) (\$31,500) Transfer to CEDS RNG BUDGET - DT 33030033 (\$30,500) (\$31,500) Transfer to CEDCRAPHY GIS PRG BUDGET - DT 33030034 (\$16,250) Transfer to CEDCRAPHY GIS PRG BUDGET - DT 33030035 (\$29,250) Transfer to DPPS PROGRAM ACCOUNT 33030036 (\$26,750) (\$26,750) Transfer to EPPS - TA STIFEND CRIM 33030036 (\$26,750) (\$29,250) Transfer to EPPS - TA STIFEND CRIM 33030037 (\$20,000) Transfer to EPPS - TA STIFEND CRIM 33030036 (\$26,750) (\$20,000) Transfer to EPPS - TA STIFEND POL 33030036 (\$235,801) (\$20,000) Transfer to EPPS - TA STIFEND POL 33030036 (\$20,6750) (\$20,000) Transfer to EPPS - TA STIFEND POL 33030036 (\$20,6750) (\$20,000) Transfer to EPPS - TA STIFEND POL 33030036 (\$20,6750) (\$20,000) Transfer to EPPS - TA STIFEND POL 33030036 (\$20,6750) (\$20,000) Transfer to EPPS - TA STIFEND POL 33030036 (\$20,000) (\$20,000) Transfer to EPPS - TA STIFEND POL 3303003				
Transfer to NSAM DT PHYSICS SUMMER 32730019 (\$115,000) (\$165,000) Transfer to NSAM DT PHYSICS - ACADEMIC 32730015 (\$2,426,134) \$0 Transfer to RSH DEVELOPMENT DT PHYS 32730016 (\$109,371) (\$50,000) Transfer to DES NSM FS PHYSICS NTT 32730023 \$0 (\$40,000) Transfer to NSAM SCI ED - OPERATING 32830007 (\$26,900) (\$26,900) (\$26,900) Transfer to NSAM SCI ED - OPERATING 32830007 (\$70,000) (\$70,000) (\$70,000) Transfer to NSAM SCI ED - OPERATING 32830007 (\$70,000) (\$70,000) Transfer to DES NSM FS SCIED NTT 32830007 (\$70,000) (\$70,000) (\$71,000) Transfer to DES NSM FS SCIED NTT 32830015 (\$100,000) (\$157,314) Transfer to DES NSM FS SCIED NTT 32830015 (\$20,000) (\$157,314) Transfer to DES NSM SS SCIED NTT 32830015 (\$20,000) (\$157,314) Transfer to DES NSM SS SCIED NTT 32830015 (\$20,000) (\$157,314) Transfer to DES NSM SS SCIED NTT 32830015 (\$20,000) (\$150,000) (\$157,314) Transfer to RECH SUPP - BPES ARC 33030026 (\$150,000) (\$150,000) (\$157,000) Transfer to DES NSM SUDENT ENRICHMENT 33030026 (\$150,000) (\$150,000) (\$150,000) Transfer to DEPS NUM SUDENT ENRICHMENT 33030028 (\$50,000) (\$28,500) (\$28,500) (\$28,500) (\$28,500) (\$28,500) (\$28,500) Transfer to GEOGRAPHY GIS PRG BUDGET - DT 33030033 (\$30,500) (\$30,500) (\$30,500) Transfer to GEOGRAPHY GIS PRG BUDGET - DT 33030034 (\$16,250) (\$29,250) Transfer to PPE RECOGRAM SUDGET 33030036 (\$26,550) (\$29,250) Transfer to PPE RECOGRAM ACCOUNT 33030037 (\$20,000) (
Transfer to NSAM DT FHYSICS - ACADEMIC 32730015 (\$2,426,134) \$0 Transfer to REA DEVELOPMENT DT PHYS 32730016 (\$109,371) (\$50,000) Transfer to DES NSM FS PHYSICS NTT 32730023 \$0 (\$40,000) Transfer to NSAM SCI ED - OPERATING 32830005 (\$26,900) (\$26,900) Transfer to NSAM - TA SCIENCE EDUCATION 32830007 (\$70,000) Transfer to NSAM - TA SCIENCE EDUCATION 32830009 \$0 (\$50,000) Transfer to DES NEM FS SCIED NTT 32830015 (\$00,000) Transfer to DES NEM FS SCIED NTT 32830015 (\$00,000) Transfer to DES NEM FS SCIED NTT 32830015 (\$100,000) (\$115,314) Transfer to EPES DEAMS OFFICE - OPERATING 3303015 (\$20,000) (\$58,861) Transfer to RECO SUPP - EPES ARC 33030026 (\$15,000) (\$51,000) Transfer to RECOTIATION CENTER 33030027 (\$5,000) (\$51,000) Transfer to RECOTIATION CENTER 33030027 (\$5,000) (\$51,000) Transfer to RECOTIATION CENTER 33030027 (\$5,000) (\$51,000) Transfer to RECOTIATION CENTER 33030028 (\$50,000) (\$51,000) Transfer to CSP PROGRAM BUDGET 33030033 (\$50,500) (\$22,500) Transfer to GEORAPHY GIS FRG BUDGET - DT 33030033 (\$22,500) (\$23,500) Transfer to GOVT POL SCI FRG BUDGET - DT 33030034 (\$16,250) (\$22,500) Transfer to GOVT POL SCI FRG BUDGET - DT 33030036 (\$26,750) (\$22,750) Transfer to EPES - TA STIPEND CRIM 33030037 (\$20,000) Transfer to EPES - TA STIPEND CRIM 33030037 (\$20,000) Transfer to EPES - TA STIPEND CRIM 33030037 (\$20,000) Transfer to EPES - TA STIPEND CRIM 33030045 (\$66,277) (\$145,072) Transfer to EPES - TA STIPEND DRIM 33030047 (\$104,800) (\$135,000) Transfer to EPES - TA STIPEND DRIM 33030049 (\$91,000) (\$130,000) Transfer to EPES - TA STIPEND PRIM 33030049 (\$91,000) (\$130,000) Transfer to EPES - TA STIPEND PRIM 33030049 (\$91,000) (\$130,000) Transfer to EPES - TA STIPEND PRIM 33030049 (\$91,000) (\$130,000) Transfer to EPES - TA STIPEND PRIM 33030049 (\$91,000) (\$100,000) Transfer to EPES - TA STIPEND PRIM 33030050 (\$10,000) (\$100,000) Transfer to EPES - TA STIPEND PRIM 33030050 (\$10,000) (\$100,000) Transfer to EPES - TA STIPEND PRIM 33030050 (\$10,000) (\$100,000) Transfer to EPES - TA STIPEND PRIM 33030050 (\$10,000)				
Transfer to DES NSM FS PHYSICS NTT 32730016 (\$109,371) (\$50,000) Transfer to DES NSM FS PHYSICS NTT 32730023 \$0 (\$40,000) Transfer to NSAM SCI ED - OPERATING 32830005 (\$26,900) (\$26,900) Transfer to NSAM SCI ED - OPERATING 32830007 (\$70,000) (\$70,000) Transfer to NSAM TA SCIENCE EDUCATION 32830007 (\$70,000) (\$70,000) Transfer to DES NSM FS SCIED NTT 32830007 \$0 (\$50,000) Transfer to DES NSM FS SCIED NTT 32830015 \$0 (\$11,000) Transfer to DES NSM FS SCIED NTT 32830015 (\$10,000) (\$157,1314) Transfer to EPENS DENS OFFICE - OPERATING 33030015 (\$20,000) (\$68,861) Transfer to RSCH SUPP - EPPS ARC 33030026 (\$15,000) (\$68,861) Transfer to NEGOTIATION CENTER 33030026 (\$15,000) (\$15,000) Transfer to DES NSM FS TUDENT ENRICHMENT 30300028 (\$50,000) (\$51,000) Transfer to EPPS PRM STUDENT ENRICHMENT 30300028 (\$50,000) (\$51,000) Transfer to EPPS PRM STUDENT ENRICHMENT 30300028 (\$50,000) (\$51,000) Transfer to GCONAMIC PROGRAM BUNGET DT 30300033 (\$26,500) (\$28,500) Transfer to GCONAMIC PROGRAM BUNGET DT 30300034 (\$16,250) (\$16,250) Transfer to GCONAMIC PROGRAM BUNGET DT 30300034 (\$16,250) (\$29,250) Transfer to FPPE PROGRAM ACCOUNT 30300036 (\$29,250) (\$29,250) Transfer to PPPE PROGRAM ACCOUNT 30300036 (\$26,750) (\$26,750) Transfer to EPPS TA STIPEND CRIM 3030036 (\$26,750) (\$27,000) Transfer to EPPS TA STIPEND ECON 30300046 (\$235,801) (\$270,000) Transfer to EPPS TA STIPEND ECON 30300046 (\$235,801) (\$270,000) Transfer to EPPS TA STIPEND DIS 30300047 (\$104,800) (\$135,000) Transfer to EPPS TA STIPEND PNM 30300049 (\$91,700) (\$100,000) Transfer to EPPS TA STIPEND PNM 30300050 (\$170,301) (\$216,000) Transfer to EPPS TA STIPEND PNM 30300050 (\$170,301) (\$216,000) Transfer to EPPS TA STIPEND PNM 30300050 (\$170,301) (\$216,000) Transfer to EPPS GRADUATE PROGRAM ADMIN SA 30300050 (\$170,301) (\$216,000) Transfer to EPPS TA STIPEND THE PPS 30300061 (\$1,667,556) (\$267,829) Transfer to EPPS TA STIPEND THE PPS 30300061 (\$1,667,556) (\$267,829) Transfer to EPPS TA STIPEND THE PPS 30300061 (\$1,000) (\$1,000,000) Transfer to JSOM - TA ELIGATION ADMIN SA 3				
Transfer to DES NSM FS PHYSICS NTT 32730023 \$0 (\$40,000) Transfer to NSSM SCI ED - OPERATING 32830005 (\$26,900) (\$26,900) Transfer to NSSM - TA SCIENCE EDUCATION 32830007 (\$70,000) (\$70,000) Transfer to NSSM - TA SCIENCE ED SUMMER 32830007 \$0 (\$50,000) Transfer to DES NSM FS SCIED NTT 32830001 (\$100,000) (\$157,314) Transfer to HANSON CENTER 32830015 \$0 (\$11,000) Transfer to EPS DEANS OFFICE - OPERATING 33030015 (\$20,000) (\$68,861) Transfer to RSCH SUPP - EPPS ARC 33030026 (\$15,000) (\$15,000) Transfer to NEGOTIATION CENTER 33030026 (\$15,000) (\$15,000) Transfer to NEGOTIATION CENTER 33030026 (\$50,000) (\$0,000) Transfer to EPPS PRM STUDENT ENRICHMENT 33030028 (\$50,000) (\$0,000) Transfer to CJS PROCRAM BUDGET - DT 33030032 (\$28,500) (\$28,500) Transfer to GEOGRAPHY GIS PRG BUDGET - DT 33030033 (\$30,500) (\$30,500) Transfer to GEOGRAPHY GIS PRG BUDGET - DT 33030034 (\$16,250) (\$16,250) Transfer to GEOGRAPHY GIS PRG BUDGET - DT 33030034 (\$16,250) (\$29,250) Transfer to PPPE PROGRAM ACT - DESIGNATED 33030037 (\$20,000) (\$20,000) Transfer to PNM PROGRAM ACT - DESIGNATED 33030037 (\$20,000) (\$20,000) Transfer to EPPS - TA STIPEND CRIM 33030045 (\$66,277) (\$145,072) Transfer to EPPS - TA STIPEND CRIM 33030046 (\$235,801) (\$270,000) Transfer to EPPS - TA STIPEND CRIM 33030046 (\$235,801) (\$270,000) Transfer to EPPS - TA STIPEND GIS 33030047 (\$104,800) (\$135,000) Transfer to EPPS - TA STIPEND GIS 33030047 (\$104,800) (\$135,000) Transfer to EPPS - TA STIPEND GIS 33030049 (\$99,1,700) (\$108,000) Transfer to EPPS - TA STIPEND GIS 33030049 (\$99,1,700) (\$108,000) Transfer to EPPS - TA STIPEND THE STIPEND GIS 33030049 (\$99,1,700) (\$108,000) Transfer to EPPS - TA STIPEND THE STIPEND GIS 33030049 (\$99,1,700) (\$108,000) Transfer to EPPS - TA STIPEND THE STIPEND GIS 33030049 (\$99,1,700) (\$108,000) Transfer to EPPS FS - TA STIPEND THE STIPEND GIS 33030049 (\$99,1,700) (\$108,000) Transfer to EPPS FS - TA STIPEND THE STIPEND GIS 33030049 (\$90,000) (\$100,000) Transfer to EPPS FS - TA STIPEND THE STIPEND GIS 33030050 (\$100,000) (\$100,000) Transfer t				
Transfer to NSAM SCI ED - OPERATING 32830005 (\$26,900) (\$26,900) (\$70,000) Transfer to NSAM - TA SCIENCE EDUCATION 32830007 (\$70,000) (\$				
Transfer to NSAM - TA SCIENCE EDUCATION 32830007 (\$70,000) (\$70,000) Transfer to NSAM - TA SCIENCE ED SUMMER 32830009 \$0 (\$50,000) Transfer to DES NEM FS SCIED NTT 32830015 \$0 (\$11,000) (\$157,314) Transfer to DES NEM FS SCIED NTT 32830015 (\$20,000) (\$157,314) Transfer to EPPS DEANS OFFICE - OPERATING 33030015 (\$20,000) (\$6157,314) Transfer to EPPS DEANS OFFICE - OPERATING 33030026 (\$15,000) (\$615,000) Transfer to NEGOTIATION CENTER 3030026 (\$15,000) (\$15,000) Transfer to NEGOTIATION CENTER 3030028 (\$50,000) (\$25,000) (\$28,500) Transfer to DISTOR MEMBERS AND ADMINISTRATION CENTER 3030028 (\$50,000) (\$28,500) (\$28,500) Transfer to CUS PROGRAM BUDGET - DT 3030032 (\$28,500) (\$28,500) (\$28,500) Transfer to GOOTONIC PROGRAM BUDGET - DT 3030033 (\$30,500) (\$30,500) (\$30,500) Transfer to GOOTONIC PROGRAM BUDGET - DT 3030034 (\$16,250) (\$29,250) (\$29,250) Transfer to GOTT POL SCI PRG BUDGET - DT 30300035 (\$29,250) (\$29,250) (\$29,250) Transfer to PPPE PROGRAM ACT - DESIGNATED 3030036 (\$26,750) (\$26,750) (\$26,750) Transfer to EPPS - TA STIPEND CRIM 3030037 (\$20,000) (\$20,000) Transfer to EPPS - TA STIPEND CRIM 3030045 (\$66,277) (\$145,072) Transfer to EPPS - TA STIPEND CRIM 3030045 (\$66,277) (\$145,072) Transfer to EPPS - TA STIPEND DECIN 3030046 (\$255,801) (\$270,000) Transfer to EPPS - TA STIPEND PAL 3030046 (\$255,801) (\$270,000) Transfer to EPPS - TA STIPEND PAL 3030048 (\$16,000) Transfer to EPPS - TA STIPEND PAL 3030048 (\$16,000) Transfer to EPPS - TA STIPEND PAL 3030048 (\$16,000) (\$100,000) Transfer to EPPS - TA STIPEND PAL 3030048 (\$10,000) (\$100,000) Transfer to EPPS - TA STIPEND PAL 3030048 (\$10,000) (\$100,000) Transfer to EPPS - TA STIPEND PAL 3030048 (\$10,000) (\$100,000) Transfer to EPPS - TA STIPEND PAL 3030048 (\$10,000) (\$100,000) Transfer to EPPS - TA STIPEND PAL 3030049 (\$100,000) (\$100,000) Transfer to EPPS - TA STIPEND PAL 3030049 (\$100,000) (\$100,000) (\$100,000) Transfer to EPPS FS - NTT 3030040 (\$100,000) (\$100,000) (\$100,000) (\$100,000) (\$100,000) (\$100,000) (\$100,000) (\$100,000) (\$100,000) (\$100,000) (\$100,0				
Transfer to DES NSM FS SCIED NTT 32830005 \$0 (\$10,000) Transfer to DES NSM FS SCIED NTT 32830015 \$0 (\$11,000) Transfer to HANSON CENTER 32930001 (\$100,000) (\$157,314) Transfer to BPPS DEANS OFFICE - OPERATING 33030015 (\$20,000) (\$68,861) Transfer to RSCH SUPP - BPPS ARC 33030026 (\$15,000) (\$15,000) Transfer to NEGOTIATION CENTER 33030027 (\$5,000) \$0 Transfer to DESPS DEANS SUPP - BPPS ARC 33030027 (\$5,000) \$0 Transfer to DESPS DEANS SUPP - BPPS ARC 33030027 (\$5,000) \$0 Transfer to DESPS DEANS SUPP - BPPS ARC 33030027 (\$5,000) \$0 Transfer to DESPS DEANS SUPP - BPPS ARC 33030027 (\$5,000) \$0 Transfer to DESPS DEANS SUPP - BPPS ARC 33030028 (\$50,000) \$0 Transfer to DESPS DEANS SUPP - BPPS ARC 33030028 (\$50,000) \$0 Transfer to DECONOMIC PROGRAM BUDGET - DT 33030032 (\$28,500) \$28,500) Transfer to GEOGRAPHY GIS PRO BUDGET - DT 33030033 (\$30,500) \$30,500) Transfer to GOVT POL SCI PRG BUDGET - DT 33030035 (\$29,250) \$29,250) Transfer to PPPE PROGRAM ACCOUNT 33030036 (\$26,550) \$26,750) Transfer to PPPE PROGRAM ACCOUNT 33030036 (\$26,550) \$26,750 Transfer to DEPPS - TA STIFEND CRIM 33030046 (\$235,801) \$20,000) Transfer to DEPPS - TA STIFEND CRIM 33030046 (\$235,801) \$20,000) Transfer to DEPPS - TA STIFEND GIS 33030046 (\$235,801) \$210,000) Transfer to DEPPS - TA STIFEND PNM 33030049 \$210,000 Transfer to DEPPS - TA STIFEND PLS SI 33030049 \$210,000 Transfer to DEPPS - TA STIFEND PNM 30300049 \$210,000 Transfer to DEPPS - TA STIFEND PNM 30300049 \$210,000 Transfer to DEPPS - TA STIFEND PNM 3030005 \$210,000 Transfer to DEPPS FS - TA STIFEND PNM 3030005 \$210,000 Transfer to DEPPS FS - TA STIFEND PNM 3030005 \$210,000 Transfer to DEPPS FS - TA STIFEND PNM 3030006 \$216,000 Transfer to DEPPS FS - TA STIFEND PNM 3030006 \$216,000 Transfer to DEPPS FS - TA STIFEND PNM 3030006 \$216,000 Transfer to DEPPS FS - TA STIFEND PNM 3030006 \$216,000 Transfer to DEPPS FS - TA STIFEND PNM 3030006 \$216,000 Transfer to DEPPS FS - TA STIFEND PNM 3030006 \$216,000 Transfer to DEPPS FS - TA STIFEND PNM 3030006 \$216,000 Transfer to DEPPS FS - TA STIFEND PNM 3				
Transfer to DES NSM FS SCIED NTT 32830015 \$0 (\$11,000) Transfer to HANSON CENTER 32930001 (\$100,000) (\$157,114) Transfer to EPPS DEARS OFFICE - OPERATING 32930001 (\$20,000) (\$68,851) Transfer to RSCH SUPP - EPPS ARC 33030026 (\$15,000) (\$15,000) Transfer to NEGOTIATION CENTER 33030027 (\$5,000) \$0 Transfer to EPPS DEARS OFFICE - OPERATING 33030027 (\$5,000) (\$15,000) Transfer to CUS PROGRAM BUDGET - DT 33030028 (\$50,000) (\$51,000) Transfer to CUS PROGRAM BUDGET - DT 33030032 (\$28,500) (\$28,500) Transfer to GEOGRAPHY GIS PRG BUDGET - DT 33030033 (\$30,500) (\$30,500) Transfer to GEOGRAPHY GIS PRG BUDGET - DT 33030033 (\$30,500) (\$29,250) Transfer to GEOGRAPHY GIS PRG BUDGET - DT 33030035 (\$29,250) (\$29,250) Transfer to PPPE PROGRAM ACT - DESIGNATED 33030036 (\$26,750) (\$26,750) Transfer to PPM PROGRAM ACT - DESIGNATED 33030036 (\$26,750) (\$20,000) Transfer to PPM PROGRAM ACT - DESIGNATED 33030036 (\$26,750) (\$20,000) Transfer to EPPS - TA STIPEND CRIM 33030036 (\$26,750) (\$20,000) Transfer to EPPS - TA STIPEND CRIM 33030045 (\$66,277) (\$145,072) Transfer to EPPS - TA STIPEND DECON 33030046 (\$235,801) (\$270,000) Transfer to EPPS - TA STIPEND GIS 33030046 (\$235,801) (\$270,000) Transfer to EPPS - TA STIPEND DIS 33030048 (\$183,401) (\$216,000) Transfer to EPPS - TA STIPEND IPP PPE 33030050 (\$170,301) (\$216,000) Transfer to EPPS - TA STIPEND IPP PPE 33030050 (\$170,301) (\$216,000) Transfer to EPPS - TA STIPEND IPP PPE 33030050 (\$170,301) (\$216,000) Transfer to EPPS GRADUATE PROGRAM ADMIN SA 33030058 (\$213,630) (\$157,560) Transfer to EPPS FS - NTT 33030061 (\$615,468) (\$653,595) Transfer to EPPS FS - TA THE 33030061 (\$167,129) Transfer to EPPS FS - TA THE 33030061 (\$167,129) Transfer to EPPS FS - TA THE 33030061 (\$167,129) Transfer to EPPS FS - TA THE 33030061 (\$167,000) (\$100,000) Transfer to TRANSFER TA SHERD AND ADMIN SA 33030061 (\$167,129) Transfer to SCCH EXPENDITURE 3403001 (\$1,500,000) (\$1,500,000) Transfer to JSOM - TA SUMMER 34030011 (\$148,385) \$0 Transfer to JSOM - TA SUMMER 34030013 (\$100,000) (\$100,000) Transfer to JSOM		32830007		
Transfer to HANSON CENTER 32930001 (\$100,000) (\$157,314) Transfer to EPPS DEANS OFFICE - OPERATING 33030015 (\$20,000) (\$68,861) Transfer to RSCH SUPP - EPPS ARC 33030026 (\$15,000) (\$15,000) Transfer to NEGOTIATION CENTER 33030027 (\$5,000) (\$15,000) Transfer to NEGOTIATION CENTER 33030027 (\$5,000) (\$00) Transfer to DECONOMIC PROGRAM BUDGET - DT 33030032 (\$28,500) (\$28,500) Transfer to CUS PROGRAM BUDGET - DT 33030033 (\$30,500) (\$30,500) Transfer to ECONOMIC PROGRAM BUDGET - DT 33030034 (\$16,250) (\$16,250) Transfer to GOOGRAPHY GIS PRG BUDGET - DT 33030034 (\$16,250) (\$29,250) Transfer to GOVT POL SCI PRG BUDGET - DT 33030035 (\$29,250) (\$29,250) Transfer to PPPE PROGRAM ACT - DESIGNATED 33030035 (\$26,750) (\$26,750) Transfer to PPPE PROGRAM ACCOUNT 33030037 (\$20,000) (\$20,000) Transfer to PPN PROGRAM ACCOUNT 33030037 (\$20,000) (\$20,000) Transfer to EPPS - TA STIPEND CRIM 33030045 (\$66,277) (\$145,072) Transfer to EPPS - TA STIPEND ECON 33030046 (\$235,801) (\$270,000) Transfer to EPPS - TA STIPEND ECON 33030046 (\$235,801) (\$270,000) Transfer to EPPS - TA STIPEND POL SCI 33030048 (\$183,401) (\$216,000) Transfer to EPPS - TA STIPEND POL SCI 33030048 (\$183,401) (\$216,000) Transfer to EPPS - TA STIPEND POL SCI 33030049 (\$170,301) (\$216,000) Transfer to EPPS - TA STIPEND POL SCI 33030050 (\$170,301) (\$216,000) Transfer to EPPS - TA STIPEND POL SCI 33030050 (\$170,301) (\$216,000) Transfer to EPPS - TA STIPEND POL SCI 33030050 (\$170,301) (\$216,000) Transfer to EPPS - TA STIPEND POL SCI 33030050 (\$170,301) (\$216,000) Transfer to EPPS - TA STIPEND POL SCI 33030050 (\$170,301) (\$216,000) Transfer to EPPS - TA STIPEND POL SCI 33030050 (\$170,301) (\$216,000) Transfer to EPPS - TA STIPEND POL SCI 33030050 (\$1,667,566) (\$267,829) Transfer to EPPS - TA STIPEND POL SCI 33030060 (\$1,667,566) (\$267,829) Transfer to EPPS FS - T/TT 33030060 (\$1,667,566) (\$267,829) Transfer to RSCH SUPP - A FIQUERO 33030062 (\$5,000) (\$167,129) Transfer to SSOM - TA 34030011 (\$100,000) (\$100,000) Transfer to JSOM - TA SUMMER 34030011 (\$100,000) (\$100,000) Trans				
Transfer to EPPS DEANS OFFICE - OPERATING 33030015 (\$20,000) (\$68,861) Transfer to RSCH SUPP - EPPS ARC 33030026 (\$15,000) (\$15,000) Transfer to NEGOTIATION CENTER 33030027 (\$5,000) (\$0 Transfer to EPPS PRM STUDENT ENRICHMENT 33030028 (\$50,000) (\$51,000) Transfer to EPPS PRM STUDENT ENRICHMENT 33030028 (\$56,000) (\$28,500) Transfer to ECONOMIC PROCRAM BUDGET - DT 33030032 (\$28,500) (\$28,500) Transfer to GEOGRAPHY GIS PRG BUDGET - DT 33030033 (\$30,500) (\$30,500) Transfer to GEOGRAPHY GIS PRG BUDGET - DT 33030035 (\$29,250) (\$29,250) Transfer to GEOGRAPHY GIS PRG BUDGET - DT 33030035 (\$29,250) (\$29,250) Transfer to PPPE PROGRAM ACC - DESIGNATED 33030036 (\$26,750) (\$26,750) Transfer to PPPE PROGRAM ACCOUNT 33030037 (\$20,000) (\$20,000) Transfer to EPPS - TA STIPEND CRIM 33030037 (\$66,277) (\$145,072) Transfer to EPPS - TA STIPEND GIS 33030046 (\$235,801) (\$270,000) Transfer to EPPS - TA STIPEND FOL SCI 33030047 (\$104,800) (\$135,000) Transfer to EPPS - TA STIPEND POL SCI 33030049 (\$188,401) (\$216,000) Transfer to EPPS - TA STIPEND POL SCI 33030049 (\$191,700) (\$108,000) Transfer to EPPS - TA STIPEND FOL SCI 33030050 (\$170,301) (\$216,000) Transfer to EPPS - TA STIPEND FOL SCI 33030050 (\$170,301) (\$216,000) Transfer to EPPS - TA STIPEND FOL SCI 33030050 (\$170,301) (\$216,000) Transfer to EPPS - TA STIPEND FOL SCI 33030050 (\$170,301) (\$216,000) Transfer to EPPS - TA STIPEND FOL SCI 33030050 (\$170,301) (\$216,000) Transfer to EPPS - TA STIPEND FOL SCI 33030050 (\$170,301) (\$216,000) Transfer to EPPS - TA STIPEND FOL SCI 33030050 (\$170,301) (\$216,000) Transfer to EPPS - TA STIPEND FOL SCI 30300060 (\$1,507,500) (\$100,000) Transfer to EPPS - TA STIPEND FOL SCI 30300060 (\$1,507,500) (\$100,000) Transfer to EPPS - TA STIPEND FOL SCI 30300060 (\$1,507,500) (\$100,000) Transfer to EPPS - TA STIPEND FOL SCI 30300060 (\$1,507,500) (\$157,500) Transfer to EPPS - TA STIPEND FOL SCI 30300060 (\$1,500,000) (\$100,000) Transfer to SEPS - T/TT 30300060 (\$1,500,000) (\$100,000) Transfer to JSOM - SS TA 34030012 (\$100,000) (\$100,000) Transfer to JSOM -	Transfer to DES NSM FS SCIED NTT			
Transfer to RSCH SUPP - EPPS ARC 33030026 (\$15,000) (\$15,000) Transfer to RSCOTIATION CENTER 33030027 (\$5,000) \$0 Transfer to EPPS PNM STUDENT ENRICHMENT 33030028 (\$50,000) (\$51,000) Transfer to CS PROGRAM BUDGET - DT 33030032 (\$28,500) (\$28,500) Transfer to CCS PROGRAM BUDGET - DT 33030033 (\$30,500) (\$33,500) Transfer to GEORGAM GUDGET - DT 33030033 (\$30,500) (\$316,250) Transfer to GEORGAM SUDGET - DT 33030034 (\$16,250) (\$16,250) Transfer to GOVT POL SCI PRG BUDGET - DT 33030035 (\$29,250) (\$29,250) Transfer to PPPE PROGRAM ACT - DESIGNATED 33030036 (\$26,750) (\$26,750) Transfer to PPPE PROGRAM ACCOUNT 33030037 (\$20,000) (\$20,000) Transfer to EPPS - TA STIPEND CRIM 33030037 (\$20,000) (\$20,000) Transfer to EPPS - TA STIPEND CRIM 33030046 (\$235,801) (\$270,000) Transfer to EPPS - TA STIPEND ECON 33030046 (\$235,801) (\$270,000) Transfer to EPPS - TA STIPEND FOLSCI 33030047 (\$104,800) (\$135,000) Transfer to EPPS - TA STIPEND FOLSCI 33030048 (\$183,401) (\$216,000) Transfer to EPPS - TA STIPEND FOLSCI 33030049 (\$91,000) Transfer to EPPS - TA STIPEND FOLSCI 33030049 (\$91,000) (\$108,000) Transfer to EPPS - TA STIPEND FOLSCI 33030050 (\$170,301) (\$216,000) Transfer to EPPS - TA STIPEND FOLSCI 33030050 (\$170,301) (\$216,000) Transfer to EPPS - TA STIPEND FOLSCI 33030050 (\$170,301) (\$216,000) Transfer to EPPS GRADUATE PROGRAM ADMIN SA 33030051 (\$201,676) (\$100,000) Transfer to EPPS FS - NTT 33030061 (\$615,468) (\$653,595) Transfer to EPPS FS - NTT 33030061 (\$615,468) (\$653,595) Transfer to ACADEMIC ADMIN APPT - EPPS 33030073 (\$195,209) (\$167,129) Transfer to RECH SUPP - A PIQUERO 33030082 (\$5,000) (\$1,500,000) Transfer to JSOM - TA 34030011 (\$148,385) \$0 Transfer to JSOM - TA 34030011 (\$148,385) \$0 Transfer to JSOM - TA 34030011 (\$148,385) \$0 Transfer to JSOM - TA SUMMER 34030019 (\$20,000) (\$416,008) Transfer to JSOM RSCH ANINDITA BARDHAN 34030019 (\$20,000) (\$416,008) Transfer to JSOM RSCH ANINDITA BARDHAN 34030019 (\$20,000) (\$416,008)	Transfer to HANSON CENTER			
Transfer to NEGOTIATION CENTER 33030027 (\$5,000) \$0 Transfer to EPPS PNM STUDENT ENRICHMENT 33030028 (\$50,000) (\$51,000) Transfer to CJS PROGRAM BUDGET - DT 33030032 (\$28,500) (\$28,500) Transfer to ECONOMIC PROGRAM BUDGET 33030033 (\$30,500) (\$30,500) Transfer to GEOGRAPHY GIS PRG BUDGET - DT 33030034 (\$16,250) (\$16,250) Transfer to GOVT POL SCI PRG BUDGET - DT 33030035 (\$29,250) (\$29,250) Transfer to PPPE PROGRAM ACT - DESIGNATED 3030036 (\$26,750) (\$26,750) Transfer to PPPE PROGRAM ACCOUNT 33030037 (\$20,000) (\$20,000) Transfer to PPPS - TA STIPEND CRIM 33030045 (\$66,277) (\$145,072) Transfer to EPPS - TA STIPEND ECON 33030046 (\$235,801) (\$270,000) Transfer to EPPS - TA STIPEND GIS 33030047 (\$104,800) (\$135,000) Transfer to EPPS - TA STIPEND POL SCI 33030048 (\$183,401) (\$216,000) Transfer to EPPS - TA STIPEND PNM 33030049 (\$91,700) (\$108,000) Transfer to EPPS - TA STIPEND PNM 33030050 (\$170,301) (\$216,000) Transfer to EPPS - TA STIPEND PNM 33030050 (\$170,301) (\$216,000) Transfer to EPPS - TA STIPEND PNM 33030051 (\$201,676) (\$100,000) Transfer to EPPS - TA STIPEND TPP PPE 33030050 (\$1,667,556) (\$267,829) Transfer to EPPS FS - T/TT 33030060 (\$1,667,556) (\$267,829) Transfer to EPPS FS - T/TT 33030061 (\$615,468) (\$653,595) Transfer to EPPS FS - T/TT 33030060 (\$1,667,556) (\$267,829) Transfer to EPPS FS - T/TT 30300060 (\$1,667,556) (\$267,829) Transfer to EPPS FS - T/TT 30300060 (\$1,667,556) (\$267,829) Transfer to EPPS FS - T/TT 30300060 (\$1,667,556) (\$267,829) Transfer to EPPS FS - T/TT 30300060 (\$1,667,556) (\$267,000) Transfer to SEEARCH EXPENDITURE 34030011 (\$100,000) (\$1500,000) Transfer to JSOM - TA SUMMER 34030012 (\$100,000) (\$100,000) Transfer to JSOM - TA SUMMER 34030012 (\$100,000) (\$416,008) Transfer to JSOM RSCH ANINDITA BARDHAN 34030019 (\$24,000) (\$44,000) \$0 Transfer to JSOM RSCH ANINDITA BARDHAN 34030019 (\$24,000) (\$44,000)				
Transfer to EPPS PNM STUDENT ENRICHMENT 33030028 (\$50,000) (\$51,000) Transfer to CUS PROGRAM BUDGET - DT 30330032 (\$28,500) (\$28,500) Transfer to ECONOMIC PROGRAM BUDGET 33030033 (\$30,500) (\$30,500) Transfer to GEOGRAPHY GIS PRG BUDGET - DT 33030034 (\$16,250) (\$16,250) Transfer to GEOGRAPHY GIS PRG BUDGET - DT 33030035 (\$29,250) (\$29,250) Transfer to PPPE PROGRAM ACT - DESIGNATED 33030036 (\$26,750) (\$26,750) Transfer to PPPE PROGRAM ACT - DESIGNATED 33030036 (\$26,000) (\$20,000) Transfer to EPPS - TA STIPEND CRIM 33030037 (\$20,000) (\$20,000) Transfer to EPPS - TA STIPEND ECON 33030045 (\$66,277) (\$145,072) Transfer to EPPS - TA STIPEND ECON 33030046 (\$235,801) (\$270,000) Transfer to EPPS - TA STIPEND ECON 33030046 (\$235,801) (\$270,000) Transfer to EPPS - TA STIPEND POL SCI 33030048 (\$183,401) (\$216,000) Transfer to EPPS - TA STIPEND PNM 33030049 (\$91,700) (\$108,000) Transfer to EPPS - TA STIPEND PNM 33030049 (\$91,700) (\$108,000) Transfer to EPPS - TA STIPEND THE PPPE 303030050 (\$170,301) (\$216,000) Transfer to EPPS GRADUATE PROGRAM ADMIN SA 3303005B (\$213,630) (\$157,560) Transfer to EPPS FS - T/TT 33030060 (\$1,667,556) (\$267,829) Transfer to EPPS FS - NTT 3030061 (\$615,468) (\$653,595) Transfer to EPPS FS - NT 300061 (\$1,667,560) (\$267,829) Transfer to RESEARCH EXPENDITURE 3403001 (\$1,500,000) (\$1,500,000) Transfer to Tansfer to JSOM - TA 34030012 (\$1,000,000) (\$1,000,000) Transfer to JSOM - TA 34030012 (\$1,000,000) (\$1,000,000) Transfer to JSOM - TA 34030012 (\$1,000,000) (\$1,000,000) Transfer to JSOM - TA SUMMER 34030019 (\$2,000) (\$416,008) Transfer to JSOM RSCH ANINDITA BARDHAN 34030010 (\$4,000) (\$4,000) (\$4,000) Transfer to JSOM RSCH ANINDITA BARDHAN 34030010 (\$4,000) (\$4,000) (\$4,000)	Transfer to RSCH SUPP - EPPS ARC			
Transfer to CUS PROGRAM BUDGET - DT 33030032 (\$28,500) (\$28,500) Transfer to ECONOMIC PROGRAM BUDGET 33030033 (\$30,500) (\$30,500) Transfer to GOOGRAPHY GIS PRG BUDGET - DT 33030034 (\$16,250) (\$16,250) Transfer to GOVT POL SCI PRG BUDGET - DT 33030035 (\$29,250) (\$29,250) Transfer to PPPE PROGRAM ACT - DESIGNATED 33030036 (\$26,750) (\$26,750) Transfer to PPPE PROGRAM ACT - DESIGNATED 33030036 (\$26,750) (\$26,750) Transfer to PPPE PROGRAM ACCOUNT 33030037 (\$20,000) (\$20,000) Transfer to EPPS - TA STIPEND CRIM 33030045 (\$66,277) (\$145,072) Transfer to EPPS - TA STIPEND ECON 33030046 (\$235,801) (\$270,000) Transfer to EPPS - TA STIPEND ECON 33030046 (\$235,801) (\$270,000) Transfer to EPPS - TA STIPEND FOL SCI 30300048 (\$183,401) (\$216,000) Transfer to EPPS - TA STIPEND PNM 33030048 (\$183,401) (\$216,000) Transfer to EPPS - TA STIPEND PNM 33030049 (\$91,700) (\$108,000) Transfer to EPPS - TA STIPEND PNM 33030050 (\$170,301) (\$216,000) Transfer to EPPS - TA STIPEND PNM 33030050 (\$170,301) (\$216,000) Transfer to EPPS - TA STIPEND PPE 33030050 (\$170,301) (\$216,000) Transfer to EPPS GRADUATE PROGRAM ADMIN SA 33030058 (\$213,630) (\$157,560) Transfer to EPPS FS - T/TT 33030061 (\$667,556) (\$267,829) Transfer to EPPS FS - T/TT 33030061 (\$615,468) (\$553,595) Transfer to EPPS FS - NTT 33030061 (\$615,468) (\$653,4595) Transfer to RSCH SUPP - A PIQUERO 33030082 (\$5,000) (\$167,129) Transfer to RSCH SUPP - A PIQUERO 3030002 (\$5,000) (\$1,500,000) Transfer to JSOM - TA 34030011 (\$148,385) \$0 Transfer to JSOM - TA SUMMER 34030011 (\$148,385) \$0 Transfer to JSOM - TA SUMMER 34030011 (\$20,000) (\$416,008) Transfer to JSOM RSCH ANINDITA BARDHAN 34030012 (\$50,000) (\$416,008) Transfer to JSOM RSCH ANINDITA BARDHAN 34030012 (\$50,000) (\$416,008) Transfer to JSOM RSCH ANINDITA BARDHAN 34030012 (\$50,000) (\$416,008)				
Transfer to ECONOMIC PROGRAM BUDGET 33030033 (\$30,500) (\$30,500) Transfer to GEOGRAPHY GIS PRG BUDGET - DT 33030034 (\$16,250) (\$16,250) Transfer to GOVT POL SCI PRG BUDGET - DT 33030035 (\$29,250) (\$29,250) Transfer to PPPE PROGRAM ACT - DESIGNATED 33030036 (\$26,750) (\$26,750) Transfer to PPPE PROGRAM ACCOUNT 33030037 (\$20,000) (\$20,000) Transfer to EPPS - TA STIPEND CRIM 33030045 (\$66,277) (\$145,072) Transfer to EPPS - TA STIPEND ECON 33030046 (\$235,801) (\$270,000) Transfer to EPPS - TA STIPEND BCON 33030046 (\$235,801) (\$270,000) Transfer to EPPS - TA STIPEND FON 33030048 (\$183,401) (\$216,000) Transfer to EPPS - TA STIPEND PNM 33030049 (\$91,700) (\$108,000) Transfer to EPPS - TA STIPEND PNM 33030049 (\$91,700) (\$108,000) Transfer to EPPS - TA STIPEND FON 33030050 (\$170,301) (\$216,000) Transfer to EPPS FOR ADJUTE PROGRAM ADMIN SA 33030051 (\$201,676) (\$10,000) Transfer to EPPS FS - T/TT 33030060 (\$1,667,556) (\$267,829) Transfer to EPPS FS - NTT 33030061 (\$615,468) (\$653,595) Transfer to RSCH SUPP - A PIQUERO 33030073 (\$195,209) (\$167,129) Transfer to RSCH SUPP - A PIQUERO 33030073 (\$195,000) (\$1,500,000) Transfer to JSOM - TA 34030011 (\$148,385) \$0 Transfer to JSOM - TA SUMMER 34030012 (\$100,000) (\$1,500,000) Transfer to JSOM - TA SUMMER 34030013 (\$850,000) (\$416,008) Transfer to JSOM RSCH ANINDITA BARDHAN 34030019 (\$2,000) (\$2,000) (\$000) Transfer to JSOM RSCH ANINDITA BARDHAN 34030010 (\$2,000) (\$4,000) (\$7,000)	Transfer to EPPS PNM STUDENT ENRICHMENT	33030028		
Transfer to GEOGRAPHY GIS PRG BUDGET - DT 33030034 (\$16,250) (\$16,250) Transfer to GOVT POL SCI PRG BUDGET - DT 33030035 (\$29,250) (\$29,250) Transfer to PPPE PROGRAM ACT - DESIGNATED 33030036 (\$26,750) (\$26,750) Transfer to PPM PROGRAM ACCOUNT 33030037 (\$20,000) (\$20,000) Transfer to EPPS - TA STIPEND CRIM 33030045 (\$66,277) (\$145,072) Transfer to EPPS - TA STIPEND ECON 33030046 (\$235,801) (\$270,000) Transfer to EPPS - TA STIPEND GIS 33030047 (\$104,800) (\$135,000) Transfer to EPPS - TA STIPEND POL SCI 33030048 (\$183,401) (\$216,000) Transfer to EPPS - TA STIPEND PNM 33030049 (\$91,700) (\$108,000) Transfer to EPPS - TA STIPEND IPP PPPE 33030049 (\$91,700) (\$108,000) Transfer to EPPS - TA STIPEND IPP PPPE 33030050 (\$170,301) (\$216,000) Transfer to EPPS GRADUATE PROGRAM ADMIN SA 33030058 (\$213,630) (\$157,560) Transfer to EPPS FS - T/TT 33030060 (\$1,667,556) (\$267,829) Transfer to EPPS FS - NTT 33030061 (\$615,468) (\$653,595) Transfer to RSCH SUPP - A PIQUERO 33030082 (\$5,000) (\$1,500,000) Transfer to RESEARCH EXPENDITURE 34030011 (\$1,500,000) (\$1,500,000) Transfer to JSOM - TA 34030011 (\$1,500,000) (\$1,500,000) Transfer to JSOM - TA SUMMER 34030013 (\$950,000) (\$1,500,000) Transfer to JSOM SCH ANINDITA BARDHAN 34030020 (\$4,4000) (\$2,000)	Transfer to CJS PROGRAM BUDGET - DT	33030032		
Transfer to GOVT POL SCI PRG BUDGET - DT 33030035 (\$29,250) (\$29,250) (\$26,750) Transfer to PPPE PROGRAM ACT - DESIGNATED 33030036 (\$26,750) (\$26,750) Transfer to PNM PROGRAM ACCOUNT 33030037 (\$20,000) (\$20,000) Transfer to EPPS - TA STIPEND CRIM 33030045 (\$66,277) (\$145,072) Transfer to EPPS - TA STIPEND ECON 33030046 (\$235,801) (\$270,000) Transfer to EPPS - TA STIPEND GIS 33030047 (\$104,800) (\$135,000) Transfer to EPPS - TA STIPEND POL SCI 33030048 (\$183,401) (\$216,000) Transfer to EPPS - TA STIPEND PNM 33030049 (\$91,700) (\$108,000) Transfer to EPPS - TA STIPEND IPE PPPE 33030050 (\$170,301) (\$216,000) Transfer to EPPS - TA STIPEND IPE PPPE 33030050 (\$170,301) (\$216,000) Transfer to EPPS GRADUATE PROGRAM ADMIN SA 33030058 (\$213,630) (\$157,560) Transfer to EPPS FS - T/TT 33030060 (\$1,667,556) (\$267,829) Transfer to EPPS FS - NTT 33030061 (\$615,468) (\$655,595) Transfer to RSCH SUPP - A PIQUERO 33030082 (\$5,000) (\$170,000) Transfer to RSCH SUPP - A PIQUERO 33030082 (\$5,000) (\$1,500,000) Transfer to RSCH SUPP - A PIQUERO 34030011 (\$1,500,000) (\$1,500,000) Transfer to JSOM - TA 34030011 (\$1,500,000) (\$1,000,000) Transfer to JSOM - GSS TA 34030012 (\$100,000) (\$100,000) Transfer to JSOM RSCH ANINDITA BARDHAN 34030019 (\$2,000) (\$4,000) (\$2,000) Transfer to JSOM RSCH ANINDITA BARDHAN 34030019 (\$2,000) (\$4,000) (\$70,000)	Transfer to ECONOMIC PROGRAM BUDGET	33030033		
Transfer to PPPE PROGRAM ACT - DESIGNATED 33030036 (\$26,750) (\$26,750) Transfer to PNM PROGRAM ACCOUNT 33030037 (\$20,000) (\$20,000) Transfer to EPPS - TA STIPEND CRIM 33030045 (\$66,277) (\$145,072) Transfer to EPPS - TA STIPEND ECON 33030046 (\$235,801) (\$270,000) Transfer to EPPS - TA STIPEND GIS 33030047 (\$104,800) (\$135,000) Transfer to EPPS - TA STIPEND POL SCI 33030048 (\$183,401) (\$216,000) Transfer to EPPS - TA STIPEND PNM 33030049 (\$91,700) (\$108,000) Transfer to EPPS - TA STIPEND PNM 33030050 (\$170,301) (\$216,000) Transfer to EPPS - TA STIPEND IPE PPPE 33030050 (\$170,301) (\$216,000) Transfer to EPPS GRADUATE PROGRAM ADMIN SA 3030058 (\$213,630) (\$157,560) Transfer to EPPS FS - T/TT 33030060 (\$1,667,556) (\$267,829) Transfer to EPPS FS - NTT 33030061 (\$615,468) (\$653,595) Transfer to ACADEMIC ADMIN APPT - EPPS 33030073 (\$195,209) (\$167,129) Transfer to RSCH SUPP - A PIQUERO 33030082 (\$5,000) (\$1,67,129) Transfer to RESEARCH EXPENDITURE 34030011 (\$1,500,000) (\$1,500,000) Transfer to JSOM - TA 34030011 (\$148,385) \$0 Transfer to JSOM - TA SUMMER 34030012 (\$100,000) (\$100,000) Transfer to JSOM RSCH ANINDITA BARDHAN 34030019 (\$2,000) (\$4,000) \$0 Transfer to JSOM RSCH ANINDITA BARDHAN 34030019 (\$2,000) (\$4,000) \$0 Transfer to JSOM RSCH ANINDITA BARDHAN 34030019 (\$2,000) (\$2,000)		33030034		
Transfer to PNM PROGRAM ACCOUNT 33030037 (\$20,000) (\$20,000) Transfer to EPPS - TA STIPEND CRIM 33030045 (\$66,277) (\$145,072) Transfer to EPPS - TA STIPEND ECON 33030046 (\$235,801) (\$270,000) Transfer to EPPS - TA STIPEND ECON 33030047 (\$104,800) (\$135,000) Transfer to EPPS - TA STIPEND POL SCI 33030048 (\$183,401) (\$216,000) Transfer to EPPS - TA STIPEND PNM 33030049 (\$91,700) (\$108,000) Transfer to EPPS - TA STIPEND PNM 33030050 (\$170,301) (\$216,000) Transfer to EPPS - TA STIPEND IPE PPPE 33030050 (\$170,301) (\$216,000) Transfer to EPPS GRADUATE PROGRAM ADMIN SA 33030058 (\$213,630) (\$157,560) Transfer to EPPS FS - T/TT 33030060 (\$1,667,556) (\$267,829) Transfer to EPPS FS - T/TT 33030061 (\$615,468) (\$653,595) Transfer to EPPS FS - NTT 33030061 (\$615,468) (\$653,595) Transfer to RSCH SUPP - A PIQUERO 33030082 (\$5,000) (\$167,129) Transfer to RSCH SUPP - A PIQUERO 33030082 (\$5,000) (\$167,129) Transfer to JSOM - TA SUMMER 34030011 (\$148,385) \$0 Transfer to JSOM - TA SUMMER 34030012 (\$100,000) (\$100,000) Transfer to JSOM RSCH ANINDITA BARDHAN 34030019 (\$2,000) (\$416,008) Transfer to JSOM RSCH ANINDITA BARDHAN 34030020 (\$4,000) (\$2,000)	Transfer to GOVT POL SCI PRG BUDGET - DT	33030035		
Transfer to EPPS - TA STIPEND CRIM 33030045 (\$66,277) (\$145,072) Transfer to EPPS - TA STIPEND ECON 33030046 (\$235,801) (\$270,000) Transfer to EPPS - TA STIPEND GIS 33030047 (\$104,800) (\$135,000) Transfer to EPPS - TA STIPEND POL SCI 33030048 (\$183,401) (\$216,000) Transfer to EPPS - TA STIPEND PNM 33030049 (\$91,700) (\$108,000) Transfer to EPPS - TA STIPEND IPE PPPE 33030050 (\$170,301) (\$216,000) Transfer to EPPS - TA STIPEND IPE PPPE 33030050 (\$170,301) (\$216,000) Transfer to EPPS GRADUATE PROGRAM ADMIN SA 33030058 (\$213,630) (\$157,560) Transfer to EPPS FS - T/TT 33030060 (\$1,667,556) (\$267,829) Transfer to EPPS FS - T/TT 33030061 (\$615,468) (\$653,595) Transfer to ACADEMIC ADMIN APPT - EPPS 33030073 (\$195,209) (\$167,129) Transfer to RSCH SUPP - A PIQUERO 33030082 (\$5,000) (\$0 Transfer to RESEARCH EXPENDITURE 34030011 (\$148,385) \$0 Transfer to JSOM - TA 34030011 (\$148,385) \$0 Transfer to JSOM - TA SUMMER 34030012 (\$100,000) (\$100,000) Transfer to JSOM RSCH ANINDITA BARDHAN 34030019 (\$2,000) \$0 Transfer to JSOM RSCH ANINDITA BARDHAN 34030020 (\$4,000) (\$2,000) \$0 Transfer to JSOM RSCH AMY TROUTMAN 34030020 (\$4,000) (\$22,000)	Transfer to PPPE PROGRAM ACT - DESIGNATED	33030036		
Transfer to EPPS - TA STIPEND ECON 33030046 (\$235,801) (\$270,000) Transfer to EPPS - TA STIPEND GIS 33030047 (\$104,800) (\$135,000) Transfer to EPPS - TA STIPEND POL SCI 33030048 (\$183,401) (\$216,000) Transfer to EPPS - TA STIPEND PNM 33030049 (\$91,700) (\$108,000) Transfer to EPPS - TA STIPEND IPP PPPE 33030050 (\$170,301) (\$216,000) Transfer to EPPS - TA STIPEND IPP PPPE 33030050 (\$170,301) (\$216,000) Transfer to EPPS GRADUATE FUND 33030051 (\$201,676) (\$10,000) Transfer to EPPS GRADUATE PROGRAM ADMIN SA 33030058 (\$213,630) (\$157,560) Transfer to EPPS FS - T/TT 33030060 (\$1,667,556) (\$267,829) Transfer to EPPS FS - NTT 33030061 (\$615,468) (\$653,595) Transfer to ACADEMIC ADMIN APPT - EPPS 33030073 (\$195,209) (\$167,129) Transfer to RSCH SUPP - A PIQUERO 33030082 (\$5,000) (\$1,500,000) Transfer to JSOM - TA 34030011 (\$1,500,000) (\$1,500,000) Transfer to JSOM - TA 34030011 (\$148,385) \$0 Transfer to JSOM - TA SUMMER 34030013 (\$850,000) (\$100,000) Transfer to JSOM RSCH ANINDITA BARDHAN 34030019 (\$2,000) \$0 Transfer to JSOM RSCH ANINDITA BARDHAN 34030020 (\$44,000) \$0 Transfer to JSOM RSCH AMY TROUTMAN 34030020 (\$44,000) (\$2,000)	Transfer to PNM PROGRAM ACCOUNT	33030037		
Transfer to EPPS - TA STIPEND GIS 33030047 (\$104,800) (\$135,000) Transfer to EPPS - TA STIPEND POL SCI 33030048 (\$183,401) (\$216,000) Transfer to EPPS - TA STIPEND PNM 33030049 (\$91,700) (\$108,000) Transfer to EPPS - TA STIPEND IPE PPPE 33030050 (\$170,301) (\$216,000) Transfer to DEVELOPMENT FUND 33030051 (\$201,676) (\$10,000) Transfer to EPPS GRADUATE PROGRAM ADMIN SA 33030058 (\$213,630) (\$157,560) Transfer to EPPS FS - T/TT 33030060 (\$1,667,556) (\$267,829) Transfer to EPPS FS - NTT 33030061 (\$615,468) (\$653,595) Transfer to ACADEMIC ADMIN APPT - EPPS 33030073 (\$195,209) (\$167,129) Transfer to RSCH SUPP - A PIQUERO 33030082 (\$5,000) \$0 Transfer to JSOM - TA 34030011 (\$1,500,000) (\$1,500,000) Transfer to JSOM - TA 34030012 (\$100,000) (\$100,000) Transfer to JSOM - TA SUMMER 34030013 (\$850,000) (\$416,008) Transfer to JSOM RSCH ANINDITA BARDHAN 34030019 (\$2,000) \$0 Transfer to JSOM RSCH AMY TROUTMAN 34030020 (\$44,000) (\$22,000)	Transfer to EPPS - TA STIPEND CRIM	33030045		
Transfer to EPPS - TA STIPEND POL SCI 33030048 (\$183,401) (\$216,000) Transfer to EPPS - TA STIPEND PNM 33030049 (\$91,700) (\$108,000) Transfer to EPPS - TA STIPEND IPE PPPE 33030050 (\$170,301) (\$216,000) Transfer to DEVELOPMENT FUND 33030051 (\$201,676) (\$10,000) Transfer to EPPS GRADUATE PROGRAM ADMIN SA 33030058 (\$213,630) (\$157,560) Transfer to EPPS FS - T/TT 33030060 (\$1,667,556) (\$267,829) Transfer to EPPS FS - NTT 33030061 (\$615,468) (\$653,595) Transfer to ACADEMIC ADMIN APPT - EPPS 33030073 (\$195,209) (\$167,129) Transfer to RSCH SUPP - A PIQUERO 33030082 (\$5,000) \$0 Transfer to RESEARCH EXPENDITURE 3403001 (\$1,500,000) (\$1,500,000) Transfer to JSOM - TA 34030012 (\$100,000) (\$100,000) Transfer to JSOM - GSS TA 34030012 (\$100,000) (\$100,000) Transfer to JSOM RSCH ANINDITA BARDHAN 34030019 (\$2,000) \$0 Transfer to JSOM RSCH ANINDITA BARDHAN 34030020 (\$44,000) (\$22,000)	Transfer to EPPS - TA STIPEND ECON	33030046	(\$235,801)	
Transfer to EPPS - TA STIPEND PNM 33030049 (\$91,700) (\$109,000) Transfer to EPPS - TA STIPEND IPE PPPE 33030050 (\$170,301) (\$216,000) Transfer to DEVELOPMENT FUND 33030051 (\$201,676) (\$10,000) Transfer to EPPS GRADUATE PROGRAM ADMIN SA 33030058 (\$213,630) (\$157,560) Transfer to EPPS FS - T/TT 33030060 (\$1,667,556) (\$267,829) Transfer to EPPS FS - NTT 33030061 (\$615,468) (\$653,595) Transfer to ACADEMIC ADMIN APPT - EPPS 33030073 (\$195,209) (\$167,129) Transfer to RSCH SUPP - A PIQUERO 33030082 (\$5,000) \$0 Transfer to RESEARCH EXPENDITURE 3403001 (\$1,500,000) (\$1,500,000) Transfer to JSOM - TA 34030011 (\$148,385) \$0 Transfer to JSOM - GSS TA 34030012 (\$100,000) (\$100,000) Transfer to JSOM - TA SUMMER 34030013 (\$850,000) (\$416,008) Transfer to JSOM RSCH ANINDITA BARDHAN 34030019 (\$2,000) \$0 Transfer to JSOM RSCH ANINDITA BARDHAN 34030020 (\$44,000) \$0 Transfer to JSOM RSCH STANIMIR MARKOV 34030021 (\$2,000) (\$22,000)	Transfer to EPPS - TA STIPEND GIS	33030047	(\$104,800)	
Transfer to EPPS - TA STIPEND IPE PPPE 33030050 (\$170,301) (\$216,000) Transfer to DEVELOPMENT FUND 33030051 (\$201,676) (\$10,000) Transfer to EPPS GRADUATE PROGRAM ADMIN SA 33030058 (\$213,630) (\$157,560) Transfer to EPPS FS - T/TT 33030060 (\$1,667,556) (\$267,829) Transfer to EPPS FS - NTT 33030061 (\$615,468) (\$653,595) Transfer to ACADEMIC ADMIN APPT - EPPS 33030073 (\$195,209) (\$167,129) Transfer to RSCH SUPP - A PIQUERO 33030082 (\$5,000) \$0 Transfer to RESEARCH EXPENDITURE 3403001 (\$1,500,000) (\$1,500,000) Transfer to JSOM - TA 34030011 (\$148,385) \$0 Transfer to JSOM - GSS TA 34030012 (\$100,000) (\$100,000) Transfer to JSOM - TA SUMMER 34030013 (\$850,000) (\$416,008) Transfer to JSOM RSCH ANINDITA BARDHAN 34030019 (\$2,000) \$0 Transfer to JSOM RSCH AMY TROUTMAN 34030020 (\$44,000) (\$22,000)	Transfer to EPPS - TA STIPEND POL SCI	33030048	(\$183,401)	
Transfer to DEVELOPMENT FUND 33030051 (\$201,676) (\$10,000) Transfer to EPPS GRADUATE PROGRAM ADMIN SA 33030058 (\$213,630) (\$157,560) Transfer to EPPS FS - T/TT 33030060 (\$1,667,556) (\$267,829) Transfer to EPPS FS - NTT 33030061 (\$615,468) (\$653,595) Transfer to ACADEMIC ADMIN APPT - EPPS 33030073 (\$195,209) (\$167,129) Transfer to RSCH SUPP - A PIQUERO 33030082 (\$5,000) \$0 Transfer to RESEARCH EXPENDITURE 3403001 (\$1,500,000) (\$1,500,000) Transfer to JSOM - TA 34030011 (\$148,385) \$0 Transfer to JSOM - GSS TA 34030012 (\$100,000) (\$100,000) Transfer to JSOM - TA SUMMER 34030013 (\$850,000) (\$416,008) Transfer to JSOM RSCH ANINDITA BARDHAN 34030019 (\$2,000) \$0 Transfer to JSOM RSCH AMY TROUTMAN 34030020 (\$44,000) (\$22,000)	Transfer to EPPS - TA STIPEND PNM	33030049	(\$91,700)	(\$108,000)
Transfer to EPPS GRADUATE PROGRAM ADMIN SA 33030058 (\$213,630) (\$157,560) Transfer to EPPS FS - T/TT 33030060 (\$1,667,556) (\$267,829) Transfer to EPPS FS - NTT 33030061 (\$615,468) (\$653,595) Transfer to ACADEMIC ADMIN APPT - EPPS 33030073 (\$195,209) (\$167,129) Transfer to RSCH SUPP - A PIQUERO 33030082 (\$5,000) \$0 Transfer to RESEARCH EXPENDITURE 3403001 (\$1,500,000) (\$1,500,000) Transfer to JSOM - TA 34030011 (\$148,385) \$0 Transfer to JSOM - GSS TA 34030012 (\$100,000) (\$100,000) Transfer to JSOM - TA SUMMER 34030013 (\$850,000) (\$416,008) Transfer to JSOM RSCH ANINDITA BARDHAN 34030019 (\$2,000) \$0 Transfer to JSOM RSCH AMY TROUTMAN 34030020 (\$44,000) (\$22,000)	Transfer to EPPS - TA STIPEND IPE PPPE	33030050	(\$170,301)	(\$216,000)
Transfer to EPPS FS - T/TT 33030060 (\$1,667,556) (\$267,829) Transfer to EPPS FS - NTT 33030061 (\$615,468) (\$653,595) Transfer to ACADEMIC ADMIN APPT - EPPS 33030073 (\$195,209) (\$167,129) Transfer to RSCH SUPP - A PIQUERO 33030082 (\$5,000) \$0 Transfer to RESEARCH EXPENDITURE 3403001 (\$1,500,000) (\$1,500,000) Transfer to JSOM - TA 34030011 (\$148,385) \$0 Transfer to JSOM - GSS TA 34030012 (\$100,000) (\$100,000) Transfer to JSOM - TA SUMMER 34030013 (\$850,000) (\$416,008) Transfer to JSOM RSCH ANINDITA BARDHAN 34030019 (\$2,000) \$0 Transfer to JSOM RSCH AMY TROUTMAN 34030020 (\$4,000) (\$2,000)	Transfer to DEVELOPMENT FUND	33030051	(\$201,676)	(\$10,000)
Transfer to EPPS FS - NTT 33030061 (\$615,468) (\$653,595) Transfer to ACADEMIC ADMIN APPT - EPPS 33030073 (\$195,209) (\$167,129) Transfer to RSCH SUPP - A PIQUERO 33030082 (\$5,000) \$0 Transfer to RESEARCH EXPENDITURE 34030001 (\$1,500,000) (\$1,500,000) Transfer to JSOM - TA 34030011 (\$148,385) \$0 Transfer to JSOM - GSS TA 34030012 (\$100,000) (\$100,000) Transfer to JSOM - TA SUMMER 34030013 (\$850,000) (\$416,008) Transfer to JSOM RSCH ANINDITA BARDHAN 34030019 (\$2,000) \$0 Transfer to JSOM RSCH AMY TROUTMAN 34030020 (\$44,000) \$0 Transfer to JSOM RSCH STANIMIR MARKOV 34030021 (\$2,000) (\$22,000)	Transfer to EPPS GRADUATE PROGRAM ADMIN SA	33030058	(\$213,630)	
Transfer to ACADEMIC ADMIN APPT - EPPS 33030073 (\$195,209) (\$167,129) Transfer to RSCH SUPP - A PIQUERO 33030082 (\$5,000) \$0 Transfer to RESEARCH EXPENDITURE 34030001 (\$1,500,000) (\$1,500,000) Transfer to JSOM - TA 34030011 (\$148,385) \$0 Transfer to JSOM - GSS TA 34030012 (\$100,000) (\$100,000) Transfer to JSOM - TA SUMMER 34030013 (\$850,000) (\$416,008) Transfer to JSOM RSCH ANINDITA BARDHAN 34030019 (\$2,000) \$0 Transfer to JSOM RSCH AMY TROUTMAN 34030020 (\$4,000) (\$2,000)	Transfer to EPPS FS - T/TT	33030060	(\$1,667,556)	(\$267,829)
Transfer to RSCH SUPP - A PIQUERO 33030082 (\$5,000) \$0 Transfer to RESEARCH EXPENDITURE 34030001 (\$1,500,000) (\$1,500,000) Transfer to JSOM - TA 34030011 (\$148,385) \$0 Transfer to JSOM - GSS TA 34030012 (\$100,000) (\$100,000) Transfer to JSOM - TA SUMMER 34030013 (\$850,000) (\$416,008) Transfer to JSOM RSCH ANINDITA BARDHAN 34030019 (\$2,000) \$0 Transfer to JSOM RSCH AMY TROUTMAN 34030020 (\$4,000) \$0 Transfer to JSOM RSCH STANIMIR MARKOV 34030021 (\$2,000) (\$2,000)	Transfer to EPPS FS - NTT	33030061		
Transfer to RESEARCH EXPENDITURE 34030001 (\$1,500,000) (\$1,500,000) Transfer to JSOM - TA 34030011 (\$148,385) \$0 Transfer to JSOM - GSS TA 34030012 (\$100,000) (\$100,000) Transfer to JSOM - TA SUMMER 34030013 (\$850,000) (\$416,008) Transfer to JSOM RSCH ANINDITA BARDHAN 34030019 (\$2,000) \$0 Transfer to JSOM RSCH AMY TROUTMAN 34030020 (\$4,000) \$0 Transfer to JSOM RSCH STANIMIR MARKOV 34030021 (\$2,000) (\$2,000)	Transfer to ACADEMIC ADMIN APPT - EPPS	33030073	(\$195,209)	(\$167,129)
Transfer to JSOM - TA 34030011 (\$148,385) \$0 Transfer to JSOM - GSS TA 34030012 (\$100,000) (\$100,000) Transfer to JSOM - TA SUMMER 34030013 (\$850,000) (\$416,008) Transfer to JSOM RSCH ANINDITA BARDHAN 34030019 (\$2,000) \$0 Transfer to JSOM RSCH AMY TROUTMAN 34030020 (\$4,000) \$0 Transfer to JSOM RSCH STANIMIR MARKOV 34030021 (\$2,000) (\$2,000)	Transfer to RSCH SUPP - A PIQUERO	33030082	(\$5,000)	\$0
Transfer to JSOM - GSS TA 34030012 (\$100,000) (\$100,000) Transfer to JSOM - TA SUMMER 34030013 (\$850,000) (\$416,008) Transfer to JSOM RSCH ANINDITA BARDHAN 34030019 (\$2,000) \$0 Transfer to JSOM RSCH AMY TROUTMAN 34030020 (\$4,000) \$0 Transfer to JSOM RSCH STANIMIR MARKOV 34030021 (\$2,000) (\$2,000)	Transfer to RESEARCH EXPENDITURE	34030001	(\$1,500,000)	
Transfer to JSOM - TA SUMMER 34030013 (\$850,000) (\$416,008) Transfer to JSOM RSCH ANINDITA BARDHAN 34030019 (\$2,000) \$0 Transfer to JSOM RSCH AMY TROUTMAN 34030020 (\$4,000) \$0 Transfer to JSOM RSCH STANIMIR MARKOV 34030021 (\$2,000)	Transfer to JSOM - TA	34030011	(\$148,385)	\$0
Transfer to JSOM RSCH ANINDITA BARDHAN 34030019 (\$2,000) \$0 Transfer to JSOM RSCH AMY TROUTMAN 34030020 (\$4,000) \$0 Transfer to JSOM RSCH STANIMIR MARKOV 34030021 (\$2,000) (\$2,000)	Transfer to JSOM - GSS TA	34030012	(\$100,000)	(\$100,000)
Transfer to JSOM RSCH AMY TROUTMAN 34030020 (\$4,000) \$0 Transfer to JSOM RSCH STANIMIR MARKOV 34030021 (\$2,000) (\$2,000)	Transfer to JSOM - TA SUMMER	34030013		
Transfer to JSOM RSCH STANIMIR MARKOV 34030021 (\$2,000) (\$2,000)	Transfer to JSOM RSCH ANINDITA BARDHAN	34030019		
	Transfer to JSOM RSCH AMY TROUTMAN	34030020	(\$4,000)	\$0
Transfer to TCOM DCCU ACUTO ATT 24020022 (\$10.000) (\$10.000)	Transfer to JSOM RSCH STANIMIR MARKOV	34030021	(\$2,000)	(\$2,000)
Transfer to doom rock Abity Ali 34030022 (\$10,000) (\$10,000)	Transfer to JSOM RSCH ASHIQ ALI	34030022	(\$10,000)	(\$10,000)
Transfer to JSOM RSCH GIL SADKA 34030023 (\$12,000) (\$12,000)	Transfer to JSOM RSCH GIL SADKA	34030023	(\$12,000)	
Transfer to JSOM RSCH CHRIS LINSTEADT 34030024 (\$1,000) (\$1,000)	Transfer to JSOM RSCH CHRIS LINSTEADT	34030024	(\$1,000)	(\$1,000)

					COST	2018-2019 BUDGET	2019-2020 BUDGET
manafau		TOOM	naau	J1EYING ZHANG	34030025	(\$12,000)	(\$12,000)
				DANIEL COHEN	34030025	(\$12,000)	\$0
				INDRANIL BARDHAN	34030028	(\$10,000)	(\$10,000)
				JENNIFER JOHNSON	34030028	(\$2,000)	(\$2,000)
				JOHN BARDEN	34030029	(\$2,000)	\$0
				NAIM OZEL	34030030	(\$15,000)	(\$15,000)
	-			MARIA LOUMIOTI	34030031	(\$18,000)	(\$18,000)
				MARY BETH GOODRICH	34030032	(\$2,000)	(\$2,000)
				MATT POLZE	34030033	(\$2,000)	(\$2,000)
				RAMACHANDRAN NATARAJ		(\$6,000)	(\$6,000)
				REBECCA FILES	34030036	(\$7,000)	(\$7,000)
				RICHARD BOWEN	34030037	(\$2,000)	(\$2,000)
				JOHN GAMINO	34030039	(\$2,000)	(\$2,000)
				STEVEN SOLCHER	34030040	(\$2,000)	(\$2,000)
				SURESH RADHAKRISHNAN		(\$10,000)	(\$10,000)
	-			SURYA JANAKIRAMAN	34030042	(\$4,000)	(\$4,000)
				TIFFANY BORTZ	34030043	(\$2,000)	(\$2,000)
				JOSEPH MAURIELLO	34030044	(\$2,000)	(\$2,000)
				UMIT GURUN	34030045	(\$17,000)	(\$17,000)
	- 1333			LALE GULER	34030046	(\$4,000)	(\$4,000)
				WILLIAN CREADY	34030047	(\$10,000)	(\$10,000)
				YING HUANG	34030048	(\$16,000)	(\$16,000)
				YIBIN ZHOU	34030049	(\$8,000)	(\$8,000)
				ZHONGLAN DAI	34030050	(\$6,000)	(\$6,000)
				ALEJANDRO ZENTNER	34030051	(\$7,000)	(\$7,000)
				AMAL EL-ASHMAWI	34030052	(\$2,000)	(\$2,000)
				JEAN-MARIE MEIER	34030053	(\$15,000)	(\$15,000)
Transfer	to	JSOM	RSCH	XIAOXIAO TANG	34030054	(\$7,000)	(\$7,000)
				DAVID CORDELL	34030055	(\$5,000)	(\$5,000)
Transfer	to	JSOM	RSCH	CHRISTIAN VONDRATHAN	34030056	(\$15,000)	(\$15,000)
Transfer	to	JSOM	RSCH	DAVID SPRINGATE	34030057	(\$3,000)	(\$3,000)
Transfer	to	JSOM	RSCH	FENG ZHAO	34030058	(\$8,000)	(\$8,000)
Transfer	to	JSOM	RSCH	FRANK ANDERSON	34030059	(\$2,000)	(\$2,000)
Transfer	to	JSOM	RSCH	GEORGE DECOURSY	34030060	(\$2,000)	(\$2,000)
Transfer	to	JSOM	RSCH	HAROLD ZHANG	34030061	(\$9,000)	(\$9,000)
Transfer	to	JSOM	RSCH	JAMES RICHARDS	34030062	(\$2,000)	(\$2,000)
Transfer	to	JSOM	RSCH	VIKRAM NANDA	34030063	(\$10,000)	(\$10,000)
Transfer	to	JSOM	RSCH	KELSEY WEI	34030064	(\$10,000)	(\$10,000)
Transfer	to	JSOM	RSCH	MICHAEL REBELLO	34030065	(\$10,000)	(\$10,000)
Transfer	to	JSOM	RSCH	SIMON SIEGENTHALER	34030066	(\$15,000)	(\$15,000)
Transfer	to	JSOM	RSCH	NINA BARANCHUK	34030067	(\$4,000)	(\$4,000)
Transfer	to	JSOM	RSCH	PETER LEWIN	34030068	(\$2,500)	(\$2,500)
Transfer	to	JSOM	RSCH	ROBERT KIESCHNICK	34030069	(\$8,000)	(\$8,000)
Transfer	to	JSOM	RSCH	STANLEY LIEBOWITZ	34030070	(\$10,000)	(\$10,000)
Transfer	to	JSOM	RSCH	TED DAY	34030071	(\$5,000)	(\$5,000)
Transfer	to	JSOM	RSCH	VALERY POLKOVNICHENK	34030072	(\$12,000)	(\$12,000)
Transfer	to	JSOM	RSCH	YEXIAO XU	34030073	(\$7,000)	(\$7,000)

	COST	2018-2019	2019-2020
	CENTER	BUDGET	BUDGET
Transfer to JSOM RSCH FORNEY FLE	MING 34030074	(\$1,000)	(\$1,000)
Transfer to JSOM RSCH ALAIN BENS		(\$10,000)	(\$10,000)
Transfer to JSOM RSCH AVANTI SET		(\$1,000)	(\$1,000)
Transfer to JSOM RSCH YINGJIE ZH		\$0	(\$10,000)
Transfer to JSOM RSCH ATANU LAHI		(\$10,000)	(\$10,000)
Transfer to JSOM RSCH DIVAKAR RA		(\$2,000)	(\$2,000)
Transfer to JSOM RSCH GANESH JAN		(\$7,000)	(\$7,000)
Transfer to JSOM RSCH GENE DELUK		(\$1,000)	\$0
Transfer to JSOM RSCH HARPREET S		(\$8,000)	(\$8,000)
Transfer to JSOM RSCH SHAOJIE TA		(\$10,000)	(\$10,000)
Transfer to JSOM RSCH HUSEYIN CA		(\$9,000)	(\$9,000)
Transfer to JSOM RSCH VIVEK AROF		(\$2,000)	(\$2,000)
Transfer to JSOM RSCH JOHN WIORK		(\$4,000)	(\$4,000)
Transfer to JSOM RSCH JUDD BRADE		(\$2,000)	(\$2,000)
Transfer to JSOM RSCH ZHE ZHANG	34030088	(\$12,000)	(\$12,000)
Transfer to JSOM RSCH KANNAN RAM		(\$2,000)	(\$2,000)
Transfer to JSOM RSCH KATHRYN ST		(\$10,000)	(\$10,000)
Transfer to JSOM RSCH LOU THOMPS		(\$2,000)	(\$2,000)
Transfer to JSOM RSCH MARK THOUL		(\$2,000)	(\$2,000)
Transfer to JSOM RSCH METIN CAKE		(\$9,000)	(\$9,000)
Transfer to JSOM RSCH ATHENA ALI		(\$2,000)	(\$2,000)
Transfer to JSOM RSCH MILIND DAW		(\$10,000)	(\$10,000)
Transfer to JSOM RSCH OZALP OZER		(\$10,000)	(\$10,000)
Transfer to JSOM RSCH RADHA MOON		(\$15,000)	(\$15,000)
Transfer to JSOM RSCH SHAWN ALBO		(\$3,000)	(\$3,000)
Transfer to JSOM RSCH KUTSAL DOO		(\$7,000)	(\$7,000)
Transfer to JSOM RSCH SRINIVASAN		(\$10,000)	(\$10,000)
Transfer to JSOM RSCH SUMIT MAJU		(\$7,000)	(\$7,000)
Transfer to JSOM RSCH SUMIT SARK		(\$10,000)	(\$10,000)
Transfer to JSOM RSCH SURESH SET		(\$10,000)	(\$10,000)
Transfer to JSOM RSCH SYAM MENON		(\$7,000)	(\$7,000)
Transfer to JSOM RSCH VARGHESE J		(\$10,000)	(\$10,000)
Transfer to JSOM RSCH VIJAY MOON		(\$10,000)	(\$10,000)
Transfer to JSOM RSCH XIANJUN GR		(\$9,000)	(\$9,000)
Transfer to JSOM RSCH YOUNG RYU	34030109	(\$10,000)	(\$10,000)
Transfer to JSOM RSCH ZHIOIANG -	ERIC ZHENG 34030110	(\$9,000)	(\$9,000)
Transfer to JSOM RSCH ABHIJIT BI		(\$2,000)	(\$2,000)
Transfer to JSOM RSCH ALEXANDER		(\$2,000)	(\$2,000)
Transfer to JSOM RSCH PARNEET PA		(\$4,000)	(\$4,000)
Transfer to JSOM RSCH ASHUTOSH I		(\$6,000)	(\$6,000)
Transfer to JSOM RSCH BPS MURTHI		(\$6,000)	(\$6,000)
Transfer to JSOM RSCH BRIAN RATO		(\$5,000)	(\$5,000)
Transfer to JSOM RSCH ERNAN HARU		(\$9,000)	(\$9,000)
Transfer to JSOM RSCH FANG WU	34030118	(\$5,000)	(\$5,000)
Transfer to JSOM RSCH GUIDO TIRO		(\$6,000)	(\$6,000)
Transfer to JSOM RSCH JULIE HAYV		(\$2,000)	(\$2,000)
Transfer to JSOM RSCH NANDA KUMA		(\$9,000)	(\$9,000)
TEGET CO DOO! ROOM MANDE ROOM			

	COST CENTER	2018-2019 BUDGET	2019-2020 BUDGET
	CENTER	BUDGET	BUDGET
Transfer to JSOM RSCH NORRIS BRUCE	34030122	(\$10,000)	(\$10,000)
Transfer to JSOM RSCH RAM RAO	34030123	(\$10,000)	(\$10,000)
Transfer to JSOM RSCH UPENDER SUBRAMANIA		(\$8,000)	(\$8,000)
Transfer to JSOM RSCH JEROME GAFFORD	34030125	(\$4,000)	(\$4,000)
Transfer to JSOM RSCH XIAOLIN LI	34030126	(\$10,000)	\$0
Transfer to JSOM RSCH CHARLIE HAZZARD	34030127	(\$1,000)	(\$1,000)
Transfer to JSOM RSCH CUILI QUAN	34030128	(\$16,000)	(\$16,000)
Transfer to JSOM RSCH DAVID FORD	34030129	(\$6,000)	(\$6,000)
Transfer to JSOM RSCH DIANE MCNULTY	34030130	(\$3,000)	(\$3,000)
Transfer to JSOM RSCH ERIC TSANG	34030131	(\$10,000)	(\$10,000)
Transfer to JSOM RSCH HUBERT ZYDOREK	34030132	(\$2,000)	(\$2,000)
Transfer to JSOM RSCH HABTE WOLDU	34030134	(\$2,500)	(\$2,500)
Transfer to JSOM RSCH JACK KIMZEY	34030135	(\$2,000)	(\$2,000)
Transfer to JSOM RSCH JANE SALK	34030136	(\$6,000)	\$0
Transfer to JSOM RSCH JEANNE SLUDER	34030137	(\$1,000)	\$0
Transfer to JSOM RSCH JOSEPH PICKEN	34030138	(\$2,000)	\$0
Transfer to JSOM RSCH KATHRYN LOOKADOO	34030139	(\$1,500)	(\$1,500)
Transfer to JSOM RSCH LAURIE ZIEGLER	34030140	(\$2,500)	(\$2,500)
Transfer to JSOM RSCH LIVIA MARKOCZY	34030141	(\$5,000)	(\$5,000)
Transfer to JSOM RSCH MADISON PEDIGO	34030142	(\$2,500)	\$0
Transfer to JSOM RSCH MARIA HASENHUTTL	34030143	(\$2,000)	(\$2,000)
Transfer to JSOM RSCH MARILYN KAPLAN	34030144	(\$4,000)	(\$4,000)
Transfer to JSOM RSCH MCCLAIN WATSON	34030145	(\$2,000)	(\$2,000)
Transfer to JSOM RSCH MIKE PENG	34030146	(\$10,000)	(\$10,000)
Transfer to JSOM RSCH BRITT BERRETT	34030147	(\$3,000)	(\$3,000)
Transfer to JSOM RSCH ORLANDO RICHARD	34030148	(\$8,000)	(\$8,000)
Transfer to JSOM RSCH TOYAH MILLER	34030149	(\$12,000)	(\$12,000)
Transfer to JSOM RSCH RAJIV SHAH	34030150	(\$1,000)	(\$1,000)
Transfer to JSOM RSCH RICHARD HARRISON	34030151	(\$5,000)	(\$5,000)
Transfer to JSOM RSCH VICTORIA MCCRADY	34030152	(\$1,500)	(\$1,500)
Transfer to JSOM RSCH SHEEN LEVINE	34030153	(\$10,000)	(\$10,000)
Transfer to JSOM RSCH SEUNG-HYUN LEE	34030154	(\$16,000)	(\$16,000)
Transfer to JSOM RSCH TEVFIK DALGIC	34030155	(\$2,000)	(\$2,000)
Transfer to JSOM RSCH DAVID RITCHEY	34030156	(\$2,000)	(\$2,000)
Transfer to JSOM RSCH ZHIANG JOHN LIN	34030157	(\$8,000)	(\$8,000)
Transfer to JSOM RSCH ALEJANDRO RIVERA	34030159	(\$15,000)	(\$15,000)
Transfer to JSOM RSCH AYPER GURUN	34030160	(\$2,000)	(\$2,000)
Transfer to JSOM RSCH STEVEN XIAO	34030161	(\$15,000)	(\$15,000)
Transfer to JSOM RSCH HAN XIA	34030162	(\$8,000)	(\$8,000)
Transfer to JSOM RSCH MALCOLM WARDLAW	34030163	(\$8,000)	\$0
Transfer to JSOM RSCHJULIANN CHAPMAN	34030164	(\$2,000)	(\$2,000)
Transfer to JSOM RSCH SANJAY JAIN	34030165	(\$10,000)	(\$10,000)
Transfer to JSOM RSCH HAL LINDHOLM	34030166	(\$8,000)	(\$8,000)
Transfer to JSOM RSCH JIANGQING CHEN	34030167	(\$9,000)	(\$9,000)
Transfer to JSOM RSCH EMILY CHOI	34030168	(\$10,000)	(\$10,000)
Transfer to JSOM RSCH AHMET SIMSEK	34030169	(\$15,000)	(\$15,000)
Transfer to JSOM RSCH SARAH MOORE	34030170	(\$1,500)	(\$1,500)

	COST	2018-2019	2019-2020
	CENTER	BUDGET	BUDGET
Transfer to JSOM RSCH LARR CHASTEEN	34030171	(\$2,500)	(\$2,500)
Transfer to JSOM RSCH JEFF WEEKLEY	34030176	(\$6,000)	(\$6,000)
Transfer to JSOM RSCH SORA JUN	34030177	(\$15,000)	(\$15,000)
Transfer to JSOM RSCH BIN LI	34030178	(\$8,000)	(\$8,000)
Transfer to JSOM RSCH MENG LI	34030179	(\$8,000)	(\$8,000)
Transfer to JSOM RSCH NINGZHONG LI	34030180	(\$8,000)	(\$8,000)
Transfer to JSOM RSCH YUAN ZHANG	34030181	(\$10,000)	(\$10,000)
Transfer to JSOM RSCH GARY BOLTON	34030182	(\$10,000)	(\$10,000)
Transfer to JSOM RSCH JUN LI	34030183	(\$8,000)	(\$8,000)
Transfer to JSOM RSCH ALESSIO SARETTO	34030184	(\$8,000)	(\$8,000)
Transfer to JSOM RSCH RANDALL GUTTERY	34030185	(\$4,000)	(\$4,000)
Transfer to JSOM RERCH ROBERT MOLINA	34030186	(\$2,000)	(\$2,000)
Transfer to JSOM RERCH MEHMET AYVACI	34030187	(\$8,000)	(\$8,000)
Transfer to JSOM RERCH ELEANA KATOK	34030188	(\$10,000)	(\$10,000)
Transfer to JSOM RSCH SONIA LEACH	34030189	(\$2,000)	(\$2,000)
Transfer to JSOM RSCH MONICA BRUSSOLO	34030190	(\$2,000)	(\$2,000)
Transfer to JSOM RSCH HOWARD DOVER	34030191	(\$5,000)	(\$5,000)
Transfer to JSOM RERCH DMITRI KUKSOV	34030192	(\$12,000)	(\$12,000)
Transfer to JSOM RSCH YING XIE	34030193	(\$10,000)	(\$10,000)
Transfer to JSOM RSCH KRISTEN LAWSON	34030194	(\$1,500)	(\$1,500)
Transfer to JSOM RSCH LING GE	34030195	(\$3,000)	(\$3,000)
Transfer to JSOM RSCH KATHY ZOLTON	34030196	(\$1,500)	(\$1,500)
Transfer to JSOM RSCH ROBERT WRIGHT	34030197	(\$1,500)	(\$1,500)
Transfer to JSOM RSCH SEMIRAMIS AMIRPOUR	34030198	(\$2,000)	(\$2,000)
Transfer to JSOM RSCH SHAWN CARRAHER	34030199	(\$3,000)	(\$3,000)
Transfer to JSOM RSCH - DENNIS PARK	34030200	(\$4,000)	(\$4,000)
Transfer to JSOM RSCH JUN XIA	34030201	(\$10,000)	(\$10,000)
Transfer to JSOM RSCH JUNFENG WU	34030202	(\$15,000)	(\$15,000)
Transfer to JSOM RSCH MARGARET SMALLWOOD	34030203	(\$1,500)	(\$1,500)
Transfer to JSOM RSCH RIKI TAKEUCHI	34030204	(\$15,000)	(\$15,000)
Transfer to JSOM RSCH JEFF HICKS	34030205	(\$1,500)	(\$1,500)
Transfer to JSOM RSCH DOROTHEE HONHON	34030206	(\$10,000)	(\$10,000)
Transfer to JSOM RSCH DAWN OWENS	34030207	(\$4,000)	(\$4,000)
Transfer to JSOM RSCH RAVI NARAYAN	34030208	(\$2,000)	(\$2,000)
Transfer to JSOM RSCH KYLE HYNDMAN	34030209	(\$10,000)	(\$10,000)
Transfer to JSOM RSCH NATHAN GOLDMAN	34030210	(\$16,000)	\$0
Transfer to JSOM RSCH YING (AMY) QUAN	34030211	(\$3,000)	(\$3,000)
Transfer to JSOM RSCH NIR YEHUDA	34030212	(\$10,000)	\$0
Transfer to JSOM RSCH MORAN BLUESTEIN	34030213	(\$2,000)	(\$2,000)
Transfer to JSOM RSCH LIPING MA	34030214	(\$2,000)	(\$2,000)
Transfer to JSOM RSCH XIAOFEI ZHAO	34030216	(\$10,000)	(\$10,000)
Transfer to JSOM RSCH STEPHEN PEABODY	34030219	(\$4,000)	(\$4,000)
Transfer to JSOM RSCH SHENGQI YE	34030220	(\$10,000)	\$0
Transfer to JSOM RSCH ANYAN QI	34030221	(\$10,000)	(\$10,000)
Transfer to JSOM RSCH DANIEL RAJARATNAM	34030222	(\$3,000)	(\$3,000)
Transfer to JSOM RSCH CAROLINE REICHERT	34030224	(\$2,500)	(\$2,500)
Transfer to JSOM RSCH EDWARD MEDA	34030225	(\$2,000)	(\$2,000)

Transfer to JSOM RECH INLITAM HEFFLEY 3403027 (\$6,000) (\$6,000) Transfer to JSOM RECH WILLIAM HEFFLEY 3403027 (\$6,000) (\$6,000) Transfer to JSOM RECH RATHIN HARASHIMAM 34030229 (\$2,000) (\$15,000) Transfer to JSOM RECH NASSIN SCHARE 34030229 (\$2,000) (\$2,000) Transfer to JSOM RECH NASSIN SCHARE 34030229 (\$2,000) (\$2,000) Transfer to JSOM RECH ANTI MEHRA 34030220 (\$15,000) (\$15,000) Transfer to JSOM RECH RASHIF SAEED 34030231 (\$2,000) (\$2,000) Transfer to JSOM RECH RASHIF SAEED 34030232 (\$2,000) (\$2,000) Transfer to JSOM RECH RASHIF SAEED 34030232 (\$2,000) (\$2,000) Transfer to JSOM RECH RASHIF SAEED 34030232 (\$2,000) (\$2,000) Transfer to JSOM RECH REAL XIZAMG CHIONG 34030234 (\$15,000) (\$15,000) Transfer to JSOM RECH CHING CHIONG 34030236 (\$15,000) (\$15,000) Transfer to JSOM RECH CHING-CHUNG XU0 34030236 (\$5,000) (\$2,000) Transfer to JSOM RECH CHING-CHUNG XU0 34030236 (\$5,000) (\$2,000) Transfer to JSOM RECH CHING-CHUNG XU0 34030237 (\$2,000) (\$2,000) Transfer to JSOM RECH RAVAITE ROSEN 34030238 (\$18,389) 0 Transfer to JSOM RECH RAVAITE ROSEN 34030238 (\$18,000) (\$4,000) Transfer to JSOM RECH RAVAITE ROSEN 34030240 (\$4,000) (\$4,000) Transfer to JSOM RECH RAVAITE ROSEN 34030240 (\$4,000) (\$4,000) Transfer to JSOM RECH RAVAITE ROSEN 34030240 (\$4,000) (\$4,000) Transfer to JSOM RECH RAVAITE ROSEN 34030240 (\$4,000) (\$4,000) Transfer to JSOM RECH RAVAITE ROSEN 34030241 (\$4,000) (\$4,000) Transfer to JSOM RECH RAVAITE ROSEN 34030241 (\$5,000) (\$2,000) Transfer to JSOM RECH RAVAITE ROSEN 34030242 (\$2,000) (\$2,000) Transfer to JSOM RECH RAVAITE ROSEN 34030242 (\$2,000) (\$2,000) Transfer to JSOM RECH RAVAITE ROSEN 34030244 (\$5,593,245) (\$3,130,029) Transfer to JSOM RECH RAVEBULD BILHAM 34030245 (\$0,000) Transfer to JSOM RECH RAVEBULD BILHAM 34030245 (\$0,000) Transfer to JSOM RECH RAVEBULD BILHAM 34030245 (\$0,000) Transfer to JSOM RECH RAVEBULD BILHAM 34030249 (\$0,000) Transfer to JSOM RECH RAVEBULD BILHAM 34030249 (\$0,000) Transfer to JSOM RECH RAVEBULD BILHAM 34030256 (\$0,000) Transfer to JSOM RECH RAVEBULD BILHAM 34030256 (\$0,00		COST CENTER	2018-2019 BUDGET	2019-2020 BUDGET
Transfer to JSOM RSCH RILLIAM MEFFLEY 3403027 (56,000) (53,500) Transfer to JSOM RSCH RASSIM SORARE 34030229 (32,000) (52,000) Transfer to JSOM RSCH RASSIM SORARE 34030229 (32,000) (52,000) Transfer to JSOM RSCH RASIM SORARE 34030221 (32,000) (52,000) Transfer to JSOM RSCH RASIM SORARE 34030221 (32,000) (52,000) Transfer to JSOM RSCH RASHIF SAEED 34030221 (32,000) (52,000) Transfer to JSOM RSCH RASHIF SAEED 34030222 (32,000) (52,000) Transfer to JSOM RSCH RASHIF SAEED 34030223 (32,000) (52,000) Transfer to JSOM RSCH RIAN IXIANO CHIONG 34030233 (515,000) (50,000) Transfer to JSOM RSCH CHING-CHING WAND 34030235 (55,000) (515,000) (515,000) Transfer to JSOM RSCH CHING-CHING WID 34030236 (55,000) (55,000) Transfer to JSOM RSCH REVAILDIDM KHIANAPURE 34030236 (55,000) (55,000) Transfer to JSOM RSCH REVAILDIDM KHIANAPURE 34030236 (34,000) (52,000) Transfer to JSOM RSCH RAVAIVIR ROSR 34030238 (38,300) (54,000) Transfer to JSOM RSCH RAVAIVIR ROSR 34030241 (34,000) (54,000) Transfer to JSOM RSCH RAVAIVIR ROSR 34030242 (52,000) (54,000) Transfer to JSOM RSCH RAVAIVIR ROSR 34030242 (52,000) (54,000) Transfer to JSOM RSCH ROMIANMAD NASERI 34030242 (52,000) (52,000) Transfer to JSOM RSCH NOMIANMAD NASERI 34030243 (54,000) (54,000) Transfer to JSOM RSCH NOMIANMAD NASERI 34030244 (55,593,245) (59,130,029) Transfer to JSOM RSCH ROMIANMAD NASERI 34030244 (55,593,245) (59,130,029) Transfer to JSOM RSCH ROMIANMAD NASERI 34030245 (50,000) (52,500) Transfer to JSOM RSCH ROMIANMAD NASERI 34030245 (50,000) (52,500) Transfer to JSOM RSCH ROMIN 34030249 (50,000) (52,500) Transfer to JSOM RSCH ROMIN 340302				
Transfer to JSON RSCH PRITHI NARASIMHAM 3403028 (\$1,500) (\$2,000) (\$2,000) Transfer to JSON RSCH ANIT MEIRA 3403029 (\$2,000) (\$2,000) Transfer to JSON RSCH ANIT MEIRA 34030231 (\$2,000) (\$2,000) Transfer to USON RSCH ANIT MEIRA 34030231 (\$2,000) (\$2,000) (\$2,000) Transfer to USON RSCH KASHIF SARED 34030232 (\$2,000) (\$2,000) Transfer to JSON RSCH KASHIF SARED 34030233 (\$15,000) (\$2,000) Transfer to JSON RSCH KASHIF SARED 34030233 (\$15,000) (\$2,000) Transfer to JSON RSCH RIAI XIANG CHIONG 34030234 (\$15,000) (\$15,000) (\$15,000) Transfer to JSON RSCH RIAI XIANG CHIONG 34030235 (\$15,000) (\$25,000) (\$25,000) Transfer to JSON RSCH RIAI XIANG CHIONG 34030237 (\$20,000) (\$20,000) Transfer to JSON RSCH RIAI XIANG CHIONG 34030237 (\$20,000) (\$20,000) Transfer to JSON RSCH REVASIDDRA KHANAPURE 34030237 (\$20,000) (\$20,000) Transfer to JSON RSCH RAVAVIR BOSE 34030238 (\$118,389) \$0 (\$20,000) Transfer to JSON RSCH RAVAVIR BOSE 34030241 (\$40,000) (\$40,000) Transfer to JSON RSCH RAVAVIR BOSE 34030241 (\$40,000) (\$40,000) Transfer to JSON RSCH MIANAMAD NASRI 34030242 (\$20,000) (\$40,000) Transfer to JSON RSCH MIANAMAD NASRI 34030243 (\$40,000) (\$40,000) Transfer to JSON RSCH MIANAMAD NASRI 34030243 (\$40,000) (\$40,000) Transfer to JSON RSCH BAYLIF BOSE 34030244 (\$55,593,245) (\$3130,029) Transfer to JSON RSCH RAMSSH SURRAMONIAM 34030245 S0 (\$40,000) (\$40,000) Transfer to JSON RSCH RAMSSH SURRAMONIAM 34030245 S0 (\$40,000) Transfer to JSON RSCH RAMSSH SURRAMONIAM 34030249 S0 (\$20,500) Transfer to JSON RSCH RAMSSH SURRAMONIAM 34030249 S0 (\$20,500) Transfer to JSON RSCH RAMSSH SURRAMONIAM 34030249 S0 (\$20,500) Transfer to JSON RSCH RAMSSH SURRAMONIAM 34030251 S0 (\$20,500) Transfer to JSON RSCH RAMSSH SURRAMONIAM 34030251 S0 (\$20,500) Transfer to JSON RSCH RAMSSH SURRAMONIAM 34030251 S0 (\$20,500) Transfer to JSON RSCH SURRAMONIAM 34030255 S0 (\$20,500) Transfer to JSON RSCH SURR			그 그들은 아이들은 그 사람들이 그렇게 된 그리고 있다면 하면 되었다.	
Transfer to JSON RSCH NASSIN SOLARE Transfer to JSON RSCH ANT MEHRA TRANSFER TO JSON RSCH ANT MEHRA TRANSFER TO JSON RSCH KCH KHRA TRANSFER TO KSCH SUUP - MANZI J 34030231 Transfer to SSCM RSCH CASHIF SARED 34030232 (\$2,000) S\$2,000) Transfer to JSON RSCH CI CHEN 34030233 (\$15,000) S\$2,000) Transfer to JSON RSCH CI CHENC 34030234 (\$15,000) Transfer to JSON RSCH KHAI XIANG CHIONG Transfer to JSON RSCH SHOULIAN WANG 34030235 (\$15,000) S\$2,000) Transfer to JSON RSCH CHINC-CHUNG WANG 34030236 Transfer to JSON RSCH CHINC-CHUNG WANG 34030237 Transfer to JSON RSCH CHINC-CHUNG WANG 34030237 Transfer to JSON RSCH RSCH STATUR SUUL 34030237 Transfer to JSON RSCH RSCH RSCH STATUR SUUL 34030237 Transfer to JSON RSCH RSCH RAVAVIR BOSK 34030238 Transfer to JSON RSCH RAVAVIR BOSK 34030238 Transfer to JSON RSCH RAVAVIR BOSK 34030240 (\$4,000) Transfer to JSON RSCH MOHAMMAD NASERI 34030241 Transfer to JSON RSCH MOHAMMAD NASERI 34030242 (\$2,000) Transfer to JSON RSCH MOHAMMAD NASERI 34030245 Transfer to JSON BSCH MOHAMMAD NASERI 34030247 Transfer to JSON BSCH AVENDERS 34030248 Transfer to JSON RSCH RAVESUL BILHAN 34030247 Transfer to JSON RSCH RAVESUL BILHAN 34030248 34030248 34030249 34030249 34030240 3403024				
Transfer to JSON RSCH AMIT WEIRA 34030230 (\$15,000) (\$2,000) Transfer to RSCH SUPP - MANZI J 34030231 (\$2,000) (\$2,000) Transfer to JSOM RSCH KASHIF SAEED 34030232 (\$2,000) (\$2,000) Transfer to JSOM RSCH KASHIF SAEED 34030232 (\$2,000) (\$2,000) Transfer to JSOM RSCH KIRIX XIANG CHIONG 34030233 (\$15,000) (\$15,000) Transfer to JSOM RSCH KIRIX XIANG CHIONG 34030234 (\$15,000) (\$15,000) Transfer to JSOM RSCH KIRIX XIANG CHIONG 34030235 (\$15,000) (\$15,000) Transfer to JSOM RSCH CRING-CHINNO KUO 34030236 (\$5,000) (\$5,000) Transfer to JSOM RSCH CRING-CHINNO KUO 34030237 (\$2,000) (\$2,000) Transfer to JSOM RSCH REVASIDDIRA HIRAKAPURE 34030237 (\$2,000) (\$2,000) Transfer to JSOM RSCH REVASIDDIRA HIRAKAPURE 34030237 (\$2,000) (\$4,000) Transfer to JSOM RSCH RAVAVIR BOSE 34030240 (\$4,000) (\$4,000) Transfer to JSOM RSCH DASON PARKER 34030241 (\$4,000) (\$4,000) Transfer to JSOM RSCH MANANASERI 34030242 (\$2,000) (\$2,000) Transfer to JSOM RSCH MORAMPAD NASERI 34030242 (\$2,000) (\$4,000) Transfer to JSOM RSCH MORAMPAD NASERI 34030243 (\$4,000) (\$4,000) Transfer to JSOM RSCH DAVID PARKS 34030243 (\$5,593,245) (\$3,130,029) Transfer to JSOM RSCH MAYSEGUL BILHAN 34030245 (\$5,593,245) (\$3,130,029) Transfer to JSOM RSCH AVSEGUL BILHAN 34030247 (\$0,000) Transfer to JSOM RSCH RAWSEGUL BILHAN 34030249 (\$0,000) Transfer to JSOM RSCH NASERU BILHAN 34030249 (\$0,000) Transfer to JSOM RSCH NORSIN AHIANAR 34030249 (\$0,000) Transfer to JSOM RSCH NORSIN AHIANAR 34030250 (\$0,000) Transfer to JSOM RSCH NORSIN AHIANAR 34030251 (\$0,000) Transfer to JSOM RSCH NORSIN AHIANAR 34030250 (\$0,000) Transfer to JSOM RSCH NORSIN AHIANAR 34030250 (\$0,000) Transfer to JSOM RSCH SOLEAV CHATERJEE 34030252 (\$0,000) (\$0,000) Transfer to JSOM RSCH SOLEAV CHATERJEE 34030252 (\$0,000) (\$0,000) Transfer to JSOM RSCH SOLEAV CHATERJEE 34030255 (\$0,000) (\$0,000) Transfer to JSOM RSCH JAMES SOLT 34030256 (\$0,000) (\$0,000) Transfer to JSOM RSCH SOLEAV CHATERJEE 34030256 (\$0,000) (\$0,000) Transfer to DEWELDONEMET 34030259 (\$0,000) (\$0,000) (\$0,000) Transfer to DEWELDONEMET 34030250 (
Transfer to RSCH SUPP - MANEI J 34030231 (52,000) (52,000) Transfer to JSCM RSCH KASHIF SAEED 34030232 (32,000) (52,000) Transfer to JSCM RSCH KASHIF SAEED 34030233 (315,000) 50 Transfer to JSCM RSCH KHAI XIANG CHIONG 34030234 (315,000) (315,000) Transfer to JSCM RSCH KHAI XIANG CHIONG 34030235 (315,000) (515,000) Transfer to JSCM RSCH SHOUZIANG WANG 34030236 (55,000) (55,000) Transfer to JSCM RSCH CHING-CHING KUO 34030236 (55,000) (55,000) Transfer to JSCM RSCH EVASIDIBHA KHANAPURE 34030237 (52,000) (52,000) Transfer to JSCM RSCH RSCH SINDERS ED 34030238 (\$18,389) 90 Transfer to JSCM RSCH RAVAYIR BOSE 34030240 (34,000) (54,000) Transfer to JSCM RSCH RAVAYIR BOSE 34030241 (54,000) (54,000) Transfer to JSCM RSCH MGHANPARD NASERI 34030241 (52,000) (52,000) Transfer to JSCM RSCH DAVID PARKS 34030241 (52,000) (52,000) Transfer to JSCM RSCH DAVID PARKS 34030243 (52,000) (52,000) Transfer to JSCM RSCH MOHANPAD NASERI 34030243 (52,000) (52,000) Transfer to JSCM RSCH MAYED RAVES 34030244 (55,593,245) (53,130,029) Transfer to JSCM RSCH AYSEGUL BILHAN 34030247 (50,000) (52,000) Transfer to JSCM RSCH AYSEGUL BILHAN 34030247 (50,000) (52,500) Transfer to JSCM RSCH RAVESUL BILHAN 34030247 (50,000) (52,500) Transfer to JSCM RSCH RAVESUL BILHAN 34030249 (50,000) (52,500) Transfer to JSCM RSCH RAVESUL BILHAN 34030249 (50,000) (52,500) Transfer to JSCM RSCH SURRAMONIAM 34030250 (50,500) Transfer to JSCM RSCH SURRAMONIAM 34030250 (50,500) (52,500) Transfer to JSCM RSCH SURRAMONIAM 34030250 (50,500) (52,500) Transfer to JSCM RSCH SURRAMONIAM 34030251 (50,000) (52,500) Transfer to JSCM RSCH SHENIN TERRAHI 34030251 (50,000) (51,000) Transfer to JSCM RSCH SHENIN TERRAHI 34030251 (50,000) (51,000) Transfer to JSCM RSCH SHENIN TERRAHI 34030251 (50,000) (51,000) Transfer to JSCM RSCH SHENIN TERRAHI 34030255 (50,000) (51,000) Transfer to JSCM RSCH SHENIN TERRAHI 34030255 (50,000) (51,000) Transfer to JSCM RSCH SURRAMONIAM 34030256 (50,000) (51,000) Transfer to JSCM RSCH SURRAMONIAM 3503000 (50,000) (51,000) (51,000) Transfer to DEVELOPE				
Transfer to JSOM RSCH KASHIF SAEED 34030222 (52,000) (52,000) Transfer to JSOM RSCH (IT CKEN 34030233 (315,000) \$0 Transfer to JSOM RSCH KIMIA IXIANO CHIONG 34030234 (315,000) (315,000) Transfer to JSOM RSCH KIMIA IXIANO CHIONG 34030235 (315,000) (315,000) Transfer to JSOM RSCH CHING-CHING KUO 34030235 (55,000) (55,000) Transfer to JSOM RSCH CHING-CHING KUO 34030236 (55,000) (52,000) Transfer to JSOM RSCH REVASIDDIA KHANAPURE 34030237 (52,000) (52,000) Transfer to JSOM RSCH REVASIDDIA KHANAPURE 34030237 (52,000) (52,000) Transfer to JSOM RSCH RAVAVIR BOSE 34030240 (84,000) (54,000) Transfer to JSOM RSCH JASON PARKER 34030241 (84,000) (54,000) Transfer to JSOM RSCH MICHAPMAN MASSEL 34030242 (52,000) (52,000) Transfer to JSOM RSCH MICHAPMAN MASSEL 34030243 (54,000) (54,000) Transfer to JSOM RSCH DAVID PARKS 34030243 (54,000) (54,000) Transfer to JSOM RSCH DAVID PARKS 34030245 (55,000) (52,000) Transfer to JSOM RSCH REVASIDLE SALARY 34030245 (50,000) (54,000) Transfer to JSOM RSCH RAVES BURNAPUR 34030247 (50,000) (52,500) Transfer to JSOM RSCH RAVES BURNAPUR 34030247 (50,000) (52,500) Transfer to JSOM RSCH KHATEREH AHADI 34030247 (50,000) (52,500) Transfer to JSOM RSCH KHATEREH AHADI 34030249 (50,000) (52,500) Transfer to JSOM RSCH BIN HU 34030251 (50,000) (52,500) Transfer to JSOM RSCH BIN HU 34030251 (50,000) (52,500) Transfer to JSOM RSCH SUREN FRAZELLE 34030252 (50,000) (52,500) Transfer to JSOM RSCH SUREN FRAZELLE 34030255 (50,000) (52,500) Transfer to JSOM RSCH SUREN FRAZELLE 34030255 (50,000) (52,500) Transfer to JSOM RSCH SUREN FRAZELLE 34030255 (50,000) (52,500) Transfer to JSOM RSCH SUREN FRAZELLE 34030255 (50,000) (52,500) Transfer to JSOM RSCH SUREN FRAZELLE 34030255 (50,000) (52,500) Transfer to JSOM RSCH SUREN FRAZELLE 34030255 (50,000) (52,500) Transfer to JSOM RSCH SUREN FRAZELLE 34030255 (50,000) (52,500) Transfer to JSOM RSCH SUREN FRAZELLE 34030255 (50,000) (52,500) Transfer to JSOM RSCH SUREN FRAZELLE 35030031 (50,000) (53,500) Transfer to BES TUDENT SCHOLARSHIPS 35030014 (51,000) (53,500) Tran				
Transfer to JSOM RSCH KHAI XIANG CHIONG 34030234 (\$15,000) (\$15,000) Transfer to JSOM RSCH KHAI XIANG CHIONG 34030235 (\$15,000) (\$15,000) Transfer to JSOM RSCH CHING-CHING KUO 34030236 (\$5,000) (\$55,000) Transfer to JSOM RSCH CHING-CHING KUO 34030236 (\$5,000) (\$55,000) Transfer to JSOM RSCH CHING-CHING KUO 34030236 (\$5,000) (\$52,000) Transfer to JSOM RSCH REVASIDIBHA KHANAPURE 34030237 (\$2,000) (\$22,000) Transfer to JSOM RSCH RAVAVIR BOSE 34030238 (\$18,389) \$0 Transfer to JSOM RSCH JASON PARKER 34030241 (\$4,000) (\$4,000) Transfer to JSOM RSCH JASON PARKER 34030241 (\$2,000) (\$2,000) Transfer to JSOM RSCH MOHAWAD NASERI 34030242 (\$2,000) (\$2,000) Transfer to JSOM RSCH MOHAWAD NASERI 34030242 (\$2,000) (\$2,000) Transfer to JSOM RSCH MOHAWAD NASERI 34030244 (\$5,593,245) (\$3,130,029) Transfer to JSOM RSCH RAVERY 34030245 (\$0,000) (\$4,000) Transfer to JSOM RSCH RAVER 34030247 (\$0,000) (\$4,000) Transfer to JSOM RSCH RAVER 34030247 (\$0,000) (\$2,500) Transfer to JSOM RSCH RAVESH SILKIAN 34030247 (\$0,000) (\$2,500) Transfer to JSOM RSCH RAVESH SILKIAN 34030247 (\$0,000) (\$2,500) Transfer to JSOM RSCH RAVESH SILKIAN 34030249 (\$0,000) (\$2,500) Transfer to JSOM RSCH RAVESH AND				
Transfer to JSDM RSCH KHAI XIANG CHIONG 34030234 (\$15,000) (\$15,000) Transfer to JSDM RSCH SHOUJIANG NANG 34030235 (\$15,000) (\$15,000) (\$15,000) Transfer to JSDM RSCH CHING-CHUNG KUO 34030236 (\$5,000) (\$5,000) (\$5,000) Transfer to JSDM RSCH CHING-CHUNG KUO 34030237 (\$2,000) (\$2,000) Transfer to JSDM RSCH RSVASIDDHA KHANAPURE 34030237 (\$2,000) (\$2,000) Transfer to JSDM RSCH RSVASIDDHA KHANAPURE 34030238 (\$18,389) \$0 Transfer to JSDM RSCH RAVAVIR ROSE 34030240 (\$4,000) (\$4,000) (\$4,000) Transfer to JSDM RSCH MANAPUR BOSE 34030241 (\$4,000) (\$4,000) (\$2,000) Transfer to JSDM RSCH JASDN PARKER 34030242 (\$2,000) (\$2,000) Transfer to JSDM RSCH MORAPWAN BASERI 34030243 (\$4,000) (\$2,000) Transfer to JSDM RSCH DAVID PARKS 34030243 (\$4,000) (\$4,000) Transfer to JSDM RSC ACAD TERM 34030244 (\$5,593,245) (\$9,1130,029) Transfer to JSDM RSCH AVSEQUL BILHAN 34030245 (\$5,593,245) (\$9,1130,029) Transfer to JSDM RSCH RAVSEQUL BILHAN 34030247 (\$0,000) Transfer to JSDM RSCH RAMSEN SUBRAMONIAM 34030249 (\$0,000) Transfer to JSDM RSCH RAMSEN SUBRAMONIAM 34030249 (\$0,000) Transfer to JSDM RSCH RAMSEN SUBRAMONIAM 34030249 (\$0,000) Transfer to JSDM RSCH NAINGR AVSEQUL BILHAN 34030250 (\$0,000) Transfer to JSDM RSCH SIN HU 34030251 (\$0,000) Transfer to JSDM RSCH SIN HU 34030251 (\$0,000) Transfer to JSDM RSCH SIN HU 34030251 (\$0,000) Transfer to JSDM RSCH SINEVIN TERRANI 34030255 (\$0,000) (\$10,000) Transfer to DSDM RSCH SINEVIN TERRANI 34030255 (\$0,000) (\$10,000) Transfer to DSDM RSCH SINEVIN TERRANI 34030256 (\$0,000) (\$10,000) Transfer to DSDM RSCH SINEVIN TERRANI 34030256 (\$0,000) (\$1,000) (\$1,000) (\$1,000) (\$1,000) (\$1,000) (\$1,000) (\$1,000) (\$1,000) (\$1				
Transfer to JSSM RSCH SHOUQIANG WAND Transfer to JSSM RSCH CHING-CHUNG KUO Transfer to JSSM RSCH CHING-CHUNG KUO Transfer to JSSM RSCH CREVASIDIDIA KHANAPURE 34030237 (\$2,000) (\$2,000) Transfer to JSSM RSCH RSVASIDIDIA KHANAPURE 34030237 (\$2,000) (\$2,000) Transfer to JSSM RSCH BUSINESS ED 34030238 (\$18,389) \$0 Transfer to JSSM RSCH RSCH BUSINESS ED 34030240 (\$4,000) (\$4,000) Transfer to JSSM RSCH JASON PARKER 34030241 (\$4,000) Transfer to JSSM RSCH MCHAMMAD NASERI 34030242 (\$2,000) (\$2,000) Transfer to JSSM RSCH DAVID PARKS 34030243 (\$4,000) Transfer to JSSM RSCH DAVID PARKS 34030243 (\$4,000) Transfer to JSSM RSCH DAVID PARKS 34030243 (\$4,000) Transfer to JSSM RSCH ASSMEN 34030244 (\$5,593,245) (\$3,130,029) Transfer to JSSM RSCH ASSEGUL BILHAN 34030247 \$0 (\$2,500) Transfer to JSSM RSCH RAMSSH SUBRAMONIAM 34030249 \$0 (\$2,500) Transfer to JSSM RSCH RAMSSH SUBRAMONIAM 34030249 \$0 (\$2,500) Transfer to JSSM RSCH RAMSSH SUBRAMONIAM 34030249 \$0 (\$2,500) Transfer to JSSM RSCH BIN HU 34030250 Transfer to JSSM RSCH BIN HU 34030251 \$0 (\$10,000) Transfer to JSSM RSCH BIN HU 34030252 \$0 (\$10,000) Transfer to JSSM RSCH SMERVIN TEBRAMI 34030253 \$0 (\$10,000) Transfer to JSSM RSCH JAMES SCOTT 34030254 \$0 (\$2,500) Transfer to JSSM RSCH JAMES SCOTT 34030255 \$0 (\$10,000) Transfer to JSSM RSCH JAMES SCOTT 34030256 \$0 (\$2,500) Transfer to JSSM RSCH JAMES SCOTT 34030257 \$0 (\$2,500) Transfer to JSSM RSCH SHERVIN TEBRAMI 34030258 \$0 (\$2,500) Transfer to JSSM RSCH SMERVIN TEBRAMI 34030256 \$0 (\$2,500) Transfer to JSSM RSCH SMERVIN TEBRAMI 34030256 \$0 (\$2,500) Transfer to JSSM RSCH SMERVIN TEBRAMI 34030256 \$0 (\$2,500) Transfer to JSSM RSCH SMERVIN TEBRAMI 34030256 \$0 (\$2,500) Transfer to DSSM RSCH SMERVIN TEBRAMI 34030256 \$0 (\$2,500) Transfer to DSSM RSCH SMERVIN TEBRAMI 34030256 \$0 (\$2,500) Transfer to DSSM RSCH SMERVIN TEBRAMI 34030256 \$0 (\$2,500) Transfer to DSSM RSCH SMERVIN TEBRAMI 34030256 \$0 (\$2,500) Transfer to DSSM RSCH SMERVIN TEBRAMI 34030256 \$0 (\$2,500) Transfer to DSSM RSCH SMERVIN TEBRAMI 34030256 \$0 (\$2,500) \$0 (\$2,500) Tran				
Transfer to JSOM RSCH CHING-CHUNG KUO 34030236 (\$5,000) (\$2,000) Transfer to JSOM RSCH REVASIDDHA KHANAPURE 34030237 (\$2,000) (\$2,000) Transfer to ADVANCING GAMES - BUSINESS ED 34030238 (\$18,389) \$0 Transfer to JSOM RSCH RAVAVIR BOSE 34030240 (\$4,000) (\$4,000) (\$4,000) Transfer to JSOM RSCH RAVAVIR BOSE 34030241 (\$4,000) (\$4,000) Transfer to JSOM RSCH MANAVIR BOSE 34030242 (\$2,000) (\$2,000) Transfer to JSOM RSCH MOKIAMMAN NASERI 34030242 (\$2,000) (\$2,000) Transfer to JSOM RSCH DAVID PARKS 34030243 (\$4,000) (\$4,000) Transfer to JSOM PS - ACAD TERM 34030244 (\$5,593,245) (\$3,130,029) Transfer to JSOM PS - ACAD TERM 34030247 (\$5,593,245) (\$3,130,029) Transfer to JSOM PS - ACAD TERM 34030247 (\$5,590) (\$2,500) Transfer to JSOM RSCH BILHAN 34030247 (\$0,000) Transfer to JSOM RSCH RAVESH SURRAMONIAM 34030249 (\$0,000) Transfer to JSOM RSCH RAVESH SURRAMONIAM 34030249 (\$0,000) Transfer to JSOM RSCH KHATEREH AHADI 34030249 (\$0,000) Transfer to JSOM RSCH BIN HU 34030251 (\$0,000) Transfer to JSOM RSCH BIN HU 34030251 (\$0,000) Transfer to JSOM RSCH BIN HU 34030251 (\$0,000) Transfer to JSOM RSCH BIN HU 34030252 (\$0,000) (\$10,000) Transfer to JSOM RSCH BIN HU 34030253 (\$0,000) Transfer to JSOM RSCH SHRVIN TERRANI 34030253 (\$0,000) Transfer to JSOM RSCH JAMES SCOTT 34030255 (\$0,000) Transfer to JSOM RSCH JOONNIKI JOO 34030255 (\$0,000) (\$2,500) Transfer to JSOM RSCH SILLM 34030256 (\$0,000) (\$2,500) Transfer to BBS - OPERATING 3503001 (\$3,000)				
Transfer to JSOM RSCH REVASIDDHA KHANAPURE 34030237 Transfer to ADVANCING GAMES - BUSINESS ED 34030238 Transfer to JSOM RSCH RAVAVIR BOSE 34030240 Transfer to JSOM RSCH JOSON PARKER 34030241 Transfer to JSOM RSCH JASON PARKER 34030241 Transfer to JSOM RSCH JASON PARKER 34030242 Transfer to JSOM RSCH MOHAMMAD NASERI 34030242 Transfer to JSOM RSCH DAVID PARKS 34030243 Transfer to JSOM RSCH DAVID PARKS 34030243 Transfer to JSOM PSCH AVAID PARKS 34030244 Transfer to JSOM DAVID PARKS 34030245 Transfer to JSOM RSCH AVEGUL BILHAN 34030247 Transfer to JSOM RSCH AVEGUL BILHAN 34030247 Transfer to JSOM RSCH RAWESH SUBRAMONIAM 34030249 Transfer to JSOM RSCH KHATEREH HADDI 34030249 Transfer to JSOM RSCH NESIN AHANARA 34030250 Transfer to JSOM RSCH NESIN AHANARA 34030250 Transfer to JSOM RSCH SHERVIN TEHRANI 34030251 Transfer to JSOM RSCH SHERVIN TEHRANI 34030252 Transfer to JSOM RSCH JOONNEH JOO 34030254 Transfer to JSOM RSCH JOONNEH JOO 34030255 Transfer to JSOM RSCH JOONNEH JOO 34030255 Transfer to JSOM RSCH JOONNEH JOO 34030255 Transfer to JSOM RSCH SHERVIN TEHRANI 34030255 Transfer to JSOM RSCH JOONNEH JOO 34030256 Transfer to JSOM RSCH SHERVIN TEHRANI 34030257 Transfer to JSOM RSCH JOONNEH JOO 34030256 Transfer to JSOM RSCH SHOR SHAME SCOTT Transfer to JSOM RSCH SHOR SCOTT 34030256 Transfer to JSOM RSCH SHOR SCOTT 34030256 Transfer to DSCH RSCH JOONNEH JOO 34030256 Transfer to DSCH JOONNEH JOO 34030256 Tr	경우 경우를 하는 것이 없는 것이다.			
Transfer to JDVANCING GAMES - BUSINESS ED 34030238 (\$18,389) \$0 Transfer to JSOM RSCH RAVAVIR BOSE 34030240 (\$4,000) (\$4,000) (\$4,000) Transfer to JSOM RSCH JASON PARKER 34030241 (\$6,4,000) (\$4,000) Transfer to JSOM RSCH MOILAMMAD NASERI 34030242 (\$2,000) (\$2,000) Transfer to JSOM RSCH MOILAMMAD NASERI 34030243 (\$1,000) (\$4,000) Transfer to JSOM RSCH DAVID PARKS 34030243 (\$5,593,245) (\$3,130,029) Transfer to JSOM DEAN OFFICE SALARY 34030244 (\$5,593,245) (\$3,130,029) Transfer to JSOM DEAN OFFICE SALARY 34030247 \$0 (\$2,500) Transfer to JSOM RSCH AYSEGUL BILHAN 34030249 \$0 (\$2,500) Transfer to JSOM RSCH RAMESH SUBRAMONIAM 34030249 \$0 (\$2,500) Transfer to JSOM RSCH RAMESH SUBRAMONIAM 34030249 \$0 (\$2,500) Transfer to JSOM RSCH RAININGAR 34030250 \$0 (\$2,500) Transfer to JSOM RSCH BAIN HU 34030250 \$0 (\$2,500) Transfer to JSOM RSCH NGEN RAININGAR 34030250 \$0 (\$2,500) Transfer to JSOM RSCH ANDREW FRAZELLE 34030252 \$0 (\$10,000) Transfer to JSOM RSCH SHORIN THERANI 34030253 \$0 (\$10,000) Transfer to JSOM RSCH SOM SCH SHORIN THERANI 34030255 \$0 (\$10,000) Transfer to JSOM RSCH SOM SCH SHORIN THERANI 34030255 \$0 (\$10,000) Transfer to JSOM RSCH SOURAV CHATTERJEE 34030255 \$0 (\$10,000) Transfer to JSOM RSCH NASER ISLAM 34030256 \$0 (\$2,500) Transfer to JSOM RSCH NASER ISLAM 34030256 \$0 (\$2,500) Transfer to JSOM RSCH NASER ISLAM 34030256 \$0 (\$2,500) Transfer to JSOM RSCH NASER ISLAM 34030256 \$0 (\$2,500) Transfer to DEVELOPMENT 34030259 \$0 (\$1,700,000) Transfer to DEVELOPMENT 34030259 \$0 (\$1,700,000) Transfer to BBS - TA 35030010 (\$636,289) (\$389,315) Transfer to BBS - TA SUMMER 35030010 (\$636,289) (\$389,315) Transfer to BBS - TA SUMMER 35030016 (\$1,000) (\$2,500) Transfer to BBS - TA SUMMER 35030016 (\$1,000) (\$2,500) Transfer to DEVELOPMENT 35030016 (\$1,000) (\$1,000) Transfer to DEVELOPMENT 35030016 (\$1,000) (\$1,000) Transfer to DEVELOPMENT 35030017 (\$2,500) (\$2,500) Transfer to DE				
Transfer to JSOM RSCH RAVAVIR BOSE 34030240 (\$4,000) (\$4,000) Transfer to JSOM RSCH JASON PARKER 34030241 (\$4,000) (\$4,000) Transfer to JSOM RSCH MOHAMMAD NASERI 34030242 (\$2,000) (\$2,000) Transfer to JSOM RSCH DAVID PARKS 34030243 (\$4,000) (\$4,000) Transfer to JSOM RSCH DAVID PARKS 34030243 (\$5,593,245) (\$3,130,029) Transfer to JSOM BEAN OFFICE SALARY 34030245 (\$5,593,245) (\$3,130,029) Transfer to JSOM BEAN OFFICE SALARY 34030247 (\$5,593,245) (\$3,130,029) Transfer to JSOM RSCH RAMESH SUBRAMONIAM 34030247 (\$0 (\$2,500) Transfer to JSOM RSCH RAMESH SUBRAMONIAM 34030249 (\$0 (\$2,500) Transfer to JSOM RSCH RIATERER HAHDI 34030249 (\$0 (\$2,500) Transfer to JSOM RSCH BIN HU 34030250 (\$0 (\$2,500) Transfer to JSOM RSCH BIN HU 34030251 (\$0 (\$0 (\$0,000) Transfer to JSOM RSCH BIN HU 34030252 (\$0 (\$10,000) Transfer to JSOM RSCH SHERVIN TEHRANI 34030252 (\$0 (\$10,000) Transfer to JSOM RSCH HAMBER FRAZELLE 34030252 (\$0 (\$10,000) Transfer to JSOM RSCH JONNHWI JOO 34030254 (\$0 (\$10,000) Transfer to JSOM RSCH JONNHWI JOO 34030255 (\$0 (\$2,500) Transfer to JSOM RSCH JONNHWI JOO 34030255 (\$0 (\$2,500) Transfer to JSOM RSCH NASER ISLAM 34030255 (\$0 (\$2,500) Transfer to JSOM RSCH NASER ISLAM 34030256 (\$0 (\$2,500) Transfer to JSOM RSCH NASER ISLAM 34030256 (\$0 (\$2,500) Transfer to JSOM RSCH NASER ISLAM 34030256 (\$0 (\$2,500) Transfer to JSOM RSCH SOURAV CHATTERJEE 34030257 (\$0 (\$2,500) Transfer to JSOM RSCH SOURAV CHATTERJEE 34030257 (\$0 (\$2,500) Transfer to BSS STUDENT SCHOLARSHIFS 35030019 (\$0 (\$2,500) Transfer to BSS - TA SUMMER 35030010 (\$636,289) (\$389,315) Transfer to BSS TUDENT SCHOLARSHIFS 35030016 (\$510,000) (\$20,000) Transfer to DEVELOPMENT 35030016 (\$510,000) (\$535,500) Transfer to CCGP - OPERATING 35030016 (\$510,000) (\$535,500) Transfer to CCGP - OPERATING 35030016 (\$510,000) (\$535,500) Transfer to CCGP - OPERATING 35030031 (\$1,000) (\$535,500) Transfer to DEVELOCIOGICAL SCIENCE MS DISCR 35030032 (\$5,000) (\$5,000) Transfer to DEVELOCIOGICAL SCIENCE MS DISCR 35030034 (\$12,500) (\$1,500) Transfer to DEVELOCIOGICAL SCIENCE MS DISCR				
Transfer to JSOM RSCH JASON PARKER 34030241 (\$4,000) (\$4,000) Transfer to JSOM RSCH MOHAMMAD NASERI 34030242 (\$2,000) (\$2,000) Transfer to JSOM RSCH DAVID PARKS 34030243 (\$4,000) (\$4,000) Transfer to JSOM RSCH DAVID PARKS 34030243 (\$5,593,245) (\$3,130,029) Transfer to JSOM DEAN OFFICE SALARY 34030245 \$0 (\$484,701) Transfer to JSOM RSCH AYSEQUE BILHAN 34030247 \$0 (\$2,500) Transfer to JSOM RSCH AYSEQUE BILHAN 34030247 \$0 (\$2,500) Transfer to JSOM RSCH RAMSSH SUBRAMONIAM 34030248 \$0 (\$2,500) Transfer to JSOM RSCH RAMSSH SUBRAMONIAM 34030249 \$0 (\$2,500) Transfer to JSOM RSCH BILHAN 34030250 \$0 (\$2,500) Transfer to JSOM RSCH BISH NHU 34030250 \$0 (\$2,500) Transfer to JSOM RSCH BISH HU 34030251 \$0 (\$10,000) Transfer to JSOM RSCH BISH HU 34030251 \$0 (\$10,000) Transfer to JSOM RSCH BISH HU 34030252 \$0 (\$10,000) Transfer to JSOM RSCH SHERVIN TEHRANI 34030253 \$0 (\$10,000) Transfer to JSOM RSCH HORNIN JOO 34030254 \$0 (\$10,000) Transfer to JSOM RSCH JAMES SCOTT 34030255 \$0 (\$10,000) Transfer to JSOM RSCH JAMES SCOTT 34030255 \$0 (\$2,500) Transfer to JSOM RSCH JAMES SCOTT 34030255 \$0 (\$2,500) Transfer to DSOM RSCH NASER ISLAM 34030256 \$0 (\$2,500) Transfer to DSOM RSCH SOURAV CHATTERJEE 34030257 \$0 (\$2,500) Transfer to DSOM RSCH SOURAV CHATTERJEE 34030257 \$0 (\$2,500) Transfer to DSVELDPMENT 34030258 \$0 (\$2,500) Transfer to DSVELDPMENT 34030258 \$0 (\$2,500) Transfer to DSVELDPMENT 34030258 \$0 (\$3,89,315) Transfer to DSVELDPMENT 34030258 \$0 (\$3,89,315) Transfer to DSVELDPMENT 35030016 (\$636,289) (\$3,89,315) Transfer to BBS - TA SUMMER 35030016 (\$50,000) (\$23,89,315) Transfer to BBS - TA SUMMER 35030016 (\$510,000) (\$3,89,315) Transfer to CCCP - OPERATING 35030031 (\$1,000) (\$535,500) (\$2,500) Transfer to NEUROSCIENCE UG DISCRETIONARY 35030034 (\$1,000) (\$5,500) (\$2,500) Transfer to CCCP - OPERATING 35030034 (\$1,000) (\$5,500) (\$2,500) Transfer to CCCP - OPERATING 35030034 (\$1,000) (\$2,500) (\$2,500) Transfer to DSVELDCIOCICAL SCIENCE MS DISCRETIONARY 35030035 (\$2,500) (\$2,500) (\$2,500) Transfer to CCCP - OPERATING 35030036 (\$0,000) (\$				
Transfer to JSOM RSCH MOHAMMAD NASERI 34030242 (\$2,000) (\$2,000) Transfer to JSOM RSCH DAVID PARKS 34030243 (\$4,000) (\$4,000) Transfer to JSOM RSCH DAVID PARKS 34030243 (\$5,593,245) (\$3,130,029) Transfer to JSOM PS - ACAD TERM 34030245 \$0 (\$4,000) Transfer to JSOM DEAN OFFICE SALARY 34030247 \$0 (\$2,500) Transfer to JSOM RSCH AYSEGUL BILHAN 34030247 \$0 (\$2,500) Transfer to JSOM RSCH RAMESH SUBRAMONIAM 34030249 \$0 (\$2,500) Transfer to JSOM RSCH KHATEREH AHADI 34030249 \$0 (\$2,500) Transfer to JSOM RSCH NBGIN AHANDAR 34030250 \$0 (\$2,500) Transfer to JSOM RSCH NBGIN AHANDAR 34030250 \$0 (\$2,500) Transfer to JSOM RSCH BIN HU 34030251 \$0 (\$10,000) Transfer to JSOM RSCH ANDREW FRAZELLE 34030252 \$0 (\$10,000) Transfer to JSOM RSCH SHERVIN TEHRANI 34030253 \$0 (\$10,000) Transfer to JSOM RSCH SHERVIN TEHRANI 34030255 \$0 (\$10,000) Transfer to JSOM RSCH JAMES SCOTT 34030255 \$0 (\$2,500) Transfer to JSOM RSCH JAMES SCOTT 34030255 \$0 (\$2,500) Transfer to JSOM RSCH JAMES SCOTT 34030255 \$0 (\$2,500) Transfer to JSOM RSCH SURAV CHATTERJEE 34030257 \$0 (\$2,500) Transfer to JSOM RSCH SOURAV CHATTERJEE 34030257 \$0 (\$2,500) Transfer to JSOM RSCH SOURAV CHATTERJEE 34030259 \$0 (\$1,700,000) Transfer to JSOM RSCH SOURAV CHATTERJEE 34030259 \$0 (\$1,700,000) Transfer to BBS - OPERATING 35030010 (\$636,289) (\$389,315) Transfer to BBS - TA 35030014 (\$1,008,810) (\$1,300,365) Transfer to BBS - TA 35030014 (\$1,008,810) (\$2,500) Transfer to BBS - TA SUMMER 35030016 (\$510,000) (\$20,000) Transfer to BBS - TA SUMMER 35030016 (\$510,000) (\$535,500) Transfer to CCGPLTIONINS PHO DISCR 35030031 (\$1,000) (\$5,000) Transfer to PSYCHOLOGICAL SCI PHD DISCR 35030033 (\$12,500) (\$12,500) Transfer to PSYCHOLOGICAL SCI PHD DISCR 35030035 (\$2,500) (\$2,500) Transfer to PSYCHOLOGICAL SCI PHD DISCR 35030036 (\$12,500) (\$2,500) Transfer to PSYCHOLOGICAL SCI PHD DISCR 35030036 (\$12,500) (\$12,500) Transfer to PSYCHOLOGICAL SCI PHD DISCR 35030036 (\$12,500) (\$2,500) Transfer to PSYCHOLOGICAL SCI PHD DISCR 35030036 (\$1,500) (\$2,500) Transfer to PSYCHOLOGICAL SCI PHD DISCR 35030036				
Transfer to JSOM RSCH DAVID PARKS 34030243 (\$4,000) (\$4,000) Transfer to JSOM FS - ACAD TERM 34030244 (\$5,593,245) (\$3,130,029) Transfer to JSOM DEAN OFFICE SALARY 34030245 \$0 (£484,701) Transfer to JSOM RSCH AYSEGUL BILHAN 34030247 \$0 (£2,500) Transfer to JSOM RSCH RAMESH SUBRAMONIAM 34030248 \$0 (£2,500) Transfer to JSOM RSCH RAMESH SUBRAMONIAM 34030249 \$0 (£2,500) Transfer to JSOM RSCH NBGIN AHANDAR 34030250 \$0 (£2,500) Transfer to JSOM RSCH NBGIN AHANDAR 34030251 \$0 (£0,000) Transfer to JSOM RSCH BIN HU 34030251 \$0 (£10,000) Transfer to JSOM RSCH ANDREW FRAZELLE 34030252 \$0 (£10,000) Transfer to JSOM RSCH JOONHWI JOO 34030254 \$0 (£10,000) Transfer to JSOM RSCH JOONHWI JOO 34030255 \$0 (£10,000) Transfer to JSOM RSCH JAMES SCOTT 34030255 \$0 (£10,000) Transfer to JSOM RSCH JAMES SCOTT 34030255 \$0 (£2,500) Transfer to JSOM RSCH JAMES SCOTT 34030255 \$0 (£2,500) Transfer to JSOM RSCH SOURAV CHATTERJEE 34030257 \$0 (£2,500) Transfer to JSOM RSCH SOURAV CHATTERJEE 34030257 \$0 (£2,500) Transfer to JSOM RSCH SOURAV CHATTERJEE 34030256 \$0 (£2,500) Transfer to JSOM RSCH SOURAV CHATTERJEE 34030256 \$0 (£2,500) Transfer to JSOM RSCH SOURAV CHATTERJEE 35030010 (£2,500) Transfer to BBS - TA 35030010 (£36,289) (£31,500) Transfer to BBS - TA 35030010 (£36,289) (£31,500) Transfer to BBS - TA 35030010 (£36,289) (£389,315) Transfer to BBS - TA SUMMER 35030016 (£510,000) (£2,500) Transfer to BBS - TA SUMMER 35030016 (£510,000) (£2,500) Transfer to BBS - TA SUMMER 35030016 (£510,000) (£2,500) Transfer to PSYCHOLOGICAL SCIENCE MS DISCR 35030031 (£1,000) (£1,000) Transfer to PSYCHOLOGICAL SCIENCE MS DISCR 35030032 (£5,000) (£2,500) Transfer to PSYCHOLOGICAL SCIENCE MS DISCR 35030035 (£2,500) (£15,000) Transfer to HDCD MS DISCRETIONARY 35030036 \$0 (£1,500) Transfer to PSYCHOLOGY UP D DISCR 35030036 \$0 (£1,500) Transfer to PSYCHOLOGY UP D DISCR 35030036 \$0 (£1,500) Transfer to PSYCHOLOGY UP D DISCR 35030036 \$0 (£1,500) Transfer to PSYCHOLOGY UP D DISCR 35030037 (£1,500) (£1,500)				
Transfer to JSOM FS - ACAD TERM 34030244 (\$5,593,245) (\$3,130,029) Transfer to JSOM DEAN OFFICE SALARY 34030245 \$0 (\$484,701) Transfer to JSOM RSCH AYSEGUL BILHAN 34030247 \$0 (\$2,500) Transfer to JSOM RSCH RAMESH SUBRAMONIAM 34030248 \$0 (\$2,500) Transfer to JSOM RSCH RAMESH SUBRAMONIAM 34030249 \$0 (\$2,500) Transfer to JSOM RSCH MIATEREH AHADI 34030250 \$0 (\$2,500) Transfer to JSOM RSCH BIN HU 34030251 \$0 (\$2,500) Transfer to JSOM RSCH BIN HU 34030251 \$0 (\$10,000) Transfer to JSOM RSCH ANDREW FRAZELLE 34030252 \$0 (\$10,000) Transfer to JSOM RSCH ANDREW FRAZELLE 34030252 \$0 (\$10,000) Transfer to JSOM RSCH JOOHNWI JOO 34030254 \$0 (\$10,000) Transfer to JSOM RSCH JOOHNWI JOO 34030255 \$0 (\$10,000) Transfer to JSOM RSCH JOONHWI JOO 34030255 \$0 (\$2,500) Transfer to JSOM RSCH JAMES SCOTT 34030255 \$0 (\$2,500) Transfer to JSOM RSCH JAMES SCOTT 34030255 \$0 (\$2,500) Transfer to JSOM RSCH NASER ISLAM 34030256 \$0 (\$2,500) Transfer to JSOM RSCH SURAV CHATTERJEE 34030257 \$0 (\$2,500) Transfer to JSOM RSCH SURAV CHATTERJEE 34030257 \$0 (\$2,500) Transfer to JSOM NTT 34030259 \$0 (\$11,700,000) Transfer to JSOM NTT 34030259 \$0 (\$1,700,000) Transfer to INSTRUCTIONAL FACULTY SALARY 35030009 \$0 (\$478,009) Transfer to BBS - OPERATING 35030010 (\$636,289) (\$389,315) Transfer to BBS - TA SUMMER 35030016 (\$10,000) (\$2,500) Transfer to BBS - TA SUMMER 35030016 (\$510,000) (\$20,000) Transfer to BBS - TA SUMMER 35030016 (\$510,000) (\$215,238) Transfer to PSYCHOLOGICAL SCIENCE MS DISCR 35030031 (\$1,000) (\$1,000) Transfer to PSYCHOLOGICAL SCIENCE MS DISCR 35030031 (\$1,000) (\$1,000) Transfer to PSYCHOLOGICAL SCIENCE MS DISCR 35030035 (\$2,500) (\$12,500) Transfer to PSYCHOLOGICAL SCIENCE MS DISCR 35030035 (\$2,500) (\$12,500) Transfer to PSYCHOLOGICAL SCIENCE MS DISCR 35030036 (\$12,500) (\$12,500) Transfer to PSYCHOLOGICAL SCIENCE MS DISCR 35030036 (\$12,500) (\$1,500) Transfer to PSYCHOLOGICAL SCIENCE MS DISCR 35030036 (\$2,500) (\$1,500) Transfer to PSYCHOLOGICAL SCIENCE MS DISCR 35030036 (\$2,500) (\$1,500) Transfer to PSYCHOLOGICAL SCIENCE MS DISCR 35030037 (
Transfer to JSOM DEAN OFFICE SALARY 34030245 \$0 (\$484,701) Transfer to JSOM RSCH AYSEGUL BILHAN 34030247 \$0 (\$2,500) Transfer to JSOM RSCH RAMESH SUBRAMONIAM 34030249 \$0 (\$2,500) Transfer to JSOM RSCH KHATEREH AHADI 34030249 \$0 (\$2,500) Transfer to JSOM RSCH KHATEREH AHADI 34030250 \$0 (\$2,500) Transfer to JSOM RSCH NEGIN AHANGAR 34030250 \$0 (\$2,500) Transfer to JSOM RSCH BIN HU 34030251 \$0 (\$10,000) Transfer to JSOM RSCH ANDREW FRAZELLE 34030252 \$0 (\$10,000) Transfer to JSOM RSCH SHERVIN TEHRANI 34030253 \$0 (\$10,000) Transfer to JSOM RSCH SHERVIN TEHRANI 34030255 \$0 (\$10,000) Transfer to JSOM RSCH JAMES SCOTT 34030255 \$0 (\$2,500) Transfer to JSOM RSCH JAMES SCOTT 34030255 \$0 (\$2,500) Transfer to JSOM RSCH SURAV CHATTERJEE 34030257 \$0 (\$2,500) Transfer to JSOM RSCH SURAV CHATTERJEE 34030257 \$0 (\$2,500) Transfer to DEVELOPMENT 34030255 \$0 (\$1,700,000) Transfer to INSTRUCTIONAL FACULTY SALARY 35030009 \$0 (\$1,700,000) Transfer to INSTRUCTIONAL FACULTY SALARY 35030010 \$0,500,500,500,500,500,500,500,500,500,5		34030243		
Transfer to JSOM RSCH AYSEGUL BILHAN 34030247 \$0 (\$2,500) Transfer to JSOM RSCH RAMESH SUBRAMONIAM 34030248 \$0 (\$2,500) Transfer to JSOM RSCH KHATEREH AHADI 34030249 \$0 (\$2,500) Transfer to JSOM RSCH KHATEREH AHADI 34030250 \$0 (\$2,500) Transfer to JSOM RSCH BIN HU 34030251 \$0 (\$10,000) Transfer to JSOM RSCH BIN HU 34030251 \$0 (\$10,000) Transfer to JSOM RSCH BIN HU 34030252 \$0 (\$10,000) Transfer to JSOM RSCH SHERVIN TEHRANI 34030253 \$0 (\$10,000) Transfer to JSOM RSCH SHERVIN TEHRANI 34030255 \$0 (\$10,000) Transfer to JSOM RSCH JOONHWI JOO 34030254 \$0 (\$10,000) Transfer to JSOM RSCH JAMES SCOTT 34030255 \$0 (\$2,500) Transfer to JSOM RSCH NASER ISLAM 34030256 \$0 (\$2,500) Transfer to JSOM RSCH SOURAV CHATTERJEE 34030257 \$0 (\$2,500) Transfer to JSOM NTT 34030258 \$0 (\$185,000) Transfer to INSTRUCTIONAL FACULTY SALARY 35030009 \$0 (\$17,000,000) Transfer to BBS - OPERATING 35030010 (\$636,289) (\$389,315) Transfer to BBS - TA 35030014 (\$1,098,810) (\$1,300,365) Transfer to BBS - TA SUMMER 35030015 (\$20,000) (\$20,000) Transfer to BBS - TA SUMMER 35030016 (\$510,000) (\$20,000) Transfer to BBS - TA SUMMER 35030026 (\$150,000) (\$215,238) Transfer to PSYCHOLOGICAL SCIENCE MS DISCR 35030032 (\$5,000) (\$215,238) Transfer to PSYCHOLOGICAL SCIENCE MS DISCR 35030034 (\$12,500) (\$12,500) Transfer to PSYCHOLOGICAL SCIENCE MS DISCR 35030034 (\$12,500) (\$22,500) Transfer to PSYCHOLOGICAL SCIENCE MS DISCR 35030034 (\$12,500) (\$22,500) Transfer to PSYCHOLOGICAL SCIENCE MS DISCR 35030034 (\$12,500) (\$22,500) Transfer to PSYCHOLOGICAL SCIENCE MS DISCR 35030035 (\$2,500) (\$22,500) Transfer to PSYCHOLOGICAL SCIENCE MS DISCR 35030036 (\$2,500) (\$22,500) Transfer to PSYCHOLOGICAL SCIENCE MS DISCR 35030036 (\$2,500) (\$22,500) Transfer to PSYCHOLOGICAL SCIENCE MS DISCR 35030036 (\$2,500) (\$22,500) Transfer to PSYCHOLOGICAL SCIENCE MS DISCR 35030037 (\$1,500) (\$22,500) Transfer to PSYCHOLOGICAL SCIENCE MS DISCR 35030037 (\$1,500) (\$2,500) Transfer to PSYCHOLOGICAL SCIENCE MS DISCR 35030037 (\$1,500) (\$2,500)				
Transfer to JSOM RSCH RAMESH SUBRAMONIAM 34030248 \$0 (\$2,500) Transfer to JSOM RSCH KHATEREH AHADI 34030249 \$0 (\$2,500) Transfer to JSOM RSCH NEGIN AHANGAR 34030250 \$0 (\$2,500) Transfer to JSOM RSCH NEGIN HU 34030251 \$0 (\$10,000) Transfer to JSOM RSCH ANDREW FRAZELLE 34030252 \$0 (\$10,000) Transfer to JSOM RSCH ANDREW FRAZELLE 34030252 \$0 (\$10,000) Transfer to JSOM RSCH SHERVIN TEHRANI 34030253 \$0 (\$10,000) Transfer to JSOM RSCH JAMES SCOTT 34030255 \$0 (\$10,000) Transfer to JSOM RSCH JAMES SCOTT 34030255 \$0 (\$2,500) Transfer to JSOM RSCH JAMES SCOTT 34030255 \$0 (\$2,500) Transfer to JSOM RSCH SOURAV CHATTERJEE 34030257 \$0 (\$2,500) Transfer to JSOM RSCH SOURAV CHATTERJEE 34030257 \$0 (\$2,500) Transfer to DEVELOPMENT 34030258 \$0 (\$185,000) Transfer to JSOM NTT 34030259 \$0 (\$1,700,000) Transfer to DEVELOPMENT 34030259 \$0 (\$1,700,000) Transfer to BBS - OPERATING 35030010 (\$636,289) (\$389,315) Transfer to BBS - TA 35030014 (\$1,008,810) (\$1,300,365) Transfer to BBS - TA SUMMER 35030016 (\$20,000) (\$20,000) Transfer to BBS - TA SUMMER 35030016 (\$20,000) (\$235,500) Transfer to DEVELOPMENT SCHOLARSHIPS 35030016 (\$510,000) (\$535,500) Transfer to PSYCHOLOGICAL SCIENCE MS DISCR 35030031 (\$1,000) (\$1,000) Transfer to PSYCHOLOGICAL SCIENCE MS DISCR 35030032 (\$5,000) (\$21,500) Transfer to PSYCHOLOGICAL SCIENCE MS DISCR 35030034 (\$1,2500) (\$12,500) Transfer to PSYCHOLOGICAL SCIENCE MS DISCR 35030034 (\$1,2500) (\$12,500) Transfer to PSYCHOLOGICAL SCIENCE MS DISCR 35030034 (\$1,2500) (\$12,500) Transfer to PSYCHOLOGICAL SCIENCE MS DISCR 35030034 (\$1,2500) (\$1,2500) Transfer to PSYCHOLOGICAL SCIENCE MS DISCR 35030034 (\$1,2500) (\$2,500) Transfer to PSYCHOLOGICAL SCIENCE MS DISCR 35030034 (\$1,2500) (\$1,2500) Transfer to PSYCHOLOGICAL SCIENCE MS DISCR 35030034 (\$1,2500) (\$1,2500) Transfer to PSYCHOLOGICAL SCIENCE MS DISCR 35030034 (\$1,2500) (\$1,2500) Transfer to PSYCHOLOGICAL SCIENCE MS DISCR 35030034 (\$1,2500) (\$1,2500) Transfer to PSYCHOLOGICAL SCIENCE MS DISCR 35030037 (\$1,500) (\$1,500)	Transfer to JSOM DEAN OFFICE SALARY	34030245		
Transfer to JSOM RSCH KHATEREH AHADI 34030259 \$0 (\$2,500) Transfer to JSOM RSCH NEGIN AHANGAR 34030250 \$0 (\$2,500) Transfer to JSOM RSCH BIN HU 34030251 \$0 (\$10,000) Transfer to JSOM RSCH BIN HU 34030252 \$0 (\$10,000) Transfer to JSOM RSCH ANDREW FRAZELLE 34030252 \$0 (\$10,000) Transfer to JSOM RSCH SHERVIN TEHRANI 34030253 \$0 (\$10,000) Transfer to JSOM RSCH JOONHWI JOO 34030254 \$0 (\$10,000) Transfer to JSOM RSCH JAMES SCOTT 34030255 \$0 (\$2,500) Transfer to JSOM RSCH JAMES SCOTT 34030255 \$0 (\$2,500) Transfer to JSOM RSCH NASER ISLAM 34030256 \$0 (\$2,500) Transfer to DSOM RSCH SOURAV CHATTERJEE 34030257 \$0 (\$2,500) Transfer to DEVELOPMENT 34030258 \$0 (\$185,000) Transfer to DSVAN NTT 34030259 \$0 (\$1,700,000) Transfer to DSVAN NTT 34030259 \$0 (\$1,700,000) Transfer to BBS - OPERATING 35030010 (\$636,289) (\$389,315) Transfer to BBS - TA 35030010 (\$636,289) (\$389,315) Transfer to BBS - TA 35030014 (\$1,098,810) (\$1,300,365) Transfer to BBS - TA SUMMER 35030016 (\$510,000) (\$20,000) Transfer to BBS - TA SUMMER 35030016 (\$510,000) (\$535,500) Transfer to BBS - TA SUMMER 35030016 (\$510,000) (\$535,500) Transfer to DEVICHORICE UG DISCRETIONARY 35030031 (\$1,000) (\$1,000) Transfer to PSYCHOLOGICAL SCIENCE MS DISCR 35030033 (\$12,500) (\$21,500) Transfer to DEVICHORICAL SCIENCE MS DISCR 5030034 (\$10,000) (\$51,000) Transfer to DEVICHORICAL SCIENCE MS DISCR 5030034 (\$12,500) (\$12,500) Transfer to DEVICHOLOGICAL SCIENCE MS DISCR 5030034 (\$12,500) (\$12,500) Transfer to DEVICHOLOGICAL SCIENCE MS DISCR 5030035 (\$2,500) (\$21,500) Transfer to DEVICHOLOGICAL SCIENCE MS DISCR 5030036 (\$2,500) (\$2,500) Transfer to DEVICHOLOGICAL SCIENCE MS DISCR 5030036 (\$2,500) (\$2,500) Transfer to DEVICHOLOGICAL SCIENCE MS DISCR 5030037 (\$1,500) (\$1,500) Transfer to ACN DISCRETIONARY 35030037 (\$1,500) (\$1,500) Transfer to ACN DISCRETIONARY 35030037 (\$1,500) (\$5,5000)	Transfer to JSOM RSCH AYSEGUL BILHAN	34030247		
Transfer to JSOM RSCH NEGIN AHANGAR 34030250 \$0 (\$2,500) Transfer to JSOM RSCH BIN HU 34030251 \$0 (\$10,000) Transfer to JSOM RSCH ANDREW FRAZELLE 34030252 \$0 (\$10,000) Transfer to JSOM RSCH SHERVIN THERANI 34030253 \$0 (\$10,000) Transfer to JSOM RSCH JOONHWI JOO 34030254 \$0 (\$10,000) Transfer to JSOM RSCH JAMES SCOTT 34030255 \$0 (\$10,000) Transfer to JSOM RSCH JAMES SCOTT 34030255 \$0 (\$2,500) Transfer to JSOM RSCH NASER ISLAM 34030256 \$0 (\$2,500) Transfer to JSOM RSCH SURRAV CHATTERJEE 34030257 \$0 (\$2,500) Transfer to DEVELOPMENT 34030258 \$0 (\$18,500) Transfer to JSOM NTT 34030258 \$0 (\$1,700,000) Transfer to INSTRUCTIONAL FACULTY SALARY 35030009 \$0 (\$1,700,000) Transfer to BBS - OPERATING 35030010 (\$636,289) (\$389,315) Transfer to BBS - TA SUMMER 35030014 (\$1,098,810) (\$1,300,365) Transfer to BBS - TA SUMMER 35030016 (\$510,000) (\$20,000) Transfer to BBS - TA SUMMER 35030016 (\$510,000) (\$20,000) Transfer to NEUROSCIENCE UG DISCRETIONARY 35030032 (\$5,000) (\$2,500) Transfer to PSYCHOLOGICAL SCIENCE MS DISCR 35030034 (\$1,2500) (\$2,500) Transfer to PSYCHOLOGICAL SCIENCE MS DISCR 35030034 (\$12,500) (\$1,500) Transfer to PSYCHOLOGICAL SCIENCE MS DISCR 35030036 \$0 (\$1,500) (\$2,500) Transfer to PSYCHOLOGICAL SCIENCE MS DISCR 35030036 \$0 (\$1,500) (\$2,500) Transfer to PSYCHOLOGICAL SCIENCE MS DISCR 35030036 \$0 (\$1,500) (\$2,500) Transfer to PSYCHOLOGICAL SCIENCE MS DISCR 35030037 (\$1,500) (\$2,500) Transfer to PSYCHOLOGICAL SCIENCE MS DISCR 35030037 (\$1,500) (\$1,500) Transfer to PSYCHOLOGY UG DISCRETIONARY 35030037 (\$1,500) (\$1,500)			나는 아이들이 아는 아이를 가게 보는데 하는데 보고 있다면 하는데 보다 하는데 하는데 없다면 하는데 없다면 하는데	
Transfer to JSOM RSCH BIN HU 34030251 \$0 (\$10,000) Transfer to JSOM RSCH ANDREW FRAZELLE 34030252 \$0 (\$10,000) Transfer to JSOM RSCH SHERVIN TEHRANI 34030253 \$0 (\$10,000) Transfer to JSOM RSCH JOONHWI JOO 34030254 \$0 (\$10,000) Transfer to JSOM RSCH JAMES SCOTT 34030255 \$0 (\$10,000) Transfer to JSOM RSCH JAMES SCOTT 34030255 \$0 (\$2,500) Transfer to JSOM RSCH NASER ISLAM 34030256 \$0 (\$2,500) Transfer to JSOM RSCH NASER ISLAM 34030256 \$0 (\$2,500) Transfer to JSOM RSCH SOURAV CHATTERJEE 34030257 \$0 (\$2,500) Transfer to DEVELOPMENT 34030259 \$0 (\$1,700,000) Transfer to JSOM NTT 34030259 \$0 (\$1,700,000) Transfer to INSTRUCTIONAL FACULTY SALARY 35030009 \$0 (\$478,009) Transfer to BBS - OPERATING 35030010 (\$636,289) (\$389,315) Transfer to BBS - TA 35030014 (\$1,098,810) (\$1,300,365) Transfer to BBS - TA SUMMER 35030015 (\$20,000) (\$20,000) Transfer to BBS - TA SUMMER 35030016 (\$510,000) (\$535,500) Transfer to NEUROSCIENCE UG DISCRETIONARY 35030032 (\$5,000) (\$2,000) Transfer to PSYCHOLOGICAL SCIENCE MS DISCR 35030034 (\$12,500) (\$5,000) Transfer to PSYCHOLOGICAL SCIENCE MS DISCR 35030034 (\$12,500) (\$12,500) Transfer to PSYCHOLOGICAL SCIENCE MS DISCR 35030034 (\$12,500) (\$2,500) Transfer to PSYCHOLOGICAL SCIENCE MS DISCR 35030034 (\$12,500) (\$2,500) Transfer to PSYCHOLOGICAL SCIENCE MS DISCR 35030034 (\$12,500) (\$2,500) Transfer to PSYCHOLOGICAL SCIENCE MS DISCR 35030034 (\$12,500) (\$2,500) Transfer to PSYCHOLOGICAL SCIENCE MS DISCR 35030034 (\$12,500) (\$2,500) Transfer to PSYCHOLOGICAL SCIENCE MS DISCR 35030034 (\$12,500) (\$2,500) Transfer to PSYCHOLOGICAL SCIENCE MS DISCR 35030037 (\$2,500) (\$2,500) Transfer to PSYCHOLOGICAL SCIENCE MS DISCR 35030037 (\$1,500) (\$2,500) Transfer to PSYCHOLOGICAL SCI PHD DISCR 35030037 (\$1,500) (\$2,500)	Transfer to JSOM RSCH KHATEREH AHADI	34030249		
Transfer to JSOM RSCH ANDREW FRAZELLE 34030252 \$0 (\$10,000) Transfer to JSOM RSCH SHERVIN TEHRANI 34030253 \$0 (\$10,000) Transfer to JSOM RSCH JONNHUI JOO 34030254 \$0 (\$10,000) Transfer to JSOM RSCH JAMES SCOTT 34030255 \$0 (\$2,500) Transfer to JSOM RSCH NASER ISLAM 34030256 \$0 (\$2,500) Transfer to JSOM RSCH SOURAV CHATTERJEE 34030257 \$0 (\$2,500) Transfer to DEVELOPMENT 34030258 \$0 (\$185,000) Transfer to JSOM NTT 34030259 \$0 (\$1,700,000) Transfer to JSOM NTT 34030259 \$0 (\$1,700,000) Transfer to JSOM NTT 35030009 \$0 (\$478,009) Transfer to BBS - OPERATING 35030010 (\$636,289) (\$389,315) Transfer to BBS - TA 35030014 (\$1,098,810) (\$1,300,365) Transfer to BBS - TA SUMMER 35030015 (\$20,000) (\$20,000) Transfer to CCF - OPERATING 35030016 (\$510,000) (\$215,238) Transfer to NEUROSCIENCE UG DISCRETIONARY 35030031 (\$1,000) (\$215,238) Transfer to PSYCHOLOGICAL SCIENCE MS DISCR 35030032 (\$5,000) (\$51,000) Transfer to COGNITION/NSC PHD DISCR 35030034 (\$12,500) (\$12,500) Transfer to DSYCHOLOGICAL SCIENCE MS DISCR 35030034 (\$12,500) (\$15,000) Transfer to PSYCHOLOGICAL SCIENCE MS DISCR 35030034 (\$12,500) (\$15,000) Transfer to PSYCHOLOGICAL SCIENCE MS DISCR 35030034 (\$12,500) (\$15,000) Transfer to PSYCHOLOGICAL SCIENCE MS DISCR 35030034 (\$12,500) (\$15,000) Transfer to PSYCHOLOGY UG DISCRETIONARY 35030035 (\$2,500) (\$2,500) Transfer to PSYCHOLOGY UG DISCRETIONARY 35030036 (\$2,500) (\$2,500) Transfer to PSYCHOLOGY UG DISCRETIONARY 35030037 (\$2,500) (\$2,500) Transfer to PSYCHOLOGY UG DISCRETIONARY 35030037 (\$1,500) (\$1,500) Transfer to PSYCHOLOGY UG DISCRETIONARY 35030037 (\$1,500) (\$5,000)		34030250		
Transfer to JSOM RSCH SHERVIN TEHRANI 34030253 \$0 (\$10,000) Transfer to JSOM RSCH JOONHWI JOO 34030254 \$0 (\$10,000) Transfer to JSOM RSCH JAMES SCOTT 34030255 \$0 (\$2,500) Transfer to JSOM RSCH NASER ISLAM 34030256 \$0 (\$2,500) Transfer to JSOM RSCH NASER ISLAM 34030257 \$0 (\$2,500) Transfer to JSOM RSCH SOURAV CHATTERJEE 34030257 \$0 (\$2,500) Transfer to DEVELOPMENT 34030258 \$0 (\$185,000) Transfer to JSOM NTT 34030259 \$0 (\$18,500) Transfer to INSTRUCTIONAL FACULTY SALARY 35030009 \$0 (\$478,009) Transfer to BBS - OPERATING 35030010 (\$636,289) (\$389,315) Transfer to BBS - TA 35030014 (\$1,098,810) (\$1,300,365) Transfer to BBS - TA SUMMER 35030015 (\$20,000) Transfer to BBS - TA SUMMER 35030016 (\$510,000) (\$23,500) Transfer to CCF - OPERATING 35030016 (\$510,000) (\$23,500) Transfer to NEUROSCIENCE UG DISCRETIONARY 35030031 (\$1,000) (\$1,000) Transfer to PSYCHOLOGICAL SCIENCE MS DISCR 35030032 (\$5,000) (\$21,500) Transfer to PSYCHOLOGICAL SCIENCE MS DISCR 35030033 (\$12,500) (\$12,500) Transfer to COGNITION/NSC PHD DISCR 35030034 (\$12,500) (\$15,000) Transfer to HDCD MS DISCRETIONARY 35030035 (\$2,500) (\$2,500) Transfer to PSYCHOLOGY UG DISCRETIONARY 35030036 \$0 (\$1,500) Transfer to PSYCHOLOGY UG DISCRETIONARY 35030037 (\$1,500) (\$2,500) Transfer to ACN DISCRETIONARY 35030037 (\$1,500) (\$2,500)	Transfer to JSOM RSCH BIN HU	34030251	\$0	(\$10,000)
Transfer to JSOM RSCH JOONHWI JOO 34030254 \$0 (\$10,000) Transfer to JSOM RSCH JAMES SCOTT 34030255 \$0 (\$2,500) Transfer to JSOM RSCH NASER ISLAM 34030256 \$0 (\$2,500) Transfer to JSOM RSCH SOURAV CHATTERJEE 34030257 \$0 (\$2,500) Transfer to DEVELOPMENT 34030258 \$0 (\$185,000) Transfer to DEVELOPMENT 34030259 \$0 (\$185,000) Transfer to INSTRUCTIONAL FACULTY SALARY 35030009 \$0 (\$1,700,000) Transfer to INSTRUCTIONAL FACULTY SALARY 35030009 \$0 (\$478,009) Transfer to BBS - OPERATING 35030010 (\$636,289) (\$389,315) Transfer to BBS - TA 35030014 (\$1,098,810) (\$1,300,365) Transfer to BBS STUDENT SCHOLARSHIPS 35030015 (\$20,000) (\$20,000) Transfer to BBS - TA SUMMER 35030016 (\$510,000) (\$535,500) Transfer to CCF - OPERATING 35030026 (\$150,270) (\$215,238) Transfer to NEUROSCIENCE UG DISCRETIONARY 35030031 (\$1,000) (\$1,000) Transfer to PSYCHOLOGICAL SCIENCE MS DISCR 35030032 (\$5,000) (\$12,500) Transfer to PSYCHOLOGICAL SCI PHD DISCR 35030034 (\$12,500) (\$12,500) Transfer to HDCD MS DISCRETIONARY 35030035 (\$2,500) (\$2,500) Transfer to HDCD MS DISCRETIONARY 35030036 \$0 (\$0 (\$15,000) (\$15,000) Transfer to PSYCHOLOGICAL SCI PHD DISCR 35030037 (\$1,500) (\$2,500) Transfer to PSYCHOLOGICAL SCI PHD DISCR 35030037 (\$1,500) (\$1,500) Transfer to PSYCHOLOGICAL SCI PHO PROPERTY 35030036 \$0 (\$0 (\$1,500) (\$1,500) Transfer to PSYCHOLOGICAL SCI PHO PROPERTY 35030036 \$0 (\$0 (\$1,500) (\$1,500) Transfer to PSYCHOLOGICAL SCI PHO PROPERTY 35030037 (\$1,500) (\$1,500)	Transfer to JSOM RSCH ANDREW FRAZELLE	34030252	\$0	(\$10,000)
Transfer to JSOM RSCH JAMES SCOTT 34030255 \$0 (\$2,500) Transfer to JSOM RSCH NASER ISLAM 34030256 \$0 (\$2,500) Transfer to JSOM RSCH SOURAV CHATTERJEE 34030257 \$0 (\$2,500) Transfer to DEVELOPMENT 34030258 \$0 (\$185,000) Transfer to JSOM NTT 34030259 \$0 (\$1,700,000) Transfer to INSTRUCTIONAL FACULTY SALARY 35030009 \$0 (\$478,009) Transfer to BBS - OPERATING 35030010 (\$636,289) (\$389,315) Transfer to BBS - TA 35030014 (\$1,098,810) (\$1,300,365) Transfer to BBS STUDENT SCHOLARSHIPS 35030015 (\$20,000) (\$20,000) Transfer to BBS - TA SUMMER 35030016 (\$510,000) (\$236,200) Transfer to CCF - OPERATING 35030016 (\$510,000) (\$215,238) Transfer to NEUROSCIENCE UG DISCRETIONARY 35030031 (\$1,000) (\$1,000) Transfer to PSYCHOLOGICAL SCIENCE MS DISCR 35030032 (\$5,000) (\$5,000) Transfer to PSYCHOLOGICAL SCI PHD DISCR 35030033 (\$12,500) (\$12,500) Transfer to COGNITION/NSC PHD DISCR 35030034 (\$12,500) (\$12,500) Transfer to HDCD MS DISCRETIONARY 35030035 (\$2,500) (\$2,500) Transfer to PSYCHOLOGY UG DISCRETIONARY 35030036 \$0 (\$1,500) Transfer to PSYCHOLOGY UG DISCRETIONARY 35030036 \$0 (\$1,500) Transfer to PSYCHOLOGY UG DISCRETIONARY 35030037 (\$1,500) (\$1,500)	Transfer to JSOM RSCH SHERVIN TEHRANI	34030253	\$0	(\$10,000)
Transfer to JSOM RSCH NASER ISLAM 34030256 \$0 (\$2,500) Transfer to JSOM RSCH SOURAV CHATTERJEE 34030257 \$0 (\$2,500) Transfer to DEVELOPMENT 34030258 \$0 (\$185,000) Transfer to JSOM NTT 34030259 \$0 (\$1,700,000) Transfer to INSTRUCTIONAL FACULTY SALARY 35030009 \$0 (\$478,009) Transfer to BBS - OPERATING 35030010 (\$636,289) (\$389,315) Transfer to BBS - TA 35030014 (\$1,098,810) (\$1,300,365) Transfer to BBS STUDENT SCHOLARSHIPS 35030015 (\$20,000) (\$20,000) Transfer to BBS - TA SUMMER 35030016 (\$510,000) (\$235,500) Transfer to CCF - OPERATING 35030016 (\$510,000) (\$235,500) Transfer to NEUROSCIENCE UG DISCRETIONARY 35030031 (\$1,000) (\$1,000) Transfer to PSYCHOLOGICAL SCIENCE MS DISCR 35030032 (\$5,000) (\$55,000) Transfer to PSYCHOLOGICAL SCIENCE MS DISCR 35030034 (\$12,500) (\$12,500) Transfer to HDCD MS DISCRETIONARY 35030035 (\$2,500) (\$2,500) Transfer to PSYCHOLOGY UG DISCRETIONARY 35030036 \$0 (\$1,000) Transfer to PSYCHOLOGY UG DISCRETIONARY 35030037 (\$1,500) Transfer to PSYCHOLOGY UG DISCRETIONARY 35030037 (\$1,500) Transfer to PSYCHOLOGY UG DISCRETIONARY 35030037 (\$1,500) (\$2,500) Transfer to PSYCHOLOGY UG DISCRETIONARY 35030037 (\$1,500) (\$1,500) Transfer to PSYCHOLOGY UG DISCRETIONARY 35030037 (\$1,500) (\$2,500) Transfer to PSYCHOLOGY UG DISCRETIONARY 35030037 (\$1,500) (\$2,500)	Transfer to JSOM RSCH JOONHWI JOO	34030254		
Transfer to JSOM RSCH SOURAV CHATTERJEE 34030257 \$0 (\$2,500) Transfer to DEVELOPMENT 34030258 \$0 (\$185,000) Transfer to JSOM NTT 34030259 \$0 (\$1,700,000) Transfer to INSTRUCTIONAL FACULTY SALARY 35030009 \$0 (\$478,009) Transfer to BBS - OPERATING 35030010 (\$636,289) (\$389,315) Transfer to BBS - TA 35030014 (\$1,098,810) (\$1,300,365) Transfer to BBS STUDENT SCHOLARSHIPS 35030015 (\$20,000) (\$20,000) Transfer to BBS - TA SUMMER 35030016 (\$510,000) (\$2535,500) Transfer to CCF - OPERATING 35030026 (\$150,270) (\$215,238) Transfer to NEUROSCIENCE UG DISCRETIONARY 35030031 (\$1,000) (\$5,000) Transfer to PSYCHOLOGICAL SCIENCE MS DISCR 35030032 (\$5,000) (\$5,000) Transfer to PSYCHOLOGICAL SCI PHD DISCR 35030033 (\$12,500) (\$12,500) Transfer to COGNITION/NSC PHD DISCR 35030034 (\$12,500) (\$15,000) Transfer to HDCD MS DISCRETIONARY 35030036 \$0 (\$2,500) Transfer to PSYCHOLOGY UG DISCRETIONARY 35030037 (\$1,500) (\$2,500) Transfer to ACN DISCRETIONARY 35030037 (\$1,500) (\$1,500) Transfer to PSYCHOLOGY UG DISCRETIONARY 35030037 (\$1,500) (\$1,500)	Transfer to JSOM RSCH JAMES SCOTT	34030255	\$0	(\$2,500)
Transfer to DEVELOPMENT 34030258 \$0 (\$185,000) Transfer to JSOM NTT 34030259 \$0 (\$1,700,000) Transfer to INSTRUCTIONAL FACULTY SALARY 35030009 \$0 (\$478,009) Transfer to BBS - OPERATING 35030010 (\$636,289) (\$389,315) Transfer to BBS - TA 35030014 (\$1,098,810) (\$1,300,365) Transfer to BBS STUDENT SCHOLARSHIPS 35030015 (\$20,000) (\$20,000) Transfer to BBS - TA SUMMER 35030016 (\$510,000) (\$230,000) Transfer to CCF - OPERATING 35030026 (\$150,270) (\$215,238) Transfer to NEUROSCIENCE UG DISCRETIONARY 35030031 (\$1,000) Transfer to PSYCHOLOGICAL SCIENCE MS DISCR 35030032 (\$5,000) (\$5,000) Transfer to PSYCHOLOGICAL SCI PHD DISCR 35030033 (\$12,500) (\$12,500) Transfer to COGNITION/NSC PHD DISCR 35030034 (\$12,500) (\$15,000) Transfer to HDCD MS DISCRETIONARY 35030036 \$0 (\$2,500) Transfer to PSYCHOLOGY UG DISCRETIONARY 35030036 \$0 (\$2,500) Transfer to PSYCHOLOGY UG DISCRETIONARY 35030037 (\$1,500) (\$1,500) Transfer to ACN DISCRETIONARY 35030037 (\$1,500) (\$1,500) Transfer to PR - ORLOWSKI 35030038 (\$50,000) (\$5,000)	Transfer to JSOM RSCH NASER ISLAM	34030256	\$0	(\$2,500)
Transfer to JSOM NTT 34030259 \$0 (\$1,700,000) Transfer to INSTRUCTIONAL FACULTY SALARY 35030009 \$0 (\$478,009) Transfer to BBS - OPERATING 35030010 (\$636,289) (\$389,315) Transfer to BBS - TA 35030014 (\$1,098,810) (\$1,300,365) Transfer to BBS STUDENT SCHOLARSHIPS 35030015 (\$20,000) (\$20,000) Transfer to BBS - TA SUMMER 35030016 (\$510,000) (\$23,000) Transfer to CCF - OPERATING 35030026 (\$150,270) (\$215,238) Transfer to NEUROSCIENCE UG DISCRETIONARY 35030031 (\$1,000) (\$5,000) Transfer to PSYCHOLOGICAL SCIENCE MS DISCR 35030032 (\$5,000) (\$5,000) Transfer to PSYCHOLOGICAL SCI PHD DISCR 35030033 (\$12,500) (\$12,500) Transfer to COGNITION/NSC PHD DISCR 35030034 (\$12,500) (\$12,500) Transfer to HDCD MS DISCRETIONARY 35030035 (\$2,500) (\$2,500) Transfer to PSYCHOLOGY UG DISCRETIONARY 35030036 \$0 (\$1,000) Transfer to PSYCHOLOGY UG DISCRETIONARY 35030037 (\$1,500) (\$1,500) Transfer to ACN DISCRETIONARY 35030037 (\$1,500) (\$1,500) Transfer to PR - ORLOWSKI 35030038 (\$5,000) (\$5,000)	Transfer to JSOM RSCH SOURAV CHATTERJEE	34030257	\$0	(\$2,500)
Transfer to INSTRUCTIONAL FACULTY SALARY 35030009 \$0 (\$478,009) Transfer to BBS - OPERATING 35030010 (\$636,289) (\$389,315) Transfer to BBS - TA 35030014 (\$1,098,810) (\$1,300,365) Transfer to BBS STUDENT SCHOLARSHIPS 35030015 (\$20,000) (\$20,000) Transfer to BBS - TA SUMMER 35030016 (\$510,000) (\$23,000) Transfer to CCF - OPERATING 35030026 (\$150,270) (\$215,238) Transfer to NEUROSCIENCE UG DISCRETIONARY 35030031 (\$1,000) (\$1,000) Transfer to PSYCHOLOGICAL SCIENCE MS DISCR 35030032 (\$5,000) (\$5,000) Transfer to PSYCHOLOGICAL SCI PHD DISCR 35030033 (\$12,500) (\$12,500) Transfer to COGNITION/NSC PHD DISCR 35030034 (\$12,500) (\$12,500) Transfer to HDCD MS DISCRETIONARY 35030035 (\$2,500) (\$2,500) Transfer to PSYCHOLOGY UG DISCRETIONARY 35030036 \$0 (\$1,000) Transfer to PSYCHOLOGY UG DISCRETIONARY 35030037 (\$1,500) (\$1,500) Transfer to PSYCHOLOGY UG DISCRETIONARY 35030038 (\$5000) (\$1,500) Transfer to PSYCHOLOGY UG DISCRETIONARY 35030036 \$0 (\$1,500) Transfer to PSYCHOLOGY UG DISCRETIONARY 35030036 (\$5,000) (\$1,500)	Transfer to DEVELOPMENT	34030258	\$0	(\$185,000)
Transfer to BBS - OPERATING 35030010 (\$636,289) (\$389,315) Transfer to BBS - TA 35030014 (\$1,098,810) (\$1,300,365) Transfer to BBS STUDENT SCHOLARSHIPS 35030015 (\$20,000) (\$20,000) Transfer to BBS - TA SUMMER 35030016 (\$510,000) (\$535,500) Transfer to CCF - OPERATING 35030026 (\$150,270) (\$215,238) Transfer to NEUROSCIENCE UG DISCRETIONARY 35030031 (\$1,000) (\$1,000) Transfer to PSYCHOLOGICAL SCIENCE MS DISCR 35030032 (\$5,000) (\$5,000) Transfer to PSYCHOLOGICAL SCI PHD DISCR 35030033 (\$12,500) (\$12,500) Transfer to COGNITION/NSC PHD DISCR 35030034 (\$12,500) (\$12,500) Transfer to HDCD MS DISCRETIONARY 35030035 (\$2,500) (\$2,500) Transfer to PSYCHOLOGY UG DISCRETIONARY 35030036 \$0 (\$2,500) Transfer to PSYCHOLOGY UG DISCRETIONARY 35030037 (\$1,500) Transfer to ACN DISCRETIONARY 35030038 (\$50,000) (\$5,000)	Transfer to JSOM NTT	34030259	\$0	(\$1,700,000)
Transfer to BBS - TA 35030014 (\$1,098,810) (\$1,300,365) Transfer to BBS STUDENT SCHOLARSHIPS 35030015 (\$20,000) (\$20,000) Transfer to BBS - TA SUMMER 35030016 (\$510,000) (\$535,500) Transfer to CCF - OPERATING 35030026 (\$150,270) (\$215,238) Transfer to NEUROSCIENCE UG DISCRETIONARY 35030031 (\$1,000) (\$1,000) Transfer to PSYCHOLOGICAL SCIENCE MS DISCR 35030032 (\$5,000) (\$5,000) Transfer to PSYCHOLOGICAL SCIENCE MS DISCR 35030033 (\$12,500) (\$12,500) Transfer to COGNITION/NSC PHD DISCR 35030034 (\$12,500) (\$12,500) Transfer to HDCD MS DISCRETIONARY 35030035 (\$2,500) (\$2,500) Transfer to PSYCHOLOGY UG DISCRETIONARY 35030036 \$0 (\$2,500) Transfer to PSYCHOLOGY UG DISCRETIONARY 35030037 (\$1,500) Transfer to ACN DISCRETIONARY 35030037 (\$1,500) (\$1,500) Transfer to PR - ORLOWSKI 35030038 (\$5,000) (\$5,000)	Transfer to INSTRUCTIONAL FACULTY SALARY	35030009	\$0	(\$478,009)
Transfer to BBS STUDENT SCHOLARSHIPS 35030015 (\$20,000) (\$20,000) Transfer to BBS - TA SUMMER 35030016 (\$510,000) (\$535,500) Transfer to CCF - OPERATING 35030026 (\$150,270) (\$215,238) Transfer to NEUROSCIENCE UG DISCRETIONARY 35030031 (\$1,000) (\$1,000) Transfer to PSYCHOLOGICAL SCIENCE MS DISCR 35030032 (\$5,000) (\$5,000) Transfer to PSYCHOLOGICAL SCI PHD DISCR 35030033 (\$12,500) (\$12,500) Transfer to COGNITION/NSC PHD DISCR 35030034 (\$12,500) (\$15,000) Transfer to HDCD MS DISCRETIONARY 35030035 (\$2,500) (\$2,500) Transfer to PSYCHOLOGY UG DISCRETIONARY 35030036 \$0 (\$2,500) Transfer to ACN DISCRETIONARY 35030037 (\$1,500) (\$1,500) Transfer to PR - ORLOWSKI 35030038 (\$5000) (\$5,000)	Transfer to BBS - OPERATING	35030010	(\$636,289)	(\$389,315)
Transfer to BBS - TA SUMMER 35030016 (\$510,000) (\$535,500) Transfer to CCF - OPERATING 35030026 (\$150,270) (\$215,238) Transfer to NEUROSCIENCE UG DISCRETIONARY 35030031 (\$1,000) (\$5,000) Transfer to PSYCHOLOGICAL SCIENCE MS DISCR 35030032 (\$5,000) (\$5,000) Transfer to PSYCHOLOGICAL SCI PHD DISCR 35030033 (\$12,500) (\$12,500) Transfer to COGNITION/NSC PHD DISCR 35030034 (\$12,500) (\$15,000) Transfer to HDCD MS DISCRETIONARY 35030035 (\$2,500) (\$2,500) Transfer to PSYCHOLOGY UG DISCRETIONARY 35030036 \$0 (\$1,000) Transfer to ACN DISCRETIONARY 35030037 (\$1,500) (\$1,500) Transfer to PR - ORLOWSKI 35030038 (\$5,000) (\$5,000)	Transfer to BBS - TA	35030014	(\$1,098,810)	(\$1,300,365)
Transfer to CCF - OPERATING 35030026 (\$150,270) (\$215,238) Transfer to NEUROSCIENCE UG DISCRETIONARY 35030031 (\$1,000) (\$1,000) Transfer to PSYCHOLOGICAL SCIENCE MS DISCR 35030032 (\$5,000) (\$5,000) Transfer to PSYCHOLOGICAL SCI PHD DISCR 35030033 (\$12,500) (\$12,500) Transfer to COGNITION/NSC PHD DISCR 35030034 (\$12,500) (\$15,000) Transfer to HDCD MS DISCRETIONARY 35030035 (\$2,500) (\$2,500) Transfer to PSYCHOLOGY UG DISCRETIONARY 35030036 \$0 (\$1,000) Transfer to ACN DISCRETIONARY 35030037 (\$1,500) (\$1,500) Transfer to PR - ORLOWSKI 35030038 (\$5,000) (\$5,000)	Transfer to BBS STUDENT SCHOLARSHIPS	35030015	(\$20,000)	(\$20,000)
Transfer to NEUROSCIENCE UG DISCRETIONARY 35030031 (\$1,000) (\$1,000) Transfer to PSYCHOLOGICAL SCIENCE MS DISCR 35030032 (\$5,000) (\$5,000) Transfer to PSYCHOLOGICAL SCI PHD DISCR 35030033 (\$12,500) (\$12,500) Transfer to COGNITION/NSC PHD DISCR 35030034 (\$12,500) (\$15,000) Transfer to HDCD MS DISCRETIONARY 35030035 (\$2,500) (\$2,500) Transfer to PSYCHOLOGY UG DISCRETIONARY 35030036 \$0 (\$1,000) Transfer to ACN DISCRETIONARY 35030037 (\$1,500) (\$1,500) Transfer to PR - ORLOWSKI 35030038 (\$5,000) (\$5,000)	Transfer to BBS - TA SUMMER	35030016	(\$510,000)	(\$535,500)
Transfer to PSYCHOLOGICAL SCIENCE MS DISCR 35030032 (\$5,000) (\$5,000) Transfer to PSYCHOLOGICAL SCI PHD DISCR 35030033 (\$12,500) (\$12,500) Transfer to COGNITION/NSC PHD DISCR 35030034 (\$12,500) (\$15,000) Transfer to HDCD MS DISCRETIONARY 35030035 (\$2,500) (\$2,500) Transfer to PSYCHOLOGY UG DISCRETIONARY 35030036 \$0 (\$1,000) Transfer to ACN DISCRETIONARY 35030037 (\$1,500) (\$1,500) Transfer to PR - ORLOWSKI 35030038 (\$5,000) (\$5,000)	Transfer to CCF - OPERATING	35030026	(\$150,270)	(\$215,238)
Transfer to PSYCHOLOGICAL SCI PHD DISCR 35030033 (\$12,500) (\$12,500) Transfer to COGNITION/NSC PHD DISCR 35030034 (\$12,500) (\$15,000) Transfer to HDCD MS DISCRETIONARY 35030035 (\$2,500) Transfer to PSYCHOLOGY UG DISCRETIONARY 35030036 \$0 (\$1,000) Transfer to ACN DISCRETIONARY 35030037 (\$1,500) (\$1,500) Transfer to PR - ORLOWSKI 35030038 (\$5,000) (\$5,000)	Transfer to NEUROSCIENCE UG DISCRETIONARY	35030031	(\$1,000)	(\$1,000)
Transfer to COGNITION/NSC PHD DISCR 35030034 (\$12,500) (\$15,000) Transfer to HDCD MS DISCRETIONARY 35030035 (\$2,500) (\$2,500) Transfer to PSYCHOLOGY UG DISCRETIONARY 35030036 \$0 (\$1,000) Transfer to ACN DISCRETIONARY 35030037 (\$1,500) (\$1,500) Transfer to PR - ORLOWSKI 35030038 (\$5,000) (\$5,000)	Transfer to PSYCHOLOGICAL SCIENCE MS DISCR	35030032	(\$5,000)	(\$5,000)
Transfer to HDCD MS DISCRETIONARY 35030035 (\$2,500) (\$2,500) Transfer to PSYCHOLOGY UG DISCRETIONARY 35030036 \$0 (\$1,000) Transfer to ACN DISCRETIONARY 35030037 (\$1,500) (\$1,500) Transfer to PR - ORLOWSKI 35030038 (\$5,000) (\$5,000)	Transfer to PSYCHOLOGICAL SCI PHD DISCR	35030033	(\$12,500)	(\$12,500)
Transfer to PSYCHOLOGY UG DISCRETIONARY 35030036 \$0 (\$1,000) Transfer to ACN DISCRETIONARY 35030037 (\$1,500) (\$1,500) Transfer to PR - ORLOWSKI 35030038 (\$5,000) (\$5,000)	Transfer to COGNITION/NSC PHD DISCR	35030034	(\$12,500)	(\$15,000)
Transfer to ACN DISCRETIONARY 35030037 (\$1,500) (\$1,500) Transfer to PR - ORLOWSKI 35030038 (\$5,000) (\$5,000)	Transfer to HDCD MS DISCRETIONARY	35030035	(\$2,500)	(\$2,500)
Transfer to PR - ORLOWSKI 35030038 (\$5,000) (\$5,000)	Transfer to PSYCHOLOGY UG DISCRETIONARY	35030036	\$0	(\$1,000)
	Transfer to ACN DISCRETIONARY	35030037	(\$1,500)	(\$1,500)
Transfer to DEVELOPMENT DIR DISCRETIONARY 35030039 (\$5,000) (\$6,200)	Transfer to PR - ORLOWSKI	35030038	(\$5,000)	(\$5,000)
	Transfer to DEVELOPMENT DIR DISCRETIONARY	35030039	(\$5,000)	(\$6,200)

	COST	2018-2019	2019-2020
	CENTER	BUDGET	BUDGET
Transfer to BBS FS - NTT	35030040	(\$1,630,922)	(\$1,717,380)
Transfer to BBS STAFF SALARY	35030041	(\$888,766)	(\$1,014,642)
Transfer to BBS FS - ADMINISTRATIVE	35030042	(\$487,022)	(\$84,000)
Transfer to COG/NSC PROGRAM OPERATING	35030053	(\$30,000)	(\$30,000)
Transfer to PSYCH SCI - OPERATING	35030068	(\$26,000)	(\$26,000)
Transfer to COMM SCIENCES - OPERATING	35030069	(\$31,000)	(\$31,000)
Transfer to AUD - OPERATING	35030070	(\$26,000)	(\$26,000)
Transfer to BBS FS - SUMMER INSTRUCTION	35030074	(\$400,000)	(\$600,000)
Transfer to BBS RECRUITMENT	35030075	(\$15,000)	(\$15,000)
Transfer to BBS - CN SCI PROGRAM SUPPORT	35030076	(\$10,000)	(\$10,000)
Transfer to BBS COLLOQUIUM	35030077	(\$15,000)	(\$15,000)
Transfer to NEUROSCIENCE LECTURE SERIES	35030080	(\$15,000)	(\$15,000)
Transfer to RESEARCH SUPPORT-SASSON	35030081	\$0	(\$7,500)
Transfer to RESEARCH SUPPORT - PINKHAM	35030082	\$0	(\$10,000)
Transfer to CALLIER BENEFITS - DESIGNATED	35730003	(\$700,000)	(\$700,000)
Transfer to ACAD BRIDGE PROGRAM - DT	36030002	(\$309,711)	(\$320,132)
Transfer to IS DEANS OFFICE - OPERATING	36030004	(\$120,000)	(\$214,583)
Transfer to IS TEACH ED - OPERATING	36030005	(\$20,000)	(\$20,000)
Transfer to SCHOLAR - ABP LEADRSHP HOUSING	36030013	(\$700,000)	(\$700,000)
Transfer to IS TEACH ED FAC SALARY - NTT	36030015	\$0	(\$435,000)
Transfer to IS FS - NTT	36030016	(\$614,965)	(\$412,195)
Transfer to ECS - DEANS - OPERATING	37030004	(\$357,167)	(\$372,167)
Transfer to ECS ASSOCIATE DEAN RSH - OPER	37030019	(\$10,000)	(\$10,000)
Transfer to ECS DEAN OFF ADM SAL 37022002	37030020	(\$250,000)	(\$1,327,939)
Transfer to ECS FS - SUMMER 37022001	37030021	(\$987,367)	(\$927,903)
Transfer to ASSESSMENT 37022004	37030022	(\$83,232)	(\$87,394)
Transfer to ECS DEAN OFF SALARY 37022005	37030023	\$0	(\$1,078,800)
Transfer to ECS GR ADVISING	37030028	(\$87,781)	(\$35,000)
Transfer to DISTINGUISHED LECTURE SERIES	37030030	(\$35,000)	(\$35,000)
Transfer to ECS SCHOOL EVENTS	37030031	(\$65,000)	(\$65,000)
Transfer to ECS SCHOOL COMMUNICATIONS	37030032	(\$40,000)	(\$40,000)
Transfer to ECS SCHOOL DEV INITIATIVE	37030033	(\$60,500)	(\$60,500)
Transfer to ECS MSE - OPERATING	37130001	(\$2,819)	\$0
Transfer to ECS MSE ADM STAFF SAL 37122003		(\$12,230)	(\$23,230)
Transfer to ECS EE - OPERATING	37230001	(\$80,000)	(\$80,000)
Transfer to ECS FS - EE NTT 37222003	37230013	(\$912,415)	\$0
Transfer to ECS EE ADM STAFF SAL 37222004	37230014	(\$48,460)	(\$36,460)
Transfer to ECS FS - EE ACADEMIC	37230017	(\$6,279,016)	(\$4,337,479)
Transfer to ECS EE TEACHING LAB	37230019	(\$75,000)	(\$75,000)
Transfer to ECS BM - OPERATING	37330001	(\$5,453)	(\$80,000)
Transfer to BE WET LAB CONSUMABLE SUPPLIES		\$0	(\$75,000)
Transfer to ECS FS - BIOMED ACAD 37322001	37330005	(\$246,955)	(\$91,035)
	37330006	(\$48,230)	(\$24,230)
Transfer to ECS CS - OPERATING	37430007	(\$58,640)	(\$80,000)
	37430001	(\$167,129)	(\$87,869)
Transfer to ECS ME - OPERATNG	37530001	(\$10,682)	(\$70,809)
Transfer to ME MACHINE SHOP LAB CONSUMABLE		(\$75,000)	(\$75,000)
TIGHTSET TO ME MACHINE SHOP LAB CONSUMABLE	3/330005	(\$75,000)	(9/5,000)

	COST CENTER	2018-2019 BUDGET	2019-2020 BUDGET
Transfer to ME TEACHING LAB CONSUMABLE SUP	37530006	(\$65,000)	(\$65,000)
Transfer to ECS ME ADMIN STAFF - 37522003	37530008	(\$36,230)	(\$24,230)
Transfer to ECS FS - ME ACADEMIC 37522001	37530009	(\$48,127)	\$0
Transfer to INDSTRL PRACTICE PGM 37622002	37630003	(\$267,131)	(\$272,718)
Transfer to ECS - SE - OPERATING	37730002	(\$14,682)	(\$14,682)
Transfer to SYSTEM ENGINEERING - 37722002	37730003	(\$162,967)	(\$167,341)
Transfer to ATEC FS - ACADEMIC	38030001	(\$705,569)	(\$443,230)
Transfer to ATEC FS - SUMMER	38030002	(\$106,000)	(\$180,000)
Transfer to ATEC ADMINISTRATIVE SALARIES	38030003	(\$727,046)	(\$626,011)
Transfer to ATEC - OPERATING	38030004	(\$152,670)	(\$179,990)
Transfer to ATEC EVENTS	38030008	\$0	(\$100,000)
Transfer to ATEC FACILITIES	38030012	\$0	(\$30,000)
Transfer to ATEC GRADUATE STUDENT SERVICES	38030014	(\$109,099)	(\$116,809)
Transfer to AREA-ANIMATION AND GAMES	38030015	\$0	(\$15,000)
Transfer to AREA-CRITICAL MEDIA STUDIES	38030016	\$0	(\$10,000)
Transfer to AREA-DESIGN, PRODUCTION, CREAT	38030017	\$0	(\$10,000)
Transfer to ATEC COMMS OPERATING	38030018	(\$80,000)	(\$50,000)
Transfer to RSCH SUPP - OLIVIA BANNER	38030022	\$0	(\$5,000)
Transfer to RSCH SUPP - ERIC FARRAR	38030036	(\$11,333)	(\$11,555)
Transfer to RSCH SUPP - TODD FETCHTER	38030045	\$0	(\$5,000)
Transfer to RSCH SUPP - KIM KNIGHT	38030048	(\$11,333)	(\$11,333)
Transfer to RSCH SUPP - ANGELA LEE	38030049	\$0	(\$5,000)
Transfer to ATEC ADF - DAVID MARKS	38030053	(\$12,000)	(\$12,000)
Transfer to RSCH SUPP - SEAN MCCOMBER	38030054	\$0	(\$5,000)
Transfer to RSCH SUPP - MIHAI NADIN	38030059	\$0	(\$50,000)
Transfer to RSCH SUPP - JOSEF NGUYEN	38030061	(\$5,000)	(\$5,000)
Transfer to RSCH SUPP - ANDREW SCOTT	38030066	\$0	(\$10,000)
Transfer to RSCH SUPP - WENDY SUNG	38030067	(\$7,500)	(\$7,500)
Transfer to RSCH SUPP - HONG-AN WU	38030074	(\$5,000)	(\$5,000)
Transfer to RSCH SUPP - JUAN LLAMAS RODRIG	38030075	(\$10,000)	(\$10,000)
Transfer to ATEC CREATIVE TECHNOLOGIES	38330009	(\$63,750)	\$0
Transfer to ATEC FACILITIES	38330012	(\$20,000)	\$0
Transfer to MISC BUILDING LEASES	40030029	\$0	(\$693,459)
Transfer to SYNERGY PARK NORTH CENTER	40030030	\$0	(\$3,010,154)
Transfer to AES T&F - RESIDUAL	40030200	(\$11,168)	\$0
Transfer to AES FY15 T&F	40030203	(\$100,000)	\$0
Transfer to AES FY16 T&F	40030204	(\$6,300,000)	(\$104,700)
Transfer to AES FY17 T&F	40030205	(\$6,400,000)	(\$6,409,700)
Transfer to AES FY20 T&F	40030206	\$0	(\$12,756,800)
Transfer to NATIONAL MERIT T&F - RESIDUAL	40030230	(\$7,000)	\$0
Transfer to NATIONAL MERIT FY15 T&F	40030233	(\$13,000)	\$0
Transfer to NATIONAL MERIT FY16 T&F	40030234	(\$840,000)	(\$25,100)
Transfer to NATIONAL MERIT FY17 T&F	40030235	(\$1,150,000)	(\$1,303,300)
Transfer to NATIONAL MERIT FY20 T&F	40030236	\$0	(\$2,618,100)
Transfer to A&H TA T&F	40030250	(\$900,000)	(\$930,500)
Transfer to ATEC TA T&F	40030251	(\$300,000)	\$0
Transfer to BBS TA T&F	40030252	(\$1,100,000)	\$0

	COST	2018-2019	2019-2020
	CENTER	BUDGET	BUDGET
Transfer to ECS TA T&F	40030253	(\$2,800,000)	(\$3,010,800)
Transfer to EPPS TA T&F	40030254	(\$1,100,000)	\$0
Transfer to JSOM TA T&F	40030255	(\$1,100,000)	\$0
Transfer to NS&M TA T&F	40030256	(\$3,000,000)	(\$3,012,700)
Transfer to PTK T&F	40030270	(\$842,750)	(\$1,005,800)
Transfer to COMET TRANSFER T&F	40030271	(\$1,924,750)	(\$4,542,800)
Transfer to FACULTY STARTUP HOLDING	40030400	(\$5,000,000)	\$0
Transfer to AES FY18 T&F	40030479	(\$9,000,000)	(\$7,612,800)
Transfer to NATIONAL MERIT FY18 T&F	40030480	(\$1,560,000)	(\$1,904,200)
Transfer to AES FY19 T&F	40030512	(\$9,400,204)	(\$10,527,500)
Transfer to NATIONAL MERIT FY19 T&F	40030513	(\$2,439,879)	(\$2,400,700)
Transfer to NRUF CENTRAL HOLDING-VPR	40030600	\$0	(\$1,920,000)
Transfer to OBF CENTRAL SUPPLIES	40130001	\$0	(\$46,933)
Transfer to VP BUD & FINANCE - OPERATING	40130021	(\$118,642)	(\$109,072)
Transfer to PRES SALARY - DESIGNATED	40130023	(\$208,845)	\$0
Transfer to EXTERNAL AUDIT FEE	40130025	(\$5,000)	(\$5,000)
Transfer to DESIGNATED SALARIES	40130026	(\$695,679)	(\$532,200)
Transfer to CBO - OPERATING	40230001	(\$19,750)	(\$17,890)
Transfer to DESIGNATED SALARIES	40230002	(\$324,636)	(\$330,906)
Transfer to DEBT SERVICE - DT	41030002	(\$22,053,502)	(\$19,994,714)
Transfer to FINANCE - OPERATING	41130001	(\$1,267,721)	(\$95,939)
Transfer to AFR - OPERATING	41130002	(\$14,898)	(\$13,282)
Transfer to FINANCE - BANKING	41130003	(\$78,000)	(\$78,000)
Transfer to DESIGNATED SALARIES	41130011	(\$1,246,091)	(\$1,324,362)
Transfer to STAFF EDU BENEFIT SCHOLAR	43030006	(\$875,000)	\$0
Transfer to BENEFIT LOCAL 90 DAY - DT	43030008	(\$400,000)	\$0
Transfer to DT - RESERVE	43030029	(\$600,000)	(\$600,000)
Transfer to BENEFITS DESIGNATED	43030030	(\$17,503,250)	(\$18,727,810)
Transfer to DEBT SERVICE SETASIDE	43030039	\$0	(\$1,043,241)
Transfer to FAC MGMT UNFORESEEN PROJECTS	43030051	(\$700,000)	\$0
Transfer to SALARY SAVINGS RESERVE FUND DT	43030055	\$0	(\$801,663)
Transfer to ORP SUPPLEMENTAL	43030056	(\$1,143,456)	(\$1,107,146)
Transfer to PENDING ALLOCATIONS	43030060	\$0	(\$1,800,000)
Transfer to DESIGNATED - BUDGET	43130005	(\$682,029)	(\$852,207)
Transfer to PROCUREMENT MGMT - OPERATING	44130001	(\$24,600)	(\$18,282)
Transfer to CAMPUS MONTHLY TRAVEL FEE	44130004	(\$50,755)	(\$75,000)
Transfer to DESIGNATED SALARIES	44130006	(\$631,217)	(\$532,519)
Transfer to CONTRACT ADMINISTRATION	46130001	(\$332,842)	(\$348,399)
Transfer to PAYROLL - OPERATING	47130000	(\$37,734)	(\$18,959)
Transfer to DESIGNATED SALARIES	47130001	(\$583,287)	(\$606,696)
Transfer to INFO SECURITY - OPERATING	48130001	(\$1,599,526)	(\$1,615,092)
Transfer to ADMIN EQUIPMENT SYSTEM UPGRADE	50030000	(\$27,000)	\$0
Transfer to ADMIN CONTING - DESIGNATED	50030004	(\$293,939)	\$0
Transfer to VPA - OPERATING	50030005	(\$35,000)	(\$158,681)
Transfer to MISC BUILDING LEASES	50030006	(\$693,459)	\$0
Transfer to VPFED EOUIPMENT	50030008	(\$25,000)	\$0
Transfer to VPFED PROJECTS	50030013	(\$450,000)	\$0

Transfer to BUS TRANSPORTATION SUBSIDY 50030017 (\$500,000) \$0 Transfer to SYNERGY PARK NORTH CENTER 50030019 (\$1,810,154) \$0 Transfer to UNIVERSITY ATTORNEY 50030021 (\$20,000) \$0 Transfer to UNIVERSITY ATTORNEY 50030021 (\$20,000) \$0 Transfer to UNIVERSITY ATTORNEY 50030021 (\$20,000) \$0 Transfer to BH6S - OPERATING 51030011 (\$73,732) (\$73,732) Transfer to BH6S - INDOR AIR QUALITY \$1030018 (\$15,000) (\$15,000) Transfer to BH6S - ASBESTOS TESTINO \$1030019 (\$15,000) (\$15,000) Transfer to BH6S - ASBESTOS TESTINO \$1030020 (\$150,000) (\$150,000) Transfer to BH6S - RECORDS RENITENTION \$1030021 (\$500) (\$500) Transfer to BH6S - RECORDS RENITENTION \$1030021 (\$500) (\$5,000) Transfer to BH6S - CONTINUITY PLANNING \$1030024 (\$12,000) (\$12,000) Transfer to BH6S - CONTINUITY PLANNING \$1030024 (\$12,000) (\$20,000) Transfer to BH6S - EMBREGENCY MANAGEMENT \$1030024 (\$12,000) (\$20,000) Transfer to BH6S - EMBREGENCY MANAGEMENT \$1030025 (\$5,000) (\$5,000) Transfer to BH6S - EMBREGENCY MANAGEMENT \$1030026 (\$20,000) (\$20,000) Transfer to FM BLDM ARIATY - CALLIER \$2030002 (\$150,000) (\$10,000) Transfer to FM BLDM ARIATY - CALLIER \$2030002 (\$150,000) (\$10,000) Transfer to FM CUSTODIAL SVC - CALLIER \$2030002 (\$150,000) (\$10,000) Transfer to FM BLDM ARIATY - CALLIER \$2030002 (\$150,000) (\$10,000) Transfer to FM BLDM ARIATY - CALLIER \$2030002 (\$150,000) (\$10,000) Transfer to FM BLDM ARIATY - CALLIER \$2030002 (\$150,000) (\$10,000) Transfer to FM BLDM ARIATY - CALLIER \$2030002 (\$150,000) (\$10,000) Transfer to FM BLDM ARIATY - CALLIER \$2030002 (\$150,000) (\$10,000) Transfer to FM BLDM ARIATY - CALLIER \$2030003 (\$10,000) (\$13,000) Transfer to FM BLDM ARIATY - CALLIER \$2030003 (\$10,000) (\$13,000) Transfer to FM BLDM ARIATY - CALLIER \$2030004 (\$20,000) (\$20,000) Transfer to FM BLDM ARIATY - CALLIER \$2030004 (\$20,000) (\$31,000) (\$13,000) Transfer to FM BLDM ARIATY - CALLIER \$2030004 (\$20,000) (\$20,000) Transfer to FM GROUNDS MAINTENANCE - CEM \$2030011 (\$2,204,335) (\$2,205,000) Transfer to FM GROUNDS MAINTENANCE - SUBJUDIAL \$200001 (\$20,000) (\$20,000) Tran		COST CENTER	2018-2019 BUDGET	2019-2020 BUDGET
Transfer to SUNRENGY PARK NORTH CENTER 50030020 (\$7.74,274) \$9 (\$9 Transfer to UNIVERSITY ATTORNEY 50030021 (\$20,000) \$9 (\$7.74,274) \$9 (\$9 (\$7.74	The section to Disc Spanishop Tarton Superby	50020017	46500 000	20
Transfer to UNIVERSITY ATTORNEY 50030021 (\$774,274) (\$0 Transfer to UNIVERSITY ATTORNEY 50030021 (\$20,000) (\$0 Transfer to EMSS - OPERATING 51030001 (\$73,732) (\$73,732) Transfer to EMSS - INDOOR AIR QUALITY 51030018 (\$15,000) (\$15,000) Transfer to EMSS - SESSITOS 51030019 (\$15,000) (\$15,000) Transfer to EMSS - SESSITOS 51030019 (\$15,000) (\$15,000) Transfer to EMSS - FIRE & LIFE SAFETY 51030020 (\$150,000) (\$50,000) Transfer to EMSS - RECORDE RENTRINION 51030021 (\$5,000) (\$5,000) Transfer to EMSS - SECROBE RENTRINION 51030021 (\$5,000) (\$5,000) Transfer to EMSS - SECROBE RENTRINION 51030021 (\$5,000) (\$5,000) Transfer to EMSS - OCCUPATIONAL SAFETY 51030022 (\$5,000) (\$5,000) Transfer to EMSS - SECROBE RENTRINION 51030021 (\$5,000) (\$5,000) Transfer to EMSS - SECROBE RENTRINION 51030024 (\$12,000) (\$20,000) Transfer to EMSS - SEREGENCY MARAGEMENT 51030025 (\$5,000) (\$20,000) Transfer to EMSS - SEREGENCY MARAGEMENT 51030025 (\$5,000) (\$20,000) Transfer to FM ELDG MAINT - CALLIER 52030001 (\$94,000) (\$150,000) Transfer to FM ELDG MAINT - CHE 52030002 (\$150,000) (\$150,000) Transfer to FM EDG MAINT - CALLIER 52030002 (\$150,000) (\$150,000) Transfer to FM EDG MAINT - CALLIER 52030003 (\$43,000) (\$44,000) Transfer to FM EDG MAINT - CALLIER 52030003 (\$43,000) (\$44,000) Transfer to FM EDG MAINT - CALLIER 52030003 (\$43,000) (\$44,000) Transfer to FM EDG MAINT - CALLIER 52030003 (\$43,000) (\$47,000) Transfer to FM EDG MAINT - CALLIER 52030006 (\$75,000) (\$75,000) Transfer to FM EDG MAINT - CALLIER 52030007 (\$698,175) (\$640,796) Transfer to FM EMSC MAINT - CALLIER 52030007 (\$698,175) (\$6,000) (\$75,000) Transfer to FM EMG MAINT - CALLIER 52030007 (\$698,175) (\$6,000) Transfer to FM EMG MAINT - CALLIER 52030011 (\$2,204,335) (\$2,205,000) Transfer to FM EMG MAINT - CALLIER 52030012 (\$15,000) (\$13,000) Transfer to FM GROUNDS MAINTENNACE - CHE 52030012 (\$15,000) (\$60,000) Transfer to FM GROUNDS MAINTENNACE - CHE 52030012 (\$15,000) (\$104,000) Transfer to FM GROUNDS MAINTENNACE - SECROPHICAL 52030013 (\$20,000) (\$20,000) (\$20,000) Transfer to FM G				
Transfer to UNIVERSITY ATTORNEY 5030021 (\$70,000) (\$73,732) (\$73,000) (\$73,000) (\$73,000] (\$73,0				
Transfer to EHES - OPERATING 51030011 (\$73,732) (\$73,732) Transfer to EHAS - INDOOR AIR QUALITY 51030018 (\$15,000) (\$15,000) Transfer to EHAS - ASSESTOS TESTINO 51030019 (\$15,000) (\$15,000) Transfer to EHAS - FIRE & LIFE SAFETY 51030020 (\$150,000) (\$150,000) Transfer to EHAS - FRECOMES RENTENTION 51030021 (\$500) (\$50,000) Transfer to EHAS - SCORDE RENTENTION 51030021 (\$500) (\$50,000) Transfer to EHAS - COCTUPATIONAL SAFETY 51030022 (\$5,000) (\$5,000) Transfer to EHAS - CONTINUITY PLANNING 51030024 (\$12,000) (\$22,000) Transfer to EHAS - SUNTRONNENTAL MANAGEMENT 51030025 (\$5,000) (\$5,000) Transfer to EHAS - EMERGENCY MANAGEMENT 51030026 (\$20,000) (\$20,000) Transfer to EHAS - EMERGENCY MANAGEMENT 51030026 (\$20,000) (\$20,000) Transfer to EM ELGS MAINT - CALLIER 50030001 (\$94,500) (\$100,000) Transfer to FM ELGS MAINT - CALLIER 50030001 (\$94,500) (\$150,000) Transfer to FM CUSTODIAL SVC - CBH 52030002 (\$150,000) (\$150,000) Transfer to FM CUSTODIAL SVC - CBH 52030004 (\$96,200) (\$97,000) Transfer to FM CUSTODIAL SVC - CBH 52030004 (\$98,200) (\$97,000) Transfer to FM CUSTODIAL SVC - CBH 52030005 (\$15,000) (\$15,000) Transfer to FM SUPPORT SVCS 52030006 (\$75,000) (\$75,000) Transfer to FM SUPPORT SVCS 52030006 (\$75,000) (\$75,000) Transfer to FM SUPPORT SVCS 52030006 (\$75,000) (\$75,000) Transfer to FM SUPPORT SVCS 52030007 (\$98,175) (\$640,796) Transfer to FM ELGS MAINT 52030001 (\$13,000) Transfer to FM ELGS MAINT 52030011 (\$20,40,435) (\$2,205,000) Transfer to FM ELGS MAINTENANCE - CH 52030012 (\$15,000) (\$31,000) Transfer to FM ELGS MAINTENANCE - CH 52030012 (\$15,000) (\$31,000) Transfer to FM ELGS MAINTENANCE - EVENING 52030014 (\$20,000) (\$31,000) Transfer to FM EMBLANCE MAINTENANCE - EVENING 52030014 (\$20,000) (\$31,000) Transfer to FM ELGS MAINTENANCE - EPI 52030010 (\$10,000) (\$21,000) (\$22,000) Transfer to FM EMBLANCE MAINTENANCE - EPI 52030104 (
Transfer to BHAS - ANDOOR AIR QUALITY 51030018 (\$15,000) (\$15,000) Transfer to BHAS - ASBESTOS TESTING 51030019 (\$15,000) (\$15,000) Transfer to BHAS - PINE & LIFE SAFETY 51030020 (\$150,000) (\$150,000) Transfer to BHAS - PINE & LIFE SAFETY 51030021 (\$500) (\$500) Transfer to BHAS - COUCHATIONAL SAFETY 51030022 (\$5,000) (\$5,000) Transfer to BHAS - COUCHATIONAL SAFETY 51030022 (\$5,000) (\$5,000) Transfer to BHAS - COUCHATIONAL SAFETY 51030022 (\$5,000) (\$20,000) Transfer to BHAS - CONTINUITY PLANNING 51030024 (\$12,000) (\$12,000) Transfer to BHAS - EMERGENCY MANAGEMENT 51030025 (\$5,000) (\$20,000) Transfer to BHAS - EMERGENCY MANAGEMENT 51030026 (\$20,000) (\$20,000) Transfer to FM CUSTODIAL SVC - CALIER 52030002 (\$150,000) (\$150,000) Transfer to FM CUSTODIAL SVC - CALIER 52030002 (\$150,000) (\$43,800) (\$44,000) Transfer to FM CUSTODIAL SVC - CBH 52030003 (\$43,800) (\$44,000) Transfer to FM CUSTODIAL SVC - CBH 52030003 (\$43,800) (\$44,000) Transfer to FM SUPPORT SVCS 52030006 (\$75,000) (\$35,000) Transfer to FM SUPPORT SVCS 52030006 (\$75,000) (\$35,000) Transfer to FM SUPPORT SVCS 52030006 (\$75,000) (\$75,000) Transfer to FM ENGINEERING 52030007 (\$698,175) (\$640,796) Transfer to FM GROUNDS MAINTENANCE - CA 52030009 (\$13,000) (\$13,000) Transfer to FM GROUNDS MAINTENANCE - CB 52030010 (\$104,259) (\$105,000) Transfer to FM GROUNDS MAINTENANCE - CB 52030012 (\$15,000) (\$2,000) Transfer to FM GROUNDS MAINTENANCE - CB 52030012 (\$15,000) (\$2,000) Transfer to FM GROUNDS MAINTENANCE - SUBJOUR (\$2,000) (\$20,000) Transfer to FM GROUNDS MAINTENANCE - SUBJOUR (\$20,000) (\$20,000) Transfer to FM GROUNDS MAINTENANCE - SUBJOUR (\$20,000) (\$20,000) Transfer to FM GROUNDS MAINTENANCE - SUBJOUR (\$20,000) (\$20,000) Transfer to FM GROUNDS MAINTENANCE - SUBJOUR (\$20,000) (\$21,000) Transfer to FM GROUNDS MAINTENANCE - SUBJOUR (\$20,000) (\$20,000) Transfer to FM GROUNDS MAINTENANCE - SUBJOUR (\$20,000) (\$20,000) Transfer to FM GROUNDS MAINTENANCE - SUBJOUR (\$20,000) (\$20,000) Transfer to FM HERDE MAINTENANCE - SUBJOUR (\$20,000) (\$20,000) Transfer to FM BED				
Transfer to EHAS - ASBESTOS TESTING 51030019 (\$15,000) (\$15,000) (\$15,000) (\$15,000) (\$150,000) (\$150,000) (\$150,000) (\$150,000) (\$150,000) (\$150,000) (\$150,000) (\$150,000) (\$150,000) (\$150,000) (\$150,000) (\$150,000) (\$150,000) (\$150,000) (\$150,000) (\$17,0				
Transfer to BHAS - FIRE & LIFE SAFETY 51030020 (\$150,000) (\$150,000) (\$750,00				
Transfer to BHAS - RECORDS RENTENTION 5130021 (\$500) (\$500) Transfer to BHAS - OCCUPATIONAL SAFETY 51030022 (\$5,000) (\$5,000) Transfer to BHAS - CONTINUITY PLANNING 51030025 (\$5,000) (\$12,000) Transfer to BHAS - CONTINUITY PLANNING 51030025 (\$5,000) (\$12,000) Transfer to BHAS - REREGENCY MANAGEMENT 51030025 (\$5,000) (\$20,000) Transfer to BHAS - REREGENCY MANAGEMENT 51030026 (\$20,000) (\$20,000) Transfer to FM BLDG MAINT - CALLIER 52030001 (\$94,500) (\$150,000) Transfer to FM SLDG MAINT - CHH 52030003 (\$43,800) (\$44,000) Transfer to FM CUSTODIAL SVC - CHH 52030003 (\$43,800) (\$44,000) Transfer to FM CUSTODIAL SVC - CHH 52030005 (\$95,500) (\$35,000) Transfer to FM SLDG MAINT - CHH 52030005 (\$95,500) (\$67,000) Transfer to FM SUPPORT SVCS 52030006 (\$75,000) (\$75,000) Transfer to FM GRUNDS MAINTENANCE - CA 52030009 (\$13,000) (\$13,000) (\$13,000) Transfer to FM GRUNDS MAINTENANCE - CA 52030010 (\$104,259) (\$13,000) (\$13,000) Transfer to FM GRUNDS MAINTENANCE - CB 52030011 (\$2,204,335) (\$2,205,000) Transfer to FM GRUNDS MAINTENANCE - CB 52030011 (\$2,204,335) (\$2,205,000) Transfer to FM GRUNDS MAINTENANCE - CB 52030014 (\$666,000) (\$640,000) Transfer to FM GRUNDS MAINTENANCE - S2030015 (\$3,000) (\$4,000) Transfer to FM GRUNDS MAINTENANCE - S2030016 (\$523,307) (\$530,000) Transfer to FM MEDIA MAINTENANCE - S2030017 (\$184,000) (\$94,000) Transfer to FM MEDIA MAINTENANCE - S2030017 (\$184,000) (\$90,738) (\$90,738) Transfer to FM MEDIA MAINTENANCE - S2030010 (\$1,000) Transfer to FM MEDIA MAINTENANCE - SENING \$2030010 (\$1,000) Transfer to FM MEDIA MAINTENANCE - SENING \$2030010 (\$1,000) Transfer to FM GRUNDS MAINTENANCE - SENING \$2030010 (\$1,000) Transfer to FM				
Transfer to BHAS - OCCUPATIONAL SAFETY 51030022 (\$5,000) (\$1,000) Transfer to BHAS - CONTINUITY PLANNING 51030024 (\$12,000) (\$12,000) Transfer to BHAS - ENVIRONMENTAL MANAGEMENT 51030025 (\$5,000) (\$5,000) Transfer to BHAS - BENVIRONMENTAL MANAGEMENT 51030025 (\$20,000) (\$20,000) Transfer to FM BLDG MAINT - CALLIER 52030001 (\$94,500) (\$10,000) Transfer to FM BLDG MAINT - CH 52030002 (\$150,000) (\$150,000) Transfer to FM BLDG MAINT - CH 52030003 (\$43,800) (\$44,000) Transfer to FM BLDG MAINT - CH 52030003 (\$43,800) (\$47,000) Transfer to FM CUSTODIAL SVC - CH 52030004 (\$86,200) (\$87,000) Transfer to FM CUSTODIAL SVC - CH 52030005 (\$35,000) (\$35,000) Transfer to FM CUSTODIAL SVC - CH 52030005 (\$35,000) (\$35,000) Transfer to FM SUPPORT SVCS 52030005 (\$35,000) (\$35,000) Transfer to FM SUPPORT SVCS 52030006 (\$75,000) (\$35,000) Transfer to FM SUPPORT SVCS 52030007 (\$669,175) (\$640,796) Transfer to FM ENGINEERING 52030007 (\$669,175) (\$640,796) Transfer to FM CUSTODIAL SVC 52030008 (\$1,549,475) (\$1,559,403) Transfer to FM GROUNDS MAINTENANCE - CH 52030009 (\$13,000) (\$104,259) (\$105,000) Transfer to FM GROUNDS MAINTENANCE - CH 52030011 (\$2,204,335) (\$2,205,000) Transfer to FM GROUNDS MAINTENANCE - CH 52030012 (\$15,500) (\$15,000) Transfer to FM GROUNDS MAINTENANCE - CH 52030012 (\$15,500) (\$15,000) Transfer to FM GROUNDS MAINTENANCE - CH 52030015 (\$20,000) (\$40,000) Transfer to FM GROUNDS MAINTENANCE - CH 52030015 (\$20,000) (\$40,000) Transfer to FM SMERGY - SUSTAINABILITY 52030018 (\$20,000) (\$500,000) Transfer to FM SME BUILDING OPERATIONS 52030010 (\$104,000) (\$20,000) Transfer to FM SME SUILDING OPERATIONS 52030010 (\$104,000) (\$20,000) Transfer to FM CHASE UTILITY - CALLIER 5203010 (\$1,000) (\$20,000) (\$20,000) Transfer to FM CHASE UTILITY - CH 5203010 (\$20,000) (\$20,000) (\$20,000) Transfer to FM DURCHASE UTILITY - CH 5203010 (\$20,000) (\$20,000) (\$20,000) Transfer to FM DURCHASE UTILITY - CALLIER 5203010 (\$10,000) (\$20,000) (\$20,000) Transfer to FM DURCHASE UTILITY - CALLIER 5203010 (\$10,000) (\$20,000) (\$20,000) (\$20,000) Tran				
Transfer to BHAS - CONTINUITY PLANNING 51030024 (\$12,000) (\$12,000) Transfer to BHAS - EMERGENCY MANAGEMENT 51030025 (\$5,000) (\$20,000) Transfer to FM BLDG MAINT - CALLIER 52030001 (\$94,500) (\$100,000) Transfer to FM BLDG MAINT - CALLIER 52030001 (\$94,500) (\$150,000) Transfer to FM BLDG MAINT - CHH 52030003 (\$43,800) (\$44,000) Transfer to FM CUSTODIAL SVC - CBH 52030003 (\$43,800) (\$44,000) Transfer to FM CUSTODIAL SVC - CBH 52030005 (\$150,000) (\$87,000) Transfer to FM SUDG MAINT - CBH 52030005 (\$150,000) (\$35,000) Transfer to FM SUPPORT SVCS 52030006 (\$75,000) (\$35,000) Transfer to FM SUPPORT SVCS 52030006 (\$75,000) (\$75,000) Transfer to FM SUPPORT SVCS 52030006 (\$13,94,975) (\$1,559,403) Transfer to FM SUPPORT SVCS 52030007 (\$6698,175) (\$640,796) Transfer to FM SUPPORT SVCS 52030009 (\$13,000) (\$13,000) Transfer to FM SUPPORT SVCS 52030010 (\$104,259) (\$105,000) Transfer to FM SUPPORT SVCS 52030011 (\$2,204,335) (\$2,205,000) Transfer to FM GROUNDS MAINTENANCE - CBH 52030012 (\$15,000) (\$15,000) Transfer to FM GROUNDS MAINTENANCE - CBH 52030012 (\$15,000) (\$640,000) Transfer to FM GROUNDS MAINTENANCE - CBH 52030015 (\$33,000) (\$44,000) Transfer to FM SUPPORT SVCS 52030016 (\$523,307) (\$530,000) Transfer to FM SUPPORT SVCS 52030016 (\$523,307) (\$530,000) Transfer to FM SUPPORT SVCS 52030017 (\$184,000) (\$194,000) Transfer to FM SUPPORT SVCS 52030017 (\$184,000) (\$194,000) Transfer to FM SUPPORT SVCS 52030010 (\$104,000) (\$22,000) Transfer to FM SUPPORT SVCS 52030010 (\$104,000) (\$20,000) Transfer to FM SUPPORT SVCS 52030010 (\$104,000) (\$20,000) (\$20,000) Transfer to FM SUPPORT SVCS 52030010 (\$104,000) (\$20,000) (\$20,000) Transfer to FM SUPPORT SVCS 52030010 (\$104,000) (\$20,000) (\$20,000) Transfer to FM SUPPORT SVCS 52030010 (\$104,000) (\$20,000) (\$20,000) Transfer to FM SUPPORT SVCS 52030010 (\$104,000)				
Transfer to EHGS -ENVIRONMENTAL MANAGEMENT 51030025 (\$5,000) (\$5,000) (\$20,000) Transfer to EHGS - EMERGENCY MANAGEMENT 51030026 (\$20,000) (\$20,000) (\$20,000) Transfer to FM BLDG MAINT - CALLIER 52030001 (\$94,500) (\$100,000) Transfer to FM CUSTODIAL SVC - CALLIER 52030003 (\$150,000) (\$150,000) Transfer to FM CUSTODIAL SVC - CBH 52030003 (\$43,800) (\$44,000) Transfer to FM CUSTODIAL SVC - CBH 52030004 (\$86,200) (\$87,000) Transfer to FM CUSTODIAL SVC - CBH 52030005 (\$35,000) (\$35,000) (\$35,000) Transfer to FM CUSTODIAL SVC - CBH 52030006 (\$75,000) (\$75,				
Transfer to EMAS - EMERGENCY MANAGEMENT 51030026 (\$20,000) (\$20,000) (\$100,000) Transfer to FM BLDG MAINT - CALLIER 52030001 (\$94,500) (\$150,000) (\$150,000) Transfer to FM CUSTODIAL SVC - CALLIER 52030002 (\$150,000) (\$150,000) Transfer to FM BLDG MAINT - CBH 52030003 (\$43,800) (\$44,000) Transfer to FM CUSTODIAL SVC - CBH 52030004 (\$86,200) (\$87,000) Transfer to FM CUSTODIAL SVC - CBH 52030005 (\$35,000) (\$35,000) Transfer to FM SUPPORT SVCS 52030006 (\$75,000) (\$75,000) Transfer to FM SUPPORT SVCS 52030006 (\$75,000) (\$75,000) (\$75,000) Transfer to FM BLDG MAINT 52030008 (\$1,549,475) (\$1,559,403) Transfer to FM BLDG MAINT 52030008 (\$1,549,475) (\$1,559,403) Transfer to FM BLDG MAINT 52030008 (\$1,549,475) (\$1,559,403) Transfer to FM KEY ACCESS 52030006 (\$104,259) (\$105,000) Transfer to FM KEY ACCESS 52030010 (\$104,259) (\$105,000) Transfer to FM GROUNDS MAINTENANCE - CBH 52030012 (\$15,000) (\$15,000) Transfer to FM GROUNDS MAINTENANCE - CBH 52030012 (\$15,000) (\$40,000) Transfer to FM GROUNDS MAINTENANCE - CBH 52030014 (\$606,000) (\$64,000) Transfer to FM GROUNDS MAINTENANCE - CBH 52030015 (\$3,000) (\$4,000) Transfer to FM BLDG MAINTENANCE - EVENING 52030016 (\$523,307) (\$530,000) Transfer to FM BLDG MAINTENANCE - EVENING 52030017 (\$184,000) (\$22,000) Transfer to FM BLDG MAINTENANCE - EVENING 52030017 (\$184,000) (\$22,000) Transfer to FM BLDG MAINTENANCE - EVENING 52030017 (\$184,000) (\$22,000) Transfer to FM BERGY - SUSTAINABILITY 52030018 (\$20,000) (\$20,000) Transfer to FM SUBLDING OPERATIONS 52030010 (\$11,870,341) (\$11,870,341				
Transfer to FM BLDG MAINT - CALLIER 52030001 (\$94,500) (\$150,000) Transfer to FM CUSTODIAL SVC - CALLIER 52030002 (\$150,000) (\$150,000) Transfer to FM BLDG MAINT - CBH 52030003 (\$43,800) (\$44,000) Transfer to FM CUSTODIAL SVC - CBH 52030004 (\$86,200) (\$87,000) Transfer to FM CUSTODIAL SVC - CBH 52030004 (\$86,200) (\$87,000) Transfer to FM CUSTODIAL SVC - CBH 52030005 (\$35,000) (\$35,000) Transfer to FM CUSTODIAL SVC 52030006 (\$75,000) (\$75,000) Transfer to FM SUPPORT SVCS 52030006 (\$75,000) (\$75,000) Transfer to FM BLDG MAINT 52030008 (\$1,549,475) (\$640,796) Transfer to FM BLDG MAINT 52030008 (\$1,549,475) (\$1,559,403) Transfer to FM GROUNDS MAINTENANCE - CA 52030009 (\$13,000) (\$13,000) Transfer to FM GROUNDS MAINTENANCE - CBH 52030010 (\$104,259) (\$105,000) Transfer to FM GROUNDS MAINTENANCE - CBH 52030012 (\$15,000) (\$15,000) Transfer to FM GROUNDS MAINTENANCE - CBH 52030012 (\$15,000) (\$22,000) Transfer to FM GROUNDS MAINT 52030014 (\$666,000) (\$640,000) Transfer to FM BLDG MAINTENANCE - CBH 52030015 (\$3,000) (\$40,000) Transfer to FM BLDG MAINTENANCE - EVENING 52030016 (\$523,307) (\$530,000) Transfer to FM BLDG MAINTENANCE - EVENING 52030016 (\$523,307) (\$530,000) Transfer to FM BLDG MAINTENANCE - EVENING 52030016 (\$523,307) (\$530,000) Transfer to FM BLDG MAINTENANCE - EVENING 52030016 (\$520,000) (\$22,000) Transfer to FM BLDG MAINTENANCE - EVENING 52030016 (\$500,000) (\$500,000) Transfer to FM BLDG MAINTENANCE - EVENING 52030010 (\$11,870,341) (\$11,870,341) Transfer to FM GROUNDS MAINTENANCE - BPI 52030102 (\$11,870,341) (\$11,870,341) Transfer to FM GROUNDS MAINTENANCE - BPI 52030103 (\$11,870,341) (\$11,870,341) (\$11,870,341) Transfer to FM GROUNDS MAINTENANCE - BPI 52030103 (\$11,870,341) (\$11,870,341) (\$21,481) Transfer to FM GROUNDS MAINTENANCE - BPI 52030103 (\$11,870,341) (\$21,481) (\$21,481) Transfer to FM GROUNDS MAINTENANCE - BPI 52030104 (\$277,405) (\$215,000) (\$215,000) Transfer to FM GROUNDS MAINTENANCE - BPI 52030104 (\$277,405) (\$215,000) (\$215,000) Transfer to FM GROUNDS MAINTENANCE - BPI 52030107 (\$800,000) (\$3				
Transfer to FM CUSTODIAL SVC - CALLIER 52030002 (\$150,000) (\$150,000) Transfer to FM BLDG MAINT - CBH 52030003 (\$43,800) (\$44,000) Transfer to FM CUSTODIAL SVC - CBH 52030004 (\$96,200) (\$98,000) Transfer to FM CUSTODIAL SVC - CBH 52030005 (\$93,000) (\$35,000) Transfer to FM CALLITIES MANAGEMENT 52030005 (\$95,000) (\$75,000) Transfer to FM SUPPORT SVCS 52030006 (\$75,000) (\$75,000) Transfer to FM BLDG MAINT 52030007 (\$698,175) (\$640,796) Transfer to FM BLDG MAINT 52030008 (\$1,549,475) (\$1,559,403) Transfer to FM BLDG MAINTENANCE - CA 52030009 (\$13,000) (\$13,000) Transfer to FM GROUNDS MAINTENANCE - CA 52030010 (\$104,259) (\$105,000) Transfer to FM CUSTODIAL SVC 52030011 (\$2,204,335) (\$2,205,000) Transfer to FM GROUNDS MAINTENANCE - CBH 52030012 (\$15,000) (\$15,000) Transfer to FM GROUNDS MAINTENANCE - CBH 52030012 (\$15,000) (\$15,000) Transfer to FM GROUNDS MAINTENANCE - CBH 52030014 (\$606,000) (\$640,000) Transfer to FM GROUNDS MAINTENANCE - CBH 52030015 (\$3,300) (\$4,000) Transfer to FM BLDG MAINTENANCE - EVENING 52030017 (\$184,000) (\$530,000) Transfer to FM BLDG MAINTENANCE - EVENING 52030017 (\$184,000) (\$523,307) (\$530,000) Transfer to FM BLDG MAINTENANCE - EVENING 52030017 (\$184,000) (\$22,000) Transfer to FM SEB SULIDING OPERATIONS 52030020 (\$500,000) (\$220,000) Transfer to FM SEB SULIDING OPERATIONS 52030020 (\$500,000) (\$200,000) Transfer to FM NEW BUILDING OPERATIONS 52030012 (\$90,738) (\$90,738) Transfer to PURCHASE UTILITIES 5203010 (\$1,870,341) (\$11,870,341) (\$11,870,341) Transfer to PURCHASE UTILITIES 5203010 (\$1,870,341) (\$1,870,341) (\$1,870,341) Transfer to FM BUILDING MAINTENANCE - BPI 52030103 (\$270,000) (\$270,000) Transfer to FM GROUNDS MAINTENANCE - BPI 52030103 (\$21,481) (\$21,481) Transfer to FM BUILDING MAINTENANCE - BPI 52030104 (\$277,405) (\$277,405) (\$277,405) Transfer to FM SULIDING MAINTENANCE - BPI 52030104 (\$270,000) (\$30,000) (\$30,000) (\$30,000) (\$30,000) (\$30,000) (\$30,000) (\$30,000) (\$30,000) (\$30,000) (\$30,000) (\$30,000) (\$30,000) (\$30,000) (\$30,000) (\$30,000) (\$30,000) (\$30,000) (\$30,000) (\$				
Transfer to FM BLDG MAINT - CBH 52030003 (\$43,800) (\$44,000) Transfer to FM CUSTODIAL SVC - CBH 52030004 (\$86,200) (\$87,000) Transfer to FACILITIES MANAGEMENT 52030005 (\$35,000) (\$35,000) Transfer to FM SUPPORT SVCS 52030006 (\$75,000) (\$75,000) Transfer to FM SUPPORT SVCS 52030006 (\$75,000) (\$75,000) Transfer to FM ENGINEERING 52030007 (\$698,175) (\$640,796) Transfer to FM BLDG MAINT 52030008 (\$1,549,475) (\$1,559,403) Transfer to FM GROUNDS MAINTENANCE - CA 52030009 (\$13,000) (\$13,000) Transfer to FM GROUNDS MAINTENANCE - CBH 52030010 (\$1,000,4259) (\$105,000) Transfer to FM GROUNDS MAINT 52030014 (\$2,204,335) (\$2,205,000) Transfer to FM GROUNDS MAINT 52030014 (\$606,000) (\$640,000) Transfer to FM GROUNDS MAINT 52030014 (\$606,000) (\$640,000) Transfer to FM GRAGE 52030015 (\$3,000) (\$13,000) Transfer to FM BLDG MAINTENANCE - EVENING 52030017 (\$184,000) (\$192,822) Transfer to FM BLDG MAINTENANCE - EVENING 52030017 (\$184,000) (\$192,822) Transfer to FM BLDG MAINTENANCE - EVENING 52030012 (\$15,000) (\$22,000) Transfer to FM BLDG MAINTENANCE - EVENING 52030016 (\$20,000) (\$20,000) Transfer to FM BLDG MAINTENANCE - EVENING 52030017 (\$184,000) (\$192,822) Transfer to FM BLDG MAINTENANCE - EVENING 52030012 (\$500,000) (\$22,000) Transfer to FM BBB BUILDING OPERATIONS 52030020 (\$500,000) (\$22,000) Transfer to FM GROUNDS MAINTENANCE - BI 52030102 (\$21,000) (\$21,300) Transfer to FM CROUNDS MAINTENANCE - BPI 52030102 (\$21,000) (\$21,400) (\$215,000) Transfer to FM CROUNDS MAINTENANCE - BPI 52030103 (\$21,401) (\$21,401) (\$21,401) Transfer to FM GROUNDS MAINTENANCE - BPI 52030105 (\$186,888) (\$192,091) Transfer to FM BUILDING MAINTENANCE - BPI 52030105 (\$186,888) (\$192,091) Transfer to FM CROUNDS MAINTENANCE - BPI 52030106 (\$277,405) (\$277,405) Transfer to FM CROUNDS MAINTENANCE - BPI 52030105 (\$186,888) (\$192,091) Transfer to FM CROUNDS MAINTENANCE - BPI 52030106 (\$27,406) (\$277,406) (\$277,406) Transfer to FM CROUNDS MAINTENANCE - BPI 52030106 (\$21,401) (\$21,805,000) (\$215,000) Transfer to FM CROUNDS MAINTENANCE - BPI 52030106 (\$20,000)				
Transfer to FM CUSTODIAL SVC - CBH 52030004 (\$86,200) (\$87,000) Transfer to FACILITIES MANAGEMENT 52030005 (\$35,000) (\$35,000) Transfer to FM SUPPORT SVCS 52030006 (\$75,000) (\$75,000) Transfer to FM SUPPORT SVCS 52030007 (\$698,175) (\$640,796) Transfer to FM BLDG MAINT 52030008 (\$1,549,475) (\$1,559,403) Transfer to FM BLDG MAINT 52030008 (\$1,3000) (\$13,000) Transfer to FM KEY ACCESS 52030010 (\$104,259) (\$105,000) Transfer to FM CUSTODIAL SVC 52030011 (\$2,204,335) (\$2,205,000) Transfer to FM GROUNDS MAINTENANCE - CBH 52030012 (\$15,000) (\$15,000) Transfer to FM GROUNDS MAINT 52030012 (\$15,000) (\$164,000) Transfer to FM GROUNDS MAINT 52030014 (\$606,000) (\$640,000) Transfer to FM GROUNDS MAINT 52030015 (\$3,000) (\$44,000) Transfer to FM GROUNDS MAINT 52030016 (\$523,307) (\$530,000) Transfer to FM SB BLDG MAINTENANCE - EVENING 52030016 (\$523,307) (\$530,000) Transfer to FM SB BULD MOINTENANCE - SUBJECT 52030016 (\$523,307) (\$530,000) Transfer to FM SB BULD MOINTENANCE - SUBJECT 52030018 (\$20,000) (\$22,000) Transfer to FM SB BULD MOINTENANCE - SUBJECT 52030018 (\$20,000) (\$20,000) Transfer to FM SB BULD MOINTENANCE - SUBJECT 52030018 (\$20,000) (\$20,000) Transfer to FM SB BULLDING OPERATIONS 52030020 (\$500,000) (\$20,000) Transfer to FM NEW BULLDING OPERATIONS 52030021 (\$500,000) (\$20,000) Transfer to FM CHASE UTILITY - CALLIER 5203010 (\$215,000) (\$215,000) Transfer to FM GROUNDS MAINTENANCE - BPI 52030103 (\$21,481) (\$21,481) Transfer to FM GROUNDS MAINTENANCE - BPI 52030103 (\$215,000) (\$215,000) (\$215,000) Transfer to FM SER BULLDING OPERATIONS 5203010 (\$300,000) (\$217,405) (\$217,405) Transfer to FM SER BULLDING OPERATIONS 5203010 (\$300,000) (\$215,000) (\$215,000) Transfer to FM SER BULLDING OPERATIONS 52030103 (\$21,481) (\$21,481) Transfer to FM SER BULLDING OPERATIONS 52030103 (\$21,481) (\$21,481) Transfer to FM SER BULLDING OPERATIONS 52030103 (\$21,491) (\$217,405) (\$217,405) Transfer to FM SER BULLDING OPERATIONS 52030103 (\$300,000) (\$300,000) (\$300,000) (\$300,000) (\$300,000) (\$300,000) (\$300,000) (\$300,000) (\$300,000) (\$30				
Transfer to FACILITIES MANAGEMENT 52030005 (\$35,000) (\$35,000) Transfer to FM SUPPORT SVCS 52030006 (\$75,000) (\$75,000) Transfer to FM SURINERING 52030007 (\$698,175) (\$640,796) Transfer to FM BLDG MAINT 52030008 (\$1,549,475) (\$1,559,403) Transfer to FM GROUNDS MAINTENANCE - CA 52030009 (\$13,000) (\$13,000) Transfer to FM CUSTODIAL SVC 52030010 (\$10,4559) (\$105,000) Transfer to FM GROUNDS MAINTENANCE - CBH 52030012 (\$15,000) (\$22,000,000) Transfer to FM GROUNDS MAINTENANCE - CBH 52030012 (\$15,000) (\$640,000) Transfer to FM GROUNDS MAINTENANCE - CBH 52030012 (\$15,000) (\$640,000) Transfer to FM GROUNDS MAINTENANCE - CBH 52030014 (\$660,000) (\$640,000) Transfer to FM GRAAGE 52030015 (\$33,000) (\$4,000) Transfer to FM BLDG MAINTENANCE - EVENING 52030016 (\$523,307) (\$530,000) Transfer to FM BLDG MAINTENANCE - EVENING 52030017 (\$184,000) (\$192,822) Transfer to FM BLDG MAINTENANCE - EVENING 52030017 (\$184,000) (\$22,000) Transfer to FM BLDG MAINTENANCE - EVENING 52030010 (\$20,000) (\$20,000) Transfer to FM MEW BUILDING OPERATIONS 52030020 (\$500,000) (\$500,000) Transfer to FM NEW BUILDING OPERATIONS 52030021 (\$90,738) (\$90,738) Transfer to PURCHASE UTILITES 5203010 (\$11,870,341) (\$11,870,341) Transfer to PURCHASE UTILITES 5203010 (\$215,000) (\$215,000) Transfer to FM GROUNDS MAINTENANCE - BPI 52030103 (\$21,481) (\$21,481) Transfer to FM GROUNDS MAINTENANCE - BPI 52030103 (\$21,481) (\$21,481) Transfer to FM GROUNDS MAINTENANCE - BPI 52030103 (\$21,481) (\$21,481) Transfer to FM GROUNDS MAINTENANCE - BPI 52030103 (\$21,481) (\$21,481) Transfer to FM GROUNDS MAINTENANCE - BPI 52030103 (\$21,481) (\$21,481) Transfer to FM GROUNDS MAINTENANCE - BPI 52030103 (\$21,481) (\$21,481) Transfer to FM EULDING MAINTENANCE - BPI 52030103 (\$21,481) (\$21,481) Transfer to FM EULDING MAINTENANCE - BPI 52030103 (\$21,480) (\$27,405) Transfer to FM PURCHASED UTILITES - BPI 52030103 (\$21,480) (\$21,480) (\$21,480) Transfer to FM PURCHASED UTILITES - BPI 52030103 (\$21,480) (\$21,480) (\$21,480) Transfer to FM PURCHASED UTILITES - BPI 52030103 (\$21,480) (\$21,480) (
Transfer to FM SUPPORT SVCS 52030006 (\$75,000) (\$75,000) Transfer to FM ENGINEERING 52030007 (\$698,175) (\$640,796) Transfer to FM ELDG MAINT 52030008 (\$1,549,475) (\$1,559,403) Transfer to FM ENGOUNDS MAINTENANCE - CA 52030009 (\$13,000) (\$13,000) Transfer to FM KEY ACCESS 52030010 (\$104,259) (\$105,000) Transfer to FM CUSTODIAL SVC 52030011 (\$2,204,335) (\$2,205,000) Transfer to FM GROUNDS MAINTENANCE - CBH 52030012 (\$15,000) (\$15,000) Transfer to FM GROUNDS MAINTENANCE - CBH 52030012 (\$15,000) (\$640,000) Transfer to FM GROUNDS MAINT 52030014 (\$606,000) (\$640,000) Transfer to FM GROUNDS MAINT 52030015 (\$3,000) (\$4,000) Transfer to FM GROUNDS MAINT 52030016 (\$523,000) (\$4,000) Transfer to FM ENS 52030016 (\$53,000) (\$4,000) Transfer to FM ENS 52030016 (\$523,000) (\$192,822) Transfer to FM ENERGY - SUSTAINABILITY 52030018 (\$20,000) (\$22,000) Transfer to FM ENERGY - SUSTAINABILITY 52030018 (\$20,000) (\$20,000) Transfer to FM ENERGY - SUSTAINABILITY 52030018 (\$20,000) (\$500,000) Transfer to FM ENERGY - SUSTAINABILITY 52030018 (\$20,000) (\$500,000) Transfer to FM ENERGY - SUSTAINABILITY 52030010 (\$11,870,341) (\$11,870,341) Transfer to FM CUSTODIAL SERVICES - BPI 52030101 (\$270,000) (\$270,000) Transfer to FM GROUNDS MAINTENANCE - BPI 52030103 (\$21,481) (\$21,481) Transfer to FM GROUNDS MAINTENANCE - BPI 52030104 (\$277,405) (\$277,405) Transfer to FM ENCHASED UTILITIES - BPI 52030105 (\$215,000) (\$215,000) Transfer to FM ENCHASED UTILITIES - BPI 52030105 (\$277,406) (\$277,406) Transfer to FM SERE BUILDING OPERATIONS 52030107 (\$800,000) (\$802,192) Transfer to FM NEERE BUILDING OPERATIONS 52030107 (\$800,000) (\$802,192) Transfer to FM NEERE BUILDING OPERATIONS 52030107 (\$800,000) (\$802,192) Transfer to FM NEERE BUILDING OPERATIONS 52030107 (\$800,000) (\$802,192) Transfer to FM SERE BUILDING OPERATIONS 52030107 (\$800,000) (\$802,192) Transfer to FM CUSTODIAL SERVICES - BPI 52030105 (\$800,000) (\$802,192) Transfer to FM SERVICES ASSIST PROGRAM 55030000 (\$816,688) (\$192,000) Transfer to FM SERVICES ASSIST PROGRAM 55030000 (\$816,688) (\$19				
Transfer to FM ENGINEERING 52030007 (\$698,175) (\$640,796) Transfer to FM BLDG MAINT 52030008 (\$1,549,475) (\$1,559,403) Transfer to FM GROUNDS MAINTENANCE - CA 52030009 (\$13,000) (\$13,000) Transfer to FM KEY ACCESS 52030010 (\$104,259) (\$105,000) Transfer to FM CUSTODIAL SVC 52030011 (\$2,204,335) (\$2,205,000) Transfer to FM GROUNDS MAINTENANCE - CBH 52030012 (\$15,000) (\$15,000) Transfer to FM GROUNDS MAINTENANCE - CBH 52030012 (\$15,000) (\$640,000) Transfer to FM GROUNDS MAINTENANCE - CBH 52030014 (\$606,000) (\$640,000) Transfer to FM GROUNDS MAINT 52030015 (\$3,000) (\$4,000) Transfer to FM GRAGE 52030015 (\$3,000) (\$4,000) Transfer to FM BLDG MAINTENANCE - EVENING 52030017 (\$184,000) (\$520,000) Transfer to FM BLDG MAINTENANCE - EVENING 52030017 (\$184,000) (\$22,000) Transfer to FM BLDG MAINTENANCE - EVENING 52030018 (\$20,000) (\$20,000) Transfer to FM BSB BUILDING OPERATIONS 52030020 (\$500,000) (\$500,000) Transfer to FM NEW BUILDING OPERATIONS 52030020 (\$500,000) (\$500,000) Transfer to PURCHASE UTILITY - CALLIER 52030101 (\$270,000) (\$270,000) Transfer to PURCHASE UTILITY - CBH 52030102 (\$215,000) (\$215,000) Transfer to FM GROUNDS MAINTENANCE - BPI 52030103 (\$21,481) (\$21,481) Transfer to FM PURCHASE UTILITIES - BPI 52030103 (\$21,481) (\$21,481) Transfer to FM PURCHASE UTILITIES - BPI 52030103 (\$21,481) (\$21,481) Transfer to FM PURCHASE UTILITIES - BPI 52030103 (\$21,481) (\$21,481) Transfer to FM PURCHASE UTILITIES - BPI 52030105 (\$166,888) (\$192,091) Transfer to FM NERL BUILDING OPERATIONS 52030107 (\$800,000) (\$602,77,405) Transfer to FM NERL BUILDING OPERATIONS 52030107 (\$800,000) (\$602,790) Transfer to FM NERL BUILDING OPERATIONS 52030107 (\$800,000) (\$602,790) Transfer to FM SERL BUILDING OPERATIONS 52030107 (\$800,000) (\$602,790) Transfer to FM SERL BUILDING OPERATIONS 52030107 (\$800,000) (\$602,790) Transfer to EMP REQ - DEAF INTER 55030001 (\$41,865) (\$43,715) Transfer to EMP REQ - DEAF INTER 55030002 (\$19,003) (\$19,003) (\$19,003) Transfer to EMP REQ - DEAF INTER 55030007 (\$45,900)				
Transfer to FM BLDG MAINT Transfer to FM GROUNDS MAINTENANCE - CA 52030009 (\$13,000) (\$13,000) Transfer to FM GROUNDS MAINTENANCE - CA 52030010 (\$104,259) (\$105,000) Transfer to FM KEY ACCESS 52030011 (\$2,204,335) (\$2,205,000) Transfer to FM CUSTODIAL SVC 52030011 (\$2,204,335) (\$2,205,000) Transfer to FM GROUNDS MAINITENANCE - CBH 52030012 (\$15,000) (\$15,000) Transfer to FM GROUNDS MAINT 52030014 (\$606,000) (\$640,000) Transfer to FM GRAGE 52030015 (\$3,000) (\$4,000) Transfer to FM MEMS 52030016 (\$523,307) (\$530,000) Transfer to FM BLDG MAINTENANCE - EVENING 52030017 (\$184,000) (\$192,822) Transfer to FM BLDG MAINTENANCE - SVENING 52030017 (\$184,000) (\$22,000) Transfer to FM BSB BUILDING OPERATIONS 52030020 (\$500,000) (\$500,000) Transfer to FM NEW BUILDING OPERATIONS 52030020 (\$500,000) (\$500,000) Transfer to PURCHASE UTILITIES 52030100 (\$11,870,341) (\$11,870,341) Transfer to PURCHASE UTILITIES 52030101 (\$270,000) (\$270,000) Transfer to PURCHASE UTILITIES 52030102 (\$215,000) (\$215,000) Transfer to FM GROUNDS MAINTENANCE - BPI 52030103 (\$21,481) (\$21,481) Transfer to FM GROUNDS MAINTENANCE - BPI 52030105 (\$186,888) (\$192,091) Transfer to FM CUSTODIAL SERVICES - BPI 52030107 (\$800,000) (\$802,192) Transfer to FM CUSTODIAL SERVICES - BPI 52030107 (\$800,000) (\$35,000) Transfer to FM SERL BUILDING OPERATIONS 52030017 (\$800,000) (\$802,192) Transfer to FM CUSTODIAL SERVICES - BPI 52030105 (\$186,888) (\$192,091) Transfer to FM CUSTODIAL SERVICES - BPI 52030105 (\$186,888) (\$192,091) Transfer to FM CUSTODIAL SERVICES - BPI 52030107 (\$800,000) (\$802,192) Transfer to FM CUSTODIAL SERVICES - BPI 52030107 (\$800,000) (\$35,000) Transfer to FM CUSTODIAL SERVICES - BPI 52030107 (\$800,000) (\$35,000) Transfer to FM CUSTODIAL SERVICES - BPI 52030107 (\$800,000) (\$35,000) Transfer to FM CUSTODIAL SERVICES - BPI 52030107 (\$800,000) (\$44,900) Transfer to FM CUSTODIAL SERVICES - BPI 52030107 (\$800,000) (\$45,900) Transfer to FM CUSTODIAL SERVICES - BPI 52030002 (\$19,903) (\$19,903)				
Transfer to FM GROUNDS MAINTENANCE - CA 52030009 (\$13,000) (\$13,000) (\$13,000) Transfer to FM KEY ACCESS 52030010 (\$104,259) (\$105,000) Transfer to FM CUSTODIAL SVC 52030011 (\$2,204,335) (\$2,205,000) Transfer to FM GROUNDS MAINTTENANCE - CBH 52030012 (\$15,000) (\$15,000) Transfer to FM GROUNDS MAINTTENANCE - CBH 52030014 (\$606,000) (\$640,000) Transfer to FM GROUNDS MAINT 52030015 (\$3,000) (\$4,000) Transfer to FM GROUNDS MAINT 52030015 (\$3,000) (\$4,000) Transfer to FM EMS 52030016 (\$523,307) (\$530,000) Transfer to FM EMS 52030016 (\$523,307) (\$530,000) Transfer to FM EMS 52030016 (\$523,307) (\$530,000) Transfer to FM EMERGY - SUSTAINABILITY 52030018 (\$20,000) (\$590,738) Transfer to FM SB BUILDING OPERATIONS 52030020 (\$500,000) (\$500,000) Transfer to FM NEW BUILDING OPERATIONS 52030020 (\$500,000) (\$590,738) Transfer to PURCHASE UTILITY - CALLIER 52030100 (\$11,870,341) (\$11,870,341) Transfer to PURCHASE UTILITY - CBH 52030102 (\$215,000) (\$215,000) Transfer to FM GROUNDS MAINTENANCE - BPI 52030104 (\$277,405) (\$21,481) (\$21,481) Transfer to FM GROUNDS MAINTENANCE - BPI 52030104 (\$277,405) (\$277,405) Transfer to FM CUSTODIAL SERVICES - BPI 52030106 (\$77,406) (\$77,406) Transfer to FM CUSTODIAL SERVICES - BPI 52030106 (\$77,406) (\$77,406) Transfer to FM CUSTODIAL SERVICES - BPI 52030107 (\$800,000) (\$35,000) Transfer to EMP REQ - DEAF INTER 55030002 (\$19,003) (\$41,865) (\$43,715) Transfer to EMP REQ - DEAF INTER 55030002 (\$19,003) (\$45,900) (\$45,900) Transfer to EMP REQ - DEAF INTER 55030007 (\$0,000) (\$150,000) Transfer to FM IUCIE - DESIGNATED 56030007 (\$150,000) (\$150,000)				
Transfer to FM KEY ACCESS 52030010 (\$104,259) (\$105,000) Transfer to FM COUSTODIAL SVC 52030011 (\$2,204,335) (\$2,205,000) Transfer to FM GROUNDS MAINITENANCE - CBH 52030012 (\$15,000) (\$15,000) Transfer to FM GROUNDS MAINITENANCE - CBH 52030014 (\$606,000) (\$640,000) Transfer to FM GRAAGE 52030015 (\$3,000) (\$4,000) Transfer to FM EMS 52030016 (\$523,307) (\$530,000) Transfer to FM BLDG MAINTENANCE - EVENING 52030017 (\$184,000) (\$192,822) Transfer to FM BLDG MAINTENANCE - EVENING 52030017 (\$184,000) (\$220,000) Transfer to FM SBB BUILDING OPERATIONS 52030018 (\$20,000) (\$500,000) Transfer to FM NEW BUILDING OPERATIONS 52030020 (\$500,000) (\$500,000) Transfer to FM CURCHASE UTILITIES 52030100 (\$11,870,341) (\$11,870,341) Transfer to PURCHASE UTILITY - CALLIER 52030101 (\$270,000) (\$221,000) Transfer to FM GROUNDS MAINTENANCE - BPI 52030103 (\$21,481) (\$21,481) Transfer to FM GROUNDS MAINTENANCE - BPI 52030104 (\$277,405) (\$277,405) Transfer to FM CUSTODIAL SERVICES - BPI 52030107 (\$800,000) (\$800,000) (\$700,000) Transfer to FM CUSTODIAL SERVICES - BPI 52030107 (\$800,000) (\$277,406) Transfer to FM SERVILLING OPERATIONS 52030107 (\$800,000) (\$277,406) Transfer to FM SERVILLING OPERATIONS 52030107 (\$800,000) (\$277,406) Transfer to FM CUSTODIAL SERVICES - BPI 52030107 (\$800,000) (\$35,000) Transfer to FM SERVILLING OPERATIONS 52030107 (\$800,000) (\$35,000) Transfer to FM SERVILLING OPERATIONS 52030107 (\$800,000) (\$35,000) Transfer to FM CUSTODIAL SERVICES - BPI 52030107 (\$800,000) (\$35,000) Transfer to FM CUSTODIAL SERVICES - BPI 52030107 (\$800,000) (\$35,000) Transfer to FM CUSTODIAL SERVICES - BPI 52030107 (\$800,000) (\$35,000) Transfer to FM CUSTODIAL SERVICES - BPI 5203000 (\$35,000) (\$35,000) (\$35,000) Transfer to FM CUSTODIAL SERVICES - BPI 5203000 (\$35,000) (\$35,000) (\$35,000) Transfer to FM CUSTODIAL SERVICES - BPI 5203000 (\$35,000) (\$35,000) (\$35,000) Transfer to FM CUSTODIAL SERVICES - BPI 5203000 (\$35,000) (\$35,000) (\$35,000)				
Transfer to FM CUSTODIAL SVC 52030011 (\$2,204,335) (\$2,205,000) Transfer to FM GROUNDS MAINTENANCE - CBH 52030012 (\$15,000) (\$15,000) Transfer to FM GROUNDS MAINT 52030014 (\$606,000) (\$640,000) Transfer to FM GRARGE 52030015 (\$3,000) (\$44,000) Transfer to FM GRARGE 52030015 (\$3,000) (\$4,000) Transfer to FM EMS 52030016 (\$523,307) (\$530,000) Transfer to FM EMS 52030016 (\$523,307) (\$530,000) Transfer to FM BLDG MAINTENANCE - EVENING 52030017 (\$184,000) (\$220,000) Transfer to FM ENERGY - SUSTAINABILITY 52030018 (\$20,000) (\$200,000) Transfer to FM SSB BUILDING OPERATIONS 52030020 (\$500,000) (\$500,000) Transfer to FM NEW BUILDING OPERATIONS 52030021 (\$90,738) (\$90,738) Transfer to PURCHASE UTILITIES 5203010 (\$11,870,341) (\$11,870,341) Transfer to PURCHASE UTILITY - CBLLIER 52030101 (\$270,000) (\$225,000) Transfer to FM GROUNDS MAINTENANCE - BPI 52030103 (\$21,481) (\$21,481) Transfer to FM GROUNDS MAINTENANCE - BPI 52030104 (\$277,405) (\$277,405) Transfer to FM CUSTODIAL SERVICES - BPI 52030105 (\$186,888) (\$192,091) Transfer to FM CUSTODIAL SERVICES - BPI 52030107 (\$800,000) (\$802,192) Transfer to EMPLOYEE ASSIST PROGRAM 55030001 (\$31,000) (\$35,000) (\$35,000) Transfer to EMPLOYEE ASSIST PROGRAM 55030001 (\$41,865) (\$43,715) Transfer to EMPLOYEE ASSIST PROGRAM 55030002 (\$19,003) (\$41,865) (\$43,715) Transfer to EMPLOYEE ASSIST PROGRAM 55030002 (\$19,003) (\$45,900) Transfer to EMPLOYEE ASSIST PROGRAM 55030006 (\$45,900) (\$45,900)				
Transfer to FM GROUNDS MAINITENANCE - CBH 52030012 (\$15,000) (\$15,000) Transfer to FM GROUNDS MAINT 52030014 (\$606,000) (\$640,000) Transfer to FM GARAGE 52030015 (\$3,000) (\$4,000) Transfer to FM GARAGE 52030015 (\$3,000) (\$4,000) Transfer to FM BLDG MAINTENANCE - EVENING 52030017 (\$184,000) (\$192,822) Transfer to FM BLDG MAINTENANCE - EVENING 52030017 (\$184,000) (\$192,822) Transfer to FM BSB BUILDING OPERATIONS 52030018 (\$20,000) (\$20,000) Transfer to FM NEW BUILDING OPERATIONS 52030021 (\$90,738) (\$90,738) Transfer to FM NEW BUILDING OPERATIONS 52030021 (\$90,738) (\$90,738) Transfer to PURCHASE UTILITIES 52030101 (\$11,870,341) (\$11,870,341) Transfer to PURCHASE UTILITY - CALLIER 52030101 (\$270,000) (\$2270,000) Transfer to PURCHASE UTILITY - CBH 52030102 (\$215,000) (\$215,000) Transfer to FM GROUNDS MAINTENANCE - BPI 52030103 (\$21,481) (\$21,481) Transfer to FM PURCHASED UTILITIES - BPI 52030104 (\$277,405) (\$277,405) Transfer to FM GUSTODIAL SERVICES - BPI 52030106 (\$777,406) (\$777,406) Transfer to FM CUSTODIAL SERVICES - BPI 52030106 (\$777,406) (\$777,406) Transfer to EMPLOYEE ASSIST PROGRAM 55030000 (\$35,000) (\$35,000) Transfer to EMPLOYEE ASSIST PROGRAM 55030000 (\$41,865) (\$43,715) Transfer to EMP REQ - DEAF INTER 55030002 (\$19,003) (\$19,003) Transfer to EMP REQ - DEAF INTER 55030006 (\$45,900) (\$45,900) Transfer to EMP REQ - DEAF INTER 55030006 (\$45,900) (\$45,900) Transfer to EMP REQ - DEAF INTER 55030007 (\$0,000) (\$15,000) Transfer to EMP REQ - DEAF INTER 55030007 (\$0,000) (\$15,000) Transfer to EMP REQ - DEAF INTER 55030007 (\$0,000) (\$15,000) Transfer to EMP REQ - DEAF INTER 55030007 (\$19,003) (\$19,003)				
Transfer to FM GROUNDS MAINT 52030014 (\$606,000) (\$640,000) Transfer to FM GRARGE 52030015 (\$3,000) (\$4,000) Transfer to FM EMS 52030016 (\$523,307) (\$530,000) Transfer to FM EMS 52030016 (\$523,307) (\$530,000) Transfer to FM BLDG MAINTENANCE - EVENING 52030017 (\$184,000) (\$192,822) Transfer to FM BLDG MAINTENANCE - EVENING 52030018 (\$20,000) (\$22,000) Transfer to FM BSB BUILDING OPERATIONS 52030020 (\$500,000) (\$500,000) Transfer to FM MEW BUILDING OPERATIONS 52030021 (\$90,738) (\$90,738) (\$90,738) Transfer to PURCHASE UTILITIES 52030100 (\$11,870,341) (\$11,870,341) Transfer to PURCHASE UTILITY - CALLIER 52030101 (\$270,000) (\$270,000) Transfer to PURCHASE UTILITY - CBH 52030102 (\$215,000) (\$215,000) Transfer to FM GROUNDS MAINTENANCE - BPI 52030103 (\$21,481) (\$21,481) Transfer to FM PURCHASED UTILITIES - BPI 52030104 (\$277,405) (\$277,405) Transfer to FM BUILDING MAINTENANCE - BPI 52030105 (\$186,888) (\$192,091) Transfer to FM CUSTODIAL SERVICES - BPI 52030106 (\$77,406) (\$77,406) Transfer to FM NSERL BUILDING OPERATIONS 52030107 (\$800,000) (\$802,192) Transfer to EMPLOYEE ASSIST PROGRAM 55030000 (\$35,000) (\$35,000) Transfer to EMP REQ - DEAF INTER 55030002 (\$19,003) (\$41,865) (\$43,715) Transfer to EMP REQ - DEAF INTER 55030002 (\$19,003) (\$45,900) Transfer to EMP REQ - DEAF INTER 55030006 (\$45,900) (\$45,900) Transfer to HR - LOCAL SALARIES 55030007 \$0 (\$150,020)				
Transfer to FM GARAGE 52030015 (\$3,000) (\$4,000) Transfer to FM EMS 52030016 (\$523,307) (\$530,000) Transfer to FM EMS 52030017 (\$184,000) (\$192,822) Transfer to FM BLDG MAINTENANCE - EVENING 52030017 (\$184,000) (\$192,822) Transfer to FM BLDG MAINTENANCE - EVENING 52030018 (\$20,000) (\$22,000) Transfer to FM BSB BUILDING OPERATIONS 52030020 (\$500,000) (\$500,000) Transfer to FM NEW BUILDING OPERATIONS 52030021 (\$90,738) (\$90,738) Transfer to PURCHASE UTILITIES 52030100 (\$11,870,341) (\$11,870,341) Transfer to PURCHASE UTILITY - CALLIER 52030101 (\$270,000) (\$270,000) Transfer to PURCHAS UTILITY - CBH 52030102 (\$215,000) (\$215,000) Transfer to FM GARAGE UTILITIES - BPI 52030103 (\$21,481) (\$21,481) Transfer to FM PURCHASED UTILITES - BPI 52030104 (\$277,405) (\$277,405) Transfer to FM BUILDING MAINTENANCE - BPI 52030105 (\$186,888) (\$192,091) Transfer to FM CUSTODIAL SERVICES - BPI 52030105 (\$186,888) (\$192,091) Transfer to FM NSERL BUILDING OPERATIONS 52030107 (\$800,000) (\$802,192) Transfer to EMPLOYEE ASSIST PROGRAM 55030000 (\$35,000) (\$35,000) Transfer to EMP REQ - DEAF INTER 55030002 (\$19,003) (\$19,003) Transfer to EMP REQ - DEAF INTER 55030006 (\$45,900) (\$45,900) Transfer to EMP REQ - DEAF INTER 55030006 (\$45,900) (\$45,900) Transfer to HR - LOCAL SALARIES 55030007 \$0 (\$150,020) Transfer to HR - LOCAL SALARIES 55030007 \$0 (\$150,020)				
Transfer to FM EMS 52030016 (\$523,307) (\$530,000) Transfer to FM BLDG MAINTENANCE - EVENING 52030017 (\$184,000) (\$192,822) Transfer to FM BLDG MAINTENANCE - EVENING 52030018 (\$20,000) (\$22,000) Transfer to FM ENERGY - SUSTAINABILITY 52030018 (\$20,000) (\$22,000) Transfer to FM BSB BUILDING OPERATIONS 52030020 (\$500,000) (\$500,000) Transfer to FM NEW BUILDING OPERATIONS 52030021 (\$90,738) (\$90,738) Transfer to PURCHASE UTILITIES 52030100 (\$11,870,341) (\$11,870,341) Transfer to PURCHASE UTILITY - CALLIER 52030101 (\$270,000) (\$270,000) Transfer to FM GROUNDS MAINTENANCE - BPI 52030103 (\$21,481) (\$21,481) Transfer to FM GROUNDS MAINTENANCE - BPI 52030104 (\$277,405) (\$277,405) Transfer to FM BUILDING MAINTENANCE - BPI 52030105 (\$186,888) (\$192,091) Transfer to FM CUSTODIAL SERVICES - BPI 52030106 (\$77,406) (\$77,406) Transfer to FM NSERL BUILDING OPERATIONS 52030107 (\$800,000) (\$802,192) Transfer to EMPLOYEE ASSIST PROGRAM 55030000 (\$35,000) (\$35,000) Transfer to EMPLOYEE ASSIST PROGRAM 55030001 (\$41,865) (\$43,715) Transfer to EMP REQ - DEAF INTER 55030002 (\$19,003) (\$45,900) Transfer to EMP REQ - DEAF INTER 55030006 (\$45,900) (\$45,900) Transfer to HR - LOCAL SALARIES 55030007 \$0 (\$150,020) Transfer to HR - LOCAL SALARIES 55030007 (\$158,209) (\$1,330,850)				
Transfer to FM BLDG MAINTENANCE - EVENING 52030017 (\$184,000) (\$192,822) Transfer to FM ENERGY - SUSTAINABILITY 52030018 (\$20,000) (\$22,000) Transfer to FM BSB BUILDING OPERATIONS 52030020 (\$500,000) (\$500,000) Transfer to FM NEW BUILDING OPERATIONS 52030021 (\$99,738) (\$90,738) Transfer to PURCHASE UTILITIES 52030100 (\$11,870,341) (\$11,870,341) Transfer to PURCHASE UTILITY - CALLIER 52030101 (\$270,000) (\$270,000) Transfer to PURCHASE UTILITY - CBH 52030102 (\$215,000) (\$215,000) Transfer to FM GROUNDS MAINTENANCE - BPI 52030103 (\$21,481) (\$21,481) Transfer to FM PURCHASED UTILITIES - BPI 52030104 (\$277,405) (\$277,405) Transfer to FM BUILDING MAINTENANCE - BPI 52030105 (\$186,888) (\$192,091) Transfer to FM CUSTODIAL SERVICES - BPI 52030106 (\$77,406) (\$77,406) Transfer to FM NSERL BUILDING OPERATIONS 52030107 (\$800,000) (\$802,192) Transfer to EMPLOYEE ASSIST PROGRAM 55030000 (\$35,000) (\$35,000) Transfer to EMP REQ - DEAF INTER 55030002 (\$19,003) (\$19,003) Transfer to EMP REQ - DEAF INTER 55030002 (\$19,003) (\$19,003) Transfer to EMP REQ - DEAF INTER 55030006 (\$45,900) (\$45,900) Transfer to HR - LOCAL SALARIES 55030007 (\$150,020) Transfer to FOLICE - DESIGNATED 56030001 (\$158,209) (\$153,000)				
Transfer to FM ENERGY - SUSTAINABILITY 52030018 (\$20,000) (\$22,000) Transfer to FM BSB BUILDING OPERATIONS 52030020 (\$500,000) (\$500,000) Transfer to FM NEW BUILDING OPERATIONS 52030021 (\$90,738) (\$90,738) Transfer to PURCHASE UTILITIES 52030100 (\$11,870,341) (\$11,870,341) Transfer to PURCHASE UTILITY - CALLIER 52030101 (\$270,000) (\$270,000) Transfer to PURCHAS UTILITY - CBH 52030102 (\$215,000) (\$215,000) Transfer to FM GROUNDS MAINTENANCE - BPI 52030103 (\$21,481) (\$27,481) Transfer to FM PURCHASED UTILITIES - BPI 52030104 (\$277,405) (\$277,405) Transfer to FM BUILDING MAINTENANCE - BPI 52030105 (\$186,888) (\$192,091) Transfer to FM CUSTODIAL SERVICES - BPI 52030106 (\$77,406) (\$77,406) Transfer to FM NSERL BUILDING OPERATIONS 52030107 (\$800,000) (\$802,192) Transfer to EMPLOYEE ASSIST PROGRAM 55030000 (\$35,000) (\$35,000) Transfer to EMPLOYEE ASSIST PROGRAM 55030001 (\$41,865) (\$43,715) Transfer to EMPLOYEE ASSIST PROGRAM 55030002 (\$19,003) (\$19,003) Transfer to EMPLOYEE ASSIST PROGRAM 55030000 (\$35,000) (\$45,900) Transfer to EMPLOYEE ASSIST PROGRAM 55030000 (\$35,000) (\$45,900) Transfer to EMPLOYEE ASSIST PROGRAM 55030000 (\$41,865) (\$43,715) Transfer to EMPLOYEE ASSIST PROGRAM 55030000 (\$35,000) (\$45,900) Transfer to EMPLOYEE ASSIST PROGRAM 55030000 (\$35,000) (\$45,900) Transfer to EMPLOYEE ASSIST PROGRAM 55030000 (\$45,900) (\$45,900) Transfer to EMPLOYEE ASSIST PROGRAM 55030000 (\$45,900) (\$45,900)				
Transfer to FM BSB BUILDING OPERATIONS 52030020 (\$500,000) (\$500,000) Transfer to FM NEW BUILDING OPERATIONS 52030021 (\$90,738) (\$90,738) Transfer to PURCHASE UTILITIES 52030100 (\$11,870,341) (\$11,870,341) Transfer to PURCHASE UTILITY - CALLIER 52030101 (\$270,000) (\$270,000) Transfer to PURCHASE UTILITY - CBH 52030102 (\$215,000) (\$215,000) Transfer to FM GROUNDS MAINTENANCE - BPI 52030103 (\$21,481) (\$21,481) Transfer to FM PURCHASED UTILITIES - BPI 52030104 (\$277,405) (\$277,405) Transfer to FM BUILDING MAINTENANCE - BPI 52030105 (\$186,888) (\$192,091) Transfer to FM CUSTODIAL SERVICES - BPI 52030106 (\$77,406) (\$77,406) Transfer to FM NSERL BUILDING OPERATIONS 52030107 (\$800,000) (\$802,192) Transfer to EMPLOYEE ASSIST PROGRAM 5503000 (\$35,000) (\$35,000) Transfer to EMPLOYEE ASSIST PROGRAM 55030001 (\$41,865) (\$43,715) Transfer to EMPLOYEE ASSIST PROGRAM 55030002 (\$19,003) (\$19,003) Transfer to EMPLOYEE ASSIST PROGRAM 55030002 (\$19,003) (\$19,003) Transfer to EMPLOYEE ASSIST PROGRAM 55030002 (\$19,003) (\$19,003) Transfer to EMPLOYEE ASSIST PROGRAM 55030006 (\$45,900) (\$45,900) Transfer to EMPLOYEE ASSIST PROGRAM 55030002 (\$19,003) (\$19,003) Transfer to EMPLOYEE ASSIST PROGRAM 55030006 (\$45,900) (\$45,900) Transfer to EMPLOYEE ASSIST PROGRAM 55030006 (\$45,900) (\$45,900)				
Transfer to FM NEW BUILDING OPERATIONS 52030021 (\$90,738) (\$90,738) Transfer to PURCHASE UTILITIES 52030100 (\$11,870,341) (\$11,870,341) Transfer to PURCHASE UTILITY - CALLIER 52030101 (\$270,000) (\$270,000) Transfer to PURCHASE UTILITY - CBH 52030102 (\$215,000) (\$215,000) Transfer to FM GROUNDS MAINTENANCE - BPI 52030103 (\$21,481) (\$21,481) Transfer to FM PURCHASED UTILITIES - BPI 52030104 (\$277,405) (\$277,405) Transfer to FM BUILDING MAINTENANCE - BPI 52030105 (\$186,888) (\$192,091) Transfer to FM CUSTODIAL SERVICES - BPI 52030106 (\$77,406) (\$77,406) Transfer to FM NSERL BUILDING OPERATIONS 52030107 (\$800,000) (\$802,192) Transfer to EMPLOYEE ASSIST PROGRAM 55030001 (\$35,000) (\$35,000) Transfer to EMPLOYEE ASSIST PROGRAM 55030001 (\$41,865) (\$43,715) Transfer to EMP REQ - DEAF INTER 55030002 (\$19,003) (\$19,003) Transfer to EQUIFAX ACA 55030006 (\$45,900) (\$45,900) Transfer to HR - LOCAL SALARIES 55030007 \$0 (\$150,020) Transfer to FOLICE - DESIGNATED 56030001 (\$158,209) (\$1,330,850)				
Transfer to PURCHASE UTILITIES 52030100 (\$11,870,341) (\$11,870,341) Transfer to PURCHASE UTILITY - CALLIER 52030101 (\$270,000) (\$270,000) Transfer to PURCHAS UTILITY - CBH 52030102 (\$215,000) (\$215,000) Transfer to FM GROUNDS MAINTENANCE - BPI 52030103 (\$21,481) (\$21,481) Transfer to FM PURCHASED UTILITIES - BPI 52030104 (\$277,405) (\$277,405) Transfer to FM BUILDING MAINTENANCE - BPI 52030105 (\$186,888) (\$192,091) Transfer to FM CUSTODIAL SERVICES - BPI 52030106 (\$77,406) (\$77,406) Transfer to FM CUSTODIAL SERVICES - BPI 52030107 (\$800,000) (\$802,192) Transfer to EMPLOYEE ASSIST PROGRAM 55030000 (\$35,000) (\$35,000) Transfer to HR - OPERATING 55030001 (\$41,865) (\$43,715) Transfer to EMP REQ - DEAF INTER 55030002 (\$19,003) (\$19,003) Transfer to EQUIFAX ACA 55030006 (\$45,900) (\$45,900) Transfer to HR - LOCAL SALARIES 55030007 \$0 (\$150,020) Transfer to POLICE - DESIGNATED 56030001 (\$158,209) (\$1,330,850)				
Transfer to PURCHASE UTILITY - CALLIER 52030101 (\$270,000) (\$270,000) Transfer to PURCHAS UTILITY - CBH 52030102 (\$215,000) (\$215,000) Transfer to FM GROUNDS MAINTENANCE - BPI 52030103 (\$21,481) (\$21,481) Transfer to FM PURCHASED UTILITIES - BPI 52030104 (\$277,405) (\$277,405) Transfer to FM BUILDING MAINTENANCE - BPI 52030105 (\$186,888) (\$192,091) Transfer to FM CUSTODIAL SERVICES - BPI 52030106 (\$77,406) (\$77,406) Transfer to FM CUSTODIAL SERVICES - BPI 52030107 (\$800,000) (\$802,192) Transfer to FM NSERL BUILDING OPERATIONS 52030107 (\$800,000) (\$35,000) Transfer to EMPLOYEE ASSIST PROGRAM 55030000 (\$35,000) (\$35,000) Transfer to HR - OPERATING 55030001 (\$41,865) (\$43,715) Transfer to EMP REQ - DEAF INTER 55030002 (\$19,003) (\$19,003) Transfer to EQUIFAX ACA 55030006 (\$45,900) (\$45,900) Transfer to HR - LOCAL SALARIES 55030007 \$0 (\$150,020) Transfer to POLICE - DESIGNATED 56030001 (\$158,209) (\$1,330,850)				
Transfer to PURCHAS UTILITY - CBH 52030102 (\$215,000) (\$215,000) Transfer to FM GROUNDS MAINTENANCE - BPI 52030103 (\$21,481) (\$21,481) Transfer to FM PURCHASED UTILITIES - BPI 52030104 (\$277,405) (\$277,405) Transfer to FM BUILDING MAINTENANCE - BPI 52030105 (\$186,888) (\$192,091) Transfer to FM CUSTODIAL SERVICES - BPI 52030106 (\$77,406) (\$77,406) Transfer to FM NSERL BUILDING OPERATIONS 52030107 (\$800,000) (\$802,192) Transfer to EMPLOYEE ASSIST PROGRAM 55030000 (\$35,000) (\$35,000) Transfer to HR - OPERATING 55030001 (\$41,865) (\$43,715) Transfer to EMP REQ - DEAF INTER 55030002 (\$19,003) (\$19,003) Transfer to EQUIFAX ACA 55030006 (\$45,900) (\$45,900) Transfer to HR - LOCAL SALARIES 55030007 \$0 (\$150,020) Transfer to POLICE - DESIGNATED 56030001 (\$158,209) (\$1,330,850)	Transfer to PURCHASE UTILITY - CALLIER	52030101		
Transfer to FM GROUNDS MAINTENANCE - BPI 52030103 (\$21,481) (\$21,481) Transfer to FM PURCHASED UTILITIES - BPI 52030104 (\$277,405) (\$277,405) Transfer to FM BUILDING MAINTENANCE - BPI 52030105 (\$186,888) (\$192,091) Transfer to FM CUSTODIAL SERVICES - BPI 52030106 (\$77,406) (\$77,406) Transfer to FM NSERL BUILDING OPERATIONS 52030107 (\$800,000) (\$800,192) Transfer to EMPLOYEE ASSIST PROGRAM 55030000 (\$35,000) (\$35,000) Transfer to HR - OPERATING 55030001 (\$41,865) (\$43,715) Transfer to EMP REQ - DEAF INTER 55030002 (\$19,003) (\$19,003) Transfer to EQUIFAX ACA 55030006 (\$45,900) (\$45,900) Transfer to HR - LOCAL SALARIES 55030007 \$0 (\$150,020) Transfer to POLICE - DESIGNATED 5603001 (\$158,209) (\$1,330,850)		52030102		
Transfer to FM BUILDING MAINTENANCE - BPI 52030105 (\$186,888) (\$192,091) Transfer to FM CUSTODIAL SERVICES - BPI 52030106 (\$77,406) (\$77,406) Transfer to FM NSERL BUILDING OPERATIONS 52030107 (\$800,000) (\$802,192) Transfer to EMPLOYEE ASSIST PROGRAM 55030000 (\$35,000) (\$35,000) Transfer to HR - OPERATING 55030001 (\$41,865) (\$43,715) Transfer to EMP REQ - DEAF INTER 55030002 (\$19,003) (\$19,003) Transfer to EQUIFAX ACA 55030006 (\$45,900) (\$45,900) Transfer to HR - LOCAL SALARIES 55030007 \$0 (\$150,020) Transfer to POLICE - DESIGNATED 56030001 (\$158,209) (\$1,330,850)	Transfer to FM GROUNDS MAINTENANCE - BPI	52030103		
Transfer to FM CUSTODIAL SERVICES - BPI 52030106 (\$77,406) (\$77,406) Transfer to FM NSERL BUILDING OPERATIONS 52030107 (\$800,000) (\$802,192) Transfer to EMPLOYEE ASSIST PROGRAM 55030000 (\$35,000) (\$35,000) Transfer to HR - OPERATING 55030001 (\$41,865) (\$43,715) Transfer to EMP REQ - DEAF INTER 55030002 (\$19,003) (\$19,003) Transfer to EQUIFAX ACA 55030006 (\$45,900) (\$45,900) Transfer to HR - LOCAL SALARIES 55030007 \$0 (\$150,020) Transfer to POLICE - DESIGNATED 56030001 (\$158,209) (\$1,330,850)	Transfer to FM PURCHASED UTILITIES - BPI	52030104	(\$277,405)	(\$277,405)
Transfer to FM NSERL BUILDING OPERATIONS 52030107 (\$800,000) (\$802,192) Transfer to EMPLOYEE ASSIST PROGRAM 55030000 (\$35,000) (\$35,000) Transfer to HR - OPERATING 55030001 (\$41,865) (\$43,715) Transfer to EMP REQ - DEAF INTER 55030002 (\$19,003) (\$19,003) Transfer to EQUIFAX ACA 55030006 (\$45,900) (\$45,900) Transfer to HR - LOCAL SALARIES 55030007 \$0 (\$150,020) Transfer to POLICE - DESIGNATED 56030001 (\$158,209) (\$1,330,850)	Transfer to FM BUILDING MAINTENANCE - BPI	52030105	(\$186,888)	(\$192,091)
Transfer to EMPLOYEE ASSIST PROGRAM 55030000 (\$35,000) (\$35,000) Transfer to HR - OPERATING 55030001 (\$41,865) (\$43,715) Transfer to EMP REQ - DEAF INTER 55030002 (\$19,003) (\$19,003) Transfer to EQUIFAX ACA 55030006 (\$45,900) (\$45,900) Transfer to HR- LOCAL SALARIES 55030007 \$0 (\$150,020) Transfer to POLICE - DESIGNATED 56030001 (\$158,209) (\$1,330,850)	Transfer to FM CUSTODIAL SERVICES - BPI	52030106	(\$77,406)	(\$77,406)
Transfer to HR - OPERATING 55030001 (\$41,865) (\$43,715) Transfer to EMP REQ - DEAF INTER 55030002 (\$19,003) (\$19,003) Transfer to EQUIFAX ACA 55030006 (\$45,900) (\$45,900) Transfer to HR - LOCAL SALARIES 55030007 \$0 (\$150,020) Transfer to POLICE - DESIGNATED 56030001 (\$158,209) (\$1,330,850)	Transfer to FM NSERL BUILDING OPERATIONS	52030107	(\$800,000)	(\$802,192)
Transfer to EMP REQ - DEAF INTER 55030002 (\$19,003) (\$19,003) Transfer to EQUIFAX ACA 55030006 (\$45,900) (\$45,900) Transfer to HR- LOCAL SALARIES 55030007 \$0 (\$150,020) Transfer to POLICE - DESIGNATED 56030001 (\$158,209) (\$1,330,850)	Transfer to EMPLOYEE ASSIST PROGRAM	55030000	(\$35,000)	(\$35,000)
Transfer to EMP REQ - DEAF INTER 55030002 (\$19,003) (\$19,003) Transfer to EQUIFAX ACA 55030006 (\$45,900) (\$45,900) Transfer to HR- LOCAL SALARIES 55030007 \$0 (\$150,020) Transfer to POLICE - DESIGNATED 56030001 (\$158,209) (\$1,330,850)		55030001		
Transfer to EQUIFAX ACA 55030006 (\$45,900) (\$45,900) Transfer to HR- LOCAL SALARIES 55030007 \$0 (\$150,020) Transfer to POLICE - DESIGNATED 56030001 (\$158,209) (\$1,330,850)	Transfer to EMP REQ - DEAF INTER	55030002		
Transfer to HR- LOCAL SALARIES 55030007 \$0 (\$150,020) Transfer to POLICE - DESIGNATED 56030001 (\$158,209) (\$1,330,850)	5 : 1 : [] [[[[[[[[[[[[[[[[[55030006		
Transfer to POLICE - DESIGNATED 56030001 (\$158,209) (\$1,330,850)	/분통 보통 (1985년 1987년 1987년 1987년 - 1987년 - 1987년 1987			
	Transfer to POLICE - DESIGNATED	56030001	(\$158,209)	
	Transfer to SECURITY TECHNOLOGY	56030002	(\$80,000)	

	COST	2018-2019	2019-2020
	CENTER	BUDGET	BUDGET
Transfer to CRIMINAL BACKGROUND CHECKS	56030004	(\$100,000)	\$0
Transfer to LOGISTICS M &O	57030001	\$0	(\$39,396)
Transfer to VPSA - DESIGNATED	60030002	(\$162,627)	(\$543)
Transfer to PROGRAM FOR MINORS	60030003	(\$125,017)	(\$128,545)
Transfer to INTERNATIONAL EDUCATION	61030011	(\$261,141)	(\$264,065)
Transfer to COMET CARD OFFICE	61030012	(\$334,735)	(\$343,666)
Transfer to WELLNESS - OPERATING	61030013	\$0	(\$44,006)
TOTAL TRANSFERS		(\$224,620,211)	(\$227,184,633)
EXCESS INCOME AFTER TRANSFERS		(\$37,087,736)	(\$11,159,271)
ESTIMATED BEGINNING BALANCE		\$30,587,736	\$11,159,271
ESTIMATED ENDING BALANCE		(\$6,500,000)	\$0

The university offers four year guaranteed and variable tuition plans for each freshman class. For fiscal year 2020, the four resident undergraduate student cohorts enrolled in 15 semester credit hours will pay in the range of \$224.58 to \$275.47 per hour in Designated Tuition. Supplemental designated tuition of \$40 to \$100 per semester credit hour is also assessed for undergraduate and graduates in specific courses.

THE UNIVERSITY OF TEXAS AT DALLAS 2019-2020 BUDGET FIN AID - DT SETASIDE UG

	COST CENTER	2018-2019 BUDGET	2019-2020 BUDGET
ESTIMATED INCOME	CHATEK	DODGET	Bubdel
Student Tuition and Fees - Revenue	43030047	\$15,191,300	\$18,293,969
TOTAL ESTIMATED INCOME		\$15,191,300	\$18,293,969
TRANSFERS Transfer to FIN AID - EAG UG	18030011	(\$15,191,300)	(\$18,293,969)
Transfer to fin his 2nd to	10000011	(013/131/330/	(\$20,233,303,
TOTAL TRANSFERS		(\$15,191,300)	(\$18,293,969)
EXCESS INCOME AFTER TRANSFERS		\$0	\$0
ESTIMATED BEGINNING BALANCE		\$0	\$0
ESTIMATED ENDING BALANCE		\$0	\$0

THE UNIVERSITY OF TEXAS AT DALLAS 2019-2020 BUDGET DT SET ASIDE GRADUATE

	COST	2018-2019 BUDGET	2019-2020 BUDGET
ESTIMATED INCOME			
Student Tuition and Fees - Revenue	43030049	\$3,132,885	\$3,499,594
TOTAL ESTIMATED INCOME		\$3,132,885	\$3,499,594
TRANSFERS			
Transfer to FIN AID - EAG GR	18030012	(\$3,132,885)	(\$3,499,594)
TOTAL TRANSFERS		(\$3,132,885)	(\$3,499,594)
EXCESS INCOME AFTER TRANSFERS		\$0	\$0
ESTIMATED BEGINNING BALANCE		\$0	\$0
ESTIMATED ENDING BALANCE		\$0	\$0

THE UNIVERSITY OF TEXAS AT DALLAS 2019-2020 BUDGET UG SUPPORT DT - ATEC

	COST	2018-2019	2019-2020
	CENTER	BUDGET	BUDGET
ESTIMATED INCOME			
Student Tuition and Fees - Revenue	43032014	\$776,270	\$770,530
TOTAL ESTIMATED INCOME		\$776,270	\$770,530
TRANSFERS			
Transfer to ATEC FS - ACADEMIC	38030001	(\$776,270)	(\$770,530)
TOTAL TRANSFERS		(\$776,270)	(\$770,530)
EXCESS INCOME AFTER TRANSFERS		\$0	\$0
ESTIMATED BEGINNING BALANCE		\$0	\$0
ESTIMATED ENDING BALANCE		\$0	\$0

THE UNIVERSITY OF TEXAS AT DALLAS 2019-2020 BUDGET GR SUPPORT DT - BBS

	COST	2018-2019 BUDGET	2019-2020 BUDGET
ESTIMATED INCOME		A STATE OF THE PARTY OF THE PAR	
Student Tuition and Fees - Revenue	43032015	\$431,190	\$306,135
TOTAL ESTIMATED INCOME		\$431,190	\$306,135
TRANSFERS			
Transfer to BBS - TA	35030014	(\$431,190)	(\$306,135)
TOTAL TRANSFERS		(\$431,190)	(\$306,135)
EXCESS INCOME AFTER TRANSFERS		\$0	\$0
ESTIMATED BEGINNING BALANCE		\$0	\$0
ESTIMATED ENDING BALANCE		\$0	\$0

THE UNIVERSITY OF TEXAS AT DALLAS 2019-2020 BUDGET UG SUPPORT DT - ECS

	COST	2018-2019	2019-2020
ESTIMATED INCOME	CENTER	BUDGET	BUDGET
Student Tuition and Fees - Revenue	43032016	\$3,502,389	\$4,224,361
Scauent furcion and rees - Revenue	430321111	33.302,383	94,224,301
TOTAL ESTIMATED INCOME		\$3,502,389	\$4,224,361
TRANSFERS			
Transfer to ECS - TA	37030005	(\$3,502,389)	(\$4,224,361)
TOTAL TRANSFERS		(\$3,502,389)	(\$4,224,361)
EXCESS INCOME AFTER TRANSFERS		\$0	\$0
ESTIMATED BEGINNING BALANCE		\$0	\$0
ESTIMATED ENDING BALANCE		\$0	\$0

THE UNIVERSITY OF TEXAS AT DALLAS 2019-2020 BUDGET GR SUPPORT DT - EPPS

	COST	2018-2019	2019-2020
	CENTER	BUDGET	BUDGET
ESTIMATED INCOME			
Student Tuition and Fees - Revenue	43032017	\$90,923	\$43,928
TOTAL ESTIMATED INCOME		\$90,923	\$43,928
TRANSFERS			
Transfer to EPPS - TA STIPEND CRIM	33030045	(\$90,923)	(\$43,928)
TOTAL TRANSFERS		(\$90,923)	(\$43,928)
EXCESS INCOME AFTER TRANSFERS		\$0	\$0
ESTIMATED BEGINNING BALANCE		\$0	\$0
ESTIMATED ENDING BALANCE		\$0	\$0

THE UNIVERSITY OF TEXAS AT DALLAS 2019-2020 BUDGET UG SUPPORT DT - JSOM

	COST	2018-2019	2019-2020
	CENTER	BUDGET	BUDGET
ESTIMATED INCOME			
Student Tuition and Fees - Revenue	43032018	\$3,477,393	\$4,218,992
TOTAL ESTIMATED INCOME		\$3,477,393	\$4,218,992
TRANSFERS			
Transfer to JSOM - TA	34030011	(\$765,094)	(\$3,375,000)
Transfer to JSOM - TA SUMMER	34030013	\$0	(\$333,992)
Transfer to ENTERNAL AFFAIRS	34030172	(\$500,000)	(\$330,000)
Transfer to JSOM FS - T/TT	34030175	(\$2,212,299)	(\$180,000)
TOTAL TRANSFERS		(\$3,477,393)	(\$4,218,992)
EXCESS INCOME AFTER TRANSFERS		\$0	\$0
ESTIMATED BEGINNING BALANCE		\$0	\$0
ESTIMATED ENDING BALANCE		\$0	\$0

THE UNIVERSITY OF TEXAS AT DALLAS 2019-2020 BUDGET GR SUPPORT DT - ATEC

	COST	2018-2019	2019-2020
	CENTER	BUDGET	BUDGET
ESTIMATED INCOME			
Student Tuition and Fees - Revenue	43032019	\$86,441	\$45,210
TOTAL ESTIMATED INCOME		\$86,441	\$45,210
TRANSFERS			
Transfer to ATEC FS - ACADEMIC	38030001	(\$86,441)	(\$45,210)
TOTAL TRANSFERS		(\$86,441)	(\$45,210)
EXCESS INCOME AFTER TRANSFERS		\$0	\$0
ESTIMATED BEGINNING BALANCE		\$0	\$0
ESTIMATED ENDING BALANCE		\$0	\$0

THE UNIVERSITY OF TEXAS AT DALLAS 2019-2020 BUDGET GR SUPPORT DT - JSOM

	COST	2018-2019 BUDGET	2019-2020 BUDGET
ESTIMATED INCOME	CENTER	BUDGET	BUDGET
	42022020	\$5,012,990	\$6,527,012
Student Tuition and Fees - Revenue	43032020	\$5,012,990	30,321,012
TOTAL ESTIMATED INCOME		\$5,012,990	\$6,527,012
TRANSFERS			
Transfer to JSOM DEANS OFFICE - OPERATING	34030008	(\$2,926,469)	(\$1,940,777)
Transfer to JSOM - TA	34030011	(\$2,086,521)	\$0
Transfer to JSOM FS - ACAD TERM	34030244	\$0	(\$4,586,235)
TOTAL TRANSFERS		(\$5,012,990)	(\$6,527,012)
EXCESS INCOME AFTER TRANSFERS		\$0	\$0
ESTIMATED BEGINNING BALANCE		\$0	\$0
ESTIMATED ENDING BALANCE		\$0	\$0

THE UNIVERSITY OF TEXAS AT DALLAS 2019-2020 BUDGET GR SUPPORT DT - ECS

	COST	2018-2019	2019-2020 BUDGET
	CENTER	BUDGET	BUDGET
ESTIMATED INCOME			
Student Tuition and Fees - Revenue	43032021	\$2,491,914	\$2,145,688
TOTAL ESTIMATED INCOME		\$2,491,914	\$2,145,688
TRANSFERS			
Transfer to ECS - TA	37030005	(\$435,663)	(\$798,454)
Transfer to ECS FS - SUMMER 37022001	37030021	(\$513,358)	(\$572,822)
Transfer to ECS DEAN OFF SALARY 37022005	37030023	(\$1,542,893)	(\$774,412)
TOTAL TRANSFERS		(\$2,491,914)	(\$2,145,688)
EXCESS INCOME AFTER TRANSFERS		\$0	\$0
ESTIMATED BEGINNING BALANCE		\$0	\$0
ESTIMATED ENDING BALANCE		\$0	\$0

THE UNIVERSITY OF TEXAS AT DALLAS 2019-2020 BUDGET DT SET ASIDE - UG - ATEC REV

	COST	2018-2019 BUDGET	2019-2020 BUDGET
ESTIMATED INCOME			
Student Tuition and Fees - Revenue	43032029	\$119,242	\$129,094
TOTAL ESTIMATED INCOME		\$119,242	\$129,094
TRANSFERS			
Transfer to FIN AID - EAG - UG ATEC	18032022	(\$119,242)	(\$129,094)
TOTAL TRANSFERS		(\$119,242)	(\$129,094)
EXCESS INCOME AFTER TRANSFERS		\$0	\$0
ESTIMATED BEGINNING BALANCE		\$0	\$0
ESTIMATED ENDING BALANCE		\$0	\$0

THE UNIVERSITY OF TEXAS AT DALLAS 2019-2020 BUDGET

DT SET ASIDE - UG - ECS REV

	COST	2018-2019	2019-2020
	CENTER	BUDGET	BUDGET
ESTIMATED INCOME			
Student Tuition and Fees - Revenue	43032032	\$680,180	\$677,080
TOTAL ESTIMATED INCOME		\$680,180	\$677,080
TRANSFERS			
Transfer to FIN AID - EAG - UG ECS	18032019	(\$680,180)	(\$677,080)
TOTAL TRANSFERS		(\$680,180)	(\$677,080)
EXCESS INCOME AFTER TRANSFERS		\$0	\$0
ESTIMATED BEGINNING BALANCE		\$0	\$0
ESTIMATED ENDING BALANCE		\$0	\$0

THE UNIVERSITY OF TEXAS AT DALLAS 2019-2020 BUDGET DT SET ASIDE - UG - JSOM REV

	COST CENTER	2018-2019 BUDGET	2019-2020 BUDGET
ESTIMATED INCOME	CHATER	Boban	DODGET
Student Tuition and Fees - Revenue	43032033	\$707,280	\$703,534
TOTAL ESTIMATED INCOME		\$707,280	\$703,534
TRANSFERS			
Transfer to FIN AID - EAG - UG JSOM	18032021	(\$707,280)	(\$703,534)
TOTAL TRANSFERS		(\$707,280)	(\$703,534)
EXCESS INCOME AFTER TRANSFERS		\$0	\$0
ESTIMATED BEGINNING BALANCE		\$0	\$0
ESTIMATED ENDING BALANCE		\$0	\$0

THE UNIVERSITY OF TEXAS AT DALLAS 2019-2020 BUDGET

DO	CPT	ASIDE -	CDAD	- FCC	DETT

	COST	2018-2019	2019-2020
	CENTER	BUDGET	BUDGET
ESTIMATED INCOME			
Student Tuition and Fees - Revenue	43032034	\$49,987	\$49,146
TOTAL ESTIMATED INCOME		\$49,987	\$49,146
TRANSFERS			
Transfer to FIN AID - EAG - GR ECS	18032018	(\$49,987)	(\$49,146)
TOTAL TRANSFERS		(\$49,987)	(\$49,146)
EXCESS INCOME AFTER TRANSFERS		\$0	\$0
ESTIMATED BEGINNING BALANCE		\$0	\$0
ESTIMATED ENDING BALANCE		\$0	\$0

THE UNIVERSITY OF TEXAS AT DALLAS 2019-2020 BUDGET DT SET ASIDE - GRAD - JSOM REV

	COST CENTER	2018-2019 BUDGET	2019-2020 BUDGET
ESTIMATED INCOME			200001
Student Tuition and Fees - Revenue	43032035	\$326,568	\$353,897
TOTAL ESTIMATED INCOME		\$326,568	\$353,897
TRANSFERS			
Transfer to FIN AID - EAG - GR JSOM	18032020	(\$326,568)	(\$353,897)
TOTAL TRANSFERS		(\$326,568)	(\$353,897)
EXCESS INCOME AFTER TRANSFERS		\$0	\$0
ESTIMATED BEGINNING BALANCE		\$0	\$0
ESTIMATED ENDING BALANCE		\$0	\$0

THE UNIVERSITY OF TEXAS AT DALLAS 2019-2020 BUDGET

DT SET ASIDE - GRAD - ATEC REV

	COST	2018-2019	2019-2020
	CENTER	BUDGET	BUDGET
ESTIMATED INCOME			
Student Tuition and Fees - Revenue	43032036	\$5,560	\$5,326
TOTAL ESTIMATED INCOME		\$5,560	\$5,326
TRANSFERS			
Transfer to FIN AID - EAG - GR ATEC	18032023	(\$5,560)	(\$5,326)
TOTAL TRANSFERS		(\$5,560)	(\$5,326)
EXCESS INCOME AFTER TRANSFERS		\$0	\$0
ESTIMATED BEGINNING BALANCE		\$0	\$0
ESTIMATED ENDING BALANCE		\$0	\$0

THE UNIVERSITY OF TEXAS AT DALLAS 2019-2020 BUDGET DT SET ASIDE - GRAD - PA REV

	COST	2018-2019 BUDGET	2019-2020 BUDGET
ESTIMATED INCOME			
Student Tuition and Fees - Revenue	43032037	\$6,372	\$6,014
TOTAL ESTIMATED INCOME		\$6,372	\$6,014
TRANSFERS			
Transfer to FIN AID - EAG - GR PA	18032024	(\$6,372)	(\$6,014)
TOTAL TRANSFERS		(\$6,372)	(\$6,014)
EXCESS INCOME AFTER TRANSFERS		\$0	\$0
ESTIMATED BEGINNING BALANCE		\$0	\$0
ESTIMATED ENDING BALANCE		\$0	\$0

THE UNIVERSITY OF TEXAS AT DALLAS

2019-2020 BUDGET

DT SET ASIDE - GRAD - SPAU REV

	COST	2018-2019	2019-2020
	CENTER	BUDGET	BUDGET
ESTIMATED INCOME			
Student Tuition and Fees - Revenue	43032038	\$36,225	\$38,240
TOTAL ESTIMATED INCOME		\$36,225	\$38,240
TRANSFERS			
Transfer to FIN AID - EAG - GR SPAU	18032025	(\$36,225)	(\$38,240)
TOTAL TRANSFERS		(\$36,225)	(\$38,240)
EXCESS INCOME AFTER TRANSFERS		\$0	\$0
ESTIMATED BEGINNING BALANCE		\$0	\$0
ESTIMATED ENDING BALANCE		\$0	\$0



THE UNIVERSITY OF TEXAS AT DALLAS 2019-2020 BUDGET AUXILIARY EXPENSES

				IRANSFERS I	N (001)			
		ESTIMATED	BUDGETED	DEBT		EXCESS	BEGINNING	ENDING
DEPARTMENT	COST CENTER	INCOME	EXPENSES	SERVICE	OTHER	INCOME	BALANCE	BALANCE
CometPrint Print Management	12049001	\$17,033	\$0	\$0	\$0	\$17,033	\$0	\$17,033
SS Fee - Multi-Cultu	17040001	\$0	\$562,764	\$0	\$562,764	\$0	\$0	\$0
SS Fee - Galerstein Gender Ctr	17040002	\$0	\$118,547	\$0	\$118,547	\$0	\$0	\$0
SS Fee - Testing Center	21040005	\$0	\$260,000	\$0	\$260,000	\$0	\$0	\$0
SS Fee - Moot Court	21240006 '	\$0	\$34,200	\$0	\$43,400	\$9,200	\$0	\$9,200
SS Fee - Learning Resources	21240008	\$0	\$498,808	\$0	\$498,808	\$0	\$0	\$0
IL Fee - Library Services	21543001	\$40,000	\$40,000	\$0	\$0	\$0	\$0	\$0
SS Fee - Model Un	22040001	\$0	\$78,200	\$0	\$78,200	. \$0	\$0	\$0
SS Fee - Mock Trial	22040003	\$0	\$86,400	\$0	\$86,400	\$0	\$0	\$0
SS Fee - Legal Media	22040004	\$0	\$36,000	\$0	\$36,000	\$0	\$0	\$0
SS Fee - Debate Comp	22140001	\$0	\$107,400	\$0	\$107,400	\$ 0	\$0	\$0
SS Fee - Pep Band	31040001	\$0	\$24,031	\$0	\$24,031	\$0	\$0	\$0
SS Fee - Reunion	31040002	\$0	\$19,600	\$0	\$19,600	\$0	\$0	\$0
SS Fee - Drumline	31040004	\$0	\$6,626	\$0	\$6,626	\$0	. \$0	\$0
Performing Arts	31246001	\$8,000	\$8,000	\$0	\$0	\$0	\$0	. \$0
SS Fee - CA EXT Lib	35740001	\$0	\$10,920	\$0	\$10,920	\$0	\$0	\$0
Dining Hall Debt Service CC	40043003	\$0	\$0	(\$1,168,444)	\$1,168,444	\$0	\$0	\$0
Bookstore Debt Service CC	40046005	\$0	\$0	(\$190,018)	\$190,018	\$0	\$0	\$0
UTD Bookstore	40046006	\$588,000	\$200,000	\$0	(\$240,018)	\$147,982	\$0	\$147,982
Food Service	40046007	\$1,000,000	\$550,000	\$0	(\$473,594)	(\$23,594)	\$23,594	\$0
Vending	40046008	\$452,000	\$125,000	\$0	(\$250,000)	\$77,000	\$0	\$77,000
Technology Store	40049001	\$44,000	\$25,000	\$0	\$0	\$19,000	\$0	\$19,000
Ath Fee - Benefit	43040001	\$0	\$492,407	\$0	\$492,407	\$0	\$0	\$0
SSB Fee - Benefit	43040005	\$0	\$35,503	\$0	\$35,503	\$0	\$0	\$0
SS Fee - Benefit	43040006	\$0	\$2,122,819	\$0	\$2,122,819	\$0	\$0	\$0
Med Fee - Benefits	43040009	\$0	\$553,515	\$0	\$553,515	. \$0	\$0	\$0
Rec F Fee - Benefit	43040011	\$0	\$222,747	\$0	\$222,747	\$0	\$0	\$0
SU Fee - Stdn Union - Benefit	43040013	\$0	\$146,105	\$0	\$146,105	\$0	\$0	\$0
Park Fee - Benefit	43043002	\$0	\$281,885	\$0	\$281,885	\$0	\$0	\$0
Aux Budget Reporting	43049002	\$1,403,132	\$1,403,132	\$0	\$0	\$0	\$0	\$0
Parking Revenue - Salaries	50043004	\$1,403,132	\$587,769	\$0	\$587,769	\$0	\$0	. \$0
Meal Plan	58043001	\$1,395,911	\$227,467	\$0	(\$1,168,444)	\$0	\$0	\$0
Auxiliary Services General	58049002	\$1,393,911	\$723,594	\$0 \$0	\$723,594	\$0	\$0	\$0
-	58049002	\$0 \$0		\$0 \$0		\$0	\$0	\$0
Auxiliary Marketing & Events		\$0 \$0	\$50,000	· ·	\$50,000	\$0	\$0	\$0
Transp Fee - Transp Service	58140000	•	\$1,198,287	\$0	\$1,198,287		. \$0 \$0	· ·
Transp Fee - Revenue	58140001	\$1,198,287	\$0	\$0	(\$1,198,287)	\$0	• -	\$0
P &T Lot Maintenance	58143001	\$0	\$550,000	\$0	\$550,000	\$0	\$0	\$0
Park Fee - Park Service	58143002	\$0	\$2,502,932	\$0	\$2,502,932	\$0	\$0	\$0
Park Fee - Park & Traffic Rev.	58143003	\$6,637,663	\$0	\$0	(\$6,709,412)	(\$71,749)	\$71,749	\$0
P &T Debt Service Cost Center	58143004	\$0	\$0	(\$2,786,826)	\$2,786,826	\$0	\$0	\$0
Ath Fee - Athletic Program	60040001	\$2,758,699	\$0	\$0	(\$2,883,843)	(\$125,144)	\$125,144	\$0
Student Services Building Fee	60040003	\$4,352,933	\$0	\$0	(\$3,090,403)	\$1,262,530	\$0	\$1,262,530
SSB Fee - Building Operations	60040004	\$0	\$180,696	\$0	\$180,696	. \$0	\$0	\$0
Student Services Fee	60040005	\$12,198,863	\$0	\$0	(\$13,381,000)	(\$1,182,137)	\$1,182,137	\$0
SS Fee - VPSA Office	60010006	\$0	\$143,800	\$0	\$143,800	\$0	\$0	\$0
Medical Services Fee	60040008	\$2,197,759	\$100	\$0	(\$2,538,066)	(\$340,407)	\$340,407	\$0
Recreation Facility Fee	60040010	\$3,842,535	\$0	\$0	(\$2,709,580)	\$1,132,955	\$0	\$1,132,955

THE UNIVERSITY OF TEXAS AT DALLAS 2019-2020 BUDGET AUXILIARY EXPENSES

and the second s				TRANSFERS IN (OUT)				
		ESTIMATED	BUDGETED	DEBT		EXCESS	BEGINNING	ENDING
EPARTMENT	COST CENTER	INCOME	EXPENSES	SERVICE	OTHER	INCOME	BALANCE	BALANCE
ec F Fee - AC Operations	60040011	\$0	\$885,795	(\$594,529)	\$1,480,324	\$0	\$0	\$0
tudent Union Fee	60040014	\$3,546,626	\$0	\$0	(\$1,812,567)	\$1,734,059	\$0	\$1,734,059
U Fee - Stu Union Bldg Oper.	60040015	\$0	\$337,058	(\$377,789)	\$714,847	\$0	\$0	\$0
S Fee - Assessment	60040026	\$0	\$127,750	\$0	\$127,750	\$0	\$0	\$0
SB Fee - Debt Service	60040030	\$0	\$0	(\$2,390,120)	\$2,390,120	\$0	\$0	\$0
U Fee - Administration	61040002	\$0	\$951,615	\$0	\$951,615	\$0	\$0	\$0
S Fee - Career Service	61040004	\$0	\$1,171,825	\$0	\$1,171,825	\$0	\$0	\$0
S Fee - Student Counsel	61040005	\$0	\$1,004,261	\$0	\$1,004,261	\$0	\$0	\$0
ed Fee - Student Council	61040006	\$0	\$664,888	\$0	\$664,888	\$0	\$0	\$0
led Fee - Student Health	61040007	\$0	\$1,319,663	\$0	\$1,319,663	\$0	\$0	\$0
th Fee - Atlhletic Operations	61040008	\$0	\$1,505,600	\$0	\$1,505,600	\$0	\$0	\$0
th Fee - Baseball	61040009	\$0	\$105,860	\$0	\$105,860	\$0	\$0	\$0
th Fee - BBL MNS	61040010	\$0	\$83,071	\$0	\$83,071	\$0	\$0	\$0
th Fee - BBL WN	61040011	\$0	\$84,759	\$0	\$84,759	\$0	\$0	\$0
th Fee - C Country	61040012	\$0	\$34,340	\$0	\$34,340	\$0	\$0	\$0
th Fee - Golf	61040013	\$0	\$85,310	\$0	\$85,310	\$0	\$0	\$0
th Fee - Men Soccer	61040014	\$0	\$70,993	\$0	\$70,993	\$0	\$0	\$0
th Fee - Women Soccer	61040015	\$0	\$71,143	\$0	\$71,143	\$0	\$0	\$0
th Fee - Softball	61040016	\$0	\$76,730	\$0	\$76,730	\$0	\$0	\$0
th Fee - Tennis	61040017	\$0	\$49,720	\$0	\$49,720	\$0	\$0	\$0
th Fee - Volleyball	61040018	\$0	\$65,970	\$0	\$65,970	\$0	\$0	\$0
S Fee - Athletics Supplement	61040020	\$0	\$340,441	\$0	\$340,441	\$0	\$0	\$0
ec F Fee - Field Main	61040031	\$0	\$251,580	\$0	\$251,580	\$0	\$0	\$0
S Fee - Sports	61040032	\$0	\$1,168,823	\$0	\$1,168,823	\$0	\$0	\$0
ec F Fee - Activity Center	61040033	\$0	\$754,929	\$0	\$754,929	\$0	\$0	\$0
S Fee - Student Wellness Ctr	61040035	\$0	\$283,546	\$0	\$283,546	\$0	\$0	\$0
S Fee - Student Government	61040037	\$0	\$267,992	\$0	\$267,992	\$0	\$0	\$0
S Fee - Dean of Student	61040038	. \$0	\$635,954	\$0	\$635,954	\$0	\$0	\$0
S Fee - Student Leadership	61040039	\$0	\$120,943	\$0	\$120,943	\$0	\$0	\$0
S Fee - Campus Events	61040042	\$0	\$190,750	\$0	\$190,750	\$0	\$0	\$0
S Fee - Meteor Thea	61040043	\$0	\$75,640	\$0	\$75,640	\$0	\$0	\$0
S Fee - Spirit Program	61040044	\$0	\$166,408	\$0	\$166,408	\$0	\$0	\$0
S Fee - SUAAB	61040045	\$0	\$512,225	\$0	\$512,225	\$0	\$0	\$0
S Fee - Fraternity Sorority L	61040046	\$0	\$265,153	\$0	\$265,153	\$0	\$0	\$0
S Fee - Organization - SOF	61040047	\$0	\$381,769	\$0	\$381,769	\$0	\$0	\$0
S Fee - Mercury	61040049	\$0	\$66,871	\$0	\$66,871	\$0	\$0	\$0
S Fee - Modest Prop	61040051	\$0	\$63,500	\$0	\$63,500	\$0	\$0	. \$0
S Fee - Radio UTD	61040052	\$0	\$73,809	\$0	\$73,809	. \$0	\$0	\$0
S Fee - Student Media - Admin	61040053	\$0	\$168,843	\$0	\$168,843	\$0	\$0	\$0
S Fee - Student Media-UTD TV	61040054	\$0	\$50,740	\$0	\$50,740	\$0	\$0	\$0
S Fee - Disability Service	61040055	\$0	\$5,000	\$0	\$5,000	\$0	\$0	\$0
SB Fee - Maintenance	61040056	\$0	\$484,084	\$0	\$484,084	\$0	\$0	\$0
S Fee - Stdt Health Insurance	61040057	\$0	\$52,684	\$0	\$52,684	\$0	\$0	\$0
S Fee - Child Care	61040060	\$0	\$33,650	\$0	\$33,650	\$0	\$0	\$0
S Fee - Media Tech	61040062	\$0	\$76,454	\$0	\$76,454	\$0	\$0	\$0
S Fee - Media Tech S Fee - Ctr for Stu Recovery	61040063	\$0	\$108,529	\$0	\$108,529	\$0	\$0	\$0
Athletic Fee- Marketing	61040064	\$0	\$75,000	\$0	\$75,000	\$0	\$0	\$0

THE UNIVERSITY OF TEXAS AT DALLAS 2019-2020 BUDGET AUXILIARY EXPENSES

		ESTIMATED	BUDGETED	DEBT		EXCESS	BEGINNING	ENDING
DEPARTMENT	COST CENTER	INCOME	EXPENSES	SERVICE	OTHER	INCOME	BALANCE	BALANCE
Ath Fee-Strength & Condtioning	61040065	. \$0	\$48,940	\$0	\$48,940	\$0	. \$0	\$0
Athletic Fee - Ath Training	61040066	\$0	\$34,000	\$0	\$34,000	\$0	\$0	\$0
SS Fee- eSports	61040067	\$0	\$49,500	\$0	\$49,500	\$0	\$0	\$0
Student Health Insurance	61043002	\$14,500,000	\$14,500,000	\$0	\$0	\$0	\$0	\$0
Housing Administration	61046001	\$0	\$7,966,588	\$0	\$7,966,588	\$0	\$0	\$0
Advanced Ticket Sales	61046004	\$50,000	\$50,000	\$0	\$0	\$0	\$0	\$0
Lab Med Revenue	61046005	\$400,000	\$400,000	\$0	\$0	\$0	\$0	\$0
Athletic Concession Sale	61046006	\$100,000	\$55,000	\$0	\$0	\$45,000	\$0	\$45,000
Athletic Ticket Sales	61046007	\$15,000	\$13,175	\$0	\$0	\$1,825	\$0	\$1,825
Housing Debt & Operations	61046010	\$0	\$0	(\$18,608,553)	\$18,608,553	\$0	\$0	\$0
Activity Center Revenue	61046012	\$100,000	\$100,000	\$0	\$0	\$0	\$0	\$0
LLC - Living Learning Communit	61046023	\$0	\$393,973	\$0	\$393,973	\$0	\$0	\$0
Housing Set Aside-Def Maint	61046026	\$0	\$0	\$0	(\$453,594)	(\$453,594)	\$453,594	\$0
University Village	61046031	\$17,144,023	\$4,125,528	\$0	(\$12,087,076)	\$931,419	\$0	\$931,419
University Commons	61046041	\$14,037,548	\$1,217,580	\$0	(\$12,111,356)	\$708,612	\$0	\$708,612
Canyon Creek Heights	61046051	\$5,750,197	\$752,983	\$0	(\$4,683,080)	\$314,134	\$0	\$314,134
Mercury Revenue	61049001	\$25,000	\$25,000	\$0	\$0	\$0	. \$0	\$0
Spirit Program Revenue	61049002	\$3,500	\$2,500	\$0	\$0	\$1,000	\$0	\$1,000
Student Government Revenue	61049004	\$500	\$500	\$0	\$0	\$0	\$0	\$0
SS Fee - Student Pgm - Admin	61140001	\$0	\$159,347	\$0	\$159,347	\$0	\$0	\$0
SS Fee - New Student Program	61140002	\$0	\$531,601	\$0	\$531,601	\$0	\$0	\$0
SS Fee - Student Volunteer	61140004	\$0	\$292,885	\$0	\$292,885	. \$0	\$0	\$0
SS Fee - SOYE Program	61140005	\$0	\$20,250	\$0	\$20,250	\$0	\$0	\$0
SS Fee - SYRE Program	61140006	\$0	\$74,200	\$0	\$74,200	\$0	\$0	\$0
SS Fee - Veteran	61140009	\$0	\$188,751	\$0	\$188,751	\$0	\$0	\$0
SS Fee - Junior Yr Experience	61140010	\$0	\$15,250	\$0	\$15,250	\$0	\$0	\$0
SS Fee - Student Aff Marketing	61140011	\$0	\$234,747	\$0	\$234,747	\$0	\$0	\$0
SS Fee - ISS Program	61140012	\$0	\$281,594	\$0	\$281,594	\$0	\$0	\$0
Conference Services	61143001	\$911,080	\$294,525	\$0	\$0	\$616,555	\$0	\$616,555
Resident Life Program	61146002	\$0	\$2,365,992	\$0	\$2,365,992	\$0	\$0	\$0
Tau Sigma	61149001	\$2,500	\$2,500	\$0	\$0	\$0	\$0_	\$0
Total AUXILIARY EXPENSES		\$94,720,789	\$63,782,831	(\$26,116,279)	\$0	\$4,821,679	\$2,196,625	\$7,018,304

1			
		•	
			·
,			
			•
	,		

THE UNIVERSITY OF TEXAS AT DALLAS 2019-2020 BUDGET STUDENT SERVICES FEE

	PEE	COST CENTER	2018-2019 BUDGET	2019-2020 BUDGET
ESTIMATED INCOME				
Student Services Fee	20.08	60040005	\$11,655,576	\$12,198,863
TOTAL ESTIMATED INCOME			\$11,655,576	\$12,198,863
TRANSFERS				
Transfer to SS FEE - MULTI-CULTU		17040001	(\$558,312)	(\$562,764)
Transfer to SS FEE - GALERSTEIN GENDER CTR	1	17040002	(\$117,784)	(\$118,547)
Transfer to SS FEE - TESTING CENTER		21040005	\$0	(\$260,000)
Transfer to SS FEE - MOOT COURT		21240006	(\$43,400)	(\$43,400)
Transfer to SS FEE - LEARNING RESOURCES		21240008	(\$1,058,808)	(\$498,808)
Transfer to SS FEE - MODEL UN		22040001	(\$78,200)	(\$78,200)
Transfer to SS FEE - DEST IMAGE		22040002	(\$66,000)	\$0
Transfer to SS FEE - MOCK TRIAL		22040003	(\$86,400)	(\$86,400)
Transfer to SS FEE - LEGAL MEDIA		22040004	(\$36,000)	(\$36,000)
Transfer to SS FEE - DEBATE COMP		22140001	(\$107,400)	(\$107,400)
Transfer to SS FEE - PEP BAND		31040001	(\$23,419)	(\$24,031)
Transfer to SS FEE - REUNION		31040002	(\$19,600)	(\$19,600)
Transfer to SS FEE - DRUMLINE		31040004	(\$6,626)	(\$6,626)
Transfer to SS FEE - CA EXT LIB		35740001	(\$10,920)	(\$10,920)
Transfer to SS FEE - BENEFIT		43040006	(\$1,949,732)	(\$2,122,819)
Transfer to SS FEE - VPSA OFFICE		60040006	(\$143,800)	(\$143,800)
Transfer to SS FEE - ASSESSMENT		60040026	(\$123,750)	(\$127,750)
Transfer to SS FEE - CAREER SERVICE		61040004	(\$1,150,611)	(\$1,171,825)
Transfer to SS FEE - STUDENT COUNSEL		61040005	(\$1,096,459)	(\$1,004,261)
Transfer to SS FEE - ATHLETICS SUPPLEMENT		61040020	(\$289,254)	(\$340,441)
Transfer to SS FEE - SPORTS		61040032	(\$1,171,533)	(\$1,168,823)
Transfer to SS FEE - ISS PROGRAM		61040034	(\$171,894)	\$0
Transfer to SS FEE - STUDENT WELLNESS CTR		61040035	(\$276,305)	(\$283,546)
Transfer to SS FEE - STUDENT GOVERNMENT		61040037	(\$265,183)	(\$267,992)
Transfer to SS FEE - DEAN OF STUDENT		61040038	(\$627,684)	(\$635,954)
Transfer to SS FEE - STUDENT LEADERSHIP		61040039	(\$120,943)	(\$120,943)
Transfer to SS FEE - CAMPUS EVENTS		61040042	(\$190,750)	(\$190,750)
Transfer to SS FEE - METEOR THEA		61040043	(\$75,640)	(\$75,640)
Transfer to SS FRE - SPIRIT PROGRAM		61040044	(\$180,069)	(\$166,408)
Transfer to SS FEE - SUAAB		61040045	(\$515,636)	(\$512,225)
Transfer to SS FEE - FRATERNITY SORORITY L		61040046	(\$262,253)	(\$265,153)
Transfer to SS FEE - ORGANIZATION - SOF		61040047	(\$380,098)	(\$381,769)
Transfer to SS FEE - MERCURY		61040049	(\$66,871)	(\$66,871)
Transfer to SS FEE - MODEST PROP		61040051	(\$63,500)	(\$63,500)
Transfer to SS FEE - RADIO UTD		61040052	(\$78,559)	(\$73,809)
Transfer to SS FEE - STUDENT MEDIA - ADMIN		61040053	(\$165,849)	(\$168,843)
Transfer to SS FEE - STUDENT MEDIA-UTD TV		61040054	(\$50,740)	(\$50,740)
Transfer to SS FEE - DISABILITY SERVICE		61040055	(\$5,000)	(\$5,000)
Transfer to SS FEE - STDT HEALTH INSURANCE		61040057	(\$51,929)	(\$52,684)
Transfer to SS FEE - CHILD CARE		61040060	(\$33,650)	(\$33,650)
Transfer to SS FEE - MEDIA TECH		61040062	(\$74,962)	(\$76,454)
Transfer to SS FEE - CTR FOR STU RECOVERY		61040063	(\$105,249)	(\$108,529)

THE UNIVERSITY OF TEXAS AT DALLAS 2019-2020 BUDGET STUDENT SERVICES FEE

	COST 2018-2019		2019-2020
	FEE CENTER	BUDGET	BUDGET
Transfer to SS FEE- ESPORTS	61040067	\$0	(\$49,500)
Transfer to SS FEE - STUDENT PGM - ADMIN	61140001	(\$188,645)	(\$159,347)
Transfer to SS FEE - NEW STUDENT PROGRAM	61140002	(\$275,997)	(\$531,601)
Transfer to SS FEE - STUDENT VOLUNTEER	61140004	(\$292,963)	(\$292,885)
Transfer to SS FEE - SOYE PROGRAM	61140005	(\$20,250)	(\$20,250)
Transfer to SS FEE - SYRE PROGRAM	61140006	(\$74,200)	(\$74,200)
Transfer to SS FEE - TRANSFER STUDENT	61140007	(\$221,164)	\$0
Transfer to SS FEE - VETERAN	61140009	(\$181,953)	(\$188,751)
Transfer to SS FEE - JUNIOR YR EXPERIENCE	61140010	(\$15,250)	(\$15,250)
Transfer to SS FEE - STUDENT AFF MARKETING	61140011	(\$229,607)	(\$234,747)
Transfer to SS FEE - ISS PROGRAM	61140012	\$0	(\$281,594)
TOTAL TRANSFERS		(\$13,400,801)	(\$13,381,000)
EXCESS INCOME AFTER TRANSFERS		(\$1,745,225)	(\$1,182,137)
ESTIMATED BEGINNING BALANCE		\$1,745,225	\$1,182,137
ESTIMATED ENDING BALANCE		\$0	\$0



THE UNIVERSITY OF TEXAS AT DALLAS

2019 - 2020 BUDGET

RESTRICTED FUNDS - CONTRACTS AND GRANTS

				TRANSFERS I	N (OUT)			
	COST	ESTIMATED	BUDGETED	DEBT		EXCESS	BEGINNING	ENDING
DEPARTMENT	CENTER	INCOME	EXPENSES	SERVICE	OTHER	INCOME	BALANCE	BALANCE
BPM FEDERAL SPONSORED INSTRUCT	43055001	\$2,115,550	\$2,115,550	\$0	\$0	\$0	\$0	\$0
BPM FEDERAL SPONSORED RSRCH	43055002	\$39,282,854	\$39,282,854	\$0	\$0	\$0	\$0	\$0
FPM FEDERAL SPONSORED PUB SVC	43055003	\$82,963	\$82,963	\$0	\$0	\$0	\$0	\$0
BPM STATE SPONSORED RSRCH	43056002	\$2,134,331	\$2,134,331	\$0	\$0	\$0	\$0	\$0
FPM STATE SPONSORED PUB SVC	43056003	\$854,928	\$854,928	\$0	\$0	\$0	\$0	\$0
BPM LOC/PRIV SPONSORED RSRCH	43058002	\$11,178,095	\$11,178,095	\$0	\$0	\$0	\$0	\$0
FPM LOC/PRIV SPONSORED PUB SVC	43058003	\$90,121	\$90,121	\$0	\$0	\$0	\$0	\$0
18-19 FEDERAL PELL GRANT	18055056	\$500,000	\$500,000	\$0	\$0	\$0	\$0	\$0
18-19 FEDERAL SEOG	18055054	\$20,000	\$20,000	\$0	\$0	\$0	\$0	\$0
18-19 FEDERAL TEACH GRANT	18055055	\$10,000	\$10,000	\$0	\$0	\$0	\$0	\$0
19-20 FEDERAL PELL GRANT	18055057	\$32,500,000	\$32,500,000	\$0	\$0	\$0	. \$0	\$0
19-20 FEDERAL SEOG	18055058	\$755,495	\$755,495	\$0	\$0	. \$0	\$0	\$0
19-20 FEDERAL TEACH GRANT	18055059	\$20,000	\$20,000	\$0	\$0	\$0	\$0	\$0
Total RESTRICTED FUNDS - CONTRACTS &	GRANTS	\$89,544,337	\$89,544,337	\$0	\$0	\$0	\$0	\$0

SUMMARY	•	
	FEDERAL GOVERNMENT	\$75,286,862
	STATE GOVERNMENT	\$2,989,259
	OTHER	\$11,268,216
TOTAL		\$89,544,337



		TRANSFERS IN (OUI)						ENTE TAKE
DEPARTMENT	COST CENTER	ESTIMATED INCOME	BUDGETED EXPENSES	DEBT SERVICE	OTHER	EXCESS INCOME	BEGINNING BALANCE	ENDING BALANCE
D Chair - Eugene Mcdermott	10051001	\$113,144	\$113,144	\$0	\$0	\$0	\$0	\$0
Mcdermott Landscape	10051002	\$89,723	\$89,723	\$0	\$0	\$0	\$0	\$0
D Prof - TI Alum Assocication	10051009	\$12,799	\$12,799	\$0	\$0	\$0	\$0	\$0
Presidents Leadership	10051010	\$285,287	\$285,287	\$0	\$0	\$0	\$0	\$0
Presidents Fund	10051012	\$0	\$200,000	\$0	\$200,000	\$0	\$0	\$0
Presidential/Univ Memberships	10051019	\$0	\$150,000	\$0	\$150,000	\$0	\$0	\$0
EEF - President Salary	10051021	\$0	\$294,210	\$0	\$294,210	\$0	\$0	\$0
Scholar - Mcdermott Enrichment	10351001	\$0	\$660,000	\$0	\$660,000	\$0	\$0	\$0
Scholar - Mcdermott Housing	10351002	\$0	\$865,000	\$0	\$865,000	\$0	\$0	\$0
McDermott Recruitment	10351003	\$0	\$220,000	\$0	\$220,000	\$0	\$0	\$0
Scholar - McDermott Income	10351004	\$1,980,293	\$0	\$0	(\$1,980,293)	\$0	\$0	\$0
McDermott Grp Activi	10351005	\$0	\$235,293	\$0	\$235,293	\$0	\$O ·	\$0
Wildenthal-McDermott Schl Fund	10351007	\$50,190	\$50,190	\$0	\$0	\$0	\$0	\$0
Fellow - Graduate Fund	10351008	\$1,185,994	\$1,185,994	\$0	\$0	\$0	\$0	\$0
Wildenthal-McDermott Fellow Fn	10351009	\$50,190	\$50,190	\$0	\$0	\$0	÷ \$0	\$0
Research On The Holocaust Fro	10351010	\$52,514	\$65,338	\$0	\$0	(\$12,824)	\$12,824	\$0
Mcdermott Scholars and Dallas	10351011	\$48,365	\$48,365	\$0	\$0	\$0	\$0	\$0
EEF-VP COS	10351012	\$0	\$25,000	\$0	\$25,000	\$0	\$0	\$0
Scholar - Staff Council Endwed	10451000	\$2,428	\$2,428	\$0	\$0	· \$0	\$0	\$0
Scholar - Jody Nelson	10451001	\$1,920	\$1,920	\$0	\$0	\$0	\$0	\$0
EEF - Staff Council - Operatin	10451002	\$0	\$31,310	\$0	\$31,310	\$0	\$0	\$0
EEF - VP Development	11051005	\$0	\$10,000	\$0	\$10,000	. \$0	\$0	\$0
Ut Fund for Excellence Expense	11051007	\$0	\$75,000	\$0	\$75,000	\$0	\$0	\$0
Campus Enh - Booziotis	11051008	\$500	\$500	. \$0	\$0	\$0	\$0	\$0
PF - Official Function	11051010	. \$0	\$75,000	\$0	\$75,000	\$0	. \$0	\$0
EEF - Employee Services Award	11051011	. \$0	\$21,000	\$0	\$21,000	\$0	\$0	\$0
Davidson-Gundy Alumni Ctr	11051012	\$81,419	\$81,419	\$0	\$0	\$0	\$0	\$0
Accor Enhancement	11051013	\$727	\$727	\$0	. \$0	\$0	, \$0	\$0
Campus Enh - Mitchell	11051014	\$628	\$628	\$0	\$0	\$0	\$0	\$0
Kain Memorial Fund	11051015	\$626	\$626	\$0	\$0	\$0	\$0	\$0
Campus Enh - Ritter	11051016	\$663	\$663	\$0	\$0	\$0	\$0	\$0
Campus Enh - Claudia E Tatum	11051017	\$531	\$531	\$0	\$0	\$0	\$0	\$0
Mcdermott Scholars Alumni Asso	11051018	\$2,868	\$2,868	\$0	\$0	\$0	\$0	. \$0
Campus Enh - Scherry Johnson	11051019	\$567	\$567	\$0	\$0	\$0	\$0	\$0
Campus Enh - Cantrell	11051020	\$567	\$567	\$0	* \$ 0	. \$0	\$0	\$0
Campus Enh - Victor L Worsfold	11051021	\$580	\$580	\$0	\$0	\$O ·	\$0	\$0
Conley Campus Enhanc	11051022	\$626	\$626	\$0	\$0	. \$0	·\$0	\$0
Rhodes Campus Enhanc	11051023	\$6,112	\$6,112	\$0	\$0	\$0	\$0	\$0
Campus Enhancement 2	11051024	\$6,327	\$6,327	\$0	, \$0	\$0	\$0	\$0
II Founders Leadership Program	11051026	\$31,519	\$31,519	\$0	\$0	\$0	\$0	\$0
EEF - Alumni Funds	11051027	\$0	\$50,000	\$0	\$50,000	\$0	\$0	\$0
EEF - VPIR	12051000	\$0	\$10,000	\$0	\$10,000	\$0	\$0	\$0
EEF - VPRCE Disc	14051000	\$0	\$10,000	\$0	\$10,000	\$0	\$0	\$0
D Chair - E5 DEE Wyly	14551002	\$12,551	\$12,551	\$0	\$0	\$ 0	\$0	\$0
Crystal Charity Ball	14551002	\$15,490	\$15,490	\$0	\$0	\$0	\$0	\$0
Berman Lectures	14551003	\$4,904	\$4,904	\$0	\$0	\$0	\$0	\$0
D Chair - Pickens	14551007	\$99,717	\$99,717	\$0	\$0	\$0	\$0	\$0
D Chair - E5 B Smith	14551019	\$88,560	\$93,683	\$0	\$0	(\$5,123)	\$5,123	\$0

DEPARTMENT	COST CENTER	ESTIMATED INCOME	BUDGETED EXPENSES	DEBT SERVICE	OTHER	EXCESS INCOME	BEGINNING BALANCE	ENDING BALANCE
DU Chair - Dee Wyly	14551021	\$232,036	\$232,036	\$0	\$0	\$0	\$0	\$0
Opp Fund - Lee Roy Jordan	14551021	\$2,558	\$2,558	\$0	\$0	\$0	\$0	\$0
Opp Fund - Daryl Johnston	14551023	\$2,558	\$2,558	\$0	\$0	\$0	\$0	\$0
Opp Fund - Buck Horn	14551024	\$3,073	\$3,073	\$0	\$ 0	\$0	\$0	\$0
Chair - Debbie & Jim Francis	14551025	\$25,244	\$35,820	\$0	\$0	(\$10,576)	\$10,576	\$0
Opp Fund - Laurie G Glasgow	14551027	\$997	\$997	\$0	\$0	\$0	\$0	\$0
Other Hamon For Veteran Suppor	14551028	\$47,403	\$145,367	\$0	\$0	(\$97,964)	\$97,964	\$0
Spieth Family Foundation Opp	14551029	\$2,251	\$2,251	\$0	\$0	\$0	\$0	\$0
EEF - Pubic Affairs DOE	16051000	\$0	\$25,000	\$0	\$25,000	\$0	\$0	\$0
EEF - Public Affairs Spons	16051001	\$0	\$25,000	\$0	\$25,000	\$0	\$0	\$0
Keith-Huckaba Student Support	17051002	\$1,620	\$1,620	\$0	\$0	\$0	\$0	\$0
Scholar - Montemayor Endowment	17051003	\$791	\$791	\$0	\$0	\$0	. \$0	\$0
EEF - VP Div Div Speaker	17051005	\$0	\$39,500	\$0	\$39,500	\$0	\$0	\$0
Scholar - Northwood Club	17051008	\$10,680	\$10,680	\$0	\$0	\$0	\$0	\$0
EEF - Military & Veteran ERG	17051009	\$0	\$1,500	. \$0	\$1,500	. \$0	\$0	\$0
EEF - Outd ERG	17051010	\$ 0	\$1,500	\$0	\$1,500	\$0	\$0	\$0
EEF - Young Professionals ERG	17051011	\$0	\$1,500	\$0	\$1,500	\$0	\$0	\$0
EEF - Black Staff & Fac ERG	17051012	\$0	\$1,500	\$0	\$1,500	\$0	\$0	\$0
EEF - Latino Fac & Staff ERG	17051013	\$0	\$1,500	\$0	\$1,500	\$0	\$0	\$0
EEF - Women ERG	17051014	\$0	\$1,500	\$0	\$1,500	\$0	\$0	\$0
EEF - Advising ERG	17051015	\$0	\$1,500	\$0	\$1,500	\$0	. \$0	\$0
Scholar - Lundell Textbk	18051002	\$1,873	\$1,873	\$0	\$0	\$0	\$0	\$0
Scholar - S Leavell	18051003	\$17,869	\$17,869	\$0	\$0	\$0	\$0	\$0
Scholar - Richardson Women Clb	18051004	\$1,174	\$1,174	\$0	\$0	\$0	. \$0	\$0
Scholar - Greater TX Fnd Endo	18051005	\$6,111	\$6,111	\$0	\$0	\$0	\$0	\$0
Scholar - Alumni Assoc Fund	18051006	\$3,636	\$3,636	\$0	/ \$0	\$0	\$0	\$0
Scholar - Clark Pres	18051007	\$8,389	\$8,389	\$0	\$0	\$0	\$0	\$0
Scholar - Caddell	18051010	\$3,409	\$3,409	. \$0	\$0	\$0	\$0	\$0
Scholar - Henry Memorial	18051012	\$1,373	\$1,373	\$0	\$0	\$0	\$0	\$0
Scholar - Seekri	18051015	\$710	\$710	\$0	\$0.	\$0	\$0	\$0
Scholar - Robert W Best Fund	18051016	\$5,251	\$5,251	\$0	\$0	\$0	\$0	\$0
Scholar - Steunebrink	18051017	\$4,550	\$4,550	\$0	\$0	, \$0	\$0	\$0
Scholar - Minnie K. Patton	18051023	\$4,825	\$4,825	\$0	\$0	\$0	\$0	\$0
EEF - VP Enrollment Mgmt	18051025	\$0	\$5,000	\$0	\$5,000	\$0	\$0	\$0
Scholar - NASIM Foundation	18051026	\$1,193	\$1,193	\$0	\$0	\$0	\$0	\$0
Scholar - Soc of Iran-American	18051027	\$1,634	\$1,634	\$0	\$0	\$0	\$0	\$0
Scholar - Morgan/Dunlop Schola	18051028	\$1,219	\$1,219	\$0	\$0	\$0	\$0	\$0
Scholar - Presidential Achieve	18051029	\$139,562	\$139,562	\$0	\$0	\$0	\$0	\$0
Scholar - Judy and Larry Sall	18051031	\$4,643	\$4,643	\$0	\$0	\$0	\$0	\$0
Fellowship - Ivan Sotelo	18051032	\$1,161	\$1,161	\$0	\$0	\$0	\$0	\$0
Scholar - Moller Endowed	18051033	\$5,180	\$5,180	\$0	\$0	\$0	\$0	\$0
EEF - VP Comm	19051000	\$0	\$10,000	\$0	\$10,000	\$0	\$0	\$0
D Chair - EO Green MCD	21051010	\$60,226	\$60,226	\$0	\$0	\$0	\$0	\$0
D Chair - EO Green Sysbio 2	21051016	\$146,373	\$146,373	\$0	\$0	\$0	\$0	\$0
Prof - E0 Green Sysbio 2	21051017	\$11,563	\$11,563	\$0	\$0	\$0	\$0	\$0
Prof - E2 Green Sysbio 3	21051018	\$11,563	\$11,563	\$0	\$0	\$0	\$0	\$0
Prof - E2 Green Sysbio 1	21051020	\$11,352	\$11,352	\$0	\$0	.\$0	\$0	\$0
Grn Dist Lect Series	21051021	\$16,393	\$16,393	\$0	\$0	. \$0	\$0	\$0

DEPARTMENT	COST CENTER	ESTIMATED INCOME	BUDGETED EXPENSES	DEBT SERVICE	OTHER	EXCESS INCOME	BEGINNING BALANCE	ENDING BALANCE
Scholar - Green Endw Schlar Fd	21051022	\$42,462	\$42,462	\$0	\$0	\$0	\$0	\$0
Chair - E5 Green Sysbio 3	21051038	\$56,771	\$56,771	\$0	\$0	\$0	\$0	\$0
Chair - E2 Green Sysbio 2	21051040	\$75,687	\$75,687	\$0	\$0	\$0	\$0	° \$0
XO AA Prog Supp	21051043	\$0	\$10,000	\$0	\$10,000	\$0	\$0	\$0
EEF - Kusch Lectures	21051044	\$0	\$5,000	\$0	\$5,000	\$0	\$0	\$0
Scholar - Cecil Green Quasi	21051048	\$29,622	\$29,622	\$0	\$0	\$0	\$0	\$0
Fac Fellow - Scholars Prog #5	21051049	\$14,191	\$14,191	\$0	\$0	\$0	\$0	. \$0
F Fellow - McDermott Prof #6	21051050	\$14,191	\$14,191	\$0	\$0	\$0	\$0	\$0
F Fellow - McDermott Prof #7	21051051	\$14,191	\$14,191	\$0	\$0	\$0	\$0	\$0
F Fellow - McDermott Prof #8	21051052	\$14,191	\$14,191	\$0	\$0	\$0	\$0	\$0
F Fellow - McDermott Prof #9	21051054	\$14,065	\$14,065	\$0	\$0	\$0	\$0	\$0
F Fellow - McDermott Prof #10	21051055	\$6,099	\$6,099	\$0	\$0	. \$0	\$0	\$0
Jonsson School Alumni Opp Fund	21051056	\$679	\$679	\$0	\$0	\$0	. \$0	\$0
EEF - Fresh Convocation	21051057	\$0	\$15,000	\$0	\$15,000	\$0	\$0	\$0
Scholar - Archer Alumni	21051058	\$986	\$986	\$0	\$0	\$0	\$0	\$0
Scholar-Carlson Scholarship QR	21051059	\$8,059	\$8,059	\$0	\$0	\$0	\$0	\$0
Archer Center Trust Friends	21051061	\$1,008	\$1,008	\$0	\$0	\$0	\$0	\$0
Archer Center Quasi Endowment	21051062	\$26,948	\$26,948	\$0	\$0	\$0	\$0	\$0
Scholar - Todd M. Hill Alumni	21051063	\$539	\$539	\$0	\$0	\$0	\$0	\$0
Funk Charitable Foundation End	21051064	\$4,464	\$4,464	\$0	\$0	\$0	\$0	\$0
Romano Emergency Scholar Fund	21051065	\$452	\$452	\$0	\$0	\$0	\$0	\$0
Scholar - Dr. Marilyn Harris	21051066	\$185	\$185	\$0	\$0	\$0	\$0	\$0
D Chair - Undergraduate	21251004	\$28,956	\$28,956	\$0	\$0	\$0	\$0	\$0
Scholar - Pinch Undergraduate	21251005	\$10,323	\$10,323	\$0	\$0	\$0	\$0	\$0
DU Chair - E. O 'Donnell	21351001	\$146,785	\$146,785	\$0	\$0	\$0 ·	\$0	\$0
D Chair - E. O 'Donnell	21351002	\$48,928	\$48,928	\$0	\$0	\$0	\$0	. \$0
D Chair - E. O 'Donnell 2	21351003	\$48,928	\$48,928	\$0	\$0	\$0	\$0	\$0
D Chair - E. O 'Donnell 3	21351004	\$48,928	\$48,928	\$0	\$0	\$0	\$0	\$0
D Chair - E. O 'Donnell 4	21351005	\$48,928	\$48,928	\$0	\$0	\$0	\$0	\$0
Fellow - Edith O 'Donnell GR	21351006	\$342,498	\$342,498	\$0	\$0	\$0	\$0	\$0
The Edith O 'Donnell Institue	21351007	\$143,730	\$143,730	\$0	\$0	\$0	\$0	\$0
Prof - El K R Cecil	21351009	\$9,900	\$9,900	\$0	\$0	\$0	\$0	\$0
D Chair - El M Mcdermott	21351010	\$58,084	\$58,084	\$0	\$0	\$0	\$0	\$0
Other R Bretell Lectureship Aw	21351012	\$99,811	\$99,811	\$0	\$0	\$0	\$0	\$0
Biomedical Devices Fund	21451004	\$538,137	\$611,406	\$0	\$0	(\$73,269)	\$73,269	\$0
Mclemore End Fund	21551001	\$6,715	\$6,715	\$0	\$0	\$0	\$0	\$0
Air America Holding Fund	21551002	\$10,643	\$10,643	\$0	\$0	\$0	\$0	\$0
Aviation Library Fund	21551003	\$46,510	\$46,510	\$0	. \$0	\$0	\$0	\$0
Jalonick Memorial Fund	21551004	\$8,732	\$8,732	\$0	\$0	\$0	\$0	\$0
Friends Library Endw	21551005	\$1,678	\$1,678	\$0	\$0	\$0	\$0	\$0
Philatelic Res Fund	21551006	\$33,347	\$33,347	\$0	\$0	\$0	\$0	\$0
Doolittle Library	21551007	\$4,901	\$4,901	\$0	\$0	\$0	\$0	\$0
Library Enhancements	21551008	\$11,161	\$11,161	\$0	\$0	\$0	\$0	. \$0
Opp Fund - Hamilton	21551009	\$2,107	\$2,107	\$0	\$0	\$ 0	\$0	\$0
Opp Fund - James & J. Davilla	21551010	\$757	\$757	\$0	\$0	\$0	\$0	\$0
Opp Fund - Jan Collmer	21551012	\$527	\$527	\$0	\$0	\$0	\$0	\$0
Opp Fund - Judy & Larry Sall	21551013	\$828	\$828	\$0	\$0	\$0	\$0	\$ 0
Opp Fund - Miriam Watson	21551014	\$1,346	. \$1,346	\$0	\$0	\$0 .	\$0	\$0

		ESTIMATED	BUDGETED	DEBT	OWNER	EXCESS	BEGINNING BALANCE	ENDING BALANCE
DEPARTMENT	COST CENTER	INCOME	EXPENSES	SERVICE	OTHER	INCOME		
Madeline Safley/Clare Derey	21551015	\$940	\$940	\$0	\$0	\$0	\$0	\$0 20
Twirly Birds Endowment	21551016	\$663	\$663	\$0	· \$0	\$0	\$0	\$0
Fellow - Daniel	21651001	\$1,560	\$1,560	\$0	\$0	\$0	\$0	\$0
Betty Gifford GR Scholar	21651002	\$11,549	\$11,549	\$0	\$0	\$0	\$0	. \$0
XO GS Program Support	21651003	\$0	\$7,000	\$0	\$7,000	\$0	\$0	\$0
EEF Johnson Chair Graduate Edu	21651004	\$0	\$25,000	\$0	\$25,000	\$0	\$0	\$0
DU Chair - CVL BBS	21851001	\$146,768	\$146,768	\$0	\$0	\$0	\$0	\$0 • ~
Booziotis Fund	21851004	\$5,335	\$5,335	\$0	\$0	\$0	\$0	\$0
Opp Fund - Pomberg & Hammer	21851005	\$1,570	\$1,570	\$0	\$0	\$0	\$0	\$0
. EEF - Unrestricted CVL	21851006	\$0	\$5,000	\$0	\$5,000	\$0	\$0	\$0
Other Asche Fund	21851007	\$2,018	\$2,018	\$0	\$0	\$0	\$0	\$0
Booziotis Neuroscience Lecture	21851008	\$2,502	\$2,502	\$0	\$0	\$0	\$0	\$0
Booziotis Public Lecture Aging	21851009	\$11,704	\$11,704	\$0	\$0	\$0	\$0	\$0
Holocaust Library Collection	21951000	\$15,260	\$15,260	\$0	\$0	\$0	\$0	\$0
Ackerman Ctr For Holocaust	21951001	\$67,489	\$67,489	\$0	\$0	\$0	\$0	\$0
Einspruch Lectures	21951002	\$18,744	\$18,744	\$0	\$0	\$0	\$0	\$0
D Chair - Feinberg	21951003	\$35,244	\$35,244	\$0	. \$0	\$0	\$0	\$0
Fellow - Belo	21951004	\$3,916	\$3,916	\$0	\$0	\$0	\$0	\$0
Chair - Lewis Holo	21951005	\$32,867	\$32,867	.\$0	\$0	\$0	\$0	\$0
Prof - Rabin	21951007	\$10,005	\$10,005	\$0	\$0	\$0	\$0	\$0
Fellow - Mala & A. Einspruch	21951009	\$1,877	\$1,877	\$0	\$0	\$0	\$0	\$0
Opp Fund - Schuman-Ellman	21951010	\$944	\$944	\$0	\$0	\$0	\$0	. \$0
Fellow - Mike Jacobs in Holo	21951011	\$1,556	\$1,556	\$0	\$0	\$0	\$0	\$0
Rsch Supp - Ozsvath Research	21951012	\$15,291	\$15,291	\$0	\$0	\$0	\$0	\$0
Fellow - Zsuzsanna Ozsvath	21951014	\$5,003	\$5,003	\$0	\$0	\$0	\$0	\$0
Ackerman Center Conf and Lec	21951015	\$1,215	\$1,215	\$0	\$0	\$0	\$0	. \$0
Prof - Wald Prof in Holocaust	21951016	\$4,509	\$4,509	\$ 0	\$0	\$0	\$0	\$0
Schwarz Endowment in Holocaust	21951017	\$1,148	\$1,148	\$0	\$0	\$0	\$0	\$0
Gundy Family Endw in Holocaust	21951018	\$682	.\$682	\$0	\$0	\$0	\$0	\$0
RFTF2: Researching for future	21951019	\$449	\$449	\$0	\$0	\$0	\$0	\$0
Barnett Scholars' Conf Endowme	21951020	\$1,683	\$1,683	\$0	\$0	\$0	\$0	\$ 0
Max and Florence Wolens Rsch	21951021	\$2,929	\$2,929	\$0	\$0	\$0	\$0	\$0
Green Center Library	22051001	\$4,646	\$4,646	\$0	\$0	\$0	\$0	\$0
Thomsen Fund Honors College	22051002	\$80,660	\$80,660	\$0	\$0	\$0	\$0	\$0
Victor Worsfold Grant Program	22051003	\$1,952	\$1,952	, \$O	. \$0	\$0	\$0	\$0
Chair - McDermott Cook Honors	22051004	\$28,956	\$28,956	\$0	.\$0	\$0	\$0	\$0
McDermott Undergraduate Resear	22051005	\$502,305	\$502,305	\$0	\$0	\$0	\$0	\$0
Clark - Memorial Fund	22051006	\$99,573	\$99,573	\$0	\$0	\$0	\$0	\$0
Scholar - Armstrong R	31051001	\$20,722	\$20,722	\$0	\$0	\$0	\$0	\$0
Lord Taylor Art Bn	31051002	\$1,932	\$1,932	\$0	\$0	\$0	\$0	\$0
Scholar - Jordan Schl Arts	31051003	\$13,014	\$13,014	\$0	\$0	\$0	\$0	\$0
Prof - El Rockover	31051004	\$9,764	\$9,764	\$0	\$0	\$0	\$0	\$0
Prof - El Watson	31051005	\$12,227	\$12,227	\$0	\$0	\$0	\$0	\$0
Bone Creative Writin	31051006	\$870	\$870	\$0 .	\$0	\$0	\$0	\$0
Chair - E1 A A MCD	31051007	\$31,757	\$31,757	. \$0	\$0	\$0	\$0	\$0
Chair - El A H MCD	31051009	\$32,001	\$32,001	\$0	\$0	\$0	\$0	\$0
Scholar - Nelsen Writing	31051010	\$1,761	\$1,761	\$0	\$0	\$0	\$0	\$0
Prof - Cleveland	31051011	\$8,641	\$8,641	\$0	\$0	\$0	.\$0	\$0

	· ·	ESTIMATED	BUDGETED	DEBT	OWNER	EXCESS	BEGINNING	ENDING BALANCE
DEPARTMENT	COST CENTER	INCOME	EXPENSES	SERVICE	OTHER	INCOME	BALANCE	
Opp Fund - In Honor Dean Kratz	31051013	\$1,358	\$1,358	\$0	\$0 00	\$0	\$0	\$0
Opp Fund - Betty Bitsy Carter	31051014	\$773	\$773	\$0	, \$ 0	\$0 • • •	\$0 •••	\$0
Opp Fund - Robinson S of A&H	31051015	\$2,418	\$2,418	\$0	\$0	\$0	\$0	\$0
Frank R Rossiter Book Award	31051016	\$494	\$494	\$0	\$0	\$0	\$0	\$0
Rsch - Genice Rabe Historical	31051017	\$2,510	\$2,510	\$0	\$0	\$0	\$0	\$0
Opp Fund - Sabine Madriguera	31051019	\$497	\$497	\$0	\$0	\$ 0	\$0	\$0
Opp Fund - Jelcy & C Romberg	31051027	\$482	\$482	\$0	\$0	\$0	\$0	\$0
Deans Discretionary	31051028	\$0	\$7,000	\$0	\$7,000	\$0	\$0	\$0
X1 Founders Prof	31051029	\$0	\$20,000	\$0	\$20,000	\$0	\$0	\$0
A&H Ashbel Smith 2	31051030	\$0	\$25,000	\$0	\$25,000	\$0	\$0	\$0
Scholar - Elterman	31051602	\$1,783	\$1,783	\$0	\$0	\$0	\$0	\$0
Professor - Stephen Rabe	31051603	\$4,773	\$4,773	\$0	\$0	\$0	\$0	\$0
A&H Scholar in Residence Prgrm	31051604	\$4,213	\$4,213	\$0	\$0	\$0	\$0	\$0
EEF - A&H Perform Arts	31251002	\$0	\$75,000	\$0	\$75,000	\$0	\$0	\$0
Opp Fund - Lynn & Tom Mcintire	32051001	\$1,258	\$1,258	\$0	\$0	\$0	\$0	\$0
Opp Fund - NS&M in Honor	32051005	\$1,313	\$1,313	\$0	\$0	\$0	\$0	\$0
Scholar - Ray Allum Math & Phy	32051006	\$558	\$558	\$0	\$0	\$0	\$0	\$0
D Chair - In NS&M 2	32051008	\$58,707	\$58,707	\$0	\$0	\$0	\$0	\$0
D Chair - In NS&M 1 Operating	32051009	\$58,707	\$58,707	\$0	\$0	\$0	\$0	\$0
Opp Fund - Anvar & N Zakhidov	32051010	\$509	\$509	\$0	\$0	\$0	\$0	\$0
Fellow - Mei Lein	32051011	\$5,247	\$5,247	\$0	\$0	\$0	\$0	\$0
Scholar - Dr John Jagger	32051012	\$7,901	\$7,901	\$0	\$0	\$0	\$0	\$0
Fellow -W B Hanson for Physics	32051014	\$1,193	\$1,193	\$0	\$0	\$0	\$0	\$0
Ester & Duck Yang Scholarship	32051016	\$4,712	\$4,712	\$0	\$0	\$0	\$0	\$0
D U Chair - Johnson	32051017	\$90,871	\$90,871	\$0	\$0	\$0	\$0	\$0
Chair - Johnson #7	32051018	\$22,443	\$22,443	\$0	\$0	\$0	\$0	. \$0
Chair - Johnson #6	32051019	\$22,443	\$22,443	\$0	\$0	\$0	\$0	\$0
Chair - Johnson #5	32051020	\$22,443	\$22,443	\$0	\$0	\$0	\$0	\$0
Chair - Johnson #1	32051021	\$22,443	\$22,443	. \$0	\$0	\$0	\$0	\$0
Chair - Johnson #2	32051022	\$22,443	\$22,443	\$0	\$0	\$0	\$0	\$0
Chair - Johnson #3	32051023	\$22,443	\$22,443	\$0	\$0	\$0	\$0	\$0
Chair - Johnson #4	32051024	\$22,443	\$22,443	\$0	\$0	\$0	\$ 0	\$0
Scholar - Julia Van Nes	32151003	\$2,312	\$2,312	\$0	\$0	\$0	\$0	\$0
Fellow - Excellence En 2	32151004	\$118,328	\$118,328	\$0	\$0	\$0	\$0	\$0
Prof - E2 Lundell	32151006	\$38,102	\$123,506	\$0	\$0	(\$85,404)	\$85,404	\$0
NMSI UTeach Endowment	32151009	\$51,168	\$51,168	\$0	\$0	\$0	\$0	\$0
Excellence Res End 2	32151009	\$41,410	\$41,410	\$0	\$0	\$0	\$0	\$0
McMechan Student	32151011	\$3,361	\$3,361	\$0	\$0	\$0	\$0	\$0
Scholar - Moore Grad Chemistry	32251007	\$526	\$526	\$0	\$0	\$0	\$0	\$0
D Chair - E2 Welch Chem 2	32251007	\$162,436	\$162,436	\$0	\$0	\$0	\$0	\$0
D Chair - E2 Green Sysbio 1	32251000	\$120,476	\$120,476	\$0	\$0	\$0	\$0	\$0
Opp Fund - Dean & Cindy Sherry	32251009	\$613	\$613	\$0	\$0 ·	\$0	\$0	\$0
Scholar - Dallas Gem Min Schol	32351012	\$5,015	\$5,015	\$0 \$0	\$0 \$0	\$0 \$0	\$0	\$0
Scholar - Scales Schl Geoscien	32351002	\$2,363	\$2,363	\$0 \$0	\$0 \$0	\$0 \$0	\$0	\$0
				\$0 \$0	\$0 \$0	\$0 \$0	\$0 \$0	\$0 \$0
Scholar - Wilhelm Mem Fund	32351005	\$18,424	\$18,424	\$0 \$0	\$U \$0	\$0 \$0	\$0. \$0.	\$0 \$0
Scholar - Urban	32351007	\$1,251	\$1,251		•	· ·	\$0. \$0	\$0 \$0
Fellow - Hales	32351008	\$15,788	\$15,788	\$0	\$0	\$0		\$0 \$0
Geoscience Program Unres	32351009	\$9,685	\$9,685	\$0	\$0	\$0	\$0	\$0

		7.00T 0.00D	BUDGETED	DEBT	. (,	EXCESS	BEGINNING	ENDING
DEPARTMENT	COST CENTER	ESTIMATED INCOME	EXPENSES	SERVICE	OTHER	INCOME	BALANCE	BALANCE
Scholar - Oppenheim	32351011	\$1,009	\$1,009	\$0	\$0	\$0	\$0	\$0
Scholar - Kristian Soegaard	32351012	\$1,079	\$1,079	\$ 0	\$0	\$0	\$0	\$0
Opp Fund - Schwartz	32351012	\$1,897	\$1,897	\$0	\$0	\$0	\$0	\$0
Opp Fund - Schwartz Opp Fund - Qingming Yang	32351015	\$536	\$536	\$0	\$0	\$0	\$0	\$0
Opp Fund - Geosci Alum Energy	32351016	\$871	\$871	\$0	\$0	\$0	\$0	\$0
Richard M Mitterer Excellence	32351017	\$602	\$602	\$0	\$0	\$0	\$0	\$0
Petroleum Geo Fund	32351017	\$750	\$750	\$0	\$0	\$0	\$0	\$0
	32351024	\$2,535	\$2,535	\$0	\$0	\$0	\$0	\$0
Opp Fund - Gaynor	32351026	\$572	\$572	\$0	\$0	\$0	\$0	\$0
Opp Fund - Geissman Geoscience	32351028	\$599	\$599	\$0	\$0	\$0	\$0	\$0
Opp Fund - Dist Alum Awd Honor	32351028	\$528	\$528	\$0	\$0	\$0	, \$0	\$0
Opp Fund - Geoclub Legacy		\$490	\$490	\$0	\$0	\$0	\$0	\$0
Opp Fund - Scott Garrick	32351031	\$0	\$25,000	\$0	\$25,000	\$0	\$0	\$0
X2 IDA Green Prof	32351032	\$1,487	\$1,487	\$0	\$0	\$0	\$0	\$0
Fellow - Carter Masters Fund	32351033	\$714	\$714	\$0	\$0	\$0	\$0	\$0
Roy Clowes Mem Fund	32551013		\$1,893	\$0	\$0	\$0	\$0	\$0
Scholar - Harris Memorial Fund	32551014	\$1,893	\$1,693	\$0	\$0 \$0	\$0	\$0	\$0
D Chair - EO Green Sysbio 3	32551015	\$120,476		\$0	\$0	\$0	\$0	. \$0
D Chair - E2 Welch Chem 1	32651004	\$157,494	\$157,494	\$0	\$0	\$0	\$0	\$0
Scholar - Macdiarmid	32651005	\$2,551	\$2,551	\$0 \$0	\$0 \$0	\$0	\$0	\$0
Margie Renfrow Scholarship Fun	32751006	\$2,242	\$2,242	\$0 \$0	\$0 \$0	\$0	\$0	\$0
Fellow - Min Li and Dora S Lee	32751007	\$1,806	\$1,806		\$0	\$0	\$0 \$0	s0
Scholar - UTH GR TX Foundation	32851003	\$8,326	\$8,326	\$0	\$0 \$0	\$0	\$0	\$0
Hamon Charitable UTeach	32851004	\$18,764	\$18,764	\$0		\$0 \$0	\$0 \$0	\$0 \$0
TI Foundation UTeach Dallas	32851005	\$7,951	\$7,951	\$0 •••	\$0		\$0 \$0	\$0
6th Tellabs - Endowment	32851006	\$4,904	\$4,904	\$0	\$0	\$0 \$0	\$0 ·	\$0 \$0
Opp Fund - Drake Science/Math	32851008	\$626	\$626	\$0	\$0	, -	\$0 \$0	\$0 \$0
UTeach	32851009	\$14,873	\$14,873	\$0 	\$0 • • • • • • • • • • • • • • • • • • •	\$ 0		\$0 \$0
William B Hanson Student Suppo	32951007	\$536	\$536	\$0	\$0	\$0	\$0	\$0 \$0
Scholar - Shukla Memorial Fund	33051001	\$3,403	\$3,403	\$0	\$0	, \$0	\$0	, -
Scholar - Hoch	33051002	\$1,428	\$1,428	\$0	\$0	\$0	\$0	\$0
Prof - X3 Shukla	33051003	\$7,494	\$7,494	\$0	\$0	\$0	\$0	\$0
Scholar - Kain	33051004	\$1,710	\$1,710	\$0	\$0	\$0	\$0	\$0
Scholar - Charles C Mckinney	33051006	\$11,998	\$11,998	\$0	\$0	\$0	\$0	\$0
Scholar - Parson	33051007	\$1,092	\$1,092	. \$0	\$0	\$0	\$0	\$0
Prof - X3 Kain	33051008	\$8,607	\$8,607	\$0	\$0	\$0	\$0	\$0
Scholar - Rita Mae Kelly	33051009	\$1,012	\$1,012	\$0	\$0	\$0	\$0	. \$0
Scholar - Terry Leaders	33051010	\$2,909	\$2,909	\$0	\$0	\$0	\$0	\$0
Scholar - Fred Hill Endowment	33051011	\$11,136	\$11,136	\$0	\$0	\$0	\$0	\$0
Fellow - Keith Lankford Taylor	33051013	\$2,632	\$2,632	\$0	\$0	\$0	\$0	\$0
Opp Fund - Champagne A - PrLaw	33051014	\$2,112	\$2,112	\$0	\$0	\$0	\$0	\$0
Prof - Robert E Holmes Jr	33051017	\$4,914	\$4,914	\$0	\$0	\$0.	\$0	\$0
X3 Berkner Prof	33051018	\$0	\$25,000	\$0	\$25,000	\$0	\$0	\$0
X3 Prog Supp	33051019	\$0	\$7,000	\$0	\$7,000	\$0	. \$0	\$0
X3 A Smith Prof 1	33051020	\$0	\$25,000	. \$0	\$25,000	\$0	\$0	\$0
X3 A Smith Prof 2	33051021	\$0	\$25,000	\$0	\$25,000	\$0	\$0	\$0
Ashbel Smith GIS #2	33051022	\$0	\$25,000	\$0	\$25,000	\$0	\$0	\$0
Ashbel Smith Economics #1	33051023	\$0	\$25,000	\$0	\$25,000	\$0	\$0	\$0
EEF - Shukla Prof	33051024	\$0	\$25,000	\$0	\$25,000	\$0	\$0	\$0
EPE MINKIG IIVI	33001011		,					

	COCH CINTER	ESTIMATED INCOME	BUDGETED EXPENSES	DEBT SERVICE	OTHER	EXCESS INCOME	BEGINNING BALANCE	ENDING BALANCE
DEPARTMENT	33051025	\$0	\$50,000	\$0	\$50,000	\$0	\$0	\$0
Ashbel Smith EPPS 3	33051025	\$0 \$0	\$25,000	\$0 \$0	\$25,000	\$0	\$0	\$0
Ashbel Smith Political Sci #2	33051026	\$1,160	\$1,160	\$0 \$0	\$25 , 000	\$0	\$0	\$0 \$0
Scholar - McLovin Scholarship	34051001	\$71,448	\$71,448	\$0	\$0 \$0	\$0	\$0	\$0
Chair - E4 Caruth	34051001	\$100,927	\$100,927	. \$0	\$0 \$0	\$0	\$0	\$0
Chair - E4 E Mcdermott			\$1,882	\$0	\$0	\$0	\$0	\$0
Scholar - A L Bass	34051003	\$1,882 \$3,875	\$1,882 \$3,875	\$0	\$0 \$0	\$0 \$0	\$0	÷ \$0
Scholar - Business Navigators	34051004		•	. \$0	\$0 \$0	\$0	\$0	\$0
Prof - E4 World Salute	34051005	\$13,387	\$13,387	. \$0	\$0 \$0	\$0 \$0	\$0 \$0	\$0 \$0
Scholar - Jefflyn Endowment	34051006	\$1,072	\$1,072	\$0 \$0	\$0 \$0	\$0 \$0	\$0	\$0
Scholar - Guisinger Intl	34051007	\$1,285	\$1,285	\$0 \$0	\$0 \$0	۶0 \$0	\$0 \$0	\$0
Scholar - Springate	34051008	\$1,276	\$1,276	\$0 \$0	\$0 \$0	\$0 \$0	. \$0	\$0
Prof - Enthoven	34051009	\$20,028	\$20,028	•		\$0 \$0	\$0 \$0	\$0 \$0
Chair - Jindal School Advisory	34051010	\$27,515	\$27,515	\$0	\$0 \$0	\$0 \$0	\$0	\$0 \$0
Chair - Lars Magnus Ericsson	34051011	\$26,320	\$26,320	\$0			\$0	\$0 \$0
D Prof - Nash	34051012	\$14,497	\$14,497	\$0	\$0	\$0 \$0	\$0 \$0	, ş0 \$0
Chair - Davidson Inf. System	34051013	\$41,900	\$41,900	\$0 22	\$0	, -	\$0 \$0	\$0 \$0
Chair - X4 Davidson Oper Mgmt	34051014	\$41,900	\$41,900	\$0	, \$0	\$0		
Chair - X4 Davidson Accounting	34051015	\$41,900	\$41,900	. \$0	\$0	. \$0	\$0	\$0
Chair - X4 Davidson Marketing	34051016	\$41,900	\$41,900	\$0	\$0	\$0 **	\$0	\$0
Morris Hite Center	34051017	\$142,280	\$142,280	\$0	\$0	\$0	\$0	\$0
Chair - E4 Cecil Ethics	34051018	\$55,560	\$55,560	\$0	\$0	\$0	\$0	\$0
Center for Internal Auditing	34051019	\$55,341	\$55,341	\$0	\$0	\$0	\$0	\$0
Debjyoti and Roshni Goswami En	34051020	\$1,809	\$1,809	\$0	\$0	\$0	\$0	\$0
Opp Fund - Robert & G Hewlett	34051021	\$733	\$733	\$0	\$0	\$0	\$0	\$0
Scholar - Steven W Lyle	34051022	\$659	\$659	\$0	\$0	\$0	\$0	\$0
Scholar - EMBA Class of 2011	34051023	\$1,752	\$1,752	\$0	\$0	\$0	\$0	\$0
Fellow - OP Jindal Graduate	34051024	\$161,170	\$161,170	\$0	\$0	\$0	\$0	\$0
Chair - OP Jindal 2	34051025	\$52,637	\$52,637	\$0	\$0	. \$0	\$0	\$0
Chair - OP Jindal 1	34051026	\$55,138	\$55,138	\$0	\$0	\$0	\$0	\$0
Fellow - Davidson Graduate	34051027	\$193,186	\$193,186	\$0	\$0	\$0	\$0	\$0
Scholar - HilltopSecurities	34051029	\$1,387	\$1,387	\$0	\$0	\$0	\$0	\$0
Scholar - K & H Al-Tabatabaie	34051031	\$1,750	\$1,750	\$0	\$0	\$0	\$0	\$0
Chair - OP Jindal 3	34051032	\$53,398	\$53,398	\$0	\$0	\$0	\$0	\$0
Chair - OP Jindal 4	34051033	\$59,975	\$59,975	\$0	\$0	\$0	\$0	\$0
Sch/Fellow - David L Holmberg	34051034	\$5,282	\$5,282	\$0	\$0	\$0	. \$0	\$0
Prof - Constantine Konstance	34051036	\$14,275	\$14,275	\$0	\$0	\$0	\$0	\$0
Fellow - Lars Magnus Ericsson	34051039	\$9,880	\$9,880	\$0	\$0	\$0	\$0	\$0
Scholar - Lars Magnus Ericsson	34051040	\$3,301	\$3,301	\$0	\$0	\$0	\$0	\$0
Lars Magnus Ericsson for IIE	34051042	\$2,651	\$2,651	\$0	\$0	\$0	\$0	\$0
Scholar - Tom James Co	34051043	\$1,189	\$1,189	\$0	\$0	\$0	\$0	\$0
Opp Fund - Kevin & Cristi Ryan	34051044	\$543	\$543	\$0	\$0	\$0	\$0	\$0
Opp Fund - Clint & Lacy Miller	34051046	\$1,258	\$1,258	\$0	\$0	\$0	\$0	\$0
Opp Fund - Roy C Snodgrass Iv	34051050	\$1,120	\$1,120	\$0	\$0	\$0	\$0	\$0
Opp Fund - Lennox	34051051	\$1,462	\$1,462	\$0	. \$0	\$0	\$0	\$0
Scholar - Intel Scholarship	34051052	\$1,181	\$1,181	\$0	\$0	\$0	\$0	÷ \$0
Fellow - Hicks Faculty	34051053	\$5,278	\$5,278	\$0	\$0	\$0	\$0	\$0
Opp Fund - Ed Pavese	34051054	\$1,054	\$1,054	\$0	\$0	\$0	\$0	\$0
Opp Fund - Henry Schein Dental	34051055	\$796	\$796	\$0	\$0	\$0	\$0	\$0

		ESTIMATED	BUDGETED	DEBT	· ·	EXCESS	BEGINNING	ENDING
DEPARTMENT	COST CENTER	INCOME	EXPENSES	SERVICE	OTHER	INCOME	BALANCE	BALANCE
Scholar - Angelica Barriga	34051056	\$4,080	\$4,080	\$0	\$0	\$0	. \$0	\$0
Naveen Jindal Inst Indo-Americ	34051057	\$77,496	\$77,496	\$0	\$0	\$0	\$0	\$0 \$0
D Prof - Dr Joseph Picken IIE	34051059	\$20,778	\$20,778	\$0	\$0	\$0	\$0 \$0	\$0 \$0
Opp Fund - Wyly Family in IEE	34051060	\$12,590	\$12,590	\$0	\$0	\$0 20		\$0 \$0
Opp Fund - Edgington Family	34051061	\$522	\$522	\$0	\$0	\$0	\$0	\$0 \$0
Opp Fund - International Mgmt	34051062	\$1,615	\$1,615	\$0	\$0	. \$0	\$0	
Scholar - Ebby Halliday Fund	34051064	\$3,288	\$3,288	\$0	\$0	\$0	\$0	\$0 \$0
Opp Fund - Deb & George Carter	34051067	\$1,007	\$1,007	\$0	\$0	\$0	\$0	\$0 \$0
Scholar - Texas Capital Bank	34051068	\$1,752	\$1,752	\$0	\$0	\$0	\$0	
Naveen Jindal Sustaining Excel	34051069	\$143,717	\$143,717	\$0	\$0	\$0	\$0	\$0
Opp Fund - Paycom	34051070	\$1,578	\$1,578	\$0	\$0	\$0	\$0	\$0
Scholar - Gary L Tillett	34051071	\$2,600	\$2,600	\$0	\$0	\$0	\$0	\$0
Fellow - Ansira Marketing Ex	34051073	\$1,256	\$1,256	\$0	\$0	\$0	\$0	\$0
Scholar - Ryan	34051074	\$2,220	\$2,220	\$0	\$0	\$0	\$0	\$0
Stu Award Quinn Veterans	34051075	\$2,621	\$2,621	\$0	\$0	\$0	\$0	\$0
Scholar Brierley Marketing	34051076	\$1,279	\$1,279	\$0	\$0	\$0	\$0	\$0
Bass Scholarship	34051077	\$1,166	\$1,166	\$0	\$0	\$0	\$0	\$0
Fellow- Jasper Arnold III EMBA	34051078	\$1,075	\$1,075	\$0	\$0	\$0	\$0	\$0
Opp Fund - Meade Monger 95	34051079	\$1,567	\$1,567	\$0	\$0	\$0	\$0	\$0
Fellow - MXM Analytics	34051080	\$1,265	\$1,265	\$0	\$0	\$0	\$0	\$0
Scholar - CoreNet Global-North	34051081	\$5,216	\$5,216	\$0	\$0	\$0	\$0	\$0
X4 A Smith Prof 1	34051083	\$0	\$25,000	\$ 0	\$25,000	\$0	\$0	\$0
X4 A Smith Prof 3	34051084	\$0	\$25,000	\$0	\$25,000	\$0	\$0	\$0
X4 A Smith Prof 2	34051085	\$0	\$25,000	\$0	\$25,000	\$0	\$0	\$0
X4 A Smith Prof 4	34051086	\$0	\$25,000	\$0	\$25,000	\$0	\$0	\$0
X4 A Smith Prof 5	34051087	\$0	\$25,000	\$0	\$25,000	\$0	\$0	." \$0
X4 A Smith Prof 6	34051088	\$0	\$25,000	\$0	\$25,000	\$0	\$0	. \$0
X4 A Smith Prof 7	34051089	\$0	\$25,000	\$0	\$25,000	\$0	.\$0	\$0
X4 A Smith Prof 8	34051090	\$0	\$25,000	\$0	\$25,000	\$0	\$0	\$0
Fellow - Salamasick IT Auditor	34051091	\$4,962	\$4,962	\$0	\$0	\$0	. \$0	\$0
Opp Fund - Enterprise Holdings	34051094	\$1,754	\$1,754	\$0	\$0	\$0	\$0	\$0
Scholar - Liberty Mutual	34051096	\$1,746	\$1,746	\$0	\$0	\$0	\$0	\$0
OPP Fund - GTN Tech Staff	34051099	\$1,493	\$1,493	\$0	\$0	\$0	\$0	\$0
Opp Fund - Capital One IIE	34051100	\$5,456	\$5,456	\$0	\$0	\$0	\$0	\$0
Opp Fund - Higginbotham	34051101	\$514	\$514	\$0	\$0	, \$0	. \$0	\$0
DProf - M Redeker	34051102	\$12,859	\$12,859	\$0	\$0	\$0	\$0	\$0
Scholar Mesa EMBA	34051103	\$1,942	\$1,942	\$0	\$0	\$0	\$0	\$0
Fellow - BPS Murthi Fellowship	34051104	\$1,286	\$1,286	\$0	\$0	\$0	\$0	\$0
Scholar - Chinese Leadership	34051106	\$1,321	\$1,321	\$0	\$0	\$0	\$0	\$0
Fellow - Van Wagner Health	34051107	\$13,360	\$13,360	\$0	\$0	\$0	\$0	\$0
Opp Fund CH Robinson Fund	34051108	\$971	\$971	\$0	\$0	\$0	\$0	\$0
Scholar - State Farm Scholar	34051109	\$3,559	\$3,559	\$0	\$0	\$0	\$0	\$0
Hewlett-Packard Enterprise Opp	34051110	\$3,454	\$3,454	\$0	\$0	\$0	\$0	\$0
North American Plastics Opp Fd	34051111	\$500	\$500	\$0	\$0	\$0	\$0	\$0
Gigi Edwards Bryant Scholarshi	34051113	\$1,249	\$1,249	\$0	. \$0	\$0	\$0	\$0
5 Opportunity Fund	34051114	\$497	\$497	* \$0	\$0	\$0	\$0	\$0
MultiView Oppurtunity Fund	34051115	\$500	\$500	\$0	\$0	\$0	\$0	\$0
Scholar/Fellow-Saadia Sheikh	34051116	\$1,167	\$1,167	\$0	\$0	\$0	\$0	\$0

DEPARTMENT	COST CENTER	ESTIMATED INCOME	BUDGETED EXPENSES	DEBT SERVICE	OTHER	EXCESS INCOME	BEGINNING BALANCE	ENDING BALANCE
Fellow - McGregor Scholarship	34051117	\$2,603	\$2,603	\$0	\$0	\$0	\$0	\$0
Intuit Opp Fund for Marketing	34051119	\$499	\$499	\$0	\$0	\$0	\$0	\$0
Texas Mutual Ins Co Opp Fund	34051120	\$959	\$959	\$0	\$0	\$0	\$0	\$ 0
Scholar - Joseph Scholarship	34051122	\$7,327	\$7,327	\$0	\$0	\$0	\$0	\$0
EY Opportunity Fund	34051123	\$1,431	\$1,431	\$0	\$0	\$0	\$ 0	\$0
Fellow - Kieschnick Fellowship	34051124	\$3,833	\$3,833	\$0	\$0	\$0	\$0	· \$0
Travelers OF for Risk Mgt Ins	34051126	\$480	\$480	\$0	\$0	\$0	\$0	\$0
Fellow - Innov & Entrepreneur	34051129	\$1,800	\$1,800	\$0	\$0	\$0	\$0	\$0
Scholar Steven Penson Ldrshp	34051130	\$486	\$486	\$0	\$0	\$0	\$0	\$0
Scholar - CITM Acad Excellence	34051131	\$1,220	\$1,220	\$0	\$0	\$0	\$0	\$0
Prof - George and Fonsa Brody	34051134	\$4,728	\$4,728	\$0	\$0	\$0	\$0	\$0
Vela Wood Opp Fund	34051136	\$468	\$468	\$0	\$0	\$0	\$0	\$0
Workday Opp Fd for Prof Sales	34051137	\$929	\$929	\$0	\$0	\$0	\$0	\$ 0
Fellow - AT&T Global Supply	34051141	\$1,165	\$1,165	\$0	\$0	\$0	\$0	\$0
Scholar - Jindal Student Fund	34051142	\$1,404	\$1,404	\$Ó	\$0	\$0	\$0	\$0
Scholar - State Farm Info Tech	34051143	\$1,616	\$1,616	\$0	\$0	\$0	\$0	\$0
OppFund Palomino IIE	34051144	\$463	\$463	\$0	\$0	. \$0	\$ 0	\$0
Pioneer Natural Resources Opp	34051147	\$909	\$909`	\$0	\$0	\$0	\$0	\$0
Joyce Kirk Coleman Opp Fund	34051147	\$1,142	\$1,142	\$0	\$0	. ş0	\$0	\$0
Scholar/Fellow-Connie Konstans	34051149	\$6,630	\$6,630	\$0	\$0	\$0	\$ 0	\$0
Mike Brodie Family Professor	34051151	\$4,596	\$4,596	\$0	\$0	\$0	\$0	\$0
Capital One Opp Fund - CMC	34051151	\$2,241	\$2,241	\$0	\$0	\$0	. \$0	\$0
Beck Tech Opp for Prof Sales	34051156	\$465	\$465	\$0 \$0	\$0	\$0	\$0	\$0
	34051157	* \$3,407	\$3,407	\$0 \$0	\$0	\$0	\$0	\$0
Interlock Partners Op Fund IIE	34051157	\$914	\$914	\$0	\$0 \$0	\$0	\$0	\$0
Gartner Opp for Prof Sales	34051162	\$2,676	\$2,676	\$0	\$0	\$0	\$0	\$0
Sales Enablement Society Opp		\$1,127	\$1,127	\$0 \$0	\$0	\$0	\$0 \$0	\$0
Sutton Fund for Young Scholars	34051163			\$0 \$0	\$0	\$0	\$0	\$0
Fellow - Michel Honhon	34051164	\$1,119 \$2,310	\$1,119 \$2,310	\$0 \$0	\$0 \$0	\$0 ·	\$0 \$0	\$0
Scholar - LeClaire Marketing	34051173		•	\$0 \$0	\$0	\$0	\$0 \$0	\$ 0
Rsch Supp - Jindal Faculty	34051176	\$4,489	\$4,489	\$0 \$0	\$0	\$0 \$0	\$0 \$0	\$0
Cntr for Prof Sales Op (Q-R)	34051177	\$2,928	\$2,928	\$0 \$0	. ş0 \$0	\$0	\$0 \$0	, \$0 \$0
Scholar-Skip Moore Leadership	34051178	\$2,023	\$2,023	\$0 \$0	\$0 \$0	\$0 \$0	\$0 \$0	\$0
Center for Intrnl Auditing QR	34051180	\$1,857	\$1,857		\$0 \$0	\$0	\$0 \$0	\$0
Graves Global Business Scholar	34051183	\$26,689	\$26,689	\$0 \$0	\$0 . \$0	\$0 \$0	\$0 \$0	\$0
Graves Soc of Emerge Econ Dev	34051184	\$31,332	\$31,332			\$0	\$0 \$0	. \$0
Fellow - Kathryn Stecke Fellow	34051186	\$1,159	\$1,159	\$0	\$0	\$0 \$0	\$0 \$0	\$0
Institute for Exc in Corp Gov	34051187	\$487	\$487	\$0	\$0	\$0 \$0	\$0 \$0	\$0
Liebowitz Professorship in M E	34051190	\$4,765	\$4,765	\$0	\$0	\$0 \$0	\$0 \$0	\$0 \$0
Scholar - Wells Fargo for JSOM	34051193	\$600	\$600	\$0	\$0		\$0 \$0	\$0
Opp Fund - Richardson Liv Magz	34351001	\$599	\$599	\$0	, \$0 0.0	\$0 00	\$0 • \$0	\$0 \$0
Opp Fund - Wingate By Wyndham	34351002	\$671	\$671	\$0	\$0	\$0		\$0 \$0
X4 Founders Prof	34351003	\$0	\$20,000	\$0	\$20,000	\$0	\$0	
Opp Fund Haynes & Boone	34351004	\$1,410	\$1,410	\$0	\$0	\$0	\$ 0	\$0 \$0
Axxess Opp Fund	34351005	\$1,717	\$1,717	. \$0	\$0	. \$0	\$0	\$0 \$0
Goldman Sachs Opp fd for IIE	34351006	\$1,347	\$1,347	\$0	\$0	\$0	\$0	, -
Point B Opp Fund for IIE	34351007	\$928	\$928	\$0	\$0	\$0	\$0	\$0
Bioworld Opp Fund for IIE	34351008	\$2,784	\$2,784	\$0	\$0	\$0	\$0	\$0
Scholar - WC Jackson Endowment	35051007	\$1,793	\$1,793	\$0	\$0	\$0	\$0	\$0

DEPARTMENT	COST CENTER	ESTIMATED INCOME	BUDGETED EXPENSES	DEBT SERVICE	OTHER	EXCESS INCOME	BEGINNING BALANCE	END ING BALANCE
Chair - E5 Johnston	35051008	\$76,879	\$76,879	\$0	\$0	. \$0	\$0	\$0
Scholar - Bio-Behavioral	35051008	\$2,592	\$2,592	\$0	. \$0	\$0	\$0	\$0
	35051009	\$6,771	\$6,771	\$0	\$0	\$0	\$0	\$0
Prof - Martineau Prof - Moller	35051010	\$4,671	\$4,671	\$0	\$0	\$0	\$0	\$0
	35051011	\$7,161	\$7,161	\$0	\$0	\$0	\$0	\$0
Scholar - Redeker Endowment	35051016	\$17,532	\$17,532	so	\$0	\$0	\$0	\$0
Prof - E5 Schepps		\$17,532	\$15,501	\$0 \$0	. \$0	\$0	\$0	\$0
D Prof - Moller Dist BBS	35051019	\$5,570	\$5,570	\$0 \$0	\$0	\$0	\$0	\$0
Prof - Robinson Family Prof	35051022	\$3,570 \$1,599	\$1,599	\$0 \$0	\$0	\$0	\$0	\$0
Moller Teaching Award	35051023	\$531	\$1,599 \$531	\$0	\$0	\$0	\$0	\$0
Opp Fund - Pagett & M Gosslee	35051024	\$531 \$529	\$529	\$0	\$0	\$0	\$0	\$0
Opp Fund - Cochlear Implnt Prg	35051025			\$0 \$0	\$0 \$0	\$0	\$0	\$0
Opp Fund - Dennard P - Pediatr	35051028	\$3,555	\$3,555	\$0 \$0	\$0 \$0	\$0	\$0	\$0
Diane Milot Tucker Std Sup	35051029	\$1,199	\$1,199	\$0 \$0	\$0 \$0	\$0	\$0	\$0
Scholar - Helen Small	35051030	\$2,674	\$2,674	\$0 . \$0	\$0 \$0	\$0 \$0	\$0 \$0	so
Dean Moore Endowment	35051031	\$15,423	\$15,423		\$0 \$0	\$0 \$0.	\$0 \$0	\$0 \$0
Other - Buhrmester Fund	35051033	\$514	\$514	\$0 00	\$0 \$0	\$0, \$0	\$0 \$0	\$0
Robert D Stillman Phd Award	35051034	\$2,112	\$2,112	\$0 •••	· ·	\$0 \$0	\$0 \$0	\$0 \$0
X5 M Jonsson Prof	35051035	\$0	\$25,000	\$0	\$25,000		, şo	\$0 \$0
X5 Prog Supp	35051036	\$0	\$7,000	\$0	\$7,000	\$0	\$0 \$0	\$0 \$0
X5 Founders Prof	35051037	\$0	\$20,000	\$0	\$20,000	\$0		
X5 A Smith Prof 4	35051039	\$0	\$25,000	\$0	\$25,000	\$0	\$0	\$0 \$0
Opp Fund Bert Moore Children	35051040	\$599	\$599	\$0	\$0	\$0	\$0	\$0
Fellow - James C Bartlett, PhD	35051044	\$2,230	\$2,230	\$0	\$0	\$0	\$0	\$0 •••
EEF-A Smith Residual-Underwood	35051045	\$0	\$62,321	\$0	\$0	(\$62,321)	\$62,321	\$0
Bruton Lect Comm Dis	35751001	\$19,813	\$19,813	\$0	\$0	\$0	\$0	\$0
Bruton Trust	35751002	\$5,334	\$5,334	\$0	\$0	\$0	\$0	\$0
Scotta Obenchain Fund	35751003	\$33,706	\$33,706	\$0	\$0	\$0	\$0	\$0
Fund Callier - 2003 CCB	35751012	\$32,782	\$32,782	\$0	\$0	\$ 0	\$0	\$0
Prof - E5 Wolf	35751013	\$6,069	\$6,069	\$0	\$0	\$0	\$0	\$0
Opp Fund - Cochlear Implnt Pgm	35751015	\$787	\$787	\$0	\$0	\$0	\$0	\$0
Opp Fund - Wolf	35751016	\$749	\$749	\$0	\$0	\$0	\$0	\$0
Behavioral and Brain Sciences	35751017	\$534	\$534	\$0	\$ 0	\$0	\$0	\$0
Fellow - Preferred Therapy Svc	35751018	\$1,571	\$1,571	\$0	\$0	\$0	\$0	\$0
Michael Callier Center Directo	35751019	\$23,844	\$29,053	\$0	\$0	(\$5,209)	\$5,209	\$0
EEF - Callier Center for Comm	35751020	\$461,148	\$0	(\$81,565)	(\$482,641)	(\$103,058)	\$103,058	\$0
Opp Fund - Communication Tech	35751021	\$846	\$846	\$0	\$0	\$0	\$0	\$0
Callier Ctr Endow	35751022	\$734,373	\$0	\$0 ·	(\$929,000)	(\$194,627)	\$194,627	. \$0
Fellow - Jerger Research Aud	35751023	\$2,337	\$2,337	\$0	\$0	\$0	\$0	\$0
Callier Cares Luncheon exp	35751024	\$0	\$78,000	\$0	\$78,000	\$0	\$0	\$0
Durrant Family Endowment	35751026	\$953	\$953	\$0	\$0	\$0	\$0	\$0
Lee Wilson Endowment Fund	35751027	\$577	\$577	\$0	\$0	\$0	, \$O	\$0
Shreena Bhakta Camper Scholars	35751028	\$528	\$528	\$0	\$0	\$0	\$0	\$0
EEF - CA Library	35751030	\$0	\$5,000	. \$0	\$5,000	\$0	\$0	\$0
EEF - CA Executive Director	35751031	\$0	\$18,000	\$0	\$18,000	\$0	\$0	\$0
EEF - CA Staff Dev	35751032	\$0	\$43,000	\$0	\$43,000	\$0	\$0	\$0
EEF - CA IT Equipment	35751033	\$0	\$32,600	\$0	\$32,600	\$0	\$0	\$0
EEF - CA Renovations	35751034	\$0	\$338,000	\$0	\$338,000	\$0	\$0	\$0
EEF - CA Board Relations	35751035	\$0	\$9,000	\$0	\$9,000	\$0°	\$0	\$0

DEPARTMENT	COST CENTER	ESTIMATED INCOME	BUDGETED EXPENSES	DEBT SERVICE	OTHER	EXCESS INCOME	BEGINNING BALANCE	ENDING BALANCE
EEF - CA Event	35751036	\$0	\$6,500	\$0	\$6,500	\$0	\$0	\$0
EEF - CA Scholar - BBS AUD SLP	35751037	\$0	\$66,000	\$0	\$66,000	\$0	\$0	\$0
EEF - CA Software Renewal	35751038	\$0	\$14,000	\$0	\$14,000	\$0	\$0	\$0
EEF - CA Infor Dissemt	35751039	\$0	\$30,000	\$0	\$30,000	\$0	\$0	\$0
EEF - CA Development Office	35751040	\$0	\$50,000	\$0	\$50,000	\$0	\$0	\$0
EEF - CA Post Doc Fellow	35751041	\$0	\$130,541	\$0	\$130,541	\$0	. \$0	\$0
EEF - Callier Prize	35751042	\$0	\$5,000	\$0	\$5,000	\$0	\$0	\$0
EEF - CA PhD Scholar Ec	35751043	\$0	\$86,000	\$0	\$86,000	\$0	\$0	\$0
EEF - CA Audio Equip	35751046	\$0	\$100,000	\$0	\$100,000	\$0	. \$0	\$0
EEF - CA Clinical Training Supp	35751050	\$0	\$400,000	\$0	\$400,000	\$0	\$0	\$0
Scholar - Galerstein Endowment	36051001	\$2,049	\$2,049	\$0	\$0	\$0	\$0	\$0
Scholar - Neila Skinner P & T	36051003	\$1,020	\$1,020	\$0	\$0	\$0	\$0	\$0
Opp Fund - Bridge to our Futur	36051004	\$546	\$546	\$0	\$0	\$0	\$0	\$0
Opp Fund - Academic Bridge Pgm	36051005	\$10,790	\$10,790	\$0	\$0	\$0	\$0	\$0
Scholar - Ram Lal Seekri	36051006	\$1,209	\$1,209	\$0	\$0	\$0	\$0	\$0
Scholar - Frances J Eichorst	36051007	\$1,265	\$1,265	\$0	\$0	\$0	\$0	\$0
X6 Prog Supp	36051008	\$0	\$5,000	\$0	\$5,000	\$0	\$0	\$0
Scholar - Van Amburgh	36051009	\$4,951	\$4,951	\$0	\$0	\$0	\$0	\$0
Scholar - Defrank	36051023	\$898	\$898	\$0	\$0	\$0	\$0	\$0
Scholar- Phillip Allen Teacher	36051024	\$1,722	\$1,722	\$0	\$0	\$0	\$0	\$0
Clark - Rsch Elec Eng	37051001	\$26,741	\$26,741	\$0	\$ 0	\$0	\$0	\$0
Chair - E7 Ericcson	37051002	\$65,020	\$65,020	\$0	\$0	\$0	\$0	\$0
Fellow - Excellence En 1	37051005	\$118,328	\$118,328	\$0	\$0	\$0	\$0	\$ 0
Excellence Res End 1	37051006	\$41,410	\$41,410	\$0	\$0	\$0	\$0	\$0
Opp Fund - Prabhu - Jons	37051009	\$2,925	\$2,925	\$0	\$0	\$0	\$0	\$0
Scholar - Lease Endowed School	37051010	\$4,904	\$4,904	\$0	\$0	\$0	\$0	\$0
Fellow - TI Diversity	37051012	\$29,644	\$29,644	\$0	\$0	\$0	\$0	\$0
Chair - E7 Beecherl	37051013	\$49,129	\$49,129	\$0	\$0	\$0	\$0	\$0
Fellow - Beecherl	37051014	\$23,846	\$23,846	\$0	\$0	\$0	\$0	\$0
Fellow - Jonsson Graduate ·	37051016	\$34,776	\$34,776	\$0	\$0	\$0	\$0	\$0
Scholar - Ritter Endowed	37051018	\$2,131	\$2,131	. \$0	\$0	\$0	\$0	\$0
Scholar - Brown	37051019	\$12,125	\$12,125	\$0	\$0	\$0	\$0	\$0
D Prof - Beecherl	37051021	\$14,497	\$14,497	\$0	\$0	\$0	\$0	\$0
D Prof - Beecherl II	37051022	\$14,497	\$14,497	\$0	\$0	\$0	. \$0	\$0
Fellow - IAB Graduate	37051023	\$5,881	\$5,881	\$0	\$0	\$0	\$0	\$0
D Chair - TI Nano	37051024	\$92,268	\$92,268	\$0	\$0	\$0	\$0	\$0
D Chair - TI Nano 2	37051025	\$92,266	\$92,266	\$0	\$0	\$0	\$0	\$0
Scholar - Chang	37051026	\$1,498	\$1,498	\$0	\$0	\$0	\$0	. \$0
EEF - E7 Chair 1	37051027	\$68,066	\$68,066	\$0	\$0	\$0	\$0	\$0
Opp Fund - Krenik	37051028	\$1,242	\$1,242	\$0	\$0	\$0	\$0	\$0
Scholar - The Andrew & Darwin	37051029	\$525	\$525	\$0	\$0	\$0	. \$0	\$0
Scholar - Bruce & L. Gnade Awd	37051030	\$525	\$525	\$0	\$0	\$0	\$0	\$0 • • •
D Chair - Jonsson School	37051034	\$52,919	\$52,919	\$0	\$0	\$0	\$0	\$0
D Chair - TI Bioengineering	37051035	\$53,305	\$53,305	\$0	\$0	\$0	\$0	\$0
DU Chair - TI Bioengineering	37051036	\$106,610	\$106,610	\$0	\$0	\$0	\$0	\$Ô
Chair - Green Sysbio 1	37051038	\$75,687	\$75,687	\$0	\$0	\$0 	\$0	\$0
Scholar - George Grimmer III	37051039	\$1,353	\$1,353	\$0	. \$0	\$0	\$0 • • •	\$0
Scholar - L Dillaha MSEE 97	37051040	\$10,383	\$10,383	\$0	\$0	\$0	\$0	\$0

		ESTIMATED	BUDGETED	DEBT		EXCESS	BEGINNING	ENDING
DEPARTMENT	COST CENTER	INCOME	EXPENSES	SERVICE	OTHER	INCOME	BALANCE	BALANCE
Fellow - Mary & R. Templeton	37051041	\$7,260	\$7,260	\$0	\$0	\$0	\$0	\$0
D Chair - E2 Von Ehr	37051042	\$80,112	\$80,112	\$0	\$0	\$0	\$0	\$0
Prof - EO Green Sysbio 4	37051043	\$11,563	\$11,563	\$0	\$0	\$0	\$0	\$0
Opp Fund - Satyajit Doctor	37051044	\$495	\$495	\$0	\$0 -	\$0	\$0	\$0
Stella Kim Endowment	37051045	\$1,282	\$1,282	\$0	\$0	\$0	\$0	\$0
Mustang Tech School	37051046	\$3,347	\$3,347	\$0	÷ \$0	\$0	\$0	\$0
Jonsson Distinguished Chair	37051049	\$0	\$80,000	\$0	\$80,000	\$0	\$0	\$0
Chair - Haas Operating	37051051	\$0	\$40,000	\$0	\$40,000	\$0	\$0	\$0
Fellow - Kim MS '76 EE	37051052	\$5,304	\$5,304	\$0	\$0	\$0	\$0	\$0
EOF - D Prof Erik Jonsson	37051054	\$0	\$10,000	\$0	\$0	(\$10,000)	\$10,000	\$0
Scholar - Scott Wuensch Mem	37051055	\$1,894	\$1,894	\$0	\$0	\$0	\$0	\$0
Scholar - E and V Argento	37051056	\$1,193	\$1,193	\$0	\$0	\$0	\$0	\$0
Scholar - TI Electrical Engin	37051057	\$9,363	\$9,363	\$0	\$0	\$0	\$0	\$0
Jonsson School Student Support	37051059	\$499	\$499	\$0	\$0	\$0	\$0	\$0
D Chair - E7 Microelec	37051060	\$118,507	\$118,507	\$0	\$0	\$0	\$0	\$0
Opp Fund - Spong	37051061	\$1,018	\$1,018	\$0	\$0	\$0	\$0	\$0
Semmer Endowment	37051062	\$3,684	\$3,684	\$0	÷ \$0	\$0	\$0	\$0
Fellow - Jonsson Grad Scholar	37051065	\$1,561	\$1,561	\$0	\$0	\$0	\$0	\$0
Fellow - Erik Jonsson MS & EN	37051066	\$1,273	\$1,273	\$0	\$0	\$0	\$0	\$0
TI Early Career Award	37051069	\$92,743	\$92,743	\$0	\$0	\$0	\$0	\$0
DU Chair - TI	37151004	\$93,402	\$93,402	\$0	\$0	\$0	. \$0	\$0
Chair - Auciello Prof & Chair	37151008	\$0	\$40,000	\$0	\$40,000	\$0	\$0	. \$0
D Chair - E7 Telecomm	37251001	\$133,026	\$133,026	\$0	\$0	\$0	\$0	\$0
Opp Fund - Kurt Holmes	37451019	\$480	\$480	\$0	\$0	\$0	\$0	\$0
Jonsson Engr 2	37451020	\$85,923	\$85,923	\$0	\$0	\$0	\$0	\$0
X7 A Smith Prof 1	37451022	\$0	\$25,000	\$0	\$25,000	\$0	\$0	\$0
Desmedt Distinguished Professo	37451023	\$0	\$10,000	\$0	\$10,000	\$0	\$0	\$0
EEF Founders Chair in ECS	37451025	\$0	\$50,000	\$0	\$50,000	\$0	\$0	\$0
Chair - Beecherl	37551003	\$28,994	\$61,983	\$0	\$0	(\$32,989)	\$32,989	\$0
Scholar - Jonsson Endowment	37651001	\$114,163	\$114,163	\$0	\$0	\$0	\$0	\$0
Scholar - Excellence Education	37651002	\$85,037	\$85,037	\$0	\$0	\$0	\$0	\$0
Scholar - Marple - Cantrell	37651003	\$1,995	\$1,995	\$0	\$0	\$0	\$0	\$0
Scholar - Williams Comm	37651004	\$11,073	\$11,073	\$0	\$0	\$0	\$0	\$0
Scholar - Van Der Ziel-Graduat	37651006	\$7,982	\$7,982	\$0	\$0	\$0	\$0	\$0
Chair - E7 TI	37851001	\$111,077	\$111,077	\$0	\$0	\$0	\$0	\$0
D Chair - ATEC	38051001	\$102,332	\$102,332	\$0	\$0	\$0	\$0	\$0
F Fellow - ATEC 4	38051002	\$14,671	\$14,671	\$0	\$0	\$0	\$0	\$0
Scholar - Tech Titans School	38051004	\$1,838	\$1,838	\$0	\$0	\$0	\$0	\$0
D Chair - El A&H MCD	38051005	\$60,002	\$60,002	\$0	\$0	\$0	\$0	\$0
F Fellow - ATEC 3	38051006	\$14,671	\$14,671	\$0	\$0	\$0	\$0	\$0
F Fellow - ATEC 2	38051007	\$14,671	\$14,671	\$0	\$0	\$0	\$0	\$0
F Fellow - ATEC 1	38051008	\$14,671	\$14,671	\$0	\$0	\$0	\$0	\$0
DU Chair - ATEC 2	38051009	\$117,367	\$117,367	\$0	\$0	\$0	\$0	\$0
DU Chair - ATEC 1	38051010	\$117,367	\$122,367	\$0	\$0	(\$5,000)	\$5,000	\$0
X1 A Smith Prof 1	38051011	\$0	\$25,000	\$0	\$25,000	\$0	\$0	\$0
EOF - Chair - ATEC Deans Acct	38051013	\$0	\$50,000	\$0	\$0	(\$50,000)	\$50,000	. \$0
Tony Cross Memorial Stu Sup	38051020	\$644	\$644	\$0	\$ 0	. \$0	\$0	\$0
EEF - President	40051009	\$0	\$211,687	\$0	\$211,687	\$0	\$0	\$0

		ESTIMATED	BUDGETED	DEBT		EXCESS	BEGINNING	ENDING
DEPARTMENT	COST CENTER	INCOME	EXPENSES	SERVICE	OTHER	INCOME	BALANCE	BALANCE
EEF - VP Budget & Finance	40151002	\$0	\$10,000	\$0	\$10,000	\$0	\$0	\$0
BPM Gifts - Research	43050003	\$9,832,960	\$9,832,960	\$0	\$0	\$0	\$0	\$0
BPM Gifts - Instruction	43050004	\$142,618	\$142,618	\$0	\$0	\$0	\$0	\$0
BPM Gifts - Academic Support	43050005	\$2,646,448	\$2,746,448	\$0	\$100,000	\$0	\$0	\$0
BPM Gifts - Public Service	43050006	\$1,614,996	\$1,614,996	\$0	\$0	\$0	\$0	\$0
BPM Gifts - Institutional Supp	43050007	\$607,315	\$607,315	\$0	\$0	\$0	\$0	\$0
BPM Gifts - Student Services	43050008	\$203,225	\$203,225	\$0	\$0	\$0	\$0	\$0
BPM Gifts - O & M	43050009	\$122,891	\$122,891	\$0	\$0	\$0	\$0	\$0
BPM Gifts - Scholar & Fellow	43050010	\$515,383	\$515,383	\$0	\$0	\$0	\$0	\$0
Excellence in Education Fund	43051001	\$155,488	\$0	\$0	\$0	\$155,488	\$0	\$155,488
EEF - Allotment Acct	43051004	\$2,794,575	\$130,000	\$0	(\$2,369,707)	\$294,868	\$0	\$294,868
Northside at UTD	43051005	\$400,000	\$0	\$0	\$0	\$400,000	\$0	\$400,000
PF - VPA Official Fnt	50051015	\$0	\$10,000	\$0	\$10,000	\$0	\$0	\$0
EEF-Community Engagement	50051018	\$0	\$25,000	\$0	\$25,000	\$0	\$0	\$0
Other Darrelene Rachavong	60051000	\$1,185	\$1,185	\$0	\$0	\$0	\$0	\$0
PF - VPSA Offici Func	60051001	\$0	\$15,000	\$0	\$15,000	\$0	\$0	\$0
EEF - Fac Athletic Lias	60051002	\$0	\$8,500	\$0	\$8,500	\$0	\$0	. \$0
Dean M Coleman ASAA	61051001	\$521	\$521	\$0	\$0	\$0	\$0	\$0
Scholar - Hicks Memorial Fund	61151000	\$776	\$776	\$0	\$ 0	\$0	\$0	\$0
Total RESTRICTED FUNDS		\$34,591,674	\$34,508,117	(\$81,565)	\$100,000	\$101,992	\$748,364	\$850,356



CostCenter	Cost Center Name					Page
10021001	Res New Faculty Initiative					E.15
10030002	Pres Office - Designated					G.1
10030002	Presidents Office					G.1
10030011	Presidents Office					G.1
10030012	New Faculty Initiative					G.1
	D Chair - Eugene Mcdermott	•				J.1
10051001 10051002					•	J.1
	Mcdermott Landscape D Prof - TI Alum Assocication					J.1
10051009						J.1
10051010	Presidents Leadership					J.1 J.1
10051012	EEF - Presidents Fund					J.1
10051019	EEF-Presidential/Univ Mmbrship					J.1
10051021	EEF - President Salary McDermott Scholars					E.15
10322001 10322002				•		E.21
10322002	SI-SEM Special Asst Pres F2 Chess Competition					E.44
10322003	Institutul Scholarship Admin					E.15
10322004	Academic Governance					E.15
10322003						E.41
	Title IX Initiatives Salary					E.41
10322007 10322008	Compliance Salary	4	•			E.41
	Institutional Equity Salary SEEC Salary					E.35
10322009 10330007	McDermott Schol - Designated					G.1
10330007	Chess Competition Designated					G.1
10330009	Scholar - Chess					G.1
10330010	Support of Regents Prof					G.1 G.1
10330011	Shoah Education and Outreach					G.1
10330012	AES - FY18 Stipend					G.1
10330013	AES - FY17 Stipend					G.1
10330014	AES - FY16 Stipend					G.1
10330015	AES - FY15 Stipend					G.1
10330019	AES - FY19 Stipend					G.1
10330019	Compliance Operations					G.1
10330021	Compliance Salary - Designated					G.1
10330023	VP COS Operating					G.1
10330028	University Attorney					G.1
10337002	Rsch Enh - Mariorie Zielke					G.1
10357002	EOF-Scholar - Mcdermott Enrich					J.1
10351001	EOF - Scholar - Mcdermott Hous					J.1
10351002	EOF - McDermott Recruitment					J.1
10351003	Scholar - McDermott Income					J.1
10351004	EOF - McDermott Grp Activi					J.1
10351005	Wildenthal-McDermott Schl Fund					J.1
10351007	Fellow - Graduate Fund					J.1
10351008	Wildenthal-McDermott Fellow Fn					J.1 J.1
10351009	Research On The Holocaust Fro					J.1 J.1
10351010	Mcdermott Scholars and Dallas					J.1
10351011	EEF-VP COS					J.1 J.1
10451000	Scholar - Staff Council Endwed					J.1
						J.1 J.1
10451001	Scholar - Jody Nelson					J. 1

		D
CostCenter	Cost Center Name	Page
10451002	EEF - Staff Council - Operatin	J.1
11030001	VP for Developmnt - Designated	G.1
11030003	Strength In Numbers	G.1
11030004	Student AMBAssadors	G.1
11030005	Commencement Expense	G.1
11030006	DGAC Operations - Designated	G.1
11030007	VP For Development	G.1
11035004	Funding Development	G.1
11039007	Campus Enh - Alcorn	G.1
11039009	Davidson-Gundy Alumni Quasi	G.1
11039010	DGAC Revenue - External	G.1
11039011	DGAC Revenue - Internal	F.1
11051005	EEF - VP Development	J.1
11051007	EEF-Ut Fund for Excellence Exp	J.1
11051008	Campus Enh - Booziotis	J.1
11051010	EEF - Official Function	J.1
11051011	EEF - Employee Services Award	J.1
11051012	Davidson-Gundy Alumni Ctr	J.1
11051012	Accor Enhancement	J.1
11051015	Campus Enh - Mitchell	J.1
11051014	Kain Memorial Fund	J.1
11051015	Campus Enh - Ritter	J.1
11051017	Campus Enh - Claudia E Tatum	J.1
	Mcdermott Scholars Alumni Asso	J.1
11051018	Campus Enh - Scherry Johnson	J.1
11051019		J.1
11051020	Campus Enh - Cantrell	J.1
11051021	Campus Enh - Victor L Worsfold	J.1 J.1
11051022	Conley Campus Enhanc	J.1 J.1
11051023	Rhodes Campus Enhanc	J.1
11051024	Campus Enhancement 2	J.1 J.1
11051026	TI Founders Leadership Program	J.1
11051027	EEF - Alumni Funds	
12031021	UGTech Fee - Ops TCS	G.1
12031026	UGTech Fee - Ops OIR	G.1
12031036	OIT Student Business Services	G.1
12031037	OIT - Systems and Operations	G.1
12031038	UG Info Tech - Systems & Opera	G.1
12039006	Learn	G.1
12039012	OIT - Texas Schools Project	F.1
12049001	CometPrint Print Management	H.1
12051000	EEF - VPIR	J.1
13030002	Internal Audit	G.1
13030003	Internal Audit Salaries	G.1
14021009	Rsch Supp - Cent Res Off	E.24
14021011	Clean Room Salaries	E.24
14021012	Research Info System Salaries	E.24
14021013	Lab Safety Salaries	E.24
14021014	Lab Bldg Facilities Salaries	E.24
14021016	Digital MEMS	E.24
	· · · · · · · · · · · · · · · · · · ·	

				_
CostCenter	Cost Center Name			Page
14022003	Technology Commercial Salaries			E.15
14022004	Research Compliance Salaries			E.15
14030001	Vivar Op 2			G.1
14030017	Other Admin Support Salaries			G.1
14030018	Vice President for Research			G.1
14030019	Sponsored Project/OPM Salaries			G.1
14030020	Venture Development Ctr Salary			G.1
14037002	Rsch Enh - VPR			G.1
14037005	ICR - Clean Room			G.1
14037006	ICR - Nanocharacter			G.1
14037009	ICR - NSERL Building			G.1
14037011	OTC Expenses			G.1
14037026	Lab Safety - Operating		•	G.2
14037029	Research Support		•	G.2
14037030	Research Travel & Memberships			G.2
14037032	Lab Animal Res Ctr Salaries			G.2
14037033	Research Core Facilities Salar			G.2
14039004	Clean Room Doe			G.2
14039006	Clean Room Service			F.1
14039012	VDC - Operating			G.2
14039013	Licensing Revenue			G.2
14039013	Adv Elec Character Lab			F.1
14039022	Imaging & Histology Core SC			F.1
14039023	SC Capital Reserve Clean Room			F.1
14039025	Genome Center Service Center			F.1
14039025	FACS Core Service Center			F.1
14039029	MoPAC Service Center			F.1
14039029	Vivarium Service Center			F.1
14039031	SC Capital Reserve Vivarium			F.1
14051000	EEF - VPRCE Disc			J.1
14521002	F1 Middle School Brain Years			E.32
14521002	Brain Health Institute			E.24
				E.32
14522002	F2 Middle School Brain Years			G.2
14530001	Startup - Rypma			G.2 G.2
14538005	TRIP - Brainhealth Research			
14538017	TRIP - Computational Neuroscie			G.2
14539002	Lecture Series			G.2
14539003	TAG - Think Ahead Group			G.2
14539005	Brain Performance Forum			G.2
14539006	CBH Miscellaneous Sales			G.2
14539008	Chair - The Meadow Foundation			G.2
14539010	Corporate Services			G.2
14539011	1725 ENHANCEMENT OF COGNITIVE			G.2
14539014	Chair - Bert Moore			G.2
14539015	Adult SMART Services			G.2
14539016	Youth Social Cognition Service	÷	÷ .	G.2
14539017	BPI Brain Phyiscals			G.2
14539018	Fellow - Dianne Cash Graduate			G.2
14539019	Teen Services			G.2

ContConton	Cost Contor Nama		Page
CostCenter	Cost Center Name		G.2
14539020	Adult Social Cognition Service		G.2
14539024	BPI Sales Pool		J.1
14551002	D Chair - E5 DEE Wyly		J.1 J.1
14551003	Crystal Charity Ball		J.1
14551004	Berman Lectures		J.1
14551007	D Chair - Pickens		J.1 J.1
14551019	D Chair - E5 B Smith		J.2
14551021	DU Chair - Dee Wyly		
14551022	Opp Fund - Lee Roy Jordan	·	J.2
14551023	Opp Fund - Daryl Johnston		J.2
14551024	Opp Fund - Buck Horn		J.2
14551025	Chair - Debbie & Jim Francis		J.2
14551027	Opp Fund - Laurie G Glasgow		J.2
14551028	Other Hamon For Veteran Suppor		J.2
14551029	Spieth Family Foundation Opp		J.2
15021001	Planning & Analysis		E.41
15030001	SPA - Designated		G.2
15032001	OSPA RS		G.2
16022001	VP Public Affairs		E.41
16030001	VP Public Affairs Operating		G.2
16051000	EEF - Pubic Affairs DOE		J.2
16051001	EEF - Public Affairs Spons		J.2
17022002	Galerstein Gender Center		E.41
17022003	Commeng Salaries		E.41
17022005	VP Diversity Salary		E.41
17030002	VP Diversity Comm Engagement		G.2
17030003	VP Diversity - Designated		G.2
17030008	Galerstein Gender Center		G.2
17030009	Scholar - UTD Diversity		G.2
17030012	VP Diversity Salary		G.2
17030013	Community Engagement Salary		G.2
17030015	Multicultural Ctr - Central		G.2
17039007	Galerstein Gender Center Fund		G.2
17039011	Multicultural Center Licensing		G.2
17040001	SS Fee - Multi-Cultu		H.1
17040002	SS Fee - Galerstein Gender Ctr		H.1
17051002	Keith-Huckaba Student Support		J.2
17051003	Scholar - Montemayor Endowment		J.2
17051005	EEF - Div Fac Diversity		J.2
17051008	Scholar - Northwood Club		J.2
17051009	EEF - Military & Veteran ERG		J.2
17051010	EEF - QuTD ÉRG		J.2
17051011	EEF - Young Professionals ERG		J.2
17051012	EEF - Black Staff & Fac ERG		J.2
17051013	EEF - Latino Fac & Staff ERG		J.2
17051014	EEF - Women ERG		J.2
17051015	EEF - Advising ERG		J.2
18021007	Texas Grant		E.57
18021008	Scholar - 5th Year		E.57

CostCenter	Cost Center Name			Page
18021010	18-19 Top 10% Scholarship			E.57
18021010	Educational Aide Exemption			E.57
18030008	Fin Aid - UTD Promise			G.2
	Fin Aid - GTD FTGITISE			G.2
18030011 18030012	Fin Aid - EAG OG Fin Aid - EAG GR			G.2
18030012	18-19 Texas B-On-Time Loan			G.2
18030025	19-20 Texas B-On-Time Loan			G.2
18030020	A&E Main M&O Operating			G.2
18031002	A&E Main Salaries Operating			G.2
18031008	A&E Recruiting Operating			G.2
18031003	FA Salaries Operating			G.2
18031014	R&R Salaries - Operating			G.3
18031015				G.3
18031015	R&R - Operating FA - Operating			G.3
18031017	Enr Mgmt Postage - Operating			G.3
18031017	Enr Mgmt Shared - Operating			G.3
18032002	Application Fee			G.3
18032002	A&E App Fee M&O Operating			G.3
18032013	Fin Aid - EAG - GR ECS			G.3
18032019	Fin Aid - EAG - UG ECS			G.3
18032013	Fin Aid - EAG - GR JSOM			G.3
18032020	Fin Aid - EAG - UG JSOM			G.3
18032021	Fin Aid - EAG - UG 330W			G.3
18032022	Fin Aid - EAG - GR ATEC			G.3
18032023	Fin Aid - EAG - GR PA			G.3
18032024	Fin Aid - EAG - GR SPAU			G.3
18032023	A&E App Fee Salaries Op			G.3
18032028	Fin Aid - TPEG Resident			G.3
18039004	Fin Aid - TPEG Non Resident			G.3
18039005	Financial Aid Administration			G.3
18039007	Scholar - Mathew Sisters			G.3
18039007	Scholar - First Graduates Fund			G.3
18039008	Rec & Reg Electronic Diploma			G.3
18039009	VA Admin			G.3
18051002	Scholar - Lundell Textbk			J.2
18051002	Scholar - S Leavell			J.2
18051005	Scholar - Richardson Women Clb			J.2
18051004	Scholar - Greater TX Fnd Endo			J.2
18051005	Scholar - Alumni Assoc Fund			J.2
18051007	Scholar - Clark Pres			J.2
18051007	Scholar - Caddell			J.2
18051012	Scholar - Henry Memorial			J.2
18051012	Scholar - Seekri			J.2
18051015	Scholar - Robert W Best Fund			J.2
18051017	Scholar - Steunebrink			J.2
18051017	Scholar - Minnie K. Patton			 J.2
18051025	EEF - VP Enrollment Mgmt			J.2
18051025	Scholar - NASIM Foundation			J.2
18051027	Scholar - Soc of Iran-American			J.2
TOUDING	Scholar - Soc of Hall-Miller Itali			J. L

CostCenter	Cost Center Name	Page
18051028	Scholar - Morgan/Dunlop Schola	J.2
18051028	Scholar - Presidential Achieve	J.2
18051029	Scholar - Judy and Larry Sall	J.2
18051031	Fellowship - Ivan Sotelo	J.2
18051032	Scholar - Moller Endowed	J.2
18055054	18-19 Federal SEOG	1.1
18055055	18-19 Federal Teach Grant	1.1
18055056	18-19 Federal Pell Grant	i.1
18055057	19-20 Federal Pell Grant	1.1
18055058	19-20 Federal SEOG	i.1
18055059	19-20 Federal Teach Grant	1.1
19030001	Communications - Designated	G.3
19030001	Operating - Media Relations	G.3
19030002	University MAG Campaign	G.3
19030003	University Marketing	G.3
19030005	Designated - Salaries	G.3
19030005	Institutional Advertising	G.3
19030008	Web Services - Designated	G.3
19030008	VP Communications	G.3
19039005	Issues in Science Technology	G.3
19051000	EEF - VP Comm	J.2
21022001	F2 Acad Supp Provost	E.1
21022009	Academic Assessment F2	E.15
21030002	Academic Program Review	G.3
21030002	Provost - SACS	G.3
21030004	Provost Designated - Travel	G.3
21030016	Provost Office M&O	G.3
21030019	Faculty Mentoring	G.3
21030027	Rsch Supp - Inga Musselman	G.3
21030041	Academic Affairs Reserve	G.3
21030043	Scholar - HI TECC Support	G.3
2103007	HIPAA Privacy	G.3
21030072	DT Provost Office Salaries	G.3
21030072	Provost Diversity Initiatives	G.3
21030077	Teaching and Learning Center	G.3
21030080	Green Fellows - Des	G.3
21030089	Learning Tech Operations	G.3
21030091	QEP - Orbit	G.3
21031028	Media Services	G.4
21034001	ExEd Fee - MS JAL	G.4
21039017	Advance Placement Inst	G.4
21039032	F Fellow - McDermott Prof #1	G.4
21039033	F Fellow - McDermott Prof #2	G.4
21039034	F Fellow - McDermott Prof #3	G.4
21039035	F Fellow - McDermott Prof #4	G.4
21039036	F Fellow - McDermott Prof #10	G.4
21039042	Eugene McDermott Prof #11	G.4
21039043	Media Services Revenue Acct	F.1
21039045	Archer Prog Washington DC	G.4

CostCenter	Cost Center Name						Page
21040005	SS Fee - Testing Center			-		-	H.1
21051010	D Chair - E0 Green MCD						J.2
21051016	D Chair - E0 Green Sysbio 2						J.2
21051017	Prof - E0 Green Sysbio 2						J.2
21051018	Prof - E2 Green Sysbio 3						J.2
21051020	Prof - E2 Green Sysbio 1						J.2
21051021	Grn Dist Lect Series						J.2
21051022	Scholar - Green Endw Schlar Fd						J.3
21051038	Chair - E5 Green Sysbio 3						.1.3
21051040	Chair - E2 Green Sysbio 2						J.3
21051043	EEF - XO AA Prog Supp						1.3
21051044	EEF - Kusch Lectures						. J.3
21051048	Scholar - Cecil Green Quasi						J.3
21051049	Fac Fellow - Scholars Prog #5						J.3
21051050	F Fellow - McDermott Prof #6						J.3
21051051	F Fellow - McDermott Prof #7						J.3
21051052	F Fellow - McDermott Prof #8						J.3
21051054	F Fellow - McDermott Prof #9						J.3
21051055	F Fellow - McDermott Prof #10						J.3
21051056	Jonsson School Alumni Opp Fund						J.3
21051057	EEF - Fresh Convocation						J.3
21051058	Scholar - Archer Alumni						J.3
21051059	Scholar-Carlson Scholarship QR						J.3
21051061	Archer Center Trust Friends						J.3
21051062	Archer Center Quasi Endowment						J.3
21051063	Scholar - Todd M. Hill Alumni						J.3
21051064	Funk Charitable Foundation End	÷					J.3
21051065	Romano Emergency Scholar Fund						J.3
21051066	Scholar - Dr. Marilyn Harris						J.3
21222001	Undergraduate Education				•		E.15
21230026	Dean Of Undergrad Education						G.4
21231005	UGAdvFee - Central UG Advising						G.4
21231006	UGAdvFee - HIth Prof Advising						G.4
21231008	UGAdvFee - Legal Prof Advising						G.4
21231016	UGAdvFee - GEMS						G.4
21231020	UGAdvFee - Dean of UG Edu Oper						G.4
21231021	First Year Leader Program						G.4
21231022	UG Education Mentor Program						G.4
21231023	UG Success Scholars Program						G.4
21231024	Cultural Scholars Program						G.4
21239007	MCAT Review						G.4
21239008	ALEKS						G.4
21239009	Learning Resources						G.4
21239016	Champagne Undergraduate Rsch						G.4
21239018	Graduation Help Desk				•		G.4
21240006	SS Fee - Moot Court						H.1
21240008	SS Fee - Learning Resources						H.1
21251004	D Chair - Undergraduate						J.3
21251005	Scholar - Pinch Undergraduate						J.3

CostCenter	Cost Center Name	Page
21330001	Eodiah - Designated	G.4
21330004	Translation Center	G.4
21330008	Cuslai	G.4
21330014	Crow MAA - Operating	G.4
21339005	Other-EODIAH Fund Quasi-Endow	G.4
21351001	DU Chair - E. O 'Donnell	J.3
21351002	D Chair - E. O 'Donnell	J.3
21351003	D Chair - E. O 'Donnell 2	J.3
21351004	D Chair - E. O 'Donnell 3	J.3
21351005	D Chair - E. O 'Donnell 4	J.3
21351006	Fellow - Edith O 'Donnell GR	J.3
21351007	The Edith O 'Donnell Institue	J.3
21351009	Prof - E1 K R Cecil	J.3
21351010	D Chair - E1 M Mcdermott	J.3
21351012	Other R Bretell Lectureship Aw	J.3
21421005	Medical Devices Operations	E.25
21421007	CEI Operations	E.25
21451004	Biomedical Devices Fund	J.3
21531002	Library Acquisition - Central	G.4
21531004	Library Salaries	G.4
21531005	Library Des - Operating	G.4
21532001	Library Fine Lost Book	G.4
21535001	GFT - Mcdermott Friends	G.4
21539002	Special Collection - Operating	G.4
21543001	IL Fee - Library Services	H.1
21551001	Mclemore End Fund	1.3
21551001	Air America Holding Fund	1.3
21551002	Aviation Library Fund	J.3
21551005	Jalonick Memorial Fund	J.3
21551005	Friends Library Endw	J.3
21551005	Philatelic Res Fund	J.3
21551007	Doolittle Library	J.3
21551007	Library Enhancements	J.3
21551008	Opp Fund - Hamilton	J.3
21551010	Opp Fund - James & J. Davilla	J.3
21551010	Opp Fund - Jan Collmer	J.3
21551012	Opp Fund - Judy & Larry Sall	J.3
21551013	Opp Fund - Miriam Watson	1.3
21551015	Madeline Safley/Clare Derey	1.4
21551016	Twirly Birds Endowment	1.4
21622000	Graduate Studies - F2	E.16
21630005	DT-Graduate Studies Operating	G.4
21631003	Dean GR Adv Fee - Grad Studies	G.4
21651003	Fellow - Daniel	J.4
21651001	Betty Gifford GR Scholar	J.4
21651002	EEF - X0 GS Program Support	1.4
21651003	EEF Johnson Chair Graduate Edu	J.4
21821013	Rsch Supp - CVL	E.25
21830003	CVL Outreach - Designated	G.4
21030003	CAT Onticacii - Designaten	₩.,

CostCenter	Cost Center Name		Page
21836001	Rsch Enh - Park D		G.4
21836003	Rsch Enh - Rugg M		G.4
21839006	D Chair - ELL New - BBS		G.4
21851001	DU Chair - CVL BBS		J.4
21851004	Booziotis Fund		3.4
21851005	Opp Fund - Pomberg & Hammer		j.4
21851006	EEF - Unrestricted CVL		J.4
21851007	Other Asche Fund		J.4
21851008	Booziotis Neuroscience Lecture		J.4
21851009	Booziotis Public Lecture Aging		J.4
21922001	Foundation Modern Euro CIV		E.25
21930005	Ackerman Operations- Designate		G.4
21951000	Holocaust Library Collection		J.4
21951001	Ackerman Ctr For Holocaust		J.4
21951002	Einspruch Lectures		J.4
21951003	D Chair - Feinberg		J.4
21951004	Fellow - Belo		J.4
21951005	Chair - Lewis Holo		J.4
21951007	Prof - Rabin		J.4
21951009	Fellow - Mala & A. Einspruch		J.4
21951010	Opp Fund - Schuman-Ellman		J.4
21951011	Fellow - Mike Jacobs in Holo		J.4
21951012	Rsch Supp - Ozsvath Research		J.4
21951014	Fellow - Zsuzsanna Ozsvath	•	J.4
21951015	Ackerman Center Conf and Lec		J.4
21951016	Prof - Wald Prof in Holocaust		J.4
21951017	Schwarz Endowment in Holocaust		J.4
21951018	Gundy Family Endw in Holocaust		1.4
21951019	RFTF2: Researching for future		J.4
21951020	Barnett Scholars' Conf Endowme		J.4
21951021	Max and Florence Wolens Rsch		J.4
22022001	Honors Programs		E.16
22030001	Archer Housing		G.4
22030002	Honors Advisement		G.4
22030003	NMSP Operations		G.4
22030005	Phi Kappa Phi Operations - DT		G.4
22030006	Honors Operations - Designated		G.5
22030007	CV Courses - Designated		G.5
22030008	Terry Scholarship Program - DT		G.5
22030012	National Merit FY15 Stipend		G.5
22030013	National Merit FY16 Stipend		G.5
22030014	National Merit FY17 Stipend		G.5
22030016	National Merit FY18 Stpend		G.5
22030018	National Merit FY19 Stipend		G.5
22030019	Dean Honors Oper - Designated		G.5
22039003	Dean of Honors College		G.5
22040001	SS Fee - Model Un		H.1
22040003	SS Fee - Mock Trial		H.1
22040004	SS Fee - Legal Media		H.1

CostCenter	Cost Center Name					Page
22051001	Green Center Library					J.4
22051001	Thomsen Fund Honors College					J.4
22051002	Victor Worsfold Grant Program					J.4
22051003	Chair - McDermott Cook Honors					J.4 J.4
22051004	McDermott Undergraduate Resear					j.4
22051005	Clark - Memorial Fund					J.4 J.4
		•				G.5
22130001 22130002	Debate Program Support Scholar - Debate					G.5
22130002	Debate Camp					G.5 G.5
	SS Fee - Debate Comp					H.1
22140001						E.2
31021004	A&H FS - Summer					
31021006	A&H FS - NTT					E.2
31022001	ARTI Danas Office Salam					E.2
31022002	A&H Deans Office Salary					E.2
31022004	A&H FS - NTT Fund 2					E.2
31030003	Theater and Dance					G.5
31030007	A&H Deans - Operating					G.5
31030011	A&H - TA					G.5
31030012	A&H - TA Summer					G.5
31030019	Center For Values					G.5
31030020	A&H Program Staff Salaries					G.5
31030021	A&H FS - 3000					G.5
31030712	AH Visual Arts			•		G.5
31031001	UGAdvFee - A&H					G.5
31031004	Infra Fee - A&H					G.5
31039004	CV4 Sales Revenue					G.5
31039005	Reunion Journal					G.5
31039007	Raw Grad Student Symposium					G.5
31039806	CI - Community Class					G.5
31040001	SS Fee - Pep Band					H.1
31040002	SS Fee - Reunion					H.1
31040004	SS Fee - Drumline				*	H.1
31051001	Scholar - Armstrong R					J.4
31051002	Lord Taylor Art Bn					J.4
31051003	Scholar - Jordan Schl Arts					J.4
31051004	Prof - E1 Rockover					J.4
31051005	Prof - E1 Watson					J.4
31051006	Bone Creative Writin					J.4
31051007	Chair - E1 A A MCD					J.4
31051009	Chair - E1 A H MCD					J. 4
31051010	Scholar - Nelsen Writing					J. 4
31051011	Prof - Cleveland					J.4
31051013	Opp Fund - In Honor Dean Kratz					J.5
31051014	Opp Fund - Betty Bitsy Carter					J.5
31051015	Opp Fund - Robinson S of A&H					J.5
31051016	Frank R Rossiter Book Award					J.5
31051017	Rsch - Genice Rabe Historical					1.5
31051019	Opp Fund - Sabine Madriguera					J.5
31051027	Opp Fund - Jelcy & C Romberg					J.5

CostCenter	Cost Center Name	Page
31051028	EEF - Deans Discretionary	J.5
31051029	EEF - X1 Founders Prof	J.5
31051030	EEF - A&H Ashbel Smith 2	J. <u>5</u>
31051602	Scholar - Elterman	J.5
31051603	Professor - Stephen Rabe	J.5
31051604	A&H Scholar in Residence Prgrm	J.5
31230005	A &P Curricular Account	G.5
31230006	A &P Season Budget	G.5
31239003	Arts and Perform Use Fee	G.5
31246001	Performing Arts	H.1
31251002	EEF - A&H Perform Arts	J.5
32021001	Rsch Supp - NSM	E.25
32039001	Rsch Supp R Draper Fund	G.5
32051001	Opp Fund - Lynn & Tom Mcintire	J.5
32051005	Opp Fund - NS&M in Honor	J.5
32051006	Scholar - Ray Allum Math & Phy	J.5
32051008	D Chair - In NS&M 2	J.5
32051009	D Chair - In NS&M 1 Operating	J.5
32051010	Opp Fund - Anvar & N Zakhidov	J.5
32051011	Fellow - Mei Lein	J.5
32051012	Scholar - Dr John Jagger	J.5
32051014	Fellow -W B Hanson for Physics	J.5
32051016	Ester & Duck Yang Scholarship	J.5
32051017	D U Chair - Johnson	J.5
32051018	Chair - Johnson #7	J.5
32051019	Chair - Johnson #6	J.5
32051020	Chair - Johnson #5	J.5
32051021	Chair - Johnson #1	J.5
32051022	Chair - Johnson #2	J.5
32051023	Chair - Johnson #3	J.5
32051024	Chair - Johnson #4	J.5
32121005	NS&M Dean Offc - Admin Salary	E.3
32121013	S.I. Center Applied Biology	E.30
32121016	SI Center Applied Biology 2	E.30
32122001	NS&M Dean Office Salary	E.3
32130004	NS&M Deans - Operating	G.5
32130024	DT SI Center Deans	G.5
32131004	Infra Fee - NS&M	G.5
32131005	UGAdvFee - NS&M UG Support	G.5
32151003	Scholar - Julia Van Nes	J.5
32151004	Fellow - Excellence En 2	J.5
32151006	Prof - E2 Lundell	J.5
32151009	NMSI UTeach Endowment	J.5
32151010	Excellence Res End 2	J.5
32151011	McMechan Student	. J.5
32221001	NS&M FS - Chemistry Academic	E.3
32221003	NS&M FS - Chemistry NTT	E.3
32221004	NS&M Chemistry - Adm Salary	E.3
32221021	Startup - Julia Chan	E.25

CostCenter	Cost Center Name		Page
32230003	NS&M Chemistry - Operating		G.5
32230005	NS&M - TA Chemistry		G.5
32230003	NS&M - TA Chemistry Summer		G.5
32230007	NS&M FS - Chem NTT		G.5
32230027	Infrastructure - Chemistry		G.5
32239004	Chemical Storeroom		F.1
32239004	Liquid Nitrogen Service Center		F.1
32251007	Scholar - Moore Grad Chemistry		J.5
32251007	D Chair - E2 Welch Chem 2		J.5
32251008	D Chair - E2 Welch Chem 2 D Chair - E2 Green Sysbio 1		J.5
32251009	Opp Fund - Dean & Cindy Sherry		J.5
32321012	NS&M FS - Geoscience Academic		E.3
32321001	NS&M FS - Geoscience Summer		E.3
32321002	NS&M FS - Geoscience NTT		E.3
	NS&M Geoscience - Admin Salary		E.4
32321004			E.4
32321014	NS&M Lith - Admin Salary NS&M FS Lithospheric Academic		E.4
32321017			G.5
32330002	NS&M Geoscience - Operating NS&M - TA Geoscience		G.5
32330004	NS&M - TA Geoscience Sum		G.5
32330006			G.5
32330010	Rsh Development DT Geo DES NSM FS GEOSCI NTT		G.5
32330014	Infrastructure - Geoscience		G.5
32331001			G.5
32332001	FTrip Fee - Geoscience Accts		G.6
32339005	Geophysical Consortion Fund	•	J.5
32351002	Scholar - Dallas Gem Min Schol		J.5
32351003	Scholar - Scales Schl Geoscien		J.5
32351005	Scholar - Wilhelm Mem Fund		J.5
32351007	Scholar - Urban		1.5
32351008	Fellow - Hales		J.5
32351009	Geoscience Program Unres		J.6
32351011	Scholar - Oppenheim		J.6
32351012	Scholar - Kristian Soegaard	·	J.6
32351014	Opp Fund - Schwartz		J.6
32351015	Opp Fund - Qingming Yang		J.6 J.6
32351016	Opp Fund - Geosci Alum Energy		
32351017	Richard M Mitterer Excellence		J.6
32351024	Petroleum Geo Fund		J.6
32351025	Opp Fund - Gaynor		J.6
32351026	Opp Fund - Geissman Geoscience		J.6
32351028	Opp Fund - Dist Alum Awd Honor		J.6
32351029	Opp Fund - Geoclub Legacy		J.6
32351031	Opp Fund - Scott Garrick		J.6
32351032	EEF - X2 IDA Green Prof		J.6
32351033	Fellow - Carter Masters Fund	•	J.6
32421001	NS&M FS - Math Science Acad	•	E.4
32421003	NS&M FS - Math Science NTT		E.4
32421004	NS&M Math Science Admin Salary		E.4
32430002	NS&M Math - Operating		G.6

CostCenter	Cost Center Name				Page
32430004	NS&M - TA Math Science	•			G.6
32430006	NS&M - TA Math Sci Summer				G.6
32430026	DES NSM FS MATH NTT				G.6
32431001	Infra Fee - Math S				G.6
32521001	NS&M FS - Biology Academic				E.4
32521001	NS&M FS - Biology NTT				E.4
32521003	NS&M Biology Admin Salary				E.4
32521004	Startup - Duane Winkler				E.25
32521012	Startup - Heng Du				E.26
32521024	Startup - Tae Hoon Kim				E.26
32530002	NS&M Biology - Operating				G.6
32530002	NS&M - TA Biology				G.6
32530004	NS&M - TA Biology NS&M - TA Biology Summer				G.6
32530000	NS&M FS - Biology NTT				G.6
32531001	_ ·				G.6
	Infra Fee - Biology				G.6
32536003	Rsch Enh - Draper R				G.6
32536025	Rsch Enh - Ru-Hung Wang Rsch Enh - Nicole De Nisco				G.6
32536026					J.6
32551013	Roy Clowes Mem Fund				J.6
32551014	Scholar - Harris Memorial Fund				J.6
32551015	D Chair - E0 Green Sysbio 3				E.31
32621003	Nano Technology S.I.				E.31
32621006	SI SEM NT Center				
32621007	Rsh Development Mac Institute				E.26
32622003	Nano Technology S.I. F2				E.31
32639002	Nanotech Revenue 639452				G.6
32651004	D Chair - E2 Welch Chem 1				J.6
32651005	Scholar - Macdiarmid				J.6
32721001	NS&M FS - Physics Academic				E.5
32721003	NS&M FS - Physics NTT				E.5
32721004	NS&M Physics - Admin Salary				E.5
32730004	NS&M Physics - Operating				G.6
32730006	NS&M - TA Physics				G.6
32730009	NS&M - TA Physics Summer				G.6
32730016	Rsh Development DT Phys				G.6
32730023	DES NSM FS PHYSICS NTT				G.6
32731002	Infra Fee - Physics				G.6
32751006	Margie Renfrow Scholarship Fun				J.6
32751007	Fellow - Min Li and Dora S Lee				J.6
32821001	NS&M FS - Sci Ed Academic			*	E.5
32821003	NS&M FS - Sci Ed-NTT				E.5
32821005	NS&M Science Ed - Admin Salary				E.5
32822001	NS&M FS - F2 SI Sem				E.21
32830005	NS&M Sci Ed - Operating				G.6
32830007	NS&M - TA Science Education				G.6
32830009	NS&M - TA Science Ed Summer				G.6
32830015	DES NSM FS SCIED NTT			•	0.0
32831001	Infrastructure - NS&M Sci Ed				G.6
32839002	C-SER General Account				G.6

CostCenter	Cost Center Name		Page
32851003	Scholar - UTH GR TX Foundation	•	J. 6
32851004	Hamon Charitable UTeach		J.6
32851005	TI Foundation UTeach Dallas		J.6
32851006	6th Tellabs - Endowment		J.6
32851008	Opp Fund - Drake Science/Math		J.6
32851009	UTeach		J.6
32930001	Hanson Center		G.6
32951007	William B Hanson Student Suppo		J.6
33021002	EPPS FS - Academic		E.6
33021011	EPPS Admin Salaries		E.6
33021062	Rsch Supp - EPPS	•	E.26
33022002	EPPS Dean Office Salary		E.6
33022003	Admin Stipends - Crimology		E.6
33022004	Admin Stipends - Economics		E.6
33022005	Admin Stipends - Pol Science	•	E.6
33022006	Admin Stipends - Public & Nonp		E.6
33022007	Admin Stipends - GIS		E.6
33022008	Admin Stipends - IPE PPPE		E.6
33030015	EPPS Deans Office - Operating		G.6
33030026	Rsch Supp - EPPS ARC		G.6
33030028	EPPS PNM Student Enrichment		G.6
33030032	CJS Program Budget - DT		G.6
33030033	Economic Program Budget		G.6
33030034	Geography GIS Prg Budget - DT		G.6
33030035	Govt Pol Sci Prg Budget - DT		G.6
33030036	PPPE Program Act - Designated		G.6
33030037	PNM Program Account		G.6
33030045	EPPS - TA Stipend Crim		G.6
33030046	EPPS - TA Stipend Econ		G.6
33030047	EPPS - TA Stipend Gis		G.6
33030048	EPPS - TA Stipend Pol Sci		G.6
33030049	EPPS - TA Stipend PNM		G.6
33030050	EPPS - TA Stipend IPE PPPE		G.6
33030051	Development Fund		G.6
33030058	EPPS Graduate Program Admin Sa		G.6
33030060	EPPS FS - T/TT		G.6
33030061	EPPS FS - NTT		G.6
33030073	Academic Admin Appt - EPPS		G.7
33031006	Infra Fee - EPPS		G.7
33031007	UGAdvFee - EEPS		G.7
33039014	IUPR - External Sales		G.7
33039017	Prof - Holmes Jr. Prof Qausi-U		G.7
33039019	Community Council of Greater D		G.7
33051001	Scholar - Shukla Memorial Fund		J.6
33051002	Scholar - Hoch		J.6
33051003	Prof - X3 Shukia		1.6
33051004	Scholar - Kain		J.6
33051006	Scholar - Charles C Mckinney		J.6
33051007	Scholar - Parson		J.6

CostCenter	Cost Center Name				Page
33051008	Prof - X3 Kain				J.6
33051009	Scholar - Rita Mae Kelly				J.6
33051010	Scholar - Terry Leaders				J.6
33051010	Scholar - Fred Hill Endowment				J.6
33051011	Fellow - Keith Lankford Taylor				J.6
33051013	Opp Fund - Champagne A - PrLaw				1.6
33051017	Prof - Robert E Holmes Jr				J.6
33051017	EEF - X3 Berkner Prof				J.6
33051019	EEF - X3 Prog Supp				J.6
33051019	EEF - X3 A Smith Prof 1				J.6
33051020	EEF - X3 A Smith Prof 2				J.6
33051021	EEF - Ashbel Smith GIS #2		4		J.6
33051022	EEF-Ashbel Smith Economics #1				J.6
33051024	EEF - Shukla Prof				J.6
33051025	EEF - Ashbel Smith EPPS 3				J.7
33051025	EEF - Ashbel Smith Poli Sci #2				J.7
33051020	Scholar - McLovin Scholarship				J.7
34021001	MGMT FS - Academic				E.8
34021001	JSOM FS - NTT				E.8
34021008	Mgmt Admin Staff Salary				E.8
34021011	DOE Cohort MBA				E.8
34030001	Research Expenditure				G.7
34030001	JSOM Deans Office - Operating				G.7
34030008	JSOM - TA				G.7
34030011	JSOM - GSS TA				G.7
34030012	JSOM - TA Summer				G.7
34030013	JSOM Rsch Stanimir Markov				G.7
34030022	JSOM Rsch Ashiq Ali				G.7
34030023	JSOM Rsch Gil Sadka				G.7
34030024	JSOM Rsch Chris Linsteadt				G.7
34030025	JSOM Rsch Jieving Zhang				G.7
34030028	JSOM Rsch Indranil Bardhan				G.7
34030029	JSOM Rsch Jennifer Johnson				G.7
34030031	JSOM Rsch Naim Ozel				G.7
34030032	JSOM Rsch Maria Loumioti				G.7
34030033	JSOM Rsch Mary Beth Goodrich				G.7
34030034	JSOM Rsch Matt Polze				G.7
34030035	JSOM Rsch Ramachandran Nataraj				G.7
34030036	JSOM Rsch Rebecca Files				G.7
34030037	JSOM Rsch Richard Bowen				G.7
34030039	JSOM Rsch John Gamino				G.7
34030040	JSOM Rsch Steven Solcher			·	G.7
34030041	JSOM Rsch Suresh Radhakrishnan				G.7
34030042	JSOM Rsch Surya Janakiraman				G.7
34030042	JSOM Rsch Tiffany Bortz				G.7
34030044	JSOM Rsch Joseph Mauriello				G.7
34030045	JSOM Rsch Umit Gurun				G.7
34030045	JSOM Rsch Lale Guler				G.7
34030047	JSOM Risch Willian Cready				G.7
5 1000077	Journ Hour Triman Grady				

CostCenter	Cost Center Name		Page
34030048	JSOM Rsch Ying Huang		G.7
34030049	JSOM Rsch Yibin Zhou		G.7
34030050	JSOM Rsch Zhonglan Dai		G.7
34030051	JSOM Rsch Alejandro Zentner		G.7
34030052	JSOM Rsch Amal El-Ashmawi	•	G.7
34030053	JSOM Rsch Jean-Marie Meier		G.7
34030054	JSOM Rsch Xiaoxiao Tang		G.7
34030055	JSOM Rsch David Cordell		G.7
34030056	JSOM Rsch Christian Vondrathan		G.7
34030057	JSOM Rsch David Springate		G.7
34030058	JSOM Rsch Feng Zhao		G.7
34030059	JSOM Rsch Frank Anderson		G.7
34030060	JSOM Rsch George Decoursy		G.7
34030061	JSOM Rsch Harold Zhang		G.8
34030062	JSOM Rsch James Richards		G.8
34030063	JSOM Rsch Vikram Nanda		G.8
34030064	JSOM Rsch Kelsey Wei		G.8
34030065	JSOM Rsch Michael Rebello		G.8
34030066	JSOM Rsch Simon Siegenthaler		G.8
34030067	JSOM Rsch Nina Baranchuk		G.8
34030068	JSOM Rsch Peter Lewin		G.8
34030069	JSOM Rsch Robert Kieschnick		G.8
34030070	JSOM Rsch Stanley Liebowitz		G.8
34030071	JSOM Rsch Ted Day		G.8
34030072	JSOM Rsch Valery Polkovnichenk		G.8
34030073	JSOM Rsch Yexiao Xu		G.8
34030074	JSOM Rsch Forney Fleming		G.8
34030075	JSOM Rsch Alain Bensoussan		G.8
34030076	JSOM Rsch Avanti Sethi		G.8
34030077	JSOM Rsch Yingjie Zhang		G.8
34030078	JSOM Rsch Atanu Lahiri		G.8
34030079	JSOM Rsch Divakar Rajamani		G.8
34030080	JSOM Rsch Ganesh Janakiraman		G.8
34030082	JSOM Rsch Harpreet Singh		G.8
34030083	JSOM Rsch Shaojie Tang		G.8
34030084	JSOM Rsch Huseyin Cavusoglu		G.8
34030085	JSOM Rsch Vivek Arora		G.8
34030086	JSOM Rsch John Wiorkowski		G.8
34030087	JSOM Rsch Judd Bradbury		G.8
34030088	JSOM Rsch Zhe Zhang		G.8
34030089	JSOM Rsch Kannan Ramanathan		G.8
34030090	JSOM Rsch Kathryn Stecke		G.8
34030091	JSOM Rsch Lou Thompson		G.8
34030092	JSOM Rsch Mark Thouin		G.8
34030093	JSOM Rsch Metin Cakanyildirim		G.8
34030094	JSOM Rsch Athena Alimirzaei		G.8
34030095	JSOM Rsch Milind Dawande		G.8
34030096	JSOM Rsch Ozalp Ozer		G.8
34030098	JSOM Rsch Radha Mookerjee		G.8

CostCenter -	Cost Center Name		Page
34030099	JSOM Rsch Shawn Alborz		G.8
34030100	JSOM Rsch Kutsal Dogan		G.8
34030101	JSOM Rsch Srinivasan Raghunath		G.8
34030102	JSOM Rsch Sumit Majumdar		G.8
34030102	JSOM Rsch Sumit Sarkar		G.8
34030103	JSOM Rsch Suresh Sethi		G.8
34030105	JSOM Risch Syam Menon		G.8
34030106	JSOM Rsch Varghese Jacob		G.8
34030100	JSOM Rich Valghese sacos		G.8
34030107	JSOM Rsch Xianjun Geng		G.8
34030108	JSOM Risch Young Ryu		G.8
34030103	JSOM Risch Toding Ryu JSOM Risch Zhiqiang -Eric Zheng		G.9
34030110	JSOM Risch Abhijit Biswas	•	G.9
34030111	JSOM Risch Abrille biswas JSOM Risch Alexander Edsel		G.9
34030112	JSOM Risch Parneet Pahwa		G.9
34030113	JSOM Rich Ashutosh Prasad		G.9
34030114	JSOM RSch Bps Murthi	•	G.9
34030115	JSOM RSch Brian Ratchford		G.9
34030118	JSOM RSch Ernan Haruvy		G.9
34030117	JSOM RSch Fang Wu		G.9
34030118	JSOM RSch Guido Tirone		G.9
34030119	JSOM RSch Julie Hayworth		G.9
34030121	JSOM RSch Nanda Kumar		G.9
34030121	JSOM RSch Norris Bruce		G.9
	JSOM Rich Norths Bruce		G.9
34030123			G.9
34030124	JSOM Rsch Upender Subramanian		G.9
34030125	JSOM Rsch Jerome Gafford		G.9
34030127	JSOM Rsch Charlie Hazzard		G.9
34030128	JSOM Rsch Cuili Quan		G.9
34030129	JSOM Rsch David Ford		G.9
34030130	JSOM Rsch Diane Mcnulty		G.9
34030131	JSOM Rsch Eric Tsang		
34030132	JSOM Rsch Hubert Zydorek		G.9 G.9
34030134	JSOM Rsch Habte Woldu		G.9
34030135	JSOM Rsch Jack Kimzey		G.9 G.9
34030139	JSOM Rsch Kathryn Lookadoo		G.9 G.9
34030140	JSOM Rsch Laurie Ziegler		
34030141	JSOM Rsch Livia Markoczy		G.9
34030143	JSOM Rsch Maria Hasenhuttl		G.9 G.9
34030144	JSOM Rsch Marilyn Kaplan		
34030145	JSOM Rsch Mcclain Watson		G.9
34030146	JSOM Rsch Mike Peng		G.9
34030147	JSOM Rsch Britt Berrett		G.9
34030148	JSOM Rsch Orlando Richard		G.9
34030149	JSOM Rsch Toyah Miller	•	G.9
34030150	JSOM Rsch Rajiv Shah		G.9
34030151	JSOM Rsch Richard Harrison		G.9
34030152	JSOM Rsch Victoria Mccrady		G.9
34030153	JSOM Rsch Sheen Levine		G.9

CostCenter	Cost Center Name		Page
34030154	JSOM Rsch Seung-Hyun Lee		G.9
34030155	JSOM Rsch Tevfik Dalgic		G.9
34030156	JSOM Rsch David Ritchey		G.9
34030157	JSOM Rsch Zhiang John Lin		G.9
34030159	JSOM Rsch Alejandro Rivera		G.9
34030160	JSOM Rsch Ayfer Gurun		G.9
34030161	JSOM Rsch Steven Xiao		G.9
34030162	JSOM Rsch Han Xia		G.9
34030164	JSOM RschJuliann Chapman		G.9
34030165	JSOM Rsch Sanjay Jain		G.10
34030166	JSOM Rsch Hal Lindholm		G.10
34030167	JSOM Rsch Jiangging Chen		G.10
34030168	JSOM Rsch Emily Choi		G.10
34030169	JSOM Rsch Ahmet Simsek		G.10
34030170	JSOM Rsch Sarah Moore		G.10
34030171	JSOM Rsch Larr Chasteen		G.10
34030172	Enternal Affairs		G.10
34030175	JSOM FS - T/TT		G.10
34030176	JSOM Rsch Jeff Weekley		G.10
34030177	JSOM Rsch Sora Jun		G.10
34030178	JSOM Rsch Bin Li		G.10
34030179	JSOM Rsch Meng Li		G.10
34030180	JSOM Rsch Ningzhong Li		G.10
34030181	JSOM Rsch Yuan Zhang		G.10
34030182	JSOM Rsch Gary Bolton		G.10
34030183	JSOM Rsch Jun Li		G.10
34030184	JSOM Rsch Alessio Saretto		G.10
34030185	JSOM Rsch Randall Guttery		G.10
34030186	JSOM Rerch Robert Molina		G.10
34030187	JSOM Rerch Mehmet Ayvaci		G.10
34030188	JSOM Rerch Eleana Katok		G.10
34030189	JSOM Rsch Sonia Leach		G.10
34030190	JSOM Rsch Monica Brussolo		G.10
34030191	JSOM Rsch Howard Dover		G.10
34030192	JSOM Rerch Dmitri Kuksov		G.10
34030193	JSOM Rsch Ying Xie		G.10
34030194	JSOM Rsch Kristen Lawson		G.10
34030195	JSOM Rsch Ling Ge		G.10
34030196	JSOM Rsch Kathy Zolton		G.10
34030197	JSOM Rsch Robert Wright		G.10
34030198	JSOM Rsch Semiramis Amirpour		G.10
34030199	JSOM Rsch Shawn Carraher	·	G.10
34030200	JSOM Rsch - Dennis Park		G.10
34030201	JSOM Rsch Jun Xia		G.10
34030202	JSOM Rsch Junfeng Wu		G.10
34030203	JSOM Rsch Margaret Smallwood		G.10
34030204	JSOM Rsch Riki Takeuchi		G.10
34030205	JSOM Rsch Jeff Hicks		G.10
34030206	JSOM Rsch Dorothee Honhon		G.10

CostCenter	Cost Center Name				Page
34030207	JSOM Rsch Dawn Owens				G.10
34030207	JSOM Rsch Ravi Narayan				G.10
34030209	JSOM Rsch Kyle Hyndman				G.10
34030211	JSOM Rsch Ying (Amy) Quan				G.10
34030211	JSOM Rsch Moran Bluestein				G.10
34030213	JSOM Rsch Liping Ma				G.10
34030214	JSOM Rsch Xiaofei Zhao				G.10
34030219	JSOM Rsch Stephen Peabody				G.11
34030221	JSOM Rsch Anyan Qi				G.11
34030222	JSOM Rsch Daniel Rajaratnam				G.11
34030224	JSOM Rsch Caroline Reichert				G.11
34030225	JSOM Rsch Edward Meda				G.11
34030225	JSOM Rsch Debra Richardson				G.11
34030227	JSOM Rsch William Heffley				G.11
34030228	JSOM Rsch Prithi Narasimham				G.11
34030229	JSOM Rsch Nassim Sohaee				G.11
34030230	JSOM Rsch Amit Mehra				G.11
34030231	Rsch Supp - Manzi J				G.11
34030232	JSOM Rsch Kashif Saeed				G.11
34030232	JSOM Rsch Khai Xiang Chiong				G.11
34030235	JOSM Rsch Shouqiang Wang				G.11
34030235	JSOM Rsch Ching-Chung Kuo				G.11
34030237	JSOM Rsch Revasiddha Khanapure				G.11
34030240	JSOM Rsch Ravavir Bose				G.11
34030241	JSOM Rsch Jason Parker				G.11
34030242	JSOM Rsch Mohammad Naseri				G.11
34030243	JSOM Rsch David Parks				G.11
34030244	JSOM FS - Acad Term				G.11
34030245	JSOM Dean Office Salary				G.11
34030247	JSOM Rsch Aysegul Bilhan				G.11
34030248	JSOM Rsch Ramesh Subramoniam				G.11
34030249	JSOM Rsch Khatereh Ahadi				G.11
34030250	JSOM Rsch Negin Ahangar				G.11
34030251	JSOM Rsch Bin Hu				G.11
34030252	JSOM Rsch Andrew Frazelle				G.11
34030253	JSOM Rsch Shervin Tehrani				G.11
34030254	JSOM Rsch Joonhwi Joo				G.11
34030255	JSOM Rsch James Scott				G.11
34030256	JSOM Rsch Naser Islam				G.11
34030257	JSOM Rsch Sourav Chatterjee				G.11
34030258	Development	·			G.11
34030259	JSOM NTT				G.11
34031002	UGAdvFee - Management				G.11
34031006	Infra Fee - JSOM				G.11
34032002	Global MBA	•			G.11
34032003	FTrip Fee - Cohort MBA Trip		-		G.11
34032004	FTrip Fee - JSOM Poland	•			G.11
34032005	Chec Fee - Collin County				G.11
34034001	AIMCPA Fee - Ethics CPA Review				G.11

CostCenter	Cost Center Name			Page
34034003	AIMNTU Fee - AIMPgmwith NTU			G.11
34034006	ExEd Fee - Hold Corporate			G.11
34034007	ExEd Fee - Hold Degree			G.11
34034011	ExEd Fee - Hold Coach			G.11
34034016	AIMCPA Fee - CPA Review Course			G.11
34034018	ExEd Fee - Hold Project Mgmt			G.12
34034019	ExEd Fee - Holding Med Mgmt			G.12
34034020	ExEd Fee - PMBA Program			G.12
34034024	ExEd Fee - LBOE Science Center			G.12
34034026	ExEd Fee - Supp Chn Ldrship Co			G.12
34034027	MS Finance - Cohort			G.12
34034030	ExEd Fee - Finance Activities			G.12
34034038	ExEd Fees-Accounting Activity			G.12
34034041	AIMFERM Fee - Fin Eng Risk Mgt			G.12
34034042	Healthcare Management Programs			G.12
34034043	Bus Analytics Area Expenses			G.12
34034048	Student Research Scholarship			G.12
34034049	Student Research Travel			G.12
34035002	GFT - Real Estate			G.12
34039014	Scholar - Deans Excel Scholars		•	G.12
34039018	SEM Program			G.12
34039025	JSOM External Affairs			G.12
34039027	GMAT Prep Course			G.12
34039028	SAP Certification			G.12
34039029	BASSI4MS Conference			G.12
34039033	JSOM Support			G.12
34039173	Health Care Lean Six Sigma			G.12
34039173	Management Honors Program			G.12
34039189	Undergraduate Dean Funding			G.12
34039190	Graduate Dean Funding			G.12
34039191	IT Area Expenditures			G.12
34039191	CPIM Prep Course			G.12
34039194	Graduate Marketing Activity			G.12
34039194	Career Connection			G.12
34039217	Marketing Competitions			G.12
34039217	Recruiting Expenditures	•		G.12
34039220	Davidson Mgmt Honors Program			G.12
34039221	Naveen Jindal Student Support			G.12
34039221	Naveen Jindal Scholars Program			G.12
34039244	Sales Operations			G.12
	UG Marketing Activity			G.12
34039247	· ·			G.12
34039250	CMA Review Course Scholar Q - Steven W Lyle			G.12
34039251				G.12
34039253	Scholar - CITM Academic Excell			G.12
34039254	Sales Enable Soc Opp Fund			G.12 G.12
34039255	JSOM Development			G.12 G.12
34039257	Scholar - Ray Hemmig Leader			G.12
34039258	Mike Brodie Family Prof (Q-U)			G.12 G.12
34039345	Chair - Lars Magnus Ericsson Q			U.12

CostCenter	Cost Center Name			Page
34039351	Rsch Supp - Jindal Faculty		•	G.12
34039352	Scholar - Moore Leadership			G.12
34039355	Quickbooks Certification			G.12
34039357	Opp Fund Info Tech and Mgmt			G.13
34039358	Opp Fund EMBA '95			G.13
34039359	Opp Fund - Graves Foundation			G.13
34039360	Scholar/Fellow - Peter Buffet			G.13
34039368	Scholar - Angelica Barriga (Q)			G.13
34039369	JSOM Fund for Excellence	•		G.13
34039371	Steven Penson Leadership Schol			G.13
34039372	ITS Academy			G.13
34039373	Fellow Lars Magnus Ericsson Q			G.13
34039374	Scholar - Lars Mag Ericsson Q			G.13
34039375	D Prof Constantine Konstans Q			G.13
34039380	Center for Internal Auditing Q			G.13
34039381	D Prof - Joseph Picken Quasi-U			G.13
34039383	Capital One Opp IIE Quasi			G.13
34039384	Scholar - Ebby Halliday Quasi			G.13
34039385	Enterprise Holdings Opp Quasi			G.13
34039386	Rsch - Jindal School Fnd Fin			G.13
34039387	Rsch - Jindal School Fnd Acct			G.13
34039388	Rsch - Jindal Schl Fnd Op Mgmt			G.13
34039389	Conference Fee - Research Trip			G.13
34039391	Ins Council of Tx Edu Fnd Opp			G.13
34039395	Scholar - State Farm Qausi			G.13
34039396	Cntr for Professional Sales Op			G.13
34051001	Chair - E4 Caruth			J.7
34051002	Chair - E4 E Mcdermott			J.7
34051003	Scholar - A L Bass			J.7
34051004	Scholar - Business Navigators			J.7
34051005	Prof - E4 World Salute			J.7
34051006	Scholar - Jefflyn Endowment			J.7
34051007	Scholar - Guisinger Intl			J.7
34051008	Scholar - Springate			J.7
34051009	Prof - Enthoven			J.7
34051010	Chair - Jindal School Advisory			J.7
34051011	Chair - Lars Magnus Ericsson			J. <u>7</u>
34051012	D Prof - Nash			J.7
34051013	Chair - Davidson Inf. System			J.7
34051014	Chair - X4 Davidson Oper Mgmt			J.7
34051015	Chair - X4 Davidson Accounting		•	J.7
34051016	Chair - X4 Davidson Marketing			J.7
34051017	Morris Hite Center			J.7
34051018	Chair - E4 Cecil Ethics			J.7
34051019	Center for Internal Auditing			J.7
34051020	Scholar-Debjyoti & Roshni Gosw			J.7
34051021	Opp Fund - Robert & G Hewlett			J.7
34051022	Scholar - Steven W Lyle			J.7
34051023	Scholar - EMBA Class of 2011			J.7

ContCont	er Cost Center Name		Page
CostCente 34051024	Fellow - OP Jindal Graduate		J.7
	Chair - OP Jindal 3		J.7
34051025	Chair - OP Jindal 2 Chair - OP Jindal 1		J.7 J.7
34051026			J.7 J.7
34051027	Fellow - Davidson Graduate		J.7 J.7
34051029	Scholar - HilltopSecurities		G.13
34051030	Scholar - T W Conner Leadershp		J.7
34051031	Scholar - K & H Al-Tabatabaie		3.7 J.7
34051032	Chair - OP Jindal 3		J.7 J.7
34051033	Chair - OP Jindal 4		J.7 J.7
34051034	Sch/Fellow - David L Holmberg		J.7 J.7
34051036	Prof - Constantine Konstance		
34051039	Fellow - Lars Magnus Ericsson		J.7 J.7
34051040	Scholar - Lars Magnus Ericsson		
34051042	Lars Magnus Ericsson for IIE		J.7 J.7
34051043	Scholar - Tom James Co		J.7 J.7
34051044	Opp Fund - Kevin & Cristi Ryan		• • • •
34051046	Opp Fund - Clint & Lacy Miller		J.7
34051050	Opp Fund - Roy C Snodgrass Iv		J.7
34051051	Opp Fund - Lennox		J.7
34051052	Scholar - Intel Scholarship		1.7
34051053	Fellow - Hicks Faculty		J.7
34051054	Opp Fund - Ed Pavese		J.7
34051055	Opp Fund - Henry Schein Dental		J.7
34051056	Scholar - Angelica Barriga		J.8
34051057	Naveen Jindal Inst Indo-Americ		J.8
34051059	D Prof - Dr Joseph Picken IIE		1.8
34051060	Opp Fund - Wyly Family in IEE		1.8
34051061	Opp Fund - Edgington Family		J.8
34051062	Opp Fund - International Mgmt		1.8
34051064	Scholar - Ebby Halliday Fund		1.8
34051067	Opp Fund - Deb & George Carter		J.8
34051068	Scholar - Texas Capital Bank		J.8
34051069	Naveen Jindal Sustaining Excel		1.8
34051070	Opp Fund - Paycom		J.8
34051071	Scholar - Gary L Tillett		1.8
34051073	Fellow - Ansira Marketing Ex		1.8
34051074	Scholar - Ryan		1.8
34051075	Stu Award Quinn Veterans		1.8
34051076	Scholar Brierley Marketing		J.8
34051077	Bass Scholarship		J.8
34051078	Fellow- Jasper Arnold III EMBA		J.8
34051079	Opp Fund - Meade Monger 95		J.8
34051080	Fellow - MXM Analytics		J.8
34051081	Scholar - CoreNet Global-North		J.8
34051083	EEF - X4 A Smith Prof 1		J.8
34051084	EEF - X4 A Smith Prof 3	·	1.8
34051085	EEF - X4 A Smith Prof 2		J.8
34051086	EEF - X4 A Smith Prof 4		1.8
34051087	EEF - X4 A Smith Prof 5		J.8

CostCenter	Cost Center Name		Page
34051088	EEF - X4 A Smith Prof 6		J.8
34051089	EEF - X4 A Smith Prof 7		J.8
	EEF - X4 A Smith Prof 8		J.8
34051090			J.8
34051091	Fellow - Salamasick IT Auditor		J.8
34051094	Opp Fund - Enterprise Holdings		J.8
34051096	Scholar - Liberty Mutual		J.8
34051099	OPP Fund - GTN Tech Staff		J.8
34051100	Opp Fund - Capital One IIE		J.8
34051101	Opp Fund - Higginbotham		J.8
34051102	DProf - M Redeker		J.8
34051103	Scholar Mesa EMBA		J.8
34051104	Fellow - BPS Murthi Fellowship		J.8
34051106	Scholar - Chinese Leadership		J.8
34051107	Fellow - Van Wagner Health		J.8
34051108	Opp Fund CH Robinson Fund		J.8
34051109	Scholar - State Farm Scholar		J.8
34051110	Hewlett-Packard Enterprise Opp	•	J.8
34051111	North American Plastics Opp Fd		J.8
34051113	Gigi Edwards Bryant Scholarshi		J.8
34051114	5 Opportunity Fund		J.8
34051115	MultiView Oppurtunity Fund		
34051116	Scholar/Fellow-Saadia Sheikh		J.8
34051117	Fellow - McGregor Scholarship		J.9
34051119	Intuit Opp Fund for Marketing	. •	J.9
34051120	Texas Mutual Ins Co Opp Fund		J.9
34051122	Scholar - Joseph Scholarship		J.9
34051123	EY Opportunity Fund		J.9
34051124	Fellow - Kieschnick Fellowship		J.9
34051126	Travelers OF for Risk Mgt Ins		J.9
34051129	Fellow - Innov & Entrepreneur		J.9
34051130	Scholar Steven Penson Ldrshp		J.9
34051131	Scholar - CITM Acad Excellence		1.9
34051134	Prof - George and Fonsa Brody		J.9
34051136	Vela Wood Opp Fund		1.9
34051137	Workday Opp Fd for Prof Sales		J.9
34051141	Fellow - AT&T Global Supply		J.9
34051142	Scholar - Jindal Student Fund	•	1.9
34051143	Scholar - State Farm Info Tech		J.9
34051144	OppFund Palomino IIE		1.9
34051147	Pioneer Natural Resources Opp		J.9
34051148	Joyce Kirk Coleman Opp Fund		J.9
34051149	Scholar/Fellow-Connie Konstans		J.9
34051151	Mike Brodie Family Professor		J.9
34051154	Capital One Opp Fund - CMC		J.9
34051156	Beck Tech Opp for Prof Sales		J.9
34051157	Interlock Partners Op Fund IIE		J.9
34051158	Gartner Opp for Prof Sales		J.9
34051162	Sales Enablement Society Opp		J.9
34051163	Sutton Fund for Young Scholars		1.9

CostCenter	Cost Center Name		Page
34051164	Fellow - Michel Honhon		J. <u>9</u>
34051173	Scholar - LeClaire Marketing		J.9
34051175	Rsch Supp - Jindal Faculty		J.9
34051177	Cntr for Prof Sales Op (Q-R)		J.9
34051177	Scholar-Skip Moore Leadership		J.9
34051178	Center for Intrnl Auditing QR		J.9
34051183	Graves Global Business Scholar		J.9
34051184	Graves Soc of Emerge Econ Dev		J.9
34051186	Fellow - Kathryn Stecke Fellow		J.9
34051187	Institute for Exc in Corp Gov		J.9
34051190	Liebowitz Professorship in M E		J.9
34051193	Scholar - Wells Fargo for JSOM		J.9
34134001	ExEd Fee - Corporate Progs		G.13
34134002	ExEd Fee - Executive Mba		G.13
34134004	Org Behavior Coaching/Consult		G.13
34134009	ExEd Fee - Dean Education		G.13
34134010	Project Management Fee		G.13
34134013	GLEMBA Fee		G.13
34134015	Alliance Physician Leadership		G.13
34134013	Healthcare Leadership & Mgmt		G.13
34134019	ExEd Fee - Leadership Center		G.13
34134020	DOD Thurgood Assignment		G.13
34234007	ExEd Fee - Product Lifecycle		G.13
34239001	Center - Finstrat Innov	•	G.13
34239001	Intell Supply NTW Center		G.13
34239005	Center Intl Accounting Dev		G.13
34239006	Adv Intl Program Oil Gas		G.13
34239007	Corporate Governance		G.13
34239007	Risk Management		G.13
34239009	Asia Pacific Journal		G.13
34337001	Innovation		G.13
34339004	Wyly Fam Opp Fnd in IIE (Q-U)		G.13
34351001	Opp - Yaeger-Gantt Innovation		J.9
34351001	Opp Fund - Wingate By Wyndham		1.9
34351002	EEF - X4 Founders Prof		J.9
34351003	Opp Fund Haynes & Boone		1.9
34351004	Axxess Opp Fund		1.9
34351005	Goldman Sachs Opp fd for IIE		1.9
34351007	Point B Opp Fund for IIE		J.9
34351007	Bioworld Opp Fund for IIE		J.9
35021001	BBS FS - Academic		E.9
35021001	Rsch Supp - BBS		E.26
35021087	BBS Autism Grant Program		E.26
35021089	AY18-19 BBS Autism Grant R&D		E.26
35021089	AY18-19 BBS Autism Grant PT		E.27
35022001	BBS Dean Office Salary		E.9
35030009	Instructional Faculty Salary		G.13
35030009	BBS - Operating		G.13
35030010	BBS - TA		G.13
22020014	- IV		

Cost Center Cost Center Name Page 50300015 BBS 5 - TA Summer 6.14 50300016 BBS - TA Summer 6.14 350300031 Neuroscience UG Discretionary 6.14 35030031 Neuroscience UG Discretionary 6.14 35030032 Psychological Science MS Discret 6.14 35030033 Psychological Science MS Discret 6.14 35030034 Cognition/Nsc PhD Discr 6.14 35030035 HDCD MS Discretionary 6.14 35030036 Psychology UG Discretionary 6.14 35030038 PR - Orlowski 6.14 35030039 Development Dir Discretionary 6.14 35030040 BBS FS - NTT 6.14 35030041 BBS FS - Administrative 6.14 35030052 Cog/NSC Program Operating 6.14 35030069 Psych Sci - Operating 6.14 35030070 BBS FS - Summer Instruction 6.14 35030071 BBS F Colloquium 6.14 350300072 BBS - Colloquium 6.14
S5030016 BBS - TA Summer G.14
55030026 CCF - Operating G.14 35030031 Neuroscience UG Discretionary G.14 35030032 Psychological Science MS Discr G.14 35030033 Psychological Science MS Discr G.14 35030034 Cognition/Nsc PhD Discr G.14 35030035 HDCD MS Discretionary G.14 35030037 ACN Discretionary G.14 35030038 PR - Orlowski G.14 35030039 Development Dir Discretionary G.14 35030040 BBS Staff Salary G.14 35030041 BBS Staff Salary G.14 35030042 BBS Staff Salary G.14 35030068 Psych Sci - Operating G.14 35030069 Psych Sci - Operating G.14 35030070 AUD - Operating G.14 35030071 BBS FS - Summer Instruction G.14 35030072 BBS RS - ON Sci Program Support G.14 35030073 BBS CON Sci Program Support G.14 350300073 BBS Con Sci Program Support G.14
Section Sect
35030032 Psychological Science MS Discr G.14 35030033 Psychological Sci PhD Discr G.14 35030034 Cognition/Nsc PhD Discr G.14 35030035 HDCD MS Discretionary G.14 35030036 Psychology LGD Discretionary G.14 35030037 ACN Discretionary G.14 35030038 PR - Orlowski G.14 35030040 BBS FS - NTT G.14 35030041 BBS FS - Saff Salary G.14 35030042 BBS FS - Administrative G.14 35030053 Cog/NSC Program Operating G.14 35030064 BSS FS - Operating G.14 35030065 Comm Sciences - Operating G.14 35030076 ADD - Operating G.14 35030077 ADD - Operating G.14 35030078 BBS FS - Summer Instruction G.14 35030079 BBS CN Sci Program Support G.14 35030071 BBS CN Sci Program Support G.14 35030081 Research Support-Sasson G.14
35030033 Psychological Sci PhD Discr G.14 35030034 Cognition/Nsc PhD Discr G.14 35030035 HDCD MS Discretionary G.14 35030036 Psychology UG Discretionary G.14 35030037 ACN Discretionary G.14 35030038 PR - Orlowski G.14 35030039 Development Dir Discretionary G.14 35030040 BSS FS - NTT G.14 35030041 BBS Staff Salary G.14 35030042 BSS FS - Administrative G.14 35030053 Cog/NSC Program Operating G.14 35030064 BSS FS - Salary G.14 35030065 Psych Sci - Operating G.14 35030076 BSS FS - Summer Instruction G.14 35030070 AUD - Operating G.14 35030076 BBS FS - Summer Instruction G.14 35030076 BBS - CN Sci Program Support G.14 35030080 Neuroscience Lecture Series G.14 35030081 Research Support-Sasson G.14
35030034
35030035 HDCD MS Discretionary G.14 35030036 Psychology UG Discretionary G.14 35030037 ACN Discretionary G.14 35030038 PR - Orlowski G.14 35030040 BBS FS - NTT G.14 35030041 BBS Staff Salary G.14 35030042 BBS FS - Administrative G.14 35030053 Cog/NSC Program Operating G.14 35030068 Psych Sci - Operating G.14 35030070 AUD - Operating G.14 35030070 AUD - Operating G.14 35030070 BBS FS - Summer Instruction G.14 35030070 BBS Recruitment G.14 35030076 BBS Recruitment G.14 35030080 Neuroscience Lecture Series G.14 35030080 Research Support P. Pinkham G.14 35030081 Research Support P. Pinkham G.14 35031011 UfAdvFee - BBS G.14 35033012 UGAdvFee - BBS G.14 35039011 UGAdvFee -
SS030036
35030037 ACN Discretionary G.14 35030038 PR - Orlowski G.14 35030039 Development Dir Discretionary G.14 35030040 BBS FS - NTT G.14 35030041 BBS Staff Salary G.14 35030052 Cog/NSC Program Operating G.14 35030053 Cog/NSC Program Operating G.14 35030068 Psych Sci - Operating G.14 35030070 AUD - Operating G.14 35030070 AUD - Operating G.14 35030075 BBS Recruitment G.14 35030076 BBS - CN Sci Program Support G.14 35030076 BBS - CN Sci Program Support G.14 35030080 Neuroscience Lecture Series G.14 35030080 Neuroscience Lecture Series G.14 35030081 Research Support - Pinkham G.14 35031011 UGAdvFee - BBS G.14 35031012 UGAdvFee - BBS G.14 35039011 UGAdvFee - BBS G.14 35039012 Cre External Sales G.14 35039012 Cre External
35030038 PR - Orlowski G.14 35030039 Development Dir Discretionary G.14 35030040 BBS FS - NTT G.14 35030041 BBS Staff Salary G.14 35030042 BBS FS - Administrative G.14 35030053 Cog/NSC Program Operating G.14 35030068 Psych Sci - Operating G.14 35030070 AUD - Operating G.14 35030071 AUD - Operating G.14 35030072 BBS FS - Summer Instruction G.14 35030075 BBS Recruitment G.14 35030076 BBS - CN Sci Program Support G.14 35030077 BBS Colloquium G.14 35030080 Neuroscience Lecture Series G.14 35030081 Research Support - Sasson G.14 35031011 Infra Fee - BBS G.14 35031012 UGAdvFee - BBS Operating G.14 35031013 UGAdvFee - BBS Operating G.14 35031017 UGAdvFee - BBS Operating G.14 35039011 Hart UTSW Clinical Income G.14 35039012
35030039 Development Dir Discretionary G.14 35030040 BBS FS - NTT G.14 35030041 BBS Staff Salary G.14 35030052 BBS FS - Administrative G.14 35030053 Cog/NSC Program Operating G.14 35030068 Psych Sci - Operating G.14 35030070 AUD - Operating G.14 35030075 BBS Recruitment G.14 35030076 BBS - CN Sci Program Support G.14 35030077 BBS Colloquium G.14 35030080 Neuroscience Lecture Series G.14 35030081 Research Support - Sasson G.14 35030082 Research Support - Pinkham G.14 35031011 Infra Fee - BBS G.14 35031012 UGAdvFee - BBS Operating G.14 35031013 UGAdvFee - BBS Operating G.14 35039012 <t< td=""></t<>
35030040 BBS FS - NTT G.14 35030041 BBS Staff Salary G.14 35030042 BBS FS - Administrative G.14 35030053 Cog/NSC Program Operating G.14 35030068 Psych Sci - Operating G.14 35030070 AUD - Operating G.14 35030070 AUD - Operating G.14 35030070 BBS FS - Summer Instruction G.14 35030075 BBS Recruitment G.14 35030076 BBS FS - CN Sci Program Support G.14 35030077 BBS Colloquium G.14 35030080 Neuroscience Lecture Series G.14 35030081 Research Support - Sasson G.14 35030082 Research Support - Pinkham G.14 35031011 Infra Fee - BBS G.14 35031012 UGAdvFee - BBS Operating G.14 35031013 UGAdvFee - BBS Operating G.14 35039011 Hart UTSW Clinical Income G.14 35039012 CCF External Sales G.14 35039013 </td
35030041 BBS Staff Salary G.14
35030042 BBS FS - Administrative G.14 35030053 Cog/NSC Program Operating G.14 35030068 Psych Sci - Operating G.14 35030070 AUD - Operating G.14 35030074 BBS FS - Summer Instruction G.14 35030075 BBS Recruitment G.14 35030076 BBS - CN Sci Program Support G.14 35030070 BBS Colloquium G.14 35030080 Neuroscience Lecture Series G.14 35030081 Research Support - Sasson G.14 35031011 Infra Fee - BBS G.14 35031013 UGAdvFee - BBS G.14 35031013 UGAdvFee - BBS Operating G.14 35039011 Hart UTSW Clinical Income G.14 35039012 CCF External Sales G.14 35039013 D Chair - In Neuroscience G.14 35039010 D Chair - In Neuroscience G.14 35051007 Scholar - WC Jackson Endowment J.9 35051010 Prof - Martineau J.10 35051011 Prof - Moller J.10 35051012
35030053 Cog/NSC Program Operating G.14 35030068 Psych Sci - Operating G.14 35030070 AUD - Operating G.14 35030074 BBS FS - Summer Instruction G.14 35030075 BBS FS - Summer Instruction G.14 35030076 BBS - CN Sci Program Support G.14 35030077 BBS Colloquium G.14 35030080 Neuroscience Lecture Series G.14 35030081 Research Support - Sasson G.14 35030082 Research Support - Pinkham G.14 35031011 Infra Fee - BBS G.14 35031013 UGAdvFee - BBS G.14 35031017 UGAdvFee - BBS Operating G.14 35039013 UGAdvFee - BBS Operating G.14 35039014 Hart UTSW Clinical Income G.14 35039015 Hart UTSW Clinical Income G.14 35039012 CCF External Sales G.14 35051007 Scholar - Neuroscience G.14 35051008 Chair - E5 Johnston J.10
35030068 Psych Sci - Operating G.14 35030069 Comm Sciences - Operating G.14 35030070 AUD - Operating G.14 35030074 BBS FS - Summer Instruction G.14 35030075 BBS Recruitment G.14 35030076 BBS - CN Sci Program Support G.14 35030077 BBS Colloquium G.14 35030080 Neuroscience Lecture Series G.14 35030081 Research Support - Pinkham G.14 35030082 Research Support - Pinkham G.14 35031011 Infra Fee - BBS G.14 35031017 UGAdvFee - BBS G.14 35031017 UGAdvFee - BBS Operating G.14 35031017 UGAdvFee - BBS Operating G.14 35039012 CCF External Sales G.14 35039011 Hart UTSW Clinical Income G.14 35039012 CCF External Sales G.14 35051007 Scholar - WC Jackson Endowment J.9 35051008 Chair - ES Johnston J.10 <t< td=""></t<>
35030069 Comm Sciences - Operating G.14 35030074 AUD - Operating G.14 35030074 BBS FS - Summer Instruction G.14 35030075 BBS Recruitment G.14 35030076 BBS - CN Sci Program Support G.14 35030077 BBS Colloquium G.14 35030080 Neuroscience Lecture Series G.14 35030081 Research Support - Sasson G.14 35030082 Research Support - Pinkham G.14 35031011 Infra Fee - BBS G.14 35031011 Infra Fee - BBS G.14 35031017 UGAdvFee - BBS Operating G.14 35039011 Hart UTSW Clinical Income G.14 35039011 Hart UTSW Clinical Income G.14 35039012 CCF External Sales G.14 35039013 D Chair - In Neuroscience G.14 35051007 Scholar - WC Jackson Endowment J.9 35051008 Chair - E5 Johnston J.10 35051010 Prof - Martineau J.10
35030070 AUD - Operating G.14 35030074 BBS FS - Summer Instruction G.14 35030075 BBS Recruitment G.14 35030076 BBS - CN Sci Program Support G.14 35030077 BBS Colloquium G.14 35030080 Neuroscience Lecture Series G.14 35030081 Research Support - Pinkham G.14 35031011 Infra Fee - BBS G.14 35031013 UGAdvFee - BBS G.14 35031013 UGAdvFee - BBS Operating G.14 35031017 UGAdvFee - BBS Operating G.14 350330017 UGAdvFee - BBS Operating G.14 35039011 Hart UTSW Clinical Income G.14 35039012 CCF External Sales G.14 35039012 CCF External Sales G.14 35039013 D Chair - In Neuroscience G.14 35051007 Scholar - WC Jackson Endowment J.9 35051008 Chair - E5 Johnston J.10 35051010 Prof - Martineau J.10 35051011 Prof - Moller J.10 35051012
35030074 BBS FS - Summer Instruction G.14 35030075 BBS Recruitment G.14 35030076 BBS - CN Sci Program Support G.14 35030077 BBS Colloquium G.14 35030080 Neuroscience Lecture Series G.14 35030081 Research Support - Sasson G.14 35030082 Research Support - Pinkham G.14 35031011 Infra Fee - BBS G.14 35031013 UGAdvFee - BBS G.14 35031017 UGAdvFee - BBS Operating G.14 350330011 Hart UTSW Clinical Income G.14 35039012 CCF External Sales G.14 35039013 D Chair - In Neuroscience G.14 35039013 D Chair - In Neuroscience G.14 35051007 Scholar - WC Jackson Endowment J.9 35051008 Chair - ES Johnston J.10 35051010 Prof - Moller J.10 35051011 Prof - Moller J.10 35051012 Prof - Moller J.10 35051019 D Prof - Moller Dist BBS J.10 35051024
35030075 BBS Recruitment G.14 35030076 BBS - CN Sci Program Support G.14 35030077 BBS Colloquium G.14 35030080 Neuroscience Lecture Series G.14 35030081 Research Support - Pinkham G.14 35030082 Research Support - Pinkham G.14 35031011 Infra Fee - BBS G.14 35031013 UGAdvFee - BBS Operating G.14 35031017 UGAdvFee - BBS Operating G.14 35036016 Rsch Enh - Underwood M G.14 35039011 Hart UTSW Clinical Income G.14 35039012 CCF External Sales G.14 35039013 D Chair - In Neuroscience G.14 35051007 Scholar - WC Jackson Endowment J.9 35051008 Chair - E5 Johnston J.10 35051010 Prof - Martineau J.10 35051011 Prof - Moller J.10 35051012 Prof - Moller J.10 35051015 Prof - Redeker Endowment J.10 35051022 Prof - Robinson Family Prof J.10 35051
35030076 BBS - CN Sci Program Support G.14 35030077 BBS Colloquium G.14 35030080 Neuroscience Lecture Series G.14 35030081 Research Support-Sasson G.14 35030082 Research Support - Pinkham G.14 35031011 Infra Fee - BBS G.14 35031013 UGAdvFee - BBS G.14 35031017 UGAdvFee - BBS Operating G.14 35039017 UGAdvFee - BBS Operating G.14 35039011 Hart UTSW Clinical Income G.14 35039012 CCF External Sales G.14 35039013 D Chair - In Neuroscience G.14 35051007 Scholar - WC Jackson Endowment J.9 35051008 Chair - E5 Johnston J.10 35051010 Prof - Martineau J.10 35051011 Prof - Moller J.10 35051012 Prof - Moller J.10 35051019 D Prof - Moller Dist BBS J.10 35051020 Prof - Robinson Family Prof J.10 35051024 Opp Fund - Pagett & M Gosslee J.10
35030077 BBS Colloquium G.14 35030080 Neuroscience Lecture Series G.14 35030081 Research Support-Sasson G.14 35030082 Research Support - Pinkham G.14 35031011 Infra Fee - BBS G.14 35031013 UGAdvFee - BBS G.14 35031017 UGAdvFee - BBS Operating G.14 35036016 Rsch Enh - Underwood M G.14 35039011 Hart UTSW Clinical Income G.14 35039012 CCF External Sales G.14 35039013 D Chair - In Neuroscience G.14 35051007 Scholar - WC Jackson Endowment J.9 35051008 Chair - E5 Johnston J.10 35051010 Prof - Martineau J.10 35051011 Prof - Moller J.10 35051012 Prof - Moller J.10 35051013 Scholar - Redeker Endowment J.10 35051019 D Prof - Moller Dist BBS J.10 35051022 Prof - Robinson Family Prof J.10 35051023 Moller Teaching Award J.10 35051024
35030080 Neuroscience Lecture Series G.14 35030081 Research Support-Sasson G.14 35030082 Research Support - Pinkham G.14 35031011 Infra Fee - BBS G.14 35031013 UGAdvFee - BBS Operating G.14 35031017 UGAdvFee - BBS Operating G.14 35036016 Rsch Enh - Underwood M G.14 35039011 Hart UTSW Clinical Income G.14 35039012 CCF External Sales G.14 35039013 D Chair - In Neuroscience G.14 35051007 Scholar - WC Jackson Endowment J.9 35051008 Chair - E5 Johnston J.10 35051010 Prof - Martineau J.10 35051011 Prof - Moller J.10 35051012 Prof - Redeker Endowment J.10 35051013 Scholar - Redeker Endowment J.10 35051019 D Prof - Moller Dist BBS J.10 35051022 Prof - Robinson Family Prof J.10 35051023 Moller Teaching Award J.10 35051024 Opp Fund - Pagett & M Gosslee J.10 </td
35030081 Research Support-Sasson G.14 35030082 Research Support - Pinkham G.14 35031011 Infra Fee - BBS G.14 35031017 UGAdvFee - BBS Operating G.14 35036016 Rsch Enh - Underwood M G.14 35039011 Hart UTSW Clinical Income G.14 35039012 CCF External Sales G.14 35039013 D Chair - In Neuroscience G.14 35051007 Scholar - WC Jackson Endowment J.9 35051008 Chair - E5 Johnston J.10 35051009 Scholar - Bio-Behavioral J.10 35051010 Prof - Martineau J.10 35051011 Prof - Moller J.10 35051013 Scholar - Redeker Endowment J.10 35051019 D Prof - Moller Dist BBS J.10 35051020 Prof - Robinson Family Prof J.10 35051023 Moller Teaching Award J.10 35051024 Opp Fund - Pagett & M Gosslee J.10
35030082 Research Support - Pinkham G.14 35031011 Infra Fee - BBS G.14 35031013 UGAdvFee - BBS G.14 35031017 UGAdvFee - BBS Operating G.14 35036016 Rsch Enh - Underwood M G.14 35039011 Hart UTSW Clinical Income G.14 35039012 CCF External Sales G.14 35039013 D Chair - In Neuroscience G.14 35051007 Scholar - WC Jackson Endowment J.9 35051008 Chair - E5 Johnston J.10 35051009 Scholar - Bio-Behavioral J.10 35051010 Prof - Martineau J.10 35051011 Prof - Moller J.10 35051013 Scholar - Redeker Endowment J.10 35051016 Prof - E5 Schepps J.10 35051019 D Prof - Moller Dist BBS J.10 35051022 Prof - Robinson Family Prof J.10 35051024 Opp Fund - Pagett & M Gosslee J.10
35031011 Infra Fee - BBS G.14 35031013 UGAdvFee - BBS G.14 35031017 UGAdvFee - BBS Operating G.14 35036016 Rsch Enh - Underwood M G.14 35039011 Hart UTSW Clinical Income G.14 35039012 CCF External Sales G.14 35039013 D Chair - In Neuroscience G.14 35051007 Scholar - WC Jackson Endowment J.9 35051008 Chair - E5 Johnston J.10 35051009 Scholar - Bio-Behavioral J.10 35051010 Prof - Martineau J.10 35051011 Prof - Moller J.10 35051013 Scholar - Redeker Endowment J.10 35051016 Prof - E5 Schepps J.10 35051019 D Prof - Moller Dist BBS J.10 35051022 Prof - Robinson Family Prof J.10 35051023 Moller Teaching Award J.10 35051024 Opp Fund - Pagett & M Gosslee J.10
35031013 UGAdvFee - BBS G.14 35031017 UGAdvFee - BBS Operating G.14 35036016 Rsch Enh - Underwood M G.14 35039011 Hart UTSW Clinical Income G.14 35039012 CCF External Sales G.14 35039013 D Chair - In Neuroscience G.14 35051007 Scholar - WC Jackson Endowment J.9 35051008 Chair - E5 Johnston J.10 35051009 Scholar - Bio-Behavioral J.10 35051010 Prof - Martineau J.10 35051011 Prof - Moller J.10 35051013 Scholar - Redeker Endowment J.10 35051016 Prof - E5 Schepps J.10 35051019 D Prof - Moller Dist BBS J.10 35051021 Prof - Robinson Family Prof J.10 35051023 Moller Teaching Award J.10 35051024 Opp Fund - Pagett & M Gosslee J.10
35031017 UGAdvFee - BBS Operating G.14 35036016 Rsch Enh - Underwood M G.14 35039011 Hart UTSW Clinical Income G.14 35039012 CCF External Sales G.14 35039013 D Chair - In Neuroscience G.14 35051007 Scholar - WC Jackson Endowment J.9 35051008 Chair - E5 Johnston J.10 35051009 Scholar - Bio-Behavioral J.10 35051010 Prof - Martineau J.10 35051011 Prof - Moller J.10 35051013 Scholar - Redeker Endowment J.10 35051016 Prof - E5 Schepps J.10 35051019 D Prof - Moller Dist BBS J.10 35051022 Prof - Robinson Family Prof J.10 35051023 Moller Teaching Award J.10 35051024 Opp Fund - Pagett & M Gosslee J.10
35036016 Rsch Enh - Underwood M G.14 35039011 Hart UTSW Clinical Income G.14 35039012 CCF External Sales G.14 35039013 D Chair - In Neuroscience G.14 35051007 Scholar - WC Jackson Endowment J.9 35051008 Chair - E5 Johnston J.10 35051009 Scholar - Bio-Behavioral J.10 35051010 Prof - Martineau J.10 35051011 Prof - Moller J.10 35051013 Scholar - Redeker Endowment J.10 35051016 Prof - E5 Schepps J.10 35051019 D Prof - Moller Dist BBS J.10 35051022 Prof - Robinson Family Prof J.10 35051023 Moller Teaching Award J.10 35051024 Opp Fund - Pagett & M Gosslee J.10
35039011 Hart UTSW Clinical Income G.14 35039012 CCF External Sales G.14 35039013 D Chair - In Neuroscience G.14 35051007 Scholar - WC Jackson Endowment J.9 35051008 Chair - E5 Johnston J.10 35051009 Scholar - Bio-Behavioral J.10 35051010 Prof - Martineau J.10 35051011 Prof - Moller J.10 35051013 Scholar - Redeker Endowment J.10 35051016 Prof - E5 Schepps J.10 35051019 D Prof - Moller Dist BBS J.10 35051022 Prof - Robinson Family Prof J.10 35051023 Moller Teaching Award J.10 35051024 Opp Fund - Pagett & M Gosslee J.10
35039012 CCF External Sales G.14 35039013 D Chair - In Neuroscience G.14 35051007 Scholar - WC Jackson Endowment J.9 35051008 Chair - E5 Johnston J.10 35051009 Scholar - Bio-Behavioral J.10 35051010 Prof - Martineau J.10 35051011 Prof - Moller J.10 35051013 Scholar - Redeker Endowment J.10 35051016 Prof - E5 Schepps J.10 35051019 D Prof - Moller Dist BBS J.10 35051022 Prof - Robinson Family Prof J.10 35051023 Moller Teaching Award J.10 35051024 Opp Fund - Pagett & M Gosslee J.10
35039013 D Chair - In Neuroscience G.14 35051007 Scholar - WC Jackson Endowment J.9 35051008 Chair - E5 Johnston J.10 35051009 Scholar - Bio-Behavioral J.10 35051010 Prof - Martineau J.10 35051011 Prof - Moller J.10 35051013 Scholar - Redeker Endowment J.10 35051016 Prof - E5 Schepps J.10 35051019 D Prof - Moller Dist BBS J.10 35051022 Prof - Robinson Family Prof J.10 35051023 Moller Teaching Award J.10 35051024 Opp Fund - Pagett & M Gosslee J.10
35051007 Scholar - WC Jackson Endowment J.9 35051008 Chair - E5 Johnston J.10 35051009 Scholar - Bio-Behavioral J.10 35051010 Prof - Martineau J.10 35051011 Prof - Moller J.10 35051013 Scholar - Redeker Endowment J.10 35051016 Prof - E5 Schepps J.10 35051019 D Prof - Moller Dist BBS J.10 35051022 Prof - Robinson Family Prof J.10 35051023 Moller Teaching Award J.10 35051024 Opp Fund - Pagett & M Gosslee J.10
35051008 Chair - E5 Johnston J.10 35051009 Scholar - Bio-Behavioral J.10 35051010 Prof - Martineau J.10 35051011 Prof - Moller J.10 35051013 Scholar - Redeker Endowment J.10 35051016 Prof - E5 Schepps J.10 35051019 D Prof - Moller Dist BBS J.10 35051022 Prof - Robinson Family Prof J.10 35051023 Moller Teaching Award J.10 35051024 Opp Fund - Pagett & M Gosslee J.10
35051009 Scholar - Bio-Behavioral J.10 35051010 Prof - Martineau J.10 35051011 Prof - Moller J.10 35051013 Scholar - Redeker Endowment J.10 35051016 Prof - E5 Schepps J.10 35051019 D Prof - Moller Dist BBS J.10 35051022 Prof - Robinson Family Prof J.10 35051023 Moller Teaching Award J.10 35051024 Opp Fund - Pagett & M Gosslee J.10
35051010 Prof - Martineau J.10 35051011 Prof - Moller J.10 35051013 Scholar - Redeker Endowment J.10 35051016 Prof - E5 Schepps J.10 35051019 D Prof - Moller Dist BBS J.10 35051022 Prof - Robinson Family Prof J.10 35051023 Moller Teaching Award J.10 35051024 Opp Fund - Pagett & M Gosslee J.10
35051011 Prof - Moller J.10 35051013 Scholar - Redeker Endowment J.10 35051016 Prof - E5 Schepps J.10 35051019 D Prof - Moller Dist BBS J.10 35051022 Prof - Robinson Family Prof J.10 35051023 Moller Teaching Award J.10 35051024 Opp Fund - Pagett & M Gosslee J.10
35051013 Scholar - Redeker Endowment J.10 35051016 Prof - E5 Schepps J.10 35051019 D Prof - Moller Dist BBS J.10 35051022 Prof - Robinson Family Prof J.10 35051023 Moller Teaching Award J.10 35051024 Opp Fund - Pagett & M Gosslee J.10
35051016 Prof - E5 Schepps J.10 35051019 D Prof - Moller Dist BBS J.10 35051022 Prof - Robinson Family Prof J.10 35051023 Moller Teaching Award J.10 35051024 Opp Fund - Pagett & M Gosslee J.10
35051019 D Prof - Moller Dist BBS J.10 35051022 Prof - Robinson Family Prof J.10 35051023 Moller Teaching Award J.10 35051024 Opp Fund - Pagett & M Gosslee J.10
35051022 Prof - Robinson Family Prof J.10 35051023 Moller Teaching Award J.10 35051024 Opp Fund - Pagett & M Gosslee J.10
35051023 Moller Teaching Award J.10 35051024 Opp Fund - Pagett & M Gosslee J.10
35051024 Opp Fund - Pagett & M Gosslee J.10
35051025 Opp Fund - Cochlear Implint Prg J.10
35051028 Opp Fund - Dennard P - Pediatr J.10
35051029 Scholar - Diane Milot Tucker J.10
35051030 Scholar - Helen Small J.10
35051031 Dean Moore Endowment J.10

CostCenter	Cost Center Name	Page
35051033	Other - Buhrmester Fund	J.10
35051033	Robert D Stillman Phd Award	J.10
35051034	EEF - X5 M Jonsson Prof	J.10
35051036	EEF - X5 Prog Supp	J.10
35051037	EEF - X5 Founders Prof	J.10
35051037	EEF - X5 A Smith Prof 4	J.10
35051035	Opp Fund Bert Moore Children	J.10
35051044	Fellow - James C Bartlett, PhD	J.10
35051045	EEF-A Smith Residual-Underwood	J.10
35729000	Callier - Organized Activity	E.36
35729001	Callier - Contingency	E.18
35729002	Callier - Administration	E.18
35729003	Callier - Speech Language Path	E.18
35729005	Cochlear Implant Service	E.36
35729006	DISD Speech	E.36
35729008	Callier - Hearing Aid Disp	E.36
35729012	Callier - Educ Programs	E.18
35729013	Callier - DayCallier - re	E.36
35729014	Callier - Audiology	E.18
35729016	Callier - Technical Service	E.18
35729017	Callier - Business Office	E.18
35729020	Callier - Clinical Support	E.18
35729023	Benefits Pool Fnd 7999-Callier	E.46
35729024	Callier Child Food Service	E.36
35729025	Callier Adult Lunch Program	E.36
35730003	Callier Benefits - Designated	G.14
35732001	Callier Library Fine	G.14
35739002	Callier Copy Service	F.1
35739003	Preverbal Program	G.14
35739005	Group Activity Fee	G.14
35739007	Callier UTSW Parking	G.14
35739010	COMD Practicum	G.14
35739014	Callier Azusa Scale	G.14
35739018	Student liability insurance	G.14
35740001	SS Fee - CA EXT Lib	H.1
35751001	Bruton Lect Comm Dis	J.10
35751002	Bruton Trust	J.10
35751003	Scotta Obenchain Fund	J.10
35751012	Fund Callier - 2003 CCB	J.10
35751013	Prof - E5 Wolf	J.10
35751015	Opp Fund - Cochlear Impint Pgm	J.10
35751016	Opp Fund - Wolf	J.10
35751017	Behavioral and Brain Sciences	J.10
35751018	Fellow - Preferred Therapy Svc	J.10
35751019	Michael Callier Center Directo	J.10
35751020	EEF - Callier Center for Comm	J.10
35751021	Opp Fund - Communication Tech	J.10
35751022	Callier Ctr Endow	J.10
35751023	Fellow - Jerger Research Aud	J.10

CostCenter	Cost Center Name			Page
35751024	EEF - CA Cares Luncheon exp			J.10
35751024	Durrant Family Endowment			J.10
35751027	Lee Wilson Endowment Fund			J.10
35751027	Shreena Bhakta Camper Scholars			J.10
35751028	EEF - CA Library			J.10
35751030	EEF - CA Executive Director			J.10
35751031	EEF - CA Staff Dev			J.10
35751032	EEF - CA IT Equipment			J.10
35751033	EEF - CA Renovations			J.10
35751035	EEF - CA Board Relations			J.10
35751036	EEF - CA Event			J.11
35751037	EEF - CA Scholar - BBS AUD SLP			J.11
35751038	EEF - CA Software Renewal			J.11
35751039	EEF - CA Infor Dissemt			J.11
35751040	EEF - CA Development Office			J.11
35751041	EEF - CA Post Doc Fellow			J.11
35751042	EEF - Callier Prize			J.11
35751043	EEF - CA PhD Scholar Ec			J.11
35751046	EEF - CA Audio Equip			J.11
35751050	EEF - CA Clinical Training Supp			J.11
36021001	IS FS - Academic			E.10
36021002	IS FS - Teach Ed Academic			E.10
36021006	IS FS - NTT			E.10
36021010	IS Admin Staff Salary			E.10
36021012	IS Teach Ed Admin Salary			E.10
36021016	Academic Bridge Program			E.39
36021017	Academic Bridge Program Op Exp			E.22
36022001	IS Dean Office Salary			E.10
36030002	Acad Bridge Program - DT			G.14
36030004	IS Deans Office - Operating			G.14
36030005	IS Teach Ed - Operating			G.14
36030013	Scholar - ABP Leadrshp Housing			G.14
36030015	IS Teach Ed Fac Salary - NTT			G.14
36030016	IS FS - NTT			G.14
36031005	Infra Fee - GS		•	G.15
36031006	UGAdvFee - GS			G.15
36032001	Student Teaching Fee			G.15
36032003	Physical Instructure Fee			G.15
36032005	SGS Distance Education Fee			G.15
36051001	Scholar - Galerstein Endowment			J.11
36051003	Scholar - Neila Skinner P & T			J.11
36051004	Opp Fund - Bridge to our Futur			J.11
36051005	Opp Fund - Academic Bridge Pgm			J.11
36051006	Scholar - Ram Lal Seekri			J.11
36051007	Scholar - Frances J Eichorst			J.11
36051008	EEF - X6 Prog Supp			J.11
36051009	Scholar - Van Amburgh			J.11
36051023	Scholar - Defrank			J.11
36051024	Scholar- Phillip Allen Teacher			J.11
	•			

CostCenter	Cost Center Name		Page
37021009	Rsch Supp - ECS		E.27
37022002	ECS Dean Office Adm Salary		E.11
37022002	ECS Dean Office Salary		E.11
37030004	ECS - Deans - Operating		G.15
37030005	ECS - TA		G.15
37030003	ECS Associate Dean Rsh - Oper		G.15
37030020	ECS Dean Off Adm Sal 37022002		G.15
37030021	ECS FS - Summer 37022001		G.15
37030022	Assessment 37022004		G.15
37030022	ECS Dean Off Salary 37022005		G.15
37030028	ECS GR Advising		G.15
37030030	Distinguished Lecture Series		G.15
37030031	ECS School Events		G.15
37030032	ECS School Communications		G.15
37030033	ECS School Dev Initiative		G.15
37031006	Infra Fee - ECS DOE		G.15
37031008	Infrastructure - ECS Tech		G.15
37031012	Infrastructure - CS ECS Tech		G.15
37034002	EIPP Fee - Indust Practice Pgm		G.15
37039012	Chair - Bioengineering Fund	•	G.15
37039014	ECS UTDesign		G.15
37039015	ECS Machine Shop Service CC		F.1
37039016	E-Plan Service	,	G.15
37039020	SC Capital Reserve MachineShop		F.1
37039021	D Chair - In Engineering		G.15
37039022	Chair - Jonsson School 1		G.15
37039023	Chair - Jonsson School 2		G.15
37039024	D Prof - Engineering		G.15
37039025	D Prof - Jonsson School 1	4,	G.15
37039026	D Prof - Jonsson School 2		G.15
37051001	Clark - Rsch Elec Eng		J.11
37051002	Chair - E7 Ericcson	· ·	J.11
37051005	Fellow - Excellence En 1		J.11
37051006	Excellence Res End 1		J.11
37051009	Opp Fund - Prabhu - Jons		J.11
37051010	Scholar - Lease Endowed School		J.11
37051012	Fellow - TI Diversity		J.11
37051013	Chair - E7 Beecherl		J.11
37051014	Fellow - Beecherl		J.11
37051016	Fellow - Jonsson Graduate		J.11
37051018	Scholar - Ritter Endowed		J.11
37051019	Scholar - Brown		J.11
37051021	D Prof - Beecherl		J.11
37051022	D Prof - Beecherl II		J.11
37051023	Fellow - IAB Graduate		J.11
37051024	D Chair - Tl Nano		J.11
37051025	D Chair - Tl Nano 2		J.11
37051026	Scholar - Chang		J.11
37051027	EEF - E7 Chair 1		J.11

CostCenter	Cost Center Name			Page
37051028	Opp Fund - Krenik			J.11
37051028	Scholar - The Andrew & Darwin			J.11
37051023	Scholar - Bruce & L. Gnade Awd			J.11
37051030	D Chair - Jonsson School			J.11
37051034	D Chair - TI Bioengineering	4		J.11
37051035	DU Chair - TI Bioengineering			J.11
37051030	Chair - Green Sysbio 1			J.11
37051039	Scholar - George Grimmer III			J.11
37051035	Scholar - L Dillaha MSEE 97			J.11
37051040	Fellow - Mary & R.Templeton			J.12
37051042	D Chair - E2 Von Ehr			J.12
37051043	Prof - E0 Green Sysbio 4			J.12
37051044	Opp Fund - Satyajit Doctor			J.12
37051045	Stella Kim Endowment			J.12
37051046	Mustang Tech School			J.12
37051049	EEF - Jonsson Dist Chair			J.12
37051051	EEF - Chair - Haas Operating			J.12
37051052	Fellow - Kim MS '76 EE			J.12
37051054	EOF - D Prof Erik Jonsson			J.12
37051055	Scholar - Scott Wuensch Mem			J.12
37051056	Scholar - E and V Argento			J.12
37051057	Scholar - TI Electrical Engin			J.12
37051059	Jonsson School Student Support			J.12
37051060	D Chair - E7 Microelec			J.12
37051061	Opp Fund - Spong			J.12
37051062	Semmer Endowment			J.12
37051065	Fellow - Jonsson Grad Scholar			J.12
37051066	Fellow - Erik Jonsson MS & EN			J.12
37051069	Ti Early Career Award			J.12
37121009	ECS FS - MSE Academic			E.27
37122001	ECS FS - MSE Academic			E.11
37122003	ECS MSE Adm Staff Salary			E.11
37130005	ECS MSE Adm Staff Sal 37122003			G.15
37131003	MSE Graduate Advising			G.15
37139002	EM Facility			F.1
37139007	Advanced Polymer Research Lab		•	G.15
37139011	XPS External Sales - Walker			G.15
37139012	SC Surface & Material Facility			F.1
37139013	Corporate Affiliate Pgm -M Kim			G.15
37139015	LabSurface & Nanostructure Mod			G.15
37139017	SC Capital Reserve EM Facility			F.1
37139018	SC Capital Reserve Surf & Mate			F.1
37151004	DU Chair - TI			J.12
37151008	EEF-Chair-Auciello Prof&Chair			J.12
37222001	ECS FS - EE Academic	•		E.11
37222003	ECS FS - EE NTT			E.11
37222004	ECS EE Adm Staff Salary		i e	E.11
37230001	ECS EE - Operating			G.15
37230014	ECS EE Adm Staff Sal 37222004			G.15

			_
CostCenter	Cost Center Name		Page
37230017	ECS FS - EE Academic		G.15
37230019	ECS EE Teaching Lab		G.15
37230022	EE Photonics Lab - Coleman	·	G.15
37231002	Infra Fee - ECS Lab		G.15
37231004	ECE-Grad Advising		G.15
37236019	Rsch Enh - Pourkamali A		G.15
37251001	D Chair - E7 Telecomm		J.12
37321004	ECS FS - BE Academic		E.27
37322001	ECS FS - Biomed Academic		E.12
37322002	ECS Biomedical Adm Staff		E.12
37322009	ECS FS - Biomed NTT		E.12
37330001	ECS BM - Operating		G.15
37330003	BE Wet Lab Consumable Supplies		G.15
37330006	ECS FS - Biomed Acad 37322001		G.15
37330007	ECS Biomed Adm Staff 37322002		G.16
37331001	BE GR Advising		G.16
37422001	ECS FS - CS Academic	•	E.12
37422001	ECS FS - CS NTT		E.12
			E.12
37422003	ECS CS Adm Staff Salary		G.16
37430001	ECS CS - Operating		G.16
37430008	ECS CS Adm Staff Sal 37422003		
37431003	CS Graduate Advising		G.16
37434001	ExEd Fee - Computer Science		G.16
37439010	K-12 Classes & Camp Fee		G.16
37451019	Opp Fund - Kurt Holmes	•	J.12
37451020	Jonsson Engr 2		J.12
37451022	EEF - X7 A Smith Prof 1		J.12
37451023	EEF - Desmedt Dist Professor		J.12
37451025	EEF Founders Chair in ECS	· · · · · · · · · · · · · · · · · · ·	J.12
37522001	ECS FS - ME Academic		E.12
37522002	ECS FS - ME NTT		E.12
37522003	ECS ME Admin Staff		E.12
37530001	ECS ME - Operatng		G.16
37530005	ME Machine Shop Lab Consumable		G.16
37530006	ME Teaching Lab Consumable Sup		G.16
37530008	ECS ME Admin Staff - 37522003		G.16
37531000	ME GR Advising	•	G.16
37536009	Rsch Enh - Leonardi S		G.16
37539010	Wind Tunnel External Sales		G.16
37551003	Chair - Beecherl		J.12
37630003	Indstrl Practice Pgm 37622002		G.16
37630003	ECS OUGA - Operating		G.16
37631001	UGAdvFee - ECS		G.16
37639001			G.16
	Employer Spotlight		G.16 G.16
37639002 37651001	Scholar - Marple Cantrel Quasi		
37651001	Scholar - Jonsson Endowment		J.12
37651002	Scholar - Excellence Education		J.12
37651003	Scholar - Marple - Cantrell		J.12
37651004	Scholar - Williams Comm		J.12

CostCenter	Cost Center Name			Page
37651006	Scholar - Van Der Ziel-Graduat			J.12
37722001	ECS FS - SE Academic			E.13
37730002	ECS - SE - Operating			G.16
37730002	System Engineering - 37722002			G.16
37731001	SE GR Advising	·		G.16
37735001	GFT - Elsevier-Reza Moheimani			G.16 G.16
37837005	TxAce Operations			G.16
37851001	Chair - E7 TI			J.12
38021001	ATEC FS - F1 Academic Salaries	,		E.14
38021001	ATEC - F1 Admin Salaries			E.14
38022001	ATEC F1 Admin Salaries ATEC FS - F2 Academic Salaries		•	E.14
38022001	ATEC - F2 Admin Salaries			E.14
38030001	ATEC - F2 Admin Salaries ATEC FS - Academic			G.16
38030001	ATEC FS - Academic			G.16
38030002	ATEC Administrative Salaries			G.16
38030003				G.16 G.16
38030004	ATEC - Operating ATEC Events			
38030008	ATEC Events ATEC Facilities			G.16 G.16
38030012	ATEC Facilities ATEC Graduate Student Services			G.16 G.16
38030014	AREA-Animation and Games			G.16 G.16
38030015				
38030017	AREA-Critical Media Studies			G.16 G.16
	AREA-Design, Production, Creat			
38030018	ATEC Comms Operating			G.16
38030022	Rsch Supp - Olivia Banner			G.16
38030036	Rsch Supp - Eric Farrar			G.16
38030045	Rsch Supp - Todd Fetchter			G.16
38030048	Rsch Supp - Kim Knight			G.16
38030049	Rsch Supp - Angela Lee			G.16
38030053	ATEC ADF - David Marks			G.16
38030054	Rsch Supp - Sean McComber			G.16
38030059	Rsch Supp - Mihai Nadin			G.16
38030061	Rsch Supp - Josef Nguyen			G.16
38030066	Rsch Supp - Andrew Scott			G.16
38030067	Rsch Supp - Wendy Sung			G.16
38030074	Rsch Supp - Hong-An Wu			G.16
38030075	Rsch Supp - Juan Llamas Rodrig			G.17
38031001	Infrastructure - ATEC			G.17
38031002	UGAdvFee - ATEC			G.17
38051001	D Chair - ATEC			J.12
38051002	F Fellow - ATEC 4			J.12
38051004	Scholar - Tech Titans School			J.12
38051005	D Chair - E1 A&H MCD			J.12
38051006	F Fellow - ATEC 3			J.12
38051007	F Fellow - ATEC 2			J.12
38051008	F Fellow - ATEC 1	•		J.12
38051009	DU Chair - ATEC 2			J.12
38051010	DU Chair - ATEC 1	·		J.12
38051011	EEF - X1 A Smith Prof 1			J.12
38051013	EOF - Chair - ATEC Deans Acct			J.12

CostCenter	Cost Center Name			Page
38051020	Tony Cross Memorial Stu Sup			J.12
40021010	African American Museum			E.39
40024001	A&H RA T&F			E.27
40024001	ATEC RA T&F			E.27
40024003	BBS RA T&F			E.27
40024004	ECS RA T&F			E.27
40024005	EPPS RA T&F			E.27
40024005	JSOM RA T&F			E.27
40024007	NSM RA T&F			E.28
40024009	Administrative RA T&F			E.28
40030024	Investment Earnings			G.17
40030024	Misc Building Leases			G.17 G.17
40030029	Synergy Park North Center			G.17 G.17
40030030	AES FY16 T&F			G.17 G.17
40030204	AES FY10 T&F			G.17 G.17
				G.17 G.17
40030206	AES FY20 T&F			G.17 G.17
40030234	National Merit FY16 T&F			G.17 G.17
40030235	National Merit FY17 T&F			G.17 G.17
40030236	National Merit FY20 T&F			
40030250	A&H TA T&F			G.17 G.17
40030253	ECS TA T&F			G.17 G.17
40030256	NS&M TA T&F			G.17 G.17
40030270	PTK T&F			
40030271	Comet Transfer T&F			G.17
40030405	Startup - ECS Moheimani - FY16			G.17
40030407	Startup - ECS Qin - FY16			G.17
40030412	Startup - ECS Varner - FY16			G.17
40030413	Startup - ECS Zhang - FY16			G.17
40030414	Startup - ECS Ware - FY16			G.17
40030415	Startup - NSM Campbell - FY16			G.17
40030416	Startup - NSM D'Arcy - FY16			G.17
40030419	Startup - NSM Meloni - FY16			G.17
40030420	Startup - NSM Morcos - FY16			G.17
40030428	Startup - ECS Majewicz - FY14			G.17
40030438	Startup - ECS Wang - FY14			G.17
40030463	Startup - ECS Rotea - FY17			G.17
40030465	Startup - BBS Goffman - FY17			G.17
40030467	Startup - ECS Dai - FY17			G.17
40030473	Startup - ECS Tan - FY17			G.17
40030474	Strtup - ECS Vandenberghe FY17		•	G.17
40030475	Startup - NSM Dodani- FY17			G.17
40030476	Startup - NSM Lumley - FY17			G.17
40030477	Startup - NSM Stoneback - FY17			G.17
40030479	AES FY18 T&F			G.17
40030480	National Merit FY18 T&F			G.17
40030483	Startup - Michael Burton			G.17
40030486	Startup - Baowei Fei			G.17
40030495	Startup - Carols Arreche			G.17
40030501	Startup - NSM Williams - FY18			G.17

CostCenter	Cost Center Name			Page
40030510	Startup - K Palmer - FY2013		4.1	G.17
40030510	Startup - M Zhang - FY2010			G.17
40030512	AES FY19 T&F		•	G.17
40030513	National Merit FY19 T&F			G.17
40030600	NRUF Central Holding-VPR			G.17
40031005	ATEC TA T&F			G.18
40031006	BBS TA T&F			G.18
40031008	EPPS TA T&F			G.18
40031009	JSOM TA T&F			G.18
40037008	Faculty Startup Holding			G.18
40037009	IDC Revenue			G.18
40037011	NRUF Central Holding-Provost			G.18
40043003	Dining Hall Debt Service CC			H.1
40046005	Bookstore Debt Service CC			H.1
40046006	UTD Bookstore			H.1
40046007	Food Service			H.1
40046008	Vending			H.1
40049001	Technology Store			H.1
40051009	EEF - President			J.12
40130001	OBF Central Supplies			G.18
40130021	VP Bud & Finance - Operating			G.18
40130025	External Audit Fee			G.18
40130026	Designated Salaries			G.18
40151002	EEF - VP Budget & Finance			J.13
40230001	CBO - Operating			G.18
40230002	Designated Salaries			G.18
41021005	Tuition Rev Bond Retirement			E.55
41021025	Hazlewood - TVC			E.28
41024002	Hazlewood - Mltry Vets Exempt			E.28
41030002	Debt Service - DT			G.18
41032001	Conv Fee - Bursar Credit Card			G.18
41130001	Finance - Operating			G.18
41130002	AFR - Operating			G.18
41130003	Finance - Banking			G.18
41130011	Designated Salaries			G.18
41131003	SBS Fee - Bursar			G.18
41131005	Bursar BPA - Operating			G.18
41132002	Bursar Late Fee - Operating			G.18
41132003	FMS Finance-Salary			G.18
41135002	AFR Endowment Fee			G.18
43021038	Salary Savings Reserve Fund 1			E.42
43021039	Benefits Pool Fund 0001		•	E.46
43022016	Longevity Pay			£.46
43022028	Salary Savings Reserve Fund 2			E.42
43022029	Benefits Pool Fund 0238			E.46
43022034	E&G Budget Reporting			E.57
43024001	NRUF			E.28
43030001	Designated Tuition			G.18
43030029	DT - Reserve			G.18

CostCenter	Cost Center Name	Page
43030030	Benefits Designated	G.18
43030039	Debt Service Setaside	G.18
43030033	Fin Aid - DT Setaside UG	G.18
43030047	DT Set Aside Graduate	G.18
43030045	Salary Savings Reserve Fund DT	G.18
43030056	ORP Supplemental	G.18
43030060	Pending Allocations	G.18
43030061	Desig Budget Reporting	G.18
43030001	Records Processing Fee	G.18
43031001	UG Advising Fee	G.18
43031009	UGAdving ree	G.18
43031010	Graduate Advising Fee	G.18
43031015	GR Adv Fee - Benefits	G.18
43031017	Library Acquisition Fee	G.18
43031017	Library Acquisition - Benefits	G.18
43031025	InfoTech Fee - Revenue	G.18
43031025	InfoTech Fee - Ben 1700	G.18
43031020	UGTech Fee - Admin System	G.18
43031032	Infra Fee - University	G.18
43031033	Infra Fee - Ben 1700	G.18
43031034	SBS Fee - Revenue	G.18
43031040	Student Bus Ser Benefit 1700	G.19
43032002	Application Fee - Benefits	G.19
43032011	LT GR'Fee - Rec Late Reinstate	G.19
43032014	UG Support DT - ATEC	G.19
43032015	GR Support DT - BBS	G.19
43032016	UG Support DT - ECS	G.19
43032017	GR Support DT - EPPS	G.19
43032018	UG Support DT - JSOM	G.19
43032019	GR Support DT - ATEC	G.19
43032020	GR Support DT - JSOM	G.19
43032021	GR Support DT - ECS	G.19
43032024	Bursar Fee - Late	G.19
43032025	Bursar Fee - Benefit	G.19
43032029	DT Set Aside - UG - ATEC REV	G.19
43032032	DT Set Aside - UG - ECS Rev	G.19
43032033	DT Set Aside - UG - JSOM Rev	G.19
43032034	DT Set Aside - Grad - ECS Rev	G.19
43032035	DT Set Aside - Grad - JSOM Rev	G.19
43032036	DT Set Aside - Grad - ATEC Rev	G.19
43032037	DT Set Aside - Grad - PA Rev	G.19
43032038	DT Set Aside - Grad - SPAU Rev	G.19
43037004	General Activities	G.19
43038010	TRIP Match - FY20 Holding	G.19
43039005	Leave Benefit Revolving Fund	F.1
43039010	Academic Excellence Quasi	G.19
43039011	External Sales-Budget Reporting	G.19
43040001	Ath Fee - Benefit	H.1
43040005	SSB Fee - Benefit	H.1

CostCenter	Cost Center Name				Page
43040006	SS Fee - Benefit	-	-		H.1
43040009	Med Fee - Benefits				H.1
43040011	Rec F Fee - Benefit				H.1
43040013	SU Fee - Stdn Union - Benefit				H.1
43043002	Park Fee - Benefit				H.1
43049002	Aux Budget Reporting				H.1
43050003	BPM Gifts - Research	•			J.13
43050004	BPM Gifts - Instruction				J.13
43050005	BPM Gifts - Academic Support				J.13
43050006	BPM Gifts - Public Service				J.13
43050007	BPM Gifts - Institutional Supp	•			J.13
43050008	BPM Gifts - Student Services				J.13
43050009	BPM Gifts - O & M				J.13
43050010	BPM Gifts - Scholar & Fellow				J.13
43051001	Excellence in Education Fund				J.13
43051004	EEF - Allotment Acct				J.13
43051005	Northside at UTD				J.13
43055001	BPM Federal Sponsored Instruct				1.1
43055002	BPM Federal Sponsored Rsrch				1.1
43055003	BPM Federal Sponsored Pub Svc				1.1
43056002	BPM State Sponsored Rsrch				1.1
43056003	BPM State Sponsored Pub Svc				1.1
43058002	BPM Loc/Priv Sponsored Rsrch				1.1
43058003	BPM Loc/Priv Sponsored Pub Svc				l.1
43130005	Designated - Budget	•			G.19
44122001	Procurement - State Operating				E.42
44130001	Procurement Mgmt - Operating				G.19
44130004	Campus Monthly Travel Fee				G.19
44130006	Designated Salaries				G.19
44139001	Vendor Rebates & Misc				G.19
46130001	Contract Administration				G.19
47130000	Payroll - Operating				G.19
47130001	Designated Salaries				G.19
48130001	Info Security - Operating				G.19
48131003	Infra Fee - Info Sec				G.19
50022000	OFED Salaries				E.42
50030005	VPA - Operating				G.19
50032002	VPFED - Operating		-		G.19
50039006	Annual Golf Tournament				G.19
50043004	Parking Revenue - Salaries				H.1
50051015	EEF- VPFED Official Functions				J.13
50051018	EEF-Community Engagement				J.13
51021000	EH&S - State Salaries 1				E.48
51022000	EH&S - State Salaries 2				E.48
51030001	EH&S - Operating				G.19
51030018	EH&S - Indoor Air Quality				G.19
51030019	EH&S - Asbestos Testing			•	G.19
51030020	EH&S - Fire & Life Safety				G.19
51030021	EH&S - Records Rentention				G.19

CostCenter	Cost Center Name	Page
51030022	EH&S - Occupational Safety	G.19
51030024	EH&S - Continuity Planning	G.19
51030025	EH&S -Environmental Management	G.19
51030026	EH&S - Emergency Management	G.19
51037001	GA - General Insurance	G.20
52021001	FM Support Svcs	E.48
52021002	FM Engineering	E.48
52021003	FM Bldg Maintenance	E.50
52021004	FM Bldg Maintenance - CA	E.50
52021005	FM Key Access	E.50
52021006	FM Bldg Maintenance - CBH	E.50
52021007	FM Custodial Services	E.51
52021010	FM Grounds Maintenance	E.52
52021012	FM Garage	E.52
52021013	FM EMS	E.53
52030001	FM Bldg Maint - Callier	G.20
52030002	FM Custodial Svc - Callier	G.20
52030003	FM Bldg Maint - CBH	G.20
52030004	FM Custodial Svc - CBH	G.20
52030005	Facilities Management	G.20
52030006	FM Support Svcs	G.20
52030007	FM Engineering	G.20
52030008	FM Bldg Maint	G.20
52030009	FM Grounds Maintenance - CA	G.20
52030010	FM Key Access	G.20
52030011	FM Custodial Svc	G.20
52030012	FM Grounds Mainitenance - CBH	G.20
52030014	FM Grounds Maint	G.20
52030015	FM Garage	G.20
52030016	FM EMS	G.20
52030017	FM Bldg Maintenance - Evening	G.20
52030018	FM Energy - Sustainability	G.20
52030020	FM BSB Building Operations	G.20
52030021	FM New Building Operations	G.20
52030100	Purchase Utilities	G.20
52030101	Purchase Utility - Callier	G.20
52030102	Purchas Utility - CBH	G.20
52030103	FM Grounds Maintenance - BPI	G.20
52030104	FM Purchased Utilities - BPI	G.20
52030105	FM Building Maintenance - BPI	G.20
52030106	FM Custodial Services - BPI	G.20
52030107	FM NSERL Building Operations	G.20
52031003	Infra Fee - Maintenance	G.20
52039002	FM Morale Recognition	G.20
52039004	FM Purchase Service Center	F.1
52039006	FM Garage Service Center	F.1
52039008	FM Maintenance Svc Center	F.1
52039009	FM Parts Inventory	F.1
52039013	FM Maint Svc Center Equipment	F.1

CostCenter	Cost Center Name				Page
52039015		_			G.20
55022001	HR - State Salaries				E.42
55030000	Employee Assist Program				G.20
55030001	HR - Operating				G.20
55030001	Emp Reg - Deaf Inter				G.20
55030002	Equifax ACA				G.20
55030007	HR- Local Salaries				G.20
56021003	University Police				E.48
56021003	Police - CA South CB				E.48
56022001	Police - Salaries				E.48
56030001	Police - Designated				G.20
56030002	Security Technology				G.20
56039000	University Events		•		F.1
57022001	Logistics & Dist Serv Salaries				E.49
57030001	Logistics M &O				G.20
57139002	University Shipping/Receiving				F.1
57239001	Surplus Sales Expense				G.20
57339002	Print Copy Internal				F.1
57339002	Print Shop External				G.20
57339005	SC Capital Reserve Print/Copy				F.1
58043001	Meal Plan				H.1
58049002	Auxiliary Services General				H.1
58049004	Auxiliary Marketing & Events				H.1
58140000	Transp Fee - Transp Service				H.1
58140001	Transp Fee - Revenue				H.1
58143001	P &T Lot Maintenance				H.1
58143002	Park Fee - Park Service				H.1
58143003	Park Fee - Park & Traffic Rev.				H.1
58143004	P &T Debt Service Cost Center		4		H.1
60022001	VPSA State				E.42
60030002	VPSA - Designated				G.20
60030003	Program for Minors				G.20
60031001	VPSA Main				G.20
60040001	Ath Fee - Athletic Program				H.1
60040003	Student Services Building Fee		•		H.1
60040004	SSB Fee - Building Operations				H.1
60040005	Student Services Fee				H.1
60040006	SS Fee - VPSA Office				H.1
60040008	Medical Services Fee				H.1
60040010	Recreation Facility Fee			•	H.1
60040011	Rec F Fee - AC Operations				H.2
60040014	Student Union Fee				H.2
60040015	SU Fee - Stu Union Bldg Oper.				H.2
60040026	SS Fee - Assessment				H.2
60040030	SSB Fee - Debt Service				H.2
60051000	Other Darrelene Rachavong				J.13
60051001	EEF - VPSA Offici Func				J.13
60051002	EEF - Fac Athletic Lias				J.13
61021000	Fin Aid - TX College Wk Study				E.57

CostCenter	Cost Center Name		Page
61022001	Career Center Intern Program		E.44
61022003	Student Accessability		E.44
61030011	International Education		G.20
61030011	Comet Card Office		G.20
61030013	Wellness - Operating		G.20
61031003	Scholar - Study Abroad		G.21
61031003	Student AccessAbility		G.21
61031005	Intern Program		G.21
61032003	Practical Training		G.21
61032004	International Student Spec Fee		G.21
61032007	International Travel Ins Fee		G.21
61032008	SA Fee - Application		G.21
61032009	International Student Spec Fee		G.21
61039001	Employer Services		G.21
61039002	Men & Women Tennis Camp		G.21
61039003	Mens Basketball Camp		G.21
61039004	Mens Soccer Camp		G.21
61039005	Womens Basketball Cam		G.21
61039006	Field Maintenance		G.21
61039007	Softball Camp		G.21
61039008	Baseball Camp		G.21
61039009	Volleyball Camp		G.21
61039012	Womens Soccer Camp		G.21
61039013	Bystander Intervention Program		G.21
61039014	After Hours Crisis Line		G.21
61040002	SU Fee - Administration		H.2
61040004	SS Fee - Career Service		H.2
61040005	SS Fee - Student Counsel		H.2
61040006	Med Fee - Student Council		H.2
61040007	Med Fee - Student Health		H.2
61040008	Ath Fee - Atlhletic Operations		H.2
61040009	Ath Fee - Baseball		H.2
61040010	Ath Fee - BBL MNS		H.2
61040011	Ath Fee - BBL WN		H.2
61040012	Ath Fee - C Country		H.2
61040013	Ath Fee - Golf		H.2
61040014	Ath Fee - Men Soccer	•	H.2
61040015	Ath Fee - Women Soccer		H.2
61040016	Ath Fee - Softball		H.2
61040017	Ath Fee - Tennis		H.2
61040018	Ath Fee - Volleyball		H.2
61040020	SS Fee - Athletics Supplement		H.2
61040031	Rec F Fee - Field Main		H.2
61040032	SS Fee - Sports		H.2
61040033	Rec F Fee - Activity Center		H.2
61040035	SS Fee - Student Wellness Ctr		H.2
61040037	SS Fee - Student Government		H.2 H.2
61040038	SS Fee - Dean of Student		H.2 H.2
61040039	SS Fee - Student Leadership		, m z

CostCenter	Cost Center Name						Page
61040042	SS Fee - Campus Events						- H.2
61040043	SS Fee - Meteor Thea						H.2
61040044	SS Fee - Spirit Program						H.2
61040045	SS Fee - SUAAB						H.2
61040046	SS Fee - Fraternity Sorority L						H.2
61040047	SS Fee - Organization - SOF	•					H.2
61040049	SS Fee - Mercury						H.2
61040051	SS Fee - Modest Prop						H.2
61040052	SS Fee - Radio UTD						H.2
61040053	SS Fee - Student Media - Admin						H.2
61040054	SS Fee - Student Media-UTD TV						H.2
61040055	SS Fee - Disability Service						H.2
61040056	SSB Fee - Maintenance						H.2
61040057	SS Fee - Stdt Health Insurance						H.2
61040060	SS Fee - Child Care						H.2
61040062	SS Fee - Media Tech						H.2
61040063	SS Fee - Ctr for Stu Recovery						H.2
61040064	Athletic Fee- Marketing						H.2
61040065	Ath Fee-Strength & Condtioning						H.3
61040066	Athletic Fee - Ath Training						H.3
61040067	SS Fee- eSports						H.3
61043002	Student Health Insurance						H.3
61046001	Housing Administration						H.3
61046004	Advanced Ticket Sales						H.3
61046005	Lab Med Revenue						H.3
61046006	Athletic Concession Sale						H.3
61046007	Athletic Ticket Sales						H.3
61046010	Housing Debt & Operations						H.3
61046012	Activity Center Revenue					,	H.3
61046023	LLC - Living Learning Communit						H.3
61046026	Housing Set Aside-Def Maint						H.3
61046031	University Village						H.3
61046041	University Commons						H.3
61046051	Canyon Creek Heights						H.3
61049001	Mercury Revenue						H.3
61049002	Spirit Program Revenue						H.3
61049004	Student Government Revenue						H.3
61051001	Dean M Coleman ASAA						J.13
61132001	Transfer Student Orientation						G.21
61132002	New Student Orientation						G.21
61132003	Intl Student Orientation						G.21
61135001	GFT - Alt Spring Break						G.21
61139001	Comet Camp						G.21
61139002	Family Day						G.21
61140001	SS Fee - Student Pgm - Admin		-		-		H.3
61140002	SS Fee - New Student Program						H.3
61140004	SS Fee - Student Volunteer						H.3
61140005	SS Fee - SOYE Program						H.3
61140006	SS Fee - SYRE Program						H.3

CostCenter	Cost Center Name	Page
61140009	SS Fee - Veteran	H.3
61140010	SS Fee - Junior Yr Experience	H.3
61140011	SS Fee - Student Aff Marketing	H.3
61140012	SS Fee - ISS Program	H.3
61143001	Conference Services	H.3
61146002	Resident Life Program	H.3
61149001	Tau Sigma	H.3
61151000	Scholar - Hicks Memorial Fund	J.13

