THE UNIVERSITY OF TEXAS SOUTHWESTERN MEDICAL CENTER



OPERATING BUDGET FISCAL YEAR ENDING AUGUST 31, 2021

Adopted by the U. T. System Board of Regents August 20, 2020



THE UNIVERSITY OF TEXAS SOUTHWESTERN MEDICAL CENTER



OPERATING BUDGET FISCAL YEAR ENDING AUGUST 31, 2021

Adopted by the U. T. System Board of Regents August 20, 2020


•				

TABLE OF CONTENTS THE UNIVERSITY OF TEXAS SOUTHWESTERN MEDICAL CENTER FY 2021 EDUCATIONAL AND GENERAL BUDGET

BUDGET RULES AND REGULATIONS	
ALL FUNDS OPERATING BUDGET SUMMARY	
SUMMARY OF EDUCATIONAL AND GENERAL BUDGET: YEAR TO YEAR COMPARISON	
SUMMARY OF EDUCATIONAL AND GENERAL BUDGET: METHOD OF FINANCE	C.5
SUMMARY OF FACULTY SALARIES, DOE, AND INSTRUCTIONAL ADMINISTRATION	D.1
EDUCATIONAL AND GENERAL FUNDS SUMMARY	
INSTRUCTION	
Instructional Administration - Southwestern Medical School	,.E.1
Faculty Salaries and DOE - Southwestern Medical School	
Instructional Administration - Southwestern Graduate School of Biomedical Sciences	E.30
Faculty Salaries and DOE - Southwestern Graduate School of Biomedical Sciences	E.32
Instructional Administration - Southwestern School of Health Professions	
Faculty Salaries and DOE - Southwestern School of Health Professions	
Library	
Special Items - Instructional Support - Primary Care Residency Training Program	E.50
RESEARCH	
Research Enhancements	E.53
Performance Based Research Operations	
Institutional Enhancement - Center of Excellence in Clinical Research	
Institute for Innovations in Medical Technology	E.77
Institute for Nobel/National Academy Biomedical Research	E.83
Special Items - Center for Advanced Radiation Therapy	
Special Items - Metroplex Comprehensive Medical Imaging Center	E.95
Special Items - Center for Obesity, Diabetes and Metabolism	E.101
Special Items - Center for Treatment and Research on Sickle Cell Disease	E.106
Special Items - Texas Institute for Brain Injury and Repair	
Special Items - Center for Regenerative Science and Medicine	

TABLE OF CONTENTS THE UNIVERSITY OF TEXAS SOUTHWESTERN MEDICAL CENTER FY 2021 EDUCATIONAL AND GENERAL BUDGET

PUBLIC SERVICE	
Science Teacher Access to Resources	E <u>.</u> 120
HEALTH CARE	
Regional Burn Center	E.125
INSTITUTIONAL SUPPORT	
Institutional Support	E.128
STUDENT SERVICES	
Student Services	E.142
STAFF BENEFITS	
Staff Benefits	E.146
OPERATIONS AND MAINTENANCE OF PLANT	
Physical Plant	E.149
Special Items - Physical Plant Tuition Revenue Bonds	E.153
SERVICE DEPARTMENTS SUMMARY	F.1
DESIGNATED FUNDS SUMMARYAUXILIARY ENTERPRISES SUMMARY	, G.1
AUXILIARY ENTERPRISES SUMMARY	H.1
GOVERNMENT RESTRICTED FUNDS SUMMARY	
PRIVATE RESTRICTED FUNDS SUMMARY	J.1
UNEXPENDED PLANT FUNDS SUMMARY	
ALPHABETICAL INDEX BY DEPARTMENT	L.1



THE UNIVERSITY OF TEXAS SYSTEM

BUDGET RULES AND PROCEDURES

For Fiscal Year Ending August 31, 2021

A. INITIAL BUDGET

- 1. Any transfers subsequent to the approval of the initial budget shall be made only after careful consideration of the allocations, transfer limitations, and general provisions of the current general appropriations act. (See B. Budget Amendments)
- 2. All appointments are subject to the provisions of the U. T. System Board of Regents' *Rules and Regulations ("Regents' Rules")* for the governance of The University of Texas System.
- 3. The established merit policy will be observed in determining salary rates.
- 4. All academic salary rates in the instructional departments of the academic institutions are nine-month rates (September 1 May 31) unless otherwise specified. In the health-related institutions, all salary rates are twelve-month rates unless otherwise specified.
- 5. All appointments of classified personnel are based on twelve-month rates and are made within appropriate salary ranges as defined by the classified personnel Pay Plan approved by the president or Chancellor. All appointments of administrative and professional personnel are based on twelve-month rates.
- 6. Compensation for continuing personnel services (for a period longer than one month), though paid for on an hourly basis, is not to be paid out of maintenance and equipment, or like appropriations, except upon specific approval of the president of the institution or the Chancellor.
- 7. All maintenance and operation, equipment, and travel appropriations are for twelve months (September 1 August 31) and should be budgeted and expended accordingly.

B. BUDGET AMENDMENTS

- 1. Items requiring approval of the U. T. System Administration and subsequent approval by the U. T. System Board of Regents through the Consent Agenda
 - a. New appointments of tenured faculty (Regents' Rule 31007).
 - b. Award of tenure to any faculty member (Regents' Rule 31007).
 - c. New appointments as Regental Professor (Regents' *Rule* 31001). Titles set forth in Regents' *Rule* 20301 including Chancellor Emeritus, President Emeritus and similar honorary designations are conferred by the U. T. System Board of Regents.
 - d. Appointments, promotions, and salary increases involving the president (Regents' Rules 20201, 20202, 20203).
 - e. New contracts or contract changes involving athletic directors or head coaches whose total annual compensation, or total contractual compensation, equals or exceeds the amounts specified by Regents' *Rule* 10501 Section 2.2.12.
 - f. Compensation changes for Key Executives as defined by Regents' Rule 20203.
 - g. Compensation for personnel whose total annual compensation for the first time is, or may exceed, \$1,000,000 during the year (Highly Compensated Personnel) and who are not subject to B.1.e or B.2.f (Regents' *Rule* 20204).
 - h. Compensation changes for Highly Compensated Personnel greater than five percent (Regents' Rule 20204).
 - i. Increases in budgeted amounts from income or unappropriated balances for Educational and General, Auxiliary Enterprises, Designated Funds, Service Departments, Revolving Funds, and Plant Funds, subject to the thresholds established in B.5 below.
 - j. Increases to Plant Funds which result from transfers from Educational and General Funds, Auxiliary Enterprises, Designated Funds, Service Departments, and Revolving Funds, subject to the thresholds established in B.5 below.
- 2. Items requiring approval of U. T. System Administration (no Consent Agenda approval required)
 - a. Reappropriation of prior year Educational and General Fund balances, subject to the thresholds established in B.5 below.
 - b. Increases in budgeted amounts from income or unappropriated balances for Educational and General, Auxiliary Enterprises, Designated Funds, Service Departments, Revolving Funds, and Plant Funds, subject to the thresholds established in B.5 below.

- c. Increases to Plant Funds which result from transfers from Educational and General Funds, Auxiliary Enterprises, Designated Funds, Service Departments, and Revolving Funds, subject to the thresholds established in B.5 below.
- d. Compensation changes for Highly Compensated Personnel whose change in total annual compensation is five percent or less and whose initial compensation was previously approved by the U. T. System Board of Regents' *Rule* 20204).
- e. Appointments and promotions involving administrative and professional personnel reporting directly to the president.
- Items requiring approval of the president only (Chancellor for U. T. System Administration)
 - a. All interdepartmental transfers.
 - b. All budget transfers between line-item appropriations within a department.
 - c. Increases in budgeted amounts from income or unappropriated balances for Educational and General Funds, Auxiliary Enterprises, Designated Funds, Service Departments, and Revolving Funds, subject to the thresholds established in B.5 below.
 - d. Reallocation of unallocated Faculty Salaries. All unfilled and uncommitted line-item faculty salary positions will lapse to the institutional "Unallocated Faculty Salaries" account.
 - e. Reappropriation of Prior Year Educational and General Fund Balances, subject to the thresholds established in B.5 below.
 - f. Promotions involving tenured faculty.
 - g. New honorary title appointments as Dean Emeritus, Chair Emeritus, Professor Emeritus, and similar honorary designations (Regents' Rule 31001).
 - h. Transactions involving all other personnel except those specified in B.1.a, B.1b, B.1c, B.1d, B.1e, B.1f, B.1g, B.1h, B.2d, and B.2e as defined above.
 - i. Changes in sources of funds, changes in time assignments, and other changes in status for personnel categorized in Item B.1, provided no change in the individual's salary rate is involved. In the case of Medical Faculty, this provision applies to "Total Compensation."
 - j. Summer Session Budgets.
 - k. Clinical faculty appointments or changes, including medical or hospital staff, without salary provided the clinical faculty member is not considered to be Highly Compensated Personnel.

4. Effective date of appointments and compensation increases

- a. Any increase in approved compensation for the current fiscal year without a change in classification or position is not to be effective prior to the first day of the month in which the required final approval of the rate change is obtained.
- b. A compensation increase resulting from an appointment to another classification or to a position involving new and different duties may be made effective to the time of the first performance of duties under the new appointment.
- c. The effective date of an appointment is the date on which the individual is first to perform service for the institution under that appointment.
- d. The original appointment during a fiscal year of a person not in a budget for that year or not under an existing appointment for that year may relate back to the first performance of duties during the fiscal year although such person may have been employed in a previous fiscal year and although increased compensation for the same classification or position is involved.

5. Budget amendment criteria

- a. Institutions other than U. T. System Administration with budgeted revenue, including transfers from the Available University Fund, of \$1 billion or more will have a threshold of:
 - i. For B.1h and B.1i Equal to or greater than \$5,000,000 (budget increase approval on Consent Agenda)
 - ii. For B.2a Equal to or greater than \$2,000,000 (reappropriation of E&G balances approval by U. T. System Administration)
 - iii. For B.2b and B.2c Equal to or greater than \$2,000,000 and less than \$5,000,000 (budget increase approval by U. T. System Administration)
 - iv. For B.3c and B.3e Less than \$2,000,000 (approval by president)
- b. Institutions other than U. T. System Administration with budgeted revenue, including transfers from the Available University Fund, between \$250 million and \$1 billion will have a threshold of:
 - i. For B.1h and B.1i Equal to or greater than \$2,500,000 (budget increase approval on Consent Agenda)
 - ii. For B.2a Equal to or greater than \$1,000,000 (reappropriation of E&G balances approval by U. T. System Administration)
 - iii. For B.2b and B.2c Equal to or greater than \$1,000,000 and less than \$2,500,000 (budget increase approval by U. T. System Administration)
 - iv. For B.3c and B.3e Less than \$1,000,000 (approval by president)

- c. Institutions other than U. T. System Administration with budgeted revenue, including transfers from the Available University Fund, less than \$250 million will have a threshold of:
 - i. For B.1h and B.1i Equal to or greater than \$1,000,000 (budget increase approval on Consent Agenda)
 - ii. For B.2a Equal to or greater than \$250,000 (reappropriation of E&G balances approval by U. T. System Administration)
 - iii. For B.2b and B.2c Equal to or greater than \$250,000 and less than \$1,000,000 (budget increase approval by U. T. System Administration)
 - iv. For B.3c and B.3e Less than \$250,000 (approval by president)
- d. U. T. System Administration will have a threshold of:
 - i. For B.1h and B.1i Equal to or greater than \$1,000,000 (budget increase approval on Consent Agenda)
 - ii. For B.2a and B.3e All amounts may be approved by the Chancellor (reappropriation of E&G balances)
 - iii. For B.2b, B.2c, and B.3c All amounts less than \$1,000,000 may be approved by the Chancellor (budget increase approval)
 - iv. Notwithstanding i., ii., and iii., the Chancellor may authorize any budget amendment in the U. T. System revolving insurance funds without limitation.

C. OTHER CONSIDERATIONS

- 1. All appropriations not actually expended or encumbered by August 31 will automatically lapse to the Unappropriated Balance Account except for those reallocated pursuant to Item B.2a and Item B.3e.
- 2. Compensation indicated as "MSRDP Funds," "DSRDP Funds," "PRS Funds," "FSRDP Funds, "Allied Health Faculty Services Plan" or "Nursing Clinical Enterprise Health Services, Research and Development Plan" is contingent upon its being earned or available in accordance with the regulations applicable to the appropriate Medical Service Research and Development Plan, Dental Service Research and Development Plan, Physicians Referral Service Plan, Faculty Services Research and Development Plan, Allied Health Faculty Services Plan, or Nursing Clinical Enterprise Health Services Research and Development Plan.
- 3. Budgeted expenditures authorized from sources of funds other than Educational and General Funds are contingent upon receipt of such funds. Appointments from such fund sources will not become an obligation of the institution in the event the supplemental or grant funds are not realized.
- 4. Leaves of Absence may be granted only in accordance with provisions contained in Regents' *Rule* 30201.
- 5. In these Rules, Compensation means total annual compensation as defined by Regents' *Rule* 20204 or total compensation under a multiyear contract.
- 6. Appropriations of the Available University Fund are subject to the appropriation limitations and notice requirements found in the General Appropriations Act.


THE UNIVERSITY OF TEXAS SYSTEM

MEDICAL, DENTAL, NURSING, FACULTY SERVICES RESEARCH AND DEVELOPMENT PLANS, ALLIED HEALTH FACULTY SERVICES PLAN AND PHYSICIANS REFERRAL SERVICE

For Fiscal Year Ending August 31, 2021

Rules and Procedures

- 1. These Rules and Procedures are to be used for the Medical, Dental, Nursing, and Faculty Services Research and Development Plans, the Allied Health Faculty Services Plan and Physicians Referral Service ("the Plans") Budgets in conjunction with the Rules and Procedures for the General Operating Budget.
- 2. Budgeted expenditures authorized from the Plans are contingent upon receipt of such funds. Appointments and other budget transactions from such fund sources shall not become an obligation of any institution in the event the funds are not realized.
- 3. All income for professional services earned by members of the plans, except royalties, payments for editing scientific publications, and consultation fees as a regional or national consultant to any branch of the U.S. Government as approved by the U.T. System Board of Regents shall be deposited in the appropriate institution's institutional Trust Fund Account.
- Administration, operation, and disbursement of funds shall be in accordance with each institutional plan approved by U. T. System Administration and the U. T. System Board of Regents.
- 5. At U. T. M. D. Anderson Cancer Center, associate members' earnings will be contingent upon the earned income of the member in accordance with the services rendered to the patient assigned to the member's specialty by the chief of the major service. All payments will be approved by the Executive Council of the Physicians Referral Service.
- 6. Budgeted funds can be used for staff retirement and insurance benefits, for actual travel or supplemental travel expenses for attending meetings for the benefit of any institution, for memberships and dues in medical organizations, for official entertainment, and for such other disbursements as may be authorized by the president consistent with the policies approved by the U. T. System Board of Regents and the U. T. System Administration. These expenditures must be in the best interests of the research, educational and patient care activities of any institution and in the best interest of maintaining a distinguished scientific staff for such purposes and activities.



THE UNIVERSITY OF TEXAS SOUTHWESTERN MEDICAL CENTER FY 2021 BUDGET ALL FUNDS OPERATING BUDGET SUMMARY

Fund Group		F	2019-2020 Recommended	% of Budget	2020-2021 Recommended	% of Budget	 Increase (Decrease)	Percent Change
Educational and General Funds		\$	209,567,110	6.30%	\$ 218,377,981	5.97%	\$ 8,810,871	4.20%
Designated Funds			2,664,380,550	80:04%	2,892,751,842	79.06%	228,371,292	8.57%
Auxiliary Enterprises			37,974,411	1.14%	37,623,297	1.03%	(351,114)	-0.92%
Restricted Current Funds - Government Contracts & Grants	5		175,424,147	5.27%	205,338,546	5.61%	29,914,399	17.05%
Private Current Funds - Private Gifts, Contracts & Grants	s		148,599,449	4.46%	156,751,471	4.28%	8,152,022	5.49%
Unexpended Plant Funds			71,038,077	2.13%	 30,000,000	0.82%	 (41,038,077)	-57.77%
	SUBTOTAL	\$	3,306,983,744	99.34%	\$ 3,540,843,137	96.77%	\$ 233,859,393	7.07%
Adjustments:								
Tuition Discounting			(1,127,204)	-0.03%	(1,250,000)	-0.03%	(122,796)	10.89%
Capital Outlay			(90,882,249)	-2.73%	(60,993,947)	-1.67%	29,888,302	-32.89%
Debt Principal Transfers			(71,287,250)	-2.14%	(14,815,000)	-0.40%	56,472,250	-79.22%
Depreciation Expense			184,966,495	5.56%	 195,000,000	5.33%	 10,033,505	5.42%
	TOTAL	\$	3,328,653,536	100.00%	\$ 3,658,784,190	100.00%	\$ 330,130,654	9.92%

The University of Texas Southwestern Medical Center Operating Budget - Expenses by Functional Classification Fiscal Year Ending August 31, 2021

Adjusted FY 2020		Educational			Available University		Unexpended			FY 2021 Total Operating
Budget		and General	Designated	Auxiliary	Fund	Restricted	Plant Funds	Subtotal	Adjustments	Budget
	Operating Revenues:									
	,715 Tuition and Fees (Gross)	8,053,175	18,899,836	1,705,122	-		-	28,658,133		28,658,133
, ,	7,204) Less Discounts and Allowances	-	· · · · · · ·	•	-	-	-	-	(1,250,000)	(1,250,000)
195,775			75,349,731	-	-	164,019,047	-	239,368,778		239,368,778
	2,124 State Sponsored Programs	2,062,500	1,200,000	-	-	40,452,499	-	43,714,999		43,714,999
• •	,716 Local and Private Sponsored Programs	-	329,089,641	•	-	66,207,429	-	395,297,070		395,297,070
8,029		*	10,883,241	-	-	•	-	10,883,241		10,883,241
	0,291 Net Sales and Services of Hospital and Clinics	-	1,651,701,011	*	-	•	-	1,651,701,011		1,651,701,011
	5,747 Net Professional Fees	+	763,021,207		-	-	-	763,021,207		763,021,207
	5,581 Net Auxiliary Enterprises	-	•	29,498,454	**	-	7	29,498,454		29,498,454
131,562		11,792	128,305,670	<u> </u>			-	128,317,462	P	128,317,462
2,982,441	.,699 Total Operating Revenues	10,127,467	2,978,450,337	31,203,576	······································	270,678,975		3,290,460,355	(1,250,000)	3,289,210,355
	Operating Expenses:									
1,029,185		90,052,859	1,033,488,359	~		5,346,658	<u> </u>	1,128,887,876	(7,000,000)	1,121,887,876
	1,307 Academic Support	25,296,360	40,671,691	_	_	2,822,128		68,790,179	(5,000,000)	63,790,179
	,525 Research	37,127,961	35,704,343		_	333,769,452		406,601,756	(27,000,000)	379,601,756
.,	,723 Public Service	32,431	30,746,276	-	-	2,660,772		33,439,479	(27,000,000,	33,439,479
1,437,345		-	1,593,806,734			77,789	_	1,593,884,523	_	1,593,884,523
	,155 Institutional Support	25,288,260	63,352,177		_	7,224,593	_	95,865,030	(3,993,947)	91,871,083
	3,341 Student Services	2,770,734	3,350,194	_	_	120,346	_	6,241,274	(0,552,517)	6,241,274
80,971	•	19,292,976	45,223,473	w-	-	8,471,809	30,000,000	102,988,258	(18,000,000)	84,988,258
	0,009 Scholarships and Fellowships		4,916,251	_	-	1,483,970		6,400,221	(1,250,000)	5,150,221
	1,612 Auxiliary Enterprises	_	4,510,251	34,147,544		1,403,570	_	34,147,544	(1,250,000)	34,147,544
-	,495 Depreciation and Amortization	_		5.1,2.1.7,5.1.1	_	_		0-1,2-17,0-1-1	195,000,000	195,000,000
	1,132 Total Operating Expenses	199,861,581	2,851,259,498	34,147,544		361,977,517	30,000,000	3,477,246,140	132,756,053	3,610,002,193
(290,641	· · · · · · · · · · · · · · · · · · ·	(189,734,114)	127,190,839	(2,943,968)	-	(91,298,542)	(30,000,000)	(186,785,785)	(134,006,053)	(320,791,838)

	Budgeted Nonoperating Revenues (Expenses):									
202,020	1,971 State Appropriations	202,629,186	-	•	•	-	•	202,629,186		202,629,186
	 Federal Sponsored Programs - Nonoperating 		-	-	-	•	±	*		•
	 State/Local Sponsored Programs - Nonoperating 	-	-	-	-	-	-	-		-
60,000	1,000 Gifts in Support of Operations			-	-	63,000,000	-	63,000,000		63,000,000
118,779	1,742 Net Investment Income	60,000	62,755,523	-	-	74,002,615	•	136,818,138		136,818,138
40	0,572 Other Non-Operating Revenue	29,166	-	-	-	-	-	29,166		29,166
(7,500	(,000) Other Non-Operating (Expenses)	· -	(178,665)	-	_	(112,500)		(291,165)		(291,165)
373,341	.285 Net Budgeted Non-Operating Revenue/(Expenses)	202,718,352	62,576,858			136,890,115		402,185,325		402,185,325
	Transfers and Other:									
	- AUF Transfers Received	_	_	_	-	-	_	-		
	- AUF Transfers (Made)	_		-	-	-	_	_		_
(48.070	(,404) Transfers for Debt Service - Interest	(3,701,400)	(41,313,679)	(3,475,753)	_	_	_	(48,490,832)		(48,490,832)
, ,	,250) Transfers for Debt Service - Principal	(14,815,000)	(12,010,010)	(5) 11 5) 1 55	_		_	(14,815,000)		(14,815,000)
\/ ±/20/	- Budget Transfers	4,013,612	(91,015,086)	15,128,582	-	- -	71,872,892	12-1013,000)		(1-501)000)
(119 357	,654) Total Transfers and Other	(14,502,788)	(132,328,765)	11,652,829			71,872,892	(63,305,832)		(63,305,832)
(113,337	Name of Assistant Assistant Assistant	(17,502,700)	(102,020,700)	11,032,023			71,072,032	(03,503,032)		(03,303,032)
\$ (36,657	,802) Budget Surplus (Deficit)	(1,518,550)	57,438,932	8,708,861		45,591,573	41,872,892	152,093,708	(134,006,053)	18,087,655
\$ 3,363,282	,984 Total Revenues and AUF Transfers	212,845,819	3,041,205,860	31,203,576	_	407,681,590	-	3,692,936,845	(1,250,000)	3,691,686,845
(3,328,653		(203,562,981)	(2,892,751,842)	(37,623,297)	_	(362,090,017)	(30,000,000)	(3,526,028,137)	(132,756,053)	(3,658,784,190)
\$ 34,629	· · · · · · · · · · · · · · · · · · ·	9,282,838	148,454,018	(6,419,721)		45,591,573	(30,000,000)	166,908,708	(134,006,053)	32,902,655
	· · · · · · · · · · · · · · · · · · ·			10,110,111			(20,000,000)	100,500,100	(251,000,000)	32,302,000

The University of Texas Southwestern Medical Center Explanations of Adjustments to Operating Budget - Functional Classification Fiscal Year Ending August 31, 2021

	FY 2020	FY 2021
1) Tuition Discounting (Non-Cash Reduction of Revenue and Expenses)		
Reduction of Tuition and Fee Income of:	1,127,204	1,250,000
Reduction of Scholarship Expenses in:	•	
Instruction		•
Academic Support	-	-
Research	-	-
Public Service	-	-
Hospitals and Clinics	-	-
Institutional Support	•	-
Student Services	•	-
Operation and Maintenance of Plant	-	-
Scholarships and Fellowships	1,127,204	1,250,000
Auxiliary Enterprises		-
Total Reduction of Expenses	1,127,204	1,250,000
2) Capital Outlay Included in Budgeted Fund Totals		
Instruction	6,300,000	7,000,000
Academic Support	5,100,000	5,000,000
Research	24,700,000	27,000,000
Public Service	700,000	<u>-</u> .
Hospitals and Clinics	· •	_
Institutional Support	4,200,000	3,993,947
Student Services	400,000	
Operation and Maintenance of Plant	48,982,249	18,000,000
Schölarships and Fellowships	*	
Auxiliary Enterprises	500,000	•
Total	90,882,249	60,993,947
3) Depreciation Expense	184,966,495	195,000,000
4) Transfers for Debt Service - Principal	71,287,250	14,815,000
Recap of Impact on Revenues and Expenditures:		
Net Increase (Decrease) in Revenue:	(1,127,204)	(1,250,000)
Net (Increase) Decrease in Expenditures	(92,957,042)	(132,756,053)
Net Increase (Decrease) in Budget Surplus	(94,084,246)	(134,006,053)


The University of Texas Southwestern Medical Center Operating Budget - Expenses by Natural Classification Fiscal Year Ending August 31, 2021

	Adjusted FY 2020		Educational			Available University		Unexpended			FY 2021 Total Operating
	Budget		and General	Designated	Auxiliary	Fund	Restricted	Plant Funds	Subtotal	Adjustments	Budget
		Operating Revenues:									
\$		Tuition and Fees	8,053,175	18,899,836	1,705,122	-	-	-	28,658,133		28,658,133
	(1,127,204)		. -	·	-	-	-	-	-	(1,250,000)	(1,250,000)
		Federal Sponsored Programs	•	75,349,731	-	-	164,019,047	-	239,368,778		239,368,778
		State Sponsored Programs	2,062,500	1,200,000	-	-	40,452,499	-	43,714,999		43,714,999
		Local and Private Sponsored Programs		329,089,641	₩	-	66,207,429	-	395,297,070		395,297,070
	-,,-	Net Sales and Services of Educational Activities	-	10,883,241	-	-		•	10,883,241		10,883,241
		Net Sales and Services of Hospital and Clinics		1,651,701,011	-	-			1,651,701,011		1,651,701,011
		Net Professional Fees	•	763,021,207	-	-	-	-	763,021,207		763,021,207
	29,276,581	Net Auxiliary Enterprises	-	•	29,498,454	-	•	-	29,498,454		29,498,454
	131,562,997	Other Operating Revenues	11,792	128,305,670			-	-	128,317,462		128,317,462
_	2,982,441,699	Total Operating Revenues	10,127,467	2,978,450,337	31,203,576		270,678,975		3,290,460,355	(1,250,000)	3,289,210,355
		Operating Expenses:									
	667,568,663	Compensation - Faculty	58,421,990	637,699,600	173,660	*	61,903,274	-	758,198,524		758,198,524
	956,185,437	Compensation - Non-Faculty	93,864,293	917,346,565	6,732,986		111,526,819	-	1,129,470,663		1,129,470,663
	26,997,129		432,958	30,030,883		-	1,443,147	-	31,906,988		31,906,988
	419,710,818	Benefits	43,446,936	363,977,158	2,246,137	_	51,628,611	-	461,298,842		461,298,842
	2,070,462,047	Personnel Costs	196,166,177	1,949,054,206	9,152,783	-	226,501,851	-	2,380,875,017	-	2,380,875,017
	24,209,033			22,057,002	3,352,635	_	-	_	25,409,637		25,409,637
		Scholarships and Fellowships		,,	_	_	3,500,000	_	3,500,000		3,500,000
		Less Discounts and Allowances			_		-		-,,	(1,250,000)	(1,250,000)
	1.080.634.523	Operations, Mainténance and Travel	3,695,404	880,148,290	21,642,126		131,975,666	30,000,000	1,067,461,486	, . , , , , , , , , , , ,	1,067,461,486
		Less Capitalized Portion		_		_	_		-,,	(60,993,947)	(60,993,947)
		Depreciation and Amortization	-	•		-	_			195,000,000	195,000,000
	3,273,083,132	Total Operating Expenses	199,861,581	2,851,259,498	34,147,544		361,977,517	30,000,000	3,477,246,140	132,756,053	3,610,002,193
	(290,641,433)	Operating Surplus/Deficit	(189,734,114)	127,190,839	(2,943,968)		(91,298,542)	(30,000,000)	(186,785,785)	(134,006,053)	(320,791,838)
		Budgeted Nonoperating Revenues (Expenses):									
	202.020.971	State Appropriations	202,629,186	_	_	_	_	4	202,629,186		202,629,186
		Federal Sponsored Programs - Nonoperating	,,	-	_	_	_	_	,,		,,
		State/Local Sponsored Programs - Nonoperating	_		-	_	_	_	_		
		Gifts in Support of Operations				_	63,000,000	_	63,000,000		63,000,000
		Net Investment Income	60,000	62,755,523	_	_	74,002,615	_	136,818,138		136,818,138
		Other Non-Operating Revenue	29,166	02,700,020	_		7-7,002,013	_	29,166		29,166
		Other Non-Operating (Expenses)	25,200	(178,665)			(112,500)		(291,165)		(291,165)
_		Net Budgeted Non-Operating Revenue/(Expenses)	202,718,352	62,576,858			136,890,115		402,185,325		402,185,325
		Transfers and Other:									
		AUF Transfers Received									
	•		-	-	-	-	-	-	-		-
	(40 070 404)	AUF Transfers (Made)	(2 704 400)	(44.242.670)	(2.475.752)	-	•	•	(40,400,000)		(40,400,600)
		Transfers for Debt Service - Interest	(3,701,400)	(41,313,679)	(3,475,753)	-	•	•	(48,490,832)		(48,490,832)
	(/1,28/,250)	Transfers for Debt Service - Principal	(14,815,000)	104 045 05*	-	-	•		(14,815,000)		(14,815,000)
_	(440.057.05.0)	Budget Transfers	4,013,612	(91,015,086)	15,128,582			71,872,892			100 005 0
	(119,357,654)	Total Transfers and Other	(14,502,788)	(132,328,765)	11,652,829			71,872,892	(63,305,832)	· · · · · · · · · · · · · · · · · · ·	(63,305,832)
\$	(36,657,802)	Budget Surplus (Deficit)	(1,518,550)	57,438,932	8,708,861	-	45,591,573	41,872,892	152,093,708	(134,006,053)	18,087,655
Ś	3,363,282,984	Total Revenues and AUF Transfers	212,845,819	3,041,205,860	31,203,576	_	407,681,590	_	3,692,936,845	(1,250,000)	3,691,686,845
•	(3,328,653,536)	Total Expenses and Transfers for Interest	(203,562,981)	(2,892,751,842)	(37,623,297)	_	(362,090,017)	(30,000,000)	(3,526,028,137)	(132,756,053)	(3,658,784,190)
\$	34,629,448	Excess (Deficiency) of Revenue over Expenses	9,282,838	148,454,018	(6,419,721)		45,591,573	(30,000,000)	166,908,708	(134,006,053)	32,902,655
_											

The University of Texas Southwestern Medical Center Explanations of Adjustments to Operating Budget - Natural Classification Fiscal Year Ending August 31, 2021

	FY 2020	FY 2021
Tuition Discounting (Non-Cash Reduction of Revenue and Expenses) Reduction of Tuition and Fee Income of: Reduction of Scholarship Expenses in:	1,127,204 1,127,204	1,250,000 1,250,000
2) Capital Outlay Included in Budgeted Fund Totals	90,882,249	60,993,947
3) Depreciation Expense	184,966,495	195,000,000
4) Transfers for Debt Service - Principal	71,287,250	14,815,000
Recap of Impact on Revenues and Expenditures:		
Net Increase (Decrease) in Revenue:	(1,127,204)	(1,250,000)
Net (Increase) Decrease in Expenditures	(92,957,042)	(132,756,053)
Net Increase (Decrease) in Budget Surplus	(94,084,246)	(134,006,053)

			·
		·	



The University of Texas Southwestern Medical Center

SUMMARY - EDUCATIONAL AND GENERAL BUDGET Comparison of Adjusted 2020 with 2021 Budget

		Adjusted		Increase or (Decrease)		
Item		2020	2021	Amount	Percent	
METHOD OF FINANCING						
GENERAL REVENUE						
General Appropriations Act	\$	169,568,982 \$	169,568,982 \$	0	0.0%	
Transfer from Higher Education Group Insurance		14,180,288	14,180,288	0	0.0%	
Benefits Paid By the State		18,271,701	18,879,916	608,215	3.3%	
Subtotal - General Revenue		202,020,971	202,629,186	608,215	0.3%	
ESTIMATED EDUCATIONAL & GENERAL INCOME						
Tuition		8,520,979	8,013,175	(507,804)	(6.0%)	
Student Fees		40,000	40,000	0	0.0%	
Interest on Time Deposits		60,000	60,000	0	0.0%	
Other Income		11,792	11,792	0	0.0%	
Transfers of E&G Income		(1,127,204)	(1,018,786)	108,418	(9.6%)	
Transfer for Texas Public Education Grants		(1,127,204)	(1,018,786)	108,418	(9.6%)	
Subtotal - Estimated Educational & General Income		7,505,567	7,106,181	(399,386)	(5.3%)	
OTHER SOURCES						
Transfers from/to Other Funds		0	5,032,398	5,032,398		
Transfer from Other Funds		0	5,032,398	5,032,398	_	
State/Federal Grants, Contracts and Transfers		40,572	2,091,666	2,051,094	5055.4%	
THECB Trsfr - Tx Child Mental Health Care		0	2,062,500	2,062,500		
Perm Fund - Military and Veterans Exemptions		28,207	10,796	(17,411)	(61.7%)	
Texas Veterans Commission - Hazlewood		12,365	18,370	6,005	48.6%	
Subtotal - Other Sources		40,572	7,124,064	7,083,492	17459.1%	
TOTAL RESOURCES	\$	209,567,110 \$	216,859,431 \$	7,292,321	3.5%	

The University of Texas Southwestern Medical Center

SUMMARY - EDUCATIONAL AND GENERAL BUDGET Comparison of Adjusted 2020 with 2021 Budget

	Adjusted		Increase or (I	Decrease)
Item	2020	2021	Amount	Percent
BUDGETED EXPENDITURES				
INSTRUCTION AND ACADEMIC SUPPORT				
Medical School	44,280,844	46,279,702	1,998,858	4.5%
Faculty Salaries	24,769,685	21,766,207	(3,003,478)	(12.1%)
Departmental Operating Expense	16,462,381	19,752,341	3,289,960	20.0%
Instructional Administration	3,048,778	4,761,154	1,712,376	56.2%
Graduate School of Biomedical Sciences	6,994,461	6,786,837	(207,624)	(3.0%)
Faculty Salaries	4,127,797	4,532,427	404,630	9.8%
Departmental Operating Expense	2,339,827	1,659,820	(680,007)	(29.1%)
Instructional Administration	526,837	594,590	67,753	12.9%
School of Health Professions	4,708,499	5,161,495	452,996	9.6%
Faculty Salaries	2,834,222	2,659,141	(175,081)	(6.2%)
Departmental Operating Expense	1,223,649	1,878,524	654,875	53.5%
Instructional Administration	650,628	623,830	(26,798)	(4.1%)
Library	1,253,256	1,171,015	(82,241)	(6.6%)
Organized Activities	0	0	0	
Special Items - Instructional Support	1,183,694	1,183,694	0	0.0%
Primary Care Residency Training Program	1,183,694	1,183,694	0	0.0%
Subtotal - Instruction and Academic Support	58,420,754	60,582,743	2,161,989	3.7%
RESEARCH				
Research Enhancement	6,556,210	6,391,163	(165,047)	(2.5%)
Research Enhancement	382,138	0	(382,138)	(100.0%)
Research Centers of Excellence	5,405,956	5,638,669	232,713	4.3%
Inst Enhance - Ctr of Excellence in Clinical Rsrch	768,116	752,494	(15,622)	(2.0%)
Special Items - Research	43,943,302	45,587,843	1,644,541	3.7%
Performance Based Research Operations Formula	0	30,974,424	30,974,424	
Institute for Innovations in Medical Technology	8,810,137	0	(8,810,137)	(100.0%)
Inst. for Nobel/National - Academy Biomed Rsrch	6,319,512	0	(6,319,512)	(100.0%)
Metroplex Comprehensive Medical Imaging Center	5,749,609	0	(5,749,609)	(100.0%)
Obesity, Diabetes and Metabolism	6,900,529	0	(6,900,529)	(100.0%)
Tx Institute for Brain Injury and Repair	5,715,000	5,541,361	(173,639)	(3.0%)
Tx Institute for Brain Injury and Repair - UTD	1,125,000	1,125,000	0	0.0%
Ctr for Treatment and Rsrch on Sickle Cell Disease	1,115,515	0	(1,115,515)	(100.0%)

The University of Texas Southwestern Medical Center SUMMARY - EDUCATIONAL AND GENERAL BUDGET Comparison of Adjusted 2020 with 2021 Budget

	Adjusted		Increase or (Decrease)		
<u>Item</u>	2020	2021	Amount	Percent	
Center for Advanced Radiation Therapy	912,000	888,456	(23,544)	(2.6%)	
Center for Regenerative Science and Medicine	7,296,000	7,058,602	(237,398)	(3.3%)	
Subtotal - Research	50,499,512	51,979,006	1,479,494	2.9%	
PUBLIC SERVICE					
Special Items - Public Service	582,480	573,206	(9,274)	(1.6%)	
Program for Science Teacher Access to UT SWMC	582,480	573,206	(9,274)	(1.6%)	
Subtotal - Public Service	582,480	573,206	(9,274)	(1.6%)	
HEALTH CARE					
Special Items - Health Care	95,227	92,769	(2,458)	(2.6%)	
Regional Burn Center	95,227	92,769	(2,458)	(2.6%)	
Subtotal - Health Care	95,227	92,769	(2,458)	(2.6%)	
NSTITUTIONAL SUPPORT					
Institutional Support	28,484,544	28,631,823	147,279	0.5%	
Subtotal - Institutional Support	28,484,544	28,631,823	147,279	0.5%	
STUDENT SERVICES					
Student Services	1,342,755	793,022	(549,733)	(40.9%)	
Subtotal - Student Services	1,342,755	793,022	(549,733)	(40.9%)	
STAFF BENEFITS					
Staff Benefits	38,117,400	43,446,936	5,329,536	14.0%	
UTGRA	0	0	0		
Old Age and Survivors Insurance	9,112,604	9,591,604	479,000	5.3%	
Staff Group Insurance Premiums - Local Funds	3,765,261	4,157,716	392,455	10.4%	
Staff Group Insurance Premiums - General Revenue	14,180,288	14,180,288	0	0.0%	
Longevity Pay	0	0	0		
Workers Compensation Insurance	143,046	142,688	(358)	(0.3%)	
Optional Retirement Program	962,573	1,004,089	41,516	4.3%	
Retirement Contributions	9,800,123	10,214,780	414,657	4.2%	
Unemployment Compensation Insurance	153,505	135,935	(17,570)	(11.4%)	
Accrued Vacation and Sick Leave	0	4,019,836	4,019,836	(,,,,,,,,,,,,,,,,,,,,,,,,,,,,,,,,,,,,,,	
Subtotal - Staff Benefits	38,117,400	43,446,936	5,329,536	14.0%	

The University of Texas Southwestern Medical Center

SUMMARY - EDUCATIONAL AND GENERAL BUDGET

Comparison of Adjusted 2020 with 2021 Budget

	Adjusted		Increase or (Decrease)		
Item	2020	2021	Amount	Percent	
OPERATION & MAINTENANCE OF PLANT					
Operation and Maintenance of Plant	13,508,738	13,762,076	253,338	1.99	
All Other Physical Plant Operations	13,508,738	13,762,076	253,338	1.99	
Utilities	0	0	0		
Special Items - O&M of Plant	18,515,700	18,516,400	700	0.0	
Tuition Revenue Bond Retirement	18,515,700	18,516,400	700	0.00	
Subtotal - Operation & Maintenance of Plant	32,024,438	32,278,476	254,038	0.8	
SCHOLARSHIPS & FELLOWSHIPS					
Scholarships and Fellowships	0	0	0		
Scholarships	0	0	0		
Texas College Work Study	0	0	0		
Subtotal - Scholarships & Fellowships	0	0	0		
TOTAL BUDGETED EXPENDITURES	\$ 209,567,110 \$	218,377,981	\$ 8,810,871	4.2	
E & G Capital Projects	0	0	C		
GRAND TOTAL	209,567,110	218,377,981	8,810,871	4.2	
Excess of Resources Over Estimated Expenditures	0	(1,518,550)	-		
Estimated Unappropriated Balance, September 1:					
E&G Capital Projects	0	0			
Operating Budget	0	1,518,550			
Estimated Unappropriated Balance, August 31:	\$ 0 \$	0			

The University of Texas Southwestern Medical Center SUMMARY - EDUCATIONAL AND GENERAL BUDGET Method of Finance Worksheet for FY 2021 Proposed Budget

			Method of Finance					
ltem	Proposed Budget 2021	General Revenue		Other E&G Income		Other Sources		
BUDGETED EXPENDITURES								
INSTRUCTION AND ACADEMIC SUPPORT								
Medical School	\$ 46,279,702	\$	44,250,413	\$	770,458	\$	1,258,831	
Faculty Salaries	13,512,174		12,791,080		273,777		447,317	
Graduate Medical Education Program - Formula Funding	8,254,033		8,254,033		0		0	
Departmental Operating Expense	19,752,341		18,698,232		400,213		653,896	
Instructional Administration	4,761,154		4,507,068		96,468		157,618	
Graduate School of Biomedical Sciences	6,786,837		6,424,649		137,511		224,677	
Faculty Salaries	4,532,427		4,290,548		91,834		150,045	
Departmental Operating Expense	1,659,820		1,571,242		33,630		54,948	
Instructional Administration	594,590		562,859		12,047		19,684	
School of Health Professions	5,161,495		4,886,046		104,580		170,869	
Faculty Salaries	2,659,141		2,517,233		53,878		88,030	
Departmental Operating Expense	1,878,524		1,778,274		38,062		62,188	
Instructional Administration	623,830		590,539		12,640		20,651	
Library	1,171,015		1,108,522		23,727		38,766	
Organized Activities	0		0		0		0	
Special Items - Instructional Support	1,183,694		1,183,694		0		0	
Primary Care Residency Training Program	1,183,694		1,183,694		0		0	
Graduate Medical Education	0	-	0		0		0	
Subtotal - Instruction and Academic Support	60,582,743		57,853,324		1,036,276		1,693,143	

The University of Texas Southwestern Medical Center SUMMARY - EDUCATIONAL AND GENERAL BUDGET Method of Finance Worksheet for FY 2021 Proposed Budget

		Method of Finance				
Item	Proposed Budget 2021	General Revenue	Other E&G Income	Other Sources		
<u>RESEARCH</u>						
Research Enhancement	6,391,163	6,050,090	129,495	211,578		
Research Enhancement	0	0	0	0		
Research Centers of Excellence	5,638,669	5,337,754	114,248	186,667		
Institutional Enhancement - Center of Excellence in Clinical Research	752,494	712,336	15,247	24,911		
Special Items - Research	45,587,843	45,587,843	0	0		
Institute for Innovations in Medical Technology	0	0	0	0		
Institute for Nobel/National - Academy Biomedical Research	0	0	0	0		
Metroplex Comprehensive Medical Imaging Center	0	0	0	0		
Obesity, Diabetes & Metabolism	0	0	0	0		
Center for Treatment and Research on Sickle Cell Disease	0	0	0	0		
Performance Based Research Ops	30,974,424	30,974,424	0	0		
Center for Regenerative Science & Medicine	7,058,602	7,058,602	0	0		
Center for Advanced Radiation Therapy	888,456	888,456	0	0		
Texas Institute for Brain Injury & Repair	5,541,361	5,541,361	0	0		
Texas Institute for Brain Injury & Repair - UTD	1,125,000	1,125,000	0	0		
Subtotal - Research	51,979,006	51,637,933	129,495	211,578		
PUBLIC SERVICE						
Continuing Education	0	0	0	0		
Special Items - Public Service	573,206	573,206	0	0		
Program for Science Teacher Access to UT Southwestern	573,206	573,206	0	0		
Subtotal - Public Service	573,206	573,206	0	0		

The University of Texas Southwestern Medical Center SUMMARY - EDUCATIONAL AND GENERAL BUDGET Method of Finance Worksheet for FY 2021 Proposed Budget


		Method of Finance				
Item	Proposed Budget 2021	General Revenue	Other E&G Income	Other Sources		
HEALTH CARE						
Special Items - Health Care Regional Burn Center	92,769 92,769	92,769 92,769	0 0	o 0		
Subtotal - Health Care	92,769	92,769	0	0		
INSTITUTIONAL SUPPORT						
Institutional Support	28,631,823	27,103,849	580,124	947,850		
Special Items - Institutional Support	0	0	0	0		
Institutional Equipment	0	0	0	0		
Subtotal - Institutional Support	28,631,823	27,103,849	580,124	947,850		
STUDENT SERVICES						
Student Services	793,022	763,856	0	29,166		
Subtotal - Student Services	793,022	763,856	0	29,166		

The University of Texas Southwestern Medical Center SUMMARY - EDUCATIONAL AND GENERAL BUDGET Method of Finance Worksheet for FY 2021 Proposed Budget

		Method of Finance				
. Item	Proposed Budget 2021	General Revenue	Other E&G Income	Other Sources		
STAFF BENEFITS						
Staff Benefits	43,446,936	33,060,204	5,081,445	5,305,287		
Old Age and Survivors Insurance	9,591,604	9,147,582	313,268	130,754		
Staff Group Insurance Premiums - Local Funds	4,157,716	0	3,155,035	1,002,681		
Staff Group Insurance Premiums - General Revenue	14,180,288	14,180,288	0	0		
Longevity Pay	0	0	0	0		
Worker's Compensation Insurance	142,688	0	140,925	1,763		
Optional Retirement Program Differential (7.31 - 8.50)	1,004,089	0	1,004,089	0		
Optional Retirement Program Differential (6.00 - 7.31)	0	0	0	0		
Retirement Contributions	10,214,780	9,732,334	333,293	149,153		
Unemployment Compensation Insurance	135,935	0	134,835	1,100		
Accrued Vacation Sick Leave	4,019,836	0	0	4,019,836		
Subtotal - Staff Benefits	43,446,936	33,060,204	5,081,445	5,305,287		
OPERATION & MAINTENANCE OF PLANT						
Operation & Maintenance of Plant	13,762,076	13,027,645	278,841	455,590		
All Other Physical Plant Operations	13,762,076	13,027,645	278,841	455,590		
Utilities	0	0	0	0		
Special Items - O&M of Plant	18,516,400	18,516,400	0	0		
Tuition Revenue Bond Retirement	18,516,400	18,516,400	0	0		
Subtotal - Operation & Maintenance of Plant	32,278,476	31,544,045	278,841	455,590		

The University of Texas Southwestern Medical Center SUMMARY - EDUCATIONAL AND GENERAL BUDGET Method of Finance Worksheet for FY 2021 Proposed Budget

		Method of Finance				
Item	Proposed Budget 2021	General Revenue	Other E&G Income	Other Sources		
SCHOLARSHIPS & FELLOWSHIPS						
Special Item - Instructional Support Texas College Work Study	0 0	0 0	0 0	0		
Subtotal - Scholarships & Fellowships	0	0	0	0		
SUBTOTAL BUDGETED EXPENDITURES	\$ 218,377,981	\$ 202,629,186	\$ 7,106,181	\$ 8,642,614		



THE UNIVERSITY OF TEXAS SOUTHWESTERN MEDICAL CENTER FY 2021 BUDGET SUMMARY OF FACULTY SALARIES, DEPARTMENTAL OPERATING EXPENSES, AND INSTRUCTIONAL ADMINISTRATION

		2019 - 2020 Budgeted			2020 - 2021 Budgeted				
	TOTAL	FACULTY SALARIES	DOE	INSTRUCT ADMIN	TOTAL	FACULTY SALARIES	DOE	INSTRUCT ADMIN	
Southwestern Medical School:									
Instructional Administration Faculty Salaries and DOE	3,048,778 41,232,066	104,164 24,769,685	- 16,462,381	\$2,944,614	\$4,761,154	102,900	- 40 752 244	\$4,658,254	
Subtotal	44,280,844	24,873,849	16,462,381	2,944,614	<u>41,518,548</u> 46,279,702	21,766,207 21,869,107	<u>19,752,341</u> <u>19,752,341</u>	4,658,254	
Southwestern Graduate School of Biomed	ical Sciences:								
Instructional Administration	526,837	79,176		447,661	594,590			594,590	
Faculty Salaries and DOE	6,467,624	4,127,797	2,339,827		6,192,247	4,532,427	1,659,820	-	
Subtotal	6,994,461	4,206,973	2,339,827	447,661	6,786,837	4,532,427	1,659,820	594,590	
Southwestern School of Health Profession	s:								
Instructional Administration	650,628	58,000		592,628	623,830			623,830	
Faculty Salaries and DOE	4,057,871	2,834,222	1,223,649		4,537,665	2,659,141	1,878,524	023,030	
Subtotal	4,708,499	2,892,222	1,223,649	592,628	5,161,495	2,659,141	1,878,524	623,830	
TOTAL	<u> </u>	<u> </u>							
TOTAL	\$55,983,804	\$31,973,044	\$20,025,857	\$3,984,903	\$58,228,034	\$29,060,675	\$23,290,685	\$5,876,674	



Instructional Administration - Southwestern Medical School

		FY	(20		FY21			
	FTE	Salaries &	Other Expenses	Total	FTE	Salaries &	Other Expenses	Total
201000 - Research Admin COI 110-110000 - E&G Appropriations-Medical Education	FIE	Wages	Expenses	TOLAI	FIL	Wages	Expenses	rotal
Admin & Prof Salaries					0.7000	66,500		66,500
Classified Salaries					6.0000	445,488		445,488
Longevity Costs						6,956		6,956
* *					6.7000	518,944		518,944
201002 - Export Control 110-110000 - E&G Appropriations-Medical Education								
Admin & Prof Salaries					0.5493	78,500		78,500
Classified Salaries -					1.0000	80,000		80,000
Longevity Costs						2,323	·	2,323
					1.5493	160,823		160,823
206000 - Faculty Diversity&Development 110-110000 - E&G Appropriations-Medical Education								
Admin & Prof Salaries	0.0831	8,391		8,391				
Classified Salaries	2.2791	140,278		140,278	2.1993	135,051		135,051
Longevity Costs		1,430		1,430		1,489		1,489
Merit Increases		4,459		4,459				
Vacation Sick Leave Charges			1,499	1,499		***************************************	***************************************	
	2.3622	154,558	1,499	156,057	2,1993	136,540		136,540
211000 - Office Of The Provost 110-110000 - E&G Appropriations-Medical Education								
Admin & Prof Salaries	0.7500	69,542		69,542	0.4013	67,027		67,027
Classified Salaries	2.5002	245,950		245,950	2.8107	232,239		232,239
Longevity Costs		5,313		5,313		2,534		2,534
Merit Increases	•	6,693		6,693				
Vacation Sick Leave Charges	***************************************		3,222	3,222		,	·	
	3.2502	327,498	3,222	330,720	3.2120	301,800		301,800
212000 - Provost - POFA 110-110000 - E&G Appropriations-Medical Education								
Admin & Prof Salaries					4.0416	655,953		655,953
Classified Salaries	10.3773	582,251		582,251	14.4423	1,218,928	ė.	1,218,928
Longevity Costs		7,440		-7,440		13,555		13,555
Merit Increases		27,915		27,915				
Vacation Sick Leave Charges	·		6,079	6,079			<u></u>	
	10,3773	617,606	6,079	623,685	18.4839	1,888,436		1,888,436

Instruction

Instructional Administration - Southwestern Medical School

		FY	1 20		FY21			
	FTE	Salaries &	Other Expenses	Total	FTE	Salaries &	Other	Total
218000 - Med Sch Converted Inactive Dep 110-110000 - E&G Appropriations-Medical Education	· ·	Wages	Expenses	TOtal	FIE	Wages	Expenses	Total
Admin & Prof Salaries	1,0000	140,760		140,760				
Classified Salaries	3.5003	214,570		214,570				
Longevity Costs		4,284		4,284				
Merit Increases		10,660		10,660				
Vacation Sick Leave Charges			3,660	3,660				
	4,5003	370,274	3,660	373,934				
219000 - Ofc of Stu Diversity & Inclus 110-110000 - E&G Appropriations-Medical Education								
Faculty Salaries	0.4855	97,000		97,000	0.4474	102,900		102,900
Admin & Prof Salaries	1.0000	99,036		99,036	1.0000	110,725		110,725
Classified Salaries	1.0000	68,815		68,815	0.3769	27,107		27,107
Longevity Costs		3,920		3,920		1,280		1,280
Merit Increases		5,408		5,408				
Vacation Sick Leave Charges			2,649	2,649				
	2,4855	274,179	2,649	276,828	1.8243	242,012		242,012
222000 - OCR-Clinical Research Admin 110-110000 - E&G Appropriations-Medical Education								
Admin & Prof Salaries			wasse analysis, and to consider order and transfer or programmer or affirm		1.0385	246,524	And the state of t	246,524
					1.0385	246,524		246,524
223000 - Human Research Protection 110-110000 - E&G Appropriations-Medical Education					*			
Admin & Prof Salaries					1.8000	234,741		234,741
Classified Salaries					7.7703	653,709		653,709
Longevity Costs		·				8,368		8,368
		***************************************	military control of the control of t		9,5703	896,818		896,818
225000 - Ofc of Interprofessional P & E 110-110000 - E&G Appropriations-Medical Education								
Classified Salaries					0.7183	44,943		44,943
Longevity Costs				·		1,012		1,012
					0.7183	45,955		45,955

Instruction

Instructional Administration - Southwestern Medical School

110-110000 - E&G Appropriations-Medical Education

300000 - Medical School Deans Office

Admin & Prof Salaries Classified Salaries Longevity Costs Merit Increases

Faculty Salaries Admin & Prof Salaries Classified Salaries Longevity Costs Merit Increases

Vacation Sick Leave Charges

Vacation Sick Leave Charges

307001 - Assoc Deans for Stu Affair Adm

110-110000 - E&G Appropriations-Medical Education

FY20 FY21

	F	(20)			FY	21	
FTE	Salaries & Wages	Other Expenses	Total	FTE	Salaries & Wages	Other Expenses	Total
						•	
1.4612	418,014		418,014				
6.4998	464,296		464,296				
	12,168		12,168				
	11,458		11,458				
		8,945	8,945				****
7.9610	905,936	8,945	914,881				
0.0716	7,164		7,164				
0.7001	176,904		176,904	0.6316	164,411		164,411
2.2860	177,491		177,491	2.0223	152,882		152,882
	2,846		2,846		6,009		6,009
	4,817		4,817				
	<u> </u>	3,451	3,451	***************************************			
3.0577	369,222	3,451	372,673	2,6539	323,302		323,302

UNIVERSITY OF TEXAS SOUTHWERTERN MEDICAL CENTER **EDUCATIONAL AND GENERAL FUNDS**

Instruction

Instructional Administration - Southwestern Medical School

	FY20				FY21			
	FTE	Salaries & Wages	Other Expenses	Total	FTE	Salaries & Wages	Other Expenses	Total
SubTot Faculty Salaries	0.5571	104,164		104,164	0.4474	102,900		102,900
SubTot Admin & Prof Salaries	4.9944	912,647		912,647	10.1623	1,624,381		1,624,381
SubTot Classified Salaries	28.4427	1,893,651		1,893,651	37.3401	2,990,347		2,990,347
SubTot Longevity Costs		37,401		37,401		43,526		43,526
SubTot Merit Increases		71,410		71,410				
SubTot Vacation Sick Leave Charges Object Total	33.9942	3,019,273	29,505 29,505	29,505 3,048,778	47.9498	4,761,154		4,761,154

		FY20)			FY	21	****
	FTE	Salaries & Wages	Other Expenses	Total	FTE	Salaries & Wages	Other Expenses	Total
100999 - Ofc of Pres -NonReporting 110-110000 - E&G Appropriations-Medical Education								
Admin & Prof Salaries	4.0000	400,000		400,000				
Classified Salaries	13.2197	859,282		859,282				
Merit Increases		2,409,569		2,409,569				
Vacation Sick Leave Charges	17.2197	3,668,851	1,995,314 1,995,314	1,995,314 5,664,165				
100999 - Ofc of Pres -NonReporting 110-111600 - E&G Appropriations-Graduate Medical Education		**************************************				***************************************		
Faculty Salaries	1.5609	195,108		195,108				
Classified Salaries	8.0833	444,582		444,582				
Vacation Sick Leave Charges			6,398	6,398				
	9.6442	639,690	6,398	646,088				
202000 - Ofc of Academic Plng & Assmnt 110-110000 - E&G Appropriations-Medical Education								
Faculty Salaries					0.3398	24,671		24,671
Admin & Prof Salaries					1.0000	152,500		152,500
Classified Salaries					2.0000	133,005		133,005
Longevity Costs						5,000		5,000
•					3.3398	315,176		315,176
203004 - Student Life 110-110000 - E&G Appropriations-Medical Education								
Classified Salaries	1.3945	93,001		93,001				
Longevity Costs		1,193		1,193				
Merit Increases		1,887		1,887				
Vacation Sick Leave Charges			947	947				White the second
208000 - Institut AnimalCare&UseCmittee 110-110000 - E&G Appropriations-Medical Education	1.3945	96,081	947	97,028			-	audoratus irritarias de stantes .
Admin & Prof Salaries					0.7507	150,600		150,600
Classified Salaries					1.2916	85,711		85,711
Longevity Costs						1,507		1,507
				-	2.0423	237,818		237,818

Instruction

		FY20).			FY	21	
	FTE	Salaries & Wages	Other Expenses	Total	FTE	Salaries & Wages	Other Expenses	Total
210000 - Medical Scientist Training Pgm 110-110000 - E&G Appropriations-Medical Education		Viages	LAPCHISCS	- Total	176	VVIIges	LAPONOCO	Total
Classified Salaries	1.9148	130,569		130,569				
Longevity Costs		3,909		3,909				
Merit Increases		3,957		3,957				
Vacation Sick Leave Charges			1,347	1,347				
	1.9148	138,435	1,347	139,782				
211000 - Office Of The Provost 110-111600 - E&G Appropriations-Graduate Medical Education								
Classified Salaries	0.5000	31,000		31,000	0.4240	31,311		31,311
Longevity Costs		2,000		2,000		272		272
Merit Increases		930		930				
Vacation Sick Leave Charges			320	320				
	0.5000	33,930	320	34,250	0.4240	31,583		31,583
211999 - Provost-NonReporting 110-110000 - E&G Appropriations-Medical Education								
Classified Salaries					69.6800	3,832,401		3,832,401
Maintenance & Operations		Andrew 1-1-1-1-1-1-1-1-1-1-1-1-1-1-1-1-1-1-1-		*****			2,376,976	2,376,976
					69.6800	3,832,401	2,376,976	6,209,377
211999 - Provost-NonReporting 110-111600 - E&G Appropriations-Graduate Medical Education								
Classified Salaries					1.0000	152,131	***************************************	152,131
211999 - Provost-NonReporting 112-200150 - Academic-Tuition and Fees					1.0000	152,131		152,131
Classified Salaries					0.2746	17,852		17,852
					0.2746	17,852		17,852
214000 - Simulation Center 110-111600 - E&G Appropriations-Graduate Medical Education								
Admin & Prof Salaries					1,0000	165,000		165,000
Classified Salaries	4.0000	198,080		198,080	1.5296	104,885		104,885
Longevity Costs		3,160		3,160		1,652		1,652
Merit Increases		5,941		5,941				
Vacation Sick Leave Charges	. <u> </u>	<u>, , , , , , , , , , , , , , , , , , , </u>	1,983	1,983				
	4.0000	207,181	1,983	209,164	2.5296	271,537		271,537

Instruction

		FY20).			FY	21	
	FTE	Salaries & Wages	Other Expenses	Total	FTE	Salaries & Wages	Other Expenses	Total
230000 - Grad School Education Support 110-110000 - E&G Appropriations-Medical Education								
Admin & Prof Salaries	0.1000	11,357		11,357				
Classified Salaries	1.9598	127,389		127,389				
Longevity Costs		1,140		1,140				
Vacation Sick Leave Charges	2.0598	139,886	<u>1,387</u> 1,387	1,387 141,273				
232000 - International Affairs 110-110000 - E&G Appropriations-Medical Education	2.0300	100,000		111,270				
Admin & Prof Salaries					1.0000	98,336		98,336
Classified Salaries					4.0734	224,498		224,498
Longevity Costs			w			3,110		3,110
232000 - International Affairs 110-111600 - E&G Appropriations-Graduate Medical Education		-	eningenomen ,		5.0734	325,944		325,944
Classified Salaries	1.7867	97,033		97,033	3.2542	189,316		189,316
Longevity Costs		755		755		2,116		2,116
Merit Increases		2,911		2,911				
Vacation Sick Leave Charges			1,000	1,000		***************************************		<u> </u>
	1.7867	100,699	1,000	101,699	3.2542	191,432		191,432
300000 - Medical School Deans Office 110-110000 - E&G Appropriations-Medical Education								
Faculty Salaries					0.2000	75,240		75,240
Admin & Prof Salaries					0.3793	105,698		105,698
Classified Salaries					5.0000	391,506		391,506
Longevity Costs	<u></u>					5,100		5,100
300000 - Medical School Deans Office 110-111600 - E&G Appropriations-Graduate Medical Education					5.5793	577,544		577,544
Maintenance & Operations							193,428	193,428
301000 - Medical Student Research 110-110000 - E&G Appropriations-Medical Education	,	-					193,428	193,428
Classified Salaries					0.8242	54,683		54,683
Longevity Costs					***************************************	791		791
	***************************************				0.8242	55,474		55,474

Instruction

	FY20				FY21			
	FTE	Salaries & Wages	Other Expenses	Total	FTE	Salaries & Wages	Other Expenses	Total
301001 - Medical Student Research								
110-110000 - E&G Appropriations-Medical Education								
Faculty Salaries	0.2998	56,988		56,988	0.1740	35,434		35,434
Classified Salaries	1.3800	82,840		82,840	42.8420	260,640		260,640
Longevity Costs		648		648				
Vacation Sick Leave Charges			1,446	1,446				
	1.6798	140,476	1,446	141,922	43.0160	296,074		296,074
301002 - Scholarly Activity 110-110000 - E&G Appropriations-Medical Education								
Faculty Salaries	0.3999	101,736		101,736	0.3293	89,005		89,005
Classified Salaries	1.1000	94,720		94,720	1.1758	59,302		59,302
Longevity Costs		552		552		889		889
Merit Increases		2,844		2,844				
Vacation Sick Leave Charges			2,088	2,088				
	1.4999	199,852	2,088	201,940	1.5051	149,196		149,196
303000 - Quality Safety Outcomes Edu 110-110000 - E&G Appropriations-Medical Education					•			
Faculty Salaries	0.3000	149,472		149,472	0.2000	56,300		56,300
Admin & Prof Salaries	0.3445	83,278		83,278				
Classified Salaries	2.3978	155,859		155,859				
Longevity Costs		3,780		3,780				
Merit Increases		5,339		5,339				
Vacation Sick Leave Charges			3,940	3,940				
	3.0423	397,728	3,940	401,668	0.2000	56,300		56,300
303001 - Student Colleges 110-110000 - E&G Appropriations-Medical Education								
Faculty Salaries					0.3884	79,144		79,144
Admin & Prof Salaries					0.0500	16,045		16,045
Classified Salaries					4.8877	256,000		256,000
Longevity Costs						4,864		4,864
					5.3261	356,053		356,053
305000 - STARS Program 110-110000 - E&G Appropriations-Medical Education								
Classified Salaries					0.1425	9,265		9,265
Wages Cost	1.2192	42,673		42,673				
Merit Increases		1,280		1,280				
Vacation Sick Leave Charges		•	440	440				
	1.2192	43,953	440	44,393	0.1425	9,265		9,265

Instruction

		FY20)			FY		
	FTE	Salaries & Wages	Other Expenses	Total	FTE	Salaries & Wages	Other Expenses	Total
306000 - Undergrad Medical Education 110-110000 - E&G Appropriations-Medical Education								
Faculty Salaries	2.9683	388,200		388,200				
Admin & Prof Salaries	0.0389	18,780		18,780	0.6804	169,155		169,155
Classified Salaries	7.9345	515,745		515,745	15.4606	1,038,457		1,038,457
Longevity Costs		10,500		10,500		15,150		15,150
Merit Increases		16,033		16,033				
Vacation Sick Leave Charges	10.9417	949,258	9,301 9,301	9,301 958,559	16.1410	1,222,762	denomination of the second sec	1,222,762
307001 - Assoc Deans for Stu Affair Adm 110-111600 - E&G Appropriations-Graduate Medical Education								
Faculty Salaries	0.2251	46,925		46,925	0.2500	54,200		54,200
Classified Salaries		30		30	1.0000	54,200		54,200
Merit Increases		1,409		1,409				
Vacation Sick Leave Charges			483	483			·	
311000 - GN-Green Ctr Reprod Admin Bio 110-110000 - E&G Appropriations-Medical Education	0.2251	48,364	<u>483</u>	48,847	1.2500	108,400	<u> </u>	108,400
Faculty Salaries					0.5579	174,691		174,691
Classified Salaries					6.0000	341,142		341,142
Longevity Costs	<u></u>					3,720		3,720
350000 - BY-Department Administration 110-110000 - E&G Appropriations-Medical Education	and has been a first to the fi		contraction and the contraction of the contraction		6.5579	519,553		519,553
Faculty Salaries	3.3160	530,032		530,032	0.6935	100,166		100,166
Admin & Prof Salaries					1.0000	116,869		116,869
Classified Salaries	0.9075	41,954		41,954	8.2087	475,692		475,692
Longevity Costs		1,398		1,398		6,459		6,459
Vacation Sick Leave Charges			5,719	5,719				200 400
351000 - BF-Department Administration	4.2235	573,384	5,719	579,103	9.9022	699,186	***************************************	699,186
110-110000 - E&G Appropriations-Medical Education								
Faculty Salaries	0.4615	140,262		140,262	0.2239	70,086		70,086
Vacation Sick Leave Charges			1,403	1,403	2.0062	70.000		70.000
	0.4615	140,262	1,403	141,665	0.2239	70,086		70,086

Instruction

	FY20				FY21			
	FTE	Salaries & Wages	Other Expenses	Total	FTE	Salaries & Wages	Other Expenses	Total
352000 - BP-Department Administration 110-110000 - E&G Appropriations-Medical Education								Additional and the share
Faculty Salaries	0.4953	73,500		73,500				•
Vacation Sick Leave Charges			735	735				
	0.4953	73,500	735	74,235				
352010 - BP-Lab Rice 110-110000 - E&G Appropriations-Medical Education								
Faculty Salaries	atata mataia			inen nederate desire	0.4802	74,235	*****	74,235
				****	0.4802	74,235		74,235
353000 - CB-Department Administration 110-110000 - E&G Appropriations-Medical Education								
Faculty Salaries	4.6043	565,117		565,117	0.4012	46,017		46,017
Admin & Prof Salaries	0.0641	6,890		6,890	0.3333	36,907		36,907
Classified Salaries	4.9667	284,619		284,619	5.5000	376,344		376,344
Longevity Costs		4,074		4,074		9,400		9,400
Wages Cost					0.1531	7,657		7,657
Merit Increases		8,541		8,541				
Vacation Sick Leave Charges			8,653	8,653				
	9.6351	869,241	8,653	877,894	6.3876	476,325		476,325
353004 - CB-Lab Anatomy 110-110000 - E&G Appropriations-Medical Education								
Faculty Salaries			***************************************	******	1.9877	325,322		325,322
					1.9877	325,322		325,322
353016 - CB-Lab Nicastro 110-110000 - E&G Appropriations-Medical Education								
Faculty Salaries	0,4747	75,000		75,000	0.4158	79,000		79,000
Vacation Sick Leave Charges			750	750				
	0.4747	75,000	750	75,750	0.4158	79,000		79,000
353022 - CB-Lab Dean 110-110000 - E&G Appropriations-Medical Education								
Faculty Salaries					0.9500	102,970		102,970
Classified Salaries					1.0000	61,188		61,188
Longevity Costs						180		180
					1.9500	164,338		164,338

Instruction

	FY20				FY21			
		Salaries &	Other	T-4-1	FTF	Salaries &	Other	Takai
354000 - DS-Department Administration	FTE	<u>Wages</u>	Expenses	Total	FTE	Wages	Expenses	Total
110-110000 - E&G Appropriations-Medical Education					•			
Faculty Salaries	6.8291	1,023,602		1,023,602	4.8526	922,892		922,892
Admin & Prof Salaries	0.8609	108,179		108,179	1.0000	115,000	•	115,000
Classified Salaries	13.8405	814,083		814,083	15.4519	990,847		990,847
Longevity Costs		21,722		21,722		21,139		21,139
Wages Cost	1.4750	31,946		31,946				
Merit Increases		28,096		28,096				
Vacation Sick Leave Charges			20,058	20,058	-			
	23.0055	2,027,628	20,058	2,047,686	21.3045	2,049,878		2,049,878
355000 - IC-Department Administration 110-110000 - E&G Appropriations-Medical Education								
Faculty Salaries	1.8523	264,666		264,666	3.7821	490,911		490,911
Admin & Prof Salaries	0.0498	5,600		5,600	0.2988	31,376		31,376
Classified Salaries	1.8090	122,543		122,543	6.8314	384,682		384,682
Longevity Costs		8,928		8,928		8,133		8,133
Merit Increases		6,671		6,671				
Vacation Sick Leave Charges			3,846	3,846		4	<u></u>	
	3.7111	408,408	3,846	412,254	10.9123	915,102		915,102
356000 - MB-Department Administration 110-110000 - E&G Appropriations-Medical Education								
Faculty Salaries	2.9350	549,850		549,850	3.4527	751,499		751,499
Admin & Prof Salaries	1.0000	105,976		105,976				
Classified Salaries	3.1292	149,856		149,856				
Longevity Costs		6,779		6,779				
Merit Increases		6,151		6,151				
Vacation Sick Leave Charges			8,119	8,119				
	7.0642	818,612	8,119	826,731	3.4527	751,499		751,499

Instruction

	FY20				FY21			
	FTE	Salaries & Wages	Other Expenses	Total	FTE	Salaries & Wages	Other Expenses	Total
358003 - MO-Lab Goldstein 110-110000 - E&G Appropriations-Medical Education						***		
Faculty Salaries					1.4077	322,215		322,215
Admin & Prof Salaries					0.0300	10,495		10,495
Classified Salaries					1.6530	71,018		71,018
Longevity Costs						1,121		1,121
					3.0907	404,849		404,849
358004 - MO-Lab Herz 110-110000 - E&G Appropriations-Medical Education								
Faculty Salaries	1.9028	289,536		289,536				
Admin & Prof Salaries	0.0300	10,184		10,184				
Classified Salaries	3.2408	163,775		163,775				
Longevity Costs		1,933		1,933				
Merit Increases		4,814		4,814			-	
Vacation Sick Leave Charges	-		4,612	4,612				
	5.1736	470,242	4,612	474,854				
359000 - NR-Department Administration 110-110000 - E&G Appropriations-Medical Education								
Faculty Salaries	0.6098	81,963		81,963	3.6963	626,351		626,351
Classified Salaries	1.6851	111,034		111,034				
Longevity Costs		2,338		2,338				
Merit Increases		3,331		3,331				
Vacation Sick Leave Charges			1,968	1,968			4-41-14	
360000 - RX-Department Administration	2.2949	198,666	1,968	200,634	3.6963	626,351		626,351
110-110000 - E&G Appropriations-Medical Education								
Faculty Salaries	2.8891	376,500		376,500	3.8751	527,190		527,190
Admin & Prof Salaries	0.2769	28,033		28,033	1.0000	115,298		115,298
Classified Salaries	2.4492	131,659		131,659	0.9000	87,893		87,893
Longevity Costs		2,696		2,696		4,512		4,512
Merit Increases		3,666		3,666				
Vacation Sick Leave Charges		****	5,400	5,400	-	<u></u>	**************************************	
	5.6152	542,554	5,400	547,954	5.7751	734,893		734,893

Instruction

•		FY20				FY	'21	
	FTE	Salaries & Wages	Other Expenses	Total	FTE	Salaries & Wages	Other Expenses	Total
361000 - PI-Department Administration 110-110000 - E&G Appropriations-Medical Education								
Faculty Salaries					1.4087	255,433		255,433
Admin & Prof Salaries					1.0000	106,269		106,269
Classified Salaries					6.0000	303,295		303,295
Longevity Costs	the state of the s			·		5,840		5,840
361013 - Pi-Lab Yin		Automorphism to the second sec			8.4087	670,837	MATERIAL STATE OF THE STATE OF	670,837
110-110000 - E&G Appropriations-Medical Education								
Faculty Salaries	2.5272	375,729		375,729				
Admin & Prof Salaries	1.0000	103,174		103,174				
Classified Salaries	1.4157	92,019		92,019				
Longevity Costs		1,460		1,460				
Merit Increases		5,859		5,859				
Vacation Sick Leave Charges			5,764	5,764		***************************************		
	4.9429	578,241	5,764	584,005	Landing to the state of the atmentic	\	·	
366000 - GE-Center Administration 110-110000 - E&G Appropriations-Medical Education								
Faculty Salaries			<u></u>		4.6255	501,781	444	501,781
		***************************************			4.6255	501,781		501,781
367000 - GB-Center.Administration 110-110000 - E&G Appropriations-Medical Education								
Faculty Salaries	0.8354	134,530		134,530	1,4451	136,586		136,586
Classified Salaries	3.3221	208,978		208,978	3.6985	198,932		198,932
Longevity Costs	•	867		867		1,346		1,346
Merit Increases		8,669		8,669				
Vacation Sick Leave Charges			3,522	3,522			***************************************	*
	4.1575	353,044	3,522	356,566	5.1436	336,864		336,864

Instruction

	FY20					FY	21	es <u>Total</u> 64,002			
		Salaries &	Other			Salaries &	Other				
370000 - HG-Center Administration	FTE	Wages	Expenses	Total	FTE	Wages	Expenses	Total			
110-110000 - E&G Appropriations-Medical Education											
Faculty Salaries	0.5937	63,700		63,700	0.5787	64,002		64.002			
Classified Salaries	0.4556	24,502		24,502		,		54,002			
Longevity Costs		212		212							
Merit Increases		735		735							
Vacation Sick Leave Charges			889	889							
	1.0493	89,149	889	90,038	0.5787	64,002		64,002			
371000 - SCC-Center Administration 110-110000 - E&G Appropriations-Medical Education											
Faculty Salaries	3.7717	1,296,769		1,296,769							
Admin & Prof Salaries	0.5128	100,000		100,000							
Classified Salaries	0.9300	65,241		65,241							
Longevity Costs		17,697		17,697							
Vacation Sick Leave Charges			14,620	14,620							
	5,2145	1,479,707	14,620	1,494,327							
410000 - AN-Department Administration 110-110000 - E&G Appropriations-Medical Education											
Faculty Salaries	0.2277	81,300		81,300	0.4681	173,745		173,745			
Classified Salaries	8.7000	389,410		389,410	4.0000	217,045		217,045			
Longevity Costs		5,004		5,004		1,700		1,700			
Merit Increases		11,681		11,681							
Vacation Sick Leave Charges			4,771	4,771			***				
	8,9277	487,395	4,771	492,166	4.4681	392,490		392,490			
410000 - AN-Department Administration 110-111600 - E&G Appropriations-Graduate Medical Education											
Faculty Salaries	1.3040	447,384		447,384	0.8625	283,579		283,579			
Classified Salaries					1.8000 🖡	103,431		103,431			
Longevity Costs					•	2,852		2,852			
Vacation Sick Leave Charges			4,474	4,474				·			
	1.3040	447,384	4,474	451,858	2.6625	389,862	***************************************	389,862			
410007 - AN-General Adult Anesthesiolog 110-111600 - E&G Appropriations-Graduate Medical Education						Harris Committee					
Faculty Salaries					0.0375	11,396		11,396			
					0.0375	11,396		11,396			
410009 - AN-Obstetrical Anesthesiology 110-111600 - E&G Appropriations-Graduate Medical Education											
Faculty Salaries					0.0375	12,780		12,780			
					0.0375	12,780		12,780			

Instruction

	FY20					FY	21	-
	FTE	Salaries & Wages	Other Expenses	Total	FTE	Salaries & Wages	Other Expenses	Total
410010 - AN-Pain Medicine 110-111600 - E&G Appropriations-Graduate Medical Education				A				
Classified Salaries					0.1000	6,044		6,044
Longevity Costs		***************************************	in the state of th			126		126
			terroria de la composição		0.1000	6,170		6,170
411002 - CT-Adult Cardiac Surgery 110-110000 - E&G Appropriations-Medical Education								
Faculty Salaries	0.0398	30,888		30,888				
Classified Salaries	1.5733	79,381		79,381	0.5711	34,615		34,615
Longevity Costs		2,741		2,741		1,234		1,234
Merit Increases		2,381		2,381				
Vacation Sick Leave Charges		-	1,127	1,127	ALVENDADA			
	1.6131	115,391	1,127	116,518	0.5711	35,849		35,849
411002 - CT-Adult Cardiac Surgery 110-111600 - E&G Appropriations-Graduate Medical Education								
Faculty Salaries	0.0250	19,450		19,450				
Classified Salaries					0.1026	6,217		6,217
Longevity Costs						222		222
Vacation Sick Leave Charges	· .		194	194				
	0.0250	19,450	194	19,644	0.1026	6,439		6,439
411003 - CT-Labs Cardiac Shared 110-111600 - E&G.Appropriations-Graduate Medical Education								
Faculty Salaries				-	0.0243	11,558		11,558
411006 - CT-Thoracic Surgery 110-110000 - E&G Appropriations-Medical Education					0.0243	11,558		11,558
Faculty Salaries					0.0859	36,800		36,800
. addity deficition	4, 1,1 1 , 1 , 1 , 1 , 1 , 1				0.0859	36,800		36,800
412000 - DE-Department Administration 110-110000 - E&G Appropriations-Medical Education								
Faculty Salaries	4.1183	990,812		990,812	2.6457	702,987		702,987
Admin & Prof Salaries	1.0000	123,325		123,325	0.3010	42,870		42,870
Classified Salaries	0.1784	14,127		14,127	5.2373	256,964		256,964
Longevity Costs		3,241		3,241		3,796		3,796
Merit Increases		66		66				
Vacation Sick Leave Charges			11,283	11,283				
	5.2967	1,131,571	11,283	1,142,854	8.1840	1,006,617		1,006,617

Instruction

		FY20)					
		Salaries &	Other	Takai		Salaries &	Other	T-4-1
412000 - DE-Department Administration	FTE	Wages	Expenses	Total	FTE	Wages	Expenses	Total
110-111600 - E&G Appropriations-Graduate Medical Education								
Faculty Salaries	0.3474	121,568		121,568	0.2801	91,248		91,248
Classified Salaries					0.6571	39,106		39,106
Longevity Costs						98		98
Vacation Sick Leave Charges			1,216	1,216				
<u>-</u>	0.3474	121,568	1,216	122,784	0.9372	130,452		130,452
413000 - EM-Department Administration 110-110000 - E&G Appropriations-Medical Education								
Faculty Salaries	0.1221	36,876		36,876	0.5322	161,270		161,270
Classified Salaries	4.1208	267,852		267,852	1.5241	88,217		88,217
Longevity Costs		4,122		4,122		598		598
Merit Increases		8,036		8,036				
Vacation Sick Leave Charges	***************************************		3,128	3,128		************************		
	4.2429	316,886	3,128	320,014	2.0563	250,085		250,085
413000 - EM-Department Administration 110-111600 - E&G Appropriations-Graduate Medical Education								
Faculty Salaries	1.2388	345,264		345,264	0.8154	249,608		249,608
Classified Salaries					2.0664	109,687		109,687
Longevity Costs						1,588		1,588
Vacation Sick Leave Charges			3,453	3,453			***************************************	
	1.2388	345,264	3,453	348,717	2.8818	360,883		360,883
414000 - FM-Department Administration 110-110000 - E&G Appropriations-Medical Education								
Faculty Salaries	1.2486	264,048		264,048	0.5559	109,497		109,497
Admin & Prof Salaries	0.3955	50,922		50,922	0.1578	20,928		20,928
Classified Salaries	1.8192	105,483		105,483	2.3373	119,521		119,521
Longevity Costs		2,829		2,829		2,467		2,467
Merit Increases		3,028		3,028				
Vacation Sick Leave Charges		***************************************	4,233	4,233	New designation of the state of			****
	3,4633	426,310	4,233	430,543	3.0510	252,413		252,413
414000 - FM-Department Administration 110-111600 - E&G Appropriations-Graduate Medical Education								
Faculty Salaries	0.8541	170,196		170,196	1.0458	157,476		157,476
Classified Salaries					0,2388	11,461		11,461
Longevity Costs						24		24
Vacation Sick Leave Charges		<u> </u>	1,702	1,702				
	0.8541	170,196	1,702	171,898	1.2846	168,961		168,961

Instruction

	FY20					FY	21	
	FTE	Salaries & Wages	Other Expenses	Total	FTE	Salaries & Wages	Other Expenses	Total
415000 - IM-Department Administration 110-110000 - E&G Appropriations-Medical Education								
Faculty Salaries	17.9819	4,547,964		4,547,964	16.7346	3,664,889		3,664,889
Admin & Prof Salaries	0.5551	90,000		90,000	0.3000	43,307		43,307
Classified Salaries	10.3281	489,369		489,369	8.7779	775,445		775,445
Longevity Costs		14,165		14,165		12,485		12,485
Merit Increases		27,378		27,378				
Vacation Sick Leave Charges	28.8651	5,168,876	54,694 54,694	54,694 5,223,570	25.8125	4,496,126		4,496,126
415000 - IM-Department Administration 110-111600 - E&G Appropriations-Graduate Medical Education	Washington Commission and Commission Commiss					-		
Faculty Salaries	5.9482	1,405,380		1,405,380.	5.5987	1,332,170		1,332,170
Classified Salaries					0.2000	10,105		10,105
Vacation Sick Leave Charges	· · · · · · · · · · · · · · · · · · ·		14,054	14,054				
	5.9482	1,405,380	14,054	1,419,434	5.7987	1,342,275	·	1,342,275
415012 - IM-Allergy & Immunology 110-111600 - E&G Appropriations-Graduate Medical Education								
Faculty Salaries	<u> </u>	***************************************			0.3000	66,000	***************************************	66,000
415014 - IM-Cardiology 110-110000 - E&G Appropriations-Medical Education			-		0.3000	66,000		66,000
Faculty Salaries					1.4000	492,690		492,690
				-	1.4000	492,690		492,690
415016 - IM-Digest & Liver 110-110000 - E&G Appropriations-Medical Education								
Faculty Salaries					0.5000	159,090		159,090
Classified Salaries	1.0000	82,000		82,000				
Longevity Costs		240		240				
Merit Increases		2,460		2,460				
Vacation Sick Leave Charges			845	845				
	1.0000	84,700	845	85,545	0.5000	159,090		159,090

Instruction

	FY20					FY	21	
	FTF	Salaries &	Other	T. (.)		Salaries &	Other	
415017 - IM-Endocrinology 110-110000 - E&G Appropriations-Medical Education	FTE	Wages	Expenses	Total	FTE	Wages	Expenses	Total
Faculty Salaries	0.0266	8,076		8,076	0.4266	92,257		92,257
Classified Salaries	0.1727	10,138		10,138	0.1566	10,386		10,386
Longevity Costs		207		207		225		225
Merit Increases		304		304				
Vacation Sick Leave Charges			185	185				
	0.1993	18,725	185	18,910	0.5832	102,868		102,868
415018 - IM-Epidemiology 110-110000 - E&G Appropriations-Medical Education								
Classified Salaries	0.8313	51,873		51,873				
Longevity Costs		1,197		1,197				
Merit Increases		1,556		1,556				
Vacation Sick Leave Charges		· · · · · · · · · · · · · · · · · · ·	<u>535</u>	535	-			-
	0.8313	54,626	535	55,161				
415019 - IM-Gen Int Med 110-110000 - E&G Appropriations-Medical Education								
Faculty Salaries					0.1000	18,430		18,430
Classified Salaries	0.5899	44,843		44,843				
Longevity Costs		1,248		1,248				
Merit Increases		1,3 45		1,345				
Vacation Sick Leave Charges			462	462				
	0.5899	47,436	462	47,898	0.1000	18,430		18,430
415019 - IM-Gen Int Med 110-111600 - E&G Appropriations-Graduate Medical Education								
Faculty Salaries	****				1.2985	288,340	http://www.augura.com	288,340
415020 - IM-Geriatrics 110-110000 - E&G Appropriations-Medical Education			<u>Alexandra a canada a</u>		1.2985	288,340		288,340
Faculty Salaries			,	10 - 4	0.3000	59,890		59,890
	***************************************	######################################			0.3000	59,890		59,890

Instruction

		FY20) ·		FY21			
	FTE	Salaries & Wages	Other Expenses	Total	FTE	Salaries & Wages	Other Expenses	Total
415021 - IM-Hem Onc 110-110000 - E&G Appropriations-Medical Education								
Faculty Salaries	0.1061	19,840		19,840	0.5000	208,221		208,221
Classified Salaries					3.0000	182,004		182,004
Vacation Sick Leave Charges			198	198				
	0.1061	19,840	<u>198</u>	20,038	3.5000	390,225	 	390,225
415024 - IM-Hem Onc Kidney 110-110000 - E&G Appropriations-Medical Education								
Classified Salaries					1.6703	78,029		78,029
Longevity Costs	·	,,,,,,,,,,,,,,,,,,,,,,,,,,,,,,,,,,,,,,				620		620
					1.6703	78,649		78,649
415028 - IM-Infectious Dis 110-110000 - E&G Appropriations-Medical Education				•				
Classified Salaries	•				2.0992	107,368		107,368
Longevity Costs				<u> </u>		1,983		1,983
·	***************************************				2.0992	109,351		109,351
415028 - IM-Infectious Dis 110-111600 - E&G Appropriations-Graduate Medical Education								
Faculty Salaries		·			0.4000	85,260		85,260
415030 - IM-Nephrology 110-111600 - E&G Appropriations-Graduate Medical Education					0.4000	<u>85,260</u>	Marie Control of the	85,260
Faculty Salaries					0.4000	96,240	· · · · · · · · · · · · · · · · · · ·	96,240
					0.4000	96,240		96,240
415032 - IM-Pulmonary 110-111600 - E&G Appropriations-Graduate Medical Education								
Faculty Salaries	Access to the second se				0.3000	81,120		81,120
		<u> </u>			0.3000	81,120		81,120
415033 - IM-Rheumatology 110-111600 - E&G Appropriations-Graduate Medical Education								
Faculty Salaries				-	0.4000	76,640		76,640
				-	0.4000	76,640		76,640

Instruction

	FY20					FY	'21	
		Salaries &	Other	Tatal		Salaries &	Other	Talal
416000 - NS-Department Administration 110-110000 - E&G Appropriations-Medical Education	FTE	Wages	Expenses	Total	FTE	Wages	Expenses	Total
Faculty Salaries	1.3962	327,048		327,048	0.2756	286,876		286,876
Classified Salaries	0.2648	12,374		12,374	0.2073	12,440		12,440
Longevity Costs		821		821		50		50
Merit Increases		371		371				
Vacation Sick Leave Charges	1.6610	340,614	3,397 3,397	3,397 344,011	0.4829	299,366		299,366
416000 - NS-Department Administration 110-111600 - E&G Appropriations-Graduate Medical Education		**************************************			England with the second population are not designed.			
Faculty Salaries	0.1490	82,668		82,668	0.1474	84,041		84,041
Classified Salaries					0.1694	10,165		10,165
Longevity Costs						41		41
Vacation Sick Leave Charges			827	827		***************************************		
	0.1490	82,668	827	83,495	0.3168	94,247		94,247
417000 - NE-Department Administration 110-110000 - E&G Appropriations-Medical Education								
Faculty Salaries	5.9096	1,368,132		1,368,132	3.7166	867,385		867,385
Classified Salaries	2.3437	127,032		127,032	12.2554	690,426		690,426
Longevity Costs		1,805		1,805		17,972		17,972
Merit Increases		3,811		3,811				
Vacation Sick Leave Charges			14,991	14,991	***	***************************************		
	8.2533	1,500,780	14,991	1,515,771	15.9720	1,575,783		1,575,783
417000 - NE-Department Administration 110-111600 - E&G Appropriations-Graduate Medical Education				•				
Faculty Salaries	1.3625	277,188		277,188	1.3337	297,116		297,116
Classified Salaries					0.2000	17,998		17,998
Longevity Costs						144		144
Vacation Sick Leave Charges			2,772	2,772				
447000 NE 0 NEDO	1.3625	277,188	2,772	279,960	1.5337	315,258	Miles William III	315,258
417006 - NE-Core NTRC 110-110000 - E&G Appropriations-Medical Education								
Classified Salaries	4.2377	313,546		313,546				
Longevity Costs		8,323		8,323				
Merit Increases		9,405		9,405				
Vacation Sick Leave Charges			3,229	3,229	•			****
	4.2377	331,274	3,229	334,503		***************************************		

Instruction

	FY20				FY21			
	FTE	Salaries & Wages	Other Expenses	Total	FTE	Salaries & Wages	Other Expenses	Total
418000 - OB-Department Administration 110-110000 - E&G Appropriations-Medical Education								
Faculty Salaries	0.1592	65,604		65,604	0.2547	103,339		103,339
Vacation Sick Leave Charges		<u></u>	657	657				
	0.1592	65,604	657	66,261	0.2547	103,339		103,339
418000 - OB-Department Administration 110-111600 - E&G Appropriations-Graduate Medical Education					,			
Faculty Salaries	2.1638	418,212		418,212	1.7495	438,530		438,530
Vacation Sick Leave Charges			4,183	4,183				
	2,1638	418,212	4,183	422,395	1.7495	438,530		438,530
419000 - OP-Department Administration 110-110000 - E&G Appropriations-Medical Education	,							•
Faculty Salaries	0.4071	111,655		111,655				
Classified Salaries	0.0651	2,936		2,936				
Longevity Costs		126		126				
Merit Increases		88		88				
Vacation Sick Leave Charges			1,147	1,147				
	0.4722	114,805	1,147	115,952				
419000 - OP-Department Administration 110-111600 - E&G Appropriations-Graduate Medical Education								
Faculty Salaries	0.4819	131,298		131,298	0.3568	52,264		52,264
Vacation Sick Leave Charges			1,313	1,313				****
	0.4819	131,298	1,313	132,611	0.3568	52,264	·····	52,264
419009 - OP-Ophthalmology 110-111600 - E&G Appropriations-Graduate Medical Education								
Faculty Salaries					0.2638	73,101		73,101
				· · · · · · · · · · · · · · · · · · ·	0.2638	73,101		73,101
419014 - OP-Lab Petroll 110-110000 - E&G Appropriations-Medical Education	-							
Faculty Salaries			again nyangan pipan manananan Kalanananan		0.0768	17,084		17,084
					0.0768	17,084		17,084

Instruction

	FY20					FY	(21				
	FTE	Salaries & Wages	Other Expenses	Total	FTE	Salaries & Wages	Other Expenses	Total			
420000 - OS-Department Administration 110-110000 - E&G Appropriations-Medical Education		· · · · ·									
Faculty Salaries	0.7995	339,276		339,276							
Vacation Sick Leave Charges			3,393	3,393							
	0.7995	339,276	3,393	342,669							
420000 - OS-Department Administration 110-111600 - E&G Appropriations-Graduate Medical Education											
Faculty Salaries	0.2216	170,196		170,196							
Vacation Sick Leave Charges			1,702	1,702							
	0.2216	170,196	1,702	171,898		<u> </u>					
420001 - OS-Adult Orthopaedic Surgery 110-110000 - E&G Appropriations-Medical Education											
Faculty Salaries			***************		0.5036	210,435	***************************************	210,435			
		<u> </u>	-	***************************************	0.5036	210,435		210,435			
420001 - OS-Adult Orthopaedic Surgery 110-111600 - E&G Appropriations-Graduate Medical Education											
Faculty Salaries			- Th		0.2935	174,657	***************************************	174,657			
					0.2935	174,657		174,657			
421000 - OT-Department Administration 110-110000 - E&G Appropriations-Medical Education											
Faculty Salaries	0.1393	55,860		55,860	0.1399	67,724		67,724			
Admin & Prof Salaries					0.2087	29,024		29,024			
Classified Salaries	1.6284	110,867		110,867							
Longevity Costs		1,703		1,703		355		355			
Merit Increases		3,326		3,326							
Vacation Sick Leave Charges			1,702	1,702							
	1.7677	171,756	1,702	173,458	0.3486	97,103		97,103			
421000 - OT-Department Administration 110-111600 - E&G Appropriations-Graduate Medical Education											
Faculty Salaries	0.2544	106,980		106,980	0.1587	76,850		76,850			
Admin & Prof Salaries					0.2369	32,935		32,935			
Longevity Costs						403		403			
Vacation Sick Leave Charges			1,068	1,068	*****						
	0.2544	106,980	1,068	108,048	0.3956	110,188	Charles and the second	110,188			

Instruction

		FY20						
	FTE	Salaries & Wages	Other Expenses	Total	FTE	Salaries & Wages	Other Expenses	Total
422000 - PA-Department Administration 110-110000 - E&G Appropriations-Medical Education	I f has	* rages	LAPONSOS	·ota	1,112	vvages	LAPENSES	Total
Faculty Salaries	3.0860	523,224		523,224	0.7684	156,261		156,261
Classified Salaries	5.1381	195,134		195,134	2.4457	194,285		194,285
Longevity Costs		8,246		8,246		9,190		9,190
Merit Increases		5,854		5,854				
Vacation Sick Leave Charges			7,246	7,246				
	8.2241	732,458	7,246	739,704	3.2141	359,736		359,736
 422000 - PA-Department Administration 110-111600 - E&G Appropriations-Graduate Medical Education 								
Faculty Salaries	1.0242	189,648		189,648	1.2235	237,096		237,096
Vacation Sick Leave Charges		***	1,896	1,896	Annual Control of the	****		
	1.0242	189,648	1,896	191,544	1.2235	237,096	***************************************	237,096
423000 - PD-Department Administration 110-110000 - E&G Appropriations-Medical Education								
Faculty Salaries	0.6928	170,962		170,962				
Admin & Prof Salaries	0.2200	55,598		55,598				•
Classified Salaries	4.2190	379,710		379,710				
Longevity Costs		4,363		4,363				
Merit Increases		11,325		11,325				
Vacation Sick Leave Charges			6,155	6,155			***************************************	
	5.1318	621,958	6,155	628,113				
423000 - PD-Department Administration 110-111600 - E&G Appropriations-Graduate Medical Education								
Faculty Salaries	3.6869	826,692		826,692	3.2013	708,173		7.08,173
Admin & Prof Salaries					0.3000	78,090		78,090
Longevity Costs						792		792
Vacation Sick Leave Charges		***************************************	8,267	8,267	***************************************			
	3.6869	826,692	8,267	834,959	3.5013	787,055		787,055
424000 - PM-Department Administration 110-110000 - E&G Appropriations-Medical Education								
Faculty Salaries	0.5208	83,532		83,532				
Classified Salaries	4,3290	223,638		223,638				
Longevity Costs		4,927		4,927		•		
Merit Increases		6,707		6,707				
Vacation Sick Leave Charges	, , , , , , , , , , , , , , , , , , , 	***************************************	3,072	3,072				
	4.8498	318,804	3,072	321,876				

Instruction

		FY20)			FY21		
		Salaries &	Other			Salaries &	Other	
	FTE	Wages	Expenses	Total	FTE	Wages	Expenses	Total
424000 - PM-Department Administration 110-111600 - E&G Appropriations-Graduate Medical Education								
Faculty Salaries	1.0555	170,196		170,196	0.4849	91,944		91,944
Classified Salaries					0.5405	39,404		39,404
Longevity Costs						1,762		1,762
Vacation Sick Leave Charges			1,702	1,702	***************************************			
	1.0555	170,196	1,702	171,898	1.0254	133,110		133,110
424002 - PM-Physical Medicine & Rehab 110-110000 - E&G Appropriations-Medical Education								
Faculty Salaries					0.3351	68,704		68,704
Classified Salaries					0.4039	29,444		29,444
Longevity Costs						1,317	***************************************	1,317
					0.7390	99,465		99,465
424002 - PM-Physical Medicine & Rehab 110-111600 - E&G Appropriations-Graduate Medical Education								
Faculty Salaries					0.5960	119,192		119,192
Classified Salaries					0.5328	51,083		51,083
Longevity Costs						511		511
					1.1288	170,786		170,786
425000 - PS-Department Administration 110-110000 - E&G Appropriations-Medical Education								
Faculty Salaries	0.0093	7,320		7,320				
Classified Salaries	0.4755	22,252		22,252				
Longevity Costs		295		295				
Merit Increases		668		668				
Vacation Sick Leave Charges			303	303			*	
	0.4848	30,535	303	30,838				
425000 - PS-Department Administration 110-111600 - E&G Appropriations-Graduate Medical Education		-	· · · · -					
Faculty Salaries	0.2221	141,024		141,024	0.2186	129,380		129,380
Vacation Sick Leave Charges			1,411	1,411				
	0.2221	141,024	1,411	142,435	0.2186	129,380		129,380

Instruction

		FY20)		FY21			
	FTE	Salaries & Wages	Other Expenses	Total	FTE	Salaries & Wages	Other Expenses	Total
426000 - PY-Department Administration 110-110000 - E&G Appropriations-Medical Education								
Faculty Salaries	6.6762	1,435,464		1,435,464	5.9229	1,262,806		1,262,806
Classified Salaries	10.4033	478,589		478,589	13.8307	785,184		785,184
Longevity Costs		13,095		13,095		16,129		16,129
Merit Increases		32,349		32,349				
Vacation Sick Leave Charges			19,147	19,147				
	17.0795	1,959,497	19,147	1,978,644	19.7536	2,064,119		2,064,119
426000 - PY-Department Administration 110-111600 - E&G Appropriations-Graduate Medical Education								
Faculty Salaries	1.5473	359,856		359,856	1.5514	376,091		376,091
Vacation Sick Leave Charges			3,599	3,599				
426005 - PY-Clinic Student Wellness 110-110000 - E&G Appropriations-Medical Education	1.5473	359,856	3,599	363,455	1.5514	376,091		376,091
Classified Salaries	1.7114	104,593		104,593	2.0000	148,600		148,600
Longevity Costs		2,811		2,811		3,360	•	3,360
Wages Cost	0.7500	23,000		23,000				
Merit Increases		3,821		3,821				
Vacation Sick Leave Charges			1,085	1,085				
	2.4614	134,225	1,085	135,310	2.0000	151,960		151,960
426023 - PY-Psychology 110-110000 - E&G Appropriations-Medical Education								
Classified Salaries					3.9261	196,859		196,859
Longevity Costs	***************************************				-	1,693		1,693
426034 - PY-Lab Butler 110-110000 - E&G Appropriations-Medical Education		and the second s			3.9261	198,552		198,552
Faculty Salaries	***************************************				0.5000	41,200	·	41,200
			***************************************		0.5000	41,200		41,200

Instruction

		FY20)			FY	21	
	FTE	Salaries & Wages	Other Expenses	Total	FTE	Salaries & Wages	Other Expenses	Total
427000 - RO-Department Administration 110-111600 - E&G Appropriations-Graduate Medical Education								
Faculty Salaries	0.1289	53,496		53,496	0.1599	60,491		60,491
Vacation Sick Leave Charges			536	536				
	0.1289	53,496	536	54,032	0.1599	60,491		60,491
428000 - RA-Department Administration 110-111600 - E&G Appropriations-Graduate Medical Education							· · ·	
Faculty Salaries	1.1063	316,092		316,092				
Vacation Sick Leave Charges			3,156	3,156				
	1.1063	316,092	3,156	319,248	<u> </u>		-	
428028 - RA-Radiological Science 110-111600 - E&G Appropriations-Graduate Medical Education						-	-	
Faculty Salaries					1.5452	316,818		316,818
		****			1.5452	316,818		316,818
429000 - SY-Department Administration 110-110000 - E&G Appropriations-Medical Education								
Faculty Salaries	1.1274	567,416		567,416	0.1013	100,000		100,000
Classified Salaries	4.4537	231,078		231,078	6.8763	349,498		349,498
Longevity Costs		4,240		4,240		4,514		4,514
Merit Increases		6,932		6,932				
Vacation Sick Leave Charges			8,056	8,056				
_	5.5811	809,666	8,056	817,722	6.9776	454,012		454,012
429000 - SY-Department Administration 110-111600 - E&G Appropriations-Graduate Medical Education								
Faculty Salaries	1.2677	423,072		423,072	1.5807	502,186		502,186
Vacation Sick Leave Charges			4,231	4,231				
	1.2677	423,072	4,231	427,303	1.5807	502,186		502,186

Instruction

		FY20)			FY	21	
	FTE	Salaries & Wages	Other Expenses	Total	FTE	Salaries & Wages	Other Expenses	Total
430000 - UY-Department Administration 110-110000 - E&G Appropriations-Medical Education						-		
Faculty Salaries	0.8198	310,507		310,507				
Admin & Prof Salaries	0.0433	5,660		5,660				
Classified Salaries		1,715		1,715				
Longevity Costs		. 73		73				
Merit Increases		221		221				
Vacation Sick Leave Charges	0.8631	318,176	3,164 3,164	3,164 321,340	<u></u>			PARTIES
430000 - UY-Department Administration 110-111600 - E&G Appropriations-Graduate Medical Education					interestanti i del mada cia a del laccado			,
Faculty Salaries	0.2501	87,528		87,528	0.2260	82,886		82,886
Vacation Sick Leave Charges	·		876	876		<u> </u>		
	0.2501	87,528	876	88,404	0.2260	82,886		82,886
433000 - Clinical & Translational Rsrch 110-110000 - E&G Appropriations-Medical Education			4					
Faculty Salaries	0.4050	222,108		222,108				
Admin & Prof Salaries	2.0444	238,551		238,551				
Classified Salaries	4.2643	93,815		93,815				
Longevity Costs		10,622		10,622				
Merit Increases		9,095		9,095				
Vacation Sick Leave Charges			5,546	5,546				
	6.7137	574,191	5,546	579,737				
434000 - Graduate Medical Education 110-111600 - E&G Appropriations-Graduate Medical Education				-				
Faculty Salaries	0.5000	65,500		65,500	0.4000	55,055		55,055
Admin & Prof Salaries	0,9144	208,899		208,899	1.2174	272,968		272,968
Classified Salaries	5.0373	277,227		277,227	2.6000	201,753		201,753
Longevity Costs		6,761		6,761		5,078		5,078
Merit Increases		16,835		16,835				
Vacation Sick Leave Charges			5,714	5,714				
	6.4517	575,222	5,714	580,936	4.2174	534,854		534,854

Instruction

		FY20)		FY21				
	FTE	Salaries & Wages	Other Expenses	Total	FTE	Salaries & Wages	Other Expenses	Total	
522001 - IR-AAIR Academic Info Sys Adm 110-110000 - E&G Appropriations-Medical Education									
Faculty Salaries	1.0000	93,700		93,700					
Classified Salaries	2.4300	196,722		196,722					
Longevity Costs		18,184		18,184					
Vacation Sick Leave Charges	3.4300	308,606	2,904 2,904	2,904 311,510					

Instruction

		FY20				FY21				
	FTE	Salaries & Wages	Other Expenses	Total	FTE	Salaries & Wages	Other Expenses	Total		
SubTot Faculty Salaries	112.0109	24,769,685		24,769,685	100.8513	21,766,207		21,766,207		
SubTot Admin & Prof Salaries	13,4506	1,754,406		1,754,406	12.2443	1,909,670		1,909,670		
SubTot Classified Salaries	164,1375	9,346,097		9,346,097	290.6305	15,068,980		15,068,980		
SubTot Longevity Costs		219,130		219,130		195,630		195,630		
SubTot Wages Cost	3.4442	97,619		97,619	0.1531	7,657		7,657		
SubTot Merit Increases		2,697,676		2,697,676						
SubTot Vacation Sick Leave Charges			2,347,453	2,347,453						
SubTot Maintenance & Operations							2,570,404	2,570,404		
Object Total	293.0432	38,884,613	2,347,453	41,232,066	403.8792	38,948,144	2,570,404	41,518,548		

Instruction

Instructional Administration-Southwestern Graduate School of Biomedical Science

	FY	′ 20		FY21				
FTE	Salaries & Wages	Other Expenses	Total	FTE	Salaries & Wages	Other Expenses	Total	
	***************************************	-		***************************************				
0.7288	79,176		79,176					
1,3851	152,359		152,359	1.0000	146,100		146,100	
4.2200	254,919		254,919	6.9565	421,471		421,471	
	8,310		8,310		27,019		27,019	
		4,864	4,864					
6.3339	494,764	4,864	499,628	7.9565	594,590		594,590	
			-					
0.4000	26,641		26,641					
	100		100					
	199		199					
	***************************************	269	269			h-102		
0.4000	26,940	269	27,209					
	0.7288 1.3851 4.2200 6.3339	Salaries & Wages 0.7288 79,176 1.3851 152,359 4.2200 254,919 8,310 6.3339 494,764 0.4000 26,641 100 199	FTE Wages Expenses 0.7288 79,176 1.3851 152,359 4.2200 254,919 8,310 4,864 6.3339 494,764 4,864 0.4000 26,641 100 199	FTE Salaries & Wages Other Expenses Total 0.7288 79,176 79,176 1.3851 152,359 152,359 4.2200 254,919 254,919 8,310 8,310 4,864 4,864 6.3339 494,764 4,864 499,628 0.4000 26,641 26,641 100 100 199 269 269	FTE Salaries & Wages Other Expenses Total FTE 0.7288 79,176 79,176 1.0000 1.3851 152,359 152,359 1.0000 4.2200 254,919 254,919 6.9565 8,310 8,310 8,310	FTE Salaries & Wages Other Expenses Total FTE Salaries & Wages 0.7288 79,176 79,176 1.0000 146,100 1.3851 152,359 1.0000 146,100 4.2200 254,919 254,919 6.9565 421,471 8,310 8,310 27,019 4,864 4,864 499,628 7.9565 594,590 0.4000 26,641 26,641 100 100 199 199 199 199 269 269 269 269	FTE Salaries & Wages Other Expenses Total FTE Salaries & Wages Other Expenses 0.7288 79,176<	

Instruction

Instructional Administration-Southwestern Graduate School of Biomedical Science

		FY20				FY21			
	FTE	Salaries & Wages	Other Expenses	Total	FTE	Salaries & Wages	Other Expenses	Total	
SubTot Faculty Salaries	0,7288	79,176		79,176					
SubTot Admin & Prof Salaries	1,3851	152,359		152,359	1,0000	146,100		146,100	
SubTot Classified Salaries	4.6200	281,560		281,560	6.9565	421,471		421,471	
SubTot Longevity Costs		8,410		8,410		27,019		27,019	
SubTot Merit Increases		1,99		199					
SubTot Vacation Sick Leave Charges	***************************************		5,133	5,133					
Object Total	6.7339	521,704	5,133	526,837	7.9565	594,590		594,590	

Instruction

		FY2	20			FY	21	
	FTE	Salaries & Wages	Other Expenses	Total	FTE	Salaries & Wages	Other Expenses	Total
230000 - Grad School Education Support 110-111100 - E&G Appropriations-Biomedical Science Training								
Faculty Salaries	24.1984	4,127,797		4,127,797	2.2583	361,329		361,329
Admin & Prof Salaries	2.7677	312,770		312,770				
Classified Salaries	27.9626	1,928,464		1,928,464	13.6017	986,125		986,125
Longevity Costs		19,631		19,631				
Merit Increases		19,730		19,730				
Vacation Sick Leave Charges			47,956	47,956			<u></u>	
	54.9287	6,408,392	47,956	6,456,348	15.8600	1,347,454		1,347,454
231000 - Graduate School Deans Office 112-200150 - Academic-Tuition and Fees	ь.							
Classified Salaries	0.2167	11,064		11,064	0.5656	45,350		45,350
Longevity Costs		99		99		1,195		1,195
Vacation Sick Leave Charges	***************************************	***************************************	113	113			***************************************	
	0.2167	11,163	113	11,276	0,5656	46,545		46,545
311000 - GN-Green Ctr Reprod Admin Bio 110-111100 - E&G Appropriations-Biomedical Science Training								
Faculty Salaries	-		****		0.4373	54,579	*****	54,579
OFFICE DVD AND AND AND AND AND AND AND AND AND AN					0.4373	54,579		54,579
350000 - BY-Department Administration 110-111100 - E&G Appropriations-Biomedical Science Training								
Faculty Salaries					1.8264	234,067		234,067
Classified Salaries					0.4808	28,939		28,939
351000 - BF-Department Administration 110-111100 - E&G Appropriations-Biomedical Science Training					2.3072	263,006		263,006
Faculty Salaries					0.1261	10,262	-	10,262
					0.1261	10,262		10,262
351005 - BF-Lab Kim 110-111100 - E&G Appropriations-Biomedical Science Training								
Faculty Salaries					0.0325	4,877		4,877
					0.0325	4,877		4,877
351006 - BF-Lab Rajaram 110-111100 - E&G Appropriations-Biomedical Science Training								
Faculty Salaries					0.0618	9,273		9,273
					0.0618	9,273		9,273

Instruction

		FY	20		0.0711 10,666 10 0.0711 10,666 10 0.0293 4,396 4			
		Salaries &	Other					
	FTE	Wages	Expenses	Total	FTE	Wages	Expenses	Total
351007 - BF-Lab Li 110-111100 - E&G Appropriations-Biomedical Science Training								
Faculty Salaries					0.0711	10,666		10,666
				-	0.0711	10,666	***************************************	10,666
351008 - BF-Lab Montillo 110-111100 - E&G Appropriations-Biomedical Science Training								
Faculty Salaries					0.0293	4,396	,	4,396
		·			0.0293	4,396		4,396
352000 - BP-Department Administration 110-111100 - E&G Appropriations-Biomedical Science Training								
Faculty Salaries			·	·	1.3259	181,501	**************************************	181,501
					1.3259	181,501		181,501
353000 - CB-Department Administration 110-111100 - E&G Appropriations-Biomedical Science Training					-			
Faculty Salaries					1,2338	169,176		169,176
Classified Salaries					0.5000	26,738		26,738
					1.7338	195,914		195,914
354000 - DS-Department Administration 110-111100 - E&G Appropriations-Biomedical Science Training				<u> </u>				
Faculty Salaries					0.1342	25,862		25,862
Classified Salaries					1.4387	76,724		76,724
Longevity Costs						2.098		2,098
Longovity Good	,				1,5729	104,684		104,684
355000 - IC-Department Administration 110-111100 - E&G Appropriations-Biomedical Science Training								
Faculty Salaries					0.6373	129,447		129,447
					0.6373	129,447		129,447
356000 - MB-Department Administration 110-111100 - E&G Appropriations-Biomedical Science Training			W-10 200 27 200 100 100 100 100 100 100 100 100 100					
Faculty Salaries					0.7572	135,047		135,047
					0.7572	135,047		135,047
357000 - ML-Department Administration 110-111100 - E&G Appropriations-Biomedical Science Training	para de la companya d							
Faculty Salaries		***************************************			1.4645	234,093	Name	234,093
					1.4645	234,093		234,093

Instruction

		FY	20			FY	21	
		Salaries &	Other			Salaries &	Other	
259000 MO Donortmont Administration	FTE	Wages	Expenses	Total	FTE	Wages	Expenses	Total
358000 - MO-Department Administration 110-111100 - E&G Appropriations-Biomedical Science Training								
Faculty Salaries					0.6732	87,948	·	87,948
				-	0.6732	87,948		87,948
359000 - NR-Department Administration 110-111100 - E&G Appropriations-Biomedical Science Training								
Faculty Salaries					1,5672	238,618		238,618
					1.5672	238,618		238,618
360000 - RX-Department Administration 110-111100 - E&G Appropriations-Biomedical Science Training								
Faculty Salaries			***		1.5722	219,025		219,025
					1.5722	219,025	tini wina manana dika ana ana ana	219,025
361000 - PI-Department Administration 110-111100 - E&G Appropriations-Biomedical Science Training								
Faculty Salaries					0.8411	173,885		173,885
			statestates - Main Mallin Tachida - Missa		0.8411	173,885		173,885
362000 - Al-Center Administration 110-111100 - E&G Appropriations-Biomedical Science Training								
Faculty Salaries					0.3092	53,795		53,795
					0.3092	53,795	*****	53,795
363000 - AZ-Center Administration 110-111100 - E&G Appropriations-Biomedical Science Training								
Faculty Salaries				***************************************	0.2063	36,769		36,769
				-	0.2063	36,769		36,769
365000 - CRI-Center Administration 110-111100 - E&G Appropriations-Biomedical Science Training								
Faculty Salaries		***************************************			0.3682	84,854		84,854
					0.3682	84,854		84,854
366000 - GE-Center Administration 110-111100 - E&G Appropriations-Biomedical Science Training								
Faculty Salaries					1.1534	165,522		165,522
Admin & Prof Salaries					1.0000	125,294		125,294
Classified Salaries					4.0000	292,420		292,420
Longevity Costs						6,800		6,800
					6.1534	590,036	Matthews and the second	590,036
367000 - GB-Center Administration 110-111100 - E&G Appropriations-Biomedical Science Training								
Faculty Salaries					0.3220	42,761		42,761
					0.3220	42,761		42,761

Instruction

		FY	20			FY2	21	
		Salaries &	Other			Salaries &	Other	
	FTE	Wages	Expenses	Total	FTE	Wages	Expenses	Total
368000 - HM-Center Administration 110-111100 - E&G Appropriations-Biomedical Science Training								
Faculty Salaries					0.0202	9,742		9,742
			,		0.0202	9,742		9,742
369001 - HN-Lab Burgess 110-111100 - E&G Appropriations-Biomedical Science Training								
Faculty Salaries		***************************************			0.0248	4,396		4,396
			****		0.0248	4,396		4,396
369003 - HN-Lab Infante 110-111100 - E&G Appropriations-Biomedical Science Training		-					***************************************	
Faculty Salaries					0.0136	3,003		3,003
					0.0136	3,003		3,003
369004 - HN-Lab McDonald 110-111100 - E&G Appropriations-Biomedical Science Training								
Faculty Salaries					0.0648	9,062		9,062
					0.0648	9,062		9,062
369006 - HN-Lab Horton 110-111100 - E&G Appropriations-Biomedical Science Training		,	· · · · · · · · · · · · · · · · · · ·		*			
Faculty Salaries					0.0108	4,531		4,531
					0.0108	4,531		4,531
369009 - HN-Lab Cohen 110-111100 - E&G Appropriations-Biomedical Science Training								
Faculty Salaries					0.0372	7,661		7,661
					0.0372	7,661		7,661
370000 - HG-Center Administration 110-111100 - E&G Appropriations-Biomedical Science Training								
Faculty Salaries					0.2951	44,225		44,225
					0.2951	44,225		44,225
371000 - SCC-Center Administration 110-111100 - E&G Appropriations-Biomedical Science Training		4-4-4-34						
Faculty Salaries					0.1142	24,412		24,412
					0.1142	24,412		24,412
410000 - AN-Department Administration 110-111100 - E&G Appropriations-Biomedical Science Training						,		
Faculty Salaries					0.0969	24,427		24,427
·					0.0969	24,427		24,427
411002 - CT-Adult Cardiac Surgery 110-111100 - E&G Appropriations-Biomedical Science Training				**************************************				
Faculty Salaries					0.0055	4,396		4,396
					0.0055	4,396		4,396

Instruction

		FY	20			FY2	21	
		Salaries &	Other			Salaries &	Other	
	FTE	Wages	Expenses	Total	FTE	Wages	Expenses	Total
411003 - CT-Labs Cardiac Shared 110-111100 - E&G Appropriations-Biomedical Science Training								
Faculty Salaries					0.0093	4,396		4,396
					0.0093	4,396		4,396
411005 - CT-Labs Peds CT Shared 110-111100 - E&G Appropriations-Biomedical Science Training		- · · · · · · · · · · · · · · · · · · ·	- · · · · · · · · · · · · · · · · · · ·			-		
Faculty Salaries					0.0468	4,395		4,395
	***************************************				0.0468	4,395		4,395
412000 - DE-Department Administration 110-111100 - E&G Appropriations-Biomedical Science Training								
Faculty Salaries					0.5270	67,531		67,531
					0.5270	67,531		67,531
415000 - IM-Department Administration 110-111100 - E&G Appropriations-Biomedical Science Training								
Faculty Salaries					0.0940	11,469	*	11,469
					0.0940	11,469		11,469
415012 - IM-Allergy & Immunology 110-111100 - E&G Appropriations-Biomedical Science Training								
Faculty Salaries					0.0240	5,789		5,789
•					0.0240	5,789		5,789
415013 - IM-Autophagy Rsch Ctr 110-111100 - E&G Appropriations-Biomedical Science Training							and the state of t	
Faculty Salaries					0.2233	27,913		27,913
					0.2233	27,913		27,913
415014 - IM-Cardiology 110-111100 - E&G Appropriations-Biomedical Science Training				***************************************				
Faculty Salaries					0.3449	57,131		57,131
			-	******************	0.3449	57,131		57,131
415016 - IM-Digest & Liver 110-111100 - E&G Appropriations-Biomedical Science Training								
Faculty Salaries					0.1033	30,868		30,868
					0.1033	30,868		30,868
415017 - IM-Endocrinology 110-111100 - E&G Appropriations-Biomedical Science Training								
Faculty Salaries					0.1532	39,377		39,377
					0.1532	39,377		39,377

Instruction

		FY:	20			FY2	21	
		Salaries &	Other			Salaries &	Other	
	FTE	Wages	Expenses	Total	FŢE	Wages	Expenses	Total
415021 - IM-Hem Onc 110-111100 - E&G Appropriations-Biomedical Science Training								
Faculty Salaries					0.1467	39,355		39,355
					0.1467	39,355		39,355
415027 - IM-Hypothalamic Rsch 110-111100 - E&G Appropriations-Biomedical Science Training	***************************************							
Faculty Salaries					0.4381	61,976		61,976
					0.4381	61,976		61,976
415028 - IM-Infectious Dis 110-111100 - E&G Appropriations-Biomedical Science Training							·	
Faculty Salaries					0.1445	30,188		30,188
					0.1445	30,188		30,188
415030 - IM-Nephrology 110-111100 - E&G Appropriations-Biomedical Science Training						,		
Faculty Salaries	<u></u>				0.2204	45,342		45,342
				· · · · · · · · · · · · · · · · · · ·	0.2204	45,342		45,342
415032 - IM-Pulmonary 110-111100 - E&G Appropriations-Biomedical Science Training				**************************************				
Faculty Salaries					0.0669	19,085		19,085
					0.0669	19,085		19,085
415033 - IM-Rheumatology 110-111100 - E&G Appropriations-Biomedical Science Training							•	
Faculty Salaries					0.1222	17,368		17,368
					0.1222	17,368		17,368
415034 - IM-Touchstone Diab Ctr 110-111100 - E&G Appropriations-Biomedical Science Training					 			
Faculty Salaries					0.2113	36,556		36,556
					0.2113	36,556		36,556
416000 - NS-Department Administration 110-111100 - E&G Appropriations-Biomedical Science Training			\$ 100 mm					
Faculty Salaries					0.0148	8,698		8,698
					0.0148	8,698		8,698

Instruction

		FY	20			FY:	21	
		Salaries &	Other			Salaries &	Other	
	FTE	Wages	Expenses	Total	FTE	Wages	Expenses	Total
417000 - NE-Department Administration 110-111100 - E&G Appropriations-Biomedical Science Training								
Faculty Salaries					0.4500	96,930		96,930
					0.4500	96,930		96,930
418000 - OB-Department Administration 110-111100 - E&G Appropriations-Biomedical Science Training			***************************************	, , , , , , , , , , , , , , , , , , , 				
Faculty Salaries					0.0600	9,781		9,781
					0.0600	9,781		9,781
419000 - OP-Department Administration 110-111100 - E&G Appropriations-Biomedical Science Training								
Faculty Salaries					0.0576	8,347		8,347
					0.0576	8,347		8,347
419011 - OP-Lab Hulleman 110-111100 - E&G Appropriations-Biomedical Science Training				et tradesidade transcription of the				
Faculty Salaries					0.0667	8,346		8,346
·					0.0667	8,346		8,346
419013 - OP-Lab Niederkorn 110-111100 - E&G Appropriations-Biomedical Science Training					And the state of t		*************************************	
Faculty Salaries					0.0163	5,789		5,789
•					0.0163	5,789		5,789
419014 - OP-Lab Petroll 110-111100 - E&G Appropriations-Biomedical Science Training	Witnessesses and the Utility's cost to the earl of secular vicinities						ete til Mariti i det i Signi i melytregernelype at stederale	
Faculty Salaries					0.0198	4,396		4,396
					0.0198	4,396		4,396
419015 - OP-Lab Robertson 110-111100 - E&G Appropriations-Biomedical Science Training	•							
Faculty Salaries					0.0763	11,174		11,174
					0.0763	11,174		11,174
421000 - OT-Department Administration 110-111100 - E&G Appropriations-Biomedical Science Training						-		
Faculty Salaries					0.0243	8,791		8,791
					0.0243	8,791		8,791
422000 - PA-Department Administration 110-111100 - E&G Appropriations-Biomedical Science Training								
Faculty Salaries					0.7700	121,529		121,529
					0.7700	121,529		121,529

Instruction

	FY20 FY21					21		
		Salaries &	Other			Salaries &	Other	
	FTE	Wages	Expenses	Total	FTE	Wages	Expenses	Total
423000 - PD-Department Administration 110-111100 - E&G Appropriations-Biomedical Science Training								
Faculty Salaries					0.6338	138,760		138,760
					0.6338	138,760		138,760
424000 - PM-Department Administration 110-111100 - E&G Appropriations-Biomedical Science Training								
Faculty Salaries					0.0220	4,396		4,396
					0.0220	4,396		4,396
425000 - PS-Department Administration 110-111100 - E&G Appropriations-Biomedical Science Training			200 - 100 -					
Faculty Salaries					0.0199	11,333		11,333
				***************************************	0.0199	11,333	Andrew Commercial Comm	11,333
426000 - PY-Department Administration 110-111100 - E&G Appropriations-Biomedical Science Training								
Faculty Salaries				<u> </u>	0.4420	92,085	<u> </u>	92,085
					0.4420	92,085		92,085
426023 - PY-Psychology 110-111100 - E&G Appropriations-Biomedical Science Training			 		-		· · · · · · · · · · · · · · · · · · ·	
Faculty Salaries					2.5135	422,668		422,668
Admin & Prof Salaries					0.5711	66,801		66,801
Longevity Costs						1,336		1,336
### ### ### ### ### #### #############	<u> </u>				3.0846	490,805	 	490,805
427000 - RO-Department Administration 110-111100 - E&G Appropriations-Biomedical Science Training	in Paris III din mbanaga							
Faculty Salaries					0.8962	121,123		121,123
N.	***************************************	·			0.8962	121,123		121,123
428000 - RA-Department Administration 110-111100 - E&G Appropriations-Biomedical Science Training	· · · · · · · · · · · · · · · · · · ·			,				
Faculty Salaries					0.5616	88,664		88,664
	*		<u></u>		0.5616	88,664		88,664
429000 - SY-Department Administration 110-111100 - E&G Appropriations-Biomedical Science Training								
Faculty Salaries					0.1161	35,197		35,197
		·			0.1161	35,197		35,197
430000 - UY-Department Administration 110-111100 - E&G Appropriations-Biomedical Science Training		,	•					-
Faculty Salaries					0.1314	32,074		32,074
			<u> </u>		0.1314	32,074		32,074
								,

Instruction

		FY2	20			FY21			
	FTE	Salaries & Wages	Other Expenses	Total	FTE	Salaries & Wages	Other Expenses	Total	
SubTot Faculty Salaries	24.1984	4,127,797		4,127,797	27.8598	4,532,427		4,532,427	
SubTot Admin & Prof Salaries	2.7677	312,770		312,770	1,5711	192,095		192,095	
SubTot Classified Salaries	28.1793	1,939,528		1,939,528	20.5868	1,456,296		1,456,296	
SubTot Longevity Costs		19,730		19,730		11,429		11,429	
SubTot Merit Increases		19,730		19,730					
SubTot Vacation Sick Leave Charges			48,069	48,069		-1			
Object Total	<u>55.1454</u>	6,419,555	48,069	6,467,624	50.0177	6,192,247		6,192,247	

Instruction

Instructional Administration - Southwestern School of Health Professions

		F	Y20			FY:	21	Total 287,852 327,946 8,032 623,830			
	FTE	Salaries & Wages	Other Expenses	Total	FTE	Salaries & Wages	Other Expenses	Total			
250000 - Deans Office of SHP Adminstrtn 110-111200 - E&G Appropriations-Allied Health Professions Trai											
Admin & Prof Salaries					1.4914	287,852		287,852			
Classified Salaries					5.4558	327,946		327,946			
Longevity Costs						8,032		8,032			
					6.9472	623,830		623,830			
300000 - Medical School Deans Office 110-111200 - E&G Appropriations-Allied Health Professions Trai											
Faculty Salaries	0.4172	58,000		58,000							
Admin & Prof Salaries	1.3416	264,409		264,409							
Classified Salaries	4.6860	286,136		286,136							
Longevity Costs		6,827		6,827							
Wages Cost	0.4286	15,000		15,000							
Merit Increases		13,883		13,883							
Vacation Sick Leave Charges			6,373	6,373				-			
	6.8734	644,255	6,373	650,628			TEXTERNATIONS OF THE PROPERTY	and a second			

Instruction

Instructional Administration - Southwestern School of Health Professions

		F	Y20			FY.	21	
	FTE	Salaries & Wages	Other Expenses	Total	FTE	Salaries & Wages	Other Expenses	Total
SubTot Faculty Salaries	0.4172	58,000		58,000				
SubTot Admin & Prof Salaries	1.3416	264,409		264,409	1.4914	287,852		287,852
SubTot Classified Salaries	4.6860	286,136		286,136	5.4558	327,946		327,946
SubTot Longevity Costs		6,827		6,827		8,032		8,032
SubTot Wages Cost	0.4286	15,000		15,000				
SubTot Merit Increases		13,883		13,883				
SubTot Vacation Sick Leave Charges			6,373	6,373				
Object Total	6.8734	644,255	6,373	650,628	6.9472	623,830		623,830

		FY2	0			FY	21	
	FTE	Salaries & Wages	Other Expenses	Total	FTE	Salaries & Wages	Other Expenses	Total
100000 - Office of the President 110-111200 - E&G Appropriations-Allied Health Professions Trai								
Classified Salaries	6.9396	360,859		360,859				
Vacation Sick Leave Charges	6.9396	360,859	3,609 3,609	3,609 364,468				
211999 - Provost-NonReporting 110-111200 - E&G Appropriations-Allied Health Professions Trai								
Classified Salaries	<u> </u>				21.3007 21.3007	1,096,984 1,096,984		1,096,984 1,096,984
250000 - Deans Office of SHP Adminstrtn 110-111200 - E&G Appropriations-Allied Health Professions Trai								
Faculty Salaries	1.0000	113,000		113,000				
Classified Salaries	1,0000	46,239		46,239				
Longevity Costs		480		480				
Merit Increases		1,387		1,387				
Vacation Sick Leave Charges	·		1,593	1,593				
	2.0000	161,106	1,593	162,699				
250000 - Deans Office of SHP Adminstrin 112-200150 - Academic-Tuition and Fees	,							
Classified Salaries	1.4706	78,847		78,847				
Longevity Costs		1,740		1,740	•			
Vacation Sick Leave Charges	····		789	789				
	1.4706	80,587	789	81,376		***************************************		
250001 - Clinical Nutrition Admin 110-111200 - E&G Appropriations-Allied Health Professions Trai								
Faculty Salaries	5.4498	375,595		375,595	3.8500	349,401		349,401
Classified Salaries	1.0000	57,965		57,965	1.0000	50,599		50,599
Longevity Costs		1,140		1,140		240		240
Wages Cost	0.2500	11,113		11,113				
Merit Increases		2,069		2,069				
Vacation Sick Leave Charges			4,360	4,360				
	6.6998	447,882	4,360	452,242	4.8500	400,240		400,240

Instruction

		FY2	0			EY:	21	
	FTE	Salaries & Wages	Other Expenses	Total	FTE	Salaries & Wages	Other	Total
250002 - Health Care Sciences Admin	TIL	vvages	Lxpenses	TOTAL	TIL	vvayes	Expenses	Iotal
110-111200 - E&G Appropriations-Allied Health Professions Trai								
Faculty Salaries	6.0003	647,327		647,327				
Admin & Prof Salaries					1.0000	118,700		118,700
Classified Salaries	2.8250	161,707		161,707				
Longevity Costs		4,380		4,380				
Merit Increases		4,851		4,851				
Vacation Sick Leave Charges			8,175	8,175				
	8.8253	818,265	8,175	826,440	1.0000	118,700	***************************************	118,700
250005 - Physical Therapy Admin 110-111200 - E&G Appropriations-Allied Health Professions Trai								
Faculty Salaries	5.1951	543,087		543,087	5.2007	557,118		557,118
Classified Salaries	2.2122	109,103		109,103	0.9398	42,882		42,882
Longevity Costs		1,518		1,518		369		369
Merit Increases		5,486		5,486				
Vacation Sick Leave Charges			6,522	6,522				
	7.4073	659,194	6,522	665,716	6.1405	600,369		600,369
250005 - Physical Therapy Admin 112-200150 - Academic-Tuition and Fees								. ,
Faculty Salaries					1.7402	181,301		181,301
Classified Salaries					1.9363	91,624		91,624
Longevity Costs				***************************************		364	***************************************	364
					3.6765	273,289	***************************************	273,289
250006 - Physician Assist Studies Admn 110-111200 - E&G Appropriations-Allied Health Professions Trai			•					
Faculty Salaries	1.8542	323,946		323,946	1.2945	248,142		248,142
Classified Salaries	2.7237	130,181		130,181	0.8597	51,858		51,858
Longevity Costs		1,937		1,937		612		612
Merit Increases		3,905		3,905				
Vacation Sick Leave Charges			4,581	4,581				
	4.5779	459,969	4,581	464,550	2.1542	300,612		300,612
250006 - Physician Assist Studies Admn 112-200150 - Academic-Tuition and Fees								
Faculty Salaries					2.4273	334,924		334,924
Classified Salaries					2,7733	126,701		126,701
Longevity Costs						1,373		1,373
			***************************************		5.2006	462,998		462,998

		FY2	10			FY2	!1	
	FTE	Salaries & Wages	Other Expenses	Total	FTE	Salaries & Wages	Other Expenses	Total
250007 - Prosth & Orthotics Admin 110-111200 - E&G Appropriations-Allied Health Professions Trai								
Faculty Salaries	2,9820	288,403		288,403	2.9374	300,000		300,000
Classified Salaries	2.5947	104,596		104,596				
Longevity Costs		1,850		1,850				
Merit Increases		3,137		3,137				
Vacation Sick Leave Charges	<u></u>		3,937	3,937				
	5.5767	397,986	3,937	401,923	2.9374	300,000		300,000
250008 - Rehabilitation Admin 110-111200 - E&G Appropriations-Allied Health Professions Trai								
Faculty Salaries	4.6411	321,652		321,652				
Classified Salaries	1.7990	85,045		85,045				
Longevity Costs		1,662		1,662				
Merit Increases		2,552		2,552				
Vacation Sick Leave Charges	-		4,120	4,120			***************************************	
OFFICE OF THE STATE OF THE STAT	6.4401	410,911	4,120	415,031				
250009 - Radiation Therapy Admin 110-111200 - E&G Appropriations-Allied Health Professions Trai								
Faculty Salaries	0.5383	70,650		70,650	0.5000	52,500		52,500
Vacation Sick Leave Charges			708	708			***************************************	
250011 - Applied Clinical Research Admn 110-111200 - E&G Appropriations-Allied Health Professions Trai	0.5383	70,650	708	71,358	0.5000	52,500		52,500
Faculty Salaries					4.7900	475,767		475,767
Classified Salaries					5,1583	289,290		289,290
Longevity Costs	<u></u>					6,916		6,916
300000 - Medical School Deans Office 110-111200 - E&G Appropriations-Allied Health Professions Trai			tree makes in the state of the construct than		9.9483	771,973		771,973
Faculty Salaries	1.0301	150,562		150,562				
Vacation Sick Leave Charges			1,506	1,506				
	1.0301	150,562	1,506	152,068				
353000 - CB-Department Administration 110-111200 - E&G Appropriations-Allied Health Professions Trai				Design design d				
Faculty Salaries	***************************************	to the second se			0.4013	73,000		73,000
					0.4013	73,000		73,000

Instruction

		FY:	20			FY2	21	
	FTE	Salaries & Wages	Other Expenses	Total	FTE	Salaries & Wages	Other Expenses	Total
359000 - NR-Department Administration 110-111200 - E&G Appropriations-Allied Health Professions Trai		:						
Faculty Salaries			***************************************		0.0816 0.0816	8,000		8,000
361000 - PI-Department Administration 110-111200 - E&G Appropriations-Allied Health Professions Trai			Martin and the martine spine		0.0016	8,000		8,000
Faculty Salaries			****		0.1657	24,000	-	24,000
					0.1657	24,000		24,000
415019 - IM-Gen Int Med 110-111200 - E&G Appropriations-Allied Health Professions Trai								
Faculty Salaries				Accordance and the control of the co	0.1015	22,000		22,000
			**************************************	· <u></u>	0.1015	22,000	***************************************	22,000
417000 - NE-Department Administration 110-111200 - E&G Appropriations-Allied Health Professions Trai								
Faculty Salaries					0.0371	9,000	····	9,000
	Martin Profession Land Landson				0.0371	9,000		9,000
418000 - OB-Department Administration 110-111200 - E&G Appropriations-Allied Health Professions Trai								
Faculty Salaries					0.0207	6,000		6,000
					0.0207	6,000		6,000
422000 - PA-Department Administration 110-111200 - E&G Appropriations-Allied Health Professions Trai								
Faculty Salaries					0.0794	17,988		17,988
Classified Salaries					0.0002	12		12
					0.0796	18,000		18,000

Instruction

	FY20					FY2	FY21			
	FTE	Salaries & Wages	Other Expenses	Total	FTE	Salaries & Wages	Other Expenses	Total		
SubTot Faculty Salaries	28,6909	2,834,222		2,834,222	23,6274	2,659,141		2,659,141		
SubTot Admin & Prof Salaries					1.0000	118,700		118,700		
SubTot Classified Salaries	22,5648	1,134,542		1,134,542	33.9683	1,749,950		1,749,950		
SubTot Longevity Costs		14,707		14,707		9,874		9,874		
SubTot Wages Cost	0,2500	11,113		11,113						
SubTot Merit Increases		23,387		23,387						
SubTot Vacation Sick Leave Charges			39,900	39,900						
Object Total	51.5057	4,017,971	39,900	4,057,871	58.5957	4,537,665		4,537,665		

Instruction Library

		FY20				FY:	FY21			
	FTE	Salaries & Wages	Other Expenses	Total	FTE	Salaries & Wages	Other Expenses	Total		
209000 - Library 110-110000 - E&G Appropriations-Medical Education										
Faculty Salaries	7.7917	573,500		573,500	7.7755	552,200		552,200		
Admin & Prof Salaries	1.9949	255,001		255,001	1.2569	167,702		167,702		
Classified Salaries	8.0000	372,515		372,515	8.0000	432,428		432,428		
Longevity Costs		21,503		21,503		18,685		18,685		
Merit Increases		18,537		18,537						
Vacation Sick Leave Charges	17.7866	1,241,056	12,200 12,200	12,200 1,253,256	17.0324	1,171,015	1	1,171,015		

Instruction Library

		FY20				FY21				
		Salaries &	Other			Salaries &				
	FTE	Wages	Expenses	Total	FTE	Wages	Total			
SubTot Faculty Salaries	7.7917	573,500		573,500	7.7755	552,200	552,200			
SubTot Admin & Prof Salaries	1.9949	255,001		255,001	1.2569	167,702	167,702			
SubTot Classified Salaries	8.0000	372,515		372,515	8.0000	432,428	432,428			
SubTot Longevity Costs		21,503		21,503		18,685	18,685			
SubTot Merit Increases		18,537		18,537						
SubTot Vacation Sick Leave Charges			12,200	12,200						
Object Total	17.7866	1,241,056	12,200	1,253,256	17.0324	1,171,015	1,171,015			

Instruction

Special Items - Instructional Support - Primary Care Residency Training Progr

		F	Y20		FY21			
	FTE	Salaries & Wages	Other Expenses	Total	FTE	Salaries & Wages	Other Expenses	Total
100999 - Ofc of Pres -NonReporting 110-112200 - E&G Appropriations-Primary Care Residency Trainin								
Classified Salaries	23.0000	1,171,974		1,171,974				
Vacation Sick Leave Charges	23.0000	1,171,974	11,720 11,720	11,720 1,183,694				
300000 - Medical School Deans Office 110-112200 - E&G Appropriations-Primary Care Residency Trainin						3.9		
Classified Salaries					23.0000 23.0000	1,183,694 1,183,694		1,183,694 1,183,694

Instruction

Special Items - Instructional Support - Primary Care Residency Training Progr

		FY20				FY21				
	FTE	Salaries & Wages	Other Expenses	Total	FTE	Salaries & Wages	Other Expenses	Total		
SubTot Classified Salaries	23.0000	1,171,974		1,171,974	23.0000	1,183,694		1,183,694		
SubTot Vacation Sick Leave Charges			11,720	11,720						
Object Total	23.0000	1,171,974	11,720	1,183,694	23.0000	1,183,694		1,183,694		

Instruction

		FY	20			FY2	21	
		Salaries &	Other			Salaries &	Other	
	FTE	Wages	Expenses	Total	<u>FTE</u>	Wages	Expenses	Total
Instruction Summary				•				
SubTot Faculty Salaries	174.3950	32,546,544		32,546,544	160.5614	29,612,875		29,612,875
SubTot Admin & Prof Salaries	25.9343	3,651,592		3,651,592	28.7260	4,446,500		4,446,500
SubTot Classified Salaries	283.6303	16,426,003		16,426,003	425.9380	23,631,112		23,631,112
SubTot Longevity Costs		327,708		327,708		314,195		314,195
SubTot Wages Cost	4.1228	123,732		123,732	0.1531	7,657		7,657
SubTot Merit Increases		2,844,822		2,844,822				
SubTot Vacation Sick Leave Charges			2,500,353	2,500,353				
SubTot Maintenance & Operations							2,570,404	2,570,404
Goal Total	488.0824	55,920,401	2,500,353	58,420,754	615.3785	58,012,339	2,570,404	60,582,743

100999 - Ofc of Pres -NonReporting 110-111800 - E&G Appropriations-Research Enhancement Faculty Salaries 7.6433 1,002,260 1,002,260 Vacation Sick Leave Charges 10,024 10,024 10,024 1,012,284 1,012,284	Total
110-111800 - E&G Appropriations-Research Enhancement Faculty Salaries 7.6433 1,002,260 1,002,260 Vacation Sick Leave Charges 10,024 10,024 10,024 1,012,284 1,012,284	
Vacation Sick Leave Charges 10,024 10,024 7.6433 1,002,260 10,024 1,012,284 1,012,284	
7.6433 1,002,260 10,024 1,012,284	
204000 - Animal Resources Center 110-111800 - E&G Appropriations-Research Enhancement	
Classified Salaries 2.5480 168,855 168,855	
Longevity Costs 2,512 2,512	,
Merit Increases 5,066 5,066	
Vacation Sick Leave Charges 1,741 1,741	
<u>2.5480</u>	
211999 - Provost-NonReporting 110-111800 - E&G Appropriations-Research Enhancement	
Oldonico Carriero	663,510
222000 - OCR-Clinical Research Admin 110-111800 - E&G Appropriations-Research Enhancement	663,510
TOTAL CONTROL	142,124
	142,124
250000 - Deans Office of SHP Adminstrtn 110-111800 - E&G Appropriations-Research Enhancement	
Faculty Salaries 0.7716 58,788 58,788	
Vacation Sick Leave Charges 588 588	
0.7716 58,788 59,376	
350000 - BY-Department Administration 110-111800 - E&G Appropriations-Research Enhancement	
Faculty Salaries 1.7154 321,425 321,425 1.9833 471,508 47	471,508
Classified Salaries 1.8335 141,179 141,179	
Longevity Costs 3,529 3,529	
Merit Increases 4,235 4,235	
Vacation Sick Leave Charges 4,669 4,669	
<u>3.5489</u> <u>470,368</u> <u>4,669</u> <u>475,037</u> <u>1.9833</u> <u>471,508</u> <u>47</u>	471,508

Research

	FY20				FY21			
	FTE	Salaries & Wages	Other Expenses	Total	FTE	Salaries & Wages	Other Expenses	Total
352000 - BP-Department Administration 110-111800 - E&G Appropriations-Research Enhancement	FIE	vvayes	Expenses	Total	FIC	vvayes	Expenses	Total
Faculty Salaries	1.1528	117,993		117,993	1.6911	219,874		219,874
Classified Salaries	5,1853	247,092		247,092	2.9662	137,217		137,217
Longevity Costs		2,660		2,660		1,727		1,727
Wages Cost					0.5000	14,196		14,196
Vacation Sick Leave Charges			3,543	3,543				
	6.3381	367,745	3,543	371,288	5.1573	373,014		373,014
357000 - ML-Department Administration 110-111800 - E&G Appropriations-Research Enhancement								
Faculty Salaries	0.0670	34,800		34,800	0.1425	41,818		41,818
Admin & Prof Salaries	0.0926	10,291		10,291	0.1573	17,999		17,999
Classified Salaries	2.1028	126,900		126,900	1.8750	123,009		123,009
Longevity Costs		5,260		5,260		6,204		6,204
Merit Increases		3,816		3,816				
Vacation Sick Leave Charges			1,759	1,759		****		
	2.2624	181,067	1,759	182,826	2.1748	189,030		189,030
360000 - RX-Department Administration 110-111800 - E&G Appropriations-Research Enhancement								
Faculty Salaries	0.4931	72,390		72,390	0.6178	100,037		100,037
Admin & Prof Salaries	0.1414	14,317		14,317				
Classified Salaries	1.5976	99,390		99,390	0.7624	61,145		61,145
Longevity Costs		2,754		2,754		549		549.
Merit Increases		2,986		2,986				
Vacation Sick Leave Charges	**********		1,891	1,891		,,,,,,,,,,,,,,,,,,,,,,,,,,,,,,,,,,,,,		
	2,2321	191,837	1,891	193,728	1,3802	161,731	***************************************	161,731
366000 - GE-Center Administration 110-111800 - E&G Appropriations-Research Enhancement								
Faculty Salaries					2.2268	219,728		219,728
Classified Salaries					2.0000	178,735		178,735
Longevity Costs						7,680		7,680
Wages Cost		***		***************************************	1.0000	27,538		27,538
					5.2268	433,681		433,681

Research

		F ^N	Y20		FY21				
	FTE	Salaries & Wages	Other Expenses	Total	FTE	Salaries & Wages	Other Expenses	Total	
366001 - GE-Lab Beutler 110-111800 - E&G Appropriations-Research Enhancement		Viagos	EXPONDED	·			EXPONDED	1001	
Admin & Prof Salaries	0.1368	16,478		16,478					
Classified Salaries	2.3054	149,852		149,852					
Longevity Costs		2,615		2,615					
Merit Increases		3,963		3,963					
Vacation Sick Leave Charges			1,695	1,695		Santification of the state of t			
	2.4422	172,908	1,695	174,603					
371000 - SCC-Center Administration 110-111800 - E&G Appropriations-Research Enhancement	•								
Faculty Salaries					0.1314	36,005		36,005	
Classified Salaries	2.1176	196,598		196,598	2.0629	213,995		213,995	
Longevity Costs		1,846		1,846		1,769		1,769	
Vacation Sick Leave Charges		V	1,966	1,966					
	2.1176	198,444	1,966	200,410	2,1943	251,769		251,769	
415000 - IM-Department Administration 110-111800 - E&G Appropriations-Research Enhancement									
Faculty Salaries	7.7957	1,445,912		1,445,912	0.6541	82,040		82,040	
Classified Salaries	10.2106	688,961		688,961	17.3221	1,268,789		1,268,789	
Longevity Costs		11,630		11,630		21,388		21,388	
Merit Increases		20,669		20,669					
Vacation Sick Leave Charges			21,556	21,556			<u> </u>		
Assembly and the second	18.0063	2,167,172	21,556	2,188,728	17.9762	1,372,217		1,372,217	
415012 - IM-Allergy & Immunology 110-111800 - E&G Appropriations-Research Enhancement	*								
Faculty Salaries	***************************************	-			0.1184	27,130		27,130	
415018 - IM-Epidemiology 110-111800 - E&G.Appropriations-Research Enhancement	per managemente, que de presentant les políticos.		gurana and an and an	december of the state of the st	0.1184	27,130		27,130	
Faculty Salaries					1.1000	163,135		163,135	
Classified Salaries					1.4500	111,423		111,423	
Longevity Costs		,	*****			1,386		1,386	
					2.5500	275,944		275,944	
415019 - IM-Gen Int Med 110-111800 - E&G Appropriations-Research Enhancement									
Faculty Salaries	,_,-				0.2918	71,047		71,047	
					0.2918	71,047		71,047	

Research

		F	Y20		FY21				
	FTE	Salaries & Wages	Other Expenses	Total	FTE	Salaries & Wages	Other Expenses	Total	
415020 - IM-Geriatrics 110-111800 - E&G Appropriations-Research Enhancement		vvages	Lxpenses	Total		vvages	Lxpenses	1 Otal	
Faculty Salaries					0.3000	53,850	***************************************	53,850	
415021 - IM-Hem Onc 110-111800 - E&G Appropriations-Research Enhancement		***************************************			0.3000	53,850	-	53,850	
Faculty Salaries		*****			0.5000	100,000		100,000	
415028 - IM-Infectious Dis 110-111800 - E&G Appropriations-Research Enhancement					0.5000	100,000		100,000	
Faculty Salaries					1.1976	250,057		250,057	
Classified Salaries					2.6975	136,007		136,007	
Longevity Costs		***************************************	***************************************			1,128		1,128	
415030 - IM-Nephrology 110-111800 - E&G Appropriations-Research Enhancement	declaration recognition and assessment				3.8951	387,192		387,192	
Classified Salaries	2.4631	160,104		160,104	2.0099	74,720		74,720	
Longevity Costs						1,243		1,243	
Merit Increases		4,803		4,803					
Vacation Sick Leave Charges	2.4631	164,907	1,650 1,650	1,650 166,557	2.0099	75,963		75,963	
415033 - IM-Rheumatology 110-111800 - E&G Appropriations-Research Enhancement							Samuel Salation of the Salatio		
Faculty Salaries	***************************************	***************************************	Name and the second sec		<u>0.5090</u> 0.5090	112,867 112,867		112,867 112,867	
426000 - PY-Department Administration 110-111800 - E&G Appropriations-Research Enhancement					0.0000	112,007		112,007	
Faculty Salaries	2.1841	259,824		259,824	2.0111	262,423		262,423	
Vacation Sick Leave Charges	***************************************		2,599	2,599				***************************************	
430000 - UY-Department Administration	2.1841	259,824	2,599	262,423	2.0111	262,423		262,423	
110-111800 - E&G Appropriations-Research Enhancement		## A							
Faculty Salaries	0.7278	50,000		50,000	0.9849	213,669		213,669	
Vacation Sick Leave Charges	0.7278	50,000	500 500	500 50,500	0.9849	213,669		213,669	
	0.1210	50,000	300	50,500	U.3048	213,008		∠13,009	

Research

		F	Y20		FY21			
	FTE	Salaries & Wages	Other Expenses	Total	FTE	Salaries & Wages	Other Expenses	Total
433001 - Core-Clinical Research Unit 110-111800 - E&G Appropriations-Research Enhancement								
Admin & Prof Salaries	1.5267	200,000		200,000				
Classified Salaries	1.2000	65,000		65,000				
Longevity Costs		4,500		4,500				
Vacation Sick Leave Charges	2.7267	269,500	2,660 2,660	2,660 272,160				****

	FY20				FY21			
	FTE	Salaries & Wages	Other Expenses	Total	FTE	Salaries & Wages	Other Expenses	Total
SubTot Faculty Salaries	22,5508	3,363,392		3,363,392	14.4598	2,425,188		2,425,188
SubTot Admin & Prof Salaries	1.8975	241,086		241,086	0.5764	160,123		160,123
SubTot Classified Salaries	31.5639	2,043,931		2,043,931	45.2098	2,968,550		2,968,550
SubTot Longevity Costs		37,306		37,306		43,074		43,074
SubTot Wages Cost					1.5000	41,734		41,734
SubTot Merit Increases		45,538		45 <u>,</u> 538				
SubTot Vacation Sick Leave Charges			56,841	56,841				
Object Total	56.0122	5,731,253	56,841	5,788,094	61.7460	5,638,669		5,638,669

		F	Y20		FY21			
	FTE	Salaries & Wages	Other Expenses	Total	FTE	Salaries & Wages	Other Expenses	Total
208000 - Institut AnimalCare&UseCmittee 110-113100 - E&G Appropriations-Performance Based Research Ops								
Classified Salaries					4.9293	320,929		320,929
Longevity Costs						3,896		3,896
					4.9293	324,825		324,825
211999 - Provost-NonReporting 110-113100 - E&G Appropriations-Performance Based Research Ops								
Faculty Salaries					7.4500	1,272,265		1,272,265
Classified Salaries					53.8764	3,518,126		3,518,126
					61.3264	4,790,391		4,790,391
311000 - GN-Green Ctr Reprod Admin Bio 110-113100 - E&G Appropriations-Performance Based Research Ops								
Faculty Salaries					0.9793	135,550		135,550
					0.9793	135,550		135,550
311001 - GN-Lab Banaszynski 110-113100 - E&G Appropriations-Performance Based Research Ops								
Faculty Salaries					0.7648	96,900		96,900
					0.7648	96,900		96,900
311005 - GN-Lab Nam 110-113100 - E&G Appropriations-Performance Based Research Ops								
Faculty Salaries					0.1264	17,043		17,043
		***************************************			0.1264	17,043		17,043
311006 - GN-Lab Sabari 110-113100 - E&G Appropriations-Performance Based Research Ops								
Faculty Salaries					1.0000	118,500		118,500
		:======================================			1.0000	118,500		118,500
350000 - BY-Department Administration 110-113100 - E&G Appropriations-Performance Based Research Ops								
Faculty Salaries			•		3,3538	579,293		579,293
Classified Salaries					3.7305	192,701		192,701
Longevity Costs						2,841		2,841
					7.0843	774,835		774,835
350001 - BY-Core ADME & Pharmacokinetic 110-113100 - E&G Appropriations-Performance Based Research Ops								
Faculty Salaries					0.4409	70,147		70,147
Classified Salaries					2.5238	134,444		134,444
Longevity Costs	***************************************				<u> </u>	2,435		2,435
					2.9647	207,026		207,026

Research

		F	Y20		FY21					
		Salaries &	Other	T-1-1		Salaries &	Other	-		
350002 - BY-Core Chemistry	FTE	Wages	Expenses	Total	FTE	Wages	Expenses	Total		
110-113100 - E&G Appropriations-Performance Based Research Ops										
Faculty Salaries					0.2475	50,000		50,000		
·					0.2475	50,000		50,000		
350003 - BY-Core HTS 110-113100 - E&G Appropriations-Performance Based Research Ops	24,00,000					-				
Faculty Salaries					0.4477	83,453		83,453		
Classified Salaries					3.2289	205,271		205,271		
Longevity Costs						4,568		4,568		
					3.6766	293,292		293,292		
350004 - BY-Core Protenomics 110-113100 - E&G Appropriations-Performance Based Research Ops										
Faculty Salaries					2.0000	194,500		194,500		
Classified Salaries					0.6174	47,650		47,650		
Longevity Costs						1,210		1,210		
		***************************************			2.6174	243,360		243,360		
350005 - BY-Core Transgenic 110-113100 - E&G Appropriations-Performance Based Research Ops										
Classified Salaries					3,5929	214,300		214,300		
Longevity Costs				****		7,920		7,920		
					3.5929	222,220		222,220		
350022 - BY-Lab Tambar 110-113100 - E&G Appropriations-Performance Based Research Ops										
Faculty Salaries					0.4457	81,988		81,988		
					0.4457	81,988		81,988		
350026 - BY-Lab Yu 110-113100 - E&G Appropriations-Performance Based Research Ops										
Faculty Salaries	,				1.0000	154,500		154,500		
					1.0000	154,500		154,500		
350027 - BY-Lab Smith 110-113100 - E&G Appropriations-Performance Based Research Ops										
Faculty Salaries	 				0,5990	74,876		74,876		
oronoo matalata aa			***************************************		0.5990	74,876		74,876		
350028 - BY-Lab Liszczak 110-113100 - E&G Appropriations-Performance Based Research Ops										
Faculty Salaries			•		1.0000	125,000		125,000		
					1.0000	125,000		125,000		
350029 - BY-Lab Qin 110-113100 - E&G Appropriations-Performance Based Research Ops										
Faculty Salaries				<u> </u>	0.5990	74,876		74,876		
					0.5990	74,876		74,876		

Research

Salaries Salaries Salaries Salaries Separass Tital File Salaries Salar				Y20					
Salanies		FTE			Total	FTE			Total
Admin & Prof Salaries 0,3000 42,066 42,056 Classified Salaries 9,464 707,454 707,454 Longerity Costs 11,7540 1,043,100 1,043,109 35005 - BF-Lab Kim 11,7540 1,043,100 1,043,109 351011 - BE-Lab Kim 0,6658 99,875 98,875 351011 - BE-Lab Zhou 0,6658 99,875 98,875 351011 - BE-Lab Zhou 0,6420 89,975 98,875 352000 - BP-Dapartment Administration 0,6420 89,975 88,875 352000 - BP-Dapartment Administration 100-13100 - E&G Appropriations-Performance Based Research Ops 1,9163 276,344 278,344 Admin & Prof Salaries 1,9163 278,344 278,344 Admin & Prof Salaries 1,9163 278,344 278,344 Longevity Costs 8,955 8,550 8,550 25002 - BP-Core Tomplick 2,268 7,85,200 8,550 101-13100 - E&G Appropriations-Performance Based Research Ops 2,588 2,589 5,588 250003 - BP-Lab Bis 1,100 - E&G Approp									
Classified Salaries 9,4540 707,454 707,454 1,000 1	Faculty Salaries					2,0000	290,100		290,100
Congestity Costs 3,589 3,589 1,043,199 1,043	Admin & Prof Salaries					0.3000	42,056		42,056
11.7540 1,043.199 1,043.	Classified Salaries					9,4540	707,454		707,454
Satistics Sea Appropriations-Performance Based Research Ops Sea Case	Longevity Costs						3,589		3,589
15011 BF-Lab Zhou						11.7540	1,043,199		1,043,199
Sample S	Faculty Salaries					0.6658	99,875		99,875
110-113100 - E&G Appropriations-Performance Based Research Ops 289,875 89,875	·					0.6658	99,875		99,875
			1						
S2000 - BP-Department Administration 19183 276,344 278,344	Faculty Salaries								
Admin & Prof Salaries 1.000 105,000 105,000 Classified Salaries 6.3655 366,746 366,746 Longevity Costs 8.459 8,459 758,549 352002 - BP-Core Tomchick 9.2838 758,549 758,549 110-113100 - E&G Appropriations-Performance Based Research Ops 2.3049 259,427 259,427 Faculty Salaries 2.8098 147,888 147,888 Longevity Costs 5.698 5,698 5,698 52003 - BP-Lab Bai 5.1147 413,013 413,013 110-113100 - E&G Appropriations-Performance Based Research Ops 78,200 78,200 Faculty Salaries 0.6256 76,200 78,200 352004 - BP-Lab Erzberger 110-113100 - E&G Appropriations-Performance Based Research Ops 77,500 77,500 Faculty Salaries 0.6200 77,500 77,500 352005 - BP-Lab Frederick 0.6200 77,500 77,500 410-113100 - E&G Appropriations-Performance Based Research Ops 77,500 77,500 75200 - BP-Lab Frederick 0.6200 77,500						0.6420	89,875		89,875
Classified Salaries 6.3655 366,746 369,746 Longevity Costs 8,459 8,459 South Salaries 9.2838 758,549 758,549 South Salaries 758,549 758,549 South Salaries 2.3049 259,427 259,427 Classified Salaries 2.8098 147,888 147,888 Longevity Costs 5,698 5,698 Longevity Costs 5,1147 413,013 413,013 South Salaries 5,1147 413,013 413,013 South Salaries 0.6256 78,200 78,200 South Salaries 0.6256 78,200 77,500 South Salaries 0.6256	Faculty Salaries					1.9183	278,344		278,344
B.459 B.45	Admin & Prof Salaries					1.0000	105,000		105,000
10-113100 - E&G Appropriations-Performance Based Research Ops 259,427	Classified Salaries					6.3655	366,746		366,746
SECOUT - MP-Core Tomchick 110-113100 - E&G Appropriations-Performance Based Research Ops 259,427 2	Longevity Costs						8,459		8,459
110-113100 - E&G Appropriations-Performance Based Research Ops Faculty Salaries 2.3049 259,427 259,427 Classified Salaries 2.8098 147,888 147,888 Longevity Costs 5,698 5,698 5,698 52003 - BP-Lab Bai 5.1147 413,013 413,013 110-113100 - E&G Appropriations-Performance Based Research Ops 0.6256 78,200 78,200 Faculty Salaries 0.6256 78,200 78,200 10-113100 - E&G Appropriations-Performance Based Research Ops 0.6200 77,500 77,500 Faculty Salaries 0.6200 77,500 77,500 77,500 352005 - BP-Lab Frederick 10-113100 - E&G Appropriations-Performance Based Research Ops 5.0598 75,000 75,000 76,000 Faculty Salaries 0.5981 75,000 75,000 75,000 76,000 <td< td=""><td></td><td></td><td></td><td></td><td></td><td>9.2838</td><td>758,549</td><td></td><td>758,549</td></td<>						9.2838	758,549		758,549
Classified Salaries 2.8098 147,888 147,888 Longevity Costs 5,698 5,698 5,2003 - BP-Lab Bai 5,1147 413,013 413,013 352003 - BP-Lab Bai 0,6256 78,200 78,200 110-113100 - E&G Appropriations-Performance Based Research Ops 78,200 78,200 Faculty Salaries 0,6256 78,200 78,200 Faculty Salaries 0,6200 77,500 77,500 352005 - BP-Lab Frederick 110-113100 - E&G Appropriations-Performance Based Research Ops 77,500 77,500 Faculty Salaries 0,5981 75,000 75,000									
Longevity Costs	Faculty Salaries					2.3049	259,427		259,427
S.1147 413,013 413,013 352003 - BP-Lab Bai 110-113100 - E&G Appropriations-Performance Based Research Ops Security Salaries S.1147 413,013 413,013 413,013 110-113100 - E&G Appropriations-Performance Based Research Ops Security Salaries S.1147 413,013 413,0	Classified Salaries					2.8098	147,888		147,888
352003 - BP-Lab Bai 110-113100 - E&G Appropriations-Performance Based Research Ops 78,200 78,2	Longevity Costs		·			<u> </u>			
10-113100 - E&G Appropriations-Performance Based Research Ops		·		z bath. ir estu est, esti e		5.1147	413,013		413,013
352004 - BP-Lab Erzberger 110-113100 - E&G Appropriations-Performance Based Research Ops Faculty Salaries 0.6200 77,500 77,500 352005 - BP-Lab Frederick 110-113100 - E&G Appropriations-Performance Based Research Ops Faculty Salaries 0.5981 75,000 75,000	Faculty Salaries					0.6256	78,200		78,200
110-113100 - E&G Appropriations-Performance Based Research Ops Faculty Salaries 0.6200 77,500 77,500 352005 - BP-Lab Frederick 110-113100 - E&G Appropriations-Performance Based Research Ops Faculty Salaries 0.5981 75,000 75,000						0.6256	78,200		78,200
352005 - BP-Lab Frederick 110-113100 - E&G Appropriations-Performance Based Research Ops Faculty Salaries	352004 - BP-Lab Erzberger 110-113100 - E&G Appropriations-Performance Based Research Ops								
352005 - BP-Lab Frederick 110-113100 - E&G Appropriations-Performance Based Research Ops Faculty Salaries 0.5981 75,000 75,000	Faculty Salaries	***************************************						<u> </u>	
Faculty Salaries 0.5981 75,000 75,000						0.6200	77,500		77,500
A TOTAL CONTRACTOR OF THE PROPERTY OF THE PROP						0.5981	75,000		75,000
						0.5981	75,000		75,000

Research

		F	Y20		FY21				
		Salaries &	Other	-	prin 1440 prin	Salaries &	Other		
352008 - BP-Lab Jagaman	FTE	Wages	Expenses	Total	FTE	Wages	Expenses	Total	
110-113100 - E&G Appropriations-Performance Based Research Ops									
Faculty Salaries					0.6424	80,300	***************************************	80,300	
				***************************************	0.6424	80,300		80,300	
352013 - BP-Lab Rosenbaum 110-113100 - E&G Appropriations-Performance Based Research Ops									
Faculty Salaries			Name of the last o		0.4751	76,014	-	76,014	
					0.4751	76,014		76,014	
352014 - BP-Lab W Wang 110-113100 - E&G Appropriations-Performance Based Research Ops									
Faculty Salaries					0.5990	74,875		74,875	
					0,5990	74,875		74,875	
353000 - CB-Department Administration 110-113100 - E&G Appropriations-Performance Based Research Ops									
Faculty Salaries					3.7680	505,316		505,316	
Classified Salaries					0.5000	80,497		80,497	
Longevity Costs						460		460	
					4.2680	586,273		586,273	
353001 - CB-Core EMCF 110-113100 - E&G Appropriations-Performance Based Research Ops	~								
Classified Salaries					0.5280	33,250		33,250	
Longevity Costs						380		380	
					0.5280	33,630		33,630	
353002 - CB-Core LCIF 110-113100 - E&G Appropriations-Performance Based Research Ops	•								
Faculty Salaries					0.4524	82,286		82,286	
Classified Salaries					2.0098	121,860		121,860	
Longevity Costs						3,741		3,741	
					2,4622	207,887		207,887	
353004 - CB-Lab Anatomy 110-113100 - E&G Appropriations-Performance Based Research Ops									
Faculty Salaries					2.9373	347,641		347,641	
Classified Salaries					0.9385	61,089		61,089	
Longevity Costs .						2,215		2,215	
	***************************************				3.8758	410,945		410,945	
353005 - CB-Lab Conacci-Sorrell 110-113100 - E&G Appropriations-Performance Based Research Ops									
Faculty Salaries	Lance	***************************************			0.6364	79,550		79,550	
					0.6364	79,550		79,550	

Research

Salors & Order PTE Wages Total PTE P				FY20		FY21				
SS000-CB-Lab Friedman 10-13100-E80 Appropriations-Performance Based Research Ope 17.175		ETE			Total	r.A.c.			Total	
1,000 1,00		FIE.	vvages	Expenses	Total	FIE	vvages	Expenses	Total	
Sabatin Colla Horne Collab Horne Collab Col	Faculty Salaries					0.6062	77,175		77,175	
10-113100 - E&G Appropriations-Performance Based Research Ops						0.6062	77,175		77,175	
1.000 1.00										
Sabata Sabara	Faculty Salaries	·	de la companya de la							
10.013100 - E&G Appropriations-Performance Based Research Ops 127,300 127,4875 127,300						0.5665	75,000	 :	75,000	
1,000 127,30	353015 - CB-Lab Mukhopadhyay 110-113100 - E&G Appropriations-Performance Based Research Ops		·							
Sabago - CR-Lab Moodhaff 110-113100 - E&G Appropriations-Performance Based Research Ops 74,875	Faculty Salaries			in the second se		1.0000				
110-113100 - E&G Appropriations-Performance Based Research Ops 74,875						1.0000	127,300		127,300	
10-13100 - E&G Appropriations-Performance Based Research Ops 10-13100 - 10-13100										
355000 - IC-Department Administration 110-113100 - E&G Appropriations-Performance Based Research Ops 0.4972 53,371 53,371 Faculty Salaries 0.3333 35,000 35,000 Classified Salaries 5.8436 352,873 352,873 Longevity Costs 6.6741 7,114 7,114 355001 - IC-Core Flow Cytometry 448,355 448,355 110-113100 - E&G Appropriations-Performance Based Research Ops 0,7253 108,937 108,937 Classified Salaries 0,7253 108,937 108,937 Classified Salaries 4,3733 218,867 218,867 Longevity Costs 5,0986 333,048 333,048 355007 - IC-Core Microbiome 1,000 94,000 94,000 110-113100 - E&G Appropriations-Performance Based Research Ops 1,000 94,000 94,000 355007 - IC-Lab Hancks 1,000 94,000 94,000 110-113100 - E&G Appropriations-Performance Based Research Ops 1,000 94,000 94,000 Faculty Salaries 1,000 94,000 94,000 94	Faculty Salaries					0.5990			74,875	
110-113100 - E&G Appropriations-Performance Based Research Ops 53,371 53,371 53,371 53,371 53,371 53,371 53,370 53,070						0.5990	74,875		74,875	
Admin & Prof Salaries 0.333 35,000 35,000 Classified Salaries 5.8436 352,873 352,873 Longevity Costs 7,114 7,114 7,114 355001 - IC-Core Flow Cytometry 448,358 448,358 110-113100 - E&G Appropriations-Performance Based Research Ops 0,7253 108,937 108,937 Classified Salaries 4,3733 218,867 218,867 Longevity Costs 5,244 5,244 5,244 Longevity Costs 5,0966 333,048 333,048 355003 - IC-Core Microbiome 1,0000 94,000 94,000 110-113100 - E&G Appropriations-Performance Based Research Ops 1,0000 94,000 94,000 355007 - IC-Lab Hancks 1,0000 94,000 94,000 110-113100 - E&G Appropriations-Performance Based Research Ops 1 17,299 127,299 Faculty Salaries 1,000 9,000 9,000 9,000 Admin & Prof Salaries 1,000 12,729 127,299 Admin & Prof Salaries 0,0409 4,300 4,300 <td></td> <td></td> <td></td> <td></td> <td></td> <td></td> <td></td> <td></td> <td></td>										
Classified Salaries 5.8436 352,873 352,873 Longevity Costs 7,114 7,114 355001 - IC-Core Flow Cytometry 448,358 448,358 110-113100 - E&G Appropriations-Performance Based Research Ops 8 10,997 108,997 Faculty Salaries 0,7253 108,997 218,867 218,867 Longevity Costs 5,244 5,244 5,244 10,000 10,000 94,000 96,000 </td <td>Faculty Salaries</td> <td></td> <td></td> <td></td> <td></td> <td>0.4972</td> <td>53,371</td> <td></td> <td>53,371</td>	Faculty Salaries					0.4972	53,371		53,371	
1,114 7,115 7,11	Admin & Prof Salaries					0.3333	35,000		35,000	
Sabota Care Flow Cytometry 10-113100 - E&G Appropriations-Performance Based Research Ops	Classified Salaries					5.8436	352,873		352,873	
S25001 - IC-Core Flow Cytometry 110-113100 - E&G Appropriations-Performance Based Research Ops	Longevity Costs						7,114		7,114	
10-113100 - E&G Appropriations-Performance Based Research Ops						6.6741	448,358		448,358	
Classified Salaries 4.3733 218,867 218,867 Longevity Costs 5,244 5,244 355003 - IC-Core Microbiome 5.0986 333,048 333,048 355003 - IC-Core Microbiome 1.0000 94,000 94,000 110-113100 - E&G Appropriations-Performance Based Research Ops 1.0000 94,000 94,000 355007 - IC-Lab Hancks 10.000 94,000 94,000 110-113100 - E&G Appropriations-Performance Based Research Ops 127,299 127,299 Faculty Salaries 0.0409 4,300 4,300 Classified Salaries 0.2160 11,287 11,287 Longevity Costs 428 428										
Longevity Costs	Faculty Salaries					0.7253	108,937		108,937	
S.0986 333,048 333,0	Classified Salaries					4.3733	218,867		218,867	
355003 - IC-Core Microbiome 110-113100 - E&G Appropriations-Performance Based Research Ops 1,0000 94,00	Longevity Costs						5,244		5,244	
110-113100 - E&G Appropriations-Performance Based Research Ops Faculty Salaries 1.0000 94,000 94,000 355007 - IC-Lab Hancks 1.0000 94,000 94,000 110-113100 - E&G Appropriations-Performance Based Research Ops 1.0000 127,299 127,299 Faculty Salaries 0.0409 4,300 4,300 Classified Salaries 0.2160 11,287 11,287 Longevity Costs 428 428						5.0986	333,048		333,048	
1.0000 94,000 94,000 94,00							***************************************			
1.0000 94,000 94,000 94,00	Faculty Salaries					1.0000	94,000		94,000	
110-113100 - E&G Appropriations-Performance Based Research Ops 1.0000 127,299 127,299 Faculty Salaries 0.0409 4,300 4,300 Classified Salaries 0.2160 11,287 11,287 Longevity Costs 428 428						1.0000	94,000		94,000	
Admin & Prof Salaries 0.0409 4,300 4,300 Classified Salaries 0.2160 11,287 11,287 Longevity Costs 428 428							,			
Classified Salaries 0.2160 11,287 11,287 Longevity Costs 428 428	Faculty Salaries					1.0000	127,299		127,299	
Longevity Costs 428 428	Admin & Prof Salaries					0.0409	4,300		4,300	
	Classified Salaries					0.2160	11,287		11,287	
	Longevity Costs						428	16	428	
						1,2569	143,314		143,314	

Research

		F	Y20		FY21.			
		Salaries &	Other	_		Salaries &	Other	
	FTE	Wages	Expenses	Total	FTE	Wages	Expenses	Total
355010 - IC-Lab Reese Tiffany 110-113100 - E&G Appropriations-Performance Based Research Ops								
Faculty Salaries					0.5605	75,000		75,000
					0.5605	75,000		75,000
355014 - IC-Lab Yan 110-113100 - E&G Appropriations-Performance Based Research Ops						•		
Faculty Salaries					0.4906	78,744		78,744
		Maria de la companione de			0.4906	78,744		78,744
355015 - IC-Lab Orchard 110-113100 - E&G Appropriations-Performance Based Research Ops								
Faculty Salaries			***************************************	******	0.5990	74,875		74,875
					0.5990	74,875		74,875
355016 - IC-Lab Zhong 110-113100 - E&G Appropriations-Performance Based Research Ops								
Faculty Salaries					0.9114	124,126		124,126
Admin & Prof Salaries					0.3269	34,325		34,325
Classified Salaries					1.5540	71,140		71,140
Longevity Costs						117		117
					2.7923	229,708		229,708
356000 - MB-Department Administration 110-113100 - E&G Appropriations-Performance Based Research Ops				Tanga anna para a da para para para para para da da da manda				
Faculty Salaries					0.2562	105,739		105,739
Admin & Prof Salaries					1.0000	109,155		109,155
Classified Salaries					3.1818	188,799		188,799
Longevity Costs						6,929		6,929
					4.4380	410,622		410,622
356004 - MB-Lab Gammon 110-113100 - E&G Appropriations-Performance Based Research Ops								
Faculty Salaries					0.6560	82,000		82,000
					0,6560	82,000		82,000
356009 - MB-Lab Schoggins 110-113100 - E&G Appropriations-Performance Based Research Ops	*							
Faculty Salaries					0.5000	80,050		80,050
					0.5000	80,050	·····	80,050
356011 - MB-Lab Winter 110-113100 - E&G Appropriations-Performance Based Research Ops								
Faculty Salaries		Book and the second			0.5064	75,000		75,000
					0.5064	75,000		75,000

Research

		F	Y20		FY21			
	FTE	Salaries & Wages	Other Expenses	Total	FTE.	Salaries & Wages	Other Expenses	Total
357000 - ML-Department Administration 110-113100 - E&G Appropriations-Performance Based Research Ops	116	vvayes	Expenses	Total	116	vvayes	Expenses	10(8)
Faculty Salaries					2.0381	431,997		431,997
Admin & Prof Salaries					0.2922	33,431		33,431
Classified Salaries					2.3179	186,414		186,414
Longevity Costs						5,878		5,878
				and discount of the latest of	4.6482	657,720		657,720
357007 - ML-Lab Douglas 110-113100 - E&G Appropriations-Performance Based Research Ops								
Faculty Salaries					0,6184	77,300		77,300
					0.6184	77,300		77,300
357019 - ML-Lab Tagliabracci 110-113100 - E&G Appropriations-Performance Based Research Ops								
Faculty Salaries	***************************************	***	<u> </u>		0.6368	79,600		79,600
357021 - ML-Lab Wu		<u></u>			0.6368	79,600		79,600
110-113100 - E&G Appropriations-Performance Based Research Ops								
Faculty Salaries				,	0.6680	83,492		83,492
358003 - MO-Lab Goldstein 110-113100 - E&G Appropriations-Performance Based Research Ops					0.6680	83,492		83,492
Faculty Salaries					1.3868	239,736		239,736
Classified Salaries					7.6829	414,080		414,080
Longevity Costs						9,567		9,567
Wages Cost					1.0000	36,552		36,552
				emonatum latinus estatuant.	10.0697	699,935		699,935
358006 - MO-Lab Li X 110-113100 - E&G Appropriations-Performance Based Research Ops			·					
Faculty Salaries				hanness and a second se	0.5702	71,275		71,275
		**************************************		· •	0.5702	71,275		71,275
359000 - NR-Department Administration 110-113100 - E&G Appropriations-Performance Based Research Ops								
Faculty Salaries		****			1,6269	255,376	***************************************	255,376
					1.6269	255,376		255,376
359014 - NR-Lab Pfeiffer 110-113100 - E&G Appropriations-Performance Based Research Ops								
Faculty Salaries		+			0.6438	80,474		80,474
					0.6438	80,474		80,474

Research

		F	Y20		FY21				
		Salaries &	Other			Salaries &	Other		
359015 - NR-Lab Roberts	FTE	Wages	Expenses	Total	FTE	Wages	Expenses	Total	
110-113100 - E&G Appropriations-Performance Based Research Ops									
Faculty Salaries					0.5043	73,121		73,121	
					0.5043	73,121		73,121	
359019 - NR-Lab Xu 110-113100 - E&G Appropriations-Performance Based Research Ops						-			
Faculty Salaries					0.5952	75,000	and the second s	75,000	
					0.5952	75,000		75,000	
359022 - NR-Lab Syeda 110-113100 - E&G Appropriations-Performance Based Research Ops									
Faculty Salaries	4-4-4				0.5990	74,875		74,875	
					0.5990	74,875		74,875	
360000 - RX-Department Administration 110-113100 - E&G Appropriations-Performance Based Research Ops									
Faculty Salaries					2.8693	483,107		483,107	
Classified Salaries					6.1756	358,356		358,356	
Longevity Costs						7,446		7,446	
					9.0449	848,909		848,909	
360004 - RX-Lab Collins 110-113100 - E&G Appropriations-Performance Based Research Ops									
Faculty Salaries					0.5000	75,000		75,000	
					0.5000	75,000		75,000	
360020 - RX-Lab Weaver 110-113100 - E&G Appropriations-Performance Based Research Ops									
Faculty Salaries		AND THE PARTY OF T			0.5990	74,875		74,875	
		· ************************************			0.5990	74,875		74,875	
361000 - PI-Department Administration 110-113100 - E&G Appropriations-Performance Based Research Ops									
Faculty Salaries					0.6215	135,854		135,854	
Classified Salaries			/		7.7742	283,551		283,551	
Longevity Costs						1,743		1,743	
					8.3957	421,148		421,148	
361010 - PI-Lab Sieber 110-113100 - E&G Appropriations-Performance Based Research Ops									
Faculty Salaries	***************************************		474.000		0.6112	76,398		76,398	
			<u> </u>		0.6112	76,398		76,398	

Research

		, F	Y20		FY21				
		Salaries &	Other			Salaries &	Other		
	FTE	Wages	Expenses	Total	FTE	Wages	Expenses	Total	
361015 - PI-Hattori 110-113100 - E&G Appropriations-Performance Based Research Ops									
Faculty Salaries					0.5996	74,956		74,956	
					0.5996	74,956	**************************************	74,956	
361016 - PI-Lab Sreelatha 110-113100 - E&G Appropriations-Performance Based Research Ops		, , , , , , , , , , , , , , , , , , , 	,	, , , , , , , , , , , , , , , , , , , ,					
Faculty Salaries					0.5602	70,030		70,030	
					0.5602	70,030		70,030	
362000 - Al-Center Administration 110-113100 - E&G Appropriations-Performance Based Research Ops									
Faculty Salaries					4.3158	758,606		758,606	
Admin & Prof Salaries					1.0000	115,000		115,000	
Classified Salaries					5.9500	317,673		317,673	
Longevity Costs						3,838		3,838	
			· ·		11.2658	1,195,117		1,195,117	
363002 - AZ-Joachimiak Lab 110-113100 - E&G Appropriations-Performance Based Research Ops									
Faculty Salaries					0.6000	75,000		75,000	
					0.6000	75,000		75,000	
366001 - GE-Lab Beutler 110-113100 - E&G Appropriations-Performance Based Research Ops	1							•	
Faculty Salaries					0.2843	183,538		183,538	
Classified Salaries					2,7041	146,462		146,462	
Longevity Costs						3,661		3,661	
					2.9884	333,661		333,661	
367003 - GB-Lab Lin 110-113100 - E&G Appropriations-Performance Based Research Ops							***************************************	***************************************	
Faculty Salaries					1.0000	125,000		125,000	
					1.0000	125,000		125,000	
367006 - GB-Lab Toprak 110-113100 - E&G Appropriations-Performance Based Research Ops									
Faculty Salaries					0.5997	80,000		80,000	
				*********************	0.5997	80,000		80,000	
370000 - HG-Center Administration 110-113100 - E&G Appropriations-Performance Based Research Ops		· · · · 		•					
Faculty Salaries		· · · · · · · · · · · · · · · · · · ·			2.0853	321,800		321,800	
					2,0853	321,800		321,800	

Research

		F	Y20		FY21			
	CTC	Salaries &	Other	Tatal	FTF	Salaries &	Other	T-4-1
370012 - HG-Lab Ralf Kittler	FTE	<u>Wages</u>	Expenses	Total	FTE	Wages	Expenses	Total
110-113100 - E&G Appropriations-Performance Based Research Ops								
Faculty Salaries					0.5504	75,750		75,750
					0.5504	75,750		75,750
371000 - SCC-Center Administration 110-113100 - E&G Appropriations-Performance Based Research Ops								
Faculty Salaries					0.7234	359,365		359,365
Admin & Prof Salaries					0.0978	15,000		15,000
Longevity Costs						227		227
					0.8212	374,592		374,592
410000 - AN-Department Administration 110-113100 - E&G Appropriations-Performance Based Research Ops								
Classified Salaries					2.9294	121,056		121,056
					2.9294	121,056		121,056
411002 - CT-Adult Cardiac Surgery 110-113100 - E&G Appropriations-Performance Based Research Ops								
Faculty Salaries					0.0204	16,344		16,344
					0,0204	16,344		16,344
411003 - CT-Labs Cardiac Shared 110-113100 - E&G Appropriations-Performance Based Research Ops								
Faculty Salaries					0.0236	11,208	***************************************	11,208
			-		0.0236	11,208		11,208
412000 - DE-Department Administration 110-113100 - E&G Appropriations-Performance Based Research Ops								
Faculty Salaries					0.8549	66,513		66,513
Classified Salaries					0.8145	28,506		28,506
Longevity Costs						49		49
				 	1.6694	95,068		95,068
415000 - IM-Department Administration 110-113100 - E&G Appropriations-Performance Based Research Ops								
Classified Salaries					0.6772	47,741		47,741
Longevity Costs						1,982		1,982
					0.6772	49,723		49,723
415013 - IM-Autophagy Rsch Ctr 110-113100 - E&G Appropriations-Performance Based Research Ops								
Faculty Salaries					0.9242	137,024		137,024
Classified Salaries					1.4278	103,404		103,404
Longevity Costs				****		1,963		1,963
					2.3520	242,391		242,391

Research

		F	Y20		FY21				
		Salaries &	Other			Salaries &	Other		
	FTE	Wages	Expenses	Total	FTE	Wages	Expenses	Total	
415014 - IM-Cardiology 110-113100 - E&G Appropriations-Performance Based Research Ops									
Faculty Salaries		<u> </u>			0.1000	32,049		32,049	
		the same of the sa			0.1000	32,049		32,049	
415016 - IM-Digest & Liver 110-113100 - E&G Appropriations-Performance Based Research Ops									
Faculty. Salaries					4.3616	1,059,805		1,059,805	
Classified Salaries					5.0707	247,500		247,500	
Longevity Costs			***************************************			1,373	***	1,373	
	· · · · · · · · · · · · · · · · · · ·				9.4323	1,308,678		1,308,678	
415017 - IM-Endocrinology 110-113100 - E&G Appropriations-Performance Based Research Ops	·								
Faculty Salaries					2.0318	391,764		391,764	
Classified Salaries					1.3985	75,188		75,188	
Longevity Costs					***************************************	1,341	***	1,341	
					3.4303	468,293		468,293	
415021 - IM-Hem Onc 110-113100 - E&G Appropriations-Performance Based Research Ops									
Faculty Salaries					4.0437	1,127,245		1,127,245	
Classified Salaries					2.8818	233,709		233,709	
Longevity Costs		·				3,413		3,413	
					6.9255	1,364,367		1,364,367	
415027 - IM-Hypothalamic Rsch 110-113100 - E&G Appropriations-Performance Based Research Ops									
Faculty Salaries					3.1890	427,229		427,229	
Classified Salaries					2.0000	143,959		143,959	
Longevity Costs		######################################				4,640		4,640	
	-				5.1890	575,828		575,828	
415030 - IM-Nephrology 110-113100 - E&G Appropriations-Performance Based Research Ops									
Faculty Salaries					2.5942	599,353		599,353	
Classified Salaries					1.5772	66,887		66,887	
Longevity Costs						37		37	
					4.1714	666,277		666,277	
415031 - IM-Nutrition & Met Dis 110-113100 - E&G Appropriations-Performance Based Research Ops									
Faculty Salaries				***************************************	1.5600	260,365		260,365	
					1.5600	260,365		260,365	
					•				

Research

			-Y20		FY21				
	FTE	Salaries &	Other	Total	FTE	Salaries &	Other	T-1-1	
415032 - IM-Pulmonary 110-113100 - E&G Appropriations-Performance Based Research Ops	r I E	Wages	Expenses	Total	FIE	Wages	Expenses	Total	
Faculty Salaries					1.4130	326,842		326,842	
415034 - IM-Touchstone Diab Ctr 110-113100 - E&G Appropriations-Performance Based Research Ops					1.4130	326,842		326,842	
Faculty Salaries					1.4560	256,280		256,280	
Classified Salaries					2.0000	146,179		146,179	
Longevity Costs		***************************************				2,600		2,600	
415035 - IM-Core Hypoth Metabolic Mouse 110-113100 - E&G Appropriations-Performance Based Research Ops				***************************************	3,4560	405,059		405,059	
Faculty Salaries					1.4528	145,016		145,016	
Classified Salaries					2.9925	90,897		90,897	
Longevity Costs						120		120	
417000 - NE-Department Administration 110-113100 - E&G Appropriations-Performance Based Research Ops					4.4453	236,033		236,033	
Faculty Salaries					0.8942	189,119		189,119	
Classified Salaries					1.0685	90,775		90,775	
Longevity Costs			·			2,535		2,535	
418000 - OB-Department Administration 110-113100 - E&G Appropriations-Performance Based Research Ops			***		1.9627	282,429		282,429	
Faculty Salaries					1.2527	279,474		279,474	
Classified Salaries					3.9500	236,608		236,608	
Longevity Costs			<u> </u>	-hadron and a second statement of the		8,725		8,725	
419000 - OP-Department Administration 110-113100 - E&G Appropriations-Performance Based Research Ops	***************************************				5,2027	524,807		524,807	
Classified Salaries					0.3014	28,153	•	28,153	
Longevity Costs						145	-	145	
				<u> </u>	0.3014	28,298		28,298	

Research

•		F	Y20		FY21				
		Salaries &	Other			Salaries &	Other		
	FTE	Wages	Expenses	Total	FTE	Wages	Expenses	Total	
419006 - OP-Clinic Ophthalmology 110-113100 - E&G Appropriations-Performance Based Research Ops									
Classified Salaries					0.0756	5,000		5,000	
Longevity Costs	·					36		36	
419009 - OP-Ophthalmology 110-113100 - E&G Appropriations-Performance Based Research Ops					0.0756	5,036		5,036	
Faculty Salaries					0.2526	65,516		65,516	
419014 - OP-Lab Petroll 110-113100 - E&G Appropriations-Performance Based Research Ops					0.2526	65,516	gasti tata-turantu assukannosso jat suomanaksessasta.	65,516	
Faculty Salaries				· · · · · · · · · · · · · · · · · · ·	0.0494 0.0494	11,000 11,000		11,000 11,000	
419015 - OP-Lab Robertson 110-113100 - E&G Appropriations-Performance Based Research Ops		, 				1,,000			
Faculty Salaries					0.0865	12,678		12,678	
422005 - PA-Investigative Pathology 110-113100 - E&G Appropriations-Performance Based Research Ops	-				0.0865	12,678		12,678	
Faculty Salaries					1.6786	291,544		291,544	
Classified Salaries		•			2.5892	133,433		133,433	
Longevity Costs		·	 			6,154		6,154	
423000 - PD-Department Administration 110-113100 - E&G Appropriations-Performance Based Research Ops					4.2678	431,131		431,131	
Faculty Salaries	·			<u></u>	0.0991	36,326		36,326	
423007 - PD-Endocrinology 110-113100 - E&G Appropriations-Performance Based Research Ops					0,0991	36,326		36,326	
Faculty Salaries	7 <u> </u>	 			0.5906 0.5906	<u>111,535</u> 111,535	·	<u>111,535</u> 111,535	

Research

		F	Y20		FY21				
	FTE	Salaries & Wages	Other Expenses	Total	FTE	Salaries & Wages	Other Expenses	Total	
423011 - PD-Hematology and Oncology 110-113100 - E&G Appropriations-Performance Based Research Ops								***************************************	
Faculty Salaries				· Marine and the second secon	1.6015	302,453		302,453	
424002 - PM-Physical Medicine & Rehab 110-113100 - E&G Appropriations-Performance Based Research Ops					1.6015	302,453		302,453	
Faculty Salaries					0.6595	71,997		71,997	
Classified Salaries					1.0000	48,003		48,003	
Longevity Costs						440		440	
426000 - PY-Department Administration 110-113100 - E&G Appropriations-Performance Based Research Ops				***************************************	1.6595	120,440		120,440	
Faculty Salaries					1.2273	358,033		358,033	
Classified Salaries					6.1377	343,076		343,076	
Longevity Costs			***************************************		<u></u>	2,320	****	2,320	
426014 - PY-Lab Kitamura 110-113100 - E&G Appropriations-Performance Based Research Ops					7.3650	703,429		703,429	
Faculty Salaries					0.6598	88,346		88,346	
			***************************************		0.6598	88,346		88,346	
426016 - PY-Lab Madabhushi 110-113100 - E&G Appropriations-Performance Based Research Ops									
Faculty Salaries				-	0.6534	88,346	A	88,346	
426022 - PY-Lab Tamminga 110-113100 - E&G Appropriations-Performance Based Research Ops					0.6534	88,346		88,346	
Faculty Salaries					1.8443	170,901		170,901	
Classified Salaries					0.4138	20,924		20,924	
Longevity Costs						298		298	
					2.2581	192,123		192,123	
426034 - PY-Lab Butler 110-113100 - E&G Appropriations-Performance Based Research Ops									
Classified Salaries					1.6005	50,000		50,000	
Longevity Costs	· · · · · · · · · · · · · · · · · · ·					220	***************************************	220	
428028 - RA-Radiological Science 110-113100 - E&G Appropriations-Performance Based Research Ops					1.6005	50,220		50,220	
Faculty Salaries					1.2249	373,105		373,105	
•					1.2249	373,105		373,105	

Research

Performance Based Research Ops

	FY20				FY21				
	FTE	Salaries & Wages	Other Expenses	Total	FTE	Salaries & Wages	Other Expenses	Total	
429009 - SY-Bariatric Surgery 110-113100 - E&G Appropriations-Performance Based Research Ops	,								
Faculty Salaries					0.5864	221,343		221,343	
Classified Salaries					2.0000	116,822		116,822	
Longevity Costs						1,160		1,160	
					2.5864	339,325		339,325	
429018 - SY-Surgical Sciences 110-113100 - E&G Appropriations-Performance Based Research Ops									
Faculty Salaries					0.1782	18,180		18,180	
430010 - UY-Urological Sciences 110-113100 - E&G Appropriations-Performance Based Research Ops					0.1782	18,180		18,180	
Faculty Salaries				***************************************	0.4977	110,780	-	110,780	
					0.4977	110,780	-	110,780	

Research

Performance Based Research Ops

•	FY20				FY21			
	FTE	Salaries & Wages	Other Expenses	Total	FTE	Salaries & Wages	Other Expenses	Total
SubTot Faculty Salaries					114.2828	19,225,923		19,225,923
SubTot Admin & Prof Salaries					4.3911	493,267		493,267
SubTot Classified Salaries					185.7845	11,079,527		11,079,527
SubTot Longevity Costs						139,155		139,155
SubTot Wages Cost Object Total					1.0000 305.4584	36,552 30,974,424		36,552 30,974,424

Research

Institutional Enhancement - Center of Excellence in Clinical Research

	FY20				FY21			
	FTE	Salaries & Wages	Other Expenses	Total	FTE	Salaries & Wages	Other Expenses	Total
371000 - SCC-Center Administration 110-112600 - E&G Appropriations-Institutional Enhancement								
Faculty Salaries	0.2295	99,806		99,806	0.1372	65,750		65,750
Admin & Prof Salaries	0.1259	17,682		17,682	0.2140	31,698		31,698
Classified Salaries	2.4596	136,768		136,768	2.1514	152,552		152,552
Longevity Costs		3,080		3,080		2,057		2,057
Merit Increases		4,286		4,286				
Vacation Sick Leave Charges	***		2,583	2,583				
	2.8150	261,622	2,583	264,205	2.5026	252,057		252,057
414000 - FM-Department Administration 110-112600 - E&G Appropriations-Institutional Enhancement								
Faculty Salaries	0.2648	56,257		56,257	0.2930	56,819		56,819
Vacation Sick Leave Charges		-	563	563	······································	<u></u>		
415000 - IM-Department Administration 110-112600 - E&G Appropriations-Institutional Enhancement	0.2648	56,257	563	56,820	0.2930	56,819		56,819
Faculty Salaries	0.6161	157,123		157,123	1.5136	323,220		323,220
Classified Salaries	2.2301	275,863		275,863	1.6369	117,061		117,061
Longevity Costs		1,416		1,416		3,337		3,337
Merit Increases		8,276		8,276				
Vacation Sick Leave Charges			4,413	4,413				
	2.8462	442,678	4,413	447,091	3.1505	443,618		443,618

Research

Institutional Enhancement - Center of Excellence in Clinical Research

		FY20				FY21			
	FTE	Salaries & Wages	Other Expenses	Total	FTE	Salaries & Wages	Other Expenses	Total	
SubTot Faculty Salaries	1.1104	313,186		313,186	1.9438	445,789		445,789	
SubTot Admin & Prof Salaries	0.1259	17,682		17,682	0.2140	31,698		31,698	
SubTot Classified Salaries	4.6897	412,631		412,631	3.7883	269,613		269,613	
SubTot Longevity Costs		4,496		4,496		5,394		5,394	
SubTot Merit Increases		12,562		12,562					
SubTot Vacation Sick Leave Charges			7,559	7,559					
Object Total	5,9260	760,557	7,559	768,116	5.9461	752,494		752,494	

Research

Institute for Innovations in Med Tech

		FY	′20		FY21				
	FTE	Salaries & Wages	Other Expenses	Total	FTE	Salaries & . Wages	Other Expenses	Total	
100999 - Ofc of Pres -NonReporting 110-112700 - E&G Appropriations-Innovations in Medical Technol									
Faculty Salaries	8.3790	1,256,854		1,256,854					
Classified Salaries	26.6200	1,732,630		1,732,630					
Vacation Sick Leave Charges			29,872	29,872					
	34.9990	2,989,484	29,872	3,019,356					
101000 - INACTIVE Technology Development 110-112700 - E&G Appropriations-Innovations in Medical Technol									
Classified Salaries	13.1217	840,665		840,665					
Longevity Costs		15,114		15,114					
Vacation Sick Leave Charges			8,407	8,407					
	13.1217	855,779	8,407	864,186			***************************************		
104000 - Internal Audit 110-112700 - E&G Appropriations-Innovations in Medical Technol									
Classified Salaries	0.2131	17,632		17,632				•	
Vacation Sick Leave Charges		-	176	176					
	0.2131	17,632	176	17,808					
208000 - Institut AnimalCare&UseCmittee 110-112700 - E&G Appropriations-Innovations in Medical Technol					•				
Admîn & Prof Salaries	0.3646	70,994		70,994					
Classified Salaries	1.8712	109,748		109,748					
Longevity Costs		2,493		2,493					
Vacation Sick Leave Charges			1,809	1,809					
	2.2358	183,235	1,809	185,044					
350000 - BY-Department Administration 110-112700 - E&G Appropriations-Innovations in Medical Technol									
Faculty Salaries	0.6580	115,700		115,700					
Classified Salaries	3.2560	194,060		194,060					
Longevity Costs		1,109		1,109					
Merit Increases		5,822		5,822					
Vacation Sick Leave Charges			3,156	3,156			water the second		
	3.9140	316,691	3,156	319,847			-		

Research
Institute for Innovations in Med Tech

		F	/ 20		FY21				
	FTE	Salaries & Wages	Other Expenses	Total	FTE	Salaries & Wages	Other Expenses	Total	
355000 - IC-Department Administration 110-112700 - E&G Appropriations-Innovations in Medical Technol									
Faculty Salaries	0.5134	152,890		152,890					
Admin & Prof Salaries	0.5473	61,586		61,586					
Classified Salaries	4.3082	270,017		270,017					
Longevity Costs		5,469		5,469					
Merit Increases		2,626		2,626					
Vacation Sick Leave Charges	·		4,834	4,834		**************************************	***************************************		
	5.3689	492,588	4,834	497,422					
355007 - IC-Lab Hancks 110-112700 - E&G Appropriations-Innovations in Medical Technol									
Faculty Salaries	1.0000	123,600		123,600					
Classified Salaries	0.2508	16,300		16,300					
Merit Increases		489		489					
Vacation Sick Leave Charges			1,404	1,404		4	· · · · · · · · · · · · · · · · · · ·	***************************************	
	1.2508	140,389	1,404	141,793					
355016 - IC-Lab Zhong 110-112700 - E&G Appropriations-Innovations in Medical Technol				•					
Faculty Salaries	2.0000	230,000		230,000					
Vacation Sick Leave Charges			2,300	2,300					
356000 - MB-Department Administration 110-112700 - E&G Appropriations-Innovations in Medical Technol	2.0000	230,000	2,300	232,300	<u> </u>				
Faculty Salaries	0.9090	137,796		137,796					
Classified Salaries	1.5257	53,277		53,277					
Longevity Costs		566		566					
Wages Cost		40		40					
Merit Increases		1,599		1,599					
Vacation Sick Leave Charges			1,911	1,911					
	2.4347	193,278	1,911	195,189					
360000 - RX-Department Administration 110-112700 - E&G Appropriations-Innovations in Medical Technol									
Faculty Salaries	1.8499	288,505		288,505					
Classified Salaries	0.7541	38,568		38,568					
Longevity Costs		518		518					
Merit Increases		1,157		1,157					
Vacation Sick Leave Charges			3,283	3,283		- independent and the second of the second o			
	2.6040	328,748	3,283	332,031					

Research

Institute for Innovations in Med Tech

	FY20				FY21				
		Salaries &	Other			Salaries &	Other		
361013 - PI-Lab Yin	FTE	Wages	Expenses	Total	FTE	Wages	Expenses	Total	
110-112700 - E&G Appropriations-Innovations in Medical Technol									
Faculty Salaries	0.9759	137,086		137,086					
Classified Salaries	0,3247	20,458		20,458					
Longevity Costs		390		390					
Merit Increases		614		614					
Vacation Sick Leave Charges	w2		1,582	1,582					
	1.3006	158,548	1,582	160,130					
371000 - SCC-Center Administration 110-112700 - E&G Appropriations-Innovations in Medical Technol									
Classified Salaries	3.0461	198,000		198,000					
Longevity Costs		1,549		1,549					
Vacation Sick Leave Charges			. 1,980	1,980					
	3.0461	199,549	1,980	201,529					
411002 - CT-Adult Cardiac Surgery 110-112700 - E&G Appropriations-Innovations in Medical Technol									
Faculty Salaries	0.0330	25,644		25,644					
Classified Salaries	0.0285	1,588		1,588					
Longevity Costs		55		55					
Merit Increases		48		48					
Vacation Sick Leave Charges			272	272				***************************************	
	0.0615	27,335	272	27,607					
412019 - DE-Lab Wang 110-112700 - E&G Appropriations-Innovations in Medical Technol									
Faculty Salaries	0.1942	56,112		56,112					
Classified Salaries	0.3470	27,484		27,484					
Longevity Costs		236		236					
Merit Increases		825	•	825					
Vacation Sick Leave Charges			845	845	**************************************				
	0.5412	84,657	845	85,502					
415000 - IM-Department Administration 110-112700 - E&G Appropriations-Innovations in Medical Technol						·			
Faculty Salaries	3.1700	505,449		505,449					
Vacation Sick Leave Charges			5,055	5,055					
	3.1700	505,449	5,055	510,504				217.	

Research Institute for Innovations in Med Tech

Major Majo		FY20				FY21				
A S027 - IM Hypothalamic Rach ID-112700 - E&& Appropriations-Innovations in Medical Technol IB-353 S2,070 S2,070 ID-112700 - E&& Appropriations-Innovations in Medical Technol IB-353 S4,024 S65		ÉTE			Total	ETE			Total	
Classified Salaries		FIE	vvages	Expenses	Total	FIL	vvages	Expenses	Total	
Merit Increases		1 8353	52.070		52.070					
Mert Increases		1.0555	•		•					
Vacation Sick Leave Charges 1.8353 54,024 565 54,589										
1,8353 54,024 565 54,589			1,503	EGE	* *					
A1700 - NE. Department Administration 110-112700 - EAG Appropriations-Innovations in Medical Technol Faculty Salaries 0.3206 22,101 22,101 Longevity Costs 1,411 1,411 Merit Increases 663 663 Vacation Sick Leave Charges 910 910 A23000 - PD-Department Administration 110-112700 - EAG Appropriations-Innovations in Medical Technol Faculty Salaries 0.4179 74,892 74,892 Classified Salaries 0.2084 9,358 9,358 Longevity Costs 100 100 Merit Increases 281 281 Vacation Sick Leave Charges 9,358 9,358 Longevity Costs 100 100 Merit Increases 281 281 Vacation Sick Leave Charges 845 845 426000 - PY-Department Administration 110-112700 - EAG Appropriations-Innovations in Medical Technol Faculty Salaries 0.3765 96,995 96,995 Classified Salaries 0.3765 96,995 96,995 Classified Salaries 0.3765 96,995 96,995 Classified Salaries 0.3765 1,570 1,570 Vacation Sick Leave Charges 1,570 1,570 429018 - SY-Surgical Sciences 1,570 1,570	vacation Sick Leave Charges	1,8353	54.024						****	
Classified Salaries 0.3206 22,101										
1,411	Faculty Salaries	0.2700	68,184		68,184					
Merit Increases 663 663 Vacation Sick Leave Charges 910 910 423000 - PD-Department Administration 0.5906 92,359 910 93,269 110-112700 - E&G Appropriations-Innovations in Medical Technol 8423001 - PT-Department Administration 74,892 74,892 Faculty Salaries 0.2084 9,358 9,358 Longevity Costs 100 100 Merit Increases 281 281 Vacation Sick Leave Charges 845 845 426000 - PY-Department Administration 0.6263 84,631 845 85,476 426000 - PY-Department Administration 110-112700 - E&G Appropriations-Innovations in Medical Technol 60,000 60,000 Faculty Salaries 0.3765 96,995 96,995 Classified Salaries 0.3765 96,995 96,995 Classified Salaries 0.3765 1,570 1,570 Avaition Sick Leave Charges 1,570 1,570 1,570 Avaition Sick Leave Charges 1,570 1,570 1,570 Avaition Sick Leave Ch	Classified Salaries	0.3206	22,101		22,101					
Vacation Sick Leave Charges 910 (0.5906) 910 (910) 910 (93,269) 423000 - PD-Department Administration 110-112700 - E&G Appropriations-Innovations in Medical Technol 810 (0.4179) 74,892 (74,892) 74,892	Longevity Costs		1,411		1,411					
A23000 - PD-Department Administration 110-112700 - E&G Appropriations-Innovations in Medical Technol Faculty Salaries Salari	Merit Increases		663		663					
A23000 - PD-Department Administration 110-112700 - E&G Appropriations-Innovations in Medical Technol Faculty Salaries 0.4179 74,892 74,892	Vacation Sick Leave Charges			910	910		<u> </u>			
110-112700 - E&G Appropriations-Innovations in Medical Technol Faculty Salaries		0.5906	92,359	910	93,269					
Classified Salaries 0.2084 9,358 9,358 Longevity Costs 100 100 Merit Increases 281 281 Vacation Sick Leave Charges 845 845 426000 - PY-Department Administration 0.6263 84,631 845 85,476 428000 - PY-Department Administration 110-112700 - E&G Appropriations-Innovations in Medical Technol 96,995 96,995 Faculty Salaries 0.3765 96,995 96,995 Classified Salaries 60,000 60,000 Vacation Sick Leave Charges 1,570 1,570 429018 - SY-Surgical Sciences 1,570 158,565 410-112700 - E&G Appropriations-Innovations in Medical Technol 1,570 1,570										
Longevity Costs 100 100 Merit Increases 281 281 Vacation Sick Leave Charges 845 845 426000 - PY-Department Administration 0.6263 84,631 845 85,476 426000 - PY-Department Administration 110-112700 - E&G Appropriations-Innovations in Medical Technol 96,995 96,995 Faculty Salaries 60,000 60,000 Classified Salaries 60,000 60,000 Vacation Sick Leave Charges 1,570 1,570 429018 - SY-Surgical Sciences 10-3165 156,995 1,570 110-112700 - E&G Appropriations-Innovations in Medical Technol 156,995 1,570	Faculty Salaries	0.4179	74,892		74,892					
Merit Increases 281 281 Vacation Sick Leave Charges 845 845 426000 - PY-Department Administration 845 85,476 426000 - PY-Department Administration 110-112700 - E&G Appropriations-Innovations in Medical Technol Faculty Salaries 0.3765 96,995 96,995 Classified Salaries 60,000 60,000 Vacation Sick Leave Charges 1,570 1,570 429018 - SY-Surgical Sciences 10-112700 - E&G Appropriations-Innovations in Medical Technol	Classified Salaries	0.2084	9,358		9,358					
Vacation Sick Leave Charges 845 845 426000 - PY-Department Administration 0.6263 84,631 845 85,476 426000 - PY-Department Administration 110-112700 - E&G Appropriations-Innovations in Medical Technol 845 85,476 Faculty Salaries 0.3765 96,995 96,995 Classified Salaries 60,000 60,000 Vacation Sick Leave Charges 1,570 1,570 429018 - SY-Surgical Sciences 0.3765 156,995 1,570 110-112700 - E&G Appropriations-Innovations in Medical Technol 60,000	Longevity Costs		100		100					
A26000 - PY-Department Administration	Merit Increases		281		281					
426000 - PY-Department Administration 110-112700 - E&G Appropriations-Innovations in Medical Technol Faculty Salaries 0.3765 96,995 96,995 Classified Salaries 60,000 60,000 Vacation Sick Leave Charges 1,570 1,570 429018 - SY-Surgical Sciences 0.3765 156,995 1,570 110-112700 - E&G Appropriations-Innovations in Medical Technol 10.3765 156,995	Vacation Sick Leave Charges	*****								
110-112700 - E&G Appropriations-Innovations in Medical Technol Faculty Salaries 0.3765 96,995 96,995 Classified Salaries 60,000 60,000 Vacation Sick Leave Charges 1,570 1,570 429018 - SY-Surgical Sciences 0.3765 156,995 1,570 110-112700 - E&G Appropriations-Innovations in Medical Technol 156,995 1,570		0,6263	84,631	845	85,476					
Classified Salaries 60,000 60,000 Vacation Sick Leave Charges 1,570 1,570 0.3765 156,995 1,570 429018 - SY-Surgical Sciences 10-112700 - E&G Appropriations-Innovations in Medical Technol										
Vacation Sick Leave Charges 1,570 1,570 0.3765 156,995 1,570 158,565 429018 - SY-Surgical Sciences 110-112700 - E&G Appropriations-Innovations in Medical Technol 156,995 158,565	Faculty Salaries	0.3765	96,995		96,995					
0.3765 156,995 1,570 158,565 429018 - SY-Surgical Sciences 110-112700 - E&G Appropriations-Innovations in Medical Technol	Classified Salaries		60,000		60,000					
429018 - SY-Surgical Sciences 110-112700 - E&G Appropriations-Innovations in Medical Technol	Vacation Sick Leave Charges									
		0.3765	156,995	1,570	158,565				Minutes and the second	
Faculty Salaries 0.1260 18,000 18,000		0.1260	18,000		18,000					
Vacation Sick Leave Charges 180 180				180	180					
0.1260 18,000 180 18,180		0,1260	18,000	180	18,180			######################################		

Research Institute for Innovations in Med Tech

		F	/ 20		FY21				
	FTE	Salaries & Wages	Other Expenses	Total	FTE	Salaries & Wages	Other	Total	
430010 - UY-Urological Sciences	FIG	vvages	Expenses	Total	FIE	vvayes	Expenses	Total	
110-112700 - E&G Appropriations-Innovations in Medical Technol									
Faculty Salaries	0.5449	109,008		109,008					
Admin & Prof Salaries	0.0039	505		505					
Classified Salaries		137		137					
Longevity Costs		6		6					
Merit Increases		20		20					
Vacation Sick Leave Charges			1,110	1,110				<u> </u>	
	0.5488	109,676	1,110	110,786					
502000 - Safety and Business Continuity 110-112700 - E&G Appropriations-Innovations in Medical Technol									
Classified Salaries	0.3250	20,537		20,537					
Longevity Costs	•	85		85					
Merit Increases		635		635					
Vacation Sick Leave Charges	*****	Anti-houseman in the salah make a salah sal	212	212	-			-	
	0,3250	21,257	212	21,469					
509000 - Sponsored Programs 110-112700 - E&G Appropriations-Innovations in Medical Technol				•					
Classified Salaries	7.1661	470,636		470,636					
Longevity Costs		6,798		6,798					
Merit Increases		14,250		14,250					
Vacation Sick Leave Charges	*		4,750	4,750		<u> </u>			
	7.1661	491,684	4,750	496,434					
522001 - IR-AAIR Academic Info Sys Adm 110-112700 - E&G Appropriations-Innovations in Medical Technol									
Classified Salaries	3.0575	209,252		209,252					
Longevity Costs		2,824		2,824		•			
Merit Increases		6,278		6,278					
Vacation Sick Leave Charges	New House Section Control of Cont	**************************************	2,156	2,156	,			***	
	3.0575	218,354	2,156	220,510					
522005 - IR-AAIR Operations 110-112700 - E&G Appropriations-Innovations in Medical Technol									
Admin & Prof Salaries	1.0000	170,988		170,988					
Classified Salaries	8.4466	557,369		557,369					
Longevity Costs		8,255		8,255					
Merit Increases		16,715		16,715					
Vacation Sick Leave Charges	-		7,284	7,284				***************************************	
	9.4466	753,327	7,284	760,611					

Research

Institute for Innovations in Med Tech

	FY20				FY21				
	FTE	Salaries & Wages	Other Expenses	Total	FTE	Salaries & Wages	Other Expenses	Total	
SubTot Faculty Salaries	21.4177	3,396,715		3,396,715					
SubTot Admin & Prof Salaries	1.9158	304,073		304,073					
SubTot Classified Salaries	77.0266	4,921,887		4,921,887					
SubTot Longevity Costs		47,369		47,369					
SubTot Wages Cost		40		40					
SubTot Merit Increases		53,585		53,585					
SubTot Vacation Sick Leave Charges Object Total	100.3601	8,723,669	86,468 86,468	86,468 8,810,137					

	FY20				FY21				
	FTE	Salaries & Wages	Other Expenses	Total	FTE	Salaries & Wages	Other Expenses	Total	
100999 - Ofc of Pres -NonReporting 110-112800 - E&G Appropriations-Institute for Nobel / Nat Acad					· · · · · · · · · · · · · · · · · · ·				
Classified Salaries	0.6000	30,575						•	
Vacation Sick Leave Charges			307	307				***************************************	
	0.6000	30,575	307	307					
350000 - BY-Department Administration 110-112800 - E&G Appropriations-Institute for Nobel / Nat Acad									
Faculty Salaries	3.0757	417,300							
Classified Salaries	0.8023	43,373						•	
Longevity Costs		1,621		*					
Merit Increases		1,341							
Vacation Sick Leave Charges			4,621	4,621			***************************************		
	3.8780	463,635	4,621	4,621		3003300000000000000000000000000000000		W	
350022 - BY-Lab Tambar 110-112800 - E&G Appropriations-Institute for Nobel / Nat Acad									
Faculty Salaries	0.4711	75,000							
Vacation Sick Leave Charges			750	750	,	· · · · · · · · · · · · · · · · · · ·		****	
	0.4711	75,000	750	750					
350026 - BY-Lab Yu 110-112800 - E&G Appropriations-Institute for Nobel / Nat Acad									
Faculty Salaries	1,0000	149,600							
Vacation Sick Leave Charges	,		1,496	1,496)+				
	1.0000	149,600	1,496	1,496		-			
351000 - BF-Department Administration 110-112800 - E&G Appropriations-Institute for Nobel / Nat Acad									
Faculty Salaries	0.6668	92,745							
Vacation Sick Leave Charges			928	928		***************************************			
	0.6668	92,745	928	928					
352000 - BP-Department Administration 110-112800 - E&G Appropriations-Institute for Nobel / Nat Acad									
Faculty Salaries	1.5519	234,250							
Admin & Prof Salaries	1.0000	89,611							
Classified Salaries	2.7500	183,290							
Longevity Costs		8,040							
Merit Increases		7,878							
Vacation Sick Leave Charges			5,071	5,071					
	5.3019	523,069	5,071	.5,071					

Research

	FY20					FY21			
	FTE	Salaries & Wages	Other Expenses	Total	FTE	Salaries & Wages	Other Expenses	Total	
352003 - BP-Lab Bai 110-112800 - E&G Appropriations-Institute for Nobel / Nat Acad									
Faculty Salaries	0.6385	74,645							
Vacation Sick Leave Charges			747	747					
	0.6385	74,645	747	747					
352004 - BP-Lab Erzberger 110-112800 - E&G Appropriations-Institute for Nobel / Nat Acad									
Faculty Salaries	0.6464	77,245							
Vacation Sick Leave Charges			773	773					
	0.6464	77,245	773	773					
352005 - BP-Lab Frederick 110-112800 - E&G Appropriations-Institute for Nobel / Nat Acad	·								
Faculty Salaries	0.6514	78,945							
Vacation Sick Leave Charges			790	790					
	0.6514	78,945	790	790					
352008 - BP-Lab Jaqaman 110-112800 - E&G Appropriations-Institute for Nobel / Nat Acad									
Faculty Salaries	0.7140	83,250							
Vacation Sick Leave Charges			834	834					
	0.7140	83,250	834	834					
352013 - BP-Lab Rosenbaum 110-112800 - E&G Appropriations-Institute for Nobel / Nat Acad									
Faculty Salaries	0.5081	75,000							
Vacation Sick Leave Charges		***************************************	750	750	<u> </u>			****	
	0.5081	75,000	750	750				27	

Research

		F	Y20			۴۱	/ 21	
	gian ingan gami	Salaries &	Other	-	pro	Salaries &	Other	
353000 - CB-Department Administration 110-112800 - E&G Appropriations-Institute for Nobel / Nat Acad	FTE	Wages	Expenses	Total	FTE	Wages	Expenses	Total
Faculty Salaries	1.3764	174,148						
Vacation Sick Leave Charges			1,742	1,742				
353005 - CB-Lab Conacci-Sorrell 110-112800 - E&G Appropriations-Institute for Nobel / Nat Acad	1.3764	174,148	1,742	1,742	Andreas and the same and the sa	**************************************		
Faculty Salaries	0.6235	74,255						
Vacation Sick Leave Charges		***************************************	743	743	-			
353009 - CB-Lab Friedman 110-112800 - E&G Appropriations-Institute for Nobel / Nat Acad	0.6235	74,255	743	743				desired the state of the state
Faculty Salaries	0.6472	80,000						
Vacation Sick Leave Charges	·		800	800	•	-	***************************************	<u> </u>
353015 - CB-Lab Mukhopadhyay 110-112800 - E&G Appropriations-Institute for Nobel / Nat Acad	0.6472	80,000	800	800				
Faculty Salaries	1.0000	123,600						
Vacation Sick Leave Charges	1.0000	123,600	1,236 1,236	1,236 1,236				
353020 - CB-Lab Woodruff 110-112800 - E&G Appropriations-Institute for Nobel / Nat Acad								
Faculty Salaries	0.6472	73,333						
Vacation Sick Leave Charges			734	734		·		
355000 - IC-Department Administration 110-112800 - E&G Appropriations-Institute for Nobel / Nat Acad	0.6472	73,333	734	734			<u> </u>	-
Faculty Salaries	0.5353	179,496						
Admin & Prof Salaries	0.4029	45,346						
Longevity Costs	5.7525	1,652						
Vacation Sick Leave Charges		1,002	2,248	2,248				
,	0.9382	226,494	2,248	2,248				

Research

		FY	/20			FY	21	
	FTE	Salaries & Wages	Other Expenses	Total	FTE	Salaries & Wages	Other Expenses	Total
355010 - IC-Lab Reese Tiffany 110-112800 - E&G Appropriations-Institute for Nobel / Nat Acad	-	***************************************						
Faculty Salaries	0.5767	74,911						
Vacation Sick Leave Charges			749	749	*****			
	0.5767	74,911	749	749				
355014 - IC-Lab Yan 110-112800 - E&G Appropriations-Institute for Nobel / Nat Acad								
Faculty Salaries	0.4905	75,000						
Vacation Sick Leave Charges			750	750	*****			
	0.4905	75,000	750	750				
355015 - IC-Lab Orchard 110-112800 - E&G Appropriations-Institute for Nobel / Nat Acad								
Faculty Salaries	0.6332	75,984						
Vacation Sick Leave Charges			760	760				
	0.6332	75,984	760	760				
356000 - MB-Department Administration 110-112800 - E&G Appropriations-Institute for Nobel / Nat Acad								
Faculty Salaries	1.0000	207,000						
Vacation Sick Leave Charges			2,070	2,070		4-44-44-44-44-44-44-44-44-44-44-44-44-4		
	1.0000	207,000	2,070	2,070				

Research

	FY20 FY21						
FTE	Salaries & Wages	Other Expenses	Total	FTE	Salaries & Wages	Other Expenses	Total
0.5666	64,308						
<u></u>		643	643				
0.5666	64,308	643	643				
	·						
0.5823	75,000						
	Value court and a second decrease in the seco	750	750				
0.5823	75,000	750	750				
*							
0.5934	75,000						
		750	750				
0.5934	75,000	750	750				
1.5227	284,333						
1.4765	108,550						
	3,436		•				
	3,256						
<u>,</u>		3,962	3,962		***************************************		
2.9992	399,575	3,962	3,962				
	0.5666 0.5823 0.5823 0.5934 0.5934 1.5227 1.4765	Salaries & Wages 0.5666 64,308 0.5666 64,308 0.5823 75,000 0.5823 75,000 0.5934 75,000 1.5227 284,333 1.4765 108,550 3,436 3,256	FTE Salaries & Wages Other Expenses 0.5666 64,308 643 0.5666 64,308 643 0.5823 75,000 750 0.5934 75,000 750 0.5934 75,000 750 1.5227 284,333 1.4765 108,550 3,436 3,256 3,962	FTE Salaries & Wages Other Expenses Total 0.5666 64,308 643 643 0.5823 75,000 750 750 0.5823 75,000 750 750 0.5934 75,000 750 750 0.5934 75,000 750 750 1.5227 284,333 1.4765 108,550 3,436 3,256 3,962 3,962	FTE Salaries & Wages Other Expenses Total FTE 0.5666 64,308 643 643 0.5823 75,000 750 750 0.5823 75,000 750 750 0.5934 75,000 750 750 0.5934 75,000 750 750 1.5227 284,333 1.4765 108,550 3,436 3,256 3,962 3,962	FTE Salaries & Wages Other Expenses Total FTE Salaries & Wages 0.5666 64,308 643 643 0.5823 75,000 750 750 0.5823 75,000 750 750 0.5934 75,000 750 750 0.5934 75,000 750 750 1.5227 284,333 1.4765 108,550 3,436 3,256 3,962 3,962	FTE Salaries & Wages Other Expenses Total FTE Salaries & Wages Other Expenses 0.5666 64,308 643

Research

		F	/20			F	Y21	
		Salaries &	Other			Salaries &	Other	
357007 - ML-Lab Douglas	FTE	Wages	Expenses	Total	<u>FTE</u>	Wages	Expenses	Total
110-112800 - E&G Appropriations-Institute for Nobel / Nat Acad								
Faculty Salaries	0,4387	52,248						
Vacation Sick Leave Charges			523	523				
	0.4387	52,248	523	523				·
357017 - ML-Lab Olson 110-112800 - E&G Appropriations-Institute for Nobel / Nat Acad								
Faculty Salaries	0.9400	112,100						
Vacation Sick Leave Charges			1,121	1,121	<u> </u>			****
	0.9400	112,100	1,121	1,121				
357021 - ML-Lab Wu 110-112800 - E&G Appropriations-Institute for Nobel / Nat Acad								
Faculty Salaries	0.6921	77,520						
Vacation Sick Leave Charges			776	776				
	0.6921	77,520	776	776				
358000 - MO-Department Administration 110-112800 - E&G Appropriations-Institute for Nobel / Nat Acad								
Faculty Salaries	0.6117	69,312						
Vacation Sick Leave Charges	-		694	694				
	0.6117	69,312	694	694	-			
358004 - MO-Lab Herz 110-112800 - E&G Appropriations-Institute for Nobel / Nat Acad								
Faculty Salaries	0.3075	74,255						
Classified Salaries	1.1338	95,511						
Longevity Costs		2,699						
Merit Increases		2,785						
Vacation Sick Leave Charges		***************************************	1,699	1,699	**************************************			
	1,4413	175,250	1,699	1,699				
359000 - NR-Department Administration 110-112800 - E&G Appropriations-Institute for Nobel / Nat Acad								
Faculty Salaries	0.5869	75,000						
Vacation Sick Leave Charges			750	750			***************************************	
	0.5869	75,000	750	750			***************************************	
359018 - NR-Lab Volk 110-112800 - E&G Appropriations-Institute for Nobel / Nat Acad								
Faculty Salaries	4.3042	571,622						
Vacation Sick Leave Charges			5,719	<u>5,719</u>				
	4.3042	571,622	5,719	5,719				

Research

		F	Y 20			F	/21	
	FTE	Salaries & Wages	Other Expenses	Total	FTE	Salaries & Wages	Other Expenses	Total
360000 - RX-Department Administration 110-112800 - E&G Appropriations-Institute for Nobel / Nat Acad								
Faculty Salaries	1.1638	194,405						
Admin & Prof Salaries	0.0897	9,080						
Classified Salaries	0.2945	13,895						
Longevity Costs		489						
Merit Increases		689						
Vacation Sick Leave Charges	1.5480	218,558	2,178 2,178	2,178 2,178				
360004 - RX-Lab Collins 110-112800 - E&G Appropriations-Institute for Nobel / Nat Acad					-			
Faculty Salaries	0.7500	97,500						
Vacation Sick Leave Charges	***	degrada de la composição	975	975	·	***************************************		
	0.7500	97,500	975	975			***************************************	
361010 - PI-Lab Sieber 110-112800 - E&G Appropriations-Institute for Nobel / Nat Acad								
Faculty Salaries	0.8868	105,000						
Vacation Sick Leave Charges			1,050	1,050		 	-	
	0.8868	105,000	1,050	1,050	<u></u>			
363002 - AZ-Joachimiak Lab 110-112800 - E&G Appropriations-Institute for Nobel / Nat Acad								
Faculty Salaries	0.5194	62,745						
Vacation Sick Leave Charges			628	628				
state of the state	0.5194	62,745	628	628			-	
366001 - GE-Lab Beutler 110-112800 - E&G Appropriations-Institute for Nobel / Nat Acad								
Admin & Prof Salaries	0.8632	103,997						
Classified Salaries	3.0000	216,071						
Longevity Costs		7,262						
Merit Increases		9,602						
Vacation Sick Leave Charges			3,307	3,307				
	3,8632	336,932	3,307	3,307	-	-		

Research

	F	Y20		FY21					
FTE	Salaries & Wages	Other Expenses	Total	FTE	Salaries & Wages	Other Expenses	Total		
0.6290	74,916								
· · · · · · · · · · · · · · · · · · ·		744	744						
0.6290	74,916	744	744						
0.6565	85,012								
	***	851	851			· · · · · · · · · · · · · · · · · · ·	****		
0.6565	85,012	851	851	-	*****				
0.5951	75,000								
		750	750		***************************************	***************************************			
0.5951	75,000	750	750						
0.3300	84,161								
		843	843						
0.3300	84,161	843	843						
					•				
0.6118	69,312								
4	no markama santa na manana	694	694						
0.6118	69,312	694	694						
	0.6290 0.6290 0.6565 0.6565 0.5951 0.3300 0.3300 0.6118	FTE Salaries & Wages 0.6290 74,916 0.6290 74,916 0.6565 85,012 0.6565 85,012 0.5951 75,000 0.3300 84,161 0.3300 84,161 0.6118 69,312	FTE Wages Expenses 0.6290 74,916 744 0.6290 74,916 744 0.6565 85,012 851 0.5951 75,000 750 0.5951 75,000 750 0.3300 84,161 843 0.3300 84,161 843 0.6118 69,312 694	FTE Salaries & Wages Other Expenses Total 0.6290 74,916 744 744 0.6290 74,916 744 744 0.6565 85,012 851 851 0.6565 85,012 851 851 0.5951 75,000 750 750 0.5951 75,000 750 750 0.3300 84,161 843 843 0.3300 84,161 843 843 0.6118 69,312 694 694	FTE Salaries & Wages Other Expenses Total FTE 0.6290 74,916 744 744 744 0.6290 74,916 744 744 744 0.6565 85,012 851 851 0.5951 75,000 750 750 0.5951 75,000 750 750 0.3300 84,161 843 843 0.3300 84,161 843 843 0.6118 69,312 694 694	FTE Salaries & Wages Other Expenses Total FTE Salaries & Wages 0.6290 74,916 744 744 744 0.6290 74,916 744 744 744 0.6565 85,012 851 851 0.6565 85,012 851 851 0.5951 75,000 750 750 0.5951 75,000 750 750 0.3300 84,161 843 843 0.3300 84,161 843 843 0.6118 69,312 694 694	FTE Salaries & Wages Other Expenses Total FTE Salaries & Wages Other Expenses 0.6290 74,916 744		

Research

		FY	(20			FY	(21	
	FTE	Salaries & Wages	Other Expenses	Total	FTE	Salaries & Wages	Other Expenses	Total
418010 - OB-Green Center Reproductive 110-112800 - E&G Appropriations-Institute for Nobel / Nat Acad								
Faculty Salaries	1.8268	220,810						
Vacation Sick Leave Charges	1.8268	220,810	2,203 2,203	2,203 2,203	a an article and in the second and a second		Carried Control of the Control of th	
426014 - PY-Lab Kitamura 110-112800 - E&G Appropriations-Institute for Nobel / Nat Acad						2000 CONT. CONT. 2000 CONT.		
Faculty Salaries	0.6614	85,984						
Vacation Sick Leave Charges	0.6614	85,984	<u>860</u> 860	860 860				
426016 - PY-Lab Madabhushi 110-112800 - E&G Appropriations-Institute for Nobel / Nat Acad								
Faculty Salaries	0.6614	85,984						
Vacation Sick Leave Charges	0.6614	85,984	860 860	860 860			·	Market and the second s

Research

		F`	Y 20			FY	21	
	FTE	Salaries & Wages	Other Expense	Total	FTE	Salaries & Wages	Other Expenses	Total
SubTot Faculty Salaries	37,8920	5,267,234		5,267,234				
SubTot Admin & Prof Salaries	2.3558	248,034		248,034				
SubTot Classified Salaries	10.0571	691,265		691,265				
SubTot Longevity Costs		25,199		25,199				
SubTot Merit Increases		25,551		25,551				
SubTot Vacation Sick Leave Charges Object Total	50.3049	6,257,283	62,229 62,229	62,229 6,319,512			***************************************	

Research

Special Item - Center for Advanced Radiation Therapy

		F	Y20			FY2	21	
	FTE	Salaries & Wages	Other Expenses	Total	FTE	Salaries & Wages	Other Expenses	Total
427000 - RO-Department Administration 110-111400 - E&G Appropriations-Center for Adv Radiation Thera								
Faculty Salaries			***************************************		<u>1.6487</u> 1.6487	672,927 672,927		672,927 672,927
211999 - Provost-NonReporting 110-111400 - E&G Appropriations-Center for Adv Radiation Thera					1.0407	012,321		
Classified Salaries					3.3158 3.3158	215,529 215,529		215,529 215,529
100999 - Ofc of Pres -NonReporting 110-111400 - E&G Appropriations-Center for Adv Radiation Thera								
Faculty Salaries	3.3300	500,000		500,000				
Classified Salaries	6.7161	402,970		402,970				
Vacation Sick Leave Charges	10.0461	902,970	9,030 9,030	9,030 912,000				

Research

Special Item - Center for Advanced Radiation Therapy

		F	Y20		FY21				
	FTE	Salaries & Wages	Other Expenses	Total	FTE	Salaries & Wages	Total		
SubTot Faculty Salaries	3.3300	500,000		500,000	1.6487	672,927	672,927		
SubTot Classified Salaries	6.7161	402,970		402,970	3.3158	215,529	215,529		
SubTot Vacation Sick Leave Charges Object Total	10.0461	902,970	9,030 9,030	9,030 912,000	4.9645	888,456	888,456		

		FY	/20		FY21			
	FTE	Salaries & Wages	Other Expenses	Total	FTE	Salaries & Wages	Other Expenses	Total
100999 - Ofc of Pres -NonReporting 110-112900 - E&G Appropriations-Metroplex Comp Med Imaging Cen	1-14_	vvages	Lapenses	Total		vvages	LAPENOCO	Total
Faculty Salaries	0.5060	63,244		63,244				
Vacation Sick Leave Charges	***************************************		632	632			***************************************	
352000 - BP-Department Administration 110-112900 - E&G Appropriations-Metroplex Comp Med Imaging Cen	0.5060	63,244	632	63,876				
Faculty Salaries	0.9204	97,251		97,251				
Classified Salaries	3.3024	185,395		185,395				
Longevity Costs		1,784		1,784				
Merit Increases		2,598		2,598				
Vacation Sick Leave Charges			2,856	2,856		-		
	4.2228	287,028	2,856	289,884	<u> </u>			
352002 - BP-Core Tomchick 110-112900 - E&G Appropriations-Metroplex Comp Med Imaging Cen								
Faculty Salaries	2.4958	261,358		261,358				,
Vacation Sick Leave Charges	***************************************		2,614	2,614		<u></u>		
	2.4958	261,358	2,614	263,972				
353000 - CB-Department Administration 110-112900 - E&G Appropriations-Metroplex Comp Med Imaging Cen								
Faculty Salaries	4.6452	632,788		632,788				
Admin & Prof Salaries	0.6943	74,635		74,635				
Classified Salaries	2.2801	168,750		168,750				
Longevity Costs		2,949		2,949				
Wages Cost	2.6221	91,775		91,775				
Merit Increases		7,818		7,818				
Vacation Sick Leave Charges	· · · · · · · · · · · · · · · · · · ·		9,707	9,707				
	10.2417	978,715	9,707	988,422			-	

Research

		F	/ 20			FY.	/ 21	
	FTE	Salaries & Wages	Other Expenses	Total	FTE	Salaries & Wages	Other Expenses	Total
353001 - CB-Core EMCF 110-112900 - E&G Appropriations-Metroplex Comp Med Imaging Cen		vvages	<u> </u>	Total	115	vvages	Expenses	Total
Classified Salaries	0.9321	53,238		53,238				
Longevity Costs		447		447				
Merit Increases		1,598		1,598				
Vacation Sick Leave Charges		,	548	548				
-	0.9321	55,283	548	55,831			****	
353002 - CB-Core LCIF 110-112900 - E&G Appropriations-Metroplex Comp Med Imaging Cen	4		'					
Classified Salaries	0.5646	27,077		27,077				
Longevity Costs		203		203				
Merit Increases		812		812				
Vacation Sick Leave Charges			279	279				
	0.5646	28,092	279	28,371				
357000 - ML-Department Administration 110-112900 - E&G Appropriations-Metroplex Comp Med Imaging Cen								
Faculty Salaries	0.9957	232,504		232,504				
Classified Salaries	0.4007	15,092		15,092				
Longevity Costs		772		772				
Merit Increases		453		453				
Vacation Sick Leave Charges	****		2,481	2,481	***************************************			
	1.3964	248,821	2,481	251,302				
360000 - RX-Department Administration 110-112900 - E&G Appropriations-Metroplex Comp Med Imaging Cen								
Faculty Salaries	0.1246	25,496		25,496				
Classified Salaries	0.8239	59,027		59,027				
Longevity Costs		1,439		1,439				
Merit Increases		1,771		1,771				
Vacation Sick Leave Charges			863	863		·	WWW.data.	
	0.9485	87,733	863	88,596			***************************************	

Research

		F	/20			F`	/ 21	
		Salaries &	Other	T : 1		Salaries &	Other	
361013 - PI-Lab Yin	FTE	Wages	Expenses	Total	FTE	Wages	Expenses	Total
110-112900 - E&G Appropriations-Metroplex Comp Med Imaging Cen								
Faculty Salaries	0.2464	46,737		46,737				
Classified Salaries	2.4287	125,427		125,427				
Longevity Costs		2,900		2,900				
Merit Increases		3,763		3,763				
Vacation Sick Leave Charges			1,760	1,760				
	2.6751	178,827	1,760	180,587				
362000 - Al-Center Administration 110-112900 - E&G Appropriations-Metroplex Comp Med Imaging Cen								
Faculty Salaries	6.1680	688,319		688,319				
Admin & Prof Salaries	1.0000	105,000	•	105,000				
Classified Salaries	6.3277	320,650		320,650				
Longevity Costs		7,394		7,394				
Vacation Sick Leave Charges			11,148	11,148		·		
001000 110 0 11 11 11 11	13.4957	1,121,363	11,148	1,132,511			Transaction of the Control of the Co	
364000 - MD-Center Administration 110-112900 - E&G Appropriations-Metroplex Comp Med Imaging Cen								
Faculty Salaries	0.3204	60,976		60,976				
Vacation Sick Leave Charges	<u></u>	· · · · · · · · · · · · · · · · · · ·	610	610				
27/22 200 200 200 200 200 200 200 200 200	0.3204	60,976	610	61,586				
371000 - SCC-Center Administration 110-112900 - E&G Appropriations-Metroplex Comp Med Imaging Cen								
Faculty Salaries	0.1520	38,062		38,062				
Classified Salaries	3,0000	161,939		161,939				
Longevity Costs		2,240	*	2,240				
Vacation Sick Leave Charges	***************************************		1,999	1,999			****	
410000 - AN-Department Administration 110-112900 - E&G Appropriations-Metroplex Comp Med Imaging Cen	3.1520	202,241	1,999	204,240				
Faculty Salaries	0.0658	8,880		8,880				
Classified Salaries	3,0362	107,774		107,774				
Longevity Costs		2,421		2,421				
Merit Increases		3,232		3,232				
Vacation Sick Leave Charges			1,170	1,170				
	3.1020	122,307	1,170	123,477				

Research

		F	120			F۱	/ 21	
	FTE	Salaries & Wages	Other Expenses	Total	FTE	Salaries & Wages	Other Expenses	Total
412000 - DE-Department Administration 110-112900 - E&G Appropriations-Metroplex Comp Med Imaging Cen								
Faculty Salaries	0.3129	73,176		73,176				
Classified Salaries	0.2563	20,292		20,292				
Longevity Costs		174		174				
Merit Increases		609		609				
Vacation Sick Leave Charges			942	942			·	
	0.5692	94,251	942	95,193			Mary and the same of the same	
415000 - IM-Department Administration 110-112900 - E&G Appropriations-Metroplex Comp Med Imaging Cen								
Faculty Salaries	1.3172	317,432		317,432				
Classified Salaries	1,0309	71,423		71,423				
Longevity Costs		776		776				
Merit Increases		2,143		2,143				
Vacation Sick Leave Charges			3,911	3,911				
	2.3481	391,774	3,911	395,685				
417000 - NE-Department Administration 110-112900 - E&G Appropriations-Metroplex Comp Med Imaging Cen								
Faculty Salaries	0.2521	55,628		55,628				
Vacation Sick Leave Charges			556	556			**************************************	
	0.2521	55,628	556	56,184				
419000 - OP-Department Administration 110-112900 - E&G Appropriations-Metroplex Comp Med Imaging Cen								
Faculty Salaries	0.0410	7,129		7,129				
Classified Salaries	0.4356	31,014		31,014				
Longevity Costs		287		287				
Merit Increases		930		930				
Vacation Sick Leave Charges			391	391				
	0.4766	39,360	391	39,751				

Research

		FY	′20			F)	/21	
		Salaries &	Other			Salaries &	Other	_ , .
topoère DAA se de C. D. H. Lee I	FTE	Wages	Expenses	Total	FTE	Wages	Expenses	Total
422005 - PA-Investigative Pathology 110-112900 - E&G Appropriations-Metroplex Comp Med Imaging Cen								
Faculty Salaries	0.2377	69,732		69,732				
Classified Salaries	0.1438	6,033		6,033				
Longevity Costs		273		273				
Merit Increases		181		181				
Vacation Sick Leave Charges			761	761		,		·
	0.3815	76,219	761	76,980	***************************************		***************************************	
426000 - PY-Department Administration 110-112900 - E&G Appropriations-Metroplex Comp Med Imaging Cen								
Faculty Salaries	1.1298	264,732		264,732				
Classified Salaries	4.1200	231,423		231,423				
Longevity Costs		2,606		2,606				
Merit Increases		6,941		6,941				
Vacation Sick Leave Charges			4,963	4,963				
	5.2498	505,702	4,963	510,665				
426022 - PY-Lab Tamminga 110-112900 - E&G Appropriations-Metroplex Comp Med Imaging Cen		<u>,</u>						
Faculty Salaries	1.6421	204,397		204,397				
Vacation Sick Leave Charges			2,044	2,044	<u> </u>			
	1.6421	204,397	2,044	206,441				
428000 - RA-Department Administration 110-112900 - E&G Appropriations-Metroplex Comp Med Imaging Cen								
Faculty Salaries	2.6396	541,560		541,560				
Classified Salaries	0.8945	85,160		85,160				
Longevity Costs		487		487			•	
Merit Increases		2,555		2,555				
Vacation Sick Leave Charges			6,293	6,293	who	·		
	3.5341	629,762	6,293	636,055				

Research

		F	Y20			FY	/21	
	FTE	Salaries & Wages	Other Expenses	Total	FTE	Salaries & Wages	Other Expenses	Total
SubTot Faculty Salaries	24.2127	3,689,401		3,689,401				
SubTot Admin & Prof Salaries	1.6943	179,635		179,635				
SubTot Classified Salaries	29.9775	1,669,714		1,669,714				
SubTot Longevity Costs		27,152		27,152				
SubTot Wages Cost	2.6221	91,775		91,775				
SubTot Merit Increases		35,404		35,404				
SubTot Vacation Sick Leave Charges			56,528	56,528				
Object Total	58.5066	5,693,081	56,528	5,749,609				

		FY	20			FY	′21	
		Salaries &	Other	T-1-1		Salaries &	Other	T. 4-1
100999 - Ofc of Pres -NonReporting	TE	Wages	Expenses	Total	FTE	Wages	Expenses	Total
110-111900 - E&G Appropriations-Center for Obesity, Diab. & Me								
Faculty Salaries	1.0000	124,297		124,297				
Classified Salaries	1.2500	75,000		75,000				
Vacation Sick Leave Charges			1,993	1,993		****		
	2.2500	199,297	1,993	201,290	-			***************************************
350000 - BY-Department Administration 110-111900 - E&G Appropriations-Center for Obesity, Diab. & Me								
Faculty Salaries	0.6116	192,765		192,765				
Classified Salaries	0.6429	43,199	•	43,199				
Longevity Costs		481		481				
Merit Increases		1,296		1,296				
Vacation Sick Leave Charges		****	2,373	2,373				
	1.2545	237,741	2,373	240,114	rando e ancesar de la comença de			
353000 - CB-Department Administration 110-111900 - E&G Appropriations-Center for Obesity, Diab. & Me	•							
Faculty Salaries	0.4425	112,676		112,676				
Admin & Prof Salaries	0.2416	25,972		25,972				
Classified Salaries	1.1061	86,169		86,169				
Longevity Costs		2,847		2,847				
Merit Increases		2,578		2,578				
Vacation Sick Leave Charges			2,274	2,274		 	<u> </u>	
	1.7902	230,242	2,274	232,516				
357000 - ML-Department Administration 110-111900 - E&G Appropriations-Center for Obesity, Diab. & Me								
Faculty Salaries	0.4469	78,756		78,756				
Classified Salaries	0.0057	313		313				
Vacation Sick Leave Charges			791	791			<u> </u>	***************************************
	0.4526	79,069	791	79,860				

Research

		FY	20			FY	′21	
		Salaries &	Other			Salaries &	Other	
358004 - MO-Lab Herz	TE	Wages	Expenses	Total	FTE	Wages	Expenses	Total
110-111900 - E&G Appropriations-Center for Obesity, Diab, & Me								
Faculty Salaries	3.1365	345,012		345,012				
Classified Salaries	1.9882	159,344		159,344				
Longevity Costs		1,891		1,891				
Merit Increases		4,780		4,780				
Vacation Sick Leave Charges			5,092	5,092				
	5.1247	511,027	5,092	516,119				
360000 - RX-Department Administration 110-111900 - E&G Appropriations-Center for Obesity, Diab. & Me								
Faculty Salaries	0.4671	74,022		74,022				
Admin & Prof Salaries	0.4920	49,818	•	49,818				
Classified Salaries	2.8614	145,084		145,084				
Longevity Costs		2,143		2,143				
Merit Increases		4,359		4,359				
Vacation Sick Leave Charges			2,733	2,733				
	3.8205	275,426	2,733	278,159				
361013 - PI-Lab Yin 110-111900 - E&G Appropriations-Center for Obesity, Diab. & Me								
Faculty Salaries	0.8066	139,878		139,878				
Classified Salaries	0.6445	29,331		29,331				
Longevity Costs		336		336				
Merit Increases		880		880				
Vacation Sick Leave Charges	******		1,702	1,702				
	1.4511	170,425	1,702	172,127				
370000 - HG-Center Administration 110-111900 - E&G Appropriations-Center for Obesity, Diab. & Me		,						
Faculty Salaries	1.6578	317,940		317,940				
Admin & Prof Salaries	0.2021	47,331		47,331				
Longevity Costs		582		582				
Vacation Sick Leave Charges		****	3,668	3,668				
	1.8599	365,853	3,668	369,521			****	

Research

		FY	20			F	/ 21	
	TE	Salaries & Wages	Other Expenses	Total	FTE	Salaries & Wages	Other Expenses	Total
415000 - IM-Department Administration 110-111900 - E&G Appropriations-Center for Obesity, Diab. & Me	······································							
Faculty Salaries	13,4177	2,466,312		2,466,312				
Classified Salaries	10.4558	688,165		688,165				
Longevity Costs		15,870		15,870				
Merit Increases		20,645		20,645				
Vacation Sick Leave Charges	23.8735	3,190,992	31,754 31,754	31,754 3,222,746	·		per constitution and the second secon	
417000 - NE-Department Administration 110-111900 - E&G Appropriations-Center for Obesity, Diab. & Me								
Faculty Salaries	0.2621	59,496		59,496				
Classified Salaries	0.8592	70,983	•	70,983				
Longevity Costs		1,470		1,470				
Merit Increases		2,129		2,129				
Vacation Sick Leave Charges			1,327	1,327				
	1,1213	134,078	1,327	135,405				
418000 - OB-Department Administration 110-111900 - E&G Appropriations-Center for Obesity, Diab. & Me								
Faculty Salaries	1.1824	232,584		232,584				
Classified Salaries	3.3538	182,902	ē	182,902				
Longevity Costs		7,932		7,932				
Merit Increases		5,487		5,487				
Vacation Sick Leave Charges		***************************************	4,210	4,210				4
	4.5362	428,905	4,210	433,115			· 2000/08/04/04/04/04/04/04	
419000 - OP-Department Administration 110-111900 - E&G Appropriations-Center for Obesity, Diab. & Me								
Faculty Salaries	0.0182	5,424		5,424				
Classified Salaries	1.2862	74,405		74,405				
Longevity Costs		591		591.				
Merit Increases		2,232		2,232				
Vacation Sick Leave Charges			821	821				
	1.3044	82,652	821	83,473				

Research

		FY	20			FY	21	
		Salaries &	Other			Salaries &	Other	
422005 - PA-Investigative Pathology	TE	Wages	Expenses	Total	FTE	Wages	Expenses	Total
110-111900 - E&G Appropriations-Center for Obesity, Diab. & Me								
Faculty Salaries	0.8381	190,092		190,092				
Classified Salaries	1.9915	106,534		106,534				
Longevity Costs		4,695		4,695				
Merit Increases		3,196		3,196				·
Vacation Sick Leave Charges			2,999	2,999		***************************************		
	2.8296	304,517	2,999	307,516				
423007 - PD-Endocrinology 110-111900 - E&G Appropriations-Center for Obesity, Diab. & Me								
Faculty Salaries	0.9416	198,036		198,036				
Classified Salaries	0.2215	11,076		11,076				
Longevity Costs		18		18				
Merit Increases		332		332				
Vacation Sick Leave Charges			2,091	2,091				
	1.1631	209,462	2,091	211,553				
426000 - PY-Department Administration 110-111900 - E&G Appropriations-Center for Obesity, Diab. & Me								
Faculty Salaries	0.3604	77,772		77,772				
Vacation Sick Leave Charges		***************************************	778	778		 		
	0.3604	77,772	778	78,550				
429009 - SY-Bariatric Surgery 110-111900 - E&G Appropriations-Center for Obesity, Diab. & Me								
Faculty Salaries	0.6188	279,196		279,196				
Classified Salaries	0.4169	54,000		54,000				
Longevity Costs		300.		300				
Merit Increases		1,620		1,620				
Vacation Sick Leave Charges	Name and a second as a second	-	3,349	3,349				
	1.0357	335,116	3,349	338,465				

Research

		F	Y20			FY	′21	4
	FTE	Salaries & Wages	Other Expenses	Total	FTE	Salaries & Wages	Other Expenses	Total
SubTot Faculty Salaries	26.2083	4,894,258		4,894,258				
SubTot Admin & Prof Salaries	0.9357	123,121		123,121				
SubTot Classified Salaries	27.0837	1,726,505		1,726,505				
SubTot Longevity Costs		39,156		39,156				
SubTot Merit Increases		49,534		49,534				
SubTot Vacation Sick Leave Charges Object Total	54.2277	6,832,574	67,955 67,955	67,955 6,900,529		-	***************************************	

Research

Special Item - Center for Treatment and Research on Sickle Cell Disease

		FY	/20			FY	/ 21	
	FTE	Salaries &	Other	Total	FTE	Salaries &	Other	T-4-1
350000 - BY-Department Administration 110-112500 - E&G Appropriations-Center for Treatment of Sickle	F!C	Wages	Expenses	TOTAL	FIE	Wages	Expenses	Total
Faculty Salaries	1.0000	60,000		60,000				
Vacation Sick Leave Charges			600	600			·····	
	1.0000	60,000	600	60,600				- Daniel - Company
353000 - CB-Department Administration 110-112500 - E&G Appropriations-Center for Treatment of Sickle								
Faculty Salaries	0.6800	75,000		75,000				
Vacation Sick Leave Charges			750	750				
	0.6800	75,000	750	75,750			<u> </u>	
415000 - IM-Department Administration 110-112500 - E&G Appropriations-Center for Treatment of Sickle								
Faculty Salaries	0.9162	208,032		208,032				
Classified Salaries	2.8644	217,896		217,896				
Longevity Costs		3,954		3,954				
Merit Increases		6,537		6,537				
Vacation Sick Leave Charges	***************************************		4,325	4,325				
	3.7806	436,419	4,325	440,744				
418000 - OB-Department Administration 110-112500 - E&G Appropriations-Center for Treatment of Sickle								
Faculty Salaries	0.2458	90,000		90,000				
Vacation Sick Leave Charges	***		900	900				
	0.2458	90,000	900	90,900				

Research

Special Item - Center for Treatment and Research on Sickle Cell Disease

		FY	/20			F	′21	
		Salaries &	Other			Salaries &	Other	
	FTE	Wages	Expenses	Total	FTE	Wages	Expenses	Total
422005 - PA-Investigative Pathology 110-112500 - E&G Appropriations-Center for Treatment of Sickle								
Faculty Salaries	0.1534	45,000		45,000				
Vacation Sick Leave Charges			450	450				
	0.1534	45,000	450	45,450				
423011 - PD-Hematology and Oncology 110-112500 - E&G Appropriations-Center for Treatment of Sickle								
Faculty Salaries	1.3886	316,896		316,896				
Classified Salaries	1.5827	79,195		79,195				
Longevity Costs		1,083		1,083				
Merit Increases		911		911				
Vacation Sick Leave Charges			3,986	3,986				
	2.9713	398,085	3,986	402,071				

Research

Special Item - Center for Treatment and Research on Sickle Cell Disease

		FY20				FY	21	
	FTE	Salaries & Wages	Other Expenses	Total	FTE	Salaries & Wages	Other Expenses	Total
SubTot Faculty Salaries	4.3840	794,928		794,928				
SubTot Classified Salaries	4.4471	297,091		297,091				
SubTot Longevity Costs		5,037		5,037				
SubTot Merit Increases		7,448		7,448				
SubTot Vacation Sick Leave Charges Object Total	8.8311	1,104,504	11,011 11,011	11,011 1,115,515				

		F١	/20		FY21			
	FTE	Salaries & Wages	Other Expenses	Total	FTE	Salaries & Wages	Other Expenses	Total
100999 - Ofc of Pres -NonReporting 110-111000 - E&G Appropriations-Tx Inst for Brain Injury and R	P I have	110900		Total				
Faculty Salaries	6.6667	1,000,000		1,000,000				
Classified Salaries	5.0683	394,441		394,441				
Vacation Sick Leave Charges			13,949	13,949				
Restricted Costs			1,125,000	1,125,000				
	11.7350	1,394,441	1,138,949	2,533,390				
211999 - Provost-NonReporting 110-111000 - E&G Appropriations-Tx Inst for Brain Injury and R								
Classified Salaries	***************************************	***************************************			9.5187	618,717		618,717
		<u> </u>		· · · · · · · · · · · · · · · · · · ·	9.5187	618,717	1999 (1994 (618,717
300000 - Medical School Deans Office 110-111000 - E&G Appropriations-Tx Inst for Brain Injury and R								
Restricted Costs			<u> </u>				1,125,000	1,125,000
312000 - CTR UTSW ODL Brain Inst Admin 110-111000 - E&G Appropriations-Tx Inst for Brain Injury and R							1,125,000	1,125,000
Faculty Salaries					2.5000	673,000		673,000
Admin & Prof Salaries					2.9833	685,345		685,345
Classified Salaries					6.6000	739,098		739,098
Longevity Costs						7,564		7,564
					12.0833	2,105,007		2,105,007
312003 - ODL-Lab-Dauer 110-111000 - E&G Appropriations-Tx.Inst for Brain Injury and R								
Faculty Salaries					2.0000	169,900		169,900
Classified Salaries					2.0000	79,000		79,000
Longevity Costs						20		20
351000 - BF-Department Administration 110-111000 - E&G Appropriations-Tx Inst for Brain Injury and R		Market Control of the			4.0000	248,920		248,920
Faculty Salaries	0.3335	101,356		101,356	0.5336	48,924		48,924
Classified Salaries	5.2158	414,303		414,303	1.0000	60,000		60,000
Longevity Costs		628		628				
Merit Increases		12,189		12,189				
Vacation Sick Leave Charges			5,277	5,277				
-	5.5493	528,476	5,277	533,753	1,5336	108,924		108,924

Research

		F,	Y20		FY21				
		Salaries &	Other	-		Salaries &	Other		
357007 - ML-Lab Douglas	FTE	Wages	Expenses	Total	FTE	<u>Wages</u>	Expenses	Total	
110-111000 - E&G Appropriations-Tx Inst for Brain Injury and R									
Classified Salaries	1.0000	47,484		47,484					
Vacation Sick Leave Charges	***************************************		475	475		·			
	1.0000	47,484	475	47,959					
359000 - NR-Department Administration 110-111000 - E&G Appropriations-Tx Inst for Brain Injury and R									
Faculty Salaries					3.9006	310,907		310,907	
Admin & Prof Salaries					1.0000	108,558		. 108,558	
Classified Salaries					11.1933	657,674		657,674	
Longevity Costs						19,812		19,812	
Wages Cost	****	***************************************		***************************************	0.5608	22,227	***************************************	22,227	
359018 - NR-Lab Volk 110-111000 - E&G Appropriations-Tx Inst for Brain Injury and R	***************************************	This is made a the bandary and	success sinches et al contra annual s		16.6547	1,119,178		1,119,178	
Faculty Salaries	6.6949	943,622		943,622					
Admin & Prof Salaries	1.0000	105,396		105,396					
Classified Salaries	13.9523	691,759		691,759					
Longevity Costs		16,156		16,156					
Merit Increases		1,944		1,944					
Vacation Sick Leave Charges			17,406	17,406	****	***************************************		4	
	21,6472	1,758,877	17,406	1,776,283					
362000 - Al-Center Administration 110-111000 - E&G Appropriations-Tx Inst for Brain Injury and R									
Faculty Salaries	0.9325	105,000		105,000					
Classified Salaries	1.1834	76,923		76,923					
Longevity Costs		115		115					
Merit Increases		2,308		2,308					
Vacation Sick Leave Charges	<u> </u>		1,843	1,843			***************************************		
	2.1159	184,346	1,843	186,189					

Research

	FY20 FY21				21			
	FTE	Salaries & Wages	Other Expenses	Total	FTE	Salaries & Wages	Other Expenses	Total
363000 - AZ-Center Administration 110-111000 - E&G Appropriations-Tx Inst for Brain Injury and R								
Faculty Salaries	0.2563	100,000		100,000	0.2500	100,457		100,457
Classified Salaries	0.8876	72,560		72,560	0.5604	58,862		58,862
Longevity Costs		373		373		370		370
Merit Increases		2,177		2,177				
Vacation Sick Leave Charges			1,747	1,747				
	1,1439	175,110	1,747	176,857	0.8104	159,689		159,689
416000 - NS-Department Administration 110-111000 - E&G Appropriations-Tx Inst for Brain Injury and R	*							
Faculty Salaries	0.3000	285,000		285,000				
Vacation Sick Leave Charges		***	2,850	2,850	· · · · · · · · · · · · · · · · · · ·			
	0.3000	285,000	2,850	287,850				And the state of t
417005 - NE-Core Neuro Models 110-111000 - E&G Appropriations-Tx Inst for Brain Injury and R								
Faculty Salaries	2.3359	212,226		212,226				
Classified Salaries	3.0000	155,926		155,926				
Longevity Costs		2,280		2,280				
Vacation Sick Leave Charges	· · · · · · · · · · · · · · · · · · ·	***************************************	3,681	3,681		***************************************		
	5.3359	370,432	3,681	374,113				***************************************
417007 - NE-Core Whole Brain 110-111000 - E&G Appropriations-Tx Inst for Brain Injury and R								
Faculty Salaries					1.1351	159,096		159,096
Classified Salaries					1.7961	107,874		107,874
Longevity Costs	***					1,727		1,727
					2.9312	268,697		268,697

Research

		F	/ 20		FY21				
	F-7-	Salaries &	Other	Tatal		Salaries &	Other	T-1-1	
417009 - NE-Cognitive & Memory 110-111000 - E&G Appropriations-Tx Inst for Brain Injury and R	<u>FTE</u>	Wages	Expenses	Total	FTE	Wages	Expenses	Total	
Faculty Salaries	0.0639	11,272		11,272					
Classified Salaries	0.4000	23,256		23,256					
Longevity Costs		456		456					
Vacation Sick Leave Charges	0.4639	34,984	<u>346</u> 346	346 35,330		***************************************			
423016 - PD-Neurology 110-111000 - E&G Appropriations-Tx Inst for Brain Injury and R									
Faculty Salaries			***************************************		0.1316	67,442	***************************************	67,442	
424000 - PM-Department Administration 110-111000 - E&G Appropriations-Tx Inst for Brain Injury and R				Section 1.	0.1316	67,442		67,442	
Faculty Salaries	1.1268	177,654		177,654					
Classified Salaries	0.0271	1,977		1,977					
Longevity Costs		78		78					
Merit Increases		59		59					
Vacation Sick Leave Charges			1,799	1,799					
	1.1539	179,768	1,799	181,567					
424002 - PM-Physical Medicine & Rehab 110-111000 - E&G Appropriations-Tx Inst for Brain Injury and R									
Faculty Salaries					0.2218	82,860		82,860	
Classified Salaries					2.3539	136,000		136,000	
Longevity Costs						180		180	
			Lineary and the second second		2.5757	219,040		219,040	
426021 - PY-Lab Shabel 110-111000 - E&G Appropriations-Tx Inst for Brain Injury and R						,			
Faculty Salaries	0.5000	61,800		61,800	0.5000	63,650		63,650	
Vacation Sick Leave Charges			618	618			<u></u>		
	0.5000	61,800	618	62,418	0,5000	63,650	energians de compressor de construcción de la const	63,650	

Research

	FY20				FY21				
	FTE	Salaries & Wages	Other Expenses	Total	FTE	Salaries & Wages	Other Expenses	Total	
426023 - PY-Psychology 110-111000 - E&G Appropriations-Tx Inst for Brain Injury and R									
Classified Salaries	0.6917	34,152		34,152	0,9742	33,609		33,609	
Merif Increases		1,014		1,014					
Vacation Sick Leave Charges			10	10					
	0.6917	35,166	10	35,176	0.9742	33,609		33,609	
426025 - PY-Lab Cullum 110-111000 - E&G Appropriations-Tx Inst for Brain Injury and R			1						
Faculty Salaries	1.3088	201,499		201,499	1.2000	200,840		200,840	
Admin & Prof Salaries	0.7343	83,396		83,396	0.2818	32,968		32,968	
Classified Salaries	2.9082	189,036		189,036	4.3834	292,163		292,163	
Longevity Costs		3,392		3,392	,	2,517		2,517	
Merit Increases		4,411	-	4,411					
Vacation Sick Leave Charges			4,784	4,784					
	4.9513	481,734	4,784	486,518	5.8652	528,488		528,488	
522001 - IR-AAIR Academic Info Sys Adm 110-111000 - E&G Appropriations-Tx Inst for Brain Injury and R									
Classified Salaries	0.9804	117,017		117,017					
Longevity Costs		863		863					
Merit Increases		3,511		3,511					
Vacation Sick Leave Charges			1,206	1,206					
	0.9804	121,391	1,206	122,597			-		

Research

		FY20				FY21				
	FTE_	Salaries & Wages	Other Expenses	Total	FTE	Salaries & Wages	Other Expenses	Total		
SubTot Faculty Salaries .	20.5193	3,199,429		3,199,429	12.3727	1,877,076		1,877,076		
SubTot Admin & Prof Salaries	1.7343	188,792		188,792	4,2651	826,871		826,871		
SubTot Classified Salaries	35.3148	2,218,834		2,218,834	40.3800	2,782,997		2,782,997		
SubTot Longevity Costs		24,341		24,341		32,190		32,190		
SubTot Wages Cost					0.5608	22,227		22,227		
SubTot Merit Increases		27,613		27,613						
SubTof Vacation Sick Leave Charges			55,991	55,991						
SubTot Restricted Costs	<u> </u>		1,125,000	1,125,000	· · · · · · · · · · · · · · · · · · ·		1,125,000	1,125,000		
Object Total	57.5684	5,659,009	1,180,991	6,840,000	57.5786	5,541,361	1,125,000	6,666,361		

		FY	/ 20		FY21			
	FTE	Salaries & Wages	Other Expenses	Total	FTE	Salaries & Wages	Other Expenses	Total
100999 - Ofc of Pres -NonReporting 110-111300 - E&G Appropriations-Center for Reg Science & Medic	111	**ages	Expenses	1000	5 3:30	vvages	Ехрепзев	Total
Faculty Salaries	6.8000	1,000,000		1,000,000				
Classified Salaries	12.6411	707,903		707,903				
Vacation Sick Leave Charges		·····	17,079	17,079				
	<u>19.4411</u>	1,707,903	17,079	1,724,982				
208000 - Institut AnimalCare&UseCmittee 110-111300 - E&G Appropriations-Center for Reg Science & Medic								
Admin & Prof Salaries	0.2045	39,812		39,812				
Classified Salaries	1.7904	109,252		109,252				
Longevity Costs		914		914				
Merit Increases		14		14				
Vacation Sick Leave Charges		***************************************	1,491	1,491				
action of a control of	1.9949	149,992	1,491	151,483				
211000 - Office Of The Provost 110-111300 - E&G Appropriations-Center for Reg Science & Medic.								
Admin & Prof Salaries	0.2500	84,864		84,864	0.5105	85,281		85,281
Classified Salaries		373		373	0.7653	67,697		67,697
Longevity Costs						1,702		1,702
Vacation Sick Leave Charges			849	849			***********	, Andrewson
	0.2500	85,237	849	86,086	1.2758	154,680		154,680
211999 - Provost-NonReporting 110-111300 - E&G Appropriations-Center for Reg Science & Medic								
Classified Salaries					16.4632	1,103,037		1,103,037
OFFICIAL DAY Developed Advisory					16.4632	1,103,037	 	1,103,037
350000 - BY-Department Administration 110-111300 - E&G Appropriations-Center for Reg Science & Medic								
Classified Salaries	9.1282	533,505		533,505				
Longevity Costs		15,338		15,338				
Merit Increases		16,005		16,005				
Vacation Sick Leave Charges			5,502	5,502				
organia DV O D d	9,1282	564,848	5,502	570,350		-		
350004 - BY-Core Protenomics 110-111300 - E&G Appropriations-Center for Reg Science & Medic								
Faculty Salaries	1.2704	228,005		228,005				
Classified Salaries	1.7448	113,414		113,414				
Longevity Costs		1,500		1,500				
Vacation Sick Leave Charges			3,414	3,414				
	3.0152	342,919	3,414	346,333				

Research

FTE Salaries & Wages Other Expenses Total FTE Salaries & Wages Other Expenses Total 350005 - BY-Core Transgenic 110-111300 - E&G Appropriations-Center for Reg Science & Medic 50005 - BY-Core Transgenic 0.7378 156,491<
350005 - BY-Core Transgenic 110-111300 - E&G Appropriations-Center for Reg Science & Medic Faculty Salaries Classified Salaries 4.7404 303,509 303,8 Longevity Costs
110-111300 - E&G Appropriations-Center for Reg Science & Medic Faculty Salaries 0.7378 156,491 156,4 Classified Salaries 4.7404 303,509 303,8 Longevity Costs 7,640 7,8
Classified Salaries 4.7404 303,509 303,509 Longevity Costs 7,640 7,5
Longevity Costs 7,640 7,
350025 - BY-Lab Williams 110-111300 - E&G Appropriations-Center for Reg Science & Medic
Faculty Salaries 0.5514 79,732 79,732
Classified Salaries 1.8100 93,803 93,803
Longevity Costs 873 873
Merit Increases 2,814 2,814
Vacation Sick Leave Charges
2.3614 177,222 1,764 178,986
355001 - IC-Core Flow Cytometry 110-111300 - E&G Appropriations-Center for Reg Science & Medic
Classified Salaries 0.9138 32,896 32,896
Longevity Costs 530 530
Merit Increases 987 987
Vacation Sick Leave Charges 339 339
0.9138 34,413 339 34,752
357000 - ML-Department Administration 110-111300 - E&G Appropriations-Center for Reg Science & Medic
Faculty Salaries 8.1019 1,086,319 1,086,319 4.7570 940,952 940,6
Admin & Prof Salaries 0.9074 100,806 100,806 0.5506 63,000 63,000
Classified Salaries 2.8735 202,527 202,527 6.7577 378,383 378,3
Longevity Costs 7,938 7,938 11,211 11,2
Vacation Sick Leave Charges 13,902 13,902
<u>11.8828</u> <u>1,397,590</u> <u>13,902</u> <u>1,411,492</u> <u>12.0653</u> <u>1,393,546</u> <u>1,393,5</u>
357002 - Hamon Ctr f-Reg Sci & Medicine 110-111300 - E&G Appropriations-Center for Reg Science & Medic
Faculty Salaries 0.8817 139,089 139,089 1.4880 93,517 93,5
Classified Salaries 23.6254 1,405,110 1,405,110 17.6584 1,292,550 1,292,5
Longevity Costs 17,404 17,404 12,759 12,759
Wages Cost 0.1193 7,841 7,841
Merit Increases 39,212 39,212
Vacation Sick Leave Charges 14,626 14,626
<u>24.6264</u>

Research

•	FY20 FY21						21	
		Salaries &	Other			Salaries &	Other	
	FTE	Wages	Expenses	Total	FTE	Wages	Expenses	Total
361008 - PI-Lab Pan 110-111300 - E&G Appropriations-Center for Reg Science & Medic								
Faculty Salaries					9.4851	994,000		994,000
	******				9.4851	994,000		994,000
361013 - PI-Lab Yin 110-111300 - E&G Appropriations-Center for Reg Science & Medic				***************************************				****
Faculty Salaries	4.3351	525,307		525,307				
Classified Salaries	10.1347	557,408		557,408				
Longevity Costs		6,864		6,864				
Merit Increases		16,722		16,722				
Vacation Sick Leave Charges			10,995	10,995				
	14,4698	1,106,301	10,995	1,117,296				
371004 - SCC-Lab Gao 110-111300 - E&G Appropriations-Center for Reg Science & Medic	-	entropolita de la composition della composition	1947 W. Sandra Colombia Craft - Sandra Colombia Colombia Colombia Colombia Colombia Colombia Colombia Colombia				And the state of t	**************************************
Classified Salaries					1.7235	76,706		76,706
					1.7235	76,706		76,706
415014 - IM-Cardiology 110-111300 - E&G Appropriations-Center for Reg Science & Medic								
Faculty Salaries					7.1723	1,380,985		1,380,985
Classified Salaries					1.1497	86,082		86,082
Longevity Costs						3,100		3,100
					8.3220	1,470,167		1,470,167
522001 - IR-AAIR Academic Info Sys Adm 110-111300 - E&G Appropriations-Center for Reg Science & Medic						7		
Classified Salaries	0.4331	48,573		48,573				
Longevity Costs		442		442				
Merit Increases		1,457		1,457				
Vacation Sick Leave Charges			486	486				
	0.4331	50,472	486	50,958				

Research

		F	Y20		FY21				
	FTE	Salaries & Wages	Other Expenses	Total	FTE	Salaries & Wages	Other Expenses	Total	
SubTot Faculty Salaries	21,9405	3,058,452		3,058,452	23,6402	3,565,945		3,565,945	
SubTot Admin & Prof Salaries	1.3619	225,482		225,482	1.0611	148,281		148,281	
SubTot Classified Salaries	65.0950	3,804,764		3,804,764	49.2582	3,307,964		3,307,964	
SubTot Longevity Costs		51,803		51,803		36,412		36,412	
SubTot Wages Cost	0.1193	7,841		7,841					
SubTot Merit Increases		77,211		77,211					
SubTot Vacation Sick Leave Charges			70,447	70,447			<u> </u>		
Object Total	88.5167	7,225,553	70,447	7,296,000	73.9595	7,058,602	A COLUMN TO A COLU	7,058,602	

Research

	FY20					FY21				
		Salaries &	Other		-	Salaries &	Other			
Research Summary	FTE	Wages	Expenses	Total	FTE	Wages	Expenses	Total		
Research Summary										
SubTot Faculty Salaries	183,5657	28,476,995		28,476,995	168.3480	28,212,848		28,212,848		
SubTot Admin & Prof Salaries	12.0212	1,527,905		1,527,905	10.5077	1,660,240		1,660,240		
SubTot Classified Salaries	291.9715	18,189,592		18,189,592	327.7366	20,624,180		20,624,180		
SubTot Longevity Costs		261,859		261,859		256,225		256,225		
SubTot Wages Cost	2.7414	99,656		99,656	3.0608	100,513		100,513		
SubTot Merit Increases		334,446		334,446						
SubTot Vacation Sick Leave Charges			484,059	484,059						
SubTot Restricted Costs			1,125,000	1,125,000			1,125,000	1,125,000		
Goal Total	490.2998	48,890,453	1,609,059	50,499,512	509.6531	50,854,006	1,125,000	51,979,006		

Public Service

Science Teacher Access to Resources

.305000 - STARS Program 110-112300 - E&G Appropriations-STAR
Faculty Salaries
Admin & Prof Salaries
Classified Salaries
Longevity Costs
Wages Cost
Merit Increases
Vacation Sick Leave Charges
350000 - BY-Department Administration 110-112300 - E&G Appropriations-STAR
Faculty Salaries
353000 - CB-Department Administration 110-112300 - E&G Appropriations-STAR
Faculty Salaries
356000 - MB-Department Administration 110-112300 - E&G Appropriations-STAR
Faculty Salaries
357000 - ML-Department Administration 110-112300 - E&G Appropriations-STAR
Faculty Salaries
359000 - NR-Department Administration 110-112300 - E&G Appropriations-STAR Faculty Salaries
360000 - RX-Department Administration 110-112300 - E&G Appropriations-STAR Faculty Salaries

	FY				FY		
FTE	Salaries & Wages	Other Expenses	Total	FTE	Salaries & Wages	Other Expenses	Total
1.9065	299,628		299,628				
1.0000	95,696		95,696	1.0000	99,524		99,5
3.0000	143,561		143,561	4.0000	187,420		187,4
	3,460		3,460		4,560		4,
1.0000	29,953		29,953				
	4,978		4,978				
	-	5,204	5,204				
6.9065	577,276	5,204	582,480	5.0000	291,504		291,5
				0.0985	15,340		15,;
				0.0985	15,340	**************************************	15,
		***************************************	 	0.1551	15,340		15,
				0.1551	15,340		15,
				0.0558	6,973		6,
				0.0558	6,973		6,
							
	***************************************			0.1214 0.1214	36,259 36,259	\	36,: 36,:
				0.1214	30,235		30,
				0.1302	19,524		19,
				0,1302	19,524		19,
							
				0.4694	72,517		72,
	A			0.4694	72,517		72,

Science Teacher Access to Resources

415000 - IM-Department Administration 110-112300 - E&G Appropriations-STAR Faculty Salaries 415014 - IM-Cardiology 110-112300 - E&G Appropriations-STAR Faculty Salaries 415016 - IM-Digest & Liver 110-112300 - E&G Appropriations-STAR Faculty Salaries 415021 - IM-Hem Onc 110-112300 - E&G Appropriations-STAR Faculty Salaries 415027 - IM-Hypothalamic Rsch 110-112300 - E&G Appropriations-STAR Faculty Salaries 415034 - IM-Touchstone Diab Ctr 110-112300 - E&G Appropriations-STAR Faculty Salaries 417000 - NE-Department Administration 110-112300 - E&G Appropriations-STAR Faculty Salaries 422000 - PA-Department Administration 110-112300 - E&G Appropriations-STAR Faculty Salaries 423000 - PD-Department Administration 110-112300 - E&G Appropriations-STAR Faculty Salaries 426000 - PY-Department Administration 110-112300 - E&G Appropriations-STAR Faculty Salaries

UNIVERSITY OF TEXAS SOUTHWESTERN MEDICAL CENTER EDUCATIONAL AND GENERAL FUNDS

1 <u></u>		Y20			FY2		
FTE	Salaries & Wages	Other Expenses	Total	FTE	Salaries & Wages	Other Expenses	Total
				0.0198	6,973 6,973		6,973 6,973
				0.0678 0.0678	9,762 9,762		9,762 9,762
				0.0064 0.0064	2,789 2,789		2,789 2,789
	National Approximation of the Control of the Contro			0.0476 0.0476	12,551 12,551		12,551 12,551
		· · · · · · · · · · · · · · · · · · ·	<u> </u>	0.0533 0.0533	5,578 5,578	-	5,578 5,578
				0.0844 0.0844	9,762 9,762		9,762 9,762
				0.0094 0.0094	2,789 2,789		2,789 2,789
				0.1067 0.1067	16,735 16,735		16,735 16,735
		3.		0.0355 0.0355	9,762 9,762	Management of the second	9,762 9,762
				0.0735 0.0735	19,524 19,524		19,524 19,524

E.121

Science Teacher Access to Resources

427000 - RO-Department Administration 110-112300 - E&G Appropriations-STAR Faculty Salaries

428000 - RA-Department Administration 110-112300 - E&G Appropriations-STAR Faculty Salaries

	F	Y20			FY	21	
FTE	Salaries & Wages	Other Expenses	Total	FTE	Salaries & Wages	Other Expenses	Total
				0.0280	8,367 8,367		8,367 8,367
				0.1140 0.1140	11,157 11,157		11,157 11,157

Public Service Science Teacher Access to Resources

SubTot Faculty Salaries
SubTot Admin & Prof Salaries
SubTot Classified Salaries
SubTot Longevity Costs
SubTot Wages Cost
SubTot Merit Increases
SubTot Vacation Sick Leave Charges
Object Total

UNIVERSITY OF TEXAS SOUTHWESTERN MEDICAL CENTER EDUCATIONAL AND GENERAL FUNDS

	F	/20			FY2	21	
FTE	Salaries & Wages	Other Expenses	Total	FTE	Salaries & Wages	Other Expenses	Total
1.9065	299,628		299,628	1.6768	281,702		281,702
1.0000	95,696		95,696	1.0000	99,524		99,524
3.0000	143,561		143,561	4.0000	187,420		187,420
	3,460		3,460		4,560		4,560
1.0000	29,953		29,953				
	4,978		4,978				
		5,204	5,204				
6.9065	577,276	5,204	582,480	6.6768	573,206		573,206

Public Service

		F'	Y20			FY2	21	
	FTE	Salaries & Wages	Other Expenses	Total	FTE	Salaries & Wages	Other Expenses	Total
Public Service Summary								
SubTot Faculty Salaries	1.9065	299,628		299,628	1.6768	281,702		281,702
SubTot Admin & Prof Salaries	1.0000	95,696		95,696	1.0000	99,524		99,524
SubTot Classified Salaries	3.0000	143,561		143,561	4.0000	187,420		187,420
SubTot Longevity Costs		3,460		3,460		4,560		4,560
SubTot Wages Cost	1.0000	29,953		29,953				
SubTot Merit Increases		4,978		4,978				
SubTot Vacation Sick Leave Charges	• • • • • • • • • • • • • • • • • • • •	was a second of the second of	5,204	5,204			*** **********************************	
Goal Total	6,9065	577,276	5,204	582,480	6.6768	573,206		573,206

Health Care

Regional Burn Center

		FY20				FY21			
	FTE	Salaries & Wages	Other Expenses	Total	FTE	Salaries & Wages	Other Expenses	Total	
429007 - SY-Gen & Acute Care Surg Burn 110-112400 - E&G Appropriations-Regional Burn Care Center									
Faculty Salaries	0.2138	94,284		94,284	0.1801	92,769		92,769	
Vacation Sick Leave Charges			943	943					
	0.2138	94,284	943	95,227	0.1801	92,769		92,769	

Health Care Regional Burn Center

		FY20				FY21			
	FTE	Salaries & Wages	Other Expenses	Total	FTE	Salaries & Wages	Other Expenses	Total	
SubTot Faculty Salaries	0.2138	94,284		94,284	0,1801	92,769		92,769	
SubTot Vacation Sick Leave Charges			943	943					
Object Total	0.2138	94,284	943	95,227	0.1801	92,769		92,769	

Health Care

		FY20				FÝ21			
	FTE	Salaries & Wages	Other Expenses	Total	FTE	Salaries & Wages	Other Expenses	Total	
Health Care Summary									
SubTot Faculty Salaries	0.2138	94,284		94,284	0.1801	92,769		92,769	
SubTot Vacation Sick Leave Charges			943	943					
Goal Total	0.2138	94,284	943	95,227	0.1801	92,769		92,769	

Instutional Support

Institutional_Support

		FY	1 20			FY2	21	
•	FTE	Salaries & Wages	Other Expenses	Total	FTE	Salaries & Wages	Other Expenses	Total
100000 - Office of the President 110-110000 - E&G Appropriations-Medical Education								
Admin & Prof Salaries	3.0742	545,623		545,623	3.1815	483,005		483,005
Classified Salaries	6.8332	475,513		475,513	6.2127	410,472		410,472
Longevity Costs		15,769		15,769		10,975		10,975
Vacation Sick Leave Charges	9.9074	4 026 00E	10,211 10,211	10,211 1,047,116	9.3942	904,452		004.452
100001 - Policy Office 110-110000 - E&G Appropriations-Medical Education	9.9014	1,036,905	10,211	1,047,110	9.3942	904,432		904,452
Classified Salaries	0.4000	30,572		30,572				
Longevity Costs		112		112				
Vacation Sick Leave Charges			306	306				
	0.4000	30,684	306	30,990				
100999 - Ofc of Pres -NonReporting 110-110000 - E&G Appropriations-Medicał Education								
Classified Salaries		to the second se		-	6.5029	422,690		422,690
101000 - INACTIVE Technology Development 110-110000 - E&G Appropriations-Medical Education		: 			6.5029	422,690		422,690
Classified Salaries	2.7800	216,137		216,137				
Longevity Costs		4,802		4,802				
Vacation Sick Leave Charges			2,161	2,161				
	2.7800	220,939	2,161	223,100				
103000 - Information Security 110-110000 - E&G Appropriations-Medical Education								
Classified Salaries	6.0608	469,604		469,604	5.5843	428,931		428,931
Longevity Costs		5,107		5,107		4,476		4,476
Merit Increases		14,088		14,088				
Vacation Sick Leave Charges			4,696	4,696				
	6.0608	488,799	4,696	493,495	5.5843	433,407		433,407
104000 - Internal Audit 110-110000 - E&G Appropriations-Medical Education								
Classified Salaries	3.0326	197,220		197,220	2.7533	175,369		175,369
Longevity Costs		808		808		151		151
Vacation Sick Leave Charges			1,972	1,972	0 7000	<u> </u>		
	3.0326	198,028	1,972	200,000	2.7533	175,520	***************************************	175,520

Institutional Support
Institutional_Support

		FY	/20		FY21			
		Salaries &	Other	T-1-1		Salaries &	Other	
105000 - Legal Affairs	FTE	Wages	Expenses	Total	FTE	Wages	Expenses	Total
110-110000 - E&G Appropriations-Medical Education								•
Admin & Prof Salaries	0.8510	129,776		129,776	0.0200	2,400		2,400
Classified Salaries	6.5000	383,164		383,164	7.8577	427,724		427,724
Longevity Costs		10,985		10,985		8,426		8,426
Merit Increases		10,219		10,219				
Vacation Sick Leave Charges			5,232	5,232				
	7.3510	534,144	5,232	539,376	7.8777	438,550		438,550
106000 - Office of Compliance 110-110000 - E&G Appropriations-Medical Education								
Classified Salaries	6.4717	442,257		442,257	5.9291	398,877		398,877
Longevity Costs		5,282		5,282		3,880		3,880
Merit Increases		6,985		6,985				
Vacation Sick Leave Charges		***************************************	4,422	4,422				
	6.4717	454,524	4,422	458,946	5.9291	402,757		402,757
151000 - Government Affairs 110-110000 - E&G Appropriations-Medical Education								
Classified Salaries	1.0000	65,953		65,953	0.7669	59,731		59,731
Longevity Costs		1,600		1,600		1,411		1,411
Merit Increases		1,485		1,485				
Vacation Sick Leave Charges			686	686			······································	
	1.0000	69,038	686	69,724	0.7669	61,142		61,142
152000 - Development Admin 110-110000 - E&G Appropriations-Medical Education								
Admin & Prof Salaries					0.2174	21,671		21,671
Classified Salaries	10.1057	502,169		502,169	1.0000	53,253		53,253
Longevity Costs		5,232		5,232		304		304
Merit Increases		12,904		12,904				
Vacation Sick Leave Charges			5,019	5,019		***************************************	,,,,,,,,,,,,,,,,,,,,,,,,,,,,,,,,,,,,,,	
	10.1057	520,305	5,019	525,324	1.2174	75,228	·	75,228
152001 - Advancement Services 110-110000 - E&G Appropriations-Medical Education								
Classified Salaries					2.8697	136,546		136,546
Longevity Costs	4-1					362		362
					2.8697	136,908		136,908
								•

Institutional_Support

		F	Y20			FY2	21	
	FTE	Salaries & Wages	Other Expenses	Total	FTE	Salaries & Wages	Other Expenses	Total
152002 - Development Programs								
110-110000 - E&G Appropriations-Medical Education								
Admin & Prof Salaries					0.9357	97,447		97,447
Longevity Costs	-				0.0057	299		299
152003 - Constituent & Ext Relations 110-110000 - E&G Appropriations-Medical Education	100 - 100 de la 100 de				0.9357	97,746		97,746
Classified Salaries					1.5000	77,693		77,693
Longevity Costs						40		40
• •					1.5000	77,733		77,733
152004 - Engagement & Participation 110-110000 - E&G Appropriations-Medical Education								
Classified Salaries					1.2131	70,536		70,536
					1,2131	70,536		70,536
153000 - Comm and Corp Relat Admin 110-110000 - E&G Appropriations-Medical Education								
Classified Salaries	0.5336	28,353		28,353	0.4188	25,882		25,882
Longevity Costs		466		466		402		402
Merit Increases		886		886				
Vacation Sick Leave Charges			295	295				<u></u>
	0.5336	29,705	295	30,000	0.4188	26,284		26,284
153001 - Ofc of Instit Equity & Access 110-110000 - E&G Appropriations-Medical Education								
Classified Salaries	1.9711	143,485		143,485				
Longevity Costs		. 573		573				
Merit Increases		4,457		4,457				
Vacation Sick Leave Charges	,		1,486	1,486				
	1.9711	148,515	1,486	150,001		12		(2) 10 17 15 18 18 18 18 18 18 18 1
154000 - Comm, Marketing and Pub Affair 110-110000 - E&G Appropriations-Medical Education								
Faculty Salaries					0.5000	58,030		58,030
Classified Salaries	17.9119	1,258,665		1,258,665	1.9455	98,734		98,734
Longevity Costs		12,589		12,589		3,120		3,120
Merit Increases		31,558		31,558				
Vacation Sick Leave Charges	***************************************		12,466	12,466	-			l
	17.9119	1,302,812	12,466	1,315,278	2,4455	159,884		159,884

Instutional Support

Institutional_Support 154001 - Office of Communications 110-110000 - E&G Appropriations-Medical Education Admin & Prof Salaries Classified Salaries Longevity Costs 154002 - Digital & Interactive 110-110000 - E&G Appropriations-Medical Education Classified Salaries 154003 - Office of Marketing 110-110000 - E&G Appropriations-Medical Education Classified Salaries Longevity Costs 155000 - Technology Development

110-110000 - E&G Appropriations-Medical Education Admin & Prof Salaries Classified Salaries Longevity Costs 156000 - Office of Institution Equity 110-110000 - E&G Appropriations-Medical Education Classified Salaries

201000 - Research Admin COI 110-110000 - E&G Appropriations-Medical Education
Classified Salaries
Longevity Costs
Merit Increases

Longevity Costs

Vacation Sick Leave Charges

UNIVERSITY OF TEXAS SOUTHWESTERN MEDICAL CENTER EDUCATIONAL AND GENERAL FUNDS

FY20

		Y20		FY21						
FTE	Salaries & Wages	Other Expenses	Total	FTE	Salaries & Wages	Other Expenses	Total			
				0.3733	56,000		56,000			
				9.0000	628,039		628,039			
					3,200		3,200			
				9,3733	687,239	**************************************	687,239			
				2.6667	190,039		190,039			
				2.6667	190,039		190,039			
				2.8652	160,376		160,376			
					720		720			
				2.8652	161,096		161,096			
				2.0000	220,000		220,000			
				9.7151	703,953		703,953			
					12,940		12,940			
				11.7151	936,893		936,893			
				1.7868	130,763		130,763			
					769		769			
		-		1.7868	131,532		131,532			
4.3996	366,521		366,521							
	5,131		5,131							
	8,170		8,170							
atoria.		3,725	3,725	····						
4.3996	379,822	3,725	383,547				imeween ways recommendations			

FY21

Institutional Support
Institutional_Support

		F	/2 0		FY21				
	ETC	Salaries &	Other	Total	FTE	Salaries &	Other	Total	
201001 - Human Research Protection	FTE	Wages	Expenses	Total	FIL	Wages	Expenses	Total	
110-110000 - E&G Appropriations-Medical Education									
Admin & Prof Salaries	1.0000	100,940		100,940					
Classified Salaries	10.5948	680,535		680,535		1			
Longevity Costs		6,686		6,686					
Merit Increases		20,414		20,414					
Vacation Sick Leave Charges			7,955	7,955	terrene and terrelevation and the second about the second			***	
	11.5948	808,575	7,955	816,530	**************************************	And the second s			
202000 - Ofc of Academic Plng & Assmnt 110-110000 - E&G Appropriations-Medical Education									
Admin & Prof Salaries	1.0000	148,058		148,058					
Classified Salaries	1.6055	100,086		100,086					
Longevity Costs		3,807		3,807					
Merit Increases		1,578		1,578					
Vacation Sick Leave Charges			2,497	2,497		**************************************		***	
	2,6055	253,529	2,497	256,026	202001221110222				
204000 - Animal Resources Center 110-110000 - E&G Appropriations-Medical Education									
Classified Salaries	2.2587	125,001		125,001					
Longevity Costs		2,219		2,219					
Merit Increases		3,750		3,750					
Vacation Sick Leave Charges	**************************************	***************************************	1,287	1,287					
	2.2587	130,970	1,287	132,257					
208000 - Institut AnimalCare&UseCmittee 110-110000 - E&G Appropriations-Medical Education									
Admin & Prof Salaries	0.4310	83,918		83,918					
Classified Salaries	3.0653	190,359		190,359					
Longevity Costs		721		721					
Merit Increases		2,590		2,590					
Vacation Sick Leave Charges		***************************************	2,762	2,762					
	3.4963	277,588	2,762	280,350			Company of the Compan		
232000 - International Affairs 110-110000 - E&G Appropriations-Medical Education									
Admin & Prof Salaries	1.0000	95,472		95,472					
Classified Salaries	5.1092	284,427		284,427					
Longevity Costs		5,245		5,245					
Merit Increases		7,615		7,615					
Vacation Sick Leave Charges			3,875	3,875					
	6.1092	392,759	3,875	396,634					

Institutional Support

	FY20				FY21			
		Salaries &	Other		gen opt job	Salaries &	Other	
500000 - Business Affairs EVP Office 110-110000 - E&G Appropriations-Medical Education	<u>FTE</u>	Wages	Expenses	Total	<u>FTE</u>	Wages	Expenses	Total
Classified Salaries	2,3115	105,732		105,732	1,1069	51,609		51,609
Longevity Costs		75		75		150		150
Merit Increases		1,698		1,698				
Vacation Sick Leave Charges			1,056	1,056				
	2.3115	107,505	1,056	108,561	1.1069	51,759		51,759
500999 - Bus Affairs EVP-NonReporting 110-110000 - E&G Appropriations-Medical Education								,
Classified Salaries	100,4520	7,059,393		7,059,393	148.4438	9,649,845		9,649,845
Longevity Costs		177,475		177,475				
Merit Increases		1,332,150		1,332,150				
Vacation Sick Leave Charges			519,107	519,107				
	100.4520	8,569,018	519,107	9,088,125	148.4438	9,649,845		9,649,845
504000 - Accounting 110-110000 - E&G Appropriations-Medical Education								
Classified Salaries	36.7902	1,609,381	•	1,609,381	29.9605	1,360,953		1,360,953
Longevity Costs		20,208		20,208		20,616		20,616
Merit Increases		42,705		42,705				
Vacation Sick Leave Charges	··		16,985	16,985		***************************************		
	36,7902	1,672,294	16,985	1,689,279	29,9605	1,381,569		1,381,569
506000 - Budget & Resource Planning 110-110000 - E&G Appropriations-Medical Education								
Admin & Prof Salaries	0.0576	8,600		8,600				
Classified Salaries	13.3206	760,880		760,880	10,1026	522,901		522,901
Longevity Costs		9,078		9,078		3,119		3,119
Merit Increases		16,771		16,771				
Vacation Sick Leave Charges		·	7,934	7,934				manufacture and the second of
	13.3782	795,329	7,934	803,263	10.1026	526,020		526,020
507000 - Financial Affairs VP Office 110-110000 - E&G Appropriations-Medical Education								
Classified Salaries	2.8503	162,643		162,643	2.4400	146,905		146,905
Longevity Costs		646		646		346		346
Merit Increases		2,960		2,960				
Vacation Sick Leave Charges	****		1,656	1,656	· · · · · · · · · · · · · · · · · · ·	· · · · · · · · · · · · · · · · · · ·		
	2,8503	166,249	1,656	167,905	2.4400	147,251		147,251

Institutional Support
Institutional_Support

		F	/20		FY21			
	FTE	Salaries & Wages	Other Expenses	Total	FTE	Salaries & Wages	Other Expenses	Total
509000 - Sponsored Programs 110-110000 - E&G Appropriations-Medical Education								***************************************
Admin & Prof Salaries	1.0000	134,226		134,226				
Classified Salaries	36.7507	2,289,198		2,289,198	35.9482	2,577,442		2,577,442
Longevity Costs		19,413		19,413		17,100		17,100
Wages Cost	0.8666	42,296		42,296				
Merit Increases		44,311		44,311				
Vacation Sick Leave Charges			24,585	24,585				
	38.6173	2,529,444	24,585	2,554,029	35.9482	2,594,542		2,594,542
510001 - Asset Management 110-110000 - E&G Appropriations-Medical Education								
Classified Salaries	8.1772	280,482		280,482	3,8451	124,355		124,355
Longevity Costs		4,720		4,720		3,645		3,645
Merit Increases		5,866		5,866				
Vacation Sick Leave Charges	***************************************		2,863	2,863				
	8.1772	291,068	2,863	293,931	3,8451	128,000		128,000
510002 - Contracts Management 110-110000 - E&G Appropriations-Medical Education								
Classified Salaries	0.4932	36,120		36,120	5.0909	288,625		288,625
Longevity Costs		197		197		3,635		3,635
Merit Increases		1,084		1,084				
Vacation Sick Leave Charges	-	 	641	641				
	0.4932	37,401	641	38,042	5,0909	292,260		292,260
510004 - Purchasing 110-110000 - E&G Appropriations-Medical Education								
Classified Salaries					3.2321	151,300		151,300
Longevity Costs						3,169		3,169
511000 - Compensation 110-110000 - E&G Appropriations-Medical Education				•	3.2321	154,469	***************************************	154,469
Classified Salaries	0.9807	54,978		54,978	1,4800	94,178		94,178
Longevity Costs	3,3001	39		39		115		115
Merit Increases		1,677		1,677		. , •		.,•
Vacation Sick Leave Charges			559	559				
	0.9807	56,694	559	57,253	1. 4 800	94,293		94,293

Instutional Support

Institutional_Support

512000 - Employee Assistance Program 110-110000 - E&G Appropriations-Medical Education
Classified Salaries
Longevity Costs
Merit Increases
Vacation Sick Leave Charges
513000 - HR Administration Office 110-110000 - E&G Appropriations-Medical Education
Classified Salaries
Longevity Costs
513001 - Leave Admin 110-110000 - E&G Appropriations-Medical Education Classified Salaries
Longevity Costs
Merit Increases
Vacation Sick Leave Charges
vacation sick Leave Charges
513002 - Benefits & Retirement Admin 110-110000 - E&G Appropriations-Medical Education
Classified Salaries
Longevity Costs
Merit Increases
Vacation Sick Leave Charges
513003 - Employee Relations 110-110000 - E&G Appropriations-Medical Education Classified Salaries Longevity Costs Merit Increases Vacation Sick Leave Charges
513004 - HR Information Systems 110-110000 - E&G Appropriations-Medical Education Classified Salaries Longevity Costs Merit Increases Vacation Sick Leave Charges

UNIVERSITY OF TEXAS SOUTHWESTERN MEDICAL CENTER EDUCATIONAL AND GENERAL FUNDS

		F	Y20		FY21				
	_	Salaries &	Other			Salaries &	Other		
FT	<u> </u>	Wages	Expenses	Total	FTE	Wages	Expenses	Total	
1	1.1032	50,271		50,271	0.3543	16,740		16,740	
	. 1002	570		570	0.0040	170		170	
		1,555		1,555		170		170	
		1,555	518	518					
1	.1032	52,396	518	52,914	0.3543	16,910		16,910	
	······································								
					2.5992	200,788		200,788	
						1,456		1,456	
					2,5992	202,244		202,244	
.3	3.4126	183,622		183,622	1.7781	80,070		80,070	
		3,517		3,517		560		560	
		5,852		5,852					
			1,951	1,951		1 <u>=1-1-1-1-1-1-1-1-1-1-1-1-1-1-1-1-1-1-1</u>	***************************************	***************************************	
3	3.4126	192,991	1,951	194,942	1.7781	80,630		80,630	
6	.2608	413,423		413,423	2.7300	170,562		170,562	
		7,471		7,471		1,602		1,602	
		12,394		12,394					
			4,131	4,131					
6	3.2608	433,288	4,131	437,419	2.7300	172,164		172,164	
. 7	.4123	511,379		511,379	4.3300	257,939		257,939	
		5,901		5,901		1,599		1,599	
		15,325		15,325					
		500.005	5,108	5,108	4.0000	250,500	-	050 500	
	4123	532,605	5,108	537,713	4,3300	259,538		259,538	
10	.3592	570,616		570,616	3.6216	172,619		172,619	
		11,923		11,923	3.22.3	4,968		4,968	
		17,044		17.044		1,120		•,+==	
			5,682	5,682					
10	.3592	599,583	5,682	605,265	3.6216	177,587		177,587	

E.135

Institutional Support
Institutional_Support

		F`	Y20		FY21				
	FTE	Salaries & Wages	Other Expenses	Total	FTE	Salaries & Wages	Other Expenses	Total	
513005 - Talent Acquisition 110-110000 - E&G Appropriations-Medical Education									
Classified Salaries	7.2342	421,419		421,419	9.8210	577,769		577,769	
Longevity Costs		685		685		1,697		1,697	
Merit Increases		11,948		11,948					
Vacation Sick Leave Charges			3,983	3,983					
	7.2342	434,052	3,983	438,035	9.8210	579,466		579,466	
515000 - Organizational Deve & Training 110-110000 - E&G Appropriations-Medical Education									
Classified Salaries	3.5827	245,698		245,698	4.0153	262,254		262,254	
Longevity Costs		5,622		5,622		3,987		3,987	
Merit Increases		7,366		7,366					
Vacation Sick Leave Charges			2,455	2,455	····				
	3.5827	258,686	2,455	261,141	4.0153	266,241		266,241	
516000 - IR Client Services 110-110000 - E&G Appropriations-Medical Education									
Classified Salaries	6.8419	444,721		444,721					
Longevity Costs		2,489		2,489					
Merit Increases		13,342		13,342		i			
Vacation Sick Leave Charges	*****	-	4,447	4,447	-		<u> </u>		
	6.8419	460,552	4,447	464,999					
518015 - IR Hith CTCS 110-110000 - E&G Appropriations-Medical Education									
Classified Salaries	4.0058	240,350		240,350	5.3183	198,560		198,560	
Longevity Costs		720		720		1,916		1,916	
Wages Cost					0.2929	13,182		13,182	
Vacation Sick Leave Charges			2,405	2,405					
	4.0058	241,070	2,405	243,475	5.6112	213,658		213,658	
519000 - IR Inf Svcs Admin 110-110000 - E&G Appropriations-Medical Education									
Classified Salaries	9.0000	435,330		435,330					
Longevity Costs		5,140		5,140					
Merit Increases		9,743		9,743					
Vacation Sick Leave Charges		***************************************	4,338	4,338					
	9.0000	450,213	4,338	454,551					

Institutional Support
Institutional_Support

		F.	/ 20			FY:	21	
		Salaries &	Other			Salaries &	Other	
520000 - IR Sys & Ops Admin	FTE	Wages	Expenses	Total	FTE	Wages	Expenses	Total
110-110000 - E&G Appropriations-Medical Education								
Classified Salaries	15.0623	848,008		848,008				
Longevity Costs		18,084		18,084				
Merit Increases		25,431		25,431				
Vacation Sick Leave Charges			8,477	8,477				
	15.0623	891,523	8,477	900,000				
521000 - ÎR Vice President Administrati 110-110000 - E&G Appropriations-Medical Education								
Classified Salaries	1.0313	92,098		92,098	0.9126	83,867		83,867
Longevity Costs		4,230		4,230		3,942		3,942
Merit Increases		2,754		2,754				
Vacation Sick Leave Charges	·		918	918				·
	1.0313	99,082	918	100,000	0,9126	87,809		87,809
522001 - IR-AAIR Academic Info Sys Adm 110-110000 - E&G Appropriations-Medical Education								
Classified Salaries					26.8000	2,231,028		2,231,028
Longevity Costs						27,920	.,	27,920
					26.8000	2,258,948		2,258,948
522002 - IR-AAIR Administrative Systems 110-110000 - E&G Appropriations-Medical Education								
Classified Salaries	5,0000	288,700		288,700	3.9132	267,047		267,047
Longevity Costs		8,660		8,660		4,017		4,017
Merit Increases		8,731		8,731				_
Vacation Sick Leave Charges			2,910	2,910				
	5.0000	306,091	2,910	309,001	3.9132	271,064		271,064
522005 - IR-AAIR Operations 110-110000 - E&G Appropriations-Medical Education								
Classified Salaries	9.8755	630,109		630,109	18.6149	1,223,814		1,223,814
Longevity Costs		17,394		17,394		30,640		30,640
Merit Increases		14,544		14,544				
Vacation Sick Leave Charges			6,300	6,300				
	9.8755	662,047	6,300	668,347	18.6149	1,254,454		1,254,454
522006 - IR-Client Services 110-110000 - E&G Appropriations-Medical Education								
Classified Salaries					8.4285	406,119		406,119
Longevity Costs	·					1,983	·	1,983
					8.4285	408,102		408,102

Institutional_Support

		F	Y20		FY21			
		Salaries &	Other	Taial		Salaries &	Other	T-1-1
530001 - IR Infrastructure 110-110000 - E&G Appropriations-Medical Education	FTE	Wages	Expenses	Total	FTE	Wages	Expenses	Total
Classified Salaries		•			9,0000	425,024		425,024
Longevity Costs						7,820		7,820
					9.0000	432,844		432,844
530002 - IR Systems & Operations 110-110000 - E&G Appropriations-Medical Education				-				
Classified Salaries					13.6162	742,805		742,805
Longevity Costs	*****			***************************************		14,347		14,347
					13.6162	757,152		757,152
700001 - HSA-Hlth Sys Affairs Admin 110-110000 - E&G Appropriations-Medical Education								
Faculty Salaries					0.1615	72,692		72,692
Admin & Prof Salaries					0,5000	77,500		77,500
Classified Salaries					1.7400	183,308		183,308
Longevity Costs	,		***	-		1,740		1,740
					2.4015	335,240	***************************************	335,240
701006 - Amb-Clinic Occupational Health 110-110000 - E&G Appropriations-Medical Education								
Faculty Salaries	0.3812	71,932		71,932				
Classified Salaries	0.2886	30,608		30,608				
Longevity Costs		583		583				
Vacation Sick Leave Charges			1,025	1,025		4		
	0.6698	103,123	1,025	104,148				
705000 - Clin-Ops Admin 110-110000 - E&G Appropriations-Medical Education								
Admin & Prof Salaries					0.2337	39,462		39,462
Classified Salaries	2.7460	176,361		176,361	1.3124	116,981		116,981
Longevity Costs		2,577		2,577		611		611
Vacation Sick Leave Charges			1,764	1,764				
TOOGO LIDA IIII O III AM' AN'	2.7460	178,938	1,764	180,702	1.5461	157,054		157,054
708000 - HSA-HIth System Affairs Admin 110-110000 - E&G Appropriations-Medical Education								
Classified Salaries	5.7803	375,117		375,117				
Longevity Costs		4,042		4,042				
Vacation Sick Leave Charges	***		3,651	3,651		····		
	5.7803	379,159	3,651	382,810				

Institutional Support

Institutional_Support

727001 - HSN-Clinic Occupational Health 110-110000 - E&G Appropriations-Medical Education Faculty Salaries

UNIVERSITY OF TEXAS SOUTHWESTERN MEDICAL CENTER **EDUCATIONAL AND GENERAL FUNDS**

	F	Y20		FY21						
FTE	Salaries & Wages	Other Expenses	Total	FTE	Salaries & Wages	Other Expenses	Total			
Ann	******************************			0.4826 0.4826	91,074 91,074		91,074 91,074			

Institutional Support Institutional_Support

	FY20				FY21			
	FTE	Salaries & Wages	Other Expenses	Total	FTE	Salaries & Wages	Other Expenses	Total
SubTot Faculty Salaries	0.3812	71,932		71,932	1.1441	221,796		221,796
SubTot Admin & Prof Salaries	8.4138	1,246,613		1,246,613	7,4616	997,485		997,485
SubTot Classified Salaries	391,7568	24,276,658		24,276,658	431.1435	27,185,015		27,185,015
SubTot Longevity Costs		418,593		418,593		214,345		214,345
SubTot Wages Cost	0.8666	42,296		42,296	0.2929	13,182		13,182
SubTot Merit Increases	•	1,721,950		1,721,950				
SubTot Vacation Sick Leave Charges Object Total	401.4184	27,778,042	706,502 706,502	706,502 28,484,544	440.0421	28,631,823		28,631,823

Institutional Support

		FY20				FY21			
	FTE	Salaries & Wages	Other Expenses	Total	FTE.	Salaries & Wages	Other Expenses	Total	
Institutional Support Summary									
SubTot Faculty Salaries	0.3812	71,932		71,932	1.1441	221,796		221,796	
SubTot Admin & Prof Salaries	8.4138	1,246,613		1,246,613	7,4616	997,485		997,485	
SubTot Classified Salaries	391.7568	24,276,658		24,276,658	431.1435	27,185,015		27,185,015	
SubTot Longevity Costs		418,593		418,593		214,345		214,345	
SubTot Wages Cost	0.8666	42,296		42,296	0.2929	13,182		13,182	
SubTot Merit Increases		1,721,950		1,721,950					
SubTot Vacation Sick Leave Charges			706,502	706,502					
Goal Total	401.4184	27,778,042	706,502	28,484,544	440.0421	28,631,823		28,631,823	

Student Services
Student_Services

	FY20				FY21			
		Salaries &	Other	T. 4. I		Salaries &	Other	
203000 - Student Services - Finance 110-110000 - E&G Appropriations-Medical Education	FTE	Wages	Expenses	Total	FTE	Wages	Expenses	Total
Admin & Prof Salaries	0.2800	36,841		36,841				
Classified Salaries	1.1950	131,028		131,028				
Longevity Costs		798		798				
Merit Increases		3,306		3,306				
Vacation Sick Leave Charges			1,744	1,744		Auto-serve selection and auto-serve selection and auto-serve		
	1.4750	171,973	1,744	173,717				
203002 - Financial Aid 110-110000 - E&G Appropriations-Medical Education								
Admin & Prof Salaries	1.0000	105,060		105,060	2.0000	210,050		210,050
Classified Salaries	4.6890	237,368		237,368	3.6104	195,845		195,845
Longevity Costs		2,993		2,993		5,616		5,616
Wages Cost						1,393		1,393
Merit Increases		5,496	•	5,496				
Vacation Sick Leave Charges			3,394	3,394			***************************************	-
	5.6890	350,917	3,394	354,311	5.6104	412,904		412,904
203003 - Enrollment Services 110-110000 - E&G Appropriations-Medical Education								
Admin & Prof Salaries	3.6699	346,056		346,056				
Classified Salaries	9.2584	435,277		435,277				
Longevity Costs		14,287		14,287				
Merit Increases		11,182		11,182				
Vacation Sick Leave Charges			7,925	7,925		<u>*************************************</u>		******
	12.9283	806,802	7,925	814,727				
203005 - Ofc of Admissions & Recruiting 110-110000 - E&G Appropriations-Medical Education								
Classified Salaries					2.8246	153,242		153,242
Longevity Costs					***************************************	2,189		2,189
203005 - Ofc of Admissions & Recruiting 110-111100 - E&G Appropriations-Biomedical Science Training					2.8246	155,431		155,431
Classified Salaries					0.9482	62,406		62,406
Longevity Costs						1,336	****	1,336
	**************************************		р. 1922-год — 1921	·	0.9482	63,742		63,742

Student_Services

	FY20				FY21			
202005 Of a of Admissions & Bassuiting	FTE	Salaries & Wages	Other Expenses	Total	FTE	Salaries & Wages	Other Expenses	Total
203005 - Ofc of Admissions & Recruiting 110-111200 - E&G Appropriations-Allied Health Professions Trai								
Admin & Prof Salaries					1.0000	120,000		120,000
Classified Salaries					0.7373	40,000		40,000
Longevity Costs						945		945
			-		1.7373	160,945		160,945

Student Services
Student_Services

	FY20				FY21			
	FTE	Salaries & Wages	Other Expenses	Total	FTE	Salaries & Wages	Other Expenses	Total
SubTot Admin & Prof Salaries	4.9499	487,957		487,957	3.0000	330,050		330,050
SubTot Classified Salaries	15.1424	803,673		803,673	8,1205	451,493		451,493
SubTot Longevity Costs		18,078		18,078		10,086		10,086
SubTot Wages Cost						1,393		1,393
SubTot Merit Increases		19,984		19,984				
SubTot Vacation Sick Leave Charges Object Total	20.0923	1,329,692	13,063 13,063	13,063 1,342,755	11.1205	793,022		793,022

Student Services

		F	Y20			FY:	21			
	FTE	Salaries & Wages	Other Expenses	Total	FTE	Salaries & Wages	Other Expenses	Total		
Student Services Summary										
SubTot Admin & Prof Salaries	4.9499	487,957		487,957	3.0000	330,050		330,050		
SubTot Classified Salaries	15.1424	803,673		803,673	8,1205	451,493		451,493		
SubTot Longevity Costs		18,078		18,078		10,086		10,086		
SubTot Wages Cost						1,393		1,393		
SubTot Merit Increases		19,984		19,984						
SubTot Vacation Sick Leave Charges			13,063	13,063						
Goal Total	20.0923	1,329,692	13,063	1,342,755	11.1205	793,022		793,022		

Staff Benefit Staff_Benefit

		F	Y20			FY	′21	
	ere	Salaries &	Other	Total	FTE	Salaries &	Other	Total
507999 - Financial Affairs-NonReporting 110-111700 - E&G Appropriations-Staff Group Insurance Premuims	FTE	Wages	Expenses	Total	FIE	Wages	Expenses	Total
Vacation Sick Leave Charges							4,019,836	4,019,836
Group Insurance Premium			17,945,549	17,945,549			18,338,004	18,338,004
Old Age & Survivor Insurance			9,112,604	9,112,604			9,591,604	9,591,604
Workers Compensation Insurance			143,046	143,046			142,688	142,688
Unemployment Insurance			153,505	153,505			135,935	135,935
ORP Differential 6.58_7.31			962,573	962,573			1,004,089	1,004,089
TRS_ORP Proportional Funding			9,800,123	9,800,123			10,214,780	10,214,780
			38,117,400	38,117,400			43,446,936	43,446,936

Staff Benefit
Staff_Benefit

SubTot Vacation Sick Leave Charges
SubTot Group Insurance Premium
SubTot Old Age & Survivor Insurance
SubTot Workers Compensation Insurance
SubTot Unemployment Insurance
SubTot ORP Differential 6.58_7.31
SubTot TRS_ORP Proportional Funding
Object Total

	F	Y20		FY21					
FTE	Salaries & Wages	Other Expenses	Total	FTE	Salaries & Wages	Other Expenses	Total		
Va.						4,019,836	4,019,836		
		17,945,549	17,945,549			18,338,004	18,338,004		
		9,112,604	9,112,604			9,591,604	9,591,604		
		143,046	143,046			142,688	142,688		
		153,505	153,505			135,935	135,935		
		962,573	962,573			1,004,089	1,004,089		
		9,800,123	9,800,123			10,214,780	10,214,780		
		38,117,400	38,117,400			43,446,936	43,446,936		

Staff Benefit

		F	Y20		FY21			
	FTE	Salaries & Wages	Other Expenses	Total	FTE	Salaries & Wages	Other Expenses	Total
Staff Benefit Summary								
SubTot Vacation Sick Leave Charges							4,019,836	4,019,836
SubTot Group Insurance Premium			17,945,549	17,945,549			18,338,004	18,338,004
SubTot Old Age & Survivor Insurance			9,112,604	9,112,604			9,591,604	9,591,604
SubTot Workers Compensation Insurance	•		143,046	143,046			142,688	142,688
SubTot Unemployment Insurance			153,505	153,505			135,935	135,935
SubTot ORP Differential 6.58_7.31			962,573	962,573			1,004,089	1,004,089
SubTot TRS_ORP Proportional Funding			9,800,123	9,800,123			10,214,780	10,214,780
Goal Total			38,117,400	38,117,400			43,446,936	43,446,936

Operations and Maintenance of Plant

UNIVERSITY OF TEXAS SOUTHWESTERN MEDICAL CENTER EDUCATIONAL AND GENERAL FUNDS

Physical_Plant

		F۱	Y20°			FY2	:1		
	FTE	Salaries & Wages	Other Expenses	Total	FTE	Salaries & Wages	Other Expense	Total	
.502000 - Safety and Business Continuity 110-112000 - E&G Appropriations-E&G Space Support									
Classified Salaries	31.8330	1,831,576		1,831,576	27.1453	1,682,404		1,682,404	
Longevity Costs		17,339		17,339		13,342		13,342	
Merit Increases		44,873		44,873					
Vacation Sick Leave Charges			18,321	18,321					
	31.8330	1,893,788	18,321	1,912,109	27.1453	1,695,746		1,695,746	
503000 - University Police 110-112000 - E&G Appropriations-E&G Space Support									
Classified Salaries	72.1114	2,237,290		2,237,290	63.9773	2,043,497		2,043,497	
Longevity Costs		38,327		38,327		28,202		28,202	
Merit Increases		64,108		64,108					
Vacation Sick Leave Charges			22,277	22,277				·	
	72.1114	2,339,725	22,277	2,362,002	63.9773	2,071,699		2,071,699	
510003 - Materials Management Operation 110-112000 - E&G Appropriations-E&G Space Support	, , , , , , , , , , , , , , , , , , , 								
Classified Salaries	26.5930	820,803		820,803	14.5270	468,999		468,999	
Longevity Costs		14,563		14,563		3,002		3,002	
Merit Increases		15,851		15,851					
Vacation Sick Leave Charges			8,208	8,208	···				
	26.5930	851,217	8,208	859,425	14.5270	472,001		472,001	
524001 - Thermal Energy Plant (N & S) 110-112000 - E&G Appropriations-E&G Space Support									
Classified Salaries	17,0000	854,942		854,942	15.5000	782,182	*	782,182	
Longevity Costs		20,000		20,000		17,230		17,230	
Vacation Sick Leave Charges			8,549	8,549		· · · · · · · · · · · · · · · · · · ·			
	17.0000	874,942	8,549	883,491	15.5000	799,412		799,412	

Operations and Maintenance of Plant
Physical_Plant

		F	Y20			FY2	21	
	FTE	Salaries & Wages	Other Expenses	Total	FTE	Salaries & Wages	Other Expense	Total
524004 - Electrical System Operations 110-112000 - E&G Appropriations-E&G Space Support								
Classified Salaries	47.0123	2,350,616		2,350,616	48,1947	2,518,395		2,518,395
Longevity Costs		60,262		60,262		58,714		58,714
Vacation Sick Leave Charges			23,507	23,507		· · · · · · · · · · · · · · · · · · ·		
	47.0123	2,410,878	23,507	2,434,385	48.1947	2,577,109		2,577,109
525002 - Facilities Planning 110-112000 - E&G Appropriations-E&G Space Support								
Classified Salaries	7.9287	396,435		396,435	9.1199	612,305		612,305
Longevity Costs		5,840		5,840		5,778		5,778
Wages Cost		200		200				
Vacation Sick Leave Charges			3,964	3,964				
	7.9287	402,475	3,964	406,439	9.1199	618,083		618,083
526000 - Building Maintenance Admin 110-112000 - E&G Appropriations-E&G Space Support								
Classified Salaries	46.5448	2,141,059		2,141,059	62,6589	3,018,634		3,018,634
Longevity Costs		67,708		67,708		86,778		86,778
Wages Cost		8,485		8,485				
Vacation Sick Leave Charges			21,371	21,371	<u> </u>	a in the second		***************************************
	46.5448	2,217,252	21,371	2,238,623	62.6589	3,105,412		3,105,412
526010 - Landscape Services 110-112000 - E&G Appropriations-E&G Space Support								
Classified Salaries	9.0000	448,525		448,525	8.0000	312,692		312,692
Longevity Costs		24,980		24,980		16,540		16,540
Wages Cost	10.0000	296,439		296,439	10,0000	310,213		310,213
Vacation Sick Leave Charges			7,450	7,450	***************************************	<u> </u>		
	19.0000	769,944	7,450	777,394	18.0000	639,445		639,445

Operations and Maintenance of Plant

Physical_Plant

527000 - Facilities Management Admin 110-112000 - E&G Appropriations-E&G Space Support
Classified Salaries
Longevity Costs
Wages Cost
Vacation Sick Leave Charges
529000 - General Services Admin 110-112000 - E&G Appropriations-E&G Space Support
Admin & Prof Salaries
Classified Salaries
Longevity Costs
Vacation Sick Leave Charges
Vacation blok Leave Onlarges

UNIVERSITY OF TEXAS SOUTHWESTERN MEDICAL CENTER EDUCATIONAL AND GENERAL FUNDS

	21	FY2			′20	FY	
Total	Other Expense	Salaries & Wages	FTE	Total	Other Expenses	Salaries & Wages	FTE
259,585		259,585	3,7906	311,088		311,088	5,0000
5,267		5,267		5,160		5,160	
				2,541		2,541	0.1016
264,852		264,852	3.7906	3,111 321,900	3,111 3,111	318,789	5.1016
39,377		39,377	0.2709				
1,449,832		1,449,832	34,5020	1,268,980		1,268,980	34.0000
29,108		29,108		31,300		31,300	
1,518,317		1,518,317	34.7729	12,690 1,312,970	12,690 12,690	1,300,280	34.0000

Operations and Maintenance of Palnt Physical_Plant

SubTot Admin & Prof Salaries	
SubTot Classified Salaries	
SubTot Longevity Costs	
SubTot Wages Cost	
SubTot Merit Increases	
SubTot Vacation Sick Leave Charges	
Object Total	

	F۱	Y20			FY	21	
FTE	Salaries & Wages	Other Expenses	Total	FTE	Salaries & Wages	Other Expenses	Total
				0.2709	39,377		39,377
297.0232	12,661,314		12,661,314	287.4157	13,148,525		13,148,525
	285,479		285,479		263,961		263,961
10.1016	307,665		307,665	10.0000	310,213		310,213
	124,832		124,832				
		129,448	129,448				
307,1248	13,379,290	129,448	13,508,738	297.6866	13,762,076		13,762,076

Operations & Maintenance of Plant

Special Items - Physical Plant

		F	Y20					
	FTE	Salaries & Wages	Other Expenses	Total	FTE			Total
211999 - Provost-NonReporting 110-112100 - E&G Appropriations-Tuition Revenue Bond Retiremen								
Debt Service								18,516,400 18,516,400
507999 - Financial Affairs-NonReporting 110-112100 - E&G Appropriations-Tuition Revenue Bond Retiremen		**************************************				(1.) 		
Debt Service			<u>18,515,700</u> 18,515,700	<u>18,515,700</u> 18,515,700	ana an		· · · · · · · · · · · · · · · · · · ·	

Total

18,516,400

18,516,400

Special Items - Physical Plant


	FY20					21	
	FTE	Salaries & Wages	Other Expenses	Total	FTE	Salaries & Wages	Other Expenses
SubTot Debt Service Object Total			18,515,700 18,515,700	18,515,700 18,515,700			18,516,400 18,516,400

Operations & Maintenance of Plant

	FY20			FY21				
	FTE	Salaries & Wages	Other Expenses	Total	FTE	Salaries & Wages	Other Expenses	Total
Operations & Maintenance of Plant Summary								
SubTot Admin & Prof Salaries					0.2709	39,377		39,377
SubTot Classified Salaries	297.0232	12,661,314		12,661,314	287.4157	13,148,525		13,148,525
SubTot Longevity Costs		285,479		285,479		263,961		263,961
SubTot Wages Cost	10.1016	307,665		307,665	10.0000	310,213		310,213
SubTot Merit Increases		124,832		124,832				
SubTot Vacation Sick Leave Charges			129,448	129,448				
SubTot Debt Service			18,515,700	18,515,700			18,516,400	18,516,400
Goal Total	307.1248	13,379,290	18,645,148	32,024,438	297.6866	13,762,076	18,516,400	32,278,476

Summary Total Strategies


Faculty Salaries Other FrE Salaries & Wages Other Expenses Total FTE Salaries & Wages Other Expenses Total Faculty Salaries 360.4622 61.489,383			FY20						
Faculty Salaries 360.4622 61,489,383 61,489,383 331.9104 58,421,990 58,421,990 Admin & Prof Salaries 52.3192 7,097,663 7,097,662 7,673,176 7,573,176 7,573,176 7,573,176 7,573,176 7,573,176 7,573,176 7,573,176 7,573,176 1,315,177 1,315,1									
Admin & Prof Salaries 52.3192 7,009,763 7,009,763 50.9662 7,573,176 7,573,176 Classified Salaries 1,282.5242 72,500,801 72,500,801 1,484.3543 85,227,745 85,227,745 85,227,745 1,315,177 1		FTE	Wages	Expenses	Total	FTE	Wages	Expenses	Total
Admin & Prof Salaries 52.3192 7,009,763 7,009,763 50.9662 7,573,176 7,573,176 Classified Salaries 1,282.5242 72,500,801 72,500,801 1,484.3543 85,227,745 85,227,745 85,227,745 1,315,177 1	Enoughy Solorion	260 4622	64 400 202		64 490 292	224 0404	E9 424 000		F0 404 000
Classified Salaries 1,282.5242 72,500,801 72,500,801 1,484,3543 85,227,745 85,227,745 Longevity Costs 1,315,177 1,315,177 1,315,177 1,063,372 1,063,372 1,063,372 Wages Cost 18.8324 603,002 603,302 13.5068 432,958 432,958 Merit Increases 5,051,012 5,051	•			,					
Longevity Costs 1,315,177 1,315,177 1,063,372 4,019,836 432,958 432,958 432,958 432,958 4,019,836 4,020,836	Admin & Prof Salaries	52.3192	7,009,763		7,009,763	50,9662	7,573,176		7,573,176
Wages Cost 18.8324 603,302 5,051,012 603,302 13.5068 432,958 432,958 Merit Increases 5,051,012 5,051,012 5,051,012 4,019,836 1,025,000 1,125,000 1,125,000 1,125,000 1,125,000 1,125,000 1,125,000 1,125,000 1,125,000 1,125,000 1,125,000 1,125,000 1,125,000 1,125,000 1,125,000 1,125,000 1,125,000 1,125,000 1,125,000 </td <td>Classified Salaries</td> <td>1,282.5242</td> <td>72,500,801</td> <td></td> <td>72,500,801</td> <td>1,484.3543</td> <td>85,227,745</td> <td></td> <td>85,227,745</td>	Classified Salaries	1,282.5242	72,500,801		72,500,801	1,484.3543	85,227,745		85,227,745
Merit Increases 5,051,012 5,051,012 Vacation Sick Leave Charges 3,839,572 3,839,572 4,019,836 4,019,836 Debt Service 18,515,700 18,515,700 18,516,400 18,516,400 Restricted Costs 1,125,000 1,125,000 1,125,000 1,125,000 Group Insurance Premium 17,945,549 17,945,549 18,338,004 18,338,004 Maintenance & Operations 2,570,404 2,570,404 2,570,404 Old Age & Survivor Insurance 9,112,604 9,112,604 9,591,604 Workers Compensation Insurance 143,046 143,046 142,688 142,688 Unemployment Insurance 153,505 153,505 135,935 135,935 ORP Differential 6.58_7.31 962,573 962,573 1,004,089 1,004,089 TRS_ORP Proportional Funding 9,800,123 9,800,123 10,214,780 10,214,780	Longevity Costs		1,315,177		1,315,177		1,063,372		1,063,372
Vacation Sick Leave Charges 3,839,572 3,839,572 4,019,836 4,019,836 4,019,836 Debt Service 18,515,700 18,516,400 18,516,400 18,516,400 18,516,400 18,516,400 18,516,400 1,125,000 <	Wages Cost	18.8324	603,302		603,302	13.5068	432,958		432,958
Debt Service 18,515,700 18,515,700 18,516,400 18,516,400 Restricted Costs 1,125,000 1,125,000 1,125,000 1,125,000 Group Insurance Premium 17,945,549 17,945,549 18,338,004 18,338,004 Maintenance & Operations 2,570,404 2,570,404 2,570,404 Old Age & Survivor Insurance 9,112,604 9,112,604 9,591,604 Workers Compensation Insurance 143,046 143,046 142,688 142,688 Unemployment Insurance 153,505 153,505 135,935 135,935 ORP Differential 6.58_7.31 962,573 962,573 1,004,089 1,004,089 TRS_ORP Proportional Funding 9,800,123 9,800,123 10,214,780 10,214,780	Merit Increases		5,051,012		5,051,012				
Restricted Costs 1,125,000 1,338,004 18,338,004 2,570,404 2,570,404 2,570,404 2,570,404 9,591,604	Vacation Sick Leave Charges			3,839,572	3,839,572			4,019,836	4,019,836
Group Insurance Premium 17,945,549 17,945,549 18,338,004 18,338,004 Maintenance & Operations 2,570,404 2,570,404 2,570,404 Old Age & Survivor Insurance 9,112,604 9,112,604 9,591,604 9,591,604 Workers Compensation Insurance 143,046 143,046 142,688 142,688 Unemployment Insurance 153,505 153,505 135,935 135,935 ORP Differential 6.58_7.31 962,573 962,573 962,573 1,004,089 1,004,089 TRS_ORP Proportional Funding 9,800,123 9,800,123 10,214,780 10,214,780	Debt Service			18,515,700	18,515,700			18,516,400	18,516,400
Maintenance & Operations 2,570,404 2,570,404 2,570,404 Old Age & Survivor Insurance 9,112,604 9,112,604 9,591,604 9,591,604 Workers Compensation Insurance 143,046 143,046 142,688 142,688 Unemployment Insurance 153,505 153,505 135,935 135,935 ORP Differential 6.58_7.31 962,573 962,573 1,004,089 1,004,089 TRS_ORP Proportional Funding 9,800,123 9,800,123 10,214,780 10,214,780	Restricted Costs			1,125,000	1,125,000			1,125,000	1,125,000
Old Age & Survivor Insurance 9,112,604 9,112,604 9,591,604 9,591,604 Workers Compensation Insurance 143,046 143,046 142,688 142,688 Unemployment Insurance 153,505 153,505 135,935 135,935 ORP Differential 6.58_7.31 962,573 962,573 1,004,089 1,004,089 TRS_ORP Proportional Funding 9,800,123 9,800,123 10,214,780 10,214,780	Group Insurance Premium			17,945,549	17,945,549			18,338,004	18,338,004
Workers Compensation Insurance 143,046 143,046 142,688 142,688 Unemployment Insurance 153,505 153,505 135,935 135,935 ORP Differential 6.58_7.31 962,573 962,573 1,004,089 1,004,089 TRS_ORP Proportional Funding 9,800,123 9,800,123 10,214,780 10,214,780	Maintenance & Operations							2,570,404	2,570,404
Unemployment Insurance 153,505 153,505 135,935 135,935 ORP Differential 6.58_7.31 962,573 962,573 1,004,089 1,004,089 TRS_ORP Proportional Funding 9,800,123 9,800,123 10,214,780 10,214,780	Old Age & Survivor Insurance			9,112,604	9,112,604			9,591,604	9,591,604
ORP Differential 6.58_7.31 962,573 962,573 1,004,089 1,004,089 TRS_ORP Proportional Funding 9,800,123 9,800,123 10,214,780 10,214,780	Workers Compensation Insurance			143,046	143,046			142,688	142,688
TRS_ORP Proportional Funding 9,800,123 9,800,123 10,214,780 10,214,780	Unemployment Insurance			153,505	153,505			135,935	135,935
	ORP Differential 6.58_7.31			962,573	962,573			1,004,089	1,004,089
Grand Total 1,714.1380 147,969,438 61,597,672 209,567,110 1,880.7377 152,719,241 65,658,740 218,377,981	TRS_ORP Proportional Funding			9,800,123	9,800,123	····		10,214,780	10,214,780
	Grand Total	1,714.1380	147,969,438	61,597,672	209,567,110	1,880.7377	152,719,241	65,658,740	218,377,981



THE UNIVERSITY OF TEXAS SOUTHWESTERN MEDICAL CENTE 2021 BUDGET SERVICE DEPARTMENTS SUMMARY

			TRANSFERS	IN (OUT)		ESTIMATED	PROJECTED
DEPARTMENT	ESTIMATED INCOME	BUDGETED EXPENSES	DEBT SERVICE	OTHER	EXCESS INCOME	BEGINNING BALANCE	ENDING BALANCE
Animal Resources Center	19,952,006	19,685,542	0	(4,834,482)	(4,568,018)	9,096,236	4,528,218
Continuing Education	1,540,000	1,494,331	0	0	45,669	0	45,669
Simulation Center	457,229	448,858	0	0	8,371	213,861	222,232
Standardized Patient Pool	437,125	237,349	0	0	199,776	0	199,776
Mail Services	570,900	1,267,593	0	696,693	0	425,411	425,411
Printing Services	1,650,000	1,571,184	0	(78,816)	0	1,208,626	1,208,626
Information Resources	22,214,737	21,367,978	0	(679,024)	167,735	5,376,574	5,544,309
Facilities Management	25,137,432	25,137,432	0	0	0	0	0
TOTAL	71,959,429	71,210,267	0	(4,895,629)	(4,146,467)	16,320,708	12,174,241





THE UNIVERSITY OF TEXAS SOUTHWESTERN MEDICAL CENTER FY2021 BUDGET DESIGNATED FUNDS SUMMARY

			TRANSFERS	S IN (OUT)		ESTIMATED	ESTIMATED
	ESTIMATED	BUDGETED	DEBT		EXCESS	BEGINNING	ENDING
DEPARTMENT	INCOME	EXPENSE	SERVICE	OTHER	INCOME	BALANCE	BALANCE
outhwestern Medical School:							
Anesthesiology & Pain Mgmt	115,287	182,207		47,500	(19,420)	1,002,306	982,886
Assoc Dean's For Student Affrs	472,279	474,573		3,500	1,206	53,789	54,995
Biochemistry	550,848	529,259		(62,426)	(40,837)	2,891,680	2,850,843
Biophysics	813,779	1,105,465		350,000	58,314	469,074	527,388
Cardiovascular & Thoracic Srgy	58,793	82,581		330,000	(23,788)	1,794,160	1,770,372
Cell Biology	486,613	910,071		166,228	(257,230)	1,296,751	1,039,52
Clinical & Translational Rsrch	-	16,388		100,220	(16,388)	452,942	436,55
Ctr-Adv Imaging Research	1,042,610	1,175,429			(132,819)	837,607	704,78
Ctr-Alzheimers&Neurodeg Dis.	1,042,010	83,128			(83,128)	380,900	297,77
Ctr-Charles and Jane Pak	773,088	1,012,700			(239,612)	3,145,641	2,906,02
Ctr-ChildrensResearchInst	7,465	(123,179)			130,644	720,355	
Ctr-Genetics of Host Defense	256,490	470,269					850,99
Ctr-Green Systems Biology	256,490			CF 202	(213,779)	1,652,665	1,438,88
	105 201	65,383		65,383	(400 404)	86,330	86,33
Ctr-Hamon Therapeutic Onc	195,301	334,422	*		(139,121)	499,161	360,04
Ctr-Human Nutrition	469,101	513,310		-	(44,209)	2,202,651	2,158,44
Ctr-McDermott HumanGrowth	334,678	182,506			152,172	1,564,221	1,716,39
Ctr-Simmons Compr. Cancer	254,190	3,285,342		3,097,981	66,829	2,182,508	2,249,33
Dermatology	17,418	670,061		583,775	(68,868)	324,256	255,38
Emergency Medicine	1,276,385	1,033,090			243,295	1,885,019	2,128,31
Family & Community Medicine	307,126	5,430,581	* pr 11 *	4,802,984	(320,471)	1,849,416	1,528,94
Graduate Medical Education	836,158	1,113,852	783		(277,694)	1,670,830	1,393,13
Green Ctr for Reprod Bio Scncs		27,050	The state of the s	25,000	(2,050)	91,403	89,35
Immunology	620,079	626,487		173,889	167,481	43,833	211,31
Internal Medicine	2,996,343	5,744,785		1,971,326	(777,116)	17,763,830	16,986,71
Lyda Hill-Dept of Bioinfo	205,515	138,156		787,287	854,646	2,466,021	3,320,66
Medical School Dean's Office	3,726,841	7,143,934		3,441,710	24,617	9,147,793	9,172,41
Medical Student Research	118,500	170,826			(52,326)	400,839	348,51
Microbiology	179,747	197,212			(17,465)	140,423	122,95
Molecular Biology	2,083,464	2,323,723		115,000	(125,259)	2,568,060	2,442,80
Molecular Genetics	399,168	571,130			(171,962)	462,023	290,06
Neurological Surgery	159,250	257,952			(98,702)	259,757	161,05
Neurology & Neurotherapeutics	461,025	654,954		81,119	(112,810)	1,162,201	1,049,39
Neuroscience	156,538	393,815		249,338	12,061	42,643	54,70
Obstetrics & Gynecology	463,377	461,339			2,038	2,797,704	2,799,74
Ophthalmology	4,737	4,577			160	2,532,084	2,532,24
Orthopaedic Surgery	41,947	40.7		_	41,947	152,554	194,50
Otolaryngology-Head&Neck Srgy	46,889	454,728		225,000	(182,839)	623,495	440,65
Pathology	158,414	284,634		50,000	(76,220)	1,223,985	1,147,76
Pediatrics	173,591	1,214,405		900,000	(140,814)	3,873,908	3,733,09
Pharmacology	291,487	483,129		300,000	(191,642)	441,890	250,24
Physical Medicine & Rehab	33,000	329,062		250,000	(46,062)	772,392	726,33
Physiology	498,212	689,250		230,000	(191,038)	244,188	53.15
Plastic Surgery	25,531	52,619	No. of the last of		(27,088)	1,033,988	1,006,90
Population and Data Sciences	164,748	1,557,355	10 (No 1977)	650,000			
Psychiatry				650,000	(742,607)	1,664,345	921,73
	1,201,066	1.611.055		117,991	(291,998)	1,989,489	1,697,49
Quality Enhancement Plan		907,567		822,302	(85,265)	643,511	558,24
Quality Safety Outcomes Edu	749,575	1,284,936		535,357	(4)	508,718	508,71
Radiation Oncology	296,821	310,908			(14,087)	193,860	179,773

THE UNIVERSITY OF TEXAS SOUTHWESTERN MEDICAL CENTER FY2021 BUDGET DESIGNATED FUNDS SUMMARY

			TRANSFERS IN	N (OUT)		ESTIMATED	ESTIMATED
DEPARTMENT	ESTIMATED INCOME	BUDGETED EXPENSE	DEBT SERVICE	OTHER	EXCESS INCOME	BEGINNING BALANCE	ENDING BALANCE
DEPARTMENT	INCOME	EXPENSE	SERVICE	OTHER	INCOME	DALANCE	DALANCE
Radiology	338,488	764,160			(425,672)	485,465	59,793
STARS Program	175,908	210,352			(34,444)	35,414	970
Surgery	82,677	1,867,968		2,300,000	514,709	2,639,229	3,153,938
Undergrad Medical Education	779,988	989,205		200,000	(9,217)	412,404	403,187
Urology	367,133	593,324			(226,191)	497,882	271,691
UTSW ODL Brain Inst	307,230	790,186		528,478	(261,708)	268,955	7,247
Biomedical Engineering		730,100	*	220,170	-	399,996	399,996
Sub-total Southwestern Medical School	25,267,668	51,658,221		22,478,722	(3,911,831)	84,946,544	81,034,713
Graduate School	2,077,596	4,912,999		2,160,000	(675,403)	942,831	267,428
School of Health Professions	1,488,452	3,616,144		3,041,546	913,854	6,296,367	7,210,221
Institutional Support							
Provost's Offices	57,904,387	17,380,799	(4,424,340)	(28,473,328)	7,625,920	88,443,018	96,068,938
Health System Affairs Admin						80,812	80,812
Health System Operations	45,884				45,884	22,905	68,789
Health System Nursing	485,007	543,986			(58,979)	368,317	309,338
Office of the President	1,886,032	451,106		(1,128,741)	306,185	3,842,115	4,148,300
Office of the President - Non-reporting				(6,665,420)	(6,665,420)	59,050,221	52,384,801
President's Offices	17,215,802	14,261,791		(1,498,432)	1,455,579	2,807,820	4,263,399
Institutional Advancement	4,298,898	13,249,313		8,126,271	(824,144)	831,414	7,270
Business Affairs Admin	827,633	749,522		-,,	78,111	4,475,833	4,553,944
Business Affairs Admin - Non-reporting	57,166,116	6,585,089	(207,382)	(3,097,928)	47,275,717	137,873,114	185,148,831
Financial Affairs	5,177,091	4,896,970	(302,352)	374,808	352,577	5,862,955	6,215,532
Financial Affairs - Non-reporting	5,1,7,651	4,030,570	(502,532,	0.11000		233,233,529	233,233,529
Human Resources	1,513,208	1,513,208		128,600	128,600	1,935,910	2,064,510
Information Resources	12,521,540	12,522,289		120,000	(749)	6,230,295	6,229,546
Sub-total Institutional Support	159,041,598	72,154,073	(4,934,074)	(32,234,170)	49,719,281	545,058,258	594,777,539
Facilities Management	22,875,096	27,267,634		4,538,498	145,960	4,593,049	4,739,009
Real Estate Services	5,268,517	1		(5,268,517)		6,687,558	6,687,558
Change in Service Departments	728,015			(4,874,482)	(4,146,467)	16,320,708	12,174,241
Sub-total Other Designated Funds	216,746,942	159,609,071	(4,934,074)	(10,158,403)	42,045,394	664,845,315	706,890,709
Medical Services Research and Development Plan	1,107,501,532	1,091,404,436	(9,058,982)	(30,193,166)	(23,155,052)	400,848,002	377,692,950
Health Professions Faculty Services Plan	6,560,657	6,617,922		(663,517)	(720,782)	16,616,178	15,895,396
University Hospitals	1,710,396,729	1,593,806,734	(27,320,623)	(50,000,000)	39,269,372	410,227,847	449,497,219
Sub-total MSRDP, FSP and Hospital Funds	2,824,458,918	2,691,829,092	(36,379,605)	(80,856,683)	15,393,538	827,692,027	843,085,565

THE UNIVERSITY OF TEXAS SOUTHWESTERN MEDICAL CENTER FY2021 BUDGET DESIGNATED FUNDS SUMMARY

			TRANSFERS II	N (OUT)		ESTIMATED	ESTIMATED
DEPARTMENT	ESTIMATED INCOME	BUDGETED EXPENSE	DEBT SERVICE	OTHER	EXCESS INCOME	BEGINNING BALANCE	ENDING BALANCE
Total Designated Funds	3,041,205,860	2,851,438,163	(41,313,679)	(91,015,086)	57,438,932	1,492,537,342	1,549,976,274
Transfer Reconciliation for Designated Funds: Debt Service		(41,313,679)					
Net major equipment / renovation funding to Unexpended Plar Auxiliary Parking Services (valet, DART) from Medical Group Auxiliary Space Rental for POB, Bass and BioCenter	nt	(76,762,778) (1,618,238) (13,721,155)					
Campus Police services funding from Medical Group TPEG Student Loan Program Funds Internal Bank annual loan (POB) repayment from Auxiliary		(1,327,518) 1,127,204 1,287,399					
Sub-total Other Transfers		(91,015,086)					
Total Transfers		(132,328,765)					



THE UNIVERSITY OF TEXAS SOUTHWESTERN MEDICAL CENTER MSRDP SUMMARY OF OPERATIONS PROJECTION FY 2020 AND BUDGET 2021

	FY 2020	FY 2021
	Projection	Budget
Operating Revenues:		
Gross Patient Charges		
Gross Patient Charges Related to Uncompensated Care	1,301,108,325	1,583,751,555
Other Gross Patient Charges	670,850,674	816,640,391
Total Gross Patient Charges	1,971,958,999	2,400,391,946
Less: Discounts and Allowances		
Contractual Allowances - Medicaid	521,652,357	635,018,195
Contractual Allowances - Medicare	348,375,485	424,084,678
Contractual Allowances - Managed Care and Other Insurance	366,452,006	446,089,600
Other Unreimbursed Medical Charges	95,753,067	116,562,188
Bad Debt Expense	17,876,209	21,761,078
Total Discounts and Allowances	1,350,109,124	1,643,515,739
Net Patient Revenues	621,849,875	756,876,207
Contractual Revenues	297,121,269	296,404,093
Other Operating Revenues	93,250,451	49,311,130
Total Operating Revenues	1,012,221,595	1,102,591,430
Operating Expenses:		
Faculty Salaries	556,554,115	594,619,200
Staff Salaries	243,080,856	266,596,423
Fringe Benefits	208,988,223	185,639,404
Materials and Supplies	(958,378)	6,397,180
Drugs and Medical Supplies	17,519,366	17,504,029
Maintenance and Repair	3,760,170	(3,782,732)
Furniture & Equipment (non-cap)	4,522,789	6,624,737
Prof Fees and Contracted Svcs	(7,057,424)	(13,953,797)
Travel	5,229,506	7,298,342
Capital and Depreciation	1,423,107	7,148,164
Rent & Utilities Expense	8,352,059	8,150,520
Other Operating Expenses	45,477,716	42,912,162
Profit Share with Hospital	(28,511,510)	(33,749,196)
Total Operating Expenses	1,058,380,595	1,091,404,436
Operating Income (Loss)	(46,159,000)	11,186,994

THE UNIVERSITY OF TEXAS SOUTHWESTERN MEDICAL CENTER MSRDP SUMMARY OF OPERATIONS PROJECTION FY 2020 AND BUDGET 2021

	FY 2020 Projection	FY 2021 Budget
Non-operating Revenues (Expenses):		
Investment Income	1,821,527	4,910,102
Net Increase (Decrease) of Fair Value of Investments (SWHR)	0	0
Other Non-operating Revenues (Expenses)	0	0
Net Non-operating Revenues (Expenses)	1,821,527	4,910,102
Income (Loss) Before Other Revenues, Expenses, Gains or Losses	(44,337,473)	16,097,096
Institutional Support	(12,086,746)	(12,593,166)
Debt Service	(23,174,426)	(9,058,982)
Capital Outlay	(26,500,000)	(17,600,000)
Change in MSRDP Net Assets	(106,098,645)	(23,155,052)
Net Assets - Beginning of Year - As Previously Reported	506,946,647	400,848,002
Transfer to Plant Fund	0	0
Restatements	0	0
Net Assets - Beginning of Year - As Restated	506,946,647	400,848,002
Net Assets - End of Year	400,848,002	377,692,950

THE UNIVERSITY OF TEXAS SOUTHWESTERN MEDICAL CENTER HEALTH PROFESSIONS FSP SUMMARY OF OPERATIONS PROJECTION FY 2020 AND BUDGET 2021

	FY 2020	FY 2021
	Projection	Budget
Operating Revenues:		
Gross Patient Charges		
Other Gross Patient Charges	8,584,887	10,535,156
Total Gross Patient Charges	8,584,887	10,535,156
Less: Discounts and Allowances		
Contractual Allowances - Medicaid	204,899	251,447
Contractual Allowances - Medicare	1,994,557	2,447,670
Contractual Allowances - Managed Care and Other Insurance	1,285,903	1,578,027
Other Unreimbursed Medical Charges	44,022	54,023
Bad Debt Expense	48,069	58,989
Total Discounts and Allowances	3,577,450	4,390,156
Net Patient Revenues	5,007,437	6,145,000
Contractual Revenues	383,425	407,496
Other Operating Revenues	0	0
Total Operating Revenues	5,390,862	6,552,496
Operating Expenses:		
Faculty Salaries	1,325,557	1,910,097
Staff Salaries Staff Salaries	1,299,314	2,410,013
Fringe Benefits	1,040,973	1,398,462
Materials and Supplies	756,073	1,225,450
Drugs and Medical Supplies	70,391	0
Maintenance and Repair	15,118	0
Furniture & Equipment (non-cap)	31,653	75,000
Prof Fees and Contracted Svcs	(668)	(436,600)
Travel	18,992	20,000
Capital and Depreciation	0	0
Rent & Utilities Expense	(1,718)	0
Other Operating Expenses	65,142	15,500
Total Operating Expenses	4,620,827	6,617,922
Operating Income (Loss)	770,035	(65,426)

THE UNIVERSITY OF TEXAS SOUTHWESTERN MEDICAL CENTER HEALTH PROFESSIONS FSP SUMMARY OF OPERATIONS PROJECTION FY 2020 AND BUDGET 2021

	FY 2020 Projection	FY 2021 Budget
Non-operating Revenues (Expenses):		
Investment Income	19,659	8,161
Net Increase (Decrease) of Fair Value of Investments	0	0
Other Non-operating Revenues (Expenses)	0	0
Net Non-operating Revenues (Expenses)	19,659	8,161
Income (Loss) Before Other Revenues, Expenses, Gains or Losses	789,694	(57,265)
Transfers and Allocations	(525,965)	(663,517)
Debt Service	0	0
Capital Outlay	0	0
Change in MSRDP Net Assets	263,729	(720,782)
Net Assets - Beginning of Year - As Previously Reported	16,352,449	16,616,178
Transfer to Plant Fund	0	0
Restatements	0	0
Net Assets - Beginning of Year - As Restated	16,352,449	16,616,178
Net Assets - End of Year	16,616,178	15,895,396

THE UNIVERSITY OF TEXAS SOUTHWESTERN MEDICAL CENTER UNIVERSITY HOSPITAL BUDGET PROJECTION FY 2020 AND BUDGET 2021


	FY 2020 Projection	FY 2021 Budget	
Operating Revenues:			
Gross Charges	3,477,169,192	3,901,963,173	
Less:			
Total Contractual & Charity Adjustments	1,924,960,865	2,160,126,813	
Bad Debt Expense	80,322,608	90,135,349	
Net Patient Revenues	1,471,885,719	1,651,701,011	
Other operating revenue	89,492,465	58,695,718	
Total Operating Revenues	1,561,378,184	1,710,396,729	
Operating Expenses:			
Salaries	583,660,320	616,465,892	
Wages	550,416	530,000	
Benefits	140,193,263	148,595,738	
Total Labor	724,403,999	765,591,630	
Materials and Supplies	117,490,851	96,132,664	
Drugs and Medical Supplies	419,956,094	471,262,094	
Maintenace and Repair	33,356,778	31,567,533	
Furniture & Equipment (non-cap)	12,856,436	13,504,407	
Professional Fees and Contracted Services	164,406,876	151,596,426	
Travel	1,097,376	859,066	
Capital and Depreciation	0	0	
Rent and Utilities Expense	15,898,866	19,250,912	
Other Operating Expenses	2,550,378	10,292,806	
Profit Share with Clinics	28,511,510	33,749,196	
Total Operating Expenses	1,520,529,164	1,593,806,734	
Operating Income (Loss)	40,849,020	116,589,995	

THE UNIVERSITY OF TEXAS SOUTHWESTERN MEDICAL CENTER UNIVERSITY HOSPITAL BUDGET PROJECTION FY 2020 AND BUDGET 2021


	FY 2020 Projection	FY 2021 Budget	
Non-operating Revenues (Expenses):			
Gifts in Support of Operations	0	0	
Net Increase (Decrease) of Fair Value of Investments	421,099	0	
Other Non-operating Revenues (Expenses)	(9,746,953)	0	
Net Non-operating Revenues (Expenses)	(9,325,854)	0	
Income (Loss) Before Other Revenues, Expenses, Gains or Losses	31,523,166	116,589,995	
Transfers and Allocations	0	0	
Debt Service	(44,090,662)	(27,320,623)	
Capital Outlay	(57,615,898)	(50,000,000)	
Change in Hospital Net Assets, before Depreciation	(70,183,394)	39,269,372	
Net Assets - Beginning of Year - As Previously Reported	480,411,241	410,227,847	
Net Assets - End of Year, before Depreciation	410,227,847	449,497,219	

THE UNIVERSITY OF TEXAS SOUTHWESTERN MEDICAL CENTER DESIGNATED TUITION REVENUE FY 2021 BUDGET

	Rate		Student Headcount	Tuition
Medical School		12.002	044	
Graduate School	\$	13,903	911	12,665,63
School of Health Professions	\$ \$	5,256	651	3,420,25
Total Designated		5,256	535	2,813,94 18,899,83
Allocations:				
1st Year Division of Basic Science				853,97
Academic Affairs				
Academic Affairs Communications				3,239,57 67,50
Academic Planning & Assessment				50,17
Curriculum Reform				130,00
Dean's Office - Medical School Administration				726,36
Dean's Office - Medical School				1,200,00
Dean's Office - Graduate School				249,70
Enrollment Services				324,39
Facilities Management				1,583,81
Health Professions School Salary Support				683,04
Human Resources				59,80
Information Resources				232,00
International Office				140,00
Library				1,283,18
Mandatory Financial Aid				1,794,16
Medical Student Research				45,50
MSTP				215,18
Office of Admission & Recruitment				175,00
Office of Global Health				184,18
Office of Student Affairs				471,07
Office of Student Diversity & Inclusion				320,06
Office of Student Financial Aid				95,00
Scholarly Activity				73,00
STARS				125,90
Student Services				2,927,71
Voluntary Financial Aid				800,17
Wellness Programs				849,34
Total Al	locations:			18,899,830




Auxiliary Enterprises Funds



THE UNIVERSITY OF TEXAS SOUTHWESTERN MEDICAL CENTER 2021 BUDGET AUXILIARY ENTERPRISES FUNDS SUMMARY

DEPARTMENT			TRANSFERS IN (OUT)				ESTIMATED	PROJECTED
	ESTIMATED INCOME		DEBT SERVICE	CSA	OTHER	EXCESS INCOME	BEGINNING BALANCE	ENDING BALANCE
Parking Services Summary	10,567,416	11,138,694	(431,131)	1,618,238	620,746	1,236,575	11,480,614	12,717,189
Student Supply Store Summary	1,200,621	1,166,553			(34,068)		929,203	929,203
Food Service Summary	300,201	492,285			192,084		247,546	247,546
Auxiliary Enterprises Administration		992,007			992,007		1,697,873	1,697,873
Real Estate Services	9,587,637	6,761,086	(3,044,622)	4,208,068	3,482,289	7,472,286	5,972,546	13,444,832
University Police Allocation		1,327,518			1,327,518			
Student Health Services Summary	530,000	709,543			179,543			
Bryan Williams Student Center Summary	1,175,122	1,165,714			(9,408)		3,830,000	3,830,000
Building Maintenance Admin		1,240,956			1,240,956		220,804	220,804
Utilities Admin		1,004,228			1,004,228			
OSBC Fire Safety		156,744			156,744			
Central Room Scheduling		149,637			149,637		•	
Hospital Food Service Summary	7,321,558	7,321,558						
Hospital Gift Shop Summary	521,021	521,021	ment a titler de constant de tracilla de para el constant de const		-		-	
Total	31,203,576	34,147,544	(3,475,753)	5,826,306	9,302,276	8,708,861	24,378,586	33,087,447






THE UNIVERSITY OF TEXAS SOUTHWESTERN MEDICAL CENTER FY2021 BUDGET GOVERNMENT FUNDS SUMMARY

			TRANSFERS IN (OUT)			ESTIMATED	ESTIMATED
	ESTIMATED	BUDGETED	DEBT		EXCESS	BEGINNING	ENDING
DEPARTMENT	INCOME	EXPENSE	SERVICE	OTHER	INCOME	BALANCE	BALANCE
thwestern Medical School:							
Anesthesiology & Pain Mgmt	1,619,754	1,619,754					
Biochemistry	7,189,735	7,189,735					
Biophysics	4,647,601	4,647,601					
Cell Biology	5,637,732	5,637,732					
Ctr-Adv Imaging Research	2,754,098	2,754,098					
Ctr-Alzheimers&Neurodeg Dis.	1,120,139	1,120,139					
Ctr-Charles and Jane Pak	630,771	630,771					
Ctr-ChildrensResearchInst	6,055,279	6,055,279					
Ctr-Genetics of Host Defense	2,086,415	2,086,415					
Ctr-Green Systems Biology	911,900	911,900		The Mark To St.			
Ctr-Hamon Therapeutic Onc	3,529,245	3,529,245					
					and the second state of		
Ctr-Human Nutrition	1,039,177	1,039,177		the same of			
Ctr-McDermott HumanGrowth	2,216,467	2,216,467					
Ctr-Simmons Compr. Cancer	7,133,420	7,133,420					
Dermatology	1,668,316	1,668,316	-				
Emergency Medicine	261,611	261,611					
Family & Community Medicine	313,907	313,907					
Green Ctr for Reprod Bio Scncs	4,465,874	4,465,874					
Immunology	2,782,658	2,782,658					
Internal Medicine	47,854,752	47,854,752					
Lyda Hill-Dept of Bioinfo	2,799,300	2,799,300					
Medical School Dean's Office	173,765	173,765			and the second of	-	
Microbiology	4,306,147	4,306,147	-	The second second	The same of the sa		
Molecular Biology	8,027,113	8,027,113					
Molecular Genetics	4,471,938	4,471,938			Bure and the M	The state of the s	
Neurological Surgery	802,971	802,971					
Neurology & Neurotherapeutics	6,866,373	6,866,373			Breit Bare		
Neuroscience	7,663,490	7,663,490	-				
Obstetrics & Gynecology	1,894,573	1,894,573					
Ophthalmology	1,738,844	1,738,844		in the state of th			
Otolaryngology-Head&Neck Srgy	791,765	791,765					
Pathology	7,480,162	7,480,162					
Pediatrics	7,212,261	7,212,261					
Pharmacology	5,051,270	5,051,270					
Physical Medicine & Rehab	1,789,752	1,789,752					
Physiology	4,243,455	4,243,455					
Population and Data Sciences	7,524,927	7,524,927					
Psychiatry	10,940,852	10,940,852					
Radiation Oncology	8,665,082	8,665,082					
Radiology	3,266,356	3,266,356					
	1,271,460	1,271,460			-		
Surgery						Division of the	
Urology	1,423,742	1,423,742					
Sub-total Southwestern Medical School	202,324,449	202,324,449		-			

THE UNIVERSITY OF TEXAS SOUTHWESTERN MEDICAL CENTER FY2021 BUDGET GOVERNMENT FUNDS SUMMARY

			TRANSFERS II	N (OUT)		ESTIMATED	ESTIMATED
DEPARTMENT	ESTIMATED INCOME	BUDGETED EXPENSE	DEBT SERVICE	OTHER	EXCESS INCOME	BEGINNING BALANCE	ENDING BALANCE
Graduate School	1,021,989	1,021,989					
School of Health Professions	151,428	151,428					
Provost's Offices	1,688,121	1,688,121					
Business Affairs	152,558	152,558					
Sub-total Other	3,014,097	3,014,097		-	-	-	
Total	205,338,546	205,338,546		<u> </u>		<u> </u>	
Summary of Government Funds Mix:							
Federal Government (411)	164,019,047	79.88%					
State Government (421)	40,452,499	19.70%					
Local Government (431)	867,000	0.42%					
Total Government Funds	205,338,546	100.00%					




THE UNIVERSITY OF TEXAS SOUTHWESTERN MEDICAL CENTER FY2021 BUDGET PRIVATE FUNDS SUMMARY

DEPARTMENT			TRANSFERS	IN (OUT)		ESTIMATED BEGINNING BALANCE	ESTIMATED ENDING BALANCE
	ESTIMATED	BUDGETED	DEBT		EXCESS		
	INCOME	EXPENSE	SERVICE	OTHER	INCOME		
outhwestern Medical School:							
Anesthesiology & Pain Mgmt	736,606	637,378			99,228	1,766,553	1,865,781
Assoc Dean's For Student Affrs	7,169	1,000			6,169	9,772	15,941
Biochemistry	4,869,973	4,872,573		651,345	648,745	4,685,219	5,333,964
Biophysics	2,868,039	2,492,307			375,732	1,411,419	1,787,151
Cardiovascular & Thoracic Srgy	694,097	579,883		(5,000)	109,214	498,240	607,454
Cell Biology	1,673,505	1,169,268			504,237	4,972,380	5,476,617
Ctr-Adv Imaging Research	850,029	736,256			113,773	10,239,366	10,353,139
Ctr-Alzheimers&Neurodeg Dis.	3,030,523	3,588,501		955,000	397,022	4,449,207	4,846,229
Ctr-Charles and Jane Pak	1,416,555	1,229,575		-	186,980	2,933,463	3,120,443
Ctr-ChildrensResearchInst	9,027,423	7,775,733			1,251,690	1,174,735	2,426,425
Ctr-Genetics of Host Defense	6,060,298	7,440,418		2,185,100	804,980	3,697,855	4,502,835
Ctr-Genetics of Host Defense	1,254,992	1,096,080		2,103,100	158,912	728,037	886,949
		1,706,423		435,000	195,053	934,799	1,129,852
Ctr-Hamon Therapeutic Onc	1,466,476			433,000	614,890	6,959,568	7,574,458
Ctr-Human Nutrition	4,682,965	4,068,075	let at 10 m to 100 miles		The second secon		4,671,759
Ctr-McDermott HumanGrowth	2,214,709	1,916,721	在 千三人 日本 江北	250.000	297,988	4,373,771	
Ctr-Simmons Compr. Cancer	3,654,084	3,515,767		350,000	488,317	6,054,576	6,542,89
Dermatology	2,122,621	1,606,613			516,008	2,051,178	2,567,18
Emergency Medicine	329,292	272,806	-	-	56,486	1,362,707	1,419,19
Family & Community Medicine	269,093	233,986			35,107	523,904	559,01
Green Ctr for Reprod Bio Scncs	1,664,934	1,442,780			222,154	669,107	891,26
Immunology	1,913,846	1,656,752	A COLUMN TO THE REAL PROPERTY AND ADDRESS OF THE PARTY AND ADDRESS OF T		257,094	502,452	759,54
Internal Medicine	28,900,483	25,052,644			3,847,839	50,821,061	54,668,90
Lyda Hill-Dept of Bioinfo	3,244,433	2,836,247			408,186	13,341,927	13,750,113
Medical School Dean's Office	107,259	57,565			49,694	1,176,384	1,226,07
Medical Student Research	9,877	10,000			(123)	24,176	24,05
Microbiology	1,429,811	1,733,641	A Section of the sect	495,373	191,543	1,191,165	1,382,70
Molecular Biology	3,942,285	4,493,920		1,082,000	530,365	5,365,204	5,895,56
Molecular Genetics	5,297,481	4,616,338			681,143	16,504,072	17,185,21
Neurological Surgery	718,390	394,965			323,425	2,038,045	2,361,470
Neurology & Neurotherapeutics	5,093,433	4,407,153			686,280	9,000,644	9,686,92
Neuroscience	3,287,203	2,852,673			434,530	4,048,110	4,482,640
Obstetrics & Gynecology	2,361,379	2,042,266			319,113	2,134,907	2,454,020
Ophthalmology	515,597	390,550			125,047	6,490,952	6,615,99
Orthopaedic Surgery	738,908	642,503	The Agent of the Control of the Cont		96,405	993,942	1,090,34
	640,506	957,789		400,000	82,717	1,557,583	1,640,30
Otolaryngology-Head&Neck Srgy				400,000	392,063	3,036,112	3,428,17
Pathology	2,931,124	2,539,061					
Pediatrics	6,934,952	6,019,804			915,148	23,599,406	24,514,55
Pharmacology	3,936,512	3,416,369			520,143	3,473,352	3,993,49
Physical Medicine & Rehab	794,621	692,109		•	102,512	1,333,729	1,436,24
Physiology	1,849,588	1,600,550			249,038	2,166,370	2,415,408
Plastic Surgery	920,877	799,009	-,		121,868	1,445,343	1,567,213
Population and Data Sciences	887,536	769,100	THE RESERVE		118,436	2,439	120,875
Psychiatry	12,533,439	11,047,187	-	137,000	1,623,252	8,750,809	10,374,06
Quality Safety Outcomes Edu	85,847				85,847	147,290	233,13
Radiation Oncology	3,470,501	3,145,986		140,000	464,515	3,573,010	4,037,52
Radiology	2,119,581	1,844,998			274,583	3,865,798	4,140,383
STARS Program	112,688	113,356			(668)	57,821	57,153
Surgery	1,819,555	1,095,711	27/1/20 425 - 27/20		723,844	7,154,968	7,878,812

THE UNIVERSITY OF TEXAS SOUTHWESTERN MEDICAL CENTER FY2021 BUDGET PRIVATE FUNDS SUMMARY


			TRANSFERS	IN (OUT)		ESTIMATED	ESTIMATED
DEPARTMENT	ESTIMATED INCOME	BUDGETED EXPENSE	DEBT SERVICE	OTHER	EXCESS INCOME	BEGINNING BALANCE	ENDING BALANCE
Urology	2,519,648	2,235,356		50,000	334,292	5,023,330	5,357,622
UTSW ODL Brain Inst	177,127	155,082			22,045	2,125,137	2,147,182
Sub-total Southwestern Medical School	148,187,870	134,000,827		6,875,818	21,062,861	240,441,394	261,504,255
Graduate School	211,151	941,084			(729,933)	752,811	22,878
School of Health Professions	47,190				47,190	451,289	498,479
Institutional Support							
Provost's Offices	1,332,440	1,465,714			(133,274)	2,379,832	2,246,558
Health System Affairs Admin	4,302				4,302	40,640	44,942
Health System Operations		163,409			(163,409)	296,729	133,320
University Hospitals	141,967				141,967	5,927,862	6,069,829
Office of the President	9,324,788	1,057,386		(7,812,068)	455,334	6,578,651	7,033,985
Office of the President Non Reporting	43,042,554	18,398,090			24,644,464	298,442,654	323,087,118
President's Offices	18,452	11,452			7,000	4,185,572	4,192,572
Institutional Advancement	30,800	43,510			(12,710)	44,819	32,109
Business Affairs	1,530	669,999		936,250	267,781	91,745,932	92,013,713
Sub-total Institutional Support	53,896,833	21,809,560		(6,875,818)	25,211,455	409,642,691	434,854,146
TOTAL	202,343,044	156,751,471	-	-	45,591,573	651,288,185	696,879,758
Summary of Private Funds Mix:							
Privately Sponsored Research	65.340,429	32.29%					
Gifts in Support of Operations	63,000,000	31.14%					
Net Investment Income	74,002,615	36.57%					
Total Private Funds	202,343,044	100.00%					



THE UNIVERSITY OF TEXAS SOUTHWESTERN MEDICAL CENTER FY 2021 BUDGET UNEXPENDED PLANT FUNDS SUMMARY

			TRANSFERS IN (OUT)			ESTIMATED	PROJECTED
DEPARTMENT	ESTIMATED INCOME	BUDGETED EXPENSES	DEBT SERVICE	OTHER	EXCESS INCOME	BEGINNING BALANCE	ENDING BALANCE
Facilities Management		30,000,000		71,872,892	41,872,892		41,872,892





ALPHABETICAL INDEX BY DEPARTMENT THE UNIVERSITY OF TEXAS SOUTHWESTERN MEDICAL CENTER FY 2021

EDUCATIONAL AND GENERAL BUDGET

ALL FUNDS OPERATING BUDGET SUMMARY	B.1
ALPHABETICAL INDEX BY DEPARTMENT	
AUXILIARY ENTERPRISES	
BUDGET RULES AND REGULATIONS	A.1
DESIGNATED FUNDS	
EDUCATIONAL AND GENERAL FUNDS SUMMARY	
Faculty Salaries and DOE - Southwestern Graduate School of Biomedical Sciences	E.32
Faculty Salaries and DOE - Southwestern Medical School	E.5
Faculty Salaries and DOE - Southwestern School of Health Professions	E.43
GOVERNMENT RESTRICTED FUNDS	
Institute for Innovations in Medical Technology	E.77
Institute for Nobel/National Academy Biomedical Research	E.83
Institutional Enhancement - Center of Excellence in Clinical Research	E.75
Institutional Support	E.128
Instruction - Library	
Instructional Administration - Southwestern Graduate School of Biomedical Sciences	E.30
Instructional Administration - Southwestern Medical School	
Instructional Administration - Southwestern School of Health Professions	
Performance Based Research Operations	
Physical Plant	E.149
PRIVATE RESTRICTED FUNDS	
Regional Burn Center	
Research Enhancements	
Science Teacher Access to Resources	
SERVICE DEPARTMENTS	
Special Items - Center for Advanced Radiation Therapy	
Special Items - Center for Obesity, Diabetes and Metabolism	
Special Items - Center for Regenerative Science and Medicine	E.115

ALPHABETICAL INDEX BY DEPARTMENT THE UNIVERSITY OF TEXAS SOUTHWESTERN MEDICAL CENTER FY 2021 EDUCATIONAL AND GENERAL BUDGET

Special Items - Center for Treatment and Research on Sickle Cell Disease	E.106
Special Items - Instructional Support - Primary Care Residency Training Program	
Special Items - Metroplex Comprehensive Medical Imaging Center	
Special Items - Physical Plant Tuition Revenue Bonds	
Special Items - Texas Institute for Brain Injury and Repair	
Staff Benefits	
Student Services	
SUMMARY OF EDUCATIONAL AND GENERAL BUDGET: METHOD OF FINANCE	C.5
SUMMARY OF EDUCATIONAL AND GENERAL BUDGET: YEAR-TO-YEAR COMPARISON	C.1
SUMMARY OF FACULTY SALARIES, DOE, AND INSTRUCTIONAL ADMINISTRATION	, D.1
UNEXPENDED PLANT FUNDS	
