THE UNIVERSITY OF TEXAS AT ARLINGTON



OPERATING BUDGET FISCAL YEAR ENDING AUGUST 31, 2023

Adopted by the U. T. System Board of Regents August 25, 2022



THE UNIVERSITY OF TEXAS AT ARLINGTON



OPERATING BUDGET FISCAL YEAR ENDING AUGUST 31, 2023

Adopted by the U. T. System Board of Regents August 25, 2022




The University of Texas at Arlington Table of Contents

Description	Page #
Budget Rules And Procedures	A.1
Academic Workload Policy	
All Funds Operating Budget Summary	B.1
Operating Budget - Expenses by Functional Classification	B.2
Explanations of Adjustments to Operating Budget - Functional Classification	B.3
Operating Budget - Expenses by Natural Classification	B.4
Explanations of Adjustments to Operating Budget - Natural Classification	B.5
Summary - Educational And General Budget - Comparison of Adjusted 2022 with 2023 Budget	C.1
Summary - Educational and General Budget	C.4
Summary of Faculty Salaries, Departmental Operating Expenses, And Instructional Administration	D.1
Educational And General Funds	
College Of Liberal Arts	E.1
College Of Science	E.3
College Of Business	E.5
College Of Engineering	E.7
School Of Social Work	E.8
College Of Architecture, Planning, And Public Affairs	E.9
College Of Nursing	E.11
College Of Education	E.12
Fort Worth Riverbend Campus	E.12
Honors College	E.13
Graduate School	E.13
Interdepartmental Instruction	E.13
Library	E.18
Special Items - Instructional Support	E.18
Research Element	E.18
Special Items - Research	E.22
Special Items - Public Service	E.22
Institutional Support	E.22
Student Services	E.26
Staff Benefits	E.27
Operation And Maintenance of Plant	
Building Maintenance	E.28

The University of Texas at Arlington Table of Contents

Description	Page
Custodial Services	E.28
Grounds Maintenance	E.28
Plant Support Services	E.28
Utilities	E.29
Scholarships And Fellowships	E.30
Summary of Expenses and FTEs	E.31
Service Funds	F.1
Designated Funds	G.1
Tuition and Student Fees	G.20
Student Services Fee	G.23
Designated Tuition Income, Expenses and Transfers	G.24
Pledged Student Union Fee	G.35
Auxiliary Enterprises Funds	H.1
Grant Funds	1.1
Gift Funds	J.1
Unexpended Plant Funds	K.1
Alphabetical Index of Cost Centers	L.1



THE UNIVERSITY OF TEXAS SYSTEM

OPERATING BUDGET RULES AND PROCEDURES

For Fiscal Year Ending August 31, 2023

A. INITIAL BUDGET

- 1. Any transfers subsequent to the approval of the initial budget shall be made only after careful consideration of the allocations, transfer limitations, and general provisions of the current general appropriations act. (See B. Budget Amendments)
- 2. All appointments are subject to the provisions of the U. T. System Board of Regents' *Rules and Regulations ("Regents' Rules")* for the governance of The University of Texas System.
- 3. The established merit policy will be observed in determining salary rates.
- 4. All academic salary rates in the instructional departments of the academic institutions are nine- month rates (September 1 May 31) unless otherwise specified. In the health-related institutions, all salary rates are twelve-month rates unless otherwise specified.
- 5. All appointments of classified personnel are based on twelve-month rates and are made within appropriate salary ranges as defined by the classified personnel Pay Plan approved by the president or Chancellor. All appointments of administrative and professional personnel are based on twelve-month rates.
- 6. Compensation for continuing personnel services (for a period longer than one month), though paid for on an hourly basis, is not to be paid out of maintenance and equipment, or like appropriations, except upon specific approval of the president of the institution or the Chancellor.
- 7. All maintenance and operation, equipment, and travel appropriations are for twelve months (September 1 August 31) and should be budgeted and expended accordingly.

B. BUDGET AMENDMENTS

- 1. Items requiring approval of the U. T. System Administration and subsequent approval by the U. T. System Board of Regents through the Consent Agenda
 - a. New appointments of tenured faculty (Regents' Rule 31007).
 - b. Award of tenure to any faculty member (Regents' Rule 31007).
 - c. New appointments as Regental Professor (Regents' Rule 31001). Titles set forth in Regents' Rule 20301 including Chancellor Emeritus, President Emeritus and similar honorary designations are conferred by the U. T. System Board of Regents.
 - d. Appointments, promotions, and salary increases involving the president (Regents' Rules 20201, 20202, 20203).
 - e. New contracts or contract changes involving athletic directors or head coaches whose total annual compensation, or total contractual compensation, equals or exceeds the amounts specified by Regents' Rule 10501 Section 2.2.12.
 - f. Compensation changes for Key Executives as defined by Regents' Rule 20203.
 - g. Compensation for personnel whose total annual compensation for the first time is, or may exceed, \$1,000,000 during the year (Highly Compensated Personnel) and who are not subject to B.1.e or B.2.f (Regents' Rule 20204).
 - h. Compensation changes for Highly Compensated Personnel greater than five percent (Regents' Rule 20204).
 - i. Increases in budgeted amounts from income or unappropriated balances for Educational and General, Auxiliary Enterprises, Designated Funds, Service Departments, Revolving Funds, and Plant Funds, subject to the thresholds established in B.5 below.
 - j. Increases to Plant Funds which result from transfers from Educational and General Funds, Auxiliary Enterprises, Designated Funds, Service Departments, and Revolving Funds, subject to the thresholds established in B.5 below.
- 2. Items requiring approval of U. T. System Administration (no Consent Agenda approval required)
 - a. Reappropriation of prior year Educational and General Fund balances, subject to the thresholds established in B.5 below.
 - b. Increases in budgeted amounts from income or unappropriated balances for Educational and General, Auxiliary Enterprises, Designated Funds, Service Departments, Revolving Funds, and Plant Funds, subject to the thresholds established in B.5 below.

- c. Increases to Plant Funds which result from transfers from Educational and General Funds, Auxiliary Enterprises, Designated Funds, Service Departments, and Revolving Funds, subject to the thresholds established in B.5 below.
- d. Compensation changes for Highly Compensated Personnel whose change in total annual compensation is five percent or less and whose initial compensation was previously approved by the U. T. System Board of Regents (Regents' Rule 20204).
- e. Appointments and promotions involving administrative and professional personnel reporting directly to the president.
- 3. Items requiring approval of the president only (Chancellor for U. T. System Administration)
 - a. All interdepartmental transfers.
 - b. All budget transfers between line-item appropriations within adepartment.
 - c. Increases in budgeted amounts from income or unappropriated balances for Educational and General Funds, Auxiliary Enterprises, Designated Funds, Service Departments, and Revolving Funds, subject to the thresholds established in B.5 below.
 - d. Reallocation of unallocated Faculty Salaries. All unfilled and uncommitted line-item faculty salary positions will lapse to the institutional "Unallocated Faculty Salaries" account.
 - e. Reappropriation of Prior Year Educational and General Fund Balances, subject to the thresholds established in B.5 below.
 - f. Promotions involving tenured faculty.
 - g. New honorary title appointments as Dean Emeritus, Chair Emeritus, Professor Emeritus, and similar honorary designations (Regents' Rule 31001).
 - h. Transactions involving all other personnel except those specified in B.1.a, B.1b, B.1c, B.1d, B.1e, B.1f, B.1g, B.1h, B.2d, and B.2e as defined above.
 - i. Changes in sources of funds, changes in time assignments, and other changes in status for personnel categorized in Item B.1, provided no change in the individual's salary rate is involved. In the case of Medical Faculty, this provision applies to "Total Compensation."
 - j. Summer Session Budgets.
 - k. Clinical faculty appointments or changes, including medical or hospital staff, without salary provided the clinical faculty member is not considered to be Highly Compensated Personnel.

4. Effective date of appointments and compensation increases

- a. Any increase in approved compensation for the current fiscal year without a change in classification or position is not to be effective prior to the first day of the month in which the required final approval of the rate change is obtained.
- b. A compensation increase resulting from an appointment to another classification or to a position involving new and different duties may be made effective to the time of the first performance of duties under the new appointment.
- c. The effective date of an appointment is the date on which the individual is first to perform service for the institution under that appointment.
- d. The original appointment during a fiscal year of a person not in a budget for that year or not under an existing appointment for that year may relate back to the first performance of duties during the fiscal year although such person may have been employed in a previous fiscal year and although increased compensation for the same classification or position is involved.

5. Budget amendment criteria

- a. Institutions other than U. T. System Administration with budgeted revenue, including transfers from the Available University Fund, of \$1 billion or more will have a threshold of:
 - i. For B.1i and B.1j Equal to or greater than \$5,000,000 (budget increase approval on Consent Agenda)
 - ii. For B.2a Equal to or greater than \$2,000,000 (reappropriation of E&G balances approval by U. T. System Administration)
 - iii. For B.2b and B.2c Equal to or greater than \$2,000,000 and less than \$5,000,000 (budget increase approval by U. T. System Administration)
 - iv. For B.3c and B.3e Less than \$2,000,000 (approval by president)
- b. Institutions other than U. T. System Administration with budgeted revenue, including transfers from the Available University Fund, between \$250 million and \$1 billion will have a threshold of:
 - i. For B.1i and B.1j Equal to or greater than \$2,500,000 (budget increase approval on Consent Agenda)
 - ii. For B.2a Equal to or greater than \$1,000,000 (reappropriation of E&G balances approval by U. T. System Administration)
 - iii. For B.2b and B.2c Equal to or greater than \$1,000,000 and less than \$2,500,000 (budget increase approval by U. T. System Administration)
 - iv. For B.3c and B.3e Less than \$1,000,000 (approval by president)

- c. Institutions other than U. T. System Administration with budgeted revenue, including transfers from the Available University Fund, less than \$250 million will have a threshold of:
 - i. For B.1i and B.1j Equal to or greater than \$1,000,000 (budget increase approval on Consent Agenda)
 - ii. For B.2a Equal to or greater than \$250,000 (reappropriation of E&G balances approval by U. T. System Administration)
 - iii. For B.2b and B.2c Equal to or greater than \$250,000 and less than \$1,000,000 (budget increase approval by U. T. System Administration)
 - iv. For B.3c and B.3e Less than \$250,000 (approval by president)
- d. U. T. System Administration will have athreshold of:
 - i. For B.1i and B.1j Equal to or greater than \$1,000,000 (budget increase approvalon Consent Agenda)
 - ii. For B.2a and B.3e All amounts may be approved by the Chancellor (reappropriation of E&G balances)
 - iii. For B.2b, B.2c, and B.3c All amounts less than \$1,000,000 may be approved by the Chancellor (budget increase approval)
 - iv. Notwithstanding i., ii., and iii., the Chancellor may authorize any budget amendment in the U. T. System revolving insurance funds without limitation.
- e. Notwithstanding a., b., and c. of this section, the president of an institution may authorize any budget amendment related to hospital patient care activities or Medical, Dental, Nursing, and Faculty Services Research and Development Plans, the Allied Health Faculty Services Plan or the Physicians Referral Service Plan without limitation if the budget increase is supported by a corresponding increase in revenue. This exception does not apply to increases from unappropriated balances.

C. OTHER CONSIDERATIONS

- 1. All appropriations not actually expended or encumbered by August 31 will automatically lapse to the Unappropriated Balance Account except for those reallocated pursuant to Item B.2a and Item B.3e.
- 2. Compensation indicated as "MSRDP Funds," "DSRDP Funds," "PRS Funds," "FSRDP Funds, "Allied Health Faculty Services Plan" or "Nursing Clinical Enterprise Health Services, Research and Development Plan" is contingent upon its being earned or available in accordance with the regulations applicable to the appropriate Medical Service Research and Development Plan, Dental Service Research and Development Plan, Physicians Referral Service Plan, Faculty Services Research and Development Plan, Allied Health Faculty Services Plan, or Nursing Clinical Enterprise Health Services Research and Development Plan.
- 3. Budgeted expenditures authorized from sources of funds other than Educational and General Funds are contingent upon receipt of such funds. Appointments from such fund sources will not become an obligation of the institution in the event the supplemental or grant funds are not realized.

- 4. Leaves of Absence may be granted only in accordance with provisions contained in Regents' Rule 30201.
- 5. In these Rules, Compensation means total annual compensation as defined by Regents' Rule 20204 or total compensation under a multiyear contract.
- 6. Appropriations of the Available University Fund are subject to the appropriation limitations and notice requirements found in the General Appropriations Act.

THE UNIVERSITY OF TEXAS SYSTEM

FACULTY WORKLOAD REQUIREMENTS FOR ACADEMIC INSTITUTIONS

For Fiscal Year Ending August 31, 2023

FACULTY WORKLOAD REQUIREMENTS FOR ACADEMIC INSTITUTIONS

The general workload policy for faculty employed at U. T. System academic institutions is set forth in Regents' Rule 31006. Through established shared governance processes, each academic institution has been authorized by the U. T. System Board of Regents to establish a faculty workload policy that adheres to the provisions and reporting requirements of Rule 31006. As required by *Texas Education Code* Section 51.402 and Rule 31006, each academic institution has included their faculty workload policy in this operating budget.



Academic Workload Policy

Contents

- I. Title
- II. Policy
- III. <u>Definitions</u>
- IV. Relevant Federal and State Statutes
- V. Relevant UT System Policies, Procedures and Forms
- VI. Who Should Know
- VII. UTA Office(s) Responsible for Policy
- VIII. Dates Approved or Amended
- IX. Contact Information

I. Title

Academic Workload Policy

II. Policy

A. Purpose

The purpose of this operating policy is to establish workload policy and rules for determining faculty workload at the University of Texas at Arlington (UTA) in compliance with UT System Rules and Regulations of the Board of Regents Rule 31006 Faculty Workload and Reporting Requirements. The UT Regents' vote on Rule 31006 on November 9, 2017 authorizes each academic institution to develop faculty workload policies that optimize efforts in support of student success and institutional advancement. UTA's workload policy aligns with Rule 31006 and acknowledges the range of activities encompassing the breadth of faculty workload.

B. Procedures

The workload of each full time and part-time faculty member encompasses teaching, research, service, and in some cases, administrative duties as determined by each department and college/school with recognition of contributions to student success. Each faculty member's teaching load, including the number of credit hours taught or equivalent duties as assigned by the department chair or comparable academic administrator in consultation with each faculty member, is but one aspect of workload. In assigning

faculty to their various duties, department chairs or comparable academic administrators must assign workload so that:

- Overall workload distribution shall be equitable and fair to all faculty of differing rank, disciplinary area, gender, race, etc. and in a manner that is consistent with the unit's mission;
- The departments, schools and colleges meet their instructional obligations to both undergraduate and graduate programs and students;
- The departments, schools and colleges deploy faculty resources to maximize support for student success; and
- d. The workload guidelines for each college/school acknowledge faculty participation in research, teaching, service and administrative duties.
- Each college/school develops workload guidelines through a shared governance process. These guidelines
 are reviewed by the Office of the Provost for compliance with the new university policy. In addition, units
 used the following guidelines to develop and implement workload processes:
 - a. Individual faculty workload assignments shall be determined by the department chair or comparable academic administrator (or his/her designee) in consultation with each faculty member on an annual basis. Faculty workload is negotiated yearly and is subject to needs of the department and college/school such as budget, course rotation/programmatic needs and student success initiatives as examples.
 - Faculty shall retain the right to appeal workload assignments through established institutional grievance processes.
 - c. Institutional evaluation policies for faculty, including those at tenure and/or promotion, annual evaluation, and post-tenure reviews, shall be aligned with the faculty member's workload distribution. For each faculty member, the workload report shall reflect expectations and time required to complete that work.
 - Workload policies, assignments, and reports shall be available for review by faculty and should be easily accessible.
 - Institutional workload assignment and reporting policies shall acknowledge that faculty workload distribution may vary over the course of one's career.

College and school workload guidelines will be reviewed every five years by college and school faculty.

3. Workload Credits (WLCs)

- a. Workload Credits may be divided between teaching, research, service, and administration. A suggested customary WLC distribution for tenured and tenure-track (T/TT) Faculty assignment is 40% teaching, 40% research, 20% service, and 0% administration, and for non-tenure track (NTT) faculty 80% teaching, 0% research, and 20% service, and 0% administration or 100% teaching.
- b. College/school and departmental policies denote how WLC is allocated and workload assigned across the four primary areas of teaching, research service, and administration. Faculty may vary in their assigned workload distribution per the processes defined in Regents' Rule 31006 and annual and periodic review. UTA Policy GA-LA-PO-04, Section 6-505 (Minimum Faculty Academic Workload Requirements) workload distribution will be used in assessing overall annual, periodic, promotion and tenure, and other faculty evaluations such that assessments of areas of work are weighted by assigned workload. While the quality of work is of primary importance, the total workload should be considered as well (e.g., a faculty member producing significantly more than the standard WLC in a year).

C. Research and Creative Activities

Research and creative activities conducted by faculty are discipline-specific and vary greatly among academic departments. The UTA workload policy takes this diversity of faculty research activities into account including scholarly efforts geared towards student success. Each department and college/school shall establish criteria for assessing and reporting workload credits arising from research activities, especially those that enhance student success.

Each department must also have clear, measurable expectations for research workload that are aligned with the notion of "meets expectations" in the annual review. In addition, the guidelines must clearly define "exceeds expectations."

Professional development supporting research and creative activities should be defined by college and departmental policies and taken into consideration in determining workload credits.

High research T/TT faculty may have a lighter teaching load as determined by the department chair or comparable academic administrator Also, NTT faculty may receive workload credit for research per their college/school guidelines.

D. Teaching

Teaching is an integral part of our university mission. In order to meet college teaching responsibilities, teaching load shall be set by colleges, schools, and departments/programs to be aligned with their disciplines and peers, and in consideration of a faculty member's total contribution in research, creative productivity, professional achievement, and service.

Tenure-track faculty in years 1-5 (probationary faculty) may receive a lighter teaching load to accommodate the development of their research agendas.

For tenured faculty, teaching loads may be adjusted for teaching productivity as measured by class size, for either high or low research or scholarship productivity, for either high or low productivity in external funded research and other discipline specific measures, and for significant service and administrative appointments. Teaching workload may be adjusted by the buyout of courses from funds provided by external grants or from funds associated with endowed faculty appointment. College guidelines should specify maximum buyout of organized courses along with exception criteria.

Tenured faculty members with low research and service contributions are expected to teach up to eight courses per academic year as a recognition that teaching is their primary contribution to the unit.

For full-time non-tenure stream faculty, their primary responsibility is instruction of organized courses, service, and professional development. The teaching load is nominally ten courses per year depending on service or administrative obligations.

Faculty support student success in many ways beyond the traditional classroom. Faculty's role in the student experience and student success is vital. Faculty activities outside of the classroom and those that contribute to students' sense of belonging as well as academic success are an integral part of faculty work and need to enter into any workload calculation. Workload credits include, but are not restricted to, the following examples:

- Participation in college/school or university student success initiatives and activities.
- 2. The creation of programs, courses and projects relevant to internships and career development, service learning, leadership, student research and study abroad opportunities that contribute to

the Maverick Advantage (high impact practice participation) and student success.

- 3. Participation in faculty advising, mentoring and coaching programs to enhance student belonging.
- Development of new curricula, programs or courses (face-to-face and online), and instructional and curricular redesign to promote student engagement and student success.
- A research example of a student success effort is the investigation of the pedagogy of teaching that maximizes student learning effectiveness.
- 6. The development, teaching (individual or team) and enhancement of first year experience, independent study, conference course, lab/studio and practicum courses.
- 7. Chairing or serving on Master's Thesis, Project Report committees, and Dissertation committees.
- 8. Training and supporting of teaching and research assistants.

The responsibility of assigning teaching duties resides with the unit/department heads and deans. The Office of the Provost monitors these assignments for compliance and equity, and provides appropriate reports in accordance with state requirements and the UT Regents' Rules.

E. Overload

An overload is defined in UTA policy as teaching an organized course that produces workload in excess of 100% workload distribution in an academic year, not including Summer (for nine-month contract). Solely exceeding 100% workload distribution does not automatically justify academic overload compensation.

Courses taught as an instructional overload may not be used for credit towards future workload obligations if they are compensated in addition to regular salary. Compensation may be in the form of either financial compensation, a reduced course load in the same academic year or following year if the department teaching obligations and budget permit, or adjusted workload assignments in other areas (viz., research, service, administration).

F. Equivalencies

Regents' Rule 31006 states that "each institution may give the same or different weight to each activity and to other activities recognized by the institution as important elements of faculty workloads."

To allow consistency for reporting and analysis, UTA provides a list of equivalencies in its Workload Manual.

- Additional value for organized instruction maybe set by the college/school guidelines as impacted by course size, whether it is face-to-face or online, length of course or other criteria.
- Additional credit may be provided to teaching loads for labs, studios, dissertation/thesis advising, postdoctoral training, and other courses requiring extensive interaction between students and faculty as determined by each college/school's guidelines.
- Teaching load for large undergraduate classes that require extensive grading and evaluation of student work may be weighted based on enrollment of course or other criteria as stipulated in the college/school guidelines.
- Professional development supporting teaching should be defined by each college/school in departmental
 policies and taken into consideration in determining workload credit.

G. Service

Service encompasses a faculty member's contributions to departmental, college, university, or system activities or to a faculty member's profession, community and public service as related to the discipline. Faculty members are expected to participate in and contribute to service activities at UTA.

As a public institution is committed to student success, UTA values the role that faculty play in engaging with students, student support services and other programs that partner with students on their path to graduation. Faculty should receive service credit for these activities commensurate with the amount of time and commitment these activities require. Note that some of the workload directly contributing to student success mentioned above under 'Teaching' may also be considered 'Service' workload here. Faculty cannot count these activities for both categories and must decide, in consultation with their department chair or comparable academic administrator, in which area (e.g. teaching or service) they are to receive credit for the student success activities.

Each department and college/school shall establish criteria for assessing and reporting workload credits arising from service activities. In no case will the service workload for tenured or tenure-stream faculty be below 10%, as all faculty must participate in shared governance and basic service duties

to the department, college, university, or system. Service load will vary for NTT faculty and may be zero.

As a general guideline, service activities include any functions performed in the best interests of the state, system, or university, which do not qualify as administrative, instructional, or scholarly activities. Common service activities include: (1) participation in system, university, college/school, and departmental committees; (2) representation on university/system bodies such as the Graduate Assembly, Faculty Advisory Council, Faculty Senate, and Undergraduate Assembly; (3) work performed on behalf of academic, professional, scholarly, or student organizations, (4) development of on and off campus activities contributing to student sense of belonging and success, and (5) other work as may be defined by college and department workload policies.

H. Administration

An administrative appointment is an assignment granted to a faculty member at the departmental, college/school or university level.

Each department and college/school shall establish criteria for assessing and reporting workload credits arising from administrative activities. At a minimum, colleges/schools and departments will have policies defining administrative workload levels/credits associated with the following administrative positions: (1) dean, associate dean, or assistant dean; (2) school director, chair, associate chair, or assistant chair; (3) program director or coordinator; (4) director of a university center or institute; (5) section coordinator; or (6) other administrative assignment designated by the college/department.

The President, Provost, Dean, or Chair/Director appoints individuals to these positions. The Dean will take into account program and department size, complexity (such as the number of reporting units, enrollment cycles, online programs, accreditation reporting and evaluation cycles such as re- accreditation years, etc.), multiple degree formats, student success needs (such as evaluation of advising access and DFW rates), and other reasonable factors affecting work time in determining the appropriate workload credit for administrative tasks.

Professional development supporting development of administrative skills should be defined by college/school and departmental policies and taken into consideration in annual evaluation.

III. Definitions

Administration: An administrative appointment is an assignment granted to a faculty member at the departmental, college or university level. Administrative appointments include 1) dean, associate dean, or assistant dean; (2) chair.

associate chair, or assistant chair; (3) program director; (4) director of a university center or institute; (5) section coordinator; or (6) other administrative assignment designated by the college/department.

Faculty: People hired to teach classes at institutions of higher education or whose specific assignments are for the purpose of conducting instruction, research, or public service as a principal activity (or activities) and who may hold academic rank titles of professor, associate professor, assistant professor, instructor, other faculty or the equivalent of any of these academic ranks. (https://reportcenter.highered.texas.gov/reports/data/glossary-of-data-terms/)

Overload: A faculty member who is employed full time and has a teaching assignment that produces workload in excess of a 100% assignment in an academic year not including Summer (if a nine-month contract).

Research and Creative Activity: Percent of time, in relation to a normal workload as defined by the institution, devoted to faculty assignments in activities specifically designed to produce research and creative activity outcomes.

Service: Service encompasses a faculty member's contributions to departmental, college, university, or system activities or to a faculty member's profession, community and public service as related to the discipline. Common service activities include: (1) participation in system, university, college/school, and departmental committees; (2) representation on university/system bodies such as the Graduate Assembly, Faculty Advisory Council, Faculty Senate, and Undergraduate Assembly; (3) work performed on behalf of academic, charitable, professional, scholarly, or student organizations, and (4) other work as may be defined by college and department workload policies.

Teaching/Instructional Activity: Direct instructional activities which include interaction with students related to instruction, preparation for such instruction, and evaluation of student performance. The various types of instruction include: lecture, laboratory, practicum, seminar, independent study, private lessons, self- paced instruction, televised instruction, supervision of thesis, and dissertation (http://www.thecb.state.tx.us/reports/pdf/0204.pdf)

IV. Relevant Federal and State Statutes

Texas Education Code §51.402(c) Report of Institutional and Academic Duties

Coordinating Board Faculty Workload Policy Guidelines for Texas Public Universities http://www.thecb.state.tx.us/reports/pdf/0204.pdf

V. Relevant UT System Policies, Procedures and Forms

UT System Rules and Regulations of the Board of Regents Rule 31006 Faculty Workload and Reporting Requirements

UTA Policy GA-LA-PO-04 Handbook of Operating Policies

UTA Faculty Workload Manual https://www.uta.edu/provost/administrative- forms/faculty-workload/manual.php

VI. Who Should Know

All tenure, tenure-track, and non-tenure-track faculty and college/school/departmental chairs, deans and others responsible for communicating, monitoring, and reporting faculty workload information.

VII. UTA Office(s) Responsible for Policy

Responsible Officer: Provost and Vice President for Academic Affairs

Sponsoring Department: Office of the Provost and Vice President for Academic Affairs

VIII. Dates Approved or Amended


March 21, 2019

IX. Contact Information

Inquiries should be directed to the Office of the Provost and Vice President for Academic Affairs

Send notifications of errors or changes to: policysite@uta.edu

All Funds Budget Summary



The University of Texas at Arlington

FY 2023 Budget

ALL FUNDS OPERATING BUDGET SUMMARY

Fund Group	FY 2022 Approved	% of Budget	R	FY 2023 ecommended	% of Budget	Increase (Decrease)	% Inc. (% Dec.)
Educational and General Funds	\$ 251,989,485	33.12%	\$	255,063,441	31.77%	\$ 3,073,956	1.22%
Designated Funds	376,411,439	49.48%		403,350,364	50.24%	26,938,925	7.16%
Auxiliary Enterprises Funds	79,806,534	10.49%		76,799,902	9.57%	(3,006,632)	-3.77%
Restricted Current Funds - Contracts and Grant	133,375,000	17.53%		154,375,000	19.23%	21,000,000	15.75%
Restricted Current Funds - Gifts	11,067,726	1.45%		11,159,525	1.39%	91,799	0.83%
Unexpended Plant Funds	1,584,526	0.21%		7,484,525	0.93%	5,899,999	372.35%
Sub-Total	\$ 854,234,710	112.28%	\$	908,232,757	113.13%	\$ 53,998,047	6.32%
Adjustments:							
Tuition Discounting	(112,887,774)	-14.84%		(115,479,511)	-14.38%	(2,591,737)	2.30%
Capital Outlay	(29,379,096)	-3.86%		(35,472,887)	-4.42%	(6,093,791)	20.74%
Debt Principal Transfers	(9,847,000)	-1.29%		(10,924,000)	-1.36%	(1,077,000)	10.94%
Capitalized Lease Principal	(214,348)	-0.03%		(214,348)	-0.03%	-	0.00%
Depreciation and Amoritization Expense	58,875,448	7.74%		56,688,831	7.06%	(2,186,617)	-3.71%
TOTAL	\$ 760,781,940	100.00%	\$	802,830,842	100.00%	\$ 42,048,902	5.53%

The University of Texas at Arlington Operating Budget - Expenses by Functional Classification Fiscal Year Ending August 31, 2023

	Adjusted FY 2022 Budget		Educational and General	Designated	Auxiliary	Available University Fund	Restricted	Unexpended Plant Funds	Subtotal	Adjustments	FY 2023 Total Operating Budget
		Operating Revenues:									
\$		Tuition and Fees (Gross)	72,050,000	369,980,990	19,887,056				461,918,046		461,918,046
		Less Discounts and Allowances	*	-	-					(115,479,511)	(115,479,511
	62,796,276	Federal Sponsored Programs		11,823,699			64,200,000		76,023,699		76,023,699
	22,765,185	State Sponsored Programs	17,701,204				7,850,000		25,551,204		25,551,204
	12,325,000	Local and Private Sponsored Programs					12,325,000		12,325,000		12,325,000
	21,172,712	Net Sales and Services of Educational Activities		21,548,601					21,548,601		21,548,601
	-	Net Sales and Services of Hospital and Clinics									
		Net Professional Fees									
	46,431,008	Net Auxiliary Enterprises			46,110,224				46,110,224		46,110,224
	6,550,000	Other Operating Revenues		6,467,113					6,467,113		6,467,113
	510,703,503	Total Operating Revenues	89,751,204	409,820,403	65,997,280	-	84,375,000	-	649,943,887	(115,479,511)	534,464,376
		Operating Expenses:									
	238,213,508	Instruction	147,464,520	102,599,688			4,236,388		254,300,596	(1,073,635)	253,226,961
	54,655,872	Academic Support	3,066,797	55,742,774			14,288,885		73,098,456	(5,481,119)	67,617,337
	98,063,918	Research	21,299,764	28,251,358			56,942,426		106,493,548	(9,958,898)	96,534,650
		Public Service	2,373,332	930,451			14,211,329		17,515,112	(1,499,344)	16,015,768
		Hospitals and Clinics					,		,,	(-,, ,	,,
		Institutional Support	24,755,722	52,872,340			835,490		78,463,552	(1,880,080)	76,583,472
		Student Services	10,262,934	78,994,376			380,521		89,637,831	(1,197,344)	88,440,487
		Operation and Maintenance of Plant	28,253,360	12,731,916			300,321	7,484,525	48,469,801	(14,093,937)	34,375,864
		Scholarships and Fellowships	17,587,012	67,574,313			74,621,766	7,404,323	159,783,091	(110,860,331)	48,922,760
		Auxiliary Enterprises	17,387,012	07,374,313	60,114,399				The state of the s		
		Depreciation and Amortization			60,114,333		17,720		60,132,119	(5,122,794) 56,688,831	55,009,325 56,688,831
		Total Operating Expenses	255,063,441	200 507 245	CO 114 200		455 534 535	7 404 525			
-		Operating Surplus/Deficit	(165,312,237)	399,697,216 10,123,187	60,114,399	-	165,534,525	7,484,525	887,894,106	(94,478,651)	793,415,455
-	(240,335,629)	Operating Surplus/Deficit	(165,312,237)	10,123,187	5,882,881		(81,159,525)	(7,484,525)	(237,950,219)	(21,000,860)	(258,951,079
	140 077 002	Budgeted Nonoperating Revenues (Expenses): State Appropriations	149.026.222						140.026.222		140.036.33
			148,936,333				70 000 000		148,936,333		148,936,333
		Federal Sponsored Programs - Nonoperating					70,000,000		70,000,000		70,000,000
		State/Local Sponsored Programs - Nonoperating		902,500					902,500		902,500
		Gifts in Support of Operations		1,600	600,000		3,047,073		3,648,673		3,648,67
		Net Investment Income Other Non-Operating Revenue	450,000	15,000,000	1,100,000		8,220,294		24,770,294		24,770,294
		Other Non-Operating (Expenses)									
		Net Budgeted Non-Operating Revenue/(Expenses)	149,386,333	15,904,100	1,700,000		81,267,367	-	248,257,800	-	248,257,800
		Transfers and Other:									
		AUF and Appropriation Transfers Received AUF Transfers (Made)	6,432,040						6,432,040		6,432,040
		Trsfrs for Debt Svc - Interest and Lease/SBITA Interest		(1,801,148)	(7,613,503)				(9,414,651)	(736)	(9,415,387
		Trsfrs for Debt Svc - Principal and Lease/SBITA Principal		(1,852,000)	(9,072,000)				(10,924,000)	(214,348)	(11,138,348
	(,,,	Budget Transfers	9,493,864	(29,005,974)	12,135,427		(107,842)	7,484,525	(10,324,000)	(224,540)	(11,150,510
=	(12,733,251)	Total Transfers and Other	15,925,904	(32,659,122)	(4,550,076)		(107,842)	7,484,525	(13,906,611)	(215,084)	(14,121,695
\$	(18,796,080)	Budget Surplus (Deficit)	-	(6,631,835)	3,032,805				(3,599,030)	(21,215,944)	(24,814,974
\$	752,047,208	Total Revenues and AUF/Appropriation Transfers	245,569,577	425,724,503	67,697,280		165,642,367		904,633,727	(115,479,511)	789,154,216
		Total Expenses and Transfers for Interest	(255,063,441)	(401,498,364)	(67,727,902)		(165,534,525)	(7,484,525)	(897,308,757)	94,477,915	(802,830,842
\$	(8,734,732)	Excess (Deficiency) of Revenue over Expenses	(9,493,864)	24,226,139	(30,622)		107,842	(7,484,525)	7,324,970	(21,001,596)	(13,676,626

The University of Texas at Arlington Explanations of Adjustments to Operating Budget - Functional Classification Fiscal Year Ending August 31, 2023


1. Tuttion Discourling (Non-Cash Reduction of Revenue and Expenses) 12,887,774 115,479,511 710,000 and Fee (Discourts and Allowances) 112,887,774 115,479,511 115,479,51			FY 2022	FY 2023
Tution and Fee (Discounts and Allowances) 112,887,774 115,479,511 176,479,511	1) Tuition Discoun	ting (Non-Cash Reduction of Revenue and Expenses)	FT 2022	F1 2023
Tution and Fee (Discounts and Allowances) 112,887,774 115,479,511 176,479,511				
Reduction of Scholarship Expenses in:			112 887 774	115 470 511
Reduction of Scholarship Expenses in: Instruction Academic Support Research Public Service Hospitals and Clinics Instruction I			-	113,473,311
Instruction Academic Support Research Public Service Hospitals and Clinics Instruction Support Research Hospitals and Clinics Instruction Support Student Services Submit Service S		Total Reduction of Revenue	112,887,774	115,479,511
Instruction Academic Support Research Public Service Hospitals and Clinics Instruction Support Research Hospitals and Clinics Instruction Support Student Services Submit Service S		Raduction of Sahalambia Funances in		
Academic Support Research Public Service Research Public Service Research Public Service Research Resea				
Resarch Public Service Hospitals and Clinics Institutional Support Student Services Hospitals and Clinics Institutional Support Student Services Operation and Maintenance of Plant Scholarships and Fellowships 10,8372,663 110,860,331 4,619,1501 4,619,				
Public Service Hospitals and Clinics Hospitals and Clinics Hospitals and Clinics Hospitals and Fellowships 108,372,263 110,803,311 4,619,100 108,372,263 110,803,311 4,619,100 108,372,263 110,803,311 4,619,100 108,372,263 110,803,311 4,619,100 108,472,475 115,479,571 115				
Many				
Institutional Support Student Services Operation and Maintenance of Plant Scholarships and Fellowhips 109,877,263 110,860,331 Acid Acid Maintenance of Plant Scholarships and Fellowhips 112,887,77 151,875,71 151,87				
Student Services				
Capital Outlay included in Budgeted Fund Total				
Scholarships and Fellowships 108,372,873 10,860,331 10,860,331 10,860,331 10,860,331 10,360,331				
Autoliary Interprises 1,515,511 1,615,779,511 Total Reduction of Expenses 1,002,389 1,012,430 Autoliary Included in Budgeted Fund Totals			108 272 262	110.000.221
Total Reduction of Expenses 112,887,774 115,479,551				
Capital Outlay included in Budgeted Fund Totals				
Instruction		•		213,473,311
Academic Support \$,26,850 \$,548,119 Research 9,560,235 9,558,888 Public Service 1,192,881 1,106,818 Hospitals and Clinics 1,180,745 1,181,752 Student Services 1,180,745 1,181,732 Student Services 1,185,489 1,197,344 Operation and Maintenance of Plant 8,211,819 14,093,937 Scholarships and Fellowships 498,628 503,614 Total 701,818,819 701,819,819 701,819,819 Auxiliary Enterprises 498,628 503,614 Total 8,221,819 701,819,819 701,819,819 Research 92,534 61,222 Academic Support 8,821,819 701,819 Research 90,9534 61,228 701,819 Hospitals and Clinics 90,9534 61,228 Hospitals ervices 92,534 61,228 Hospitals ervices 92,534 61,228 Auxiliary Enterprises 70,967 701,819 Auxiliary Enterprises 70,967 701,819 Lease/SBITA Interest (Reclassified from Functional Expenses) 215,084 215,084 Auxiliary Enterprises 70,967 701,968 701,968 Auxiliary Enterprises 70,967 701,968 701,968 Auxiliary Enterprises 70,968 701,968 701,968 Auxiliary Enterprises 70,968 701,968 701,968 Auxiliary Enterprises 70,968 701,96	2) Capital Outlay II			
Research 9,860,295 9,958,898 Public Service 1,406,810				
Public Service 1,392,881 1,406,810				
Hospitals and Clinics 1,800,745 1,818,752 1,818,752 1,800,745 1,818,752 1,81				
Institutional Support 1,800,745 1,818,752 1,187,344 1,187,344 1,187,344 1,187,344 1,187,344 1,187,344 1,187,345 1,187,344 1,187,345 1,18			1,392,881	1,406,810
Student Services				-
Operation and Maintenance of Plant				
Scholarships and Fellowships				
Auxiliary Enterprises 70 da 70 d			8,211,819	14,093,937
Total 29,379,096 35,472,887 35,472,8				-
Capitalized Lease Activity and Subscription-Based IT Arrangements (SBITA) Included in Budgeted Fund Totals Instruction Sesearch Support Sesearch Support Sesearch Support Sesearch Support Sesearch Support Subscription Support Subscription Support Subscription Subscriptio				
Instruction		lotai	29,379,096	35,472,887
Instruction	3) Capitalized Leas	e Activity and Subscription-Based IT Arrangement; (SBITA) Included in Budgeted Fund Totals		
Academic Support Research 92,534			61.222	61,222
Public Service		Academic Support		,
Hospitals and Clinics Institutional Support 61,328		Research		
Hospitals and Clinics Institutional Support 61,328		Public Service	92,534	92,534
Student Services		Hospitals and Clinics		
Student Services		Institutional Support	61,328	61.328
Scholarships and Fellowships Auxiliary Enterprises Total 215,084 2		Student Services		,
Auxiliary Enterprises Total Lease/SBITA Interest (Reclassified from Functional Expenses) Lease/SBITA Principal (Reclassified from Functional Expenses) Total Appereciation and Amortization Expenses Amortization - Right of Use Assets on Leases/SBITA Depreciation and Amortization - All Other Amortization - Right of Use Assets on Leases/SBITA Depreciation and Amortization - All Other S8,855,856 S6,669,239 S8,875,448 S9,847,000 Recap of Impact on Revenues and Expenses Net Increase (Decrease) in Revenue: Net (Increase) Decrease in Expenses 83,605,770 94,477,915		Operation and Maintenance of Plant		
Total 215,084 215,084 215,084		Scholarships and Fellowships		
Lease/SBITA Interest (Reclassified from Functional Expenses) 736 736 736 14348 214,348 214,348 214,348 215,084 215,0		Auxiliary Enterprises		
Lease/SBITA Principal (Reclassified from Functional Expenses) 214,348 214,348 215,084		Total	215,084	215,084
Lease/SBITA Principal (Reclassified from Functional Expenses) 214,348 214,348 215,084		Lossa/SDITA Interest / Parlaceified from Functional Functional	726	
Total 215,084 215,084 215,084 215,084				
Amortization Expense				
Amortization - Right of Use Assets on Leases/SBITA 19,592 19,592 Depreciation and Amortization - All Other 58,855,856 56,669,239 58,875,448 56,668,831 59 Transfers for Debt Service - Principal 9,847,000 10,924,000 Recap of Impact on Revenues and Expenses: Net Increase (Decrease) in Revenue: (112,887,774) (115,479,511) Net (Increase) Decrease in Expenses 83,605,770 94,477,915		Iotal	215,084	215,084
Depreciation and Amortization - All Other 58,855,856 56,669,239	4) Depreciation an			
S8,875,448 S6,688,831			19,592	19,592
5) Transfers for Debt Service - Principal 9,847,000 10,924,000 Recap of Impact on Revenues and Expenses: Net Increase (Decrease) in Revenue: (112,887,774) (115,479,511) Net (Increase) Decrease in Expenses 83,605,770 94,477,915		Depreciation and Amortization - All Other	58,855,856	56,669,239
Recap of Impact on Revenues and Expenses: Net Increase (Decrease) in Revenue: Net (Increase) Decrease in Expenses 83,605,770 94,477,915			58,875,448	56,688,831
Recap of Impact on Revenues and Expenses: Net Increase (Decrease) in Revenue: Net (Increase) Decrease in Expenses 83,605,770 94,477,915	5) Transfers for De	bt Service - Principal	9.847.000	10.924 000
Net Increase (Decrease) in Revenue: (112,887,774) (115,479,511) Net (Increase) Decrease in Expenses 83,605,770 94,477,915			-,,	20,52.,500
Net (Increase) Decrease in Expenses 83,605,770 94,477,915	Recap of Impact on			
Not become (Decrees) in Burland Co. 1				(115,479,511)
net increase (Decrease) in Budget Surplus (29,282,004) (21,001,596)				94,477,915
		Net increase (Decrease) in Budget Surplus	(29,282,004)	(21,001,596)

The University of Texas at Arlington Operating Budget - Expenses by Natural Classificatior Fiscal Year Ending August 31, 2023

	Adjusted FY 2022 Budget		Educational and General	Designated	Auxiliary	Available University Fund	Restricted	Unexpended Plant Funds	Subtotal	Adjustments	FY 2023 Total Operating Budget
		Operating Revenues:									
		Tuition and Fees	72,050,000	369,980,990	19,887,056	-	-		461,918,046		461,918,046
		Less Discounts and Allowances			-	-	-	-	-	(115,479,511)	(115,479,511
		Federal Sponsored Programs		11,823,699			64,200,000		76,023,699		76,023,699
		State Sponsored Programs	17,701,204		-	-	7,850,000		25,551,204		25,551,204
		Local and Private Sponsored Programs				-	12,325,000	-	12,325,000		12,325,000
	21,172,712	Net Sales and Services of Educational Activities		21,548,601	-	-	-	-	21,548,601		21,548,601
		Net Sales and Services of Hospital and Clinics			-		-				
		Net Professional Fees				-	T				
	46,431,008	Net Auxiliary Enterprises			46,110,224			-	46,110,224		46,110,224
	6,550,000	Other Operating Revenues		6,467,113	-	-	-		6,467,113		6,467,11
	510,703,503	Total Operating Revenues	89,751,204	409,820,403	65,997,280	-	84,375,000		649,943,887	(115,479,511)	534,464,37
		Operating Expenses:									
	144,915,078	Compensation - Faculty	92,634,893	44,224,594			10,363,590		147,223,077		147,223,07
	159,404,708	Compensation - Non-Faculty	71,665,601	77,638,379	16,215,286		779,441		166,298,707		166,298,70
	39,991,885	Wages	5,175,462	6,076,609	4,363,052		24,562,639		40,177,762		40,177,76
	103,417,509	Benefits	55,811,521	39,678,368	5,963,662		8,085,652		109,539,203		109,539,20
		Personnel Costs	225,287,477	167,617,950	26,542,000	-	43,791,322		463,238,749		463,238,74
	10,346,101	Utilities	5,962,264	567,705	3,712,327		-		10,242,296		10,242,29
		Scholarships and Fellowships	17,587,012	71,668,120	4,453,956		78,824,467		172,533,555		172,533,55
		Less Discounts and Allowances		,,	.,,		, 0,021,107			(115,479,511)	(115,479,51
		Operations, Maintenance and Travel	6,226,688	159,843,441	25,406,116		42,918,736	7,484,525	241,879,506	(115,475,511)	241,879,50
		Less Capitalized Portion and Cap Lease/SBITA Activity	0,220,000	133,043,441	23,400,110		42,318,730	7,484,323	241,873,300	(35,687,971)	(35,687,97
		Depreciation and Amortization								56,688,831	56,688,83
		Total Operating Expenses	255,063,441	399,697,216	60,114,399		165,534,525	7,484,525	887,894,106	(94,478,651)	793,415,45
		Operating Surplus/Deficit	(165,312,237)	10,123,187	5,882,881	-	(81,159,525)	(7,484,525)	(237,950,219)	(21,000,860)	(258,951,07
		Budgeted Nonoperating Revenues (Expenses):									
	148 877 082	State Appropriations	148,936,333						148,936,333		148,936,33
		Federal Sponsored Programs - Nonoperating	140,550,555				70,000,000		70,000,000		70,000,00
		State/Local Sponsored Programs - Nonoperating		902,500			70,000,000				
		Gifts in Support of Operations			-		2.047.072		902,500		902,50
			450,000	1,600	600,000	1	3,047,073		3,648,673		3,648,67
		Net Investment Income	450,000	15,000,000	1,100,000		8,220,294		24,770,294		24,770,29
		Other Non-Operating Revenue Other Non-Operating (Expenses)					40	100			
		Net Budgeted Non-Operating Revenue/(Expenses)	149,386,333	15,904,100	1,700,000	-	81,267,367		248,257,800	-	248,257,80
		Transfers and Other:									
	7,070.905	AUF and Appropriation Transfers Received	6,432,040						6,432,040		6,432,04
		AUF Transfers (Made)	0,432,340						0,432,040		0,432,0
		Trsfrs for Debt Svc - Interest and Lease/SBITA Interest		(1,801,148)	(7,613,503)				(9,414,651)	(736)	(9,415,38
		Trsfrs for Debt Svc - Principal and Lease/SBITA Interest		(1,852,000)	(9,072,000)	-			(10,924,000)	(214,348)	(11,138,34
	(10,001,540)	Budget Transfers	9,493,864	(29,005,974)	12,135,427		(107,842)	7,484,525	(10,524,000)	(214,340)	(11,130,34
	(12,733,251)	Total Transfers and Other	15,925,904	(32,659,122)	(4,550,076)	-	(107,842)	7,484,525	(13,906,611)	(215,084)	(14,121,69
	(18,796,080)	Budget Surplus (Deficit)		(6,631,835)	3,032,805		-		(3,599,030)	(21,215,944)	(24,814,97
	752 047 200	Total Revenues and AUF/Appropriation Transfers	245,569,577	425,724,503	67,697,280		165,642,367		904,633,727	(115,479,511)	789,154,21
	752,047,208										
		Total Expenses and Transfers for Interest	(255,063,441)	(401,498,364)	(67,727,902)		(165,534,525)	(7,484,525)	(897,308,757)	94,477,915	(802,830,84

The University of Texas at Arlington Explanations of Adjustments to Operating Budget - Natural Classification Fiscal Year Ending August 31, 2023

	FY 2022	FY 2023
1) Tuition Discounting (Non-Cash Reduction of Revenue and Expenses)		
Reduction of Revenue in:		
Tuition and Fee (Discounts and Allowances)	112,887,774	115,479,511
Net Auxiliary Activities	-	-
Total Reduction of Revenue	112,887,774	115,479,511
Reduction of Scholarship Expenses in:	112,887,774	115,479,511
2) Capital Ourlay Included in Budgeted Fund Totals	29,379,096	35,472,887
3) Capitalized Lease Activity and Subscription-Based IT Arrangements (SBITA) Included in Budgeted Fund Totals		
Reduction of Operations, Maintenance and Travel	215,084	215,084
Lease/SBITA Interest (Reclassified from O&M)	736	736
Lease/SBITA Principal (Reclassified from O&M)	214,348	214,348
4) Depreciation and Amortization Expense (Including Right of Use Asset Amortization)	58,875,448	56,688,831
5) Transfers for Debt Service - Principal	9,847,000	10,924,000
Recap of Impact on Revenues and Expenditures:		
Net Increase (Decrease) in Revenue:	(112,887,774)	(115,479,511)
Net (Increase) Decrease in Expenditures	83,605,770	94,477,915
Net Increase (Decrease) in Budget Surplus	(29,282,004)	(21,001,596)





The University of Texas at Arlington

SUMMARY - EDUCATIONAL AND GENERAL BUDGET Comparison of Adjusted 2022 with 2023 Budget

		Adjusted		Increase or (Decrease)		
Item		2022	2023	Amount	Percent	
METHOD OF FINANCING						
GENERAL REVENUE						
General Appropriations Act	\$	124,019,767 \$	124,013,539 \$	(6,228)	(0.0%)	
GAA Article IX Appropriation		10,800,934	10,800,933	(1)	(0.0%)	
Less Tuition Rev Bond Debt Svc Trsfrd to UT System		(12,827,800)	(12,827,950)	(150)	0.0%	
Transfer from Higher Education Group Insurance		12,784,181	12,784,182	1	0.0%	
Benefits Paid By the State		14,100,000	14,165,629	65,629	0.5%	
Subtotal - General Revenue		148,877,082	148,936,333	59,251	0.0%	
ESTIMATED EDUCATIONAL & GENERAL INCOME						
Tuition		66,639,407	72,050,000	5,410,593	8.1%	
Tuition		47,511,589	53,350,000	5,838,411	12.3%	
Accelerated Program Tuition		10,979,400	9,500,000	(1,479,400)	(13.5%)	
Tuition Differential		4,642,938	6,200,000	1,557,062	33.5%	
Accelerated Program Tuition Differential		3,505,480	3,000,000	(505,480)	(14.4%)	
Student Fees		0	0	0		
Interest on Time Deposits		450,000	450,000	0	0.0%	
Other Income		0	0	0	-	
Transfers of E&G Income		(7,007,010)	(7,415,648)	(408,638)	5.8%	
Transfer for Texas Public Education Grants		(7,007,010)	(7,415,648)	(408,638)	5.8%	
Subtotal - Estimated Educational & General Income		60,082,397	65,084,352	5,001,955	8.3%	
OTHER SOURCES						
Transfers from/to Other Funds		21,043,916	16,909,512	(4,134,404)	(19.6%)	
Transfer from Other Funds		21,043,916	16,909,512	(4,134,404)	(19.6%)	
State/Federal Grants, Contracts and Transfers		21,986,090	24,133,244	2,147,154	9.8%	
Collegiate License Plate Scholarships (Fund 802)		4,500	4,500	0	0.0%	
THECB - College Work Study		133,392	133,392	0	0.0%	
THECB - TEXAS Grant Program		14,777,293	17,563,312	2,786,019	18.9%	
Perm Fund - Military and Veterans Exemptions		285,358	288,705	3,347	1.2%	
Texas Veterans Commission - Hazlewood		485,547	443,335	(42,212)	(8.7%)	
Available National Research University Fund		6,300,000	5,700,000	(600,000)	(9.5%)	
Subtotal - Other Sources		43,030,006	41,042,756	(1,987,250)	(4.6%)	
TOTAL RESOURCES	\$	251,989,485 \$	255,063,441 \$	3,073,956	1.2%	

The University of Texas at Arlington

SUMMARY - EDUCATIONAL AND GENERAL BUDGET

Comparison of Adjusted 2022 with 2023 Budget

		Adjusted	Increase or (Decrease)		
Item		2022	2023	Amount	Percent
BUDGETED EXPENDITURES					
INSTRUCTION AND ACADEMIC SUPPORT					
Academic	\$	112,969,512 \$	112,162,230 \$	(807,282)	(0.7%)
Faculty Salaries		83,539,592	82,442,008	(1,097,584)	(1.3%)
Departmental Operating Expense		20,382,865	21,449,524	1,066,659	5.2%
Instructional Administration		9,047,055	8,270,698	(776,357)	(8.6%)
Library		1,999,462	2,027,226	27,764	1.4%
Special Items - Instructional Support		233,909	233,910	1	0.0%
Center for Mexican American Studies		233,909	233,910	1	0.0%
Subtotal - Instruction and Academic Support		115,202,883	114,423,366	(779,517)	(0.7%)
RESEARCH					
Research Enhancement		16,214,356	15,419,133	(795,223)	(4.9%)
Special Items - Research		2,113,216	2,108,047	(5,169)	(0.2%)
UT Arlington Research Institute		2,113,216	2,108,047	(5,169)	(0.2%)
Subtotal - Research		18,327,572	17,527,180	(800,392)	(4.4%)
PUBLIC SERVICE					
Special Items - Public Service		2,018,791	2,011,262	(7,529)	(0.4%)
Rural Hospital Outreach Programs		1,800,000	1,791,093	(8,907)	(0.5%)
Institute of Urban Studies		218,791	220,169	1,378	0.6%
Subtotal - Public Service		2,018,791	2,011,262	(7,529)	(0.4%)
INSTITUTIONAL SUPPORT					
Institutional Support		18,227,798	18,404,971	177,173	1.0%
Subtotal - Institutional Support		18,227,798	18,404,971	177,173	1.0%
STUDENT SERVICES					
Student Services		7,354,814	7,331,874	(22,940)	(0.3%)
Subtotal - Student Services		7,354,814	7,331,874	(22,940)	(0.3%)
STAFF BENEFITS					
Staff Benefits		54,076,858	55,811,521	1,734,663	3.2%
Old Age and Survivors Insurance		10,817,012	10,938,316	121,304	1.1%
Staff Group Insurance Premiums		28,067,827	29,361,355	1,293,528	4.6%
Longevity Pay		1,117,285	1,178,554	61,269	5.5%

The University of Texas at Arlington

SUMMARY - EDUCATIONAL AND GENERAL BUDGET

Comparison of Adjusted 2022 with 2023 Budget

Workers Compensation Insurance		275,175	277,050	1,875	0.7%
Retirement Contributions		12,871,360	13,173,825	302,465	2.3%
Unemployment Compensation Insurance		203,976	146,103	(57,873)	(28.4%)
Accrued Vacation and Sick Leave		724,223	736,318	12,095	1.7%
Subtotal - Staff Benefits		54,076,858	55,811,521	1,734,663	3.2%
OPERATION & MAINTENANCE OF PLANT					
Operation and Maintenance of Plant		21,979,776	21,966,255	(13,521)	(0.1%)
Plant Support Services		7,109,658	7,139,340	29,682	0.4%
Building Maintenance		2,731,807	2,765,138	33,331	1.2%
Custodial Services		2,270,011	2,450,883	180,872	8.0%
Grounds Maintenance		960,534	1,075,547	115,013	12.0%
Utilities		8,907,766	8,535,347	(372,419)	(4.2%)
Subtotal - Operation & Maintenance of Plant		21,979,776	21,966,255	(13,521)	(0.1%)
SCHOLARSHIPS & FELLOWSHIPS					
Scholarships and Fellowships		14,800,993	17,587,012	2,786,019	18.8%
Scholarships		14,800,993	17,587,012	2,786,019	18.8%
Subtotal - Scholarships & Fellowships		14,800,993	17,587,012	2,786,019	18.8%
TOTAL BUDGETED EXPENDITURES	\$	251,989,485 \$	255,063,441 \$	3,073,956	1.2%
E & G Capital Projects		0	0	0	-
GRAND TOTAL		251,989,485	255,063,441	3,073,956	1.2%
Excess of Resources Over Estimated Expenditures		0	0		
Estimated Unappropriated Balance, September 1:					
E&G Capital Projects		0	0		
Operating Budget		0	0		
Estimated Unappropriated Balance, August 31:	s ⁻	0 \$	0		

The University of Texas at Arlington Summary - Educational and General Budget Budgeted Expenditures FY2022 - 2023

Method of Finance:

		Method of I mance		
	Budget 2023	General Revenue	Other E&G Income	Other Sources
INSTRUCTION AND ACADEMIC SUPPORT				
Academic	\$ 112,162,230	\$ 77,916,992	\$ 30,455,766	\$ 3,789,472
Faculty Salaries	82,442,008		14,775,628	1,676,879
Departmental Operating Expense	21,449,524	7,333,515	13,964,720	151,289
Instructional Administration	8,270,698	4,593,976	1,715,418	1,961,304
Library	2,027,226	1,347,980	507,871	171,375
Special Items - Instructional Support	233,910	19,159	37,853	176,898
Center for Mexican-American Studies	233,910	19,159	37,853	176,898
Subtotal - Instruction and Academic Support	114,423,366	79,284,131	31,001,490	4,137,745
RESEARCH				
Research Enhancement	15,419,133	12,340,456	3,078,677	
Special Items - Research	2,108,047	1,211,715	245,240	651,092
UT Arlington Research Institute	2,108,047	1,211,715	245,240	651,092
Subtotal - Research	17,527,180	13,552,171	3,323,917	651,092
PUBLIC SERVICE				
Special Items - Public Service	2,011,262	1,927,710	75,660	15,784
Rural Hospital Outreach Program	1,791,093	1,791,093		7,892
Institute of Urban Studies	220,169	136,617	75,660	7,892
Subtotal - Public Service	2,011,262	1,927,710	75,660	15,784
INSTITUTIONAL SUPPORT				
Institutional Support	18,404,971	5,461,234	6,565,588	6,378,149
Institutional Support	18,404,971	5,461,234	6,565,588	

The University of Texas at Arlington Summary - Educational and General Budget Budgeted Expenditures FY2022 - 2023

NЛ	oth	nd	O.t	FIF	nan	ce:

		Method of Finance:		
	Budget	General		Other
	2023	Revenue	Other E&G Income	Sources
Subtotal - Institutional Support	18,404,971	5,461,234	6,565,588	6,378,149
STUDENT SERVICES				
Student Services	7,331,874	3,598,655	3,064,734	668,485
Subtotal - Student Services	7,331,874	3,598,655	3,064,734	668,485
STAFF BENEFITS				
Staff Benefits	55,811,521	28,426,344	18,431,885	8,953,292
Old Age and Survivors Insurance	10,938,316	7,076,245	3,650,905	211,166
Staff Group Insurance Premiums	29,361,355	12,784,182	10,751,020	5,826,153
Longevity Pay	1,178,554	1,178,554	<u>-</u>	
Worker's Compensation Insurance	277,050	277,050	- 1	-
Retirement Contributions	13,173,825	7,089,384	3,763,745	2,320,696
Unemployment Compensation Insurance	146,103	20,929	45,338	79,836
Accrued Vacation and Sick Leave	736,318	-	220,877	515,441
Subtotal - Staff Benefits	55,811,521	28,426,344	18,431,885	8,953,292
OPERATION & MAINTENANCE OF PLANT				
Operation & Maintenance of Plant	21,966,255	16,686,088	2,617,378	2,662,789
Plant Support Services	7,139,340	5,813,072	1,215,454	110,814
Building Maintenance	2,765,138	2,108,258	449,213	207,667
Custodial Service	2,450,883	1,461,249	447,390	542,244
Grounds Maintenance	1,075,547	823,817	198,252	53,478
Utilities	8,535,347	6,479,692	307,069	1,748,586
Subtotal - Operation & Maintenance of Plant	21,966,255	16,686,088	2,617,378	2,662,789


The University of Texas at Arlington Summary - Educational and General Budget Budgeted Expenditures FY2022 - 2023

Method of Finance:

	Budget 2023	General Revenue	Other E&G Income	Other Sources
SCHOLARSHIPS & FELLOWSHIPS				
Special Items - Scholarships & Fellowships	17,587,012		3,700	17,583,312
THECB - Top 10% Scholarship	-	_		
Eligible Waivers Under HB 877	3,700	-	3,700	
Texas Grant Program	17,563,312	-		17,563,312
Fifth Year Accounting	20,000			20,000
Subtotal - Scholarships & Fellowships	17,587,012		3,700	17,583,312
TOTAL Budgeted Expenditures	\$ 255,063,441	\$ 148,936,333	\$ 65,084,352	\$ 41,050,648

The University of Texas at Arlington SUMMARY OF FACULTY SALARIES, DEPARTMENTAL OPERATING EXPENSES, AND INSTRUCTIONAL ADMINISTRATION

		FY22						FY23				
	All Expenses Incl Fringe	Staff Benefits Fringe	All Expenses Less Fringe	Faculty Salaries	DOE	Instructional Administration	All Expenses Incl Fringe	Staff Benefits Fringe	All Expenses Less Fringe	Faculty Salaries	DOE	Instructional Administration
COLLEGE OF LIBERAL ARTS	28,003,490	6,136,682	21,866,808	18,411,125	2,850,058	605,625	28,049,060	6,261,184	21,787,876	18,699,001	2,603,436	485,439
COLLEGE OF SCIENCE	21,047,900	3,706,257	17,341,643	14,202,991	2,199,916	938,736	21,158,327	3,738,882	17,419,445	14,287,563	2,185,449	946,433
COLLEGE OF BUSINESS	21,220,165	3,611,415	17,608,750	13,459,138	2,460,187	1,689,425	21,458,891	3,821,886	17,637,005	13,485,799	2,815,265	1,335,941
COLLEGE OF ENGINEERING	26,711,263	4,385,852	22,325,411	18,669,508	1,866,090	1,789,813	26,352,755	4,400,327	21,952,428	17,848,709	2,319,256	1,784,463
SCHOOL OF SOCIAL WORK	5,165,713	1,125,981	4,039,732	2,299,338	635,070	1,105,324	5,466,261	1,169,144	4,297,117	2,579,483	601,512	1,116,122
COLLEGE OF ARCHITECTURE PLANNING AND PUBLIC AFFAIRS	5,772,922	1,218,558	4,554,364	3,569,373	110,252	874,739	6,027,896	1,309,296	4,718,600	3,591,420	689,724	437,456
COLLEGE OF NURSING	10,086,878	2,151,289	7,935,589	6,650,624	658,248	626,717	10,304,356	2,164,742	8,139,614	6,798,902	658,248	682,464
COLLEGE OF EDUCATION	5,911,324	1,356,725	4,554,599	3,305,452	511,072	738,075	6,114,265	1,345,553	4,768,712	3,448,480	515,126	805,106
FORT WORTH RIVERBEND CAMPUS	351,644	91,316	260,328		260,328		351,644	91,316	260,328		260,328	
HONORS COLLEGE	568,057	149,983	418,074			418,074	568,058	150,878	417,180			417,180
GRADUATE SCHOOL	336,776	76,249	260,527			260,527	336,777	76,683	260,094			260,094
INTERDEPARTMENTAL INSTRUCTION	14,868,170	3,064,483	11,803,687	2,972,043	8,831,644		13,352,071	2,848,240	10,503,831	1,702,651	8,801,180	
TOTAL OF FACULTY SALARIES, DOE, AND INSTRUCTIONAL ADMINISTRATION	140,044,302	27,074,790	112,969,512	83,539,592	20,382,865	9,047,055	139,540,361	27,378,131	112,162,230	82,442,008	21,449,524	8,270,698



The University of Texas at Arlington EDUCATIONAL AND GENERAL FUNDS

		FY22				FY23				
			Salaries &	Other			Salaries &	Other		
		FTE	Wages	Expenses	Total	FTE	Wages	Expenses	Total	
COLLEGE OF LIBERAL ARTS										
200068 DEAN OF LIBERAL ARTS	A&P Salaries	5.0000	592,857		592,857	5.0000	485,439		485,439	
200000 DEAN OF CIDENAL ANTO	Wages Expense	3.0000	12,768		12,768	3.0000	465,433		403,433	
	Pavroll Related Costs		12,700	166,989	166,989			163,495	163,495	
	Subtotal	5.0000	605,625	166,989	772,614	5.0000	485,439	163,495	648,934	
200069 LIBERAL ARTS-SUPPORT SERVICE	A&P Salaries	2.0000	139,861		139,861	2.7000	199,801		199,801	
	Classified Salaries	4.8400	176,677		176,677	4.5330	178,616		178,616	
	Wages Expense		23,469		23,469		12,000		12,000	
	Payroll Related Costs		. 141	118,140	118,140			125,753	125,753	
	Subtotal	6.8400	340,007	118,140	458,147	7.2330	390,417	125,753	516,170	
200070 511511511	For Colonian	24.2524	2 476 765		2 476 765	22 4272				
200070 ENGLISH	Fac Salaries TA Salaries	34.3534	2,176,765		2,176,765	33.4370	1,941,039		1,941,039	
	A&P Salaries	1 0000	123,750		123,750	1 0000	130,000		130,000	
	Classified Salaries	1.0000 3.0000	72,927 110,936		72,927	1.0000	72,927		72,927	
	Wages Expense	3.0000	7,444		110,936	3.0000	110,935		110,935	
	Payroll Related Costs		7,444	687,354	7,444 687,354			677.010	677.010	
	Subtotal	38.3534	2,491,822	687,354	3,179,176	37.4370	2,254,901	677,010 677,010	2,931,911	
		56.5551	2,132,022		3,273,270	37.4370	=======================================	077,010	2,551,511	
200071 ENGLISH - WRITING LAB	A&P Salaries	0.7610	43,942		43,942	0.7610	43,942		43,942	
	Wages Expense		3,949		3,949		2,500		2,500	
	Payroll Related Costs			19,400	19,400			19,501	19,501	
	Subtotal	0.7610	47,891	19,400	67,291	0.7610	46,442	19,501	65,943	
200072 ART	Fac Salaries	36.6756	2,754,401		2 754 401	24 2010	2 262 522		2 262 522	
200072 ART	A&P Salaries	1.0000	55,812		2,754,401 55,812	34.2010	2,362,522 9,000		2,362,522	
	Classified Salaries	8.9569	346,801		346,801	8.9569	347,746		9,000 347,746	
	Wages Expense	8.5505	31,594		31,594	0.9309	10,000		10,000	
	Payroll Related Costs		31,334	933,921	933,921		10,000	854,038	854,038	
	Subtotal	46.6325	3,188,608	933,921	4,122,529	43.1579	2,729,268	854,038	3,583,306	
					.,,	1012010	2,723,200		3,303,300	
200073 MUSIC	Fac Salaries	22.2000	1,986,771		1,986,771	21.4500	2,123,131		2,123,131	
	A&P Salaries		8,000		8,000		6,000		6,000	
	Classified Salaries	4.6443	208,492		208,492	4.6443	210,183		210,183	
	Wages Expense		2,052		2,052		997		997	
	Payroll Related Costs			583,072	583,072			661,750	661,750	
	Subtotal	26.8443	2,205,315	583,072	2,788,387	26.0943	2,340,311	661,750	3,002,061	
200074 MODERN LANGUAGES	Fac Salaries	28.7809	1,756,108		1,756,108	28.8220	1,678,399		1 679 200	
200074 MODERNI DANGOAGES	A&2 Salaries	20.7009	6,000		6,000	20.0220	6,000		1,678,399 6,000	
	Classified Salaries	3.3486	143,687		143,687	1.3486	60,118		60,118	
	Wages Expense	3.3400	6,873		6,873	1,3400	30,116		00,118	
	Payroll Related Costs		0,0,0	580,018	580,018			F40.013	F40.053	
	Subtotal	32.1295	1,912,668	580,018	2,492,686	30.1706	1,744,517	549,912 549,912	549,912 2,294,429	
					2,152,000	50.1700	1,744,317	345,512	2,294,429	

			FY2	2		FY23				
			Salaries &	Other			Salaries &	Other		
		FTE	Wages	Expenses	Total	FTE	Wages	Expenses	Total	
200075 POLITICAL SCIENCE	Fac Salaries	9.4806	785,203		785,203	9.0000	880,473		880,473	
	TA Salaries		9,000		9,000		9,000		9,000	
	A&P Salaries		6,000		6,000		6,000		6,000	
	Classified Salaries	2.6541	110,132		110,132	0.8820	39,979		39,979	
	Wages Expense		2,909		2,909		1,000		1,000	
	Payroll Related Costs			272,899	272,899			239,081	239,081	
	Subtotal	12.1347	913,244	272,899	1,186,143	9.8820	936,452	239,081	1,175,533	
200076 HISTORY	Fac Salaries	17.7553	1,557,439		1,557,439	18.0489	1,699,215		1,699,215	
	TA Salaries		225,000		225,000		250,000		250,000	
	A&P Salaries	1.0000	162,443		162,443	1.0000	162,443		162,443	
	Classified Salaries	3.7456	162,854		162,854	3.8884	169,122		169,122	
	Wages Expense		5		5					
	Payroll Related Costs			540,496	540,496			587,739	587,739	
	Subtotal	22.5009	2,107,741	540,496	2,648,237	4.8884	2,280,780	587,739	2,868,519	
200077 PHILOSOPHY	Fac Salaries	6.5000	500,916		500,916	7.0000	471,395		471,395	
	A&P Salaries		6,000		6,000		6,000		6,000	
	Classified Salaries	1.0000	46,986		46,986	1.0000	25,000		25,000	
	Wages Expense		11,886		11,886					
	Payroll Related Costs			161,907	161,907			165,498	165,498	
	Subtotal	7.5000	565,788	161,907	727,695	8.0000	502,395	165,498	667,893	
200079 SOCIOLOGY ANTHROPOLOGY	Fac Salaries	13.0000	1,160,242		1,160,242	13.0000	1,338,824		1,338,824	
	TA Salaries		22,500		22,500		22,500		22,500	
	A&P Salaries		8,501		8,501		8,500		8,500	
	Classified Salaries	2.7500	103,504		103,504	2.7500	102,217		102,217	
	Wages Expense		3		3					
	Payroll Related Costs			347,901	347,901			385,392	385,392	
	Subtotal	15.7500	1,294,750	347,901	1,642,651	15.7500	1,472,041	385,392	1,857,433	
200080 COMMUNICATION	Fac Salaries	29.0000	1,984,467		1,984,467	29.0000	2,126,711		2,126,711	
	A&P Salaries		10,000		10,000		10,000		10,000	
	Classified Salaries	4.8891	228,899		228,899	4.8891	218,362		218,362	
	Payroll Related Costs Subtotal	33.8891	2,223,366	650,905 650,905	650,905 2,874,271	33.8891	2,355,073	717,086 717,086	717,086 3,072,159	
200081 LINGUISTICS & TESOL	Fac Salaries	9.0000	688,714		688,714	9.0000	700,932		700,932	
200001 211100131103 & 12302	TA Salaries	3,0000	122,400		122,400	3.0000	184,000		184,000	
	A&P Salaries		6,000		6,000		6,000		6,000	
	Classified Salaries	2.0000	84,549		84,549	1.0000	43,149		43,149	
	Wages Expense	2.0000	20,479		20,479	1.0000	5,000		5,000	
	Payroll Related Costs		20,473	235,349	235,349		3,000	218,612	218,612	
	Subtotal	11.0000	922,142	235,349	1,157,491	10.0000	939,081	218,612	1,157,693	
200082 WOMEN'S STUDIES	Fac Salaries	1.0000	116,318		116,318	1.0000	113,418		113,418	
	A&P Salaries		11,000		11,000		4,000		4,000	
	Classified Salaries	1.0000	39,351		39,351					
	Wages Expense		615		615		1,200		1,200	

			FY2	2		FY23				
	_		Salaries &	Other			Salaries &	Other		
		FTE	Wages	Expenses	Total	FTE	Wages	Expenses	Total	
	Payroll Related Costs			50,782	50,782			28,233	28,233	
	Subtotal	2.0000	167,284	50,782	218,066	1.0000	118,618	28,233	146,851	
200083 THEATRE ARTS	Fac Salaries	19.5000	1,085,370		1,085,370	17.5000	998,178		998,178	
	A&P Salaries		7,000		7,000		6,000		6,000	
	Classified Salaries	3.0000	125,882		125,882	3.0000	123,339		123,339	
	Wages Expense		11,284		11,284		3,000		3,000	
	Payroll Related Costs			403,840	403,840			372,311	372,311	
	Subtotal	22.5000	1,229,536	403,840	1,633,376	20.5000	1,130,517	372,311	1,502,828	
200084 CRIMINOLOGY & CRIMINAL JUSTICE	Fac Salaries	11.8148	882,619		882,619	10.8775	967,531		967,531	
	A&P Salaries	1.0000	128,112		128,112		6,000		6,000	
	Classified Salaries	2.8923	128,005		128,005	2.8923	128,006		128,006	
	Payroll Related Costs			342,409	342,409	2.0323	120,000	327,879	327,879	
	Subtotal	15.7071	1,138,736	342,409	1,481,145	13.7698	1,101,537	327,879	1,429,416	
200085 MIL TARY SCIENCE & TACTICS	Classified Salaries	1.0000	37,179		37,179	1.0000	39,143		39,143	
	Wages Expense		1,964		1,964	2.0000	55,215		33,143	
	Payroll Related Costs		_,	16,533	16,533			14,418	14,418	
	Subtotal	1.0000	39,143	16,533	55,676	1.0000	39,143	14,418	53,561	
200086 LIBERAL ARTS-DEAN'S UNALLOCATE	Fac Salaries		255,139		255,139		9,942		9,942	
	Payroll Related Costs			24,767	24,767		3,312		3,342	
	Subtotal		255,139	24,767	279,906		9,942		9,942	
270055 COLA-Instructional Reserve	Fac Salaries	4.3600	218,003		218,003	8.4941	691,791		691,791	
	Maintenance & Operations		2 (•		,	219,211	219,211	
	Payroll Related Costs							153,476	153,476	
	Subtotal	4.3600	218,003	The state of the s	218,003	8.4941	691,791	372,687	1,064,478	
COLLEGE OF LIBERAL ARTS	Subtotal Fac Salaries	243.4206	17,908,475		17,908,475	240.8305	18,103,501		18,103,501	
	Subtotal TA Salaries		502,650		502,650	0.0000	595,500		595,500	
	Subtotal A&P Salaries	11.7610	1,264,455		1,264,455	10.4610	1,038,052		1,038,052	
	Subtotal Classified Salaries	49.7209	2,053,934		2,053,934	43.7846	1,795,915		1,795,915	
	Subtotal Wages Expense		137,294		137,294		35,697		35,697	
	Subtotal Maintenance & Oper	ations					,	219,211	219,211	
	Subtotal Payroll Related Costs			6,136,682	6,136,682			6,261,184	6,261,184	
	College Total	304.9025	21,866,808	6,136,682	28,003,490	295.0761	21,568,665	6,480,395	28,049,060	
COLLEGE OF SCIENCE										
200088 DEAN OF SCIENCE	Fac Salaries		60,811		60,811	0.5640	127,155		127,155	
	A&P Salaries	5.1394	779,934		779,934	5.9527	840,642		840,642	
	Classified Salaries	2.6118	156,059		156,059	1.6118	97,499		97,499	
	Wages Expense		2,743		2,743		8,292		8,292	
	Payroll Related Costs			357,741	357,741		0,232	374,540	374,540	
	Subtotal	7.7512	999,547	357,741	1,357,288	8.1285	1,073,588	374,540	1,448,128	
200089 UTEACH HALE	Fac Salaries	2.4700	165,960		165,960	3.0000	201,043	Your or a special of	204.043	
	Classified Salaries	1.0000	57,844		57,844	0.8698			201,043	
			37,044		37,044	0.8098	57,844		57,844	

			FY2	2		FY23				
			Salaries &	Other			Salaries &	Other		
		FTE	Wages	Expenses	Total	FTE	Wages	Expenses	Total	
	Payroll Related Costs			58,881	58,881			63,669	63,669	
	Subtotal	3.4700	223,804	58,881	282,685	3.8698	258,887	63,669	322,556	
200090 BIOLOGY	Fac Salaries	23.3296	1,785,096		1,785,096	23.0952	1,797,454		1,797,454	
	A&P Salaries	1.0000	196,656		196,656	1.0000	196,656		196,656	
	Classified Salaries	8.7070	384,898		384,898	8.4625	378,589		378,589	
	Payroll Related Costs			718,898	718,898			720,444	720,444	
	Subtotal	33.0366	2,366,650	718,898	3,085,548	32.5577	2,372,699	720,444	3,093,143	
200092 CHEMISTRY/BIOCHEMISTRY	Fac Salaries	13.6762	1,475,503		1,475,503	14.6762	1,582,825		1,582,825	
, , , , , , , , , , , , , , , , , , , ,	A&P Salaries		10,000		10,000		10,000		10,000	
	Classified Salaries	10.3324	523,974		523,974	10.4756	522,855		522,855	
	Wages Expense		2,203		2,203	2011750	322,033		322,033	
	Payroll Related Costs		2,200	590,873	590,873			626,403	626,403	
	Subtotal	24.0086	2,011,680	590,873	2,602,553	25.1518	2,115,680	626,403	2,742,083	
200093 EARTH & ENVIRONMENTAL SCIENCES	Fac Salaries	7.6267	620,942		620,942	7.0518	569,504		569,504	
	A&P Salaries		19,900		19,900		19,900		19,900	
	Classified Salaries	2.7445	113,558		113,558	2.7500	113,559		113,559	
	Payroll Related Costs			222,062	222,062			207,649	207,649	
	Subtotal	10.3712	754,400	222,062	976,462	9.8018	702,963	207,649	910,612	
200094 MATHEMATICS	Fac Salaries	26.7779	2,165,868		2,165,868	26.8183	2,171,994		2,171,994	
	A&P Salaries		19,507		19,507		19,507		19,507	
	Classified Salaries	6.4369	274,244		274,244	6.4119	273,742		273,742	
	Payroll Related Costs			700,161	700,161			698,931	698,931	
	Subtotal	33.2148	2,459,619	700,161	3,159,780	33.2302	2,465,243	698,931	3,164,174	
200095 PHYSICS	Fac Salaries	15.4823	1,759,700		1,759,700	14.7668	1,701,947		1,701,947	
	A&P Salaries	0.9313	83,738		83,738	0.9313	83,737		83,737	
	Classified Salaries	4.2307	211,782		211,782	4.2307	211,782		211,782	
	Wages Expense		1,249		1,249		1,249		1,249	
	Payroll Related Costs		-,	548,429	548,429			532,026	532,026	
	Subtotal	20.6443	2,056,469	548,429	2,604,898	19.9288	1,998,715	532,026	2,530,741	
200096 PSYCHOLOGY	Fac Salaries	10.2241	852,963		852,963	10.0218	829,104		829,104	
	A&P Salaries		10,000		10,000		10,000		10,000	
	Classified Salaries	5.5599	276,357		276,357	5.5385	279,936		279,936	
	Wages Expense		7,913		7,913					
	Payroll Related Costs			349,553	349,553			355,803	355,803	
	Subtotal	15.7840	1,147,233	349,553	1,496,786	15.5603	1,119,040	355,803	1,474,843	
200098 SCIENCE LEARNING CENTER	Classified Salaries	0.2028	6,093		6,093	0.1693	6,093		6,093	
	Payroll Related Costs		-,	2,922	2,922		5,530	2,680	2,680	
	Subtotal	0.2028	6,093	2,922	9,015	0.1693	6,093	2,680	8,773	
200388 Biology GTA/Adjunct	Fac Salaries		188,551		188,551		188,551		188,551	
	TA Salaries		970,496		970,496		970,496		970,496	
	Payroll Related Costs			34,772	34,772			34,772	34,772	
	Subtotal		1,159,047	34,772	1,193,819		1,159,047	34,772	1,193,819	

		FY22					FY23				
	_		Salaries &	Other			Salaries &	Other			
	_	FTE	Wages	Expenses	Total	FTE	Wages	Expenses	Total		
200389 Chemistry GTA/Adjunct/SU Fac	Fac Salaries TA Salaries Payroll Related Costs Subtotal		352,208 865,031 1,217,239	36,517 36,517	352,208 865,031 36,517 1,253,756		352,208 865,031 1,217,239	36,517 36,517	352,208 865,031 36,517 1,253,756		
200390 EES GTA/ADJ/FAC Summer	Fac Salaries TA Salaries Payroll Related Costs Subtotal		180,612 300,000 480,612	14,418 14,418	180,612 300,000 14,418 495,030		180,612 300,000 480,612	14,418 14,418	180,612 300,000 14,418 495,030		
200391 Math GTA/Adjunct/Faculty	Fac Salaries TA Salaries Payroll Related Costs Subtotal		479,694 530,000 1,009,694	30,291 30,291	479,694 530,000 30,291 1,039,984		479,694 530,000 1,009,694	30,291 30,291	479,694 530,000 30,291 1,039,984		
200392 Physics GTA/Adjunct	Fac Salaries TA Salaries Payroll Related Costs Subtotal =		302,741 355,558 658,299	19,749 19,749	302,741 355,558 19,749 678,048		302,741 355,558 658,299	19,749 19,749	302,741 355,558 19,749 678,048		
200393 Psγc GTA/Adjunct	Fac Salaries TA Salaries Payroll Related Costs Subtotal		213,649 486,000 699,649	20,990	213,649 486,000 20,990 720,639	,	213,649 486,000 699,649	20,990	213,649 486,000 20,990 720,639		
270053 COS-Instructional Reserve	Fac Salaries Subtotal	1.8321 1.8321	91,608 91,608		91,608 91,608	1.6399 1.6399	81,997 81,997		81,997 81,997		
COLLEGE OF SCIENCE	Subtotal Fac Salaries Subtotal TA Salaries Subtotal A&P Salaries Subtotal Classified Salaries Subtotal Wages Expense Subtotal Payroll Related Cost College Total	101.4189 0.0000 7.0707 41.8260	10,695,906 3,507,085 1,119,735 2,004,809 14,108	3,706,257 3,706,257	10,695,906 3,507,085 1,119,735 2,004,809 14,108 3,706,257 21,047,900	101.6340 0.0000 7.8840 40.5201	10,780,478 3,507,085 1,180,442 1,941,899 9,541	3,738,882 3,738,882	10,780,478 3,507,085 1,180,442 1,941,899 9,541 3,738,882 21,158,327		
COLLEGE OF BUSINESS											
200103 DEAN OF BUSINESS	A&P Salaries Payroll Related Costs Subtotal	11.0000	1,689,425	342,168 342,168	1,689,425 342,168 2,031,593	6.2500	1,335,941	267,856 267,856	1,335,941 267,856 1,603,797		
200105 BUSINESS - SUPPORT SERVICE	Classified Salaries Payroll Related Costs Subtotal	16.9300	685,977	261,528 261,528	685,977 261,528 947,505	2.0000	82,884 82,884	31,257 31,257	82,884 31,257 114,141		
200106 ACCOUNTING	Fac Salaries TA Salaries A&P Salaries	14.0000 1.0000	2,385,907 192,000 263,495		2,385,907 192,000 263,495	15.0000 1.0000	2,627,150 192,000 288,495		2,627,150 192,000 288,495		

			FY2	2		FY23				
			Salaries &	Other			Salaries &	Other		
		FTE	Wages	Expenses	Total	FTE	Wages	Expenses	Total	
	Classified Salaries	3.0000	101,599		101,599	3.0000	104,796		104,796	
	Payroll Related Costs		The same of the same of	579,397	579,397	200	16 16	625,628	625,628	
	Subtotal	18.0000	2,943,001	579,397	3,522,398	19.0000	3,212,441	625,628	3,838,069	
200107 MARKETING	Fac Salaries	10.0000	1,532,779		1,532,779	12.0000	1,789,279		1,789,279	
	TA Salaries		192,000		192,000		192,000		192,000	
	A&P Salaries	1.0000	225,990		225,990	1.0000	235,990		235,990	
	Classified Salaries	2.0000	67,289		67,289	2.0000	70,524		70,524	
	Payroll Related Costs			434,354	434,354			494,901	494,901	
	Subtotal	13.0000	2,018,058	434,354	2,452,412	15.0000	2,287,793	494,901	2,782,694	
200108 FINANCE & REAL ESTATE	Fac Salaries	9.0000	1,607,925		1,607,925	8.0000	1,445,427		1,445,427	
	TA Salaries		168,000		168,000		216,000		216,000	
	A&P Salaries	1.0000	287,010		287,010	1.0000	287,010		287,010	
	Classified Salaries	2.0000	71,185		71,185	2.0000	77,248		77,248	
	Payroll Related Costs			411,375	411,375			377,092	377,092	
	Subtotal	12.0000	2,134,120	411,375	2,545,495	11.0000	2,025,685	377,092	2,402,777	
200109 INFO SYSTEMS & OPERATIONS MANA	Fac Salaries	17.0000	2,479,770		2,479,770	20.0000	2,951,227		2,951,227	
	TA Salaries		312,000		312,000		288,000		288,000	
	A&P Salaries	1.0000	247,067		247,067	1.0000	247,067		247,067	
	Classified Salaries	2.0000	71,994		71,994	2.5000	96,024		96,024	
	Payroll Related Costs		The broader	619,382	619,382			747,144	747,144	
	Subtotal	20.0000	3,110,831	619,382	3,730,213	23.5000	3,582,318	747,144	4,329,462	
200110 ECONOMICS	Fac Salaries	11.0000	1,223,638		1,223,638	10.0000	1,160,282		1,160,282	
	A&P Salaries		11,070		11,070		11,070		11,070	
	Classified Salaries	2.0000	88,994		88,994	1.5000	70,694		70,694	
	Payroll Related Costs			360,112	360,112			331,258	331,258	
	Subtotal	13.0000	1,323,702	360,112	1,683,814	11.5000	1,242,046	331,258	1,573,304	
200111 MANAGEMENT	Fac Salaries	18.0000	2,275,435		2,275,435	17.0000	2,335,973		2,335,973	
	TA Salaries		192,000		192,000		168,000		168,000	
	A&P Salaries	1.0000	226,997		226,997	1.0000	226,997		226,997	
	Classified Salaries	2.0000	76,111		76,111	2.0000	75,671		75,671	
	Payroll Related Costs Subtotal	21.0000	2,770,543	603,099	603,099 3,373,642	20.0000	2,806,641	617,963	617,963 3,424,604	
200112 BUSINESS-DEAN'S UNALLOCATED	Fac Salaries		743,625		743,625		67,989		67,989	
	TA Salaries Wages Expense		90,046		90,046		52,472		52,472	
	Subtotal		35,409 869,080		35,409 869,080		32,298 152,759		32,298 152,759	
	400 6 4 1						205.440		225 442	
200410 COB GBS Salaries-E&G	A&P Salaries					3.0000	235,448		235,448	
	Classified Salaries					2.0000	86,030	100.045	86,030	
	Payroll Related Costs Subtotal					5.0000	321,478	100,945 100,945	100,945 422,423	
200411 COB MRKTCOMM Salaries-E&G	A&P Salaries					1.0000	88,000		88,000	
200-11 COD IVINKI COIVIIVI Jaiai les-EQG	Classified Salaries					1.0000	38,831		38,831	
						1.0000	30,031		30,031	

	_	FY22					FY23				
			Salaries &	Other			Salaries &	Other			
		FTE	Wages	Expenses	Total	FTE	Wages	Expenses	Total		
	Payroll Related Costs Subtotal		-			2 2000	126.021	40,442	40,442		
	Subtotal =					2.0000	126,831	40,442	167,273		
200412 COB HCAD Salaries-E&G	Classified Salaries					1 0000	40 100		10 100		
200412 COB HCAD Salaries-E&G	Payroll Related Costs					1.0000	49,100	10.460	49,100		
	Subtotal					1.0000	49,100	19,460 19,460	19,460 68,560		
	-						13,200	15,400			
200413 COB UG Outreach Salaries-E&G	Classified Salaries					1.0000	55,000		55,000		
	Payroll Related Costs						,,	23,830	23,830		
	Subtotal					1.0000	55,000	23,830	78,830		
	-										
200414 COB UG Studies Salaries-E&G	A&P Salaries					1.0000	58,500		58,500		
	Classified Salaries					7.8242	297,588		297,588		
	Payroll Related Costs							144,110	144,110		
	Subtotal					8.8242	356,088	144,110	500,198		
270077 000 1	Fac Salaries	1 2002	54.043								
270057 COB-Instructional Reserve	Subtotal	1.2802 1.2802	64,013		64,013 64,013						
	=	1.2802	04,013		04,013						
COLLEGE OF BUSINESS	Subtotal Fac Salaries	80.2802	12,313,092		12,313,092	82.0000	12,377,327		12,377,327		
00111101	Subtotal TA Salaries	0.0000	1,146,046		1,146,046	0.0000	1,108,472		1,108,472		
	Subtotal A&P Salaries	16.0000	2,951,054		2,951,054	16.2500	3,014,518		3,014,518		
	Subtotal Classified Salaries	29.9300	1,163,149		1,163,149	27.8242	1,104,390		1,104,390		
	Subtotal Wages Expense		35,409		35,409		32,298		32,298		
	Subtotal Payroll Related Cost			3,611,415	3,611,415			3,821,886	3,821,886		
	College Total	126.2102	17,608,750	3,611,415	21,220,166	126.0742	17,637,005	3,821,886	21,458,891		
COLLEGE OF ENGINEERING											
200114 DEAN OF ENGINEERING	Fac Salaries	1.0000	295,915		295,915	1.0000	295,915		295,915		
	A&P Salaries	9.6280	1,402,418		1,402,418	8.6623	1,295,973		1,295,973		
	Classified Salaries	6.7025	349,412		349,412	8.7025	452,507		452,507		
	Wages Expense		37,983		37,983		35,983		35,983		
	Payroll Related Costs			488,208	488,208			488,098	488,098		
	Subtotal	17.3305	2,085,728	488,208	2,573,936	18.3648	2,080,378	488,098	2,568,476		
	5 01 .										
200116 CIVIL ENGINEERING	Fac Salaries Classified Salaries	16.8297	1,911,393		1,911,393	17.1264	1,722,069		1,722,069		
	Wages Expense	1.7912	77,078		77,078	5.1160	241,378		241,378		
	Payroll Related Costs		2,425	511,757	2,425 511,757		2,425	F24 F22	2,425		
	Subtotal	18.6209	1,990,896	511,757	2,502,653	22.2424	1,965,872	534,522 534,522	534,522 2,500,394		
	=					ELIZ TZ T	1,505,072	334,322	2,300,334		
200118 MECHANICAL & AEROSPACE	Fac Salaries	29.7704	3,570,298		3,570,298	27.3022	3,215,813		3,215,813		
	Classified Salaries	5.8392	315,228		315,228	8.9539	470,962		470,962		
	Payroll Related Costs			980,187	980,187			970,673	970,673		
	Subtotal	35.6096	3,885,526	980,187	4,865,713	36.2561	3,686,775	970,673	4,657,448		
200119 ELECTRICAL ENGINEERING	Fac Salaries	18.3113	2,454,138		2,454,138	16.8023	2 444 104		2 444 104		
	A&P Salaries		11,100		11,100	10.0023	2,444,104 11,100		2,444,104		
	Classified Salaries	5.2851	247,822		247,822	5.9838	282,015		11,100		
		220000000000000000000000000000000000000	,		217,022	3.3036	202,013		282,015		

		FY22					FY23				
			Salaries &	Other			Salaries &	Other			
		FTE	Wages	Expenses	Total	FTE	Wages	Expenses	Total		
	Wages Expense		1,507		1,507		1,507		1,507		
	Payroll Related Costs	22 5064	2 744 567	650,290	650,290	00 7000		628,125	628,125		
	Subtotal	23.5964	2,714,567	650,290	3,364,857	22.7861	2,738,726	628,125	3,366,851		
200120 INDUSTRIAL ENGINEERING	Fac Salaries	9.5185	1,011,312		1,011,312	10.5185	1,173,434		1,173,434		
	A&P Salaries	0.9000	184,693		184,693	0.9000	184,693		184,693		
	Classified Salaries	4.6577	249,483		249,483	4.9589	255,575		255,575		
	Wages Expense		799		799		799		799		
	Payroll Related Costs			386,641	386,641			425,649	425,649		
	Subtotal	15.0762	1,446,287	386,641	1,832,928	16.3774	1,614,501	425,649	2,040,150		
200121 COMPUTER SCIENCE & ENGINEERING	Fac Salaries	30.6286	3,368,283		3,368,283	28.7995	3,207,789		3,207,789		
EGGLET COMM OF ENGLETICE & ENGINEERING	A&P Salaries	0.8500	235,411		235,411	0.8500	235,411		235,411		
	Classified Salaries	3.9391	193,806		193,806	5.4923	289,026		289,026		
	Wages Expense		9,973		9,973		7,600		7,600		
	Payroll Related Costs			970,821	970,821			953,488	953,488		
	Subtotal	35.4177	3,807,473	970,821	4,778,294	35.1418	3,739,826	953,488	4,693,314		
200122 BIOMEDICAL ENGINEERING	Fac Salaries	6.0632	905,181		905,181	6.0632	915,554		915,554		
	A&P Salaries	0.8700	225,685		225,685	0.8700	225,685		225,685		
	Classified Salaries	1.4068	80,318		80,318	1.3815	80,318		80,318		
	Wages Expense		1,946		1,946		1,946		1,946		
	Payroll Related Costs			291,077	291,077			293,843	293,843		
	Subtotal	8.3400	1,213,130	291,077	1,504,207	8.3147	1,223,503	293,843	1,517,346		
200123 ENGINEERING CENTER FOR DISTANC	Classified Salaries	0.4855	21,316		21,316	0.4855	21,316		21,316		
	Payroll Related Costs			9,850	9,850			8,671	8,671		
	Subtotal	0.4855	21,316	9,850	31,166	0.4855	21,316	8,671	29,987		
200124 MATERIAL SCIENCE ENGINEERING	Fac Salaries	2.7504	397,371		397,371	2.7504	397,370		397,370		
	A&P Salaries		7,500		7,500		7,500		7,500		
	Payroll Related Costs			97,021	97,021			97,258	97,258		
	Subtotal	2.7504	404,871	97,021	501,892	2.7504	404,870	97,258	502,128		
200126 ENGINEERING-DEAN'S UNALLOCATED	Fac Salaries		1,449,748		1,449,748		1,449,749		1,449,749		
	TA Salaries		3,305,869		3,305,869		3,026,912		3,026,912		
	Subtotal		4,755,617		4,755,617		4,476,661		4,476,661		
COLLEGE OF ENGINEERING	Subtotal Fac Salaries	114.8721	15,363,639		15,363,639	110.3625	14,821,797		14,821,797		
	Subtotal TA Salaries	0.0000	3,305,869		3,305,869	0.0000	3,026,912		3,026,912		
	Subtotal A&P Salaries	12.2480	2,066,807		2,066,807	11.2823	1,960,362		1,960,362		
	Subtotal Classified Salaries	30.1071	1,534,463		1,534,463	41.0744	2,093,097		2,093,097		
	Subtotal Wages Expense		54,633		54,633		50,260		50,260		
	Subtotal Payroll Related Costs College Total	157.2272	22,325,411	4,385,852 4,385,852	4,385,852 26,711,263	162.7192	21,952,428	4,400,327 4,400,327	4,400,327 26,352,755		
SCHOOL OF SOCIAL WORK											
200133 DEAN OF SOCIAL WORK	A&P Salaries	6.0000	894,687		894,687	6.0000	894,686		904 696		
200133 DEAN OF SOCIAL WORK	Classified Salaries	4.0000	210,637		210,637	4.0000	221,436		894,686 221,436		
	Classifica Salaries	4.0000	210,037		210,037	4.0000	221,430		221,430		

Part			FY22					FY23				
Page		_		Salaries &	Other			Salaries &	Other			
20134 GRADUATE SCHOOL OF SOCIAL WORK			FTE	Wages	Expenses	Total	FTE	Wages	Expenses	Total		
20134 GRADUATE SCHOOL OF SOCIAL WORK Fac Sharies 25.400 2.299.38 2.										297,351		
ABP Salaries A,000 300,677 300,677 4,000 303,138 301,338 301,338 301,338 301,338 301,338 301,338 4,288 4,289 4		Subtotal	10.0000	1,105,324	297,106	1,402,430	10.0000	1,116,122	297,351	1,413,473		
ABP Salaries 4,000 30,0,677 30,0,677 30,00,677 288,304 288,3	200134 GRADUATE SCHOOL OF SOCIAL WORK	Fac Salaries	25.4400	2,299,338		2,299,338	29.0000	2.579.483		2.579.483		
Classified Salaries 1,000 120,543 120,543 1,000 1,83,04 1,83,04 1,83,04 1,93,0		A&P Salaries	4.0000	300,677		300,677						
Mages Expense 4,850 4,850 4,850 1,4550 1,052,788 1,052,044 1,0		Classified Salaries	9.0000									
Payroll Related Cotts Statute Cotts Stat		Wages Expense		4,850		4.850						
Subtotal 38.4400 2.934,408 518,875 3,763,283 40,0000 3,180,395 871,793 4,052,788 2,0000 3,180,395 871,793 4,052,788 2,0000 3,180,395 871,793 4,052,788 2,0000 2,579,483 2,0000 2,579,483 2,0000 2,579,483 2,0000 2,579,483 2,0000 2,579,483 2,0000 2,579,483 2,0000 2,579,483 2,0000 2,579,483 2,0000 2,579,483 2,0000 2,579,483 2,0000 2,579,483 2,0000 2,579,483 2,0000 2,579,483 2,000,400 2,		Payroll Related Costs			828,875	•		,,	871.793			
Subtotal A&P Salaries 10.0000 1.195,364 1.195,364 10.0000 1.293,044 1.293,044 1.090,000 1.293,044 1.090,000 1.293,044 1.090,000 1.090,000 1.090,040 1.090,000 1.090,040 1.090,000 1.090,040 1.090,000 1.090,040 1.090,000 1.090,040 1.090,000 1.090,040 1.090,000 1.090,040 1.090,000 1.090,04		Subtotal	38.4400	2,934,408	828,875	3,763,283	40.0000	3,180,995				
Subtotal ABP Salaries 10.0000 1,195,364 1,155,364 10.0000 1,203,044 1,203,04	SCHOOL OF SOCIAL WORK	Subtotal Fac Salaries	25.4400	2.299.338		2.299.338	29.0000	2.579.483		2 579 483		
Subtotal Classified Salaries 13,000 540,130 10,000 590,740 590,7		Subtotal A&P Salaries	10.0000									
A,850 A,85												
1,125,981 1,125,981 1,125,981 1,125,981 5,165,713 50,0000 4,287,117 1,169,144 1,169,								•				
College Total 48.4400 4,039,732 1,125,981 5,165,713 50,0000 4,297,117 1,189,144 5,466,261		-		•	1.125.981			,,000	1.169.144			
200128 DEAN OF URBAN STUDIES				4,039,732			50.0000	4,297,117				
Classified Salaries 6.8950 332,320 345,339 345,339 345,339 345,339 345,339 345,339 345,339 345,339 345,339 347,604 346,349 346	COLLEGE OF ARCHITECTURE PLANNING AND PU	BLIC AFFAIRS										
Classified Salaries 6.8950 332,320 332,320 322,320 322,320 3	200128 DEAN OF URBAN STUDIES	A&P Salaries	1.8500	124,815		124.815						
Payroll Related Costs Subtotal 8.7450 457,135 162,164 1612,164 1612,299		Classified Salaries	6.8950									
Subtotal S.7450 457,135 162,164 619,299		Payroll Related Costs		•	162,164							
A&P Salaries		Subtotal	8.7450	457,135								
Payroll Related Costs Subtotal Subtota	200129 URBAN & REGIONAL AFFAIRS	Fac Salaries	5.5000	474,274		474,274						
Subtotal		A&P Salaries		6,000		6,000						
TA Salaries						145,539						
Subtotal 16,380		Subtotal	5.5000	480,274	145,539	625,813						
200138 DEAN OF ARCHITECTURE A&P Salaries Classified Salaries 2.3389 104,449 104,449 114,654 114,654 114,654 114,654 532,258 200139 ARC-HITECTURE & ENVIRONMENTAL D Fac Salaries TA Salaries Payroll Related Costs Subtotal 20.6540 1,633,224 1,633,24 1,633,224 1,633,224 1,633,224 1,633,224 1,633,224 1,633,224 1,633,224 1,633,224 1,633,224 1,633,224 1,633,224 1,633,224 1,633,2	200131 URBAN STUDIES-DEAN'S UNALLOCAT	TA Salaries		16,380		16,380						
Classified Salaries		Subtotal		16,380		16,380						
Classified Salaries 2.3389 104,449 104,449 104,449 114,654 114	200138 DEAN OF ARCHITECTURE	A&P Salaries	3.0000	313,155		313,155						
Payroll Related Costs Subtotal 5.3389 417,604 114,654 532,258		Classified Salaries	2.3389	104,449		104,449						
Subtotal 5.3389 417,604 114,654 532,258 200139 ARC HITECTURE & ENVIRONMENTAL D Fac Salaries TA Salaries TA Salaries Wages Expense Payroll Related Costs Subtotal 20.6540 1,633,224 1,633,224 1,633,224 1,633,224 1,971 31,971 31,971 478,073 478,073 478,073 478,073 2,153,021 200140 ARCHITECTURE-DEAN'S UNALLOCATE Subtotal 20.6540 1,674,948 478,073 2,153,021 200351 LANDSCAPE ARCH-DEAN Fac Salaries A.3400 428,774 A&P Salaries 6,000 Payroll Related Costs 104,453 104,453		Payroll Related Costs			114,654							
TA Salaries 31,971 31,971 Wages Expense 9,753 9,753 Payroll Related Costs Subtotal 20.6540 1,674,948 478,073 2,153,021 200140 ARCHITECTURE-DEAN'S UNALLOCATE Wages Expense Subtotal 76,500 76,500 200351 LANDSCAPE ARCH-DEAN Fac Salaries 4.3400 428,774 A&P Salaries 6,000 6,000 Payroll Related Costs 104,453 104,453		Subtotal	5.3389	417,604								
TA Salaries 31,971 31,971 Wages Expense 9,753 9,753 478,073 478,073 478,073 2,153,021 200140 ARCHITECTURE-DEAN'S UNALLOCATE Wages Expense Subtotal 76,500 76,500 76,500 200351 LANDSCAPE ARCH-DEAN Fac Salaries 4.3400 428,774 A&P Salaries 6,000 Payroll Related Costs 6,000 Payroll Related Costs 104,453 104,453	200139 ARCHITECTURE & ENVIRONMENTAL D	Fac Salaries	20.6540	1,633,224		1,633,224						
Payroll Related Costs Subtotal 20.6540 1,674,948 478,073 478,073 2,153,021 200140 ARCHITECTURE-DEAN'S UNALLOCATE Wages Expense Subtotal 76,500 76,500 76,500 76,500 200351 LANDSCAPE ARCH-DEAN Fac Salaries 4.3400 428,774 A&P Salaries 6,000 6,000 Payroll Related Costs 104,453 104,453		TA Salaries		31,971								
Payroll Related Costs Subtotal 20.6540 1,674,948 478,073 2,153,021 200140 ARCHITECTURE-DEAN'S UNALLOCATE Wages Expense Subtotal 76,500 76,500 76,500 200351 LANDSCAPE ARCH-DEAN Fac Salaries A,3400 A&P Salaries 6,000 Payroll Related Costs 104,453 104,453		Wages Expense		9,753		9,753						
200140 ARCHITECTURE-DEAN'S UNALLOCATE Wages Expense Subtotal 76,500 76,500 76,500 200351 LANDSCAPE ARCH-DEAN Fac Salaries 4.3400 428,774 428,774 A&P Salaries 6,000 6,000 Payroll Related Costs 104,453 104,453		Payroll Related Costs			478,073	478,073						
Subtotal 76,500 76,500 200351 LANDSCAPE ARCH-DEAN Fac Salaries 4.3400 428,774 A&P Salaries 6,000 6,000 Payroll Related Costs 104,453 104,453		Subtotal	20.6540	1,674,948	478,073	2,153,021						
Subtotal 76,500 76,500 200351 LANDSCAPE ARCH-DEAN Fac Salaries 4.3400 428,774 A&P Salaries 6,000 6,000 Payroll Related Costs 104,453 104,453	200140 ARCHITECTURE-DEAN'S UNALLOCATE	Wages Expense		76,500		76,500				4 12 21 5		
A&P Salaries 6,000 6,000 Payroll Related Costs 104,453 104,453		Subtotal					2 2 22 2	1 250.0 129				
A&P Salaries 6,000 6,000 Payroll Related Costs 104,453 104,453	200351 LANDSCAPE ARCH-DEAN	Fac Salaries	4.3400	428,774		428,774			The second			
Payroll Related Costs 104,453 104,453		A&P Salaries		6,000								
201/155		Payroll Related Costs			104.453							
			4.3400	434,774								

		FY22				FY23			
		Terror with	Salaries &	Other			Salaries &	Other	
		FTE	Wages	Expenses	Total	FTE	Wages	Expenses	Total
2003E3 LANDSCADE ARCH DEANS LINALLOC	TA Salaries		28,080		28,080				
200352 LANDSCAPE ARCH-DEANS UNALLOC	Subtotal		28,080		28,080				
200353 PLANNING ARCH-DEAN	Fac Salaries	4.5000	459,078		459,078				
	A&P Salaries		11,999		11,999				
	Payroll Related Costs	4.5000	471.077	115,528	115,528	average and			
	Subtotal	4.5000	471,077	115,528	586,605				
200354 PLANNING ARCH-DEANS UNALLOC	TA Salaries		72,000		72,000				
	Subtotal		72,000		72,000				
20077 0100 0711	Fac Salaries		250 552		250 552				
200355 CAPPA-DEAN	Payroll Related Costs		258,552	48,035	258,552 48,035				
	Subtotal		258,552	48,035	306,587				
200401 CAPPA DEAN SALARIES	A&P Salaries					4.0000	344,993		344,993
	Classified Salaries					2.0000	92,463		92,463
	Payroll Related Costs Subtotal					6.0000	437,456	125,649 125,649	125,649
	Subtotal					6.0000	437,450	125,649	563,105
200402 CAPPA ADVISE/RECRUIT SALARY	Classified Salaries					4.2416	200,095		200,095
	Payroll Related Costs							83,020	83,020
	Subtotal					4.2416	200,095	83,020	283,115
200403 CAPPA IT/FACILITIES SALARIES	Classified Salaries					3.8420	199,708		199,708
200403 CAPPA II/PACILITIES SALARIES	Payroll Related Costs					3.6420	199,708	76,891	76,891
	Subtotal					3.8420	199,708	76,891	276,599
200404 CAPPA BUS ADMIN SALARIES	A&P Salaries					0.8500	62,961		62,961
200101 CALLA DOS ADIVINA SALANIES	Classified Salaries					3.0000	146,887		146,887
	Payroll Related Costs							73,163	73,163
	Subtotal					3.8500	209,848	73,163	283,011
200500 ARCHITECTURE - E&G SALARIES	Fac Salaries					15.6950	1,377,610		1,377,610
200500 ARCHITECTORE Edd SABARES	A&P Salaries					25.0550	15,110		15,110
	Payroll Related Costs							383,975	383,975
	Subtotal		219 939			15.6950	1,392,720	383,975	1,776,695
200501 ARCHITECTURE - GRA/GTA	TA Salaries						108,471		108,471
200301 ARCHITECTORE - GRAY GTA	Wages Expense						9,753		9,753
	Payroll Related Costs							11,822	11,822
	Subtotal						118,224	11,822	130,046
200503 LANDSCAPE ARCH - E&G SALARIES	Fac Salaries					5.0000	495,493		495,493
ESSESS CHIEF ENGLI- EGG SALANIES	Classified Salaries					5.0000	8,210		8,210
	Payroll Related Costs							128,573	128,573
	Subtotal					5.0000	503,703	128,573	632,276
200504 LANDSCAPE ARCH - GRA/GTA	TA Salaries						28,080		28,080

		FY22				FY23				
	_		Salaries &	Other			Salaries &	Other		
		FTE	Wages	Expenses	Total	FTE	Wages	Expenses	Total	
	Payroll Related Costs	35 77						2,808	2,808	
	Subtotal						28,080	2,808	30,888	
200506 PA & PLANNING E & G SALARIES	Fac Salaries					11.5000	1,133,282		1,133,282	
	A&P Salaries						47,000		47,000	
	Payroll Related Costs						,,,,,,,,,,,,,,,,,,,,,,,,,,,,,,,,,,,,,,,	302,545	302,545	
	Subtotal					11.5000	1,180,282	302,545	1,482,827	
200507 PA & PLANNING GRA/GTA SALARIES	TA Salaries						88,380		88,380	
	Payroll Related Costs							8,838	8,838	
	Subtotal						88,380	8,838	97,218	
270059 CAPPA-Instructional Reserve	Fac Salaries	3.3400	167,040		167,040	5.5400	360,104		360,104	
	Payroll Related Costs			50,112	50,112			112,012	112,012	
	Subtotal	3.3400	167,040	50,112	217,152	5.5400	360,104	112,012	472,116	
COLLEGE OF ADCILITECTURE DI ANNUNC AND	_									
COLLEGE OF ARCHITECTURE PLANNING AND PUBLIC AFFAIRS	Subtotal Fac Salaries	38.3340	3,420,942		3,420,942	37.7350	3,366,489		3,366,489	
T ODEIC AT TAINS	Subtotal TA Salaries	0.0000	148,431		148,431	0.0000	224,931		224,931	
	Subtotal A&P Salaries	4.8500	461,969		461,969	4.8500	470,064		470,064	
	Subtotal Classified Salaries	9.2339	436,769		436,769	13.0836	647,363		647,363	
	Subtotal Wages Expense		86,253		86,253		9,753		9,753	
	Subtotal Payroll Related Costs			1,218,558	1,218,558		,	1,309,296	1,309,296	
	College Total	52.4179	4,554,364	1,218,558	5,772,922	55.6686	4,718,600	1,309,296	6,027,896	
COLLEGE OF NURSING										
200142 DEAN OF THE COLLEGE OF NURSING	A&P Salaries	3.4000	626,717		626,717	3.4000	682,464		682,464	
	Payroll Related Costs			125,560	125,560			128,266	128,266	
	Subtotal	3.4000	626,717	125,560	752,277	3.4000	682,464	128,266	810,730	
200151 KINESIOLOGY	Fac Salaries	19.8000	1,719,466		1,719,466	19.7893	1,722,470		1,722,470	
	A&P Salaries	1.6000	412,025		412,025	1.6000	412,025		412,025	
	Payroll Related Costs			544,324	544,324			548,029	548,029	
	Subtotal	21.4000	2,131,491	544,324	2,675,815	21.3893	2,134,495	548,029	2,682,524	
200381 Nursing Under Graduate	Fac Salaries	41.3584	3,036,813		3,036,813	43.6411	3,176,632		3,176,632	
	Payroll Related Costs			894,856	894,856			946,899	946,899	
	Subtotal	41.3584	3,036,813	894,856	3,931,669	43.6411	3,176,632	946,899	4,123,531	
200382 NURSING GRADUATE	Fac Salaries	20.0000	1,716,764		1,716,764	20.0000	1,729,850		1,729,850	
	A&P Salaries	0.6000	145,283		145,283	0.6000	145,283		145,283	
	Payroll Related Costs			497,654	497,654			503,925	503,925	
	Subtotal	20.6000	1,862,047	497,654	2,359,701	20.6000	1,875,133	503,925	2,379,058	
270060 CONHI-Instructional Reserve	Fac Salaries	1.0000	177,581		177,581	1.0000	169,950		169,950	
	A&P Salaries		100,940		100,940		100,940		100,940	
	Payroll Related Costs			88,895	88,895		16	37.623	37,623	
	Subtotal	1.0000	278,521	88,895	367,416	1.0000	270,890	37,623	308,513	
	_								,	

		FY22					FY23			
		No er -	Salaries &	Other	The same of the sa			Other		
		FTE	Wages	Expenses	Total	FTE	Wages	Expenses	Total	
COLLEGE OF NURSING	Subtotal Fac Salaries	82.1584	6,650,624		6,650,624	84.4304	6,798,902		6,798,902	
	Subtotal A&P Salaries	5.6000	1,284,965		1,284,965	5.6000	1,340,712		1,340,712	
	Subtotal Payroll Related Costs			2,151,289	2,151,289			2,164,742	2,164,742	
	College Total	87.7584	7,935,589	2,151,289	10,086,878	90.0304	8,139,614	2,164,742	10,304,356	
COLLEGE OF EDUCATION										
200147 COEd Dean's Office	Fac Salaries		213,225		213,225	1.0000	322,410		322,410	
	A&P Salaries	4.0000	541,758		541,758	4.0000	561,758		561,758	
	Classified Salaries	4.0000	175,212		175,212	5.0000	218,222		218,222	
	Wages Expense		21,105		21,105		25,126		25,126	
	Payroll Related Costs			408,290	408,290			452,937	452,937	
	Subtotal	8.0000	951,300	408,290	1,359,590	10.0000	1,127,516	452,937	1,580,453	
200149 CURRICULUM & INSTRUCTION	Fac Salaries	20.3110	2,009,211		2,009,211	22.3110	2,024,150		2,024,150	
200143 CONNICOLON & INSTRUCTION	TA Salaries	20.5110	10,372		10,372	22.5110	10,372		10,372	
	A&P Salaries		10,572		10,372		20,000		20,000	
	Classified Salaries	1.0000	20 570		20 570	2.0000				
		1.0000	38,579	FC7 127	38,579	2.0000	71,579	F7C 027	71,579	
	Payroll Related Costs Subtotal	21.3110	2,058,162	567,127 567,127	567,127 2,625,289	24.3110	2,126,101	576,937 576,937	576,937 2,703,038	
	-	21.5110	2,038,102	307,127	2,023,263	24.5110	2,120,101	370,337	2,703,038	
200150 EDUCATIONAL LEADERSHIP & POLIC	Fac Salaries	7.9375	838,949		838,949	6.9375	691,764		691,764	
	TA Salaries		34,200		34,200		34,200		34,200	
	A&P Salaries						18,000		18,000	
	Classified Salaries	1.0000	34,112		34,112	1.0000	34,112		34,112	
	Payroll Related Costs			219,715	219,715			183,373	183,373	
	Subtotal	8.9375	907,261	219,715	1,126,976	1.0000	778,076	183,373	961,449	
200152 EDUCATION-DEAN'S UNALLOCATED	TA Salaries		14,086		14,086		14,086		14,086	
	Payroll Related Costs			1,408	1,408					
	Subtotal		14,086	1,408	15,494		14,086		14,086	
200387 COEd-Academic Services	A&P Salaries	0.8146	77,531		77,531	0.8337	77,531		77,531	
	Classified Salaries	9.3244	360,421		360,421	7.3244	292,475		292,475	
	Wages Expense		429		429		1,429		1,429	
	Payroll Related Costs			160,185	160,185		-,	132,306	132,306	
	Subtotal	10.1390	438,381	160,185	598,566	8.1581	371,435	132,306	503,741	
270058 COEd-Instructional Reserve	Fac Salaries	3.7080	185,409		185,409	5.0214	351,498		351,498	
	Subtotal	3.7080	185,409		185,409	5.0214	351,498		351,498	
COLLEGE OF EDUCATION	Subtotal Fac Salaries	31.9565	3,246,794		3,246,794	35.2699	3,389,822		3,389,822	
	Subtotal TA Salaries	0.0000	58,658		58,658	0.0000	58,658		58,658	
	Subtotal A&P Salaries	4.8146	619,289		619,289	4.8337	677,289		677,289	
	Subtotal Classified Salaries	15.3244	608,324		608,324	15.3244	616,388		616,388	
	Subtotal Wages Expense	25.5277	21,534		21,534	13.3277	26,555		26,555	
	Subtotal Payroll Related Costs		21,004	1,356,725	1,356,725		20,333	1,345,553	1,345,553	
	College Total	52.0955	4,554,599	1,356,725	5,911,324	55.4280	4,768,712	1,345,553	6,114,265	
		32.0333	1,001,000	2,000,720	3,511,524	33.4200	4,700,712		0,114,203	

FORT WORTH RIVERBEND CAMPUS

		FY22					FY23			
	_		Salaries &	Other			Salaries &	Other		
	_	FTE	Wages	Expenses	Total	FTE	Wages	Expenses	Total	
200154 UTA/FORT WORTH CAMPUS	A&P Salaries	3.0000	209,060		209,060	3.0000	209,060		209,060	
20023 1 0 11 11 11 11 11 11 11 11 11 11 11 11	Classified Salaries	1.0000	51,125		51,125	1.0000	51,125		51,125	
	Wages Expense		143		143		143		143	
	Payroll Related Costs			91,316	91,316			91,316	91,316	
	Subtotal	4.0000	260,328	91,316	351,644	4.0000	260,328	91,316	351,644	
FORT WORTH RIVERBEND CAMPUS	Subtotal A&P Salaries	3.0000	209,060		209,060	3.0000	209,060		209,060	
	Subtotal Classified Salaries	1.0000	51,125		51,125	1.0000	51,125		51,125	
	Subtotal Wages Expense		143		143		143		143	
	Subtotal Payroll Related Costs			91,316	91,316			91,316	91,316	
	Total of Objective	4.0000	260,328	91,316	351,644	4.0000	260,328	91,316	351,644	
HONORS COLLEGE										
200155 HONORS COLLEGE	A&P Salaries	1.0000	98,097		98,097	1.0000	98,097		98,097	
200133 HOHOHS COLLEGE	Classified Salaries	6.0000	306,283		306,283	6.0000	306,283		306,283	
	Wages Expense		13,694		13,694		12,800		12,800	
	Payroll Related Costs			149,983	149,983			150,878	150,878	
	Subtotal	7.0000	418,074	149,983	568,057	7.0000	417,180	150,878	568,058	
HONORS COLLEGE	Subtotal A&P Salaries	1.0000	98,097		98,097	1.0000	98,097		98,097	
	Subtotal Classified Salaries	6.0000	306,283		306,283	6.0000	306,283		306,283	
	Subtotal Wages Expense		13,694		13,694		12,800		12,800	
	Subtotal Payroll Related Costs		•	149,983	149,983			150,878	150,878	
	College Total	7.0000	418,074	149,983	568,057	7.0000	417,180	150,878	568,058	
GRADUATE SCHOOL										
200156 DEAN OF GRADUATE SCHOOL	A&P Salaries	2.0000	208,261		208,261	2.0000	208,261		208,261	
	Classified Salaries	1.0000	52,266		52,266	0.9917	51,833		51,833	
	Payroll Related Costs			76,249	76,249			76,683	76,683	
	Subtotal	3.0000	260,527	76,249	336,776	2.9917	260,094	76,683	336,777	
GRADUATE SCHOOL	Subtotal A&P Salaries	2.0000	208,261		208,261	2.0000	208,261		208,261	
	Subtotal Classified Salaries	1.0000	52,266		52,266	0.9917	51,833		51,833	
	Subtotal Payroll Related Costs			76,249	76,249			76,683	76,683	
	College Total	3.0000	260,527	76,249	336,776	2.9917	260,094	76,683	336,777	
INTERDEPARTMENTAL INSTRUCTION										
200004 SACS QEP PHASE II	Fac Salaries		20,862		20,862					
	A&P Salaries						20,862		20,862	
	Payroll Related Costs			3,203	3,203			3,203	3,203	
	Subtotal		20,862	3,203	24,065		20,862	3,203	24,065	
200005 Leadership and Service Staff	A&P Salaries	0.8630	46,492		46,492	0.9677	44,988		44,988	
	Payroll Related Costs			15,087	15,087			16,612	16,612	
	Subtotal	0.8630	46,492	15,087	61,579	0.9677	44,988	16,612	61,600	

Salaries			FY22					FY23			
Second S			851 JF/ 1824 IN	Salaries &	Other			Salaries &	Other		
Subtrail			FTE	Wages	Expenses	Total	FTE	Wages	Expenses		
Page	200007 PT FACULTY ENROLLMENT MANAGEME										
Description		Subtotal		81,121		81,121		81,121		81,121	
20011 CLASSROOM SUPPORT SERVICES A&P Salaries 1,000	200008 FACULTY DEVELOPMENT LEAVE	Fac Salaries		100,000		100,000		100,000		100,000	
A&P Salaries 1,000		Payroll Related Costs			10,000	10,000			10,000		
Classified Salaries 3,000 168,661 168,661 168,661 168,662 168,662 168,662 14,765 13,345 13,345 13,945 1		Subtotal		100,000	10,000	110,000		100,000	10,000	110,000	
Mages Expense 14,765 78,540 78,	200011 CLASSROOM SUPPORT SERVICES	A&P Salaries	1.0000	69,769		69,769	1.0000	69,769		69,769	
Payroll Related Costs		Classified Salaries	3.0000	168,661		168,661	3.0000	168,662		168,662	
Subtotal A,0000 Z53,195 78,540 331,735 4,0000 Z52,375 79,911 332,287		Wages Expense		14,765		14,765		13,945		13,945	
200012 DSS Division of StudentSuccess		Payroll Related Costs			78,540	78,540			79,911	79,911	
Classified Salaries 2.5690 130,472 130,472 3.5384 193,187 193,			4.0000	253,195			4.0000	252,376	79,911	332,287	
Classified Salaries 2.5690 130,472 130,472 3.5384 193,187 193,	200012 DSS Division of Student Success	A&P Salaries	2.0000	272.022		272.022	1.9423	272.021		272.021	
Payroll Related Costs 117,148 117,148 117,148 141,363	EUGGIE 555 DIVISION OF STUDENTS GEESS	Classified Salaries					3.5384				
Subtotal 4.5690 402,494 117,148 519,642 5.4807 465,208 141,363 606,571			2.3030	250,472	117 148		3.3301	155,107	141 363		
200041 SUPPLEMENTAL INSTRUCTION PROGR A&P Salaries 2.000			4.5690	402,494			5.4807	465,208			
Classified Salaries 2.4523 105,692 105,692 2.3536 100,241 100,241		-									
Mages Expense	200041 SUPPLEMENTAL INSTRUCTION PROGR										
Payroll Related Costs Subtotal A4523 248,594 94,423 343,017 4.3536 248,709 94,307 343,016		Classified Salaries	2.4523	105,692		105,692	2.3536	100,241		100,241	
Subtotal A4523 Z48,594 94,423 343,017 4.3536 Z48,709 343,016		Wages Expense		1,500		1,500					
20045 TEXAS HALL											
Classified Salaries 1,0000 62,432 62,432 1,0000 62,432 62,432 4,0000 62,432 62,432 4,0000 99,727 1,0000 91,398		Subtotal	4.4523	248,594	94,423	343,017	4.3536	248,709	94,307	343,016	
Wages Expense 1,0000 99,727 1,0000 91,398 91,398 91,398 91,398 91,398 Payroll Related Costs 108,311 10	200045 TEXAS HALL	A&P Salaries	2.5513	222,612		222,612	2.6448	225,582		225,582	
Payroll Related Costs 108,311 108,311 108,311 493,082 4.6448 379,412 113,670 493,082		Classified Salaries	1.0000	62,432		62,432	1.0000	62,432		62,432	
Subtotal 4.5513 384,771 108,311 493,082 4.6448 379,412 113,670 493,082		Wages Expense	1.0000	99,727		99,727	1.0000	91,398		91,398	
200157 UNIVERSITY ADVISING CENTER		Payroll Related Costs									
Classified Salaries 18.1369 804,120 804,120 13.9444 628,476 628,476 Wages Expense 8,461 8,		Subtotal	4.5513	384,771	108,311	493,082	4.6448	379,412	113,670	493,082	
Wages Expense	200157 UNIVERSITY ADVISING CENTER	A&P Salaries	1.6893	104,859		104,859	1.5938	104,859		104,859	
Payroll Related Costs Subtotal 19.8262 917,440 315,342 1,232,782 15.5382 741,796 260,045 260,045 200,0		Classified Salaries	18.1369	804,120		804,120	13.9444	628,476		628,476	
Subtotal 19.8262 917,440 315,342 1,232,782 15.5382 741,796 260,045 1,001,841 200189 OFF SPONS PROJ GNT & CON		Wages Expense		8,461		8,461		8,461		8,461	
200189 OFF SPONS PROJ GNT & CON A&P Salaries Classified Salaries 1,0000 Mages Expense A&P Salaries 1,0000 Maintenance & Operations Payroll Related Costs Subtotal A&P Salaries 1,0000 54,600 130,000 30,000 30,000 30,000 30,000 30,000 30,000 30,000 431,312 118,771 118,771 118,771 118,771 5000 431,312 149,021 580,333 200338 INTS SALARIES A&P Salaries Payroll Related Costs Subtotal 1,0000 54,725 21,666		Payroll Related Costs			315,342	315,342			260,045	260,045	
Classified Salaries 1.0000 54,600 54,600 30,000 30,000 30,000 30,000 30,000 30,000 30,000 30,000 30,000 30,250		Subtotal	19.8262	917,440	315,342	1,232,782	15.5382	741,796	260,045	1,001,841	
Classified Salaries 1.0000 54,600 54,600 30,000 30,000 30,000 30,000 30,000 30,000 30,000 30,000 30,000 30,000 30,250	200189 OFF SPONS PROJ GNT & CON	A&P Salaries	4.0000	401,312		401,312	4.0000	401,312		401,312	
Maintenance & Operations 30,250 30,250 30,250 134,598		Classified Salaries	1.0000	54,600		54,600					
Maintenance & Operations 30,250 30,250 30,250 134,598		Wages Expense		30,000		30,000		30,000		30,000	
Payroll Related Costs 134,598 134,598 134,598 620,510 4.0000 431,312 149,021 580,333 134,598 134,598 620,510 4.0000 431,312 149,021 580,333 149,021 14		Maintenance & Operations							30,250	30,250	
Subtotal 5.0000 485,912 134,598 620,510 4.0000 431,312 149,021 580,333 200338 INTS SALARIES					134,598	134,598			118,771		
Payroll Related Costs Subtotal 1.0000 54,725 21,666 21,666 76,391 1.0000 54,725 21,666 76,391 2.00359 University Analytics A&P Salaries 8.8610 1,243,563 1,243,563 8.7602 1,243,564 1,243,564 Classified Salaries 21.6312 1,899,336 1,899,336 20.6355 1,881,681 1,881,681			5.0000	485,912			4.0000	431,312			
Payroll Related Costs Subtotal 1.0000 54,725 21,666 21,666 76,391 1.0000 54,725 21,666 76,391 2.00359 University Analytics A&P Salaries 8.8610 1,243,563 1,243,563 8.7602 1,243,564 1,243,564 Classified Salaries 21.6312 1,899,336 1,899,336 20.6355 1,881,681 1,881,681	200338 INTS SALARIES	A&P Salaries	1.0000	54,725		54,725	1.0000	54,725		54,725	
Subtotal 1.0000 54,725 21,666 76,391 1.0000 54,725 21,666 76,391 200359 University Analytics A&P Salaries 8.8610 1,243,563 1,243,563 8.7602 1,243,564 1,243,564 Classified Salaries 21.6312 1,899,336 1,899,336 20.6355 1,881,681 1,881,681					21,666				21,666		
Classified Salaries 21.6312 1,899,336 1,899,336 20.6355 1,881,681 1,881,681			1.0000	54,725			1.0000	54,725			
Classified Salaries 21.6312 1,899,336 1,899,336 20.6355 1,881,681 1,881,681	200359 University Analytics	A&P Salaries	8.8610	1,243.563		1,243.563	8.7602	1,243.564		1,243.564	
		Wages Expense									

			FY2	22		FY23			
		-	Salaries &	Other			Salaries &	Other	
		FTE	Wages	Expenses	Total	FTE	Wages	Expenses	Total
	Payroll Related Costs			806,047	806,047			813,402	813,402
	Subtotal	30.4922	3,152,919	806,047	3,958,966	29.3957	3,145,564	813,402	3,958,966
200360 GLC BAL ED - DISTANCE ED E&G	A&P Salaries	1.0000	70,060		70,060	1.0000	70,060		70,060
	Classified Salaries	2.0000	105,859		105,859	2.0000	103,834		103,834
	Payroll Related Costs			53,584	53,584		,	55,609	55,609
	Subtotal	3.0000	175,919	53,584	229,503	3.0000	173,894	55,609	229,503
200368 INSTRUCTIONAL RESERVE POOL	Fac Salaries	25.1397	2,197,900		2,197,900	10.9450	985,048		985,048
	A&P Salaries	1.0000	242,050		242,050	1.0000	230,605		230,605
	Payroll Related Costs		,	525,546	525,546	1.0000	250,005	284,813	284,813
	Subtotal	26.1397	2,439,950	525,546	2,965,496	11.9450	1,215,653	284,813	1,500,466
200370 VPBA FACULTY MERIT RESERVE	Fac Salaries		539,022		539,022		503,488		F02 480
200370 VFBATACOLTT WIERT RESERVE	Payroll Related Costs		333,022	117,987	117,987		303,466	117.007	503,488
	Subtotal		539,022	117,987	657,009		503,488	117,987 117,987	117,987 621,475
200375 Academic Planning & Analys-E&G	A&P Salaries	9.0000	1,044,581		1,044,581	9.0000	1,058,481		1,058,481
	Classified Salaries	4.0000	248,556		248,556	4.0000	234,536		234,536
	Wages Expense		6,202		6,202				
	Payroll Related Costs			371,356	371,356			377,678	377,678
	Subtotal	13.0000	1,299,339	371,356	1,670,695	13.0000	1,293,017	377,678	1,670,695
200376 Academic Planning and Policy	A&P Salaries	1.0000	312,000		312,000	1.0000	312,000		312,000
-	Payroll Related Costs			55,817	55,817		,	56,572	56,572
	Subtotal	1.0000	312,000	55,817	367,817	1.0000	312,000	56,572	368,572
200386 Service Learning Ops Sal	Fac Salaries		33,138		33,138		32,994		32,994
200000 Service Zearning Ops Sur	A&P Salaries	1.0000	62,100		62,100	1.0000	62,100		62,100
	Wages Expense	2.0000	13,865		13,865	1.0000	13,865		13,865
	Payroll Related Costs		13,003	23,306	23,306		13,803	22.450	23,450
	Subtotal	1.0000	109,103	23,306	132,409	1.0000	108,959	23,450	132,409
200204 Academic UD Calam	A&P Salaries	1,0000	04.750		04.750				
200394 Academic HR-Salary	Classified Salaries	1.0000 1.0000	94,760		94,760	1.0000	94,760		94,760
		1.0000	42,723	44.764	42,723	0.8340	45,870		45,870
	Payroll Related Costs Subtotal	2.0000	137,483	41,761	41,761 179,244	1.8340	140,630	38,614	38,614 179,244
200399 OIC-Personnel	A&P Salaries	2.0000	192,000		192,000	2.2000	189,971		189,971
	Classified Salaries	1.0000	45,000		45,000	1.0000	50,000		50,000
	Wages Expense		23,075		23,075		12,667		12,667
	Payroll Related Costs			67,712	67,712			72,411	72,411
	Subtotal	3.0000	260,075	67,712	327,787	3.2000	252,638	72,411	325,049
200408 Undergrad Rsrch-Personnel-E&G	A&P Salaries	0.6000	50,812		50,812	0.6000	50,812		50,812
-	Classified Salaries	2.0000	83,630		83,630	2.0000	87,230		87,230
	Payroll Related Costs		23	38,187	38,187		3.,200	40,310	40,310
	Subtotal	2.6000	134,442	38,187	172,629	2,6000	138,042	40,310	178,352
200415 University Studies E&G	A&P Salaries					0.7811	42,179		42,179

		FY22				FY23			
	The A. Mark Laborator T.		Salaries &	Other			Salaries &	Other	
		FTE	Wages	Expenses	Total	FTE	Wages	Expenses	Total
	Classified Salaries					1.9245	79,176		79,176
	Payroll Related Costs							42,988	42,988
	Subtotal					2.7056	121,355	42,988	164,343
270062 CRTLE-Salary	A&P Salaries	1.0000	171,610		171,610	1.0000	171,610		171,610
	Classified Salaries	0.9709	76,219		76,219	0.9128	76,222		76,222
	Payroll Related Costs			64,862	64,862			64,858	64,858
	Subtotal	1.9709	247,829	64,862	312,691	1.9128	247,832	64,858	312,690
INTERDEPARTMENTAL INSTRUCTION	Subtotal Fac Salaries	25.1397	2,972,043		2,972,043	10.9450	1,702,651		1,702,651
	Subtotal A&P Salaries	41.5646	4,796,729		4,796,729	42.4899	4,868,728		4,868,728
	Subtotal Classified Salaries	60.7603	3,827,300		3,827,300	57.1432	3,711,547		3,711,547
	Subtotal Wages Expense	1.0000	207,615		207,615	1.0000	190,655		190,655
	Subtotal Maintenance & Oper	ations						30,250	30,250
	Subtotal Payroll Related Costs			3,064,483	3,064,483			2,848,240	2,848,240
	Total of Objective	128.4646	11,803,687	3,064,483	14,868,170	111.5781	10,473,581	2,878,490	13,352,071
INSTRUCTION TOTAL									
COLLEGE OF LIBERAL ARTS	Fac Salaries	243.4206	17,908,475		17,908,475	240.8305	18,103,501		18,103,501
	TA Salaries	0.0000	502,650		502,650	0.0000	595,500		595,500
	A&P Salaries	11.7610	1,264,455		1,264,455	10.4610	1,038,052		1,038,052
	Classified Salaries	49.7209	2,053,934		2,053,934	43.7846	1,795,915		1,795,915
	Wages Expense		137,294		137,294	0.0000	35,697		35,697
	Maintenance & Operations					0.0000		219,211	219,211
	Payroll Related Costs			6,136,682	6,136,682	0.0000		6,261,184	6,261,184
	Subtotal	304.9025	21,866,808	6,136,682	28,003,490	295.0761	21,568,665	6,480,395	28,049,060
COLLEGE OF SCIENCE	Fac Salaries	101.4189	10,695,906		10,695,906	101.6340	10,780,478		10,780,478
	TA Salaries		3,507,085		3,507,085	0.0000	3,507,085		3,507,085
	A&P Salaries	7.0707	1,119,735		1,119,735	7.8840	1,180,442		1,180,442
	Classified Salaries	41.8260	2,004,809		2,004,809	40.5201	1,941,899		1,941,899
	Wages Expense		14,108		14,108	0.0000	9,541		9,541
	Payroll Related Costs			3,706,257	3,706,257	0.0000		3,738,882	3,738,882
	Subtotal	150.3156	17,341,643	3,706,257	21,047,900	150.0381	17,419,445	3,738,882	21,158,327
COLLEGE OF BUSINESS	Fac Salaries	80.2802	12,313,092		12,313,092	82.0000	12,377,327		12,377,327
	TA Salaries		1,146,046		1,146,046	0.0000	1,108,472		1,108,472
	A&P Salaries	16.0000	2,951,054		2,951,054	16.2500	3,014,518		3,014,518
	Classified Salaries	29.9300	1,163,149		1,163,149	27.8242	1,104,390		1,104,390
	Wages Expense		35,409		35,409	0.0000	32,298		32,298
	Payroll Related Costs			3,611,415	3,611,415			3,821,886	3,821,886
	Subtotal	126.2102	17,608,750	3,611,415	21,220,165	126.0742	17,637,005	3,821,886	21,458,891
COLLEGE OF ENGINEERING	Fac Salaries	114.8721	15,363,639		15,363,639	110.3625	14,821,797		14,821,797
	TA Salaries		3,305,869		3,305,869		3,026,912		3,026,912
	A&P Salaries	12.2480	2,066,807		2,066,807	11.2823	1,960,362		1,960,362
	Classified Salaries	30.1071	1,534,463		1,534,463	41.0744	2,093,097		2,093,097
	Wages Expense		54,633		54,633		50,260		50,260
	Payroll Related Costs			4,385,852	4,385,852			4,400,327	4,400,327

		FY22				FY23			
			Salaries &	Other			Salaries &	Other	
	Subtotal	FTE	Wages	Expenses	Total	FTE	Wages	Expenses	Total
	Subtotal	157.2272	22,325,411	4,385,852	26,711,263	162.7192	21,952,428	4,400,327	26,352,755
COLLEGE OF ARCHITECTURE PLANNING AND									
PUBLIC AFFAIRS	Fac Salaries	38.3340	3,420,942		3,420,942	37.7350	3,366,489		3,366,489
TOBLE ATTAINS	TA Salaries	30.3340	148,431		148,431	37.7330	224,931		224,931
	A&P Salaries	4.8500	461,969		461,969	4.8500	470,064		
	Classified Salaries	9.2339	436,769						470,064
		9.2339	10.000-00		436,769	13.0836	647,363		647,363
	Wages Expense		86,253	4 340 550	86,253		9,753		9,753
	Payroll Related Costs Subtotal	52.4179	4,554,364	1,218,558	1,218,558	55.6686	4 710 600	1,309,296	1,309,296
	Subtotal	52.4179	4,554,364	1,218,558	5,772,922	55.6686	4,718,600	1,309,296	6,027,896
SCHOOL OF SOCIAL WORK	Fac Salaries	25.4400	2,299,338		2,299,338	29.0000	2,579,483		2,579,483
	A&P Salaries	10.0000	1,195,364		1,195,364	10.0000	1,203,044		1,203,044
	Classified Salaries	13.0000	540,180		540,180	11.0000	509,740		509,740
	Wages Expense		4,850		4,850	22.0000	4,850		4,850
	Payroll Related Costs		.,000	1,125,981	1,125,981		1,050	1,169,144	1,169,144
	Subtotal	48.4400	4,039,732	1,125,981	5,165,713	50.0000	4,297,117	1,169,144	5,466,261
							1,257,227	2,203,211	3,100,201
COLLEGE OF NURSING	Fac Salaries	82.1584	6,650,624		6,650,624	84.4304	6,798,902		6,798,902
	A&P Salaries	5.6000	1,284,965		1,284,965	5.6000	1,340,712		1,340,712
	Payroll Related Costs			2,151,289	2,151,289	0.0000		2,164,742	2,164,742
	Subtotal	87.7584	7,935,589	2,151,289	10,086,878	90.0304	8,139,614	2,164,742	10,304,356
COLLEGE OF EDUCATION	Fac Salaries	31.9565	3,246,794		3,246,794	35.2699	3,389,822		3,389,822
COLLEGE OF EDUCATION	TA Salaries	31.3303	58,658		58,658	33.2033	58,658		58,658
	A&P Salaries	4.8146	619,289		619,289	4.8337	677,289		677,289
	Classified Salaries	15.3244	608,324		608,324	15.3244	616,388		616,388
	Wages Expense	13.3244	21,534		21,534	13.3244	26,555		
	Payroll Related Costs		21,334	1,356,725	1,356,725		20,555	1 245 552	26,555
	Subtotal	52.0955	4,554,599	1,356,725	5,911,324	55.4280	4,768,712	1,345,553 1,345,553	1,345,553 6,114,265
	Subtotui	32.0333	4,554,555	1,330,723	3,311,324	33.4280	4,708,712	1,343,333	0,114,203
FORT WORTH RIVERBEND CAMPUS	A&P Salaries	3.0000	209,060		209,060	3.0000	209,060		209,060
	Classified Salaries	1.0000	51,125		51,125	1.0000	51,125		51,125
	Wages Expense		143		143		143		143
	Payroll Related Costs			91,316	91,316			91,316	91,316
	Subtotal	4.0000	260,328	91,316	351,644	4.0000	260,328	91,316	351,644
HONORS CO_LEGE	A&P Salaries	1.0000	98.097		98,097	1.0000	00.007		00.007
HONORS COLLEGE	Classified Salaries	6.0000	306,283				98,097		98,097
	Wages Expense	0.0000	13,694		306,283	6.0000	306,283		306,283
	Payroll Related Costs		13,094	140.000	13,694		12,800	450.070	12,800
	Subtotal	7.0000	418,074	149,983	149,983 568,057	7.0000	417.100	150,878	150,878
	Subtotal	7.0000	418,074	149,963	308,057	7.0000	417,180	150,878	568,058
GRADUATE SCHOOL	A&P Salaries	2.0000	208,261		208,261	2.0000	208,261		208,261
	Classified Salaries	1.0000	52,266		52,266	0.9917	51,833		51,833
	Payroll Related Costs			76,249	76,249		•	76,683	76,683
	Subtotal	3.0000	260,527	76,249	336,776	2.9917	260,094	76,683	336,777
INTERDEPARTMENTAL INSTRUCTION	Fac Salaries	25 1207	2.072.042		2.072.242				
THE THE PROPERTY OF THE PROPER	A&P Salaries	25.1397 41.5646	2,972,043	0	2,972,043	10.9450	1,702,651	0	1,702,651
	DOL Dalaties	41.5646	4,796,729	0	4,796,729	42.4899	4,868,728	0	4,868,728

		FY22					FY23				
			Salaries &	Other	194		Salaries &	Other			
		FTE	Wages	Expenses	Total	FTE	Wages	Expenses	Total		
	Classified Salaries	60.7603	3,827,300	0	3,827,300	57.1432	3,711,547	0	3,711,547		
	Wages Expense	1.0000	207,615	0	207,615	1.0000	190,655	0	190,655		
	Maintenance & Operations		0	0	0	0.0000	0	30,250	30,250		
	Payroll Related Costs		0	3,064,483	3,064,483	0.0000	0	2,848,240	2,848,240		
	Subtotal	128.4646	11,803,687	3,064,483	14,868,170	111.5781	10,473,581	2,878,490	13,352,071		
INSTRUCTION TOTAL	Subtotal Fac Salaries	743.0204	74,870,853		74,870,853	732.2073	73,920,450		73,920,450		
	Subtotal TA Salaries	0.0000	8,668,739		8,668,739	0.0000	8,521,558		8,521,558		
	Subtotal A&P Salaries	119.9089	16,275,785		16,275,785	119.6509	16,268,629		16,268,629		
	Subtotal Classified Salaries	257.9026	12,578,602		12,578,602	257.7462	12,829,580		12,829,580		
	Subtotal Wages Expense	1.0000	575,533		575,533	1.0000	372,552		372,552		
	Subtotal Maintenance & Operat	tions		0	0			249,461	249,461		
	Subtotal Payroll Related Costs Total of Objective	1,121.8319	112,969,512	27,074,790 27,074,790	27,074,790	1,110.6044	111,912,769	27,378,131 27,627,592	27,378,131		
LIBRARY	Total of Objective	1,121.0319	112,303,312	27,074,730	140,044,302	1,110.0044	111,912,769	27,027,392	133,340,361		
200164 LIBRARY - OPERATIONS	A&P Salaries	16.0000	1,487,425		1,487,425	15.0000	1,470,552		1,470,552		
200104 LIBRARY - OPERATIONS	Classified Salaries	10.0000	472,001		472,001	11.0000	543,388		543,388		
	Wages Expense	10.0000	40,036		40,036	11.0000	13,286		13,286		
	Payroll Related Costs		40,030	604,061	604,061		13,200	576,297	576,297		
	Subtotal	26.0000	1,999,462	604,061	2,603,523	26.0000	2,027,226	576,297	2,603,523		
	=	20.0000	1,333,402		2,003,323	20.0000	2,027,220	370,237	2,003,323		
LIBRARY	Subtotal A&P Salaries	16.0000	1,487,425		1,487,425	15.0000	1,470,552		1,470,552		
	Subtotal Classified Salaries	10.0000	472,001		472,001	11.0000	543,388		543,388		
	Subtotal Wages Expense		40,036		40,036		13,286		13,286		
	Subtotal Payroll Related Costs			604,061	604,061			576,297	576,297		
	Total of Objective	26.0000	1,999,462	604,061	2,603,523	26.0000	2,027,226	576,297	2,603,523		
SPECIAL ITEMS INSTRUCTIONAL SUPPORT											
200130 CENTER FOR MEX-AMERICAN STUDIE	Fac Salaries		15,000		15,000		15,000		15,000		
	A&P Salaries	1.0000	117,494		117,494	1.0000	127,494		127,494		
	Classified Salaries	1.8800	89,777		89,777	1.4750	79,416		79,416		
	Wages Expense		11,639		11,639		12,000		12,000		
	Payroll Related Costs			69,260	69,260			69,260	69,260		
	Subtotal	2.8800	233,910	69,260	303,170	2.4750	233,910	69,260	303,170		
SPECIAL ITEMS INSTRUCTIONAL SUPPORT	Subtotal Fac Salaries		15,000		15,000		15,000		15,000		
	Subtotal A&P Salaries	1.0000	117,494		117,494	1.0000	127,494		127,494		
	Subtotal Classified Salaries	1.8800	89,776		89,776	1.4750	79,416		79,416		
	Subtotal Wages Expense		11,639		11,639		12,000		12,000		
	Subtotal Payroll Related Costs	100		69,260	69,260			69,260	69,260		
	Total of Objective	2.8800	233,909	69,260	303,169	2.4750	233,910	69,260	303,170		
RESEARCH ELEMENT											
200014 ANIMAL CARE PERSONNEL ACCOUNT	A&P Salaries	1.0000	63,034		63,034	1.0000	63,034		63,034		
	Classified Salaries	2.0000	74,481		74,481	2.0000	79,081		79,081		
	Wages Expense		8,872		8,872		5,000		5,000		
	Payroll Related Costs			53,588	53,588			54,873	54,873		

	_		FY2	22		FY23				
	_		Salaries &	Other			Salaries &	Other		
	_	FTE	Wages	Expenses	Total	FTE	Wages	Expenses	Total	
	Subtotal	3.0000	146,387	53,588	199,975	3.0000	147,115	54,873	201,988	
200015 CENTER FOR RENEWABLE ENERGY (C	Fac Salaries	0.9887	148,731		148,731	0.9887	146,477		146,477	
	A&P Salaries	0.2197	19,058		19,058	0.2197	19,058		19,058	
	Classified Salaries	0.1930	8,848		8,848	0.1930	8,848		8,848	
	Wages Expense		14,900		14,900		14,900		14,900	
	Maintenance & Operations							2,116	2,116	
	Payroll Related Costs			49,456	49,456			49,594	49,594	
	Subtotal	1.4014	191,537	49,456	240,993	1.4014	189,283	51,710	240,993	
200099 CENTER FOR HIGH ENERGY PHYSICS	Fac Salaries	2.0922	288,943		288,943	2.0879	290,144		290,144	
	Classified Salaries	1.0340	50,917		50,917	1.0340	50,917		50,917	
	Wages Expense		333		333		333		333	
	Payroll Related Costs			87,311	87,311			87,764	87,764	
	Subtotal	3.1262	340,193	87,311	427,504	3.1219	341,394	87,764	429,158	
	For Saladay	4.0705	452 424		450 404					
200125 MECICAL IMAGING AND DIAGNOSTIC	Fac Salaries	1.0705	163,421		163,421	1.0705	165,921		165,921	
	Classified Salaries	0.1400	6,231		6,231	0.1332	6,232		6,232	
	Payroll Related Costs Subtotal	1.2105	169,652	41,077	41,077	1 2027	472.452	41,679	41,679	
	Subtotal =	1.2105	169,652	41,077	210,729	1.2037	172,153	41,679	213,832	
200167 CTR FOR GREATER SW STUDIES &	Classified Salaries	0.5000	18,210		18,210	0.5000	10 211		10 211	
200107 CTR FOR GREATER SW STODIES &	Payroll Related Costs	0.3000	10,210	13,146	13,146	0.5000	18,211	2.110	18,211	
	Subtotal	0.5000	18,210	13,146	31,356	0.5000	18,211	3,116	3,116 21,327	
	=	0.5000	10,210	=======================================	31,330	0.5000	18,211	3,110	21,327	
200169 NANOFAB LABORATORY	Classified Salaries	6.0000	461,189		461,189	6.0000	461,190		461,190	
	Wages Expense	0.0000	22,651		22,651	0.0000	25,000		25,000	
	Travel Expense		,	100,187	100,187		23,000	100,187	100,187	
	Payroll Related Costs			157,325	157,325			157,713	157,713	
	Subtotal	6.0000	483,840	257,512	741,352	6.0000	486,190	257,900	744,090	
	-									
200202 CORE RESEARCH FUND PROV	Fac Salaries		152,439		152,439					
	Subtotal		152,439		152,439					
	_									
200205 CORE RESEARCH FUND-ART	TA Salaries		15,633		15,633					
	Wages Expense						15,633		15,633	
	Payroll Related Costs							469	469	
	Subtotal		15,633		15,633		15,633	469	16,102	
200206 CORE RESEARCH FUND COMMA	Wages Expense		16.076		16.076		16.076		45.075	
200206 CORE RESEARCH FUND-COMM	Wages Expense Subtotal		16,076 16,076		16,076 16,076		16,076 16,076		16,076 16,076	
	=		10,070		10,070		10,070		10,076	
200207 CORE RESEARCH FUND-LING	TA Salaries		31,122		31,122					
EGGEOT COME NEGET MONTON ENTO	Subtotal		31,122		31,122					
	-				,					
200208 CORE RESEARCH FUND-CHEM	Classified Salaries	1.8390	133,074		133,074	1.8390	133,075		133,075	
	Payroll Related Costs			38,319	38,319		•	38,832	38,832	
	Subtotal	1.8390	133,074	38,319	171,393	1.8390	133,075	38,832	171,907	
	_								_, _,	
200209 CORE RESEARCH FUND-PHYS	Fac Salaries	1.0000	98,339		98,339	1.0000	98,339		98,339	

			FY2	22		FY23				
			Salaries &	Other			Salaries &	Other		
		FTE	Wages	Expenses	Total	FTE	Wages	Expenses	Total	
	Classified Salaries	1.9780	113,035		113,035	1.9780	113,036		113,036	
	Payroll Related Costs	2.0700	244 274	70,956	70,956	2.0700	244 275	71,204	71,204	
	Subtotal	2.9780	211,374	70,956	282,330	2.9780	211,375	71,204	282,579	
200210 CORE RESEARCH FUND-PSYC	Wages Expense		16,209		16,209		16,209		16,209	
	Payroll Related Costs			2,431	2,431			2,431	2,431	
	Subtotal		16,209	2,431	18,640		16,209	2,431	18,640	
200211 CORE RESEARCH FUND-CIVIL	Fac Salaries	8.9934	1,191,679		1,191,679	6.6286	977,410		977,410	
	Payroll Related Costs			295,359	295,359			222,312	222,312	
	Subtotal	8.9934	1,191,679	295,359	1,487,038	6.6286	977,410	222,312	1,199,722	
200212 CORE RESEARCH FUND-MAE	Fac Salaries	8.8214	1,454,096		1,454,096	9.7130	1,363,062		1,363,062	
	Classified Salaries	2.7950	183,255		183,255	3.8114	249,011		249,011	
	Payroll Related Costs			394,392	394,392			437,908	437,908	
	Subtotal	11.6164	1,637,351	394,392	2,031,743	13.5244	1,612,073	437,908	2,049,981	
200213 CORE RESEARCHFUND-EE	Fac Salaries	2.3302	399,823		399,823	4.0802	583,332		583,332	
	Classified Salaries	0.3333	17,510		17,510	0.3333	17,510		17,510	
	Payroll Related Costs			98,998	98,998			175,942	175,942	
	Subtotal	2.6635	417,333	98,998	516,331	4.4135	600,842	175,942	776,784	
200214 CORE RESEARCH FUND-MSE	Fac Salaries					1.0590	132,488		132,488	
	Classified Salaries	0.7686	43,680		43,680	1.0000	58,000		58,000	
	Wages Expense		37,339		37,339		26,819		26,819	
	Payroll Related Costs			16,491	16,491			53,770	53,770	
	Subtotal	0.7686	81,019	16,491	97,510	2.0590	217,307	53,770	271,077	
200215 CORE RESEARCH FUND-SUPA	Wages Expense		37,098		37,098					
	Subtotal		37,098		37,098					
200216 CORE RESEARCH FUND-SW	Wages Expense		55,016		55,016		55,016		55,016	
	Subtotal		55,016		55,016		55,016		55,016	
200217 CORE RESEARCH FUND-ARCH	Wages Expense		35,100		35,100					
	Subtotal		35,100		35,100					
200219 CORE RESEARCH FUND-EDUC	Wages Expense		28,000		28,000		28,000		28,000	
	Payroll Related Costs			2,800	2,800			2,800	2,800	
	Subtotal		28,000	2,800	30,800		28,000	2,800	30,800	
200221 CORE RESEARCH FUND-BIOL	Fac Salaries	0.1822	16,851		16,851	0.1774	16,851		16,851	
	Classified Salaries	2.0000	99,798		99,798	2.0000	99,798		99,798	
	Payroll Related Costs			36,849	36,849			37,486	37,486	
	Subtotal	2.1822	116,649	36,849	153,498	2.1774	116,649	37,486	154,135	
200226 CORE RES FUND-FACULTY MATH	Fac Salaries	9.5771	1,031,589		1,031,589	9.5480	1,031,410		1,031,410	
	Payroll Related Costs	-		255,148	255,148			252,271	252,271	
	Subtotal	9.5771	1,031,589	255,148	1,286,737	9.5480	1,031,410	252,271	1,283,681	

FY22 FY23 Salaries & Other Salaries & Other FTE Wages Total FTE **Expenses** Wages Expenses Total 200230 CORE RES FUND-FACULTY CSE Fac Salaries 10.5974 1,421,423 1,421,423 10.1376 1,398,151 1.398.151 A&P Salaries 0.1500 40,273 40,273 0.1500 40,273 40.273 Classified Salaries 1.0000 40,000 40,000 **Payroll Related Costs** 340.252 340.252 342,129 342,129 Subtotal 10.7474 1,461,696 340,252 1,801,948 11.2876 1,478,424 342,129 1,820,553 200357 CORE RES FUND-PLANNING ARCH Wages Expense 16,380 16.380 16,380 Subtotal 16,380 200358 CORE RES FUND-LANDSCAPE ARCH Wages Expense 21.060 21,060 Subtotal 21.060 21,060 Wages Expense 8,452 211208 CORE OIC-GRA Wages 8,452 8,452 8.452 Subtotal 8,452 8,452 8,452 8,452 Wages Expense 211210 CORE RESEARCH FUND - ARCH GRA 35,100 35,100 **Payroll Related Costs** 3.510 3,510 Subtotal 35,100 3,510 38,610 Wages Expense 211211 CORE RES FUND - LARC GRA 21,060 21.060 **Payroll Related Costs** 2,106 2,106 Subtotal 21,060 2,106 23,166 211212 CORE RES FUND-PAPL GRA SALARIE Wages Expense 53,478 53,478 **Payroll Related Costs** 5,348 5,348 Subtotal 53,478 5,348 58,826 Fac Salaries 3,300,000 260000 NRUF-Texas Tier 1 Research 3,300,000 3,300,000 3,300,000 Maintenance & Operations 3,000,000 3,000,000 2,400,000 2,400,000 Subtotal 3,300,000 3,000,000 6,300,000 3,300,000 2,400,000 5,700,000 Fac Salaries 280002 Center for Entrep Econ Dev VPR 600,000 1.0000 600,000 99.407 99,407 **TA Salaries** 200,000 200,000 15,000 15,000 A&P Salaries 500,000 500,000 2.4500 623,923 623,923 Classified Salaries 200,000 200,000 Wages Expense 250,000 250,000 46,200 46,200 Maintenance & Operations 850,365 850,365 **Payroll Related Costs** 115,105 115.105 Subtotal 1,750,000 1,750,000 3.4500 784,530 965,470 1,750,000 RESEARCH ELEMENT **Subtotal Fac Salaries** 45.6531 10,267,334 10,267,334 47.4909 9,602,992 9,602,992 **Subtotal TA Salaries** 246,755 246,755 15,000 15,000 Subtotal A&P Salaries 1.3697 622,365 622,365 2.8197 683.254 683,254 Subtotal Classified Salaries 19.5809 1,410,228 1,410,228 21.8219 1,334,909 1,334,909 Subtotal Wages Expense 567,486 567,486 367,276 367,276 3,000,000 **Subtotal Maintenance & Operations** 3,000,000 3,252,481 3,252,481 **Subtotal Travel Expense** 100,187 100,187 100,187 100,187 **Subtotal Payroll Related Costs** 1,953,898 1,953,898 2,158,362 2,158,362 **Total of Objective** 66.6037 13,114,168 5,054,085 18,168,253 72.1325 12,003,431 5,511,030 17,514,461

			FY2	2		FY23				
		Date The	Salaries &	Other	7 32		Salaries &	Other		
		FTE	Wages	Expenses	Total	FTE	Wages	Expenses	Total	
SPECIAL ITEMS RESEARCH										
200190 UTA Research Institute (UTARI)	A&P Salaries	14.7857	1,511,847		1,511,847	14.4200	1,490,894		1,490,894	
	Classified Salaries	10.0000	593,039		593,039	10.0000	613,858		613,858	
	Maintenance & Operations			8,330	8,330			3,295	3,295	
	Payroll Related Costs			604,431	604,431			610,809	610,809	
	Subtotal	24.7857	2,104,886	612,761	2,717,647	24.4200	2,104,752	614,104	2,718,856	
SPECIAL ITEMS RESEARCH	Subtotal A&P Salaries	14.7857	1,511,847		1,511,847	14.4200	1,490,894		1,490,894	
	Subtotal Classified Salaries	10.0000	593,039		593,039	10.0000	613,858		613,858	
	Subtotal Maintenance & Opera	ations		8,330	8,330			3,295	3,295	
	Subtotal Payroll Related Costs			604,431	604,431			610,809	610,809	
	Total of Objective	24.7857	2,104,886	612,761	2,717,647	24.4200	2,104,752	614,104	2,718,856	
SPECIAL ITEMS PUBLIC SERVICE										
200162 INSTITUTE OF URBAN STUDIES	A&P Salaries	1.1500	93,711		93,711					
	Classified Salaries	2.1580	96,782		96,782					
	Wages Expense		13,530		13,530					
	Maintenance & Operations			11,768	11,768					
	Travel Expense			3,000	3,000					
	Payroll Related Costs		10000	73,380	73,380					
	Subtotal	3.3080	204,023	88,148	292,171					
200163 RURAL HOSPITAL OUTREACH PROGRA	Fac Salaries		1,300,000		1,300,000	2.0000	554,893		554,893	
	A&P Salaries					1.0000	75,000		75,000	
	Classified Salaries					1.0000	147,100		147,100	
	Wages Expense						164,100		164,100	
	Maintenance & Operations			500,000	500,000			800,000	800,000	
	Travel Expense							50,000	50,000	
	Payroll Related Costs		1 200 000	200,000	200,000	4 0000	044.003	208,907	208,907	
	Subtotal		1,300,000	700,000	2,000,000	4.0000	941,093	1,058,907	2,000,000	
200510 INSTITUE OF URBAN STUDIES	A&P Salaries					1.1500	93,711		93,711	
	Classified Salaries					2.1580	97,881		97,881	
	Wages Expense						13,530		13,530	
	Maintenance & Operations							15,047	15,047	
	Payroll Related Costs					3.3080	205 422	72,003	72,003	
	Subtotal					3.3080	205,122	87,050	292,172	
SPECIAL ITEMS PUBLIC SERVICE	Subtotal Fac Salaries		1,300,000		1,300,000	2.0000	554,893		554,893	
	Subtotal A&P Salaries	1.1500	93,711		93,711	2.1500	168,711		168,711	
	Subtotal Classified Salaries	2.1580	96,782		96,782	3.1580	244,981		244,981	
	Subtotal Wages Expense		13,530		13,530		177,630		177,630	
	Subtotal Maintenance & Opera	ations		511,768	511,768			815,047	815,047	
	Subtotal Travel Expense			3,000	3,000			50,000	50,000	
	Subtotal Payroll Related Costs Total of Objective	3.3080	1,504,023	273,380 788,148	273,380 2,292,171	7.3080	1,146,215	280,910 1,145,957	280,910	
	= =	3.3000	1,304,023	700,148	2,232,1/1	7.3060	1,140,215	1,145,557	2,232,172	

INSTITUTIONAL SUPPORT

	_		FY2	2		FY23				
			Salaries &	Other			Salaries &	Other		
	_	FTE	Wages	Expenses	Total	FTE	Wages	Expenses	Total	
200001 PRESIDENTS OFFICE	A&P Salaries	5.1360	734,586		734,586	5.1099	734,566		734,566	
200001 PRESIDENTS OFFICE	Classified Salaries	1.0000	60,049		60,049	1.0000	60,049		60,049	
	Wages Expense	1.0000	198,232		198,232	1.0000			· ·	
	•		196,232	44 742			198,232	44.742	198,232	
	Maintenance & Operations Payroll Related Costs			44,742	44,742			44,742	44,742	
	Subtotal	6.1360	992,867	190,205 234,947	190,205 1,227,814	6.1099	992,847	190,225 234,967	190,225 1,227,814	
	=	0.1300	332,807	234,347	1,227,814	0.1099	332,647	234,907	1,227,814	
200003 OFF CE OF THE PROVOST	A&P Salaries	2.0000	568,976		568,976	3.0000	731,171		731,171	
	Classified Salaries	1.0000	62,000		62,000	1.0000	52,000		52,000	
	Maintenance & Operations			42,710	42,710			3,924	3,924	
	Payroll Related Costs			107,091	107,091			145,365	145,365	
	Subtotal	3.0000	630,976	149,801	780,777	4.0000	783,171	149,289	932,460	
200012 VICE PRECIDENT FOR RECEARCH	A&P Salaries	2,0000	262.057		262.057	4.0500	224.475			
200013 VICE PRESIDENT FOR RESEARCH		2.0000	363,857		363,857	1.8500	331,175		331,175	
	Classified Salaries	1.0000	46,940		46,940					
	Wages Expense						59,170	Decision Festivation	59,170	
	Maintenance & Operations							22,003	22,003	
	Payroll Related Costs	2.0000	410.707	94,522	94,522	1 0500	200 215	70,222	70,222	
	Subtotal	3.0000	410,797	94,522	505,319	1.8500	390,345	92,225	482,570	
200017 CFO Salaries	A&P Salaries	2.0000	473,440		473,440	1.9730	474,476		474,476	
	Wages Expense		85,348		85,348		85,348		85,348	
	Payroll Related Costs			74,532	74,532			73,495	73,495	
	Subtotal	2.0000	558,788	74,532	633,320	1.9730	559,824	73,495	633,319	
200018 OFFICE OF BUDGETS & PLANNING	A&P Salaries	2.0120	226,931		226,931	2.0120	226,931		226,931	
200018 OFFICE OF BODGETS & FLANKING	Classified Salaries	5.8900	404,214		404,214	5.8740	403,064		403,064	
	Payroll Related Costs	3.8300	404,214	182,569	182,569	3.6740	403,064	102 710	*	
	Subtotal	7.9020	631,145	182,569	813,714	7.8860	629,995	183,719 183,719	183,719 813,714	
	=	7.5020	031,143	182,303	813,714	7.8800	029,993	105,719	813,/14	
200020 OFFICE OF V.P. FOR ADMINISTRAT	A&P Salaries	2.0400	408,357		408,357	2.0400	396,326		396,326	
	Classified Salaries	0.9500	40,209		40,209	1.1695	48,766		48,766	
	Payroll Related Costs			104,937	104,937			108,410	108,410	
	Subtotal	2.9900	448,566	104,937	553,503	3.2095	445,092	108,410	553,502	
200021 PAYROLL SERVICES	A&P Salaries	3.0000	298,910		298,910	3.0000	200 011		200.044	
200021 PATROLL SERVICES	Classified Salaries	8.0000	451,478				298,911		298,911	
	Wages Expense	8.0000	10,009		451,478 10,009	8.0000	459,076		459,076	
	Payroll Related Costs		10,009	245 454			8,257		8,257	
	Subtotal	11.0000	760,397	246,454 246,454	246,454	11 0000	700 244	240,607	240,607	
	Subtotal	11.0000	760,397	246,454	1,006,851	11.0000	766,244	240,607	1,006,851	
200022 OFFICE OF HUMAN RESOURCES	A&P Salaries	2.9075	360,467		360,467	7.0000	768,285		768,285	
	Classified Salaries	25.7322	1,366,605		1,366,605	17.8444	985,455		985,455	
	Payroll Related Costs			586,308	586,308		,	559,639	559,639	
	Subtotal	28.6397	1,727,072	586,308	2,313,380	24.8444	1,753,740	559,639	2,313,379	
200024 PURCHASING OFFICE	A&P Salaries	4.0000	348,553		348,553	2.0000	207.056	46	207.000	
	Classified Salaries	20.0000	943,478				207,066		207,066	
	Wages Expense	20.0000	ACC 1010		943,478	9.0000	481,517		481,517	
	wages expense		15,849		15,849		14,497		14,497	

		FY22				FY23				
			Salaries &	Other			Salaries &	Other		
		FTE	Wages	Expenses	Total	FTE	Wages	Expenses	Total	
	Payroll Related Costs			457,327	457,327			231,254	231,254	
	Subtotal	24.0000	1,307,880	457,327	1,765,207	11.0000	703,080	231,254	934,334	
200029 UNIVERSITY COMPLIANCE SERVICES	A&P Salaries	1.0000	138,072		138,072	1.0000	138,072		138,072	
	Payroll Related Costs			40,603	40,603			39,432	39,432	
	Subtotal	1.0000	138,072	40,603	178,675	1.0000	138,072	39,432	177,504	
200046 Development Salary	A&P Salaries	24.2570	2,197,793		2,197,793	25.2570	2,286,764		2,286,764	
	Classified Salaries	9.7505	422,721		422,721	11.2005	494,678		494,678	
	Wages Expense		93,437		93,437		101,870		101,870	
	Payroll Related Costs			787,835	787,835			841,486	841,486	
	Subtotal	34.0075	2,713,951	787,835	3,501,786	36.4575	2,883,312	841,486	3,724,798	
200047 OFF INSTITUTIONAL RES PLAN & E	A&P Salaries	5.0000	425,865		425,865	5.0000	425,866		425,866	
	Classified Salaries	3.0000	147,336		147,336	3.0000	147,336		147,336	
	Wages Expense		14,598		14,598		13,469		13,469	
	Payroll Related Costs			173,321	173,321			174,449	174,449	
	Subtotal	8.0000	587,799	173,321	761,120	8.0000	586,671	174,449	761,120	
200049 Salary Univ Comm	A&P Salaries	14.5000	1,221,212		1,221,212	14.5000	1,209,680		1,209,680	
	Classified Salaries	12.0000	766,939		766,939	11.4500	749,285		749,285	
	Wages Expense		12,000		12,000		20,961		20,961	
	Payroll Related Costs			609,609	609,609			578,293	578,293	
	Subtotal	26.5000	2,000,151	609,609	2,609,760	25.9500	1,979,926	578,293	2,558,219	
200050 MAIL SERVICE	A&P Salaries	0.8020	51,889		51,889	1.0000	68,000		68,000	
	Classified Salaries	7.0000	256,902		256,902	5.2000	196,582		196,582	
	Wages Expense						23,894		23,894	
	Maintenance & Operations			63,735	63,735			63,061	63,061	
	Payroll Related Costs			131,179	131,179			117,141	117,141	
	Subtotal	7.8020	308,791	194,914	503,705	6.2000	288,476	180,202	468,678	
200052 INSTITUTIONAL UNALLOCATED	Fac Salaries		31,806		31,806					
	Subtotal		31,806		31,806					
200246 TUITION REBATES	Maintenance & Operations			38,000	38,000			38,000	38,000	
	Subtotal			38,000	38,000			38,000	38,000	
200286 FACULTY AFFAIRS	Fac Salaries		5,000		5,000		5,000		5,000	
	A&P Salaries	2.0000	344,158		344,158	2.0000	354,158		354,158	
	Classified Salaries	1.0000	47,426		47,426	1.0000	47,610		47,610	
	Wages Expense		17,124		17,124		17,124		17,124	
	Payroll Related Costs			105,963	105,963			107,891	107,891	
	Subtotal	3.0000	413,708	105,963	519,671	3.0000	423,892	107,891	531,783	
200340 Office of Legal Affairs-Salary	A&P Salaries	2.3693	408,090		408,090	2.3636	407,473		407,473	
	Classified Salaries	1.8500	90,871		90,871	1.8500	90,871		90,871	
	Payroll Related Costs	4 2402	100.00	129,612	129,612	10105	100.07	130,229	130,229	
	Subtotal	4.2193	498,961	129,612	628,573	4.2136	498,344	130,229	628,573	

		FY22			FY23					
	=		Salaries &	Other			Salaries &	Other		
	_	FTE	Wages	Expenses	Total	FTE	Wages	Expenses	Total	
200367 OFFICE OF REGULATORY SVCS	A&P Salaries	1.0000	119,664		119,664	2.0000	224,680		224,680	
	Classified Salaries	2.0000	108,036		108,036					
	Maintenance & Operations							32,773	32,773	
	Payroll Related Costs	2.0000	007.700	72,193	72,193	2 2000	221.600	59,837	59,837	
	Subtotal	3.0000	227,700	72,193	299,893	2.0000	224,680	92,610	317,290	
200377 Government Relations-Salaries	A&P Salaries	1.0000	307,373		307,373	0.9958	306,082		306,082	
	Payroll Related Costs			51,724	51,724			53,015	53,015	
	Subtotal	1.0000	307,373	51,724	359,097	0.9958	306,082	53,015	359,097	
200378 VP University Advancement	A&P Salaries	2.0000	129,745		129,745					
	Wages Expense		248		248					
	Payroll Related Costs			41,477	41,477					
	Subtotal	2.0000	129,993	41,477	171,470					
200395 Accounting Services	A&P Salaries	5.0000	529,279		529,279	5.6387	593,157		593,157	
200393 Accounting Services	Classified Salaries	12.0000	723,244		723,244	13.0000	764,570		764,570	
	Wages Expense	12.0000	728		728	13.0000	3,023		3,023	
	Payroll Related Costs		720	385,705	385,705		3,023	418,458	418,458	
	Subtotal	17.0000	1,253,251	385,705	1,638,956	18.6387	1,360,750	418,458	1,779,208	
200206 Stugget Business Semises	A&P Salaries	1.0000	72,980		72,980	0.2627	18,548		18,548	
200396 Stucent Business Services	Classified Salaries	7.0000	313,046		313,046	7.0271	320,781		320,781	
	Wages Expense	7.0000	31,613		31,613	7.0271	79,835		79,835	
	Payroll Related Costs		31,013	141,489	141,489		75,033	139,965	139,965	
	Subtotal	8.0000	417,639	141,489	559,128	7.2898	419,164	139,965	559,129	
	=									
200397 Grant Accounting	A&P Salaries	1.0000	77,580		77,580	1.0000	77,580		77,580	
	Classified Salaries	8.0000	489,724		489,724	8.0000	489,724		489,724	
	Wages Expense		15,565		15,565		13,206		13,206	
	Payroll Related Costs		500.050	180,480	180,480			182,839	182,839	
	Subtotal	9.0000	582,869	180,480	763,349	9.0000	580,510	182,839	763,349	
200405 VP Civersity, Equity, Inc Salary	A&P Salaries	4.0000	633,080		633,080	3.9100	625,931		625,931	
	Payroll Related Costs			136,240	136,240			143,389	143,389	
	Subtotal	4.0000	633,080	136,240	769,320	3.9100	625,931	143,389	769,320	
200406 Office of Sustainability	A&P Salaries	1.0000	114,389		114,389	0.8000	116,000		116,000	
	Classified Salaries	1.0000	46,125		46,125	1.0000	46,125		46,125	
	Payroll Related Costs			43,184	43,184			42,744	42,744	
	Subtotal	2.0000	160,514	43,184	203,698	1.8000	162,125	42,744	204,869	
200407 Research Admin Personnel E&G	A&P Salaries	1.0000	164,465		164,465	1.0000	164,465		164,465	
200407 Research Admin Personner Laco	Maintenance & Operations	1.0000	104,403		104,403	1.0000	104,403	35,749	35,749	
	Payroll Related Costs			38,989	38,989			39,826	39,826	
	Subtotal	1.0000	164,465	38,989	203,454	1.0000	164,465	75,575	240,040	
200417 Disbursements Salaries E&G	A&P Salaries					1,0000	77.614		77.614	
200411 DISDRIVELLIGHTS 2019LIGS EWG	Classified Salaries					1.0000	77,614		77,614	
	Payroll Related Costs					10.0000	420,367		420,367	
	r ayroli helateu Costs							192,646	192,646	

		FY22					FY23				
			Salaries &	Other			Salaries &	Other			
		FTE	Wages	Expenses	Total	FTE	Wages	Expenses	Total		
	Subtotal					11.0000	497,981	192,646	690,627		
INSTITUTIONAL SUPPORT	Subtotal Fac Salaries		36,806		36,806		5,000		5,000		
	Subtotal A&P Salaries	92.0238	10,719,711		10,719,711	95.7127	11,262,977		11,262,977		
	Subtotal Classified Salaries	128.1727	6,787,343		6,787,343	116.6155	6,257,856		6,257,856		
	Subtotal Wages Expense		494,751		494,751		638,886		638,886		
	Subtotal Maintenance & Open	ations		189,187	189,187			240,252	240,252		
	Subtotal Payroll Related Costs			5,113,548	5,113,548			5,064,576	5,064,576		
	Total of Objective	220.1965	18,038,611	5,302,735	23,341,346	212.3282	18,164,719	5,304,828	23,469,547		
STUDENT SERVICES											
200030 VICE PRESIDENT FOR STUDENT AFF	A&P Salaries	2.9550	609,341		609,341	2.9450	607,672		607,672		
	Payroll Related Costs			132,530	132,530			134,047	134,047		
	Subtotal	2.9550	609,341	132,530	741,871	2.9450	607,672	134,047	741,719		
200032 New Student Courses Salaries	A&P Salaries	1.0000	83,000		83,000	2.0000	136,040		136,040		
	Classified Salaries	2.8585	142,426		142,426	1.7758	87,618		87,618		
	Payroll Related Costs			72,295	72,295			74,063	74,063		
	Subtotal	3.8585	225,426	72,295	297,721	3.7758	223,658	74,063	297,721		
200033 CAREER SERVICES	A&P Salaries					0.2687	20,155		20,155		
	Classified Salaries	4.7950	213,554		213,554	4.0000	194,000		194,000		
	Payroll Related Costs			83,191	83,191			82,595	82,595		
	Subtotal	4.7950	213,554	83,191	296,745	4.2687	214,155	82,595	296,750		
200034 TESTING SERVICES	A&P Salaries	1.0000	62,525		62,525						
	Classified Salaries	2.0000	68,109		68,109	2.5370	116,919		116,919		
	Wages Expense		240		240		,				
	Payroll Related Costs			54,095	54,095			47,719	47,719		
	Subtotal	3.0000	130,874	54,095	184,969	2.5370	116,919	47,719	164,638		
200035 COUNSELING SERVICES	Classified Salaries	0.7265	29,859		29,859	0.6651	29,930		29,930		
	Payroll Related Costs			11,072	11,072			11,071	11,071		
	Subtotal	0.7265	29,859	11,072	40,931	0.6651	29,930	11,071	41,001		
200036 OFFICE OF INTERNATIONAL EDUCAT	A&P Salaries	1.9580	115,191		115,191	1.9580	126,816		126,816		
	Classified Salaries	1.0000	39,933		39,933	0.7210	31,364		31,364		
	Maintenance & Operations							27	27		
	Payroll Related Costs			56,556	56,556			53,493	53,493		
	Subtotal	2.9580	155,124	56,556	211,680	2.6790	158,180	53,520	211,700		
200037 OFFICE OF STUDENT ENROLLMENT S	A&P Salaries	2.0000	157,147		157,147	2.0000	157,147		157,147		
	Classified Salaries	1.0000	73,621		73,621	1.0000	73,621		73,621		
	Wages Expense		40,512		40,512		35,546		35,546		
	Payroll Related Costs			75,635	75,635			75,517	75,517		
	Subtotal	3.0000	271,280	75,635	346,915	3.0000	266,314	75,517	341,831		
200038 STUDENT FINANCIAL AID	A&P Salaries	11.7850	926,745		926,745	11.7850	920,650		920,650		
	Classified Salaries	20.5699	757,211		757,211	20.5699	792,326		792,326		

	_		FY2	22		FY23				
			Salaries &	Other			Salaries &	Other		
		FTE	Wages	Expenses	Total	FTE	Wages	Expenses	Total	
	Wages Expense		20,633	2000 May 11 1 1 1 1 1 1 1 1 1 1 1 1 1 1 1 1 1	20,633		11,600		11,600	
	Payroll Related Costs Subtotal	32.3549	1 704 590	596,142	596,142	22.2542		626,924	626,924	
	Subtotal	32.3349	1,704,589	596,142	2,300,731	32.3549	1,724,576	626,924	2,351,500	
200039 UNDERGRADUATE RECRUITMENT	A&P Salaries	5.4100	385,724		385,724	5.4100	387,730		387,730	
	Classified Salaries	12.0000	503,290		503,290	12.0000	518,200		518,200	
	Wages Expense		15,614		15,614		12,963		12,963	
	Payroll Related Costs			308,916	308,916			315,022	315,022	
	Subtotal	17.4100	904,628	308,916	1,213,544	17.4100	918,893	315,022	1,233,915	
200040 ARF SALARIES & BENEFITS	A&P Salaries	2.5146	252,916		252.016	2.5146	254 222			
2000-10 AM SALAMES & BENEFITS	Classified Salaries	12.6728	586,673		252,916	2.5146	251,232		251,232	
	Wages Expense	12.0728	29,870		586,673 29,870	11.6728	549,607		549,607	
	Payroll Related Costs		23,870	304,067	304,067		4,330	200.000	4,330	
	Subtotal	15.1874	869,459	304,067	1,173,526	14.1874	805,169	290,088	290,088	
	_		555,155	301,007	1,173,320	14.10/4	803,109	290,088	1,095,257	
200043 OFFICE FOR STUDENTS WITH DISAB	A&P Salaries	1.0000	65,016		65,016	1.2480	96,536		96,536	
	Classified Salaries	1.5333	70,299		70,299	1.0000	48,806		48,806	
	Payroll Related Costs			54,666	54,666			44,658	44,658	
	Subtotal	2.5333	135,315	54,666	189,981	2.2480	145,342	44,658	190,000	
200242 TEXAS WORK STUDY MATCHING	Wages Expense		133,392		133,392		133,392		133,392	
	Subtotal		133,392		133,392		133,392		133,392	
200044 DADENT AND FAMILY CENTED	ARD Calaria	0.0050						•		
200044 PARENT AND FAMILY CENTER	A&P Salaries	0.3250	23,985		23,985	0.3100	23,870		23,870	
	Payroll Related Costs Subtotal	0.3250	23,985	8,697	8,697			8,830	8,830	
	Subtotal =	0.3230	23,985	8,697	32,682	0.3100	23,870	8,830	32,700	
200287 ANALYTICS AND OPERATIONS	A&P Salaries	3.0000	560,812		560,812	3.0000	560,812		560,812	
	Classified Salaries	0.6050	28,151		28,151	0.6050	28,108		28,108	
	Payroll Related Costs			135,093	135,093			134,298	134,298	
	Subtotal	3.6050	588,963	135,093	724,056	3.6050	588,920	134,298	723,218	
200409 Enrollment Mgmt-Systems E&G	A&P Salaries	7.0799	497,820		497,820	6,0000	422.467			
and the systems and	Classified Salaries	24.0200	861,205		861,205	6.0000 24.0200	432,467		432,467	
	Payroll Related Costs	2 110200	001,203	516,928	516,928	24.0200	942,390	F42 F06	942,390	
	Subtotal	31.0999	1,359,025	516,928	1,875,953	30.0200	1,374,857	513,596 513,596	513,596 1,888,453	
	_							320,330	1,000,433	
STUDENT SERVICES	Subtotal A&P Salaries	40.0275	3,740,222		3,740,222	39.4393	3,721,127		3,721,127	
	Subtotal Classified Salaries	83.7810	3,374,331		3,374,331	80.5666	3,412,889		3,412,889	
	Subtotal Wages Expense		240,261		240,261		197,831		197,831	
	Subtotal Maintenance & Oper			2 400 000				27	27	
	Subtotal Payroll Related Costs Total of Objective	123.8085	7,354,814	2,409,883	2,409,883 9,764,697	120.0059	7,331,847	2,411,921 2,411,948	2,411,921 9,743,795	
STAFF BENEFITS	_						.,552,647	= =	3,143,135	
200054 WOFKERS COMPENSATION INSURANCE	Payroll Related Costs			122,077	122.077					
	Subtotal			122,077	122,077					
	_				-					

		FY22			FY23				
			Salaries &	Other			Salaries &	Other	
		FTE	Wages	Expenses	Total	FTE	Wages	Expenses	Total
200055 GROUP INSURANCE PREMIUM SHARIN	Payroll Related Costs			10,500,000	10,500,000			12,000,000	12,000,000
	Subtotal			10,500,000	10,500,000			12,000,000	12,000,000
200057 UNEMPLOYMENT COMPENSATION INSU	Payroll Related Costs			138,821	138,821				
	Subtotal			138,821	138,821				
STAFF BENEFITS	Subtotal Payroll Related Costs Total of Objective			10,760,898	10,760,898 10,760,898			12,000,000	12,000,000 12,000,000
BUILDING MAINTENANCE									
200235 FACILITIES MANAGEMENT BULDG MA	Classified Salaries	24.7500	1,203,620		1,203,620	24.7500	1,204,200		1,204,200
	Wages Expense		25,000		25,000		45,000		45,000
	Maintenance & Operations			1,503,187	1,503,187			1,515,938	1,515,938
	Payroll Related Costs			475,836	475,836			474,715	474,715
	Subtotal	24.7500	1,228,620	1,979,023	3,207,643	24.7500	1,249,200	1,990,653	3,239,853
BUILDING MAINTENANCE	Subtotal Classified Salaries	24.7500	1,203,620		1,203,620	24.7500	1,204,200		1,204,200
	Subtotal Wages Expense		25,000		25,000		45,000		45,000
	Subtotal Maintenance & Operat	tions		1,503,187	1,503,187			1,515,938	1,515,938
	Subtotal Payroll Related Costs	4 10 10 10 10 10 10 10 10 10 10 10 10 10	4 6 6 6	475,836	475,836	10 20 1		474,715	474,715
	Total of Objective	24.7500	1,228,620	1,979,023	3,207,643	24.7500	1,249,200	1,990,653	3,239,853
CUSTODIAL SERVICES									
200236 FACILITIES MGMT CUSTODIAL SER	A&P Salaries	0.7130	65,804		65,804	0.7130	65,804		65,804
	Classified Salaries	7.0000	313,528		313,528	7.0000	331,370		331,370
	Wages Expense	76.0000	1,890,679		1,890,679	68.0000	2,053,709		2,053,709
	Payroll Related Costs		and the second of the second	1,165,123	1,165,123			1,127,490	1,127,490
	Subtotal	83.7130	2,270,011	1,165,123	3,435,134	75.7130	2,450,883	1,127,490	3,578,373
CUSTODIAL SERVICES	Subtotal A&P Salaries	0.7130	65,804		65,804	0.7130	65,804		65,804
	Subtotal Classified Salaries	7.0000	313,528		313,528	7.0000	331,370		331,370
	Subtotal Wages Expense	76.0000	1,890,679		1,890,679	68.0000	2,053,709		2,053,709
	Subtotal Payroll Related Costs			1,165,123	1,165,123			1,127,490	1,127,490
	Total of Objective	83.7130	2,270,011	1,165,123	3,435,134	75.7130	2,450,883	1,127,490	3,578,373
GROUNDS MAINTENANCE									
200237 FACILITIES MGMT GROUNDS	Classified Salaries	1.7500	96,753		96,753	1.7500	96,753		96,753
	Wages Expense	28.0000	863,781		863,781	28.0000	978,794		978,794
	Payroll Related Costs			469,564	469,564			494,460	494,460
	Subtotal	29.7500	960,534	469,564	1,430,098	29.7500	1,075,547	494,460	1,570,007
GROUNDS MAINTENANCE	Subtotal Classified Salaries	1.7500	96,753		96,753	1.7500	96,753		96,753
	Subtotal Wages Expense	28.0000	863,781		863,781	28.0000	978,794		978,794
	Subtotal Payroll Related Costs	20 7505	000.00	469,564	469,564			494,460	494,460
	Total of Objective	29.7500	960,534	469,564	1,430,098	29.7500	1,075,547	494,460	1,570,007

PLANT SUPPORT SERVICES

	_		FY2			FY23				
			Salaries &	Other			Salaries &	Other		
	_	FTE	Wages	Expenses	Total	FTE	Wages	Expenses	Total	
200025 UNIVERSITY POLICE DEPARTMENT	A&P Salaries	2.4940	275,929		275,929	2.4940	275.020		275 020	
200023 DIVIVERSITY POLICE DEPARTIVENT	Classified Salaries	41.5350					275,929		275,929	
		41.5350	3,216,359		3,216,359	41.5350	3,195,474		3,195,474	
	Wages Expense Payroll Related Costs		74,040	1 001 057	74,040		93,187	1 000 100	93,187	
	Subtotal Costs	44.0290	3,566,328	1,081,057 1,081,057	1,081,057 4,647,385	44.0290	3,564,590	1,082,198	1,082,198	
	=	44.0230	3,300,328	1,081,037	4,047,383	44.0290	3,364,390	1,082,198	4,646,788	
200026 KEY CONTROL SHOP	Classified Salaries	3.1000	156,985		156,985	3.1000	156,985		156,985	
	Wages Expense		600		600		600		600	
	Payroll Related Costs			56,201	56,201			56,798	56,798	
	Subtotal	3.1000	157,585	56,201	213,786	3.1000	157,585	56,798	214,383	
	=									
200233 FACILITIES MANAGEMENT ADMINIST	A&P Salaries	7.7844	878,240		878,240	8.6231	927,838		927,838	
	Classified Salaries	9.4000	495,414		495,414	8.4000	443,420		443,420	
	Wages Expense						1,599		1,599	
	Payroll Related Costs			393,872	393,872			394,671	394,671	
	Subtotal	17.1844	1,373,654	393,872	1,767,526	17.0231	1,372,857	394,671	1,767,528	
200234 FAC LITIES MANAGEMENT GEN SERV	A&P Salaries	2.4568	220,546		220,546	2.4568	220,546		220,546	
200254 FAC LITTES WAINAGEWENT GEN SERV	Classified Salaries	10.0000	470,752		470,752	10.0000	470,751		470,751	
	Wages Expense	10.0000	20,000		20,000	10.0000	20,000		20,000	
	Payroll Related Costs		20,000	257,977	257,977		20,000	260,307	260,307	
	Subtotal	12.4568	711,298	257,977	969,275	12.4568	711,297	260,307	971,604	
	=				333,233		122/231	200,007	372,001	
200240 ENVIRONMENTAL HEALTH & SAFETY	A&P Salaries	2.9400	303,624		303,624	2.9400	302,835		302,835	
	Classified Salaries	12.6148	744,349		744,349	12.6148	742,189		742,189	
	Wages Expense						50,122		50,122	
	Maintenance & Operations			39,467	39,467					
	Payroll Related Costs			353,322	353,322			345,617	345,617	
	Subtotal	15.5548	1,047,973	392,789	1,440,762	15.5548	1,095,146	345,617	1,440,763	
200398 Property Mgmt Operating	A&P Salaries	1.1980	68,455		68,455	1.0000	58,000		FR 000	
200398 FIOLETTY Might Operating	Classified Salaries	4.1025	144,898		144,898	4.9025			58,000	
	Wages Expense	4.1023	144,030		144,698	4.9025	176,875		176,875	
	Payroll Related Costs			80,964	80,964		2,990	01 470	2,990	
	Subtotal	5.3005	213,353	80,964	294,317	5.9025	237,865	91,478 91,478	91,478	
	=	5.000	220,000	00,501	251,527	3.3023	237,003	31,476	323,343	
PLANT SUPPORT SERVICES	Subtotal A&P Salaries	16.8732	1,746,794		1,746,794	17.5139	1,785,148		1,785,148	
	Subtotal Classified Salaries	80.7523	5,228,757		5,228,757	80.5523	5,185,694		5,185,694	
	Subtotal Wages Expense		94,640		94,640		168,498		168,498	
	Subtotal Maintenance & Ope	rations		39,467	39,467				•	
	Subtotal Payroll Related Cost			2,223,393	2,223,393			2,231,069	2,231,069	
	Total of Objective	97.6255	7,070,191	2,262,860	9,333,051	98.0662	7,139,340	2,231,069	9,370,409	
UTILITIES										
Unidities										
200238 FACI_ITIES MGMT UTILITIE	Classified Salaries	48.6680	2,224,637		2,224,637	50.6680	2,423,083		2,423,083	
	Wages Expense		167,233		167,233		150,000		150,000	
	Payroll Related Costs			878,793	878,793			933,521	933,521	
	Subtotal	48.6680	2,391,870	878,793	3,270,663	50.6680	2,573,083	933,521	3,506,604	
	_				-		, -,	- 30,022	5,500,004	


		FY22				FY23				
			Salaries &	Other			Salaries &	Other		
	_	FTE	Wages	Expenses	Total	FTE	Wages	Expenses	Total	
200239 FACILITIES MGMT UTILITIE	Utilities Expense	all con-		6,515,896	6,515,896	The second	11 1 12	5,962,264	5,962,264	
	Subtotal			6,515,896	6,515,896			5,962,264	5,962,264	
UTILITIES	Subtotal Classified Salaries	48.6680	2,224,637		2,224,637	50.6680	2,423,083		2,423,083	
	Subtotal Wages Expense		167,233		167,233		150,000		150,000	
	Subtotal Utilities Expense			6,515,896	6,515,896			5,962,264	5,962,264	
	Subtotal Payroll Related Costs			878,793	878,793			933,521	933,521	
	Total of Objective	48.6680	2,391,870	7,394,689	9,786,559	50.6680	2,573,083	6,895,785	9,468,868	
SCHOLARSHIPS AND FELLOWSHIPS										
200247 ELIGIBLE WAIVERS UNDER HB 877	Scholarships & Fellowships Subtotal			3,700 3,700	3,700 3,700			3,700 3,700	3,700 3,700	
200244 FIFTH 5th YR ACCT SCHOLARS	Scholarships & Fellowships Subtotal			20,000	20,000			20,000	20,000	
200252 TEXAS GRANT PROGRAM	Scholarships & Fellowships Subtotal			14,777,293 14,777,293	14,777,293 14,777,293			17,563,312 17,563,312	17,563,312 17,563,312	
SCHOLARSHIPS AND FELLOWSHIPS	Subtotal Scholarships & Fellow Total of Objective	vships		14,800,993 14,800,993	14,800,993 14,800,993			17,587,012 17,587,012	17,587,012 17,587,012	

The University of Texas at Arlington FY23 Budget Educational and General Funds Summary of Expenses and FTEs


EXPENSES	FY22	FY23	Increase (Decrease)
Administration & Professional Salaries	36,381,158	37,107,624	726,466
Classified Salaries	34,469,398	34,557,977	88,579
Faculty Salaries	95,405,487	92,634,893	(2,770,594)
Wages	4,984,569	5,175,462	190,893
Maintenance & Operations	5,251,939	6,076,501	824,562
Travel	103,187	150,187	47,000
Reserve	0	0	0
Payroll Related Costs	54,076,858	55,811,521	1,734,663
Utilities	6,515,896	5,962,264	(553,632)
Debt Service	0	0	0
Scholarships & Fellowships	14,800,993	17,587,012	2,786,019
TOTAL	\$ 251,989,485	\$ 255,063,441	\$ 3,073,956


			Increase
FTEs	FY22	FY23	(Decrease)
Administration & Professional	303.85	309.42	5.57
Classified	676.40	667.10	(9.30)
Faculty	788.67	781.70	(6.97)
Wages	105.00	97.00	(8.00)
TOTAL	1,873.92	1,855.22	(18.70)





			Transfers I	n (Out)			
	Estimated	Budgeted			Excess	Beginning	Ending
VP ADMIN CAMPUS OPERATIONS	Income	Expenses	Debt Service	Other	Income	Balance	Balance
	100 110	100 110					
320002 KEY CONTROL 320003 ENVIORNMENTAL HLTH & SAFETY SV	188,110	188,110	0	0	0	0	0
	1,012,046	1,012,046	0	0	0	0	0
320004 UNIVERSITY DINING SERVICES	1,545,456	1,545,456	0	0	0	0	0
320005 FACILITIES MANAGEMENT SERVICES	6,765,220	6,765,220	0	0	0	0	0
320006 MOTOR POOL	185,275	185,275	0	0	0	0	0
320007 GAS PUMP	300,000	300,000	0	0	0	0	0
VP ADMIN CAMPUS OPERATIONS SUBTOTAL	9,996,107	9,996,107	0	0	0	0	0
VP BUSINESS AFFAIRS							
320009 PROPERTY MANAGEMENT SERVICES	91,905	91,905	0	0	0	0	0
320012 CENTRAL MAILING SERVICE	250,000	250,000	0	0	0	0	0
VP BUSINESS AFFAIRS SUBTOTAL	341,905	341,905	0	0	0		
OFFICE OF INFORMATION TECHNOLOGY							
320001 TELECOMMUNICATIONS SERVICES	1,198,989	1,198,989	0	0	0	0	0
320014 OFFICE OF INFORMATION TECHNOLO	107,150	107,150	0	0	0	0	0
320015 COMPUTER STORE	1,665	1,665	0	0	0	0	0
320016 DESKTOP SERVICES	8,000	8,000	0	0	0	0	0
OFFICE OF INFORMATION TECHNOLOGY SUBTOTAL	1,315,804	1,315,804	0	0	0	0	0
VP FOR RESEARCH							
320020 ANIMAL CARE FACILITY	50,000	50,000	0	0	0	0	0
320026 NANOFAB CENTER RECHARGE ACCOUN	30,000	30,000	0	0	0	0	0
320040 CHEM-SHIMADZU CENTER FOR ANALY	62,991	62,991	0	0	0	0	0
320045 BMI-SIRT RECHARGE CENTER	3,500	3,500	0	0	0	0	0
SECOND SIM SIM MECHANICE CENTER		3,300					0
VP FOR RESEARCH SUBTOTAL	146,491	146,491	0	0	0	0	0
ENGINEERING							
320022 MAE MACHINE SHOP	25,000	25,000	0	0	0	0	0
320025 MSE CHARACTERIZATION CTR MAT &	30,000	30,000	0	0	0	0	0
ENGINEERING SUBTOTAL	55,000	55,000	0	0	0		
SCIENCE							
320032 GENOMICS CORE FACILITY	40,300	40,300	0	0	0	0	
320032 SENOMICS CORE PACIETY 320033 CHEMISTRY STOCKROOM PURCH REV	146,674		0	0	0	0	0
320034 INTERNAL USER FEES		146,674		0	0	0	0
320034 INTERNAL USER FEES 320038 PHYSICS MACHINE SHOP SERVICES	34,232	34,232	0	0	0	0	0
320030 FITT SICS WINCHINE SHOP SERVICES	10,015	10,015	0	0	0	0	0
SCIENCE SUBTOTAL	231,221	231,221	0	0	0	0	0
SERVICE FUNDS TOTAL	12,086,528	12,086,528		0	0		
					-		





Estimated Budgeted Debt Service Other Income Estimated Expenses Debt Service Other Income Balance Bala				Transfers	In (Out)			
RESIDENT 310003 PRESIDENT'S OFFICE 0 80,000 0 80,000 0 0 0 0 0 0 0 0						Excess		
310003 PRESIDENT'S OFFICE 0 80,000 0 80,000 0 0 0 0 0 0 0 0		Income	Expenses	Debt Service	Other	Income	Balance	Balance
310004 PRESIDENT'S OFFICE SPECIAL 0 592,062 0 592,062 0 0 0 0 0 0 0 0 0								
310009 INSTITUTIONAL MEMBERSHIPS 0								0
310012 TIER ONE STRATEGIC INITIATIVES 0 15,000,000 0 15,000,000 0 0 0 0 0 0 0 0						•		0
312120 VP Diversity,Equity,Inclusion 0 328,895 0 328,895 0 0 0		ŭ		-	and the second second	· ·	J	0
PRESIDENT SUBTOTAL 0 16,230,957 0 16,230,957 0 0 0								0
COVERNMENT RELATIONS 313502 AUSTIN OFFICE LEASE-CONGRESS 35,000 100,000 0 65,000 0 0 0 0 0 0 0 0 0	312120 VP Diversity, Equity, Inclusion	0	328,895	0	328,895	0	0	0
313502 AUSTIN OFFICE LEASE-CONGRESS 35,000 100,000 0 65,000 0 0 0 0 0 0 0 0 0	PRESIDENT SUBTOTAL	0	16,230,957	0	16,230,957	0	0	0
315126 Government Relations 0 685,513 0 685,513 0 0 0	GOVERNMENT RELATIONS							
STATESTANDEL STAT		35,000	100,000	0	65,000	0	0	0
INTERNAL AUDIT	315126 Government Relations							0
INTERNAL AUDIT	COVERNMENT DELAT ONE CURTOTAL	25.000	705 513		750 512			
310184 INTERNAL AUDIT 0 1,115,278 0 1,00,000 0 0 0 0 0 0 0 0	GOVERNMENT RELATIONS SUBIOTAL	35,000	/85,513		/50,513	0	0	0
STATE STAT	INTERNAL AUDIT							
Internal Audit Subtotal 0 1,215,278 0 1,215,278 0 0 0	310184 INTERNAL AUDIT	0	1,115,278	0	1,115,278	0	0	0
UNIVERSITY COUNSEL 311653 OFFICE OF LEGAL AFFAIRS-M&O	315142 Audit Fees	0	100,000	0	100,000	0	0	0
311653 OFFICE OF LEGAL AFFAIRS-M&O 0 875,000 0 875,000 0 0 0 0 0 0 0 0 0 0 0 0 0 0 0 0 0	INTERNAL A JDIT SUBTOTAL	0	1,215,278	0	1,215,278	0	0	0
311653 OFFICE OF LEGAL AFFAIRS-M&O 0 875,000 0 875,000 0 0 0 0 0 0 0 0 0 0 0 0 0 0 0 0 0	LINIVERSITY COLINSEI							
NIVERSITY COUNSEL SUBTOTAL O 975,000 O 975,000 O O		0	875,000	0	875,000	0	0	0
PROVOST 310013 OFFICE OF THE PROVOST 0 339,200 0 339,200 0 0 310014 ACADEMIC INITIATIVES-PROVOST 0 0 4,163,656 0 4,163,656 0 0 310018 JENKINS GARRETT PROFESSORSHIPS 0 30,575 0 0 310020 FACULTY SENATE 0 150,000 0 150,000 0 0 310025 SACS QEP PHASE II 0 173,227 0 173,227 0 0 310032 GRAD STUDENT PROGRAM ENHANCEME 0 382,803 0 382,803 0 0 310062 HONORS INSTRUCTIONAL AND ADVIS 0 24,817 0 24,817 0 0 310063 UNIVERSITY ADVISING CENTER 0 27,280 0 27,280 0 0 310064 DSS-Division Student Success 0 52,769 0 59,219 0 0			•					0
PROVOST 310013 OFFICE OF THE PROVOST 310014 ACADEMIC INITIATIVES-PROVOST 0 0 339,200 0 0 0 0 0 0 0 0 0 0 0 0 0 0 0 0 0 0								-
310013 OFFICE OF THE PROVOST 0 339,200 0 339,200 0 0 339,200 0 0 0 0 0 0 0 0 0 0 0 0 0 0 0 0 0 0	UNIVERSITY COUNSEL SUBTOTAL	0	975,000	0	975,000	0	0	0
310014 ACADEMIC INITIATIVES-PROVOST O 0 4,163,656 0 4,163,656 0 0 310018 JENKINS GARRETT PROFESSORSHIPS 0 30,575 0 0 0 0 0 0 0 0 0 0 0 0 0 0 0 0 0 0	PROVOST							
310014 ACADEMIC INITIATIVES-PROVOST O 0 4,163,656 0 4,163,656 0 0 0 310018 JENKINS GARRETT PROFESSORSHIPS 0 30,575 0 0 0 0 0 0 0 0 0 0 0 0 0 0 0 0 0 0	310013 OFFICE OF THE PROVOST	0	339,200	0	339,200	0	0	0
310020 FACULTY SENATE 0 150,000 0 150,000 0 0 0 0 0 0 0 0 0 0 0 0 0 0 0 0 0	310014 ACADEMIC INITIATIVES-PROVOST O	0	4,163,656	0	4,163,656	0	0	0
310025 SACS QEP PHASE II 0 173,227 0 173,227 0 0 3 3 3 2,803 0 0 0 0 0 0 0 0 0 0 0 0 0 0 0 0 0 0	310018 JENKINS GARRETT PROFESSORSHIPS	0	30,575	0	30,575	0	0	0
310032 GRAD STUDENT PROGRAM ENHANCEME 0 382,803 0 382,803 0 0 310062 HONORS INSTRUCTIONAL AND ADVIS 0 24,817 0 0 0 0 0 0 0 0 0 0 0 0 0 0 0 0 0 0 0	310020 FACULTY SENATE	0	150,000	0	150,000	0	0	0
310062 HONORS INSTRUCTIONAL AND ADVIS 0 24,817 0 04,817 0 0 310063 UNIVERSITY ADVISING CENTER 0 27,280 0 27,280 0 0 310064 DSS-Division Student Success 0 52,769 0 52,769 0 0 310192 TESTING SERVICES 208,510 267,729 0 59,219 0 0	310025 SACS QEP PHASE II	0	173,227	0	173,227	0	0	0
310063 UNIVERSITY ADVISING CENTER 0 27,280 0 27,280 0 0 310064 DSS-Division Student Success 0 52,769 0 52,769 0 0 310192 TESTING SERVICES 208,510 267,729 0 59,219 0 0	310032 GRAD STUDENT PROGRAM ENHANCEME	0	382,803	0		0	0	0
310064 DSS-Division Student Success 0 52,769 0 52,769 0 0 310192 TESTING SERVICES 208,510 267,729 0 59,219 0 0	310062 HONORS INSTRUCTIONAL AND ADVIS	0	24,817	0	24,817	0	0	0
310192 TESTING SERVICES 208,510 267,729 0 59,219 0	310063 UNIVERSITY ADVISING CENTER	0	27,280	0	27,280	0	0	0
310192 TESTING SERVICES 208,510 267,729 0 59,219 0	310064 DSS-Division Student Success	0	52,769	0	52,769	0	0	0
	310192 TESTING SERVICES	208,510	267,729	0		0		0
			199,300		199,300	0	0	0
310195 DSS-Div of Student Success1302 0 475,340 0 475,340 0 0		0	The state of the s			_		0
310228 SUPPLEMENTAL INSTRUCTION M & O 0 570,385 0 570,385 0 0		0		-			0	0
310229 COST-SHARE TUTORIAL SERVICES 0 220,190 0 220,190 0 0							•	0
310254 DSS Advising Salaries & Ops 0 8,508 0 8,508 0						•	0	0

			Transfers I	n (Out)			
	Estimated	Budgeted			Excess	Beginning	Ending
Department	Income	Expenses	Debt Service	Other	Income	Balance	Balance
310264 INSTITUTIONAL RES, PLANNING &	0	101,700	0	101,700	0	0	0
310571 CENTER FOR MEXICAN-AMERICAN ST	0	57,997	0	57,997	0	0	0
310647 PROFESSIONAL DEVELOPMENT INSTI	20	20	0	0	0	0	0
310648 UTA/FORT WORTH OPERATIONS	0	187,689	0	187,689	0	0	0
310650 HONORS COLLEGE	0	61,550	0	61,550	0	0	0
310655 UNIVERSITY ADVISING CENTER	0	21,003	0	21,003	0	0	0
310716 PROVOST - INDIRECT COST RECOVE	0	2,588,171	0	2,588,171	0	0	0
311154 GAI -CENTER FOR GLOBAL ACADEMI	0	860,000	0	860,000	0	0	0
311155 GAI -GLOBAL EXECUTIVE MBA PROG	200,000	200,000	0	0	0	0	0
311215 SOCW-CTR FOR AFRICAN AMERICAN	0	329,253	0	329,253	0	0	0
311222 ASIA BUSINESS PROGRAMS	6,000,000	3,140,000	0	(2,860,000)	0	0	0
311375 FACULTY AFFAIRS	0	444,154	0	444,154	0	0	0
311388 GRADUATE SCHOOL	0	189,033	0	189,033	0	0	0
311623 INTS MAINT & OP EXP	0	7,794	0	7,794	0	0	0
311652 SERVICE LEARNING OPS M&O	0	10,500	0	10,500	0	0	0
312077 UTSI	0	509,170	0	509,170	0	0	0
313014 DSS EDT 1	20,680	20,680	0	0	0	0	0
313069 Strategic Inst. Reserve Pool	0	2,562,180	0	2,562,180	0	0	C
313180 Womens Faculty/Staff Network	0	2,000	0	2,000	0	0	0
313340 UTAFW Campus Events	2,000	2,000	0	0	0	0	0
313358 Maverick Advantage-Provost	0	164,267	0	164,267	0	0	0
313388 CRTLE-M&O	0	123,765	0	123,765	0	0	C
313493 UAC Advising Market Adjustment	0	295,320	0	295,320	0	0	C
313508 President's Nat Acad Clearing	0	1,412,415	0	1,412,415	0	0	
313525 Academic Planning & Policy-DT	0	188,528	0	188,528	0	0	
313550 US STUDENT APPLICATION CHARGE	450,000	53,720	0	(396,280)	0	0	
313781 Faculty Affairs Leadership Aca	0	24,000	0	24,000	0	0	
313914 DSS Academic Advising Support	0	1,209,186	0	1,209,186	0	0	
313966 Distance Ed Fee-PRV	1,000,000	1,000,000	0	0	0	0	
314034 University Studies DES	0	86,800	0	86,800	0	0	
314044 PRV A&P Salary Reserve Pool	0	650,000	0	650,000	0	0	
314095 ASC Retention and Completion	0	1,256,091	0	1,256,091	0	0	
315136 Advising Case Management	0	57,662	0	57,662	0	0	
317117 Grad Stu Prog Enhance Fee	750,000	0	0	(750,000)	0	0	0
360034 AMON G CARTER EXCELLENCE ENDOW	59,455	59,455	0	(730,000)	0	0	0
360100 LUTHER WAYNE ODOM SCHOLARSHIP	490	490	0	0	0	0	0
360126 CHARLES R KNERR MEMORIAL SCHOL	490	490	0	0	0	0	0
360132 NANCY C SOMMERMAN MEMORIAL SCH	490	490	0	0	0	0	0
360210 CAROLYN BARROS ENDOWED SCHOLAR	2,760	2,760	0	0	0	0	0
360210 CAROLTN BARROS ENDOWED SCHOLAR 360212 UNIVERSITY SCHOLARS ENDOWMENT	1,374	1,374	0	0	0	0	
			0		0		0
360250 HONORS COLLEGE GEN SCHOL ENDOW	7,375	7,375	•	0		0	0
360372 DANA DUNN HONORS COLLEND SCH	2,154	2,154	0	0	0	0	0
360407 DAN DIPERT ENDOW HONORS COLL	557	557	0	0	0	0	0

			Transfers I	Transfers In (Out)			
	Estimated	Budgeted			Excess	Beginning	Ending
Department	Income	Expenses	Debt Service	Other	Income	Balance	Balance
360425 UT ARLINGTON ACADEMIC AFFAIRS	29,939	29,939	0	0	0	0	C
360465 AP INST FUTURE TEACHERS SCHOL	3,417	3,417	0	0	0	0	(
360716 Karl M Petruso Scholarship	1,582	1,582	0	0	0	0	C
360755 Jostens Professorships	9,555	9,555	0	0	0	0	(
PROVOST SUBTOTAL	8,750,848	25,022,065	0	16,271,217	0	0	
VP ADMIN CAMPUS OPERATIONS							
310078 Center for Transforming Lives	0	114,800	0	114,800	0	0	(
310125 ADMIN & CAMPUS OPERATIONS	0	112,572	0	112,572	0	0	(
310130 UTA FORT WORTH CAMPUS	0	559,612	0	559,612	0	0	(
310132 ARLINGTON BUSINESS ACCELERATOR	8,760	8,760	0	0	0	0	(
310134 UNIVERSITY SUSTAINABILITY COMM	0	35,000	0	35,000	0	0	
310137 DOWNTOWN ARLINGTON MANAGEMENT	0	75,000	0	75,000	0	0	(
310181 OFFICE OF SUSTAINABILITY	0	45,283	0	45,283	0	. 0	
310186 UNIVERSITY COMPLIANCE SERVICES	0	303,740	0	303,740	0	0	4
310250 TEXAS HALL	42,000	95,909	0	53,909	0	0	
310649 KEY CONTROL	0	33,320	0	33,320	0	0	
310711 IDC RESEARCH FACILITY MAINT &	0	196,090	0	196,090	0	0	
310713 IDC RESEARCH FACILITY MAINT &	0	659,910	0	659,910	0	0	
310714 ENVIRONMENTAL HEALTH & SAFETY	0	215,000	0	215,000	0	0	
311081 FACILITIES MANAGEMENT ADMIN &	0	1,030,606	0	1,030,606	0	0	
311082 RECYCLING PROGRAM	7,000	7,000	0	0	0	0	
311083 FACILITIES MANAGEMENT BULDG MA	0	584,180	0	584,180	0	0	
311084 FACILITIES MANAGEMENT CUSTODIA	0	1,388,848	0	1,388,848	0	0	
311085 FACILITIES MANAGEMENT GROUNDS	0	436,297	0	436,297	0	0	
311086 FACILITIES MANAGEMENT UTILITIE	0	743,000	0	743,000	0	0	
311089 ENVIRONMENTAL HEALTH & SAFETY	0	671,481	0	671,481	0	0	
311090 AUTOMOBILE LIABILITY INS RESER	6,750	6,750	0	0	0	0	
311435 HOMECOMING GOLF TOURNAMENT	7,200	7,200	0	0	0	0	
311600 DEFERRED MAINTENANCE	0	750,000	0	750,000	0	0	
313103 Facilities Management-SEIR	0	1,000,000	0	1,000,000	0	0	
313215 Revature	156,503	7,803	0	(148,700)	0	0	
313282 IT Campus Oper-IDC	0	180,000	0	180,000	0	0	
313564 Security Cameras	0	350,000	0	350,000	0	0	
313866 Police Dept-Memberships	0	5,000	0	5,000	0	0	
313867 PD-Recruiting and Training	0	50,735	0	50,735	0	0	
313868 Police Dept-CID Unit	0	26,160	0	26,160	0	0	
313942 Univ Compl-Youth Programs	7.158	7,158	0	20,100	0	0	
314096 Police Services	194,400	194,400	0	0	0	0	
314097 Communications Operations	0	520,716	0	520,716	0	0	
31409£ Police Officer M&O	0	677,835	0	•		-	
314095 Police Department - Admin	0	,		677,835	0	0	(
22.333 Fonce Department - Auffilli	U	361,447	0	361,447	0	0	(

			Transfers In (Out)				
	Estimated	Budgeted			Excess	Beginning	Ending
Department	Income	Expenses	Debt Service	Other	Income	Balance	Balance
314100 Public Safety Officers	0	1,569,879	0	1,569,879	0	0	0
314108 PD Hosted Training	10,000	10,000	0	0	0	0	0
314109 PD Training & Travel	0	48,759	0	48,759	0	0	0
315102 Police-Designated Tuition	0	1,150,285	0	1,150,285	0	0	0
315120 Public Safety Officers 3xxxx	0	162,577	0	162,577	0	0	0
315130 Police Communications	0	350,702	0	350,702	0	0	0
315146 Emergency Management	0	517,423	0	517,423	0	0	0
317096 Pledged Stu Union Fee	2,304,200	0	0	(2,304,200)	0	0	0
VP ADMIN CAMPUS OPERATIONS SUBTOTAL	2,743,971	15,271,237	0	12,527,266	0	0	0
VP BUSINESS AFFAIRS							
310075 INFORMATION SECURITY OFFICE	0	1,456,357	0	1,456,357	0	0	0
310076 Campus Initiatives	200,000	658,367	0	458,367	0	0	0
310080 LICENSE & ROYALTY INCOME	0	148,204	0	148,204	0	0	0
310085 INTEREST ON DESIGNATED FUNDS	15,000,000	12,811,478	0	(2,188,522)	0	0	0
310088 DELIQUENT ACCOUNTS RECEIVABLE	638,500	175,720	0	(462,780)	0	0	0
310089 DESIGNATED DEBT SERV PAYMENT A	0	0	(3,653,148)	3,653,148	0	0	0
310090 DESIGNATED TUITION	217,200,000	1,908,612	(3,033,148)	(221,091,388)	(5,800,000)	5,800,000	0
310097 UNIVERSITIES CENTER AT DALLAS	15,300	35,000	0	19,700	(3,800,000)	0	0
310104 SALE OF SURPLUS PROPERTY	115,000	115,000	0	0	0	0	0
310104 SALE OF SOM EOST NOT ENTY	0	750,000	0	750,000	0	0	0
310113 ON TIME GRADUATION TUIT REDUCT	0	400,000	0	400,000	0	0	0
310114 CAMPUS OIL & GAS REVENUE	300,000	300,000	0	400,000	0	0	0
310122 BUDGET AND FINANCIAL PLANNING	300,000	419,110	0	419,110	0	0	0
	0		0		0	0	0
310148 CFO Operations		358,591		358,591 0	0	0	0
310149 BANK ACCT ANALYSIS/ CREDIT CAR 310150 ABS-BILLING & COLLECTION FEES	2,300,000	2,300,000	0		0	0	0
	0	525,232		525,232			
310157 ACCOUNTING SERVICES	0	833,818	0	833,818	0	0	0
310158 PAYROLL SERVICES	0	67,174	0	67,174	0	0	0
310159 STUDENT BUSINESS SERVICES	0	1,461,400	0	1,461,400	0	0	0
310160 BUSINESS SERVICES CHECK CASHIN	75	75	0	0	0	0	0
310173 RETURNED CHECK CHARGE	15,000	15,000	0	0	0	0	0
310174 PROPERTY MANAGEMENT OPERATING	0	370,374	0	370,374	0	0	0
310178 PURCHASING SERVICES OPERATIONS	0	19,265	0	19,265	0	0	0
310710 BUSINESS OFFICE/INDIRECT COST	11,302,388	0	0	(11,302,388)	0	0	0
311376 DIGITAL TEACH AND LEARN	300	300	0	0	0	0	0
311391 AP REVENUE- CENTRAL	0	0	0	0	0	0	0
311512 GROUP INSURANCE PREMIUM SHARIN	0	2,045,856	0	2,045,856	0	0	0
311730 University Analytics M&O	0	2,595,715	0	2,595,715	0	0	0
311775 STUDENT MONEY MGMT CENTER	0	163,752	0	163,752	0	0	0
312028 Acad Res Planning IDC Clearing	0	0	0	0	0	0	0
312094 Internal Revenue Sharing	0	148,933	0	148,933	0	0	0

			Transfers	In (Out)			
	Estimated	Budgeted			Excess	Beginning	Ending
Department	Income	Expenses	Debt Service	Other	Income	Balance	Balance
312105 BA-Planned Additions-Stu Svcs	0	3,200,072	0	3,200,072	0	0	0
312106 BA-Planned Additions-Research	0	197,130	0	197,130	0	0	0
312107 BA- Planned Additions-Instruct	0	9,527,172	0	8,695,337	(831,835)	831,835	0
312108 BA- Planned Additions-AcadSupp	0	2,672,690	0	2,672,690	0	0	0
312109 Tx Research Inc Program	902,500	902,500	0	0	0	0	0
312116 VP Searches	0	200,000	0	200,000	0	0	0
312117 President Faculty Hiring	0	0	0	0	0	0	0
312118 Citibank Rebate Revenue	400,000	397,333	0	(2,667)	0	0	0
313196 ABS-Collection Fees Revenue	150,000	150,000	0	0	0	0	0
313884 Inclusive Access Fees	1,639,558	1,639,558	0	0	0	0	0
314164 Disbursements Operations Des	0	152,884	0	152,884	0	0	0
315123 Academic Planning & Analys-Des	0	116,248	0	116,248	0	0	0
315124 Employee Tuition Reimbursement	0	135,000	0	135,000	0	0	0
315127 Grant Accounting	0	253,229	0	253,229	0	0	0
317083 Telephone Reg Fee-Business Svc	344,450	26,283	0	(318,167)	0	. 0	0
VP BUSINESS AFFAIRS SUBTOTAL	250,523,071	49,653,432	(3,653,148)	(203,848,326)	(6,631,835)	6,631,835	0
OFFICE OF INFORMATION TECHNOLOGY							
313242 OIT VP Administration	0	2,028,088	0	2,028,088	0	0	0
313246 OIT OCIO Administration	0	377,702	0	377,702	0	0	0
313247 OIT OCIO IT Finance & HR	0	486,993	0	486,993	0	0	0
313248 OIT OCIO Governance	0	235,878	0	235,878	0	0	0
313249 OIT OCIO Procure Vendor Mgmt	0	727,575	0	727,575	0	0	0
313250 OIT Instructional Tech Service	0	1,519,231	0	1,519,231	0	0	0
313251 OIT Pharos Printing	54,698	54,698	0	0	0	0	0
313252 OIT Desktop	0	1,131,250	0	1,131,250	0	0	0
313255 OIT OCI Communication	0	723,150	0	723,150	0	0	0
313256 OIT Business Analysis	0	1,808,645	0	1,808,645	0	0	0
313257 OIT Enterprise App Support	0	2,239,385	0	2,239,385	0	0	0
313258 OIT SIS Development	0	1,063,259	0	1,063,259	0	0	
313259 OIT BTS Administration	0	1,401,138	0	1,401,138	0	0	0
313260 OIT BTS Operations	0	105,271	0	105,271	0	0	
313262 OIT IO Administration	0	1,785,378	0	1,785,378	0	0	0
313265 OIT Network Infrastructure	0	982,603	0	And the production of the control of		0	0
313266 OIT IO Operations & Analytics	0	1,254,364	0	982,603	0	0	0
313267 OIT IO Systems	0		0	1,254,364	0	0	0
313268 OIT Security & Identity	0	1,543,513 893,903	_	1,543,513	0	0	0
313269 OIT Research Computing Admin	0		0	893,903	0	0	0
313270 OIT Research Computing Admin	0	198,650	0	198,650	0	0	0
313271 OIT Research Computing 313271 OIT Electronic Information Svc		603,406	0	603,406	0	0	0
	0	405,175	0	405,175	0	0	0
313272 OIT Enterprise Web Services	0	424,133	0	424,133	0	0	0
313273 OIT Enterprise Data Services	0	1,772,015	0	1,772,015	0	0	0

			Transfers I	n (Out)			
	Estimated	Budgeted			Excess	Beginning	Ending
Department 212274 OIT SIR Assessibility	Income	Expenses	Debt Service	Other	Income	Balance	Balance
313274 OIT EIR Accessibility	0	71,566	0	71,566	0	0	0
313275 OIT Application Development	0	922,939	0	922,939	0	0	0
313276 OIT Enterprise Content Mgmt	0	1,323,902	0	1,323,902	0	0	0
313277 OIT Project Management	0	1,658,719	0	1,658,719	0	0	0
313278 OIT Digital Product Innov&Dev	0	514,014	0	514,014	0	0	0
313279 OIT Business Process Mgmt	0	341,697	0	341,697	0	0	0
313634 OIT Continuous Improvement	0	1,281,647	0	1,281,647	0	0	0
313635 OIT OCI Knowledge Services	0	818,922	0	818,922	0	0	0
313636 OIT HelpDesk	0	1,081,714	0	1,081,714	0	0	0
313933 OIT IO System Operations	0	1,933,971	0	1,933,971	0	0	0
313957 OIT Endpoint Management	0	621,754	0	621,754	0	0	0
314082 EIR Accessibility	0	86,088	0	86,088	0	0	0
316201 Product Management	0	549,160	0	549,160	0	0	0
317086 Info and Tech Fee OIT	26,754,500	0	0	(26,754,500)	0	0	0
OFFICE OF INFORMATION TECHNOLOGY SUBTOTAL	26,809,198	34,971,496	0	8,162,298	0	0	0
VP HUMAN RESOURCES							
310074 VP FOR HUMAN RESOURCES	0	476,956	0	476,956	0	0	0
310175 EMPLOYEE ASSISTANCE PROGRAM	39,500	74,184	0	34,684	0	0	0
310176 HUMAN RESOURCES	0	2,083,065	0	2,083,065	0	0	0
310177 HUMAN RESOURCES - TRAINING	0	29,675	0	29,675	0	0	0
311094 STAFF ADVISORY COUNCIL	3,000	11,600	0	8,600	0	0	0
313392 Academic HR-M&O	0	412,253	0	412,253	0	0	0
VP HUMAN RESOURCES SUBTOTAL	42,500	3,087,733	0	3,045,233	0	0	0
GLOBAL EDUCATION OUTREACH							
310660 ENTERPRISE DEVELOPMENT ADMIN	5,000	55,000	0	50,000	0	0	0
310662 ENTERPRISE DEVEL OPEN ENROLLME	850,000	850,000	0	0	0	0	0
310663 Transportation Training	550,000	450,000	0	(100,000)	0	0	0
310665 ENTERPRISE DEVELOPMENT HEALTHC	1,300,000	1,220,000	0	(80,000)	0	0	0
310668 ENTERPRISE DE-OTHER ENVIRONMEN	0	460,000	0	460,000	0	0	0
310671 Safety & Health Education Ctr	4,250,000	3,850,000	0	(400,000)	0	0	0
310675 DED CONFERENCE SERVICES	950,000	830,000	0	(120,000)	0	0	0
310678 PUBLIC WORKS INSTITUTE	173,000	13,000	0	(160,000)	0	0	0
310679 ENVIRONMENTAL TRAINING INSTITU	380,000	380,000	0	(100,000)	0	0	0
311319 DED Contract Distribution-IDC	0	1,944,859	0	1,944,859	0	0	0
311674 PPG Program Income	5,000	5,000	0	1,944,859	0	0	0
311740 GLOBAL ED- DISTANCE ED	0	1,015,364	0				
311865 Outreach Program	1,940,000	940,000	0	1,015,364 (1,000,000)	0	0	0
GLOBAL EDUCATION OUTREACH SUBTOTAL	10,403,000	12,013,223		1,610,223	0		0

			Transfers I	n (Out)			
	Estimated	Budgeted			Excess	Beginning	Ending
Department	Income	Expenses	Debt Service	Other	Income	Balance	Balance
INSTITUTIONAL ADVANCEMENT							
310256 Development M&O	0	154,016	0	154,016	0	0	0
310257 Development Donor Relations	0	35,000	0	35,000	0	0	0
310258 DEVELOPMENT ANNUAL GIVING	0	102,000	0	102,000	0	0	0
310259 ENDOWMENT COMPLIANCE FEE	1,044,193	348,064	0	(696,129)	0	0	0
310260 SPECIAL EVENTS - VP DEVELOPMEN	0	10,600	0	10,600	0	0	0
310261 PLANNED GIVING	0	26,190	0	26,190	0	0	0
310262 LEADERSHIP GIFTS	0	48,503	0	48,503	0	0	0
310263 ADVANCEMENT SERVICES	0	168,400	0	168,400	0	0	0
310274 Marketing Projects	0	250,000	0	250,000	0	0	0
310276 ADVERTISING & MKTG SUPPORT	0	591,010	0	591,010	0	0	0
310279 M&O Salary Univ Comm	0	800,857	0	800,857	0	0	0
311173 VPDev-Development Sal-Other	0	776,357	0	776,357	0	0	0
311603 VP DEV ALUMNI RELATIONS	0	202,412	0	202,412	0	0	0
311813 Development-Special Events	0	211,350	0	211,350	0	. 0	0
312058 Development Alum Affinity Prog	65,000	65,000	0	0	0	0	0
312066 Development Univ Initiatives	0	696,129	0	696,129	0	0	0
313480 Dev-Community Relations	0	45,000	0	45,000	0	0	0
313481 Dev-Maverick Speaker Series	0	243,000	0	243,000	0	0	0
315104 PROF DEV_DEV & ALUMNI RELATION	0	35,000	0	35,000	0	0	0
315105 CORP & FND REL- DEV &ALUMNI	0	10,000	0	10,000	0	0	0
SISIOS COM COMO MEL SEVENIONI	· ·	10,000	O	10,000	O	O	U
INSTITUTIONAL ADVANCEMENT SUBTOTAL	1,109,193	4,818,888	0	3,709,695	0	0	0
Va son assance							
VP FOR RESEARCH							
310065 VP FOR RESEARCH-OPERATIONS	0	839,183	0	839,183	0	0	0
310067 Regulatory Services Operations	0	124,802	0	124,802	0	0	0
310069 TECHNOLOGY TRANS IP-IDC	40,000	240,000	0	200,000	0	0	0
310070 TECHNOLOGY TRANSFER IP ROYALIT	125,000	125,000	0	0	0	0	0
310708 OFFICE OF RESEARCH ADMINISTRAT	0	216,390	-0	216,390	0	0	0
310719 RESEARCH SUPPORT	0	124,767	0	124,767	0	0	0
310730 PERSONNEL ACCOUNT	0	69,607	0	69,607	0	0	0
311353 IRT INST FOR RESEARCH TECH	0	204,209	0	204,209	0	0	0
311785 ACF IDC	0	138,443	0	138,443	0	0	0
311791 SCAAC IDC	0	257,821	0	257,821	0	0	0
311794 IRP VPR AWARDS	0	100,000	0	100,000	0	0	0
311795 REP VPR AWARDS	0	96,000	0	96,000	0	0	0
311802 OFFICE OF REG SVC IDC	0	483,579	0	483,579	0	0	0
311803 OFFICE GRANT & CONTRACTS	0	682,622	0	682,622	0	0	0
313155 VPR IDC Commitments	0	400,000	0	400,000	0	0	0
313570 OIC-IDC	0	343,673	0	343,673	0	0	0
313639 NTGC_North TX Genomics Ctr_Ops	267,626	267,626	0	0	0	0	0

			Transfers In (Out)				
	Estimated	Budgeted			Excess	Beginning	Ending
Department 243644 NTGG Coloring	Income	Expenses	Debt Service	Other	Income	Balance	Balance
313641 NTGC Salaries	0	325,454	0	325,454	0	0	
313889 Research Admin Personnel DES	0	295,307	0	295,307	0	0	
313893 Office Undergrad Res Ops & IDC	0	139,380	0	139,380	0	0	
VP FOR RESEARCH SUBTOTAL	432,626	5,473,863	0	5,041,237	0	0	
VP STUDENT AFFAIRS							
310015 INTERNATIONAL EDUCATION FIN AI	0	248,510	0	248,510	0	0	
310187 VICE PRESIDENT FOR STUDENT AFF	0	36,600	0	36,600	0	0	
310194 CAREER SERVICES - CAREER DAY	90,000	101,366	0	11,366	0	0	
310197 COUNSELING SERVICES	0	2,650,005	0	2,650,005	0	0	
310199 CAREER SERVICES-RESUME FUND	1,024	1,024	0	0	0	0	
310200 CAREER SERVICES	0	1,033,141	0	1,033,141	0	0	
310202 INTL STUDENT SERV INCIDNTL FEE	1,185,000	1,185,000	0	0	0	0	
310203 INT'L RECRUITMENT & DEVELOPMEN	5,000	43,190	0	38,190	0	0	
310205 OIE CASE MANAGEMENT SERVICE CH	333,000	333,000	0	0	0	0	
310230 STUDENT AFFAIRS	0	2,186,062	0	2,186,062	0	0	
310231 STUD CONGRESS COMPUTING & IT	0	75,000	0	75,000	0	0	
310232 STUDENT CONDUCT	0	547,208	0	547,208	0	0	
310234 Involvement & Engagement	0	227,114	0	227,114	0	0	
310235 CHEERLEADING DISCRETIONARY ACC	150,000	150,000	0	0	0	0	
310238 SPIRIT GROUPS	0	233,407	0	233,407	0	0	
310239 Student Activities Main	0	337,287	0	337,287	0	0	
310240 LEADERSHIP CENTER	23,000	471,284	0	448,284	0	0	
310241 Fraternity & Sorority Life	0	499,160	0	499,160	0	0	
310242 EXCEL	8,700	139,370	0	130,670	0	0	
310243 MULTICULTURAL AFFAIRS	0	371,372	0	371,372	0	0	
310244 Accom ASL/CART/Braille	0	795,900	0	795,900	0	0	
310246 OFFICE FOR STUDENTS W/DISABILI	0	1,226,669	0	1,226,669	0	0	
310247 WHEELCHAIR BASKETBALL	0	632,041	0	632,041	0	0	
310248 Student Governance Main	1,500	348,801	0	347,301	0	0	
310249 HOMECOMING ACCOUNT	1,500	38,480	0	36,980	0	0	
310251 STUDENT ORIENTATION PROGRAMS	1,200,000	988,556	0	(211,444)	0	0	
310252 PARENT INITIATIVE	0	253,293	0	253,293	0	0	
310253 CAMPUS RECREATION	0	650,000	0	650,000	0	0	
310278 COMMENCEMENT	600,000	600,000	0	0	0	0	
311763 ASSOC VP SA-HEATHER SNOW	0	595,043	0	595,043	0	0	
312037 Student Organizations Office	10,000	222,829	0	212,829	0	0	
313182 Maverick Advantage	0	576,210	0	576,210	0	0	
313192 Maverick Advantage-OIE	0	138,700	0	138,700	0	0	
313193 Maverick Advantage-Career	0	121,946	0	121,946	0	0	
313194 Maverick Advantage-FLC	0	10,000	0	10,000	0	0	
313225 RVSP/LGBTQA Programs	0	168,835	0	168,835	0	0	

			Transfers	In (Out)			
	Estimated	Budgeted			Excess	Beginning	Ending
Department	Income	Expenses	Debt Service	Other	Income	Balance	Balance
313303 Maventure Camp	45,000	90,000	0	45,000	0	0	0
313891 Student Transition Programs	0	82,035	0	82,035	0	0	0
314038 LGBTQPlus Outreach Program	0	38,000	0	38,000	0	0	0
314057 MLTCLT AFF-Maverick Advantage	0	83,750	0	83,750	0	0	0
314059 DSA Maverick Advantage	0	89,200	0	89,200	0	0	0
315134 Veteran Programs	0	219,599	0	219,599	0	0	0
317077 Stdnt Serv Fee Student Affairs	7,973,600	0	0	(7,973,600)	0	0	0
317103 International Ed Fee	248,510	0	0	(248,510)	0	0	0
360103 JEFF BUTLER/MATT RUSSELL SCHOL	1,188	1,188	0	0	0	0	0
360160 STEWART/HARDING ENDOWMENT FUND	773	773	0	0	0	0	0
360325 JOHN DYCUS & SHORTHORN SCH END	2,485	2,485	0	0	0	0	0
VP STUDENT AFFAIRS SUBTOTAL	11,880,280	18,843,433	0	6,963,153	0	0	0
LIBRARY							
310680 FRIENDS OF THE LIBRARY	1,600	1,600	0	0	0	. 0	0
310681 PHAROS INCOME	30,000	30,000	0	0	0	0	0
310682 LIBRARY FEES	500	500	0	0	0	0	0
310683 LIBRARY SERVICE FEE	0	7,780,882	0	7,780,882	0	0	0
310684 PHOTOGRAPHIC SERVICES	7,000	7,000	0	0	0	0	0
310685 LIBRARY FINES	20,000	20,000	0	0	0	0	0
310686 GRADUATE THESIS FEE	600	600	0	0	0	0	0
310687 LIBRARY - LOST BOOKS/OPERATION	4,000	4,000	0	0	0	0	0
310688 VIRGINIA GARRETT MAP COLLECTIO	0	10,000	0	10,000	0	0	0
311080 LIBRARY INDIRECT COST RECOVERY	0	432,080	0	432,080	0	0	0
311639 LIBRARY A&D SERIALS	0	2,290,000	0	2,290,000	0	0	0
311640 LIBRARY A&D MATERIALS	0	300,000	0	300,000	0	0	0
311936 Fab Lab Memberships/Workshop	10,000	25,000	0	15,000	0	0	0
311943 Technology Replacement	0	79,288	0	79,288	0	0	0
313405 LIB-OER Funds	0	400,000	0	400,000	0	0	0
313849 DES Library AO Nursing	0	100,075	0	100,075	0	0	0
314151 Summer Camp-LIBRAIRIES	1,000	1,000	0	0	0	0	0
317107 Library Service Fee	10,744,500	0	0	(10,744,500)	0	0	0
LIBRARY SUBTOTAL	10,819,200	11,482,025	0	662,825	0	0	0
VP ENROLLMENT MANAGEMENT							
310019 OUTREACH INITIATIVES	0	15,000	0	15,000	0	0	0
310031 FOREIGN STUDENT APP FEE: GRAD	1,100,000	332,021	0	(767,979)	0	0	0
310060 CLASSROOM SUPPORT SERVICES	0	270,343	0	270,343	0	0	0
310206 OFFICE OF STUDENT ENROLLMENT S	0	7,500	0	7,500	0	0	0
310207 STUDENT ENROLLMENT	0	519,959	0	519,959	0	0	_
310208 UNDERGRADUATE APPLICATION FEE	1,875,000	115,936	0			•	0
STORES STORESON FOR THE CATION TEL	1,673,000	113,550	U	(1,759,064)	0	0	0

			Transfers In (Out)				
	Estimated	Budgeted			Excess	Beginning	Ending
Department	Income	Expenses	Debt Service	Other	Income	Balance	Balance
310209 INTL UG STUDENT APP FEE	125,000	13,167	0	(111,833)	0	0	0
310211 RECRUITMENT PUBLICATIONS	0	970,000	0	970,000	0	0	0
310212 STUDENT RECRUITMENT	0	1,773,438	0	1,773,438	0	0	0
310213 STUDENT FINANCIAL AID	0	1,023,033	0	1,023,033	0	0	0
310214 TUITION INSTALLMENT FEES-FINC	0	43,000	0	43,000	0	0	0
310215 TX PUBLIC ED GRANT - RESIDENT	0	7,100,000	0	7,100,000	0	0	0
310216 TX PUBLIC ED GRANT - NON-RESID	0	315,648	0	315,648	0	0	0
310218 SCHOLARSHIPS	0	26,245,000	0	26,245,000	0	0	0
310219 TUITION SET ASIDE - GRAD	0	6,386,204	0	6,386,204	0	0	0
310220 TUITION SET ASIDE - UNDERGRAD	1,755,883	23,339,088	0	21,583,205	0	0	C
310221 VETERAN'S AFFAIRS	30,000	30,000	0	0	0	0	C
310222 ARR ADMISSIONS	0	30,000	0	30,000	0	0	C
310223 UTA/OUTREACH INITIATIVES	0	93,573	0	93,573	0	0	0
310224 ARR RECORDS	0	30,000	0	30,000	0	0	C
310225 TRANSCRIPTS	700,000	571,205	0	(128,795)	0	0	C
310226 GRADUATION FEE	11,000	11,000	0	0	0	0	C
311105 UIL COMPETITIONS	25,000	25,000	0	0	0	0	(
311146 DAN DIPERT UNIV WELCOME CTR	0	379,172	0	379,172	0	0	(
311455 IDC - AAO	0	38,000	0	38,000	0	0	(
311645 GPISD - MOU	119,000	119,000	0	0	0	0	(
311733 DALLAS RECRUITING OFFICE	0	30,000	0	30,000	0	0	0
311743 ETSS OPERATIONS	0	61,151	0	61,151	0	0	0
312082 Persistence Help Desk	0	78,926	0	78,926	0	0	(
313337 Grad App Fee Transfers	0	250,000	0	250,000	0	0	0
313365 Adm. Designated Positions	0	450,404	0	450,404	0	0	0
313366 FA Designated Positions	0	573,586	0	573,586	0	0	0
313367 International Admissions	0	50,000	0	50,000	0	0	(
313398 EM-Common App-Application Fees	200,000	50,000	0	(150,000)	0	0	
313484 Recruiting-Go Centers	0	250	0	250	0	0	C
313572 Administrative Allowances-FA	221,311	0	0	(221,311)	0	0	
313894 Enrollment Mgmt-Systems	0	922,148	0	922,148	0	0	
313895 Enrollment Mgmt-Systems DES	0	580,367	0	580,367	0	0	
314115 Blaze Forward	2,272,121	2,272,121	0	0	0	0	
317081 Late Reg Fees-Enroll Mgmt	500	500	0	0	0	0	
317082 Post Census Reg Fee EnrollMgmt	50,000	0	0	(50,000)	0	0	
360041 STUDENT PROPERTY DEPOSIT SCHOL	235,717	235,717	0	(30,000)	0	0	
360050 UTA ACADEMIC EXCELLENCE SCHO	9,306	9,306	0	0	0	0	
360085 JAMES MINNIE EDMONDS SCHOL END	39,274	39,274	0	0	0	0	C
VP ENROLLMENT MANAGEMENT SUBTOTAL	8,769,112	75,400,037	0	66,630,925	0	0	0
EAN OF CAPPA							
310559 SPECIAL CONCESSIONS-DEAN URBAN	0	1,500	0	1,500	0	0	0

			Transfers	In (Out)			
	Estimated	Budgeted			Excess	Beginning	Ending
Department CONCESSIONS DEAN OF AD	Income	Expenses	Debt Service	Other	Income	Balance	Balance
310591 SPECIAL CONCESSIONS-DEAN OF AR	0	1,500	0	1,500	0	0	0
310593 ARCHITECTURE COMPUTER LAB	0	50,000	0	50,000	0	0	0
310598 ENHANCED DESIGNATED TUITION AR	174,827	174,827	0	0	0	0	0
314126 CAPPA LAB PRINTING FEE FUND	8,036	8,036	0	0	0	0	0
314128 CAPPA Cooper Street Facility	0	100,000	0	100,000	0	0	0
314132 CAPPA PAPL MPA AP Program	885,643	101,274	0	(784,369)	0	0	0
314133 CAPPA PAPL AP Invoice Pmts	0	478,183	0	478,183	0	0	0
314134 CAPPA IDC - Indirect Cost Rec	0	50,000	0	50,000	0	0	0
314138 ARCHITECTURE DEPT M&O	0	97,182	0	97,182	0	0	0
314139 ARCHITECTURE SALARY - DT	0	790,299	0	790,299	0	0	0
314142 LANDSCAPE ARCH - DEPT M&O	0	15,000	0	15,000	0	0	0
314146 PA & PLANNING DEPT M&O	0	33,750	0	33,750	0	0	0
314148 PAPL MPA AP Program	0	156,186	0	156,186	0	0	0
315125 CAPPA Dean's Office	0	22,885	0	22,885	0	0	0
DEAN OF CAPPA SUBTOTAL	1,068,506	2,080,622	0	1,012,116	0	0	0
BUSINESS						2	
310449 COLLEGE OF BUSINESS	0	339,417	0	339,417	0	0	
310462 COBA-ENHANCED DESIGNATED TUITI	2,175,000	246,155	0	(1,928,845)	0	0	0
310463 ACCOUNTING	0	83,852	0	83,852	0	_	0
310465 ACCT ENHANCED DESIGNATED TUITI	0	463,989	0	463,989	0	0	0
310466 MARKETING	0	75,592	0		•	0	0
310467 MARKETING ENHANCED DESIG. TUIT	0	304,435	0	75,592	0	0	0
310468 FINANCE	0	53,178	0	304,435	0	0	0
310469 FINANCE ENHANCED DESIGNATED TU	0	81,297	0	53,178	0	0	0
310470 INFORMATION SYSTEMS & OPER, MG	0			81,297	0	0	0
310471 INFO SYS ENHANCED DES. TUITION	0	125,506	0	125,506	0	0	0
310472 ECONOMICS	0	327,745	0	327,745	0	0	0
310473 ECONOMICS 310473 ECON ENHANCED DESIG. TUITION	•	60,686	0	60,686	0	0	0
	0	106,544	0	106,544	0	0	0
310474 MANAGEMENT 310476 MGMT ENHANCED DESIGNATED TUITI	0	101,186	0	101,186	0	0	0
	0	186,685	0	186,685	0	0	0
310961 COBA - INDIRECT COST RECOVERY	0	13,500	0	13,500	0	0	0
313038 Instr & Supp Fund-IS & OM	0	424,715	0	424,715	0	0	0
313041 FINA Miscellaneous	20,000	20,000	0	0	0	0	0
313050 Instr & Supp Fund-Marketing	0	298,070	0	298,070	0	0	0
313051 Instr & Supp Fund-Fin & RE	0	256,043	0	256,043	0	0	0
313054 Instr & Supp Fund-Economics	0	800,524	0	800,524	0	0	0
313055 Instr & Supp Fund-Management	0	538,005	0	538,005	0	0	0
313202 Cntr Innov & Digital Trans	25,000	25,000	0	0	0	0	0
313353 COB Asia	0	1,067,061	0	1,067,061	0	0	0
313394 COB-IS&OM-Business Analytics	300,000	300,000	0	0	0	0	0
313449 COB Grad Business Svcs Fund				•		U	

			Transfers I	n (Out)			
	Estimated	Budgeted			Excess	Beginning	Ending
Department	Income	Expenses	Debt Service	Other	Income	Balance	Balance
313777 COB Diversity Fund	0	118,860	0	118,860	0	0	0
313908 COB CR Salaries-EDT	0	135,978	0	135,978	0	0	0
313909 COB CR Operating-DES	0	15,000	0	15,000	0	0	0
313910 COB ABM Salaries-EDT	0	109,533	0	109,533	0	0	0
313911 COB OIIR Operating-DES	0	170,556	0	170,556	0	0	0
313912 COB ABM Operating-DES	0	15,000	0	15,000	0	0	0
313913 COB EMBA Operating-DES	664,125	664,125	0	0	0	0	0
313915 COB GBS Operating-DES	0	143,986	0	143,986	0	0	0
313916 COB GLA Operating-DES	0	116,469	0	116,469	0	0	0
313919 COB UG Outreach Oper-DES	0	129,117	0	129,117	0	0	0
313920 COB MrktComm Salaries-EDT	0	84,109	0	84,109	0	0	0
313921 COB UG Studies Salaries-EDT	0	128,530	0	128,530	0	0	0
313922 COB MrktComm Operating-DES	0	15,000	0	15,000	0	0	0
313923 COB UG Studies Operating-DES	0	192,322	0	192,322	0	0	0
313924 COB HCAD Operating-DES	0	135,489	0	135,489	0	0	0
360016 GOULD/MAYFIELD PROF ENDOW	55,190	55,190	0	0	0	0	0
360208 GOOLSBY LEADERSHIP ACADEMY	52,656	52,656	0	0	0	0	0
360334 FINANCE & REAL ESTATE DEPT END	6,566	6,566	0	0	0	0	
360335 DEAN'S FACULTY EXCELLENCE ENDO	522,322	522,322	0	0	0	0	
BUSINESS SUBTOTAL	3,820,859	9,205,600	0	5,384,741	0	0	
EDUCATION							
310621 COEHP OFFICE OF AVP/DEAN M&O	0	40,542	0	40,542	0	0	(
310622 COEHP TECHNOLOGY ACCOUNT	0	36,000	0	36,000	0	0	(
310626 SPECIAL CONCESSIONS	0	1,500	0	1,500	0	0	(
310628 EDUCATIONAL LEADERSHIP & POLIC	0	26,438	0	26,438	0	0	(
310640 ENHANCED DESIGNATED TUITION ED	90,000	90,000	0	0	0	0	
310642 DE & ACADEMIC PARTERSHIP PROGR	6,262,721	550,197	0	(5,712,524)	0	0	
310645 COEd Academic Services-Des	0	44,484	0	44,484	0	0	
311061 INDIRECT COST RECOVERY	0	15,000	0	15,000	0	0	
311697 EDUC GRAD TUITION ASST PGM	15,334	15,334	0	0	0	0	
312017 COEd Clinical Experience Fee	425,000	425,000	0	0	0	0	
312018 COEd TEA Technology Fee	25,000	25,000	0	0	0	0	
313528 Strategic Initiatives-COEd	0	209,409	0	209,409	0	0	
318642 COEd Acad Part Invoice Pmts	0	3,812,524	0	3,812,524	0	0	
				0,012,02 *			
EDUCATION SUBTOTAL	6,818,055	5,291,428	0	(1,526,627)	0	0	
ENGINEERING							
310477 COLLEGE OF ENGINEERING	0	171,399	0	171,399	0	0	(
310478 COMPUTER USE: ENGINEERING	0	77,215	0	77,215	0	0	(
310479 ENG RESEARCH ACCOUNT	0	299,400	0	299,400	0	0	0

				n (Out)			
	Estimated	Budgeted			Excess	Beginning	Ending
Department	Income	Expenses	Debt Service	Other	Income	Balance	Balance
310480 ENGINEERING ON-LINE COURSE	500,000	475,638	0	(24,362)	0	0	0
310487 ENHANCED DESIGNATED TUITION EN	3,000,000	2,666,094	0	(333,906)	0	0	0
310489 CIVIL ENGINEERING	0	117,334	0	117,334	0	0	0
310497 CIVIL ENGINEERING TUITION FUND	0	673,865	0	673,865	0	0	0
310502 INSTRUCTIONAL AND ADVISING CE	0	12,875	0	12,875	0	0	0
310503 MECHANICAL & AEROSPACE ENGINEE	0	137,078	0	137,078	0	0	0
310504 MAE RESEARCH ACCOUNT	0	582,540	0	582,540	0	0	0
310506 COMPUTER & INFORM.TECHNOLOGY	0	28,227	0	28,227	0	0	0
310510 ELECTRICAL ENGINEERING	0	107,494	0	107,494	0	0	0
310511 ELEC ENG RESEARCH ACCOUNT	0	496,353	0	496,353	0	0	0
310514 COMPUTING & INFORMATION TECH.	0	6,144	0	6,144	0	0	0
310515 INSTRUCTIONAL AND ADVISING EE	0	15,430	0	15,430	0	0	0
310516 INDUSTRIAL ENGINEERING	0	52,013	0	52,013	0	0	0
310518 IMSE DISTANCE EDUCATION COURSE	0	24,362	0	24,362	0	0	0
310521 COMPUTER SCIENCE & ENGINEERING	0	140,189	0	140,189	0	0	0
310525 COMPUTER USE CSE	0	91,450	0	91,450	0	0	0
310526 COMPUTER USE CSE	0	36,774	0	36,774	0	. 0	0
310530 BIOMEDICAL ENGINEERING	0	46,345	0	46,345	0	0	0
310532 BIO-MED RESEARCH ACCOUNT	0	149,227	0	149,227	0	0	0
310550 MSE RESEARCH ACCOUNT	0	315,132	0	315,132	0	0	0
310553 ELECTRON MICROSCOPE LAB	0	17,858	0	17,858	0	0	0
310555 MATERIAL SCIENCE ENGINEERING	0	38,209	0	38,209	0	0	0
310732 ENGINEERING RESEARCH SUPPLEMEN	0	19,193	0	19,192	0	0	0
310734 DEAN OF ENGINEER/INDIRECT COST	0	156,920	0	156,920	0	0	0
310763 CIVIL ENGINEERING RESEARCH	0	31,229	0	31,229	0	0	0
310783 IDC / CE / ABOLMAALI	0	13,976	0	13,976	0	0	0
310793 COMPUTER SCIENCE ENGR RESEARCH	0	48,935	0	48,935	0	0	0
310805 ELECTRICAL ENGINEERING RESEARC	0	10,808	0	10,808	0	0	0
310844 MECHANICAL ENGR RESEARCH	0	18,939	0	18,939	0	0	0
311696 ENGNG GRAD TUITION ASST PGM	0	1,973,239	0	1,973,239	0	0	0
311885 EDT Salaries	0	180,624	0	180,624	0	0	0
312089 BE EDT Salaries	0	53,400	0	53,400	0	0	0
312099 MAE EDT Salary Funds	0	49,362	0	49,362	0	0	0
313008 MSE-EDT-Salaries Only	0	15,706	0	15,706	0	0	0
313019 IE EDT Salaries	0	6,509	0	6,509	0	0	0
313104 MAE Course Fee	2,500	2,500	0	0,555	0	0	0
313170 Eng Career Fair & Co-op	55,000	55,000	0	0	0	0	0
313289 Engineering Advisors' Salary	0	151,915	0	151,915	0	0	0
313411 IMSE-Presidential Hires	0	121,248	0	121,248	0	0	0
313802 IMSE-NAE faculty Salaries	0	126,613	0	126,613	0	0	0
313821 COE Supplemental DF	0	1,750,000	0	1,750,000	0	0	0
313989 CSE NA Faculty	0						
314013 IMSE Strategic Initiative	0	129,743	0	129,743	0	0	0
214012 HAISE SHARERIC HILITARIAS	0	124,611	0	124,611	0	0	0

			Transfers I	n (Out)			
	Estimated	Budgeted			Excess	Beginning	Ending
epartment	Income	Expenses	Debt Service	Other	Income	Balance	Balance
314014 EE SI Faculty	0	123,926	0	123,926	0	0	
314055 CE NTT TT Conversion	0	9,685	0	9,685	0	0	
315108 MSE GROWTH FUNDS	0	229,845	0	229,845	0	0	
315109 CE GROWTH FUNDS	0	1,897,309	0	1,897,309	0	0	
315110 EE GROWTH FUNDS	0	628,100	0	628,100	0	0	
315111 IE POTENTIAL GROWTH FUND	0	508,254	0	508,254	0	0	
315112 MAE GROWTH FUNDS	0	670,828	0	670,828	0	0	
315113 BE GROWTH FUNDS	0	479,093	0	479,093	0	0	
315114 COE-Engineering Growth Fund	0	855,016	0	855,016	0	0	
315116 CSE Growth Fund	0	1,610,142	0	1,610,142	0	0	
315119 CSE RESEARCH ACCOUNT	0	405,940	0	405,940	0	0	
360240 THOMAS DEWEY FIELD JR END FOR	6,245	6,245	0	0	0	0	
370003 Civil Eng Research Salaries	0	363,229	0	363,229	0	0	
370004 Mech and Aero Eng Research Sal	0	240,885	0	240,885	0	0	
370005 Electrical Eng Research Sal	0	503,543	0	503,543	0	0	
370006 Industrial Eng Research Sal	0	638,349	0	638,349	0	0	
370008 Bioeng Research Salaries	0	811,689	0	811,689	0	0	
370009 Mat Sci Eng Research Salaries	0	201,005	0	201,005	0	0	
ENGINEERING SUBTOTAL	3,563,745	22,002,197	0	18,438,452	0	0	
BERAL ARTS							
310283 DEAN OF LIBERAL ARTS - OPERATI	0	80,000	0	80,000	0	0	
310284 SPECIAL CONCESSIONS-DEAN OF L.	0	1,500	0	1,500	0	0	
310285 COMPUTER USE LIBERAL ARTS	0	7,000	0	7,000	0	0	
310289 ENHANCED DESIGNATED TUITION SO	1,129,795	372,185	0	(757,610)	0	0	
310290 ENHANCED DESIGNATED TUITION VI	630,160	242,291	0	(387,869)	0	0	
310291 DE & ACADEMIC PARTNERSHIP PROG	3,876,037	1,462,438	0	(2,413,599)	0	0	
310292 ENGLISH	0	48,835	0	48,835	0	0	
310293 ENGLISH WRITING CENTER	0	88,709	0	88,709	0	0	
310299 INSTRUCTIONAL AND ADVISING ENG	0	51,916	0	51,916	0	0	
310300 ART	0	61,128	0	61,128	0	0	
310301 ART - COMPUTER USE	0	73,925	0	73,925	0	0	
310303 Glass Sales	30,000	30,000	0	0	0	0	
310309 INSTRUCTIONAL AND ADVISING ART	0	283,683	0	283,683	0	0	
310310 MUSIC	0	24,700	0	24,700	0	0	
310312 INSTRUMENT USER'S : MUSIC	3,000	3,000	0	0	0	0	
310313 MUSIC COURSE SPECIFIC	75,904	75,904	0	0	0	0	
310314 MUSIC - GENERAL USE	75,504	275,000	0	275,000	0	0	
310315 EQUIPMENT REPAIR AND REPLACEME	0	10,603	0	10,603	0	0	
310319 ALL STATE CHOIR CAMP	69,000	69,000	0	0	0	0	
310321 INSTRUCTIONAL AND ADVISING MUS	09,000	58,262	0		0	0	
310322 MODERN LANGUAGES	0			58,262			
STUSEZ INIODERIN LAINGUAGES	0	37,320	0	37,320	0	0	


			Transfers II	n (Out)			
	Estimated	Budgeted			Excess	Beginning	Ending
artment	Income	Expenses	Debt Service	Other	Income	Balance	Balance
310329 POLITICAL SCIENCE	0	24,063	0	24,063	0	0	
310333 INSTRUCTIONAL AND ADVISING POL	0	5,780	0	5,780	0	0	
310334 HISTORY	0	68,390	0	68,390	0	0	
310335 WEBB LECTURES	0	4,350	0	4,350	0	0	
310337 HISTORY - COMPUTER USE	0	2,000	0	2,000	0	0	
310341 PHILOSOPHY	0	12,115	0	12,115	0	0	
310347 SOCIOLOGY & ANTHROPOLGY	0	28,762	0	28,762	0	0	
310353 INSTRUCTIONAL AND ADVISING SOC	0	64,566	0	64,566	0	0	
310354 COMMUNICATION	0	48,503	0	48,503	0	0	
310355 TECH-LAB/CLASS SUPPORT	0	33,560	0	33,560	0	0	
310356 UTA RADIO	0	21,000	0	21,000	0	0	
310358 INSTRUCTIONAL AND ADVISING COM	0	422,569	0	422,569	0	0	
310359 LINGUISTICS & TESOL	0	11,173	0	11,173	0	0	
310360 ENGLISH LANGUAGE INSTITUTE	154,301	154,301	0	0	0	0	
310363 WOMEN'S STUDIES	0	9,405	0	9,405	0	0	
310365 THEATRE ARTS	0	7,834	0	7,834	0	0	
310367 INSTRUCTIONAL AND ADVISING THE	0	225,866	0	225,866	0	. 0	
310368 CRIMINOLOGY & CRIMINAL JUSTICE	0	11,057	0	11,057	0	0	
310371 MASTERS COHORT	0	182,941	0	182,941	0	0	
310373 INSTRUCTIONAL AND ADVISING CRC	0	32,837	0	32,837	0	0	
310374 MILITARY SCIENCE	0	7,608	0	7,608	0	0	
310376 MILITARY SCIENCE TELEPHONE CAL	0	2,940	0	2,940	0	0	
310700 CTR FOR GREATER SOUTHWEST STUD	0	10,000	0	10,000	0	0	
310977 INDIRECT COST REC/DEAN OF LIB	0	13,000	0	13,000	0	0	
311175 ENGL-FIRST YEAR ENGLISH PEARSO	7,735	7,735	0	0	0	0	
311187 TART-DRAMA PRODUCTIONS	0	109,700	0	109,700	0	0	
311583 THEATRE ARTS DANCE PRODUCTION	675	675	0	0	0	0	
311713 COLA GRAD TUITION ASST PRGM	0	345,643	0	345,643	0	0	
311781 AUDIO PRODUCTION CAMP	15,000	15,000	0	0	0	0	
311947 Texas Conducting Workshop	15,000	15,000	0	0	0	0	
313048 UTA Records	500	500	0	0	0	0	
313052 Marching & Concert Band Camp	100,000	100,000	0	0	0	0	
313307 ART-Advisor Salaries	0	17,444	0	17,444	0	0	
313308 COMM-Advisor Salaries	0	23,088	0	23,088	0	0	
313309 CRCJ-Advisor Salaries	0	6,922	0	6,922	0	0	
313310 ENGL-Advisor Salaries	0	10,125	0	10,125	0	0	
313311 HIST-Advisor Salaries	0	9,389	0	9,389	0	0	
313312 MODL-Advisor Salaries	0	9,530	0	9,530	0	0	
313313 POLS-Advisor Salaries	0	5,873	0	5,873	0	0	
313314 SOCI/ANTH-Advisor Salaries	0	3,110	0	3,110	0	0	
313315 THEA-Advisor Salaries	0	9,390	0	9,390	0	0	
313328 Forensic Sci Materials Fees	2,400	2,400	0	0,550	0	0	
313336 COMM Strategic Initiatives	0	310,957	0	310,957	0	Ü	

			Transfers I	n (Out)			
epartment	Estimated Income	Budgeted Expenses	Debt Service	Other	Excess Income	Beginning Balance	Ending Balance
313424 MUSI-Advisor Salaries	0	9,548	0	9,548	0	0	- Contract
313529 HIST-Strategic Initiatives	0	144,025	0	144,025	0	0	
313530 MODL-Strategic Initiatives	0	150,792	0	150,792	0	0	(
313531 ART-Strategic Initiatives	0	186,684	0	186,684	0	0	
313532 ENGL-Strategic Initiatives	0	80,705	0	80,705	0	0	
313786 COLA Instruction	0	615,021	0	615,021	0	0	
313795 MODL Instructional Support	0	272,738	0	272,738	0	0	
313797 ENGL Instructional Support	0	157,783	0	157,783	0	0	
313808 WGS Instructional Support	0	28,800	0	28,800	0	0	
313809 ART Instructional Support	0	430,102	0	430,102	0	0	
313833 MUSI Instructional Support	0	57,699	0	57,699	0	0	
313834 THEA Instructional Support	0	168,990	0	168,990	0	0	
313892 POLS-Strategic Initiative	0	99,100	0	99,100	0	0	
313906 THEA Strategic Initiative	0	89,024	0	89,024	0	0	
318291 COLA Acad Partner Invoice Pmts	0	3,098,199	0	3,098,199	0	0	
360180 MUSIC ENDOWMENT	2,381	2,381	0	0	0	0	
LIBERAL ARTS SUBTOTAL	6,111,888	11,356,091		5,244,203	0	0	
RSING							
310346 INSTRUCTIONAL AND ADVISING KIN	0	206,622	0	206,622	0	0	
310604 NURSING DISTANCE EDUCATION	235,000	235,000	0	0	0	0	
310605 SPECIAL CONCESSIONS-DEAN OF NU	0	1,500	0	1,500	0	0	
310609 COLLEGE_NURSING COMPUTER LAB	0	142,661	0	142,661	0	0	
310610 ENHANCED DESIGNATED TUITION	1,695,824	786,845	0	(908,979)	0	0	
310617 ACADEMIC PARTNERSHIP MSN NURSI	5,459,210	143,088	0	(5,316,122)	0	0	
310619 UNDERGRADUATE ACADEMIC PART PR	24,354,524	1,297,138	0	(23,057,386)	0	0	
311054 INDIRECT COST RECOVERY / NURSI	0	368,193	0	368,193	0	0	
311466 NURSING ACDMC PRTNRSHP RNMSN	1,547,302	55,010	0	(1,492,292)	0	0	
311467 NURSING ACDMC PRTNRSHP FNP PRG	13,393,260	233,879	0	(13,159,381)	0	0	
312067 KINE-Public Health	0	150,432	0	150,432	0	0	
313070 Simulation Fee	911,820	911,820	0	0	0	0	
313073 NURSING ACDPART ADULT GERONP	0	664,201	0	664,201	0	0	
313074 NURSING ACD PART DNP	0	454,102	0	454,102	0	0	
313075 NURSING ACD PART PEDIATRICNP	0	198,398	0	198,398	0	0	
313079 NURSING CTR FOR RES SUPPORT	0	431,437	0	431,437	0	0	
313080 Nursing Grad Acad.Part MSN	0	742,696	0	742,696	0	0	
313081 Nursing UG Acad.Part BSN	0	962,170	0	962,170	0	0	
313082 Nursing UG Acad.Part RN-BSN	0	366,542	0	366,542	0	0	
313086 Nursing GR Acad.Part FNP Prg	0	1,495,847	0	1,495,847	0	0	
313087 Nursing Smart Hosp Support	0	216,614	0	216,614	0	0	
313089 NURSING UG PROGRAM SUPPORT	0	5,010,721	0	5,010,721	0	0	
313090 NURSING GRAD PROGRAM SUPPORT	0	2,432,874	0	2,432,874	0	0	

			Transfers	In (Out)			
	Estimated	Budgeted			Excess	Beginning	Ending
Department	Income	Expenses	Debt Service	Other	Income	Balance	Balance
313091 NURSING ENROLLMENT SUPPORT	0	3,023,515	0	3,023,515	0	0	0
313118 KINE-A/O Accelerated ON LINE	2,451,274	382,822	0	(2,068,452)	0	0	0
313298 KINE-New Initiatives	0	106,050	0	106,050	0	0	0
313299 Nursing Acd Part Adult GeroNP	7,653,708	130,021	0	(7,523,687)	0	0	0
313300 Nursing Acd Part DNP	1,597,283	5,161	0	(1,592,122)	0	0	0
313301 Nursing Acd part PediatricNP	2,297,086	38,837	0	(2,258,249)	0	0	0
313302 Nursing GR Acad. Part RN-FNP	2,711,065	46,005	0	(2,665,060)	0	0	0
313517 CONHI-National Academy Faculty	0	651,458	0	651,458	0	0	0
313518 KINE-National Academy Faculty	0	170,182	0	170,182	0	0	0
313859 CONHI MRKT and COMM	0	366,932	0	366,932	0	0	0
313979 Nursing UG Strat Initiative	0	105,946	0	105,946	0	0	0
313980 Nursing Grad Strategic Initiat	0	335,489	0	335,489	0	0	0
315138 NURSING UNDER GRADUATE EDT	0	484,690	0	484,690	0	0	0
315139 NURSING GRADUATE EDT	0	217,667	0	217,667	0	0	0
318118 KINE Acad Part Invoice Pmts	0	1,144,786	0	1,144,786	0	0	0
318299 Gero NP Acad Part Invoice Pmts	0	3,478,230	0	3,478,230	0	0	0
318300 DNP Acad Part Invoice Pmts	0	667,854	0	667,854	0	0	0
318301 Ped NP Acad Part Invoice Pmt	0	1,043,317	0	1,043,317	0	. 0	0
318302 NursGR RN-FNP Acad Part Invoic	0	1,231,882	0	1,231,882	0	0	0
318466 RNMSN Acad Part Invoice Pmts	0	702,581	0	702,581	0	0	0
318467 FNP Prg Acad Part Invoice Pmts	0	6,114,336	0	6,114,336	0	0	0
318617 MSN Nurs Acad Partner Invoice	0	2,565,331	0	2,565,331	0	0	0
318619 Nurs UG Acad Part Invoice Pmt	0	9,209,243	0	9,209,243	0	0	0
370001 Kinesiology Research Salaries	0	1,245,953	0	1,245,953	0	0	0
370010 Nursing Dean Research Salaries	0	179,060	0	179,060	0	0	0
370011 Nursing - UG Research Salaries	0	168,741	0	168,741	0	0	0
370012 Nursing - GRAD Research Salari	0	535,090	0	535,090	0	0	0
NURSING SUBTOTAL	64,307,356	51,858,969	0	(12,448,387)	0	0	0
SCIENCE							
310379 SCIENCE	0	241,085	0	241,085	0	0	0
310381 SPECIAL CONCESSIONS-DEAN OF SC	0	1,107,829	0	1,107,829	0	0	0
310386 ARMSTRONG AZYP	150,000	150,000	0	0	0	0	0
310387 UTEACH HALE	0	69,000	0	69,000	0	0	0
310388 SCIENCE AMBASSADOR	0	33,468	0	33,468	0	0	0
310389 ENHANCED DESIGNATED TUITION SC	1,444,690	745,843	0	(698,847)	0	0	0
310390 DE & ACADEMIC PARTNERSHIP PROG	3,500,000	777,369	0	(2,722,631)	0	0	0
310392 BIOLOGY	0	168,318	0	168,318	0	0	0
310398 INSTRUCTIONAL AND ADVISING BIO	0	133,793	0	133,793	0	0	
310399 DE & ACADEMIC PARTNERSHIP PROG	0	293,636	0	293,636	0	0	0
310400 CHEMISTRY	0	140,915	0			V	0
310401 CHEMISTRY RESEARCH ACCOUNT	0		_	140,915	0	0	0
	U	451,566	0	451,566	0	0	0

			Transfers II	n (Out)			
	Estimated	Budgeted			Excess	Beginning	Ending
epartment	Income	Expenses	Debt Service	Other	Income	Balance	Balance
310407 INSTRUCTIONAL AND ADVISING CHE	0	109,835	0	109,835	0	0	0
310408 EARTH & ENVIRONMENTAL SCIENCES	0	34,453	0	34,453	0	0	0
310413 FIELD CAMP	28,500	28,500	0	0	0	0	0
310418 INSTRUCTIONAL AND ADVISING EES	0	34,353	0	34,353	0	0	0
310419 MATHEMATICS	0	38,554	0	38,554	0	0	0
310425 STATISTICAL CONSULTING LAB - M	2,600	2,600	0	0	0	0	0
310427 INSTRUCTIONAL AND ADVISING MAT	0	171,461	0	171,461	0	0	0
310428 DE & ACADEMIC PARTNERSHIP PROG	0	251,263	0	251,263	0	0	C
310429 PHYSICS	0	67,945	0	67,945	0	0	C
310430 PHYSICS RESEARCH ACCOUNT	0	524,847	0	524,847	0	0	C
310433 PLANETARIUM	120,900	120,900	0	0	0	0	C
310439 INSTRUCTIONAL AND ADVISING PHY	0	64,622	0	64,622	0	0	(
310441 PSYCHOLOGY	0	58,821	0	58,821	0	0	(
310445 INSTRUCTIONAL AND ADVISING PSY	0	28,731	0	28,731	0	0	(
310446 DE & ACADEMIC PARTNERSHIP PROG	0	96,201	0	96,201	0	0	
310447 SCIENCE LEARNING CENTER	0	1,418	0	1,418	0	0	
310448 IDC CENTER HIGH ENERGY PHYSICS	0	51,590	0	51,590	0	0	(
310861 INDIRECT COST RECOVERY / SCIEN	0	30,835	0	30,835	0.	0	
310880 INDIRECT COST RECOVERY / CHEMI	0	32,951	0	32,951	0	0	
310924 PHYSICS/INDIRECT COST RECOVERY	0	134,624	0	134,624	0	0	
311112 DE & ACADEMIC PARTNERSHIP PROG	0	52,416	0	52,416	0	0	
311444 MATHEMATICS EMPORIUM	0	53,585	0	53,585	0	0	
311695 SCIENCE GRAD TUITION ASST PGM	0	324,200	0	324,200	0	0	
311934 PSYC-Royalty Payments	5,000	5,000	0	0	0	0	
313197 Chemistry Book Funds	100,000	100,000	0	0	0	0	
313292 SCIE-Advising Salaries	0	35,646	0	35,646	0	0	
313505 Physics Strategic Initiative	0	121,646	0	121,646	0	0	
313523 Math Strategic Initiative	0	129,281	0	129,281	0	0	
313865 PSYC Strategic Initiative	0	330,778	0	330,778	0	0	
313898 EES GTA Tuition Scholarships	0	140,636	0	140,636	0	0	
313899 PSYC GTA Tuition Scholarships	0	157,511	0	157,511	0	0	
313900 Math GTA Tuition Scholarships	0	320,638	0	320,638	0	0	
313901 EES Strategic Initiative	0	124,611	0	124,611	0	0	
313905 COS Strategic Initiative	0	207,463	0	207,463	0	0	
313932 EES ENVR Field Camp Fees	7,469	7,469	0	0	0	0	
313934 CHEM GTA Tuition Scholarships	0	364,518	0	364,518	0	0	
313944 BIOL GTA Tuition Scholarships	0	262,174	0	262,174	0	0	
313945 PHYS GTA Tuition Scholarships	0	239,535	0	239,535	0	0	
314026 BIOL Strategic Initiative	0	239,224	0	239,224	0	0	
314043 Biology National Academy	0	238,271	0	238,271	0	0	
318390 COS Acad Partner Invoice Pmts	0	2,029,115	0	2,029,115	0	0	
360561 SHIMADZU PROF ANALYTICAL CHEM	27,968	27,968	0	2,029,115	0	0	
	2,375		0	0	0	•	(
360760 MATH STUDENT SCHLSHP FAC RSRCH	2,375	2,375	0	0	0	0	

			Transfers	In (Out)			
	Estimated	Budgeted	0		Excess	Beginning	Ending
Department	Income	Expenses	Debt Service	Other	Income	Balance	Balance
370013 Science Dean Research Salaries	0	221,803	0	221,803	0	0	0
370014 Biology Research Salaries	0	874,178	0	874,178	0	0	0
370015 Chemistry Research Salaries	0	1,044,218	0	1,044,218	0	0	0
370016 Earth & Env Sci Research Sal	0	337,830	0	337,830	0	0	0
370018 Physics Research Salaries	0	1,056,314	0	1,056,314	0	0	0
370019 Psychology Research Salaries	0	854,010	0	854,010	0	0	0
SCIENCE SUBTOTAL	5,389,502	16,099,739	0	10,710,237	0	0	0
SOCIAL WORK							
310572 SCHOOL OF SOCIAL WORK	0	110,318	0	110,318	0	0	0
310575 SPECIAL CONCESSIONS-DEAN OF S.	0	1,500	0	1,500	0	0	0
310577 COMPUTER USE: SOCIAL WORK	0	140,000	0	140,000	0	0	0
310587 INSTRUCTIONAL & ADVISING SOCIA	598,404	598,404	0	0	0	0	0
311034 INDIRECT COSTS - SOCIAL WORK	0	118,300	0	118,300	0	0	0
311750 SW PROGRAM REPLACEMENT FUNDS	0	3,658,235	0	3,658,235	0	0	0
313330 SOCW-Prof Liab Insurance	25,733	25,733	0	0	0	0	0
313926 SSW Strategic Initiative DEI	0	203,444	0	203,444	0	. 0	0
313968 SOCW Online Course	1,699,869	1,699,869	0	0	0	0	0
360653 SW ENDOW CMAS SCHOLARSHIP	1,294	1,294	0	0	0	0	0
360654 SW ENDOW CAAS SCHOLARSHIP	1,293	1,293	0	0	0	0	0
SOCIAL WORK SUBTOTAL	2,326,593	6,558,390	0	4,231,797	0	0	0
DESIGNATED FUNDS TOTAL	425,724,503	399,697,216	(3,653,148)	(29,005,974)	(6,631,835)	6,631,835	0



The University of Texas at Arlington 2022-23 Budget Tuition and Student Fees

		2021-22	2022-23					
	GENERAL	DESIGNATED	AUXILIARY	TOTAL	GENERAL	DESIGNATED	AUXILIARY	TOTAL
TUITION								
Tuition	58,490,989			58,490,989	62,850,000			62,850,000
Designated Tuition	30,130,303	212,430,040		212,430,040	02,030,000	217,200,000		217,200,000
Tuition Differential	8,148,418	212, 130,010		8,148,418	9,200,000	217,200,000		9,200,000
Differential Tuition	0,110,110	12,002,342		12,002,342	3,200,000	12,715,263		12,715,263
NET TUITION	66,639,407	224,432,382		291,071,789	72,050,000	229,915,263		301,965,263
MANDATORY STUDENT FEES								
317077 Student Services Fee		7,844,013		7,844,013		7,973,600		7,973,600
317083 Telephone Registration Fee - University		343,081		343,081		344,450		344,450
317086 Information Technology Fee		26,625,500		26,625,500		26,754,500		26,754,500
317096 Pledged Student Union Fee		2,392,928		2,392,928		2,304,200		2,304,200
317103 International Education Fee		253,098		253,098		248,510		248,510
317107 Clearing Acct - Library Service Fee		10,984,288		10,984,288		10,744,500		10,744,500
317117 Graduate Student Program Enhancement		560,403		560,403		750,000		750,000
477012 Recreational Facilities Fee		300,403	4,601,784	4,601,784		750,000	4,441,400	4,441,400
477013 May Express Student ID Card			958,705	958,705			931,800	931,800
477014 Intercollegiate Athletics Fee			5,522,557	5,522,557			5,320,600	5,320,600
477015 Medical Services Fee			3,480,099	3,480,099			3,395,700	3,395,700
477155 Shuttle Bus Fee								
TOTAL MANDATORY STUDENT FEES		49,003,311	639,137 15,202,282	639,137 64,205,593		49,119,760	657,500 14,747,000	657,500 63,866,760
TOTAL MANDATORY STUDENT FEES		49,003,311	15,202,282	04,205,593		49,119,760	14,747,000	03,800,700
PROGRAM, COURSE RELATED & OTHER INCIDENTAL FEES								
310022 In State Distance Education Fee		500,000		500,000				
310023 Out of State Distance Education Fee		30,000		30,000				
310031 Foreign Student Application Fee-Graduate		550,000		550,000		1,100,000		1,100,000
310088 Delinquent Accounts Receivable Fees		638,500		638,500		638,500		638,500
310097 Universities Center at Dallas Studert Fee		15,300		15,300		15,300		15,300
310173 Returned Check Charge		10,000		10,000		15,000		15,000
310192 Testing Center Fees		208,510		208,510		208,510		208,510
310199 Career Services-Resume Fund						1,024		1,024
310202 International Student Service Incidental Fee		1,089,277		1,089,277		1,185,000		1,185,000
310203 Int'l Recruitment & Development		5,000		5,000		5,000		5,000
310208 Undergraduate Application Fee		1,875,000		1,875,000		1,875,000		1,875,000
310209 International Undergrad Student Application Fee		125,000		125,000		125,000		125,000
310225 Transcripts		600,000		600,000		700,000		700,000
310226 Graduation Fee		10,000		10,000		11,000		11,000
310251 Student Orientation Programs		980,000		980,000		1,200,000		1,200,000
310278 Commencement		530,000		530,000		600,000		600,000
310291 DE & Academic Partnership Program		3,876,037		3,876,037		3,876,037		3,876,037
310313 Music Course Specific Fee		75,854		75,854		75,904		
310390 DE & ACADEMIC PARTNERSHIP PROG		2,811,204						75,904
310413 Field Camp Fee - Geology				2,811,204		3,500,000		3,500,000
310480 Engineering On-Line Course Fee		28,500		28,500		28,500		28,500
510400 Engineering Oil-Line Course ree		293,591		293,591		500,000		500,000

The University of Texas at Arlington 2022-23 Budget Tuition and Student Fees

		2021-22			2022-23				
	GENERAL	DESIGNATED	AUXILIARY	TOTAL	GENERAL	DESIGNATED	AUXILIARY	TOTAL	
310604 Nursing Distance Education		235,000		235,000		235,000		235,000	
310617 ACADEMIC PARTNERSHIP MSN NURSI		6,193,987		6,193,987		5,459,210		5,459,210	
310619 UNDERGRADUATE ACADEMIC PART PR		30,853,479		30,853,479		24,354,524		24,354,524	
310642 DE & ACADEMIC PARTERSHIP PROGR		6,262,721		6,262,721		6,262,721		6,262,721	
310685 Library Fines		63,661		63,661		20,000		20,000	
310687 Library - Lost Books		40,400		40,400		4,000		4,000	
311458 DE_ACADEMIC PARTNERSHIP PROG		885,643		885,643		4,000		4,000	
311466 NURSING ACDMC PRTNRSHP RNMSN		1,133,785		1,133,785		1,547,302		1,547,302	
311467 NURSING ACDMC PRTNRSHP FNP PRG		14,105,791		14,105,791		13,393,260		13,393,260	
312017 COEd Clinical Experience Fee		425,000		425,000		425,000		425,000	
312018 COEd TEA Technology Fee		25,000		25,000		25,000		25,000	
313070 Simulation Fee		449,403		449,403		911,820		911,820	
313104 MAE Course Fee		2,500		2,500		2,500		2,500	
313118 KINE-A/O Accelerated Online MBA		1,930,003		1,930,003		2,451,274		2,451,274	
313119 COB-AO Accelerated Online MBA		90,000		90,000		2,431,274		2,431,274	
313299 Nursing Acd Part Adjult Gero NP		6,610,337		6,610,337		7,653,708		7,653,708	
313300 Nursing Acd Part DNP		1,908,387		1,908,387		1,597,283		1,597,283	
313301 Nursing Acd part PediatricNP		2,432,166		2,432,166		2,297,086		2,297,086	
313302 Nursing GR Acad. Part RN-FNP		3,394,749							
313328 Forensic Sci Materials Fee		2,425		3,394,749 2,425		2,711,065 2,400		2,711,065 2,400	
313398 EM-Common App-Application Fees		150,000		150,000		200,000		200,000	
313550 US STUDENT APPLICATION CHARGE		291,280							
313884 Inclusive Access Fees		291,200		291,280		450,000		450,000	
313932 EES ENVR Field Camp Fees						1,639,558		1,639,558	
313966 Distance Ed Fee-PRV						7,469		7,469	
313968 SOCW Online Course						1,000,000		1,000,000	
314132 CAPPA PAPL MPA AP Program						1,699,869		1,699,869	
		10,000		10,000		885,643		885,643	
317081 Late Reg Fees-Enroll Mgmt 317082 Post Census Reg Fee EnrollMgmt		10,000		10,000		500		500	
TOTAL INCIDENTAL STUDENT FEES		45,000		45,000		50,000		50,000	
TOTAL INCIDENTAL STODENT FEES		91,792,490		91,792,490		90,945,967		90,945,967	
OTHER STUDENT FEES									
470021 University Police Parking Fee			4,305,474	4,305,474			4,964,306	4,964,306	
470085 Kalpana Chawla Hall Forfeit Charges			15,000	15,000			15,000	15,000	
470086 University Housing Forfeit Charges			12,250	12,250			12,250	12,250	
470091 Arlington Hall Forfeit Charges			22,500	22,500			22,500	22,500	
470092 Arbor Oaks/Timber Brook Apartments Forfeit Charges			22,000	22,000			22,000	22,000	
470129 Vandergriff Hall - Fees & Forfeitures			30,000	30,000			30,000	30,000	
470130 The Lofts at College Park - Fees & Forfeitures			3,000	3,000			3,000	3,000	
470132 Heights of Pecan Apartments - Fees & Forfeitures			18,000	18,000			18,000	18,000	
470171 West Campus Residence Hall			18,000	18,000			18,000	18,000	
470175 Mav Express			35,000	35,000			35,000	35,000	
TOTAL OTHER FEES			4,481,224	4,481,224			5,140,056	5,140,056	

The University of Texas at Arlington 2022-23 Budget Tuition and Student Fees

	2021-22			2022-23				
	GENERAL	DESIGNATED	AUXILIARY	TOTAL	GENERAL	DESIGNATED	AUXILIARY	TOTAL
TOTAL FEES		140,795,801	19,683,506	160,479,307		140,065,727	19,887,056	159,952,783
TOTAL TUITION AND STUDENT FEES	66,639,407	365,228,183	19,683,506	451,551,096	72,050,000	369,980,990	19,887,056	461,918,046

The University of Texas at Arlington FY23 Budget Student Services Fee

INCOME	COST CENTER	DESCRIPTION	FY22 BUDGET	FY23	INCREASE	% INC
510010 - VP for Student Affairs	317077 Stdnt Serv Fee Student Affairs			BUDGET	(DECREASE)	(% DEC)
510010 - VP for Student Arians	TOTAL ESTIMATED INCOME	Income	7,844,013	7,973,600	129,587	1.65 %
	TOTAL ESTIMATED INCOME	Income	7,844,013	7,973,600	129,587	1.65 %
EXPENSES	TOTAL BUDGETED EXPENSES	Expenses	0	0	0	0.00 %
	EXCESS INCOME AFTER EXPENSES		7,844,013	7,973,600	129,587	1.65 %
			FY22	FY23	INCREASE	% INC
TRANSFERS	COST CENTER	DESCRIPTION	BUDGET	BUDGET	(DECREASE)	(% DEC)
510010 - VP for Student Affairs	310230 STUDENT AFFAIRS	Transfer To	(1,956,272)	(1,745,706)	210,566	(10.76) %
511003 - Career Services	310194 CAREER SERVICES - CAREER DAY	Transfer To	0	(11,366)	(11,366)	0.00 %
511003 - Career Services	310200 CAREER SERVICES	Transfer To	(661,006)	(685,706)	(24,700)	3.74 %
511010 - Campus Recreation	310238 SPIRIT GROUPS	Transfer To	(228,078)	(231,578)	(3,500)	1.53 %
511011 - Involvement & Engagement	310234 Involvement & Engagement	Transfer To	(218,894)	(221,694)	(2,800)	1.28 %
511016 - Assoc VP Dean of Students	311763 ASSOC VP SA-HEATHER SNOW	Transfer To	0	(14,300)	(14,300)	0.00 %
511016 - Assoc VP Dean of Students	313225 RVSP/LGBTQA Programs	Transfer To	(33,000)	(9,300)	23,700	(71.82) %
511016 - Assoc VP Dean of Students	314038 LGBTQPlus Outreach Program	Transfer To	0	(38,000)	(38,000)	0.00 %
512002 - New Student Courses	310201 New Student Courses	Transfer To	(15,038)	0	15,038	(100.00) %
512003 - Counseling and Psy Services	310197 COUNSELING SERVICES	Transfer To	(765,044)	(780,744)	(15,700)	2.05 %
512005 - Academic Success Center	310229 COST-SHARE TUTORIAL SERVICES	Transfer To	(205,152)	(220,190)	(15,038)	7.33 %
512201 - Movin Mavs	310247 WHEELCHAIR BASKETBALL	Transfer To	(273,143)	(280,543)	(7,400)	2.71 %
512301 - Leadership Center	310240 LEADERSHIP CENTER	Transfer To	(426,129)	(444,234)	(18,105)	4.25 %
512302 - Fraternity and Sorority Life	310241 Fraternity & Sorority Life	Transfer To	(269,564)	(297,344)	(27,780)	10.31 %
512303 - Student Activities	310239 Student Activities Main	Transfer To	(320,275)	(331,380)	(11,105)	3.47 %
512303 - Student Activities	310242 EXCEL	Transfer To	(130,670)	(130,670)	0	0.00 %
512303 - Student Activities	310249 HOMECOMING ACCOUNT	Transfer To	(36,980)	(36,980)	0	0.00 %
512305 - Student Organizations Main	312037 Student Organizations Office	Transfer To	(184,617)	(209,804)	(25,187)	13.64 %
512306 - Student Governance	310248 Student Governance Main	Transfer To	(341,196)	(347,301)	(6,105)	1.79 %
512401 - Multicultural Affairs	310243 MULTICULTURAL AFFAIRS	Transfer To	(322,804)	(349,009)	(26,205)	8.12 %
512402 - Transition Programs & Svcs	310252 PARENT INITIATIVE	Transfer To	(176,076)	(251,876)	(75,800)	43.05 %
512402 - Transition Programs & Svcs	313891 Student Transition Programs	Transfer To	(19,000)	(19,000)	0	0.00 %
512403 - Military and Veteran Services	315134 Veteran Programs	Transfer To	(23,500)	(40,400)	(16,900)	71.91 %
512501 - Student Publications	470032 STUDENT PUBLICATIONS	Transfer To	(628,536)	(655,736)	(27,200)	4.33 %
512502 - Student Access & Resource Ctr	310246 OFFICE FOR STUDENTS W/DISABILI	Transfer To	(354,201)	(356,501)	(2,300)	0.65 %
512503 - Student Conduct	310232 STUDENT CONDUCT	Transfer To	(254,838)	(264,238)	(9,400)	3.69 %
	TOTAL TRANSFERS		(7,844,013)	(7,973,600)	(129,587)	1.65 %
	BALANCE AFTER TRANSFERS		0	0	0	0.00 %

Student Services Fee is \$12.20 per semester credit hour, up to a maximum of \$150.

			FY22	FY23	INCREASE	% INC
INCOME	COST CENTER	DESCRIPTION	BUDGET	BUDGET	(DECREASE)	(% DEC)
320000 - Chief Financial Officer & VP	310050 DESIGNATED TUITION	Income	212,430,040	217,200,000	4,769,960	2.25 %
	TOTA - ESTIMATED INCOME	Income	212,430,040	217,200,000	4,769,960	2.25 %
BEGINNING BALANCE	COST CENTER	DESCRIPTION				
320000 - Chief Financial Officer & VP	310090 DESIGNATED TUITION	Beginning Balance	0	5,800,000	5,800,000	100 %
	TOTA_BEGINNING BALANCE	Beginning Balance	0	5,800,000	5,800,000	100 %
EXPENSES	COST CENTER	DESCRIPTION				
320000 - Chief Financial Officer & VP	310090 DESIGNATED TUITION	Expenses	1,708,894	1,908,612	199,718	11.69 %
	TOTA_BUDGETED EXPENSES	Expenses	1,708,894	1,908,612	199,718	11.69 %
	EXCESS INCOME AFTER EXPENSES		210,721,146	221,091,388	10,370,242	4.92 %
TRANSFERS PRESIDENT	COST CENTER	DESCRIPTION				
110000 - President	3100C3 PRESIDENT'S OFFICE	Transfer To	(80,000)	(80,000)	0	0.00 %
110000 - President	3100C4 PRESIDENT'S OFFICE SPECIAL	Transfer To	(464,550)	(592,062)	(127,512)	27.45 %
110000 - President	3100C9 INSTITUTIONAL MEMBERSHIPS	Transfer To	(230,000)	(230,000)	0	0.00 %
110000 - President	310012 TIER ONE STRATEGIC INITIATIVES	Transfer To	(7,948,815)	(7,948,815)	0	0.00 %
365000 - VP Diversity Equity Inclusion	312120 VP Diversity, Equity, Inclusion	Transfer To	(328,895)	(328,895)	0	0.00 %
PRESIDENT SUBTOTAL			(9,052,260)	(9,179,772)	(127,512)	1.41 %
GOVERNMENT RELATIONS						
355000 - Government Relations	3135C2 AUSTIN OFFICE LEASE-CONGRESS	Transfer To	(65,000)	(65,000)	0	0.00 %
355000 - Government Relations	315126 Government Relations	Transfer To	(660,558)	(685,513)	(24,955)	3.78 %
GOVERNMENT RELATIONS SUBTOTAL			(725,558)	(750,513)	(24,955)	3.44 %
INTERNAL AUDIT						
425000 - Internal Audit	310184 INTERNAL AUDIT	Transfer To	(1,115,278)	(1,115,278)	0	0.00 %
425000 - Internal Audit	315142 Audit Fees	Transfer To	(100,000)	(100,000)	0	0.00 %
INTERNAL AUDIT SUBTOTAL			(1,215,278)	(1,215,278)	0	0.00 %
UNIVERSITY COUNSEL						
430000 - Office of Legal Affairs	311653 OFFICE OF LEGAL AFFAIRS-M&O	Transfer To	(795,500)	(875,000)	(79,500)	9.99 %
430000 - Office of Legal Affairs	315143 Legal Fees	Transfer To	(100,000)	(100,000)	0	0.00 %
UNIVERSITY COUNSEL SUBTOTAL			(895,500)	(975,000)	(79,500)	8.88 %
PROVOST						
415000 - UTARL/Fort Worth	310648 UTA/FORT WORTH OPERATIONS	Transfer To	(187,689)	(187,689)	0	0.00 %
510011 - Inst Effectiveness and Report	310264 INSTITUTIONAL RES, PLANNING &	Transfer To	(86,700)	(101,700)	(15,000)	17.30 %
510013 - Center Mexican Amer Studies	310571 CENTER FOR MEXICAN-AMERICAN ST	Transfer To	(57,997)	(57,997)	0	0.00 %
510021 - Academic Planning and Policy	313525 Academic Planning & Policy-DT	Transfer To	(188,224)	(188,528)	(304)	0.16 %
645101 - Center for African American St	311215 SOCW-CTR FOR AFRICAN AMERICAN	Transfer To	(329,253)	(329,253)	0	0.00 %
512001 - University Advising Ct	310063 UNIVERSITY ADVISING CENTER	Transfer To	(37,949)	(27,280)	10,669	(28.11) %
512001 - University Advising Ct	310655 UNIVERSITY ADVISING CENTER	Transfer To	(32,403)	(22,203)	10,200	(31.48) %
512001 - University Advising Ct	313493 UAC Advising Market Adjustment	Transfer To	(291,370)	(297,370)	(6,000)	2.06 %
512002 - New Student Courses	310193 New Student Courses	Transfer To	(203,300)	(199,300)	4,000	(1.97) %
512005 - Academic Success Center	310228 SUPPLEMENTAL INSTRUCTION M & O	Transfer To	(519,745)	(570,385)	(50,640)	9.74 %

TRANSFERS	COST CENTER	DESCRIPTION				
512005 - Academic Success Center	314095 ASC Retention and Completion	Transfer To	0	(1,256,091)	(1,256,091)	0.00 %
512009 - University Studies	314034 University Studies DES	Transfer To	0	(142,769)	(142,769)	0.00 %
511002 - Division of Student Success	310064 DSS-Division Student Success	Transfer To	(64,169)	(52,769)	11,400	(17.77) %
511002 - Division of Student Success	310195 DSS-Div of Student Success1302	Transfer To	(534,412)	(475,340)	59,072	(11.05) %
511002 - Division of Student Success	310254 DSS Advising Salaries & Ops	Transfer To	(15,508)	(8,508)	7,000	(45.14) %
511002 - Division of Student Success	313495 DSS Retention and Completion	Transfer To	(1,255,230)	0	1,255,230	(100.00) %
511002 - Division of Student Success	313914 DSS Academic Advising Support	Transfer To	0	(1,209,186)	(1,209,186)	0.00 %
510005 - Graduate School	311388 GRADUATE SCHOOL	Transfer To	(189,033)	(189,033)	0	0.00 %
510006 - Honors College Dean	310062 HONORS INSTRUCTIONAL AND ADVIS	Transfer To	(24,817)	(24,817)	0	0.00 %
510006 - Honors College Dean	310650 HONORS COLLEGE	Transfer To	(61,550)	(61,550)	0	0.00 %
512008 - Interdisciplinary Studies	311623 INTS MAINT & OP EXP	Transfer To	(7,794)	(7,794)	0	0.00 %
510017 - Faculty Affairs	311375 FACULTY AFFAIRS	Transfer To	(170,617)	(444,154)	(273,536)	160.32 %
510017 - Faculty Affairs	311652 SERVICE LEARNING OPS M&O	Transfer To	(10,500)	(10,500)	0	0.00 %
510017 - Faculty Affairs	313180 Womens Faculty/Staff Network	Transfer To	(2,000)	(2,000)	0	0.00 %
510017 - Faculty Affairs	313358 Maverick Advantage-Provost	Transfer To	(164,267)	(164,267)	0	0.00 %
510017 - Faculty Affairs	313388 CRTLE-M&O	Transfer To	(45,664)	(123,765)	(78,101)	171.03 %
510017 - Faculty Affairs	313781 Faculty Affairs Leadership Aca	Transfer To	0	(24,000)	(24,000)	0.00 %
210000 - Provost Office	310013 OFFICE OF THE PROVOST	Transfer To	(339,504)	(339,200)	304	(0.09) %
210000 - Provost Office	310014 ACADEMIC INITIATIVES-PROVOST O	Transfer To	(3,698,797)	(3,130,200)	568,597	(15.37) %
210000 - Provost Office	310018 JENKINS GARRETT PROFESSORSHIPS	Transfer To	(30,575)	(30,575)	0	0.00 %
210000 - Provost Office	310020 FACULTY SENATE	Transfer To	(150,000)	(150,000)	0	0.00 %
210000 - Provost Office	310025 SACS QEP PHASE II	Transfer To	(173,227)	(173,227)	0	0.00 %
210000 - Provost Office	312077 UTSI	Transfer To	(509,170)	(509,170)	0	0.00 %
210000 - Provost Office	313069 Strategic Inst. Reserve Pool	Transfer To	(4,756,518)	(2,562,180)	2,194,338	(46.13) %
210000 - Provost Office	313508 President's Nat Acad Clearing	Transfer To	(1,335,204)	(1,412,415)	(77,211)	5.78 %
210000 - Provost Office	314044 PRV A&P Salary Reserve Pool	Transfer To	0	(650,000)	(650,000)	0.00 %
210000 - Provost Office	315136 Advising Case Management	Transfer To	(1,364,777)	(57,662)	1,307,115	(95.77) %
PROVOST SUBTOTAL			(16,837,966)	(15,192,878)	1,645,088	(9.77) %
VP ADMIN CAMPUS OPERATIONS						
315101 - Police Department	310649 KEY CONTROL	Transfer To	(33,320)	(33,320)	0	0.00 %
315101 - Police Department	313866 Police Dept-Memberships	Transfer To	(4,000)	(5,000)	(1,000)	25.00 %
315101 - Police Department	313867 PD-Recruiting and Training	Transfer To	(42,754)	(50,735)	(7,981)	18.67 %
315101 - Police Department	313868 Police Dept-CID Unit	Transfer To	(19,387)	(26,160)	(6,772)	34.93 %
315101 - Police Department	315102 Police-Designated Tuition	Transfer To	(1,262,963)	(1,210,285)	52,678	(4.17) %
315101 - Police Department	315120 Public Safety Officers 3xxxx	Transfer To	(192,058)	(162,577)	29,481	(15.35) %
315101 - Police Department	315130 Police Communications	Transfer To	(284,297)	(350,702)	(66,405)	23.36 %
315107 - Environmental Health_Safety	311089 ENVIRONMENTAL HEALTH & SAFETY	Transfer To	(671,481)	(671,481)	0	0.00 %
315106 - Facilities Mgmt Administration	311081 FACILITIES MANAGEMENT ADMIN &	Transfer To	(475,042)	(1,030,606)	(555,564)	116.95 %
315106 - Facilities Mgmt Administration	311083 FACILITIES MANAGEMENT BULDG MA	Transfer To	(431,500)	(584,180)	(152,680)	35.38 %
315106 - Facilities Mgmt Administration	311084 FACILITIES MANAGEMENT CUSTODIA	Transfer To	(1,207,818)	(1,388,848)	(181,030)	14.99 %
315106 - Facilities Mgmt Administration	311085 FACILITIES MANAGEMENT GROUNDS	Transfer To	(351,297)	(436,297)	(85,000)	24.20 %
315106 - Facilities Mgmt Administration	311088 ENERGY CONSERVATION PROJECT SE	Transfer To	(1,110,130)	0	1,110,130	(100.00) %
315102 - Office of Sustainability	310134 UNIVERSITY SUSTAINABILITY COMM	Transfer To	(35,000)	(35,000)	0	0.00 %
315102 - Office of Sustainability	310181 OFFICE OF SUSTAINABILITY	Transfer To	(9,500)	(45,283)	(35,783)	376.66 %
315109 - Emergency Management	315146 Emergency Management	Transfer To	(317,423)	(317,423)	0	0.00 %
315201 - Special Events Facilities	310250 TEXAS HALL	Transfer To	(56,400)	(56,400)	0	0.00 %
315201 - Special Events Facilities	470096 COLLEGE PARK CENTER	Transfer To	(1,094,050)	(1,094,050)	0	0.00 %
315201 - Special Events Facilities	470098 SPECIAL EVENTS FACILITIES TICK	Transfer To	(276,185)	(276,185)	0	0.00 %
315202 - University Ctr and SummerCamps	470084 UNIVERSITY CENTER	Transfer To	(2,190,970)	(2,190,970)	0	0.00 %
315211 - IT for Campus Operations	313564 Security Cameras	Transfer To	(350,000)	(350,000)	0	0.00 %
	313304 Security Carrieras	Transier io	(330,000)	(330,000)	U	0.00 70
315211 - IT for Campus Operations	470175 May Express	Transfer To	(164,512)	(164,512)	0	0.00 %
315211 - IT for Campus Operations 335104 - University Compliance Services						

TRANSFERS	COST CENTER	DESCRIPTION	(505,000)	(742,000)	/FD 000)	0.47.0/
315208 - Facilities Mgmt_Utilities	311086 FACILITIES MANAGEMENT UTILITIE	Transfer To	(685,000)	(743,000)	(58,000)	8.47 %
315000 - VP-Admin and Campus Operations	310078 Center for Transforming Lives	Transfer To	(64,800)	(64,800)	0	0.00 %
315000 - VP-Admin and Campus Operations	310125 ADMIN & CAMPUS OPERATIONS	Transfer To	(70,498)	(112,572)	(42,074)	59.68 %
315000 - VP-Admin and Campus Operations	310130 UTA FORT WORTH CAMPUS	Transfer To	(755,222)	(755,222)	0	0.00 %
315000 - VP-Admin and Campus Operations	310137 DOWNTOWN ARLINGTON MANAGEMENT	Transfer To	(75,000)	(75,000)		
315000 - VP-Admin and Campus Operations	311600 DEFERRED MAINTENANCE	Transfer To	(750,000)	(750,000)	0	0.00 %
315000 - VP-Admin and Campus Operations	409612 Reserve for Renewals and Replacements	Transfer To	(150,000)	(150,000)	0	0.00 %
315000 - VP-Admin and Campus Operations	500100 Purchase of Land and Buildings	Transfer To	(100,000)	(100,000)		0.00 %
315000 - VP-Admin and Campus Operations	500200 Minor Improvements	Transfer To	(1,134,526)	(1,134,526)	0	0.00 %
VP ADMIN CAMPUS OPERATIONS SUBTOTAL			(14,668,873)	(14,668,873)	U	0.00 %
VP BUSINESS AFFAIRS						
320106 - Procurement	310178 PURCHASING SERVICES OPERATIONS	Transfer To	(290,153)	(19,265)	270,888	(93.36) %
320107 - Academic Resource Planning	315123 Academic Planning & Analys-Des	Transfer To	(116,248)	(116,248)	0	0.00 %
335101 - Information Security Office	310075 INFORMATION SECURITY OFFICE	Transfer To	(1,456,357)	(1,456,357)	0	0.00 %
320102 - Accounting Services	310157 ACCOUNTING SERVICES	Transfer To	(606,294)	(729,798)	(123,504)	20.37 %
320103 - Budget, Planning and Analysis	310122 BUDGET AND FINANCIAL PLANNING	Transfer To	(419,110)	(419,110)	0	0.00 %
320103 - Budget, Planning and Analysis	470018 BUDGET ADJUSTMENTS	Transfer To	(111,510)	(100,000)	11,510	(10.32) %
320104 - Business Services	310159 STUDENT BUSINESS SERVICES	Transfer To	(499,283)	(499,283)	0	0.00 %
320201 - Payroll Services	310158 PAYROLL SERVICES	Transfer To	(67,174)	(67,174)	0	0.00 %
320201 - Payroll Services	311512 GROUP INSURANCE PREMIUM SHARIN	Transfer To	(2,045,856)	(2,045,856)	0	. 0.00 %
320205 - Grant Accounting	315127 Grant Accounting	Transfer To	(103,229)	(103,229)	0	0.00 %
320208 - Disbursements	314164 Disbursements Operations Des	Transfer To	0	(152,884)	(152,884)	0.00 %
320403 - Student Accounts	310150 ABS-BILLING & COLLECTION FEES	Transfer To	(512,014)	(524,851)	(12,837)	2.51 %
320403 - Student Accounts	311775 STUDENT MONEY MGMT CENTER	Transfer To	(243,241)	(161,208)	82,033	(33.73) %
320406 - Property Management Dept	310174 PROPERTY MANAGEMENT OPERATING	Transfer To	(301,178)	(370,374)	(69,196)	22.98 %
435000 - University Analytics	311730 University Analytics M&O	Transfer To	(163,602)	(506,788)	(343,187)	209.77 %
320000 - Chief Financial Officer & VP	310076 Campus Initiatives	Transfer To	(458,367)	(458,367)	0	0.00 %
320000 - Chief Financial Officer & VP	310080 LICENSE & ROYALTY INCOME	Transfer To	(148,204)	(148,204)	0	0.00 %
320000 - Chief Financial Officer & VP	310089 DESIGNATED DEBT SERV PAYMENT A	Transfer To	(3,584,718)	(3,653,148)	(68,430)	1.91 %
320000 - Chief Financial Officer & VP	310097 UNIVERSITIES CENTER AT DALLAS	Transfer To	(19,700)	(19,700)	0	0.00 %
320000 - Chief Financial Officer & VP	310108 ALLOWANCE FOR DOUBTFUL-STUDENT	Transfer To	(750,000)	(750,000)	0	0.00 %
320000 - Chief Financial Officer & VP	310113 ON TIME GRADUATION TUIT REDUCT	Transfer To	(400,000)	(400,000)	0	0.00 %
320000 - Chief Financial Officer & VP	310148 CFO Operations	Transfer To	(227,521)	(223,591)	3,930	(1.73) %
320000 - Chief Financial Officer & VP	312105 BA-Planned Additions-Stu Svcs	Transfer To	(700,072)	(3,200,072)	(2,500,000)	357.11 %
320000 - Chief Financial Officer & VP	312106 BA-Planned Additions-Research	Transfer To	(197,130)	(197,130)	0	0.00 %
320000 - Chief Financial Officer & VP	312107 BA- Planned Additions-Instruct	Transfer To	(4,708,172)	(8,695,337)	(3,987,165)	84.69 %
320000 - Chief Financial Officer & VP	312108 BA- Planned Additions-AcadSupp	Transfer To	(2,432,690)	(2,672,690)	(240,000)	9.87 %
320000 - Chief Financial Officer & VP	312116 VP Searches	Transfer To	(200,000)	(200,000)	0	0.00 %
320000 - Chief Financial Officer & VP	315124 Employee Tuition Reimbursement	Transfer To	(135,000)	(135,000)	0	0.00 %
320000 - Chief Financial Officer & VP	470008 AUXILIARY ADMINISTRATION	Transfer To	(903,639)	(903,639)	0	0.00 %
320000 - Chief Financial Officer & VP	99990208 PLT Generic Plant Fund	Transfer To	0	(5,800,000)	(5,800,000)	0.00 %
VP BUSINESS AFFAIRS SUBTOTAL			(21,800,462)	(34,729,303)	(12,928,841)	59.31 %
OFFICE OF INFORMATION TECHNOLOGY						
340100 - OIT VP Information Technology	313242 OIT VP Administration	Transfer To	(10,264)	(133,921)	(123,657)	1,204.83 %
340200 - OIT Office of the CIO	313246 OIT OCIO Administration	Transfer To	(6,359)	(5,761)	599	(9.41) %
340200 - OIT Office of the CIO	313247 OIT OCIO Administration	Transfer To	(6,982)	(3,108)	3,873	(55.48) %
340200 - OIT Office of the CIO	313249 OIT OCIO Printance & HK	Transfer To	(13,223)	(8,741)	4,482	(33.89) %
340201 - EIR Accessibility	314082 EIR Accessibility	Transfer To	(15,225)	(2,306)	(2,306)	0.00 %
340300 - OIT Bus Technology Services	313259 OIT BTS Administration	Transfer To	(198,342)	(203,797)	(5.456)	2.75 %
320500 - Product Management						
340302 - OIT Business Analysis	316201 Product Management	Transfer To	(112,002)	(212,862)	(100,860)	90.05 %
340302 - Off Dusiliess Alialysis	313256 OIT Business Analysis	Transfer To	(140,706)	(120,843)	19,863	(14.12) %

TRANSFERS	COST CENTER	DESCRIPTION				
340303 - OIT CX and Inst Technology Svs	313250 OIT Instructional Tech Service	Transfer To	(35,185)	(12,703)	22,481	(63.90) %
340303 - OIT CX and Inst Technology Svs	313252 OIT Desktop	Transfer To	(25,076)	(20,389)	4,687	(18.69) %
340303 - OIT CX and Inst Technology Svs	313957 OIT Endpoint Management	Transfer To	(25,070)	(12,387)	(12,387)	0.00 %
340305 - OIT Collaborative Applications	313257 OIT Enterprise App Support	Transfer To	(36,286)	(27,219)	9,067	(24.99) %
340306 - OIT SIS Development	313258 OIT SIS Development	Transfer To	(23,709)	(20,335)	3,374	(14.23) %
340307 - OIT Help Desk	313636 OIT HelpDesk	Transfer To	(19,680)	(16,880)	2,800	(14.23) %
340404 - OIT Digital Product Innov Dev	313278 OIT Digital Product Innov&Dev	Transfer To	(15,524)	(13,646)	1,878	(12.10) %
340401 - OIT Project Management	313277 OIT Project Management	Transfer To	(288,785)	(290,011)	(1,226)	0.42 %
340402 - OIT Enterprise Content Mgmt	313276 OIT Enterprise Content Mgmt	Transfer To	(384,496)	(185,937)	198,559	(51.64) %
340301 - OIT Continuous Improvement	313255 OIT OCI Communication	Transfer To	(12,591)	(63,779)	(51,188)	406.54 %
340301 - OIT Continuous Improvement	313634 OIT Continuous Improvement	Transfer To	(5,305)	(4,550)	755	(14.23) %
340301 - OIT Continuous Improvement	313635 OIT OCI Knowledge Services	Transfer To	(18,014)	(15,451)	2,563	(14.23) %
340400 - OIT Bus Process Mgmt	313279 OIT Business Process Mgmt	Transfer To	(10,733)	(9,206)	1,527	(14.23) %
340500 - OIT Electronic Information Sys	313271 OIT Electronic Information Svc	Transfer To	(11,391)	(10,085)	1,306	(11.46) %
340501 - OIT Research Services	313270 OIT Research Computing	Transfer To	(11,520)	(9,881)	1,639	(14.23) %
340502 - OIT Enterprise Data Services	313273 OIT Enterprise Data Services	Transfer To	(26,529)	(22,754)	3,775	(14.23) %
340503 - OIT Web Hosting Services	313272 OIT Enterprise Web Services	Transfer To	(2,698)	(2,314)	384	(14.23) %
340503 - OIT Web Hosting Services	313274 OIT EIR Accessibility	Transfer To	(2,689)	(575)	2,114	(78.62) %
340600 - OIT Infrastructure Operations	313262 OIT IO Administration	Transfer To	(11,803)	(26,865)	(15,061)	127.60 %
340603 - OIT IO Infrastructure Services	313265 OIT Network Infrastructure	Transfer To	(6,212)	(5,330)	882	(14.20) %
340604 - OIT IO Automation & Platform	313266 OIT IO Operations & Analytics	Transfer To	(20,653)	(10,761)	9,892	(47.90) %
340604 - OIT IO Automation & Platform	313933 OIT IO System Operations	Transfer To	0	(7,357)	(7,357)	0.00 %
340605 - OIT IO Security & Network Oper	313267 OIT IO Systems	Transfer To	(150,026)	(136,452)	13,574	(9.05) %
340605 - OIT IO Security & Network Oper	313268 OIT Security & Identity	Transfer To	(22,962)	(13,538)	9,423	(41.04) %
OFFICE OF INFORMATION TECHNOLOGY SUBTOTAL			(1,629,744)	(1,629,744)	0	0.00 %
VP HUMAN RESOURCES						
335102 - Human Resources	310175 EMPLOYEE ASSISTANCE PROGRAM	Transfer To	0	(34,684)	(34,684)	0.00 %
335102 - Human Resources	310176 HUMAN RESOURCES	Transfer To	(2,127,997)	(2,083,065)	44,932	(2.11) %
335102 - Human Resources	310177 HUMAN RESOURCES - TRAINING	Transfer To	(29,675)	(29,675)	0	0.00 %
510023 - Academic Human Resources	313392 Academic HR-M&O	Transfer To	(234,293)	(412,253)	(177,960)	75.96 %
335201 - Staff Advisory Council	311094 STAFF ADVISORY COUNCIL	Transfer To	(8,600)	(8,600)	0	0.00 %
335000 - Office of the CHRO	310074 VP FOR HUMAN RESOURCES	Transfer To	(466,708)	(476,956)	(10,248)	2.20 %
VP HUMAN RESOURCES SUBTOTAL			(2,867,273)	(3,045,233)	(177,960)	6.21 %
GLOBAL EDUCATION OUTREACH						
345000 - Global Education Outreach	311740 GLOBAL ED- DISTANCE ED	Transfer To	(341,233)	(341,233)	0	0.00 %
GLOBAL EDUCATION OUTREACH SUBTOTAL			(341,233)	(341,233)	0	0.00 %
INSTITUTIONAL ADVANCEMENT						
325000 - VP for Communications	310274 Marketing Projects	Transfer To	(250,000)	(250,000)	0	0.00 %
325000 - VP for Communications	310276 ADVERTISING & MKTG SUPPORT	Transfer To	(591,010)	(591,010)	0	0.00 %
325000 - VP for Communications	310279 M&O Salary Univ Comm	Transfer To	(803,211)	(800,857)	2,354	(0.29) %
330000 - VP for Development	310256 Development M&O	Transfer To	(105,629)	(154,016)	(48,387)	45.81 %
330000 - VP for Development	310258 DEVELOPMENT ANNUAL GIVING	Transfer To	(102,000)	(102,000)	(40,387)	0.00 %
330000 - VP for Development	310260 SPECIAL EVENTS - VP DEVELOPMEN	Transfer To	(10,600)	(10,600)	0	0.00 %
330000 - VP for Development	310261 PLANNED GIVING	Transfer To	(26,190)	(26,190)	0	0.00 %
330000 - VP for Development	310262 LEADERSHIP GIFTS	Transfer To	(48,503)	(48,503)	0	0.00 %
330000 - VP for Development	310263 ADVANCEMENT SERVICES	Transfer To	(168,400)	(168,400)	0	0.00 %
330000 - VP for Development	311173 VPDev-Development Sal-Other	Transfer To	(375,253)	(776,357)	(401,104)	106.89 %
330000 - VP for Development	311603 VP DEV ALUMNI RELATIONS	Transfer To	(202,053)	(202,412)	(359)	0.18 %
330000 - VP for Development	311813 Development-Special Events	Transfer To	(211,350)	(211,350)	(333)	0.00 %
330000 - VP for Development	313480 Dev-Community Relations	Transfer To	(45,000)	(45,000)	0	0.00 %
			(15,000)	(13,000)		0.00 /0

TRANSFERS	COST CENTER	DESCRIPTION				
330000 - VP for Development	313481 Dev-Maverick Speaker Series	Transfer To	(243,000)	(243,000)	0	0.00 %
330000 - VP for Development	315104 PROF DEV_DEV & ALUMNI RELATION	Transfer To	(35,000)	(35,000)	0	0.00 %
330000 - VP for Development	3151C5 CORP & FND REL- DEV &ALUMNI	Transfer To	(10,000)	(10,000)	0	0.00 %
360000 - University Advancement	3130€3 VP University Advancement	Transfer To	(447,496)	0	447,496	(100.00) %
INSTITUTIONAL ADVANCEMENT SUBTOTAL			(3,674,695)	(3,674,695)	0	0.00 %
ATHLETICS						
420101 - Basketball Men's	470035 INTERCOLLEGIATE ATHLETIC-BASKE	Transfer To	(980,016)	(985,000)	(4,984)	0.51 %
420102 - Basketball Women's	470036 INTCOLLEGIATE ATHL-WOMENS BASK	Transfer To	(982,628)	(940,000)	42,628	(4.34) %
420103 - Track Men's	470037 INTERCOLLEGIATE ATHLETICS-TRAC	Transfer To	(325,000)	(325,000)	0	0.00 %
420104 - Track Women's	470038 INTERCOLLEGIATE ATHL-WOMENS TR	Transfer To	(313,399)	(315,000)	(1,601)	0.51 %
420105 - Baseball	470039 INTERCOLLEGIATE ATHLETICS-BASE	Transfer To	(724,446)	(725,000)	(554)	0.08 %
420106 - Softball	470040 INTERCOLLEGIATE ATHLETICS-SOFT	Transfer To	(86,738)	(100,000)	(13,262)	15.29 %
420107 - Golf - Men's	470041 INTERCOLLEGIATE ATHLETICS-GOLF	Transfer To	(243,637)	(245,000)	(1,363)	0.56 %
420108 - Tennis Men's	470042 INTERCOLLEGIATE ATHLETICS-TENN	Transfer To	(201,000)	(201,000)	0	0.00 %
420108 - Tennis Men's	470055 Ath-Special Projects	Transfer To	(25,000)	0	25,000	(100.00) %
420109 - Tennis Women's	470043 INTRCOLLEG ATHL-WOMEN'S TENNIS	Transfer To	(126,332)	(130,000)	(3,668)	2.90 %
420110 - Volleyball Women's	470044 INTCOLLEGIATE ATHL-VOLLEYBALL-	Transfer To	(109,232)	(110,000)	(768)	0.70 %
420111 - Training	470045 INTERCOLLEGIATE ATHLETICS-TRAI	Transfer To	(81,218)	(80,000)	1,218	(1.50) %
420112 - Strength and Conditng	470046 INTER ATH STRENGTH & COND	Transfer To	(70,438)	(75,000)	(4,562)	6.48 %
420113 - Sports Information	470059 INTERCOLLEGIATE ATHL-SPORTS IN	Transfer To	(19,625)	(20,000)	(375)	1.91 %
420114 - Golf - Women's	470152 Women's Golf Program	Transfer To	(29,297)	(30,000)	(703)	2.40 %
420000 - Athletics	470034 INTERCOLLEGIATE ATHLETICS-ADMI	Transfer To	(48,722)	(75,727)	(27,006)	55.43 %
420000 - Athletics	470057 ACADEMIC SERVICES	Transfer To	(57,500)	(57,500)	0	0.00 %
420000 - Athletics	470058 ATHLETIC FIELD MAINTENANCE	Transfer To	(28,328)	(30,000)	(1,672)	5.90 %
420000 - Athletics	470062 TENNIS CENTER	Transfer To	(50,000)	(45,000)	5,000	(10.00) %
420000 - Athletics	470161 NCAA Student-Athlete Success	Transfer To	(30,000)	(30,000)	0	0.00 %
420000 - Athletics	470166 Athletic Broadcasting	Transfer To	(80,000)	(80,000)	0	0.00 %
420000 - Athletics	470167 Coaching Bonus	Transfer To	0	(140,000)	(140,000)	0.00 %
420000 - Athletics	470168 Fundraising Expenses	Transfer To	(5,000)	(5,000)	0	0.00 %
420000 - Athletics	470169 Post Season Travel	Transfer To	(141,672)	0	141,672	(100.00) %
420000 - Athletics ATHLETICS SUBTOTAL	470183 Athletic Facilities	Transfer To	(85,000)	(100,000)	(15,000)	17.65 %
AIRLETICS SUBTUTAL			(4,844,227)	(4,844,227)	U	0.00 %
VP FOR RESEARCH						
511006 - Research Administration	310067 Regulatory Services Operations	Transfer To	(122,572)	(124,802)	(2,230)	1.82 %
511006 - Research Administration	3107C8 OFFICE OF RESEARCH ADMINISTRAT	Transfer To	(139,362)	(216,390)	(77,028)	55.27 %
511006 - Research Administration	313792 ORS-Des Export Control POS	Transfer To	(96,687)	0	96,687	(100.00) %
511006 - Research Administration	313889 Research Admin Personnel DES	Transfer To	(143,480)	(295,307)	(151,827)	105.82 %
511018 - Shimadzu Inst Research Technol	311353 IRT INST FOR RESEARCH TECH	Transfer To	(209,765)	(204,209)	5,555	(2.65) %
512108 - North Texas Genomics Center	313641 NTGC Salaries	Transfer To	(202.457)	(325,454)	(325,454)	0.00 %
510007 - Vice President for Research	310065 VP FOR RESEARCH-OPERATIONS	Transfer To	(303,167)	(384,183)	(81,016)	26.72 %
510007 - Vice President for Research	310730 PERSONNEL ACCOUNT	Transfer To	(69,607)	(69,607)	0	0.00 %
510007 - Vice President for Research	311794 IRP VPR AWARDS	Transfer To	(100,000)	(100,000)	0	0.00 %
510007 - Vice President for Research	311795 REP VPR AWARDS	Transfer To	(96,000)	(96,000)	0	0.00 %
510007 - Vice President for Research VP FOR RESEARCH SUBTOTAL	313888 NTGC Salaries	Transfer To	(535,313) (1,815,952)	(1,815,952)	535,313 0	(100.00) %
VP STUDENT AFFAIRS 510010 - VP for Student Affairs	310187 VICE PRESIDENT FOR STUDENT AFF	Transfer To	(1,141,470)	(31,600)	1,109,870	(97.23) %
510010 - VP for Student Affairs	310230 STUDENT AFFAIRS	Transfer To			1,109,870	0.00 %
510010 - VP for Student Affairs	313182 Maverick Advantage	Transfer To	(273,912)	(273,912)		
512401 - Multicultural Affairs	310243 MULTICULTURAL AFFAIRS	Transfer To	(597,560)	(576,210)	21,350	(3.57) %
312 101 Indicional di Allans	STO243 WIGHTICOLI GIVAL AFFAIRS	Transfer 10	(106,113)	(22,363)	83,750	(78.93) %

TRANSFERS	COST CENTER	DESCRIPTION				
512401 - Multicultural Affairs	314057 MLTCLT AFF-Maverick Advantage	Transfer To	0	(83,750)	(83,750)	0.00 %
512402 - Transition Programs & Svcs	310252 PARENT INITIATIVE	Transfer To	(1,417)	(1,417)	0	0.00 %
512402 - Transition Programs & Svcs	313891 Student Transition Programs	Transfer To	(63,035)	(63,035)	0	0.00 %
512403 - Military and Veteran Services	315134 Veteran Programs	Transfer To	(179,199)	(179,199)	0	0.00 %
512501 - Student Publications	470032 STUDENT PUBLICATIONS	Transfer To	0	(8,833)	(8,833)	0.00 %
510008 - International Education	310203 INT'L RECRUITMENT & DEVELOPMEN	Transfer To	(38,190)	(38,190)	0	0.00 %
510008 - International Education	313192 Maverick Advantage-OIE	Transfer To	(100,300)	(138,700)	(38,400)	38.29 %
511003 - Career Services	310200 CAREER SERVICES	Transfer To	(347,435)	(347,435)	0	0.00 %
511003 - Career Services	313193 Maverick Advantage-Career	Transfer To	(121,946)	(121,946)	0	0.00 %
511015 - SR AVP SA Involve Engage	314059 DSA Maverick Advantage	Transfer To	0	(89,200)	(89,200)	0.00 %
512302 - Fraternity and Sorority Life	310241 Fraternity & Sorority Life	Transfer To	(201,816)	(201,816)	0	0.00 %
511011 - Involvement & Engagement	310234 Involvement & Engagement	Transfer To	(5,420)	(5,420)	0	0.00 %
512301 - Leadership Center	310240 LEADERSHIP CENTER	Transfer To	(4,050)	(4,050)	0	0.00 %
512301 - Leadership Center	313194 Maverick Advantage-FLC	Transfer To	(79,750)	(10,000)	69,750	(87.46) %
512301 - Leadership Center	313203 Maverick Advantage Service-FLC	Transfer To	(26,500)	0	26,500	(100.00) %
512303 - Student Activities	310239 Student Activities Main	Transfer To	(5,907)	(5,907)	0	0.00 %
512303 - Student Activities	313201 Maverick Advantage Service	Transfer To	(10,000)	0	10,000	(100.00) %
512305 - Student Organizations Main	312037 Student Organizations Office	Transfer To	(3,025)	(3,025)	0	0.00 %
511016 - Assoc VP Dean of Students	311763 ASSOC VP SA-HEATHER SNOW	Transfer To	(502,123)	(580,743)	(78,620)	15.66 %
511016 - Assoc VP Dean of Students	313225 RVSP/LGBTQA Programs	Transfer To	(159,535)	(159,535)	0	0.00 %
512503 - Student Conduct	310232 STUDENT CONDUCT	Transfer To	(209,193)	(209,193)	0	0.00 %
315103 - Health Services	470067 UTA HEALTH SERVICES	Transfer To	(301,244)	(301,244)	0	0.00 %
511010 - Campus Recreation	310238 SPIRIT GROUPS	Transfer To	(1,829)	(1,829)	0	0.00 %
511010 - Campus Recreation	470031 CAMPUS RECREATION	Transfer To	(195,776)	(195,776)	0	0.00 %
511010 - Campus Recreation	470185 Campus Rec eSports	Transfer To	(50,700)	(50,700)	0	0.00 %
512003 - Counseling and Psy Services	310197 COUNSELING SERVICES	Transfer To	(1,869,261)	(1,869,261)	0	0.00 %
512201 - Movin Mavs	310247 WHEELCHAIR BASKETBALL	Transfer To	(351,498)	(351,498)	0	0.00 %
512502 - Student Access & Resource Ctr	310244 Accom ASL/CART/Braille	Transfer To	(395,900)	(795,900)	(400,000)	101.04 %
512502 - Student Access & Resource Ctr	310246 OFFICE FOR STUDENTS W/DISABILI	Transfer To	(238,918)	(870,168)	(631,250)	264.21 %
VP STUDENT AFFAIRS SUBTOTAL			(7,583,022)	(7,591,855)	(8,833)	0.12 %
LIBRARY						
510015 - Library	310683 LIBRARY SERVICE FEE	Transfer To	(120,670)	(120,670)	0	0.00 %
LIBRARY SUBTOTAL			(120,670)	(120,670)	0	0.00 %
VP ENROLLMENT MANAGEMENT						
510009 - Enrollment Managment	310206 OFFICE OF STUDENT ENROLLMENT S	Transfer To	(7,500)	(7,500)	0	0.00 %
510009 - Enrollment Managment	310207 STUDENT ENROLLMENT	Transfer To	(483,978)	(470,731)	13,247	(2.74) %
510009 - Enrollment Managment	310208 UNDERGRADUATE APPLICATION FEE	Transfer To	(17,586)	(26,186)	(8,600)	48.90 %
511007 - Financial Aid	310213 STUDENT FINANCIAL AID	Transfer To	(318,399)	(318,399)	0	0.00 %
511007 - Financial Aid	310218 SCHOLARSHIPS	Transfer To	(26,245,000)	(26,245,000)	0	0.00 %
511007 - Financial Aid	310219 TUITION SET ASIDE - GRAD	Transfer To	(5,670,710)	(6,386,204)	(715,494)	12.62 %
511007 - Financial Aid	310220 TUITION SET ASIDE - UNDERGRAD	Transfer To	(21,583,205)	(21,583,205)	(,13,434)	0.00 %
511007 - Financial Aid	313366 FA Designated Positions	Transfer To	(537,044)	(573,586)	(36,542)	6.80 %
511008 - Admissions	310211 RECRUITMENT PUBLICATIONS	Transfer To	(570,000)	(570,000)	0	0.00 %
511008 - Admissions	310212 STUDENT RECRUITMENT	Transfer To	(383,196)	(383,196)	0	0.00 %
511008 - Admissions	311146 DAN DIPERT UNIV WELCOME CTR	Transfer To	(194,172)	(194,172)	0	0.00 %
511008 - Admissions	313365 Adm. Designated Positions	Transfer To	(451,615)	(450,404)	1,211	(0.27) %
511008 - Admissions	313367 International Admissions	Transfer To	0	(20,000)	(20,000)	0.00 %
511022 - Systems	313895 Enrollment Mgmt-Systems DES	Transfer To	(552,218)	(580,367)	(28,149)	5.10 %
511009 - Registrar	310209 INTL UG STUDENT APP FEE	Transfer To	(34,167)	(14,167)	20,000	(58.54) %
511009 - Registrar	310222 ARR ADMISSIONS	Transfer To	(54,000)	(30,000)	24,000	(44.44) %
511009 - Registrar	310224 ARR RECORDS	Transfer To	(40,809)	(30,000)	10,809	(26.49) %

TRANSFERS	COST CENTER	DESCRIPTION				
511009 - Registrar	312082 Persistence Help Desk	Transfer To	(78,552)	(78,926)	(374)	0.48 %
511019 - Education Tech Support Service	310060 CLASSROOM SUPPORT SERVICES	Transfer To	(270,343)	(270,343)	0	0.00 %
511019 - Education Tech Support Service	311743 ETSS OPERATIONS	Transfer To	(1,741)	(1,888)	(147)	8.44 %
510016 - VP Enrollment Management	310031 FOREIGN STUDENT APP FEE: GRAD	Transfer To	(27,545)	0	27,545	(100.00) %
510016 - VP Enrollment Management	310223 UTA/OUTREACH INITIATIVES	Transfer To	(90,573)	(93,573)	(3,000)	3.31 %
VP ENROLLMENT MANAGEMENT SUBTOTAL			(57,612,353)	(58,327,847)	(715,494)	1.24 %
DEAN OF CAPPA						
605100 - Architecture	314138 ARCHITECTURE DEPT M&O	Transfer To	0	(97,182)	(97,182)	0.00 %
605100 - Architecture	314139 ARCHITECTURE SALARY - DT	Transfer To	0	(790,299)	(790,299)	0.00 %
605200 - Landscape Architecture	314142 LANDSCAPE ARCH - DEPT M&O	Transfer To	0	(15,000)	(15,000)	0.00 %
605300 - Public Affairs & Planning	314146 PA & PLANNING DEPT M&O	Transfer To	0	(33,750)	(33,750)	0.00 %
610000 - Architecture	3105E9 SCHOOL OF ARCHITECTURE	Transfer To	(140,451)	0	140,451	(100.00) %
610000 - Architecture	313435 ARCH-Growth Funds	Transfer To	(120,535)	0	120,535	(100.00) %
611000 - Planning & Landscape Arch-PALA	3151CO PLANNING ARCH-DES TUIT	Transfer To	(16,250)	0	16,250	(100.00) %
611000 - Planning & Landscape Arch-PALA	3151C1 LANDSCAPE ARCH-DES TUIT	Transfer To	(15,000)	0	15,000	(100.00) %
650000 - Public Affairs Dept	310558 URBAN AND PUBLIC AFFAIRS	Transfer To	(18,396)	0	18,396	(100.00) %
605000 - CAPPA Dean's Office	310593 ARCHITECTURE COMPUTER LAB	Transfer To	(113,500)	(50,000)	63,500	(55.95) %
605000 - CAPPA Dean's Office	3132E8 CAPPA Advising Salaries	Transfer To	(28,703)	0	28,703	(100.00) %
605000 - CAPPA Dean's Office	313527 CAPPA Strategic Initiatives	Transfer To	(241,371)	0	241,371	(100.00) %
605000 - CAPPA Dean's Office	314128 CAPPA Cooper Street Facility	Transfer To	0	(100,000)	(100,000)	0.00 %
605000 - CAPPA Dean's Office	315125 CAPPA Dean's Office	Transfer To	(22,885)	(22,885)	0	0.00 %
605000 - CAPPA Dean's Office	315145 CAPPA Growth Funds	Transfer To	(379,383)	0	379,383	(100.00) %
DEAN OF CAPPA SUBTOTAL			(1,096,474)	(1,109,116)	(12,642)	1.15 %
BUSINESS	242452 4252 44554		(405.005)	(02.052)	22.052	(24.40).0/
615101 - Accounting	3104E3 ACCOUNTING	Transfer To	(106,805)	(83,852) 0	22,953	(21.49) %
615101 - Accounting	315147 ACCT-Growth Funds	Transfer To	(221,846)		221,846	(100.00) %
615102 - Marketing	310466 MARKETING	Transfer To	(75,046) 0	(75,592)	(546)	0.73 % 0.00 %
615102 - Marketing	313050 Instr & Supp Fund-Marketing	Transfer To		(298,070) 0	(298,070) 177,576	(100.00) %
615102 - Marketing	3139C2 MRKT Strategic Initiative 315150 MARK-Growth Funds	Transfer To Transfer To	(177,576)	0	195,708	(100.00) %
615102 - Marketing	310468 FINANCE	Transfer To	(195,708)		3,608	
615103 - Finance and Real Estate 615103 - Finance and Real Estate		Transfer To	(56,786)	(53,178)	(256,043)	(6.35) % 0.00 %
615103 - Finance and Real Estate	313051 Instr & Supp Fund-Fin & RE 3139C4 FINA Strategic Initiative	Transfer To	(192,860)	(256,043)	192,860	(100.00) %
615103 - Finance and Real Estate	315152 FINA-Growth Funds	Transfer To	(114,863)	0	114,863	(100.00) %
	310470 INFORMATION SYSTEMS & OPER. MG	Transfer To	(118,851)	(125,506)	(6,655)	5.60 %
615104 - Info Sys and Oper Mgmnt 615104 - Info Sys and Oper Mgmnt	313038 Instr & Supp Fund-IS & OM	Transfer To	(118,831)	(424,715)	(424,715)	0.00 %
615104 - Info Sys and Oper Mighint	313318 Strategic Initiatives-ISOM	Transfer To	(361,660)	(424,713)	361,660	(100.00) %
615105 - Economics	310472 ECONOMICS	Transfer To	(56,596)	(60,686)	(4,090)	7.23 %
615105 - Economics	313054 Instr & Supp Fund-Economics	Transfer To	(30,330)	(800,524)	(800,524)	0.00 %
615105 - Economics	315148 ECON-Growth Funds	Transfer To	(238,150)	(800,324)	238,150	(100.00) %
615106 - Management	310474 MANAGEMENT	Transfer To	(104,590)	(101,186)	3,404	(3.25) %
615106 - Management	313055 Instr & Supp Fund-Management	Transfer To	(104,590)	(374,424)	(374,424)	0.00 %
마스크 보이라는 내 이 마스에서 가는 하는데 하나 나를 하는데	[[[] [[] [[] [[] [[] [[] [[] [[] [[] [[(374,424)	179,121	
615106 - Management 615106 - Management	3139C3 MGMT Strategic Initiative 315151 MANA-Growth Funds	Transfer To Transfer To	(179,121) (121,075)	0	121,075	(100.00) %
615000 - Business	310449 COLLEGE OF BUSINESS	Transfer To				312.92 %
615000 - Business			(82,200)	(339,417)	(257,217)	
615000 - Business	310451 ADVISING CENTER	Transfer To Transfer To	(232,121)	0	232,121	(100.00) %
	310453 COMPUTER USE FEE_COLLEGE OF B		(329,068)		329,068	(100.00) %
615000 - Business 615000 - Business	313449 COB Grad Business Svcs Fund	Transfer To		(95,607)	(95,607)	0.00 %
BUSINESS SUBTOTAL	313777 COB Diversity Fund	Transfer To	(2.054.022)	(118,860)	(118,860)	0.00 %
DUSHVC33 SUBTUTAL			(2,964,922)	(3,207,660)	(242,738)	8.19 %

TRANSFERS	COST CENTER	DESCRIPTION				
EDUCATION						
620101 - Curriculum and Instruction	310627 CURRICULUM & INSTRUCTION	Transfer To	(50,877)	0	50,877	(100.00) %
620102 - Educational Leadership	310628 EDUCATIONAL LEADERSHIP & POLIC	Transfer To	(26,438)	(26,438)	0	0.00 %
620103 - COEd Academic Services	310645 COEd Academic Services-Des	Transfer To	(38,830)	(44,484)	(5,654)	14.56 %
620000 - COEd Deans Office	310621 COEHP OFFICE OF AVP/DEAN M&O	Transfer To	(15,099)	(40,542)	(25,443)	168.51 %
620000 - COEd Deans Office	310622 COEHP TECHNOLOGY ACCOUNT	Transfer To	0	(36,000)	(36,000)	0.00 %
620000 - COEd Deans Office	313528 Strategic Initiatives-COEd	Transfer To	(220,462)	(209,409)	11,054	(5.01) %
620000 - COEd Deans Office	315144 COEd Growth Funds	Transfer To	(5,166)	0	5,166	(100.00) %
EDUCATION SUBTOTAL			(356,873)	(356,873)	0	0.00 %
ENGINEERING						
625101 - Civil Engineering	310489 CIVIL ENGINEERING	Transfer To	(127,014)	(117,334)	9.680	(7.62) %
625101 - Civil Engineering	310497 CIVIL ENGINEERING TUITION FUND	Transfer To	(662,401)	(673,865)	(11,464)	1.73 %
625101 - Civil Engineering	314055 CE NTT TT Conversion	Transfer To	0	(9,685)	(9,685)	0.00 %
625101 - Civil Engineering	315109 CE GROWTH FUNDS	Transfer To	(1,811,733)	(1,897,309)	(85,576)	4.72 %
625101 - Civil Engineering	370003 Civil Eng Research Salaries	Transfer To	0	(363,229)	(363,229)	0.00 %
625102 - Mech and Aero Engineering	310503 MECHANICAL & AEROSPACE ENGINEE	Transfer To	(208,883)	(137,078)	71,805	(34.38) %
625102 - Mech and Aero Engineering	310504 MAE RESEARCH ACCOUNT	Transfer To	(593,352)	(582,540)	10,811	(1.82) %
625102 - Mech and Aero Engineering	310506 COMPUTER & INFORM.TECHNOLOGY	Transfer To	(28,227)	(28,227)	0	0.00 %
625102 - Mech and Aero Engineering	315112 MAE GROWTH FUNDS	Transfer To	(557,090)	(670,828)	(113,738)	20.42 %
625102 - Mech and Aero Engineering	370004 Mech and Aero Eng Research Sal	Transfer To	(417,611)	(240,885)	176,726	(42.32) %
625103 - Electrical Engineering	310510 ELECTRICAL ENGINEERING	Transfer To	(107,494)	(107,494)	0	0.00 %
625103 - Electrical Engineering	310511 ELEC ENG RESEARCH ACCOUNT	Transfer To	(495,758)	(496,353)	(595)	0.12 %
625103 - Electrical Engineering	310514 COMPUTING & INFORMATION TECH.	Transfer To	(6,144)	(6,144)	0	0.00 %
625103 - Electrical Engineering	314014 EE SI Faculty	Transfer To	0	(123,926)	(123,926)	0.00 %
625103 - Electrical Engineering	315110 EE GROWTH FUNDS	Transfer To	(617,445)	(628,100)	(10,655)	1.73 %
625103 - Electrical Engineering	370005 Electrical Eng Research Sal	Transfer To	(801,027)	(503,543)	297,484	(37.14) %
625104 - Industrial Engineering	310516 INDUSTRIAL ENGINEERING	Transfer To	(52,013)	(52,013)	0	0.00 %
625104 - Industrial Engineering	313411 IMSE-Presidential Hires	Transfer To	0	(2,751)	(2,751)	0.00 %
625104 - Industrial Engineering	313802 IMSE-NAE faculty Salaries	Transfer To	(126,381)	(126,613)	(232)	0.18 %
625104 - Industrial Engineering	314013 IMSE Strategic Initiative	Transfer To	0	(124,611)	(124,611)	0.00 %
625104 - Industrial Engineering	315111 IE POTENTIAL GROWTH FUND	Transfer To	(518,705)	(508,254)	10,452	(2.01) %
625104 - Industrial Engineering	370006 Industrial Eng Research Sal	Transfer To	(639,733)	(638,349)	1,384	(0.22) %
625105 - Computer Science and Engineer	310521 COMPUTER SCIENCE & ENGINEERING	Transfer To	(140,189)	(140,189)	0	0.00 %
625105 - Computer Science and Engineer	310525 COMPUTER USE CSE	Transfer To	(91,450)	(91,450)	0	0.00 %
625105 - Computer Science and Engineer	310526 COMPUTER USE CSE	Transfer To	(36,774)	(36,774)	0	0.00 %
625105 - Computer Science and Engineer	313989 CSE NA Faculty	Transfer To	0	(129,743)	(129,743)	0.00 %
625105 - Computer Science and Engineer	315116 CSE Growth Fund	Transfer To	(1,338,724)	(1,610,142)	(271,418)	20.27 %
625105 - Computer Science and Engineer	315119 CSE RESEARCH ACCOUNT	Transfer To	(262,442)	(405,940)	(143,498)	54.68 %
625109 - Material Science and Engineer	310550 MSE RESEARCH ACCOUNT	Transfer To	(317,453)	(315,132)	2,321	(0.73) %
625109 - Material Science and Engineer	310553 ELECTRON MICROSCOPE LAB	Transfer To	(17,858)	(17,858)	0	0.00 %
625109 - Material Science and Engineer	310555 MATERIAL SCIENCE ENGINEERING	Transfer To	(38,209)	(38,209)	0	0.00 %
625109 - Material Science and Engineer	315108 MSE GROWTH FUNDS	Transfer To	(222,424)	(229,845)	(7,422)	3.34 %
625109 - Material Science and Engineer	370009 Mat Sci Eng Research Salaries	Transfer To	(369,891)	(201,005)	168,886	(45.66) %
625106 - Bioengineering	310530 BIOMEDICAL ENGINEERING	Transfer To	(46,345)	(46,345)	0	0.00 %
625106 - Bioengineering	310532 BIO-MED RESEARCH ACCOUNT	Transfer To	(149,036)	(149,227)	(191)	0.13 %
625106 - Bioengineering	315113 BE GROWTH FUNDS	Transfer To	(521,204)	(479,093)	42,111	(8.08) %
625106 - Bioengineering	370008 Bioeng Research Salaries	Transfer To	(803,701)	(811,689)	(7,988)	0.99 %
625000 - Engineering	310477 COLLEGE OF ENGINEERING	Transfer To	(171,399)	(171,399)	0	0.00 %
625000 - Engineering	310478 COMPUTER USE: ENGINEERING	Transfer To	(76,995)	(77,215)	(220)	0.29 %
625000 - Engineering	310479 ENG RESEARCH ACCOUNT	Transfer To	(298,963)	(299,400)	(436)	0.15 %
625000 - Engineering	311696 ENGNG GRAD TUITION ASST PGM	Transfer To	(1,641,602)	(1,973,239)	(331,637)	20.20 %

TRANSFERS	COST CENTER	DESCRIPTION				
625000 - Engineering	313289 Engineering Advisors' Salary	Transfer To	(150,911)	(151,915)	(1,004)	0.67 %
625000 - Engineering	313821 COE Supplemental DF	Transfer To	(1,750,000)	(1,750,000)	0	0.00 %
625000 - Engineering	315114 COE-Engineering Growth Fund	Transfer To	(1,607,900)	(855,016)	752,884	(46.82) %
ENGINEERING SUBTOTAL			(17,824,481)	(18,019,956)	(195,475)	1.10 %
LIBERAL ARTS						
630102 - Art and Art History	310300 ART	Transfer To	(61,128)	(61,128)	0	0.00 %
630102 - Art and Art History	310301 ART - COMPUTER USE	Transfer To	(74,575)	(73,925)	650	(0.87) %
630102 - Art and Art History	313307 ART-Advisor Salaries	Transfer To	(17,321)	(17,444)	(123)	0.71 %
630102 - Art and Art History	313531 ART-Strategic Initiatives	Transfer To	(275,615)	(186,684)	88,931	(32.27) %
630102 - Art and Art History	313809 ART Instructional Support	Transfer To	(75,000)	(430,102)	(355,102)	473.47 %
630103 - Music	310310 MUSIC	Transfer To	(26,741)	(24,700)	2,041	(7.63) %
630103 - Music	310314 MUSIC - GENERAL USE	Transfer To	(275,000)	(275,000)	0	0.00 %
630103 - Music	310315 EQUIPMENT REPAIR AND REPLACEME	Transfer To	(10,603)	(10,603)	0	0.00 %
630103 - Music	313424 MUSI-Advisor Salaries	Transfer To	(9,533)	(9,548)	(15)	0.16 %
630103 - Music	313833 MUSI Instructional Support	Transfer To	(200,000)	(57,699)	142,301	(71.15) %
630104 - Modern Languages	310322 MODERN LANGUAGES	Transfer To	(37,323)	(37,320)	3	0.00 %
630104 - Modern Languages	310323 COMPUTER USE : FOREIGN LANGUAG	Transfer To	(87,852)	0	87,852	(100.00) %
630104 - Modern Languages	313312 MODL-Advisor Salaries	Transfer To	(9,514)	(9,530)	(16)	0.17 %
630104 - Modern Languages	313530 MODL-Strategic Initiatives	Transfer To	(183,021)	(150,792)	32,229	(17.61) %
630104 - Modern Languages	313795 MODL Instructional Support	Transfer To	(110,000)	(272,738)	(162,738)	147.94 %
630105 - Political Science	310329 POLITICAL SCIENCE	Transfer To	(24,063)	(24,063)	0	0.00 %
630105 - Political Science	313313 POLS-Advisor Salaries	Transfer To	(5,766)	(5,873)	(107)	1.85 %
630105 - Political Science	313796 POLS Instructional Support	Transfer To	(15,121)	0	15,121	(100.00) %
630105 - Political Science	313892 POLS-Strategic Initiative	Transfer To	(100,561)	(99,100)	1,461	(1.45) %
630107 - Philosophy	310341 PHILOSOPHY	Transfer To	(12,115)	(12,115)	0	0.00 %
630108 - Sociology and Arthropology	310347 SOCIOLOGY & ANTHROPOLGY	Transfer To	(28,762)	(28,762)	0	0.00 %
630108 - Sociology and Arthropology	313314 SOCI/ANTH-Advisor Salaries	Transfer To	(3,105)	(3,110)	(5)	0.17 %
630108 - Sociology and Arthropology	313814 SA Instructional Support	Transfer To	(44,000)	0	44,000	(100.00) %
630109 - Communication	310354 COMMUNICATION	Transfer To	(48,503)	(48,503)	0	0.00 %
630109 - Communication	310355 TECH-LAB/CLASS SUPPORT	Transfer To	(33,560)	(33,560)	0	0.00 %
630109 - Communication	310356 UTA RADIO	Transfer To	(22.074)	(21,000)	(21,000)	0.00 %
630109 - Communication	313308 COMM-Advisor Salaries	Transfer To	(22,974)	(23,088)	(114)	0.50 %
630109 - Communication	313336 COMM Strategic Initiatives	Transfer To	(240,371)	(310,957)	(70,586)	29.37 %
630109 - Communication	313813 COMM Instructional Support	Transfer To	(75,000)		75,000 0	(100.00) %
630110 - Linguistics and Tesol	310359 LINGUISTICS & TESOL	Transfer To	(11,173)	(11,173)		0.00 % 22.86 %
630111 - Women's and Gender Studies	310363 WOMEN'S STUDIES	Transfer To Transfer To	(7,655)	(9,405)	(1,750) (23,800)	476.00 %
630111 - Women's and Gender Studies 630112 - Theatre Arts and Dance	313808 WGS Instructional Support 310365 THEATRE ARTS	Transfer To	(5,000)	(28,800)	(23,800)	0.00 %
630112 - Theatre Arts and Dance	311187 TART-DRAMA PRODUCTIONS	Transfer To	(7,834) (109,700)	(7,834) (109,700)	0	0.00 %
630112 - Theatre Arts and Dance	313315 THEA-Advisor Salaries	Transfer To	(9,719)	(9,390)	329	(3.39) %
630112 - Theatre Arts and Dance	313834 THEA Instructional Support	Transfer To	(25,000)	(168,990)	(143,990)	575.96 %
630112 - Theatre Arts and Dance	313906 THEA Strategic Initiative	Transfer To	(84,742)	(89,024)	(4,282)	5.05 %
630113 - Criminology and Criminal Just	310368 CRIMINOLOGY & CRIMINAL JUSTICE	Transfer To	(11,057)	(11,057)	(4,282)	0.00 %
630113 - Criminology and Criminal Just	310371 MASTERS COHORT	Transfer To	(417,170)	(182,941)	234,229	(56.15) %
630113 - Criminology and Criminal Just	313309 CRCJ-Advisor Salaries	Transfer To	(6,912)	(6,922)	(11)	0.16 %
630114 - Military Science and Tactics	310374 MILITARY SCIENCE	Transfer To	(7,608)	(7,608)	(11)	0.00 %
630114 - Military Science and Tactics	310374 MILITARY SCIENCE TELEPHONE CAL	Transfer To	(2,940)	(2,940)	0	0.00 %
630101 - English	310292 ENGLISH	Transfer To	(48,835)	(48,835)	0	0.00 %
630101 - English	310293 ENGLISH WRITING CENTER	Transfer To	(88,917)	(88,709)	208	(0.23) %
630101 - English	313310 ENGL-Advisor Salaries	Transfer To	(10,108)	(10,125)	(17)	0.17 %
630101 - English	313532 ENGL-Strategic Initiatives	Transfer To	(139,681)	(80,705)	58,976	(42.22) %
630101 - English	313797 ENGL Instructional Support	Transfer To	(85,000)	(157,783)	(72,783)	85.63 %
	22077 Erroz motractional oupport	Transfer to	(65,000)	(137,703)	(72,703)	03.03 %

TRANSFERS	COST CENTER	DESCRIPTION				
630106 - History	310334 HISTORY	Transfer To	(84,167)	(68,390)	15,777	(18.74) %
630106 - History	310335 WEBB LECTURES	Transfer To			0	0.00 %
630106 - History	310333 WEBB LECTORES 310337 HISTORY - COMPUTER USE	Transfer To	(4,350) (2,000)	(4,350) (2,000)	0	0.00 %
630106 - History	310700 CTR FOR GREATER SOUTHWEST STUD	Transfer To	(9,997)	(10,000)	(3)	0.00 %
630106 - History	313311 HIST-Advisor Salaries	Transfer To		(9,389)	(4)	0.04 %
630106 - History	313529 HIST-Strategic Initiatives	Transfer To	(9,385)			(4.07) %
630106 - History	313801 HIST Instructional Support		(150,140)	(144,025)	6,115	
630000 - Liberal Arts	310283 DEAN OF LIBERAL ARTS - OPERATI	Transfer To	(75,000)		75,000	(100.00) %
630000 - Liberal Arts	310285 COMPUTER USE LIBERAL ARTS	Transfer To	(69,762)	(80,000)	(10,238)	14.68 %
630000 - Liberal Arts		Transfer To	(7,000)	(7,000)	0	0.00 %
630000 - Liberal Arts	311713 COLA GRAD TUITION ASST PRGM	Transfer To	(345,643)	(345,643)	0	0.00 %
	313295 COLA-Advising Salaries	Transfer To	(933)	0	933	(100.00) %
630000 - Liberal Arts	313786 COLA Instruction	Transfer To	(426,948)	(615,021)	(188,073)	44.05 %
LIBERAL ARTS SUBTOTAL			(4,371,503)	(4,545,103)	(173,600)	3.97 %
NURSING						
620104 - Kinesiology	313518 KINE-National Academy Faculty	Transfer To	(170,194)	(170,182)	12	0.01 %
620104 - Kinesiology	370001 Kinesiology Research Salaries	Transfer To	(836,536)	(1,245,953)	(409,417)	48.94 %
635101 - Nursing - Undergrad	313089 NURSING UG PROGRAM SUPPORT	Transfer To	(231,598)	0	231,598	(100.00) %
635101 - Nursing - Undergrad	313979 Nursing UG Strat Initiative	Transfer To	0	(105,946)	(105,946)	0.00 %
635101 - Nursing - Undergrad	370011 Nursing - UG Research Salaries	Transfer To	(168,712)	(168,741)	(29)	0.02 %
635102 - Nursing - Graduate	313090 NURSING GRAD PROGRAM SUPPORT	Transfer To	(195,851)	0	195,851	(100.00) %
635102 - Nursing - Graduate	313980 Nursing Grad Strategic Initiat	Transfer To	0	(335,489)	(335,489)	0.00 %
635102 - Nursing - Graduate	370012 Nursing - GRAD Research Salari	Transfer To	(532,068)	(535,090)	(3,022)	0.57 %
635103 - CONHI Student Success Advising	313091 NURSING ENROLLMENT SUPPORT	Transfer To	(65,733)	0	65,733	(100.00) %
635103 - CONHI Student Success Advising	313293 CONHI-Advising Salaries	Transfer To	(3,398)	0	3,398	(100.00) %
635106 - SMART Hospital & Simulation	313087 Nursing Smart Hosp Support	Transfer To	0	(61,778)	(61,778)	0.00 %
635000 - Nursing	313517 CONHI-National Academy Faculty	Transfer To	(683,807)	(651,458)	32,348	(4.73) %
635000 - Nursing	370010 Nursing Dean Research Salaries	Transfer To	(174,071)	(179,060)	(4,989)	2.87 %
NURSING SUBTOTAL			(3,061,968)	(3,453,698)	(391,730)	12.79 %
SCIENCE						
510014 - Science Learning Center	310447 SCIENCE LEARNING CENTER	Transfer To	(1,418)	(1,418)	0	0.00 %
640101 - Biology	310392 BIOLOGY	Transfer To	(168,155)	(168,318)	(162)	0.10 %
640101 - Biology	313944 BIOL GTA Tuition Scholarships	Transfer To	(108,133)	(262,174)	(262,174)	0.00 %
640101 - Biology	314026 BIOL Strategic Initiative	Transfer To	0	(239,224)	(239,224)	0.00 %
640101 - Biology	314043 Biology National Academy	Transfer To	0	(238,271)	(238,271)	0.00 %
640101 - Biology	370014 Biology Research Salaries	Transfer To	(836,940)	(874,178)	(37,238)	4.45 %
640102 - Chemistry	310400 CHEMISTRY	Transfer To	(138,386)			1.83 %
640102 - Chemistry	310401 CHEMISTRY RESEARCH ACCOUNT	Transfer To		(140,915)	(2,529)	0.00 %
640102 - Chemistry			(451,565) 0	(451,566)		
640102 - Chemistry	313934 CHEM GTA Tuition Scholarships	Transfer To		(364,518)	(364,518)	0.00 %
640103 - Earth & Environmental Science	370015 Chemistry Research Salaries	Transfer To	(1,044,740)	(1,044,218)	522	(0.05) %
640103 - Earth & Environmental Science	310408 EARTH & ENVIRONMENTAL SCIENCES	Transfer To	(34,453)	(34,453)	0	0.00 %
	313898 EES GTA Tuition Scholarships	Transfer To	0	(140,636)	(140,636)	0.00 %
640103 - Earth & Environmental Science 640103 - Earth & Environmental Science	313901 EES Strategic Initiative	Transfer To	(207.404)	(124,611)	(124,611)	0.00 %
04U1U3 - Earth & Environmental Science	370016 Earth & Env Sci Research Sal	Transfer To	(387,181)	(337,830)	49,351	(12.75) %
	210410 MATHEMATICS		(38,554)	(38,554)	0	0.00 %
640104 - Mathematics	310419 MATHEMATICS	Transfer To				7.05.51
640104 - Mathematics 640104 - Mathematics	313523 Math Strategic Initiative	Transfer To	(119,855)	(129,281)	(9,426)	7.86 %
640104 - Mathematics 640104 - Mathematics 640104 - Mathematics	313523 Math Strategic Initiative 313900 Math GTA Tuition Scholarships	Transfer To Transfer To	(119,855)	(129,281) (320,638)	(9,426) (320,638)	0.00 %
640104 - Mathematics 640104 - Mathematics 640104 - Mathematics 640106 - Psychology	313523 Math Strategic Initiative 313900 Math GTA Tuition Scholarships 310441 PSYCHOLOGY	Transfer To Transfer To Transfer To	(119,855) 0 (56,306)	(129,281) (320,638) (58,821)	(9,426) (320,638) (2,515)	0.00 % 4.47 %
640104 - Mathematics 640104 - Mathematics 640104 - Mathematics 640106 - Psychology 640106 - Psychology	313523 Math Strategic Initiative 313900 Math GTA Tuition Scholarships 310441 PSYCHOLOGY 313865 PSYC Strategic Initiative	Transfer To Transfer To Transfer To Transfer To	(119,855) 0 (56,306) (156,000)	(129,281) (320,638) (58,821) (330,778)	(9,426) (320,638) (2,515) (174,778)	0.00 % 4.47 % 112.04 %
640104 - Mathematics 640104 - Mathematics 640104 - Mathematics 640106 - Psychology 640106 - Psychology 640106 - Psychology	313523 Math Strategic Initiative 313900 Math GTA Tuition Scholarships 310441 PSYCHOLOGY 313865 PSYC Strategic Initiative 313899 PSYC GTA Tuition Scholarships	Transfer To Transfer To Transfer To Transfer To Transfer To	(119,855) 0 (56,306) (156,000) 0	(129,281) (320,638) (58,821) (330,778) (157,511)	(9,426) (320,638) (2,515) (174,778) (157,511)	0.00 % 4.47 % 112.04 % 0.00 %
640104 - Mathematics 640104 - Mathematics 640104 - Mathematics 640106 - Psychology 640106 - Psychology	313523 Math Strategic Initiative 313900 Math GTA Tuition Scholarships 310441 PSYCHOLOGY 313865 PSYC Strategic Initiative	Transfer To Transfer To Transfer To Transfer To	(119,855) 0 (56,306) (156,000)	(129,281) (320,638) (58,821) (330,778)	(9,426) (320,638) (2,515) (174,778)	0.00 % 4.47 % 112.04 %

TRANSFERS	COST CENTER	DESCRIPTION				
640105 - Physics	310430 PHYSICS RESEARCH ACCOUNT	Transfer To	(524,538)	(524,847)	(308)	0.06 %
640105 - Physics	313505 Physics Strategic Initiative	Transfer To	(238,990)	(121,646)	117,344	(49.10) %
640105 - Physics	313945 PHYS GTA Tuition Scholarships	Transfer To	0	(239,535)	(239,535)	0.00 %
640105 - Physics	370018 Physics Research Salaries	Transfer To	(1,086,799)	(1,056,314)	30,486	(2.81) %
640000 - Science	3103.79 SCIENCE	Transfer To	(241,085)	(241,085)	0	0.00 %
640000 - Science	310381 SPECIAL CONCESSIONS-DEAN OF SC	Transfer To	(1,119,092)	(1,107,829)	11,262	(1.01) %
640000 - Science	311695 SCIENCE GRAD TUITION ASST PGM	Transfer To	(1,809,212)	(324,200)	1,485,012	(82.08) %
640000 - Science	313292 SCIE-Advising Salaries	Transfer To	(35,645)	(35,646)	(1)	0.00 %
640000 - Science	313905 COS Strategic Initiative	Transfer To	0	(207,463)	(207,463)	0.00 %
640000 - Science	370013 Science Dean Research Salaries	Transfer To	(96,991)	(221,803)	(124,812)	128.68 %
SCIENCE SUBTOTAL			(9,485,662)	(10,460,234)	(974,572)	10.27 %
SOCIAL WORK						
645000 - Social Work	3105.72 SCHOOL OF SOCIAL WORK	Transfer To	(110,318)	(110,318)	0	0.00 %
645000 - Social Work	3105.77 COMPUTER USE: SOCIAL WORK	Transfer To	(10,000)	(140,000)	(130,000)	1,300.00 %
645000 - Social Work	311750 SW PROGRAM REPLACEMENT FUNDS	Transfer To	(2,955,918)	(3,658,235)	(702,317)	23.76 %
645000 - Social Work	313330 SOCW-Prof Liab Insurance	Transfer To	(14,375)	0	14,375	(100.00) %
645000 - Social Work	313926 SSW Strategic Initiative DEI	Transfer To	(200,139)	(203,444)	(3,305)	1.65 %
645000 - Social Work	370020 Social Work Research Salaries	Transfer To	(723,737)	0	723,737	(100.00) %
SOCIAL WORK SUBTOTAL			(4,014,487)	(4,111,997)	(97,510)	2.43 %
Debt Service Funds Transfer	4700_6 AUXILIARY DEBT SERVICE	Transfer To	(815,801)	(814,166)	1,635	(0.20) %
E&G Funds Transfer	E&G FUNDS TRANSFER	Transfer To	(21,043,909)	(16,909,512)	4,134,397	(19.65) %
	TOTAL TRANSFERS		(210,721,146)	(221,091,388)	(10,370,242)	4.92 %
	BALANCE AFTER TRANSFERS		0	0	0	0.00 %

The Designated Tuition rate per SCH varies from \$142 tc \$928 based on the number of semester credit hours in which a student is enrolled. The average Designated Tuition per SCH is \$229.

The Differential Tuition for Liberal Arts undergraduate level courses is an additional \$9 per semester credit hour and for Liberal Arts graduate level courses is an additional \$11 per semester credit hour.

The Differential Tuition for Visual and Performing Arts undergraduate level courses is an additional \$21 per semester credit hour and for Visual and Performing Arts graduate level courses is an additional \$24 per semester credit hour.

The Differential Tuition for Science undergraduate level courses is an additional \$11 per semester credit hour and for Science graduate level courses is an additional \$16 per semester credit hour.

The Differential Tuition for Business undergraduate level courses is an additional \$17 per semester credit hour and for Business graduate level courses is an additional \$51 per semester credit hour.

The Differential Tuition for Engineering undergraduate level courses is an additional \$25 per semester credit hour and for Engineering graduate level courses is an additional \$41 per semester credit hour.

The Differential Tuition for Social Work undergraduate level courses is an additional \$10 per semester credit hour and for Social Work graduate level courses is an additional \$16 per semester credit hour.

The Differential Tuition for Architecture Planning & Public Affairs undergraduate level courses is an additional \$10 per semester credit hour and for Architecture graduate level courses is an additional \$16 per semester credit hour.

The Differential Tuition for Nursing undergraduate level courses is an additional \$28 per semester credit hour and for Nursing graduate level courses is an additional \$106 per semester credit hour.


The Differential Tuition for Education undergraduate level courses is an additional \$8 per semester credit hour and for Education graduate level courses is an additional \$11 per semester credit hour.

The University of Texas at Arlington FY23 Budget Pledged Student Union Fee

			FY22	FY23	INCREASE	% INC
INCOME	COST CENTER	DESCRIPTION	BUDGET	BUDGET	(DECREASE)	(% DEC)
315202 - University Ctr and SummerCamps	317096 Pledged Stu Union Fee	Income	2,392,928	2,304,200	(88,728)	(3.71) %
	TOTAL ESTIMATED INCOME	Income	2,392,928	2,304,200	(88,728)	(3.71) %
EXPENSES	TOTAL BUDGETED EXPENSES	Expenses	0	0	0	0.00 %
	EXCESS INCOME AFTER EXPENSES		2,392,928	2,304,200	(88,728)	(3.71) %
			FY22	FY23	INCREASE	% INC
TRANSFERS	COST CENTER	DESCRIPTION	BUDGET	BUDGET	(DECREASE)	(% DEC)
315202 - University Ctr and Summer Camps	470084 UNIVERSITY CENTER	Transfer To	(2,392,928)	(2,304,200)	88,728	(3.71) %
	TOTAL TRANSFERS		(2,392,928)	(2,304,200)	88,728	(3.71) %
	BALANCE AFTER TRANSFERS		0	0	0	0.00 %

Pledged Student Union Fee is \$39 per semester.

Auxiliary Enterprises Funds



The University of Texas at Arlington FY23 Budget Auxiliary Enterprises Funds

	Transfers In (Out)						
Department	Estimated	Budgeted	5.1.6	0.1	Excess	Beginning	Ending
PRESIDENT	Income	Expenses	Debt Service	Other	Income	Balance	Balance
470006 AUX ADMIN - PRESIDENT'S OFFICE	0	914,576	0	914,576	0	0	
47 0000 NON ADMIN TRESIDENT S OFFICE	0	314,370	U	914,576	U	U	0
PRESIDENT SUBTOTAL	0	914,576	0	914,576	0	0	0
PROVOST							
470115 FTW CENTER BOOKSTORE/MARKET	2,000	2,000	0	0	0	0	
470113 TTW CENTER BOOKSTORE/WARKET	2,000	2,000	U	U	0	0	0
PROVOST SUBTOTAL	2,000	2,000	0	0	0	0	0
VP ADMIN CAMPUS OPERATIONS							
470010 GROUND LEASES	63,438	11,000	0	(47.430)	F 200		
470019 CTR FOR CONT ED & WKFORCE DEVE	428,227	213,912	0	(47,138)	5,300	0	5,300
470021 Parking Services	8,541,420	1,786,082	0	(214,315)	0	0	0
470023 TRANSPORTATION SERVICES	229,528	1,706,000	0	(6,455,338)	300,000	0	300,000
470084 UNIVERSITY CENTER	1,364,000	2,760,835	0	1,476,472 2,896,835	1 500 000	0	0
470085 KALPANA CHAWLA HALL	2,661,294	641,863	0		1,500,000	0	1,500,000
470085 UNIVERSITY HOUSING	1,156,366	770,439	0	(2,019,431)	120.046	0	120.046
470091 ARLINGTON HALL	3,846,260	972,961	0	(255,981)	129,946	0	129,946
470092 ARBOR OAKS/TIMBER BROOK APARTM	5,980,703	2,389,519	0	(1,216,634) (3,591,184)	1,656,665 0	. 0	1,656,665
470093 UNIVERSITY BOARD PLAN	7,136,898	7,136,898	0	(3,391,164)	0	0	0
470094 SUMMER CAMPS	845,750	571,199	0	(274,551)	0	. 0	0
470096 COLLEGE PARK CENTER	1,920,300	2,907,327	0	987,027	0	. 0	0
470097 COLLEGE PARK RETAIL	219,510	153,375	0		0		0
470098 SPECIAL EVENTS FACILITIES TICK	150,000	401,270	0	(66,135)	0	0	0
470116 HOUSING/UC MAINTENANCE SERVICE	130,000	3,191,384	0	251,270	0	0	0
470117 HOUSING - FIRE & LIFE SAFETY	0	73,168	0	3,191,384 73,168	0	0	0
470126 Parking Garages-College Park	567,245	100,000	0	(467,245)	0	0	0
470129 AUX -VANDERGRIFF HALL	2,983,744	600,192	0	, , ,	0		0
470130 AUX -THE LOFTS AT COLLEGE PARK	867,666	260,092	0	(2,383,552) (607,574)	0	0	0
470132 AUX -THE HEIGHTS OF PECAN APAR	2,733,800	813,840	0			-	0
470138 AUXILIARY BUSINESS SERVICES	2,733,800	1,038,259	0	(1,506,066) 1,038,259	413,894	0	413,894
470148 Special Event Parking	665,000	184,072	0	(480,928)	0	0	0
470171 West Campus Residence Hall	3,496,839	557,740	0	(2,939,099)	0	0	0
470172 West Campus Parking Garage	100,288	79,003	0	(21,285)	0	0	
470175 May Express	345,500	1,875,806	0		0	•	0
470176 IT Campus Oper-Technology	575,000	231,678	0	1,530,306 (343,322)	0	0	0
470186 Campus Radios	69,000	12,000	0		•		0
477013 Student ID Card Fee	931,800	12,000	0	(20,000) (931,800)	37,000	0	37,000
477155 Shuttle Bus Fee	657,500	0	0	(657,500)	0	0	0
VP ADMINI CAMPLIS OPERATIONS SUPPORT	40 507 05					-	
VP ADMIN CAMPUS OPERATIONS SUBTOTAL	48,537,076	31,439,914	0	(13,054,357)	4,042,805	0	4,042,805


The University of Texas at Arlington FY23 Budget Auxiliary Enterprises Funds

			Transfers In (Out)				
	Estimated	Budgeted			Excess	Beginning	Ending
Department	Income	Expenses	Debt Service	Other	Income	Balance	Balance
VP BUSINESS AFFAIRS							
470008 AUXILIARY ADMINISTRATION	1,801,500	492,000	0	(1,309,500)	0	0	0
470011 SPECIAL CONCESSIONS	120,000	0	0	(120,000)	0	0	0
470016 AUXILIARY DEBT SERVICE	0	0	(16,685,503)	16,685,503	0	0	0
470018 BUDGET ADJUSTMENTS	0	1,110,000	0	100,000	(1,010,000)	1,010,000	0
VP BUSINESS AFFAIRS SUBTOTAL	1,921,500	1,602,000	(16,685,503)	15,356,003	(1,010,000)	1,010,000	0
VP HUMAN RESOURCES							
470080 ADA COORDINATOR	0	3,200	0	3,200	0	0	0
VP HUMAN RESOURCES SUBTOTAL	0	3,200	0	3,200	0	0	0
INSTITUTIONAL ADVANCEMENT							
470104 AUX ADMIN - VP DEVELOPMENT	0	47,525	0	47,525	0	0	0
470150 SPONSORSHIPS - PARTNERSHIPS	0	193,500	0	193,500	0	0	0
INSTITUTIONAL ADVANCEMENT SUBTOTAL	0	241,025		241,025	0	0	0
ATHLETICS							
470034 INTERCOLLEGIATE ATHLETICS-ADMI	0	2,607,433	0	2,607,433	0	0	0
470035 INTERCOLLEGIATE ATHLETICS-ADMI	0		0		0	0	0
470035 INTERCOLLEGIATE ATHLETIC-BASKE	0	1,962,938 1,823,175	0	1,962,938	0	0	
470037 INTERCOLLEGIATE ATHLETICS-TRAC	0			1,823,175			
470037 INTERCOLLEGIATE ATHLETICS-TRAC	0	681,894	0	681,894	0	0	
470039 INTERCOLLEGIATE ATHLETICS-BASE	0	900,813	0	900,813	0	0	C
470040 INTERCOLLEGIATE ATHLETICS-BASE	0	1,026,523	0	1,026,523	0	0	
470040 INTERCOLLEGIATE ATHLETICS-SOFT	0	870,195 346,501	0	870,195	0	0	
470042 INTERCOLLEGIATE ATHLETICS-GOLF	0		0	346,501	0		
470042 INTERCOLLEGIATE ATTILETICS TENNIS	0	333,164 490,232	0	333,164	0	0	
470044 INTCOLLEGIATE ATHL-VOLLEYBALL-	0		0	490,232	0	0	
470044 INTCOLLEGIATE ATHL-VOLLETBALL-	0	935,024		935,024			(
470045 INTERCOLLEGIATE ATHLETICS-TRAIL	0	693,282	0	693,282	0	0	C
		388,488		388,488	0	0	C
470050 INTERCOLLEGIATE ATHLETICS-FEES	2,500,000	0	0	(2,500,000)	0	0	C
470057 ACADEMIC SERVICES	0	57,500	0	57,500	0	0	C
470058 ATHLETIC FIELD MAINTENANCE	0	170,000	0	170,000	0	0	C
470059 INTERCOLLEGIATE ATHL-SPORTS IN	0	497,420	0	497,420	0	0	C
470060 UIL CHAMPIONSHIP EVENTS	35,000	35,000	0	0	0	0	C
470062 TENNIS CENTER	0	45,000	0	45,000	0	0	
470088 MAVERICK STADIUM	34,004	217,250	0	183,246	0	0	0
470121 ATHLETIC MARKETING	0	500,000	0	500,000	0	0	0
470152 Women's Golf Program	0	357,147	0	357,147	0	0	0
470161 NCAA Student-Athlete Success	0	410,000	0	410,000	0	0	0

The University of Texas at Arlington FY23 Budget Auxiliary Enterprises Funds


			Transfers I	In (Out)			
	Estimated	Budgeted			Excess	Beginning	Ending
Department	Income	Expenses	Debt Service	Other	Income	Balance	Balance
470166 Athletic Broadcasting	0	80,000	0	80,000	0	0	0
470167 Coaching Bonus	0	140,000	0	140,000	0	0	0
470168 Fundraising Expenses	0	35,000	0	35,000	0	0	0
470183 Athletic Facilities	0	100,000	0	100,000	0	0	0
477014 Intercollegiate Athletic Fee	5,320,600	0	0	(5,320,600)	0	0	0
ATHLETICS SUBTOTAL	7,889,604	15,703,979	0	7,814,375	0	0	0
VP FOR RESEARCH							
470111 NANOFAB INCOME ACCOUNT	50,000	50,000	0	0	0	0	0
VP FOR RESEARCH SUBTOTAL	50,000	50,000	0	0	0	0	0
VP STUDENT AFFAIRS							
470031 CAMPUS RECREATION	0	2,202,603	0	2,202,603	0	0	0
470032 STUDENT PUBLICATIONS	180,000	844,569	0	664,569	0	0	0
470067 UTA HEALTH SERVICES	900,000	4,596,944	0	3,696,944	0	0	0
470083 ADAPTED SPORTS PROGRAM FUND	30,000	30,000	0	0	0	0	0
470103 APARTMENT & RESIDENCE LIFE	0	2,082,889	0	2,082,889	0	0	0
470137 CAMPUS RECREATION AUXILIARY RE	350,000	350,000	0	0	0	0	0
470185 Campus Rec eSports	0	50,700	0	50,700	0	0	0
477012 Recreational Facility Fee	4,441,400	0	0	(4,441,400)	0	0	0
477015 Medical Services Fee	3,395,700	0	0	(3,395,700)	0	0	0
VP STUDENT AFFAIRS SUBTOTAL	9,297,100	10,157,705	0	860,605	0	0	0
AUXILIARY ENTERPRISES FUNDS TOTAL	67,697,280	60,114,399	(16,685,503)	12,135,427	3,032,805	1,010,000	4,042,805





			Transfers	In (Out)			
	Estimated	Budgeted			Excess	Beginning	Ending
Department	Income	Expenses	Debt Service	Other	Income	Balance	Balance
VP BUSINESS AFFAIRS							
100 Federal - Instruction	2,700,000	2,700,000	0	0	0	0	0
400 Federal - Academic	14,000,000	14,000,000	0	0	0	0	0
200 Federal - Research	37,500,000	37,500,000	0	0	0	0	0
300 Federal - Public Service	10,000,000	10,000,000	0	0	0	0	0
997 Federal - Scholarships & fellowships	70,000,000	70,000,000	0	0	0	0	0
100 State - Instruction	350,000	350,000	0	0	0	0	0
200 State - Research	4,300,000	4,300,000	0	0	0	0	0
300 State - Public Service	3,200,000	3,200,000	0	0	0	0	0
100 Local - Instruction	25,000	25,000	0	0	0	0	0
200 Local - Research	1,000,000	1,000,000	0	0	0	0	0
300 Local - Public Service	600,000	600,000	0	0	0	0	0
100 Private - Instruction	300,000	300,000	0	0	0	0	0
200 Private - Research	10,000,000	10,000,000	0	0	0	0	0
300 Private - Public Service	400,000	400,000	0	0	0	0	0
VP BUSINESS AFFAIRS SUBTOTAL	154,375,000	154,375,000	0	0	0	0	0
GRANT FUNDS TOTAL	154,375,000	154,375,000	0			0	0





			Transfers I	n (Out)			
	Estimated	Budgeted			Excess	Beginning	Ending
Department	Income	Expenses	Debt Service	Other	Income	Balance	Balance
PRESIDENT							
550009 PRESIDENT'S DISCRETIONARY FUND	0	100,000	0	100,000	0	0	0
550888 PRESIDENT'S FUND FOR EXCELLENC	50,000	50,000	0	0	0	0	0
PRESIDENT SUBTOTAL	50,000	150,000	0	100,000	0	0	0
PROVOST							
550010 UTA FUND	6,500	6,500	0	0	0	0	0
550012 OFFICIAL OCCASION PROVOST	0	8,000	0	8,000	0	0	0
550030 HONORS COLLEGE EXCELLENCE FUND	1,000	1,000	0	0	0	0	0
55011_ PRESIDENT'S SCHOLARSHIP FUND	6,000	6,000	0	0	0	0	0
550601 LOCKHEED MARTIN AERONAUT SCH F	20	20	0	0	0	0	0
550810 SOCW-CTR FOR AFRICAN AMERICAN	1,605	1,605	0	0	0	0	0
550946 FW CENTER SCHOLARSHIPS	20	20	0	0	0	0	0
551170 Honors College Named Sch Fund	1,000	1,000	0	0	0	0	0
560032 G IRENE & FERNANDO G TORGERSON	31,800	31,800	0	0	0	0	0
560100 LUTHER WAYNE ODOM SCHOLARSHIP	861	861	0	0	0	0	-
560126 CHARLES R KNERR MEMORIAL SCHOL	802	802	0	0	0	-	0
560132 NANCY C. SOMMERMAN MEMORIAL SE	729	729	0		0	0	0
560158 THE MANUEL GAMIO ENDOWMENT	1,612	1,612	0	0	0	0	0
560210 CAROLYN BARROS ENDOWED SCHOLAR	976	976	0		0	0	0
560241 CINDY ATHA SHIRA SIMCHA PAY IT	1,679		0	0	0	0	0
560343 PHI KAPPA PHI STUDENT AWARDS	611	1,679 611	0		•	· ·	0
560347 ROBERT D RILEY SCHOLARSHIP END			0	0	0	0	0
560372 DANA DUNN HONORS COLLEGE END S	22,721	22,721	· ·	0	0	. 0	0
	782	782	0	0	0	0	0
56038€ ROBERT F MCMAHON HONORS COLL	4,261	4,261	0	0	0	0	0
560395 KATHRYN HEAD SCHOLARSHIP ENDOW	1,235	1,235	0	0	0	0	0
560407 DAN DIPERT ENDOW HONORS COLL	2,963	2,963	0	0	0	0	0
560412 CARRIZO OIL & GAS, INC GRAD RE	140,801	140,801	0	0	0	0	0
560413 BOB & ANN UTLEY GRAD FELLOW	14,776	14,776	0	0	0	0	0
560435 MIKE WEST EMERG TUITON ASSIST	662	662	0	0	0	0	0
560479 ALAN & BONNIE PETSCHE AWRD HON	2,636	2,636	0	0	0	0	0
560488 K RAJESHWAR & R KRISHNAN GRAD	2,916	2,916	0	0	0	0	0
560491 WILLIAM S WARD ENDOWMENT	2,441	2,441	0	0	0	0	0
560522 DSS-SHERI S & JAMES C QUICK E	2,914	2,914	0	0	0	0	0
560629 NATHAN AND MARIE CEDARS ENDOW	1,257	1,257	0	0	0	0	0
560665 STUCKLER FAMILY ENDOWED SCH	2,612	2,612	0	0	0	0	0
560679 NATIONWIDE FACULTY FELLOW	7,295	7,295	0	0	0	0	0
560755 Jostens Professorships	15,568	15,568	0	0	0	0	0
560759 ACADEMIC PARTNERSHIPS CHAIR	64,741	64,741	0	0	0	0	0
560774 RUDOLPH HERMANNS EXC ENDOW	119,499	119,499	0	0	0	0	0
560776 Pat Brandenburg Endowment	33,031	33,031	0	0	0	0	0
560777 Brandenburg End. Schol-CMAS	34,424	34,424	0	0	0	0	0

			Transfers I	Transfers In (Out)			
Department	Estimated Income	Budgeted Expenses	Debt Service	Other	Excess Income	Beginning Balance	Ending Balance
560807 Altrusa Intl Endowment	1,174	1,174	0	0	0	0	0
PROVOST SUBTOTAL	533,924	541,924	0	8,000	0	0	0
VP ADMIN CAMPUS OPERATIONS							
550042 OFFICIAL OCCASIONS VP ADMIN	0	15,000	0	15,000	0	0	0
551180 Homecoming Golf Gifts	5,500	5,500	0	0	0	0	0
VP ADMIN CAMPUS OPERATIONS SUBTOTAL	5,500	20,500	0	15,000	0	0	0
VP BUSINESS AFFAIRS							
550038 OFFICIAL OCCASIONS VP BUS AFF	0	18,000	0	18,000	0	0	0
550039 INTEREST ON CURRENT RESTR FUND	700,000	516,500	0	(183,500)	0	0	0
560519 ALUMNI ASSOC LIFETIME MMBERSHP	20,241	20,241	0	0	0	0	0
VP BUSINESS AFFAIRS SUBTOTAL	720,241	554,741	0	(165,500)	0	0	0
OFFICE OF INFORMATION TECHNOLOGY							
550020 VP FOR INFO TECH OFFICIAL OCCA	0	4,000	0	4,000	0	0	0
OFFICE OF INFORMATION TECHNOLOGY SUBTOTAL	0	4,000	0	4,000	0	0	0
VP HUMAN RESOURCES							
550037 VP FOR HR OFFICIAL OCCASIONS	0	1,500	0	1,500	0	0	0
VP HUMAN RESOURCES SUBTOTAL	0	1,500	0	1,500	0	0	0
GLOBAL EDUCATION OUTREACH							
550617 OSHA OIL & GAS SAFETY CONFEREN	200,000	200,000	0	0	0	0	0
550618 TSDOS CONFERENCE GIFTS	150,000	150,000	0	0	0	0	0
GLOBAL EDUCATION OUTREACH SUBTOTAL	350,000	350,000	0	0	0	0	0
INSTITUTIONAL ADVANCEMENT							
550231 OFFICIAL OCCASIONS-VP DEVELOPM	0	11,500	0	11,500	0	0	0
550233 ALUMNI EXCELLENCE FUND	20,000	20,000	0	0	0	0	0
550235 OFFICIAL OCCASIONS	0	1,000	0	1,000	0	0	0
INSTITUTIONAL ADVANCEMENT SUBTOTAL	20,000	32,500	0	12,500	0	0	0
ATHLETICS							
550199 ADMINISTRATION GIFTS ACCOUNT	10,000	10,000	0	0	0	0	0
550212 Capital Improvements-Athletics	107,842	0	0	(107,842)	0	0	0

			Transfers	In (Out)			
	Estimated	Budgeted			Excess	Beginning	Ending
Department	Income	Expenses	Debt Service	Other	Income	Balance	Balance
560038 JACK & RUTH DAVIS ATHLETIC END	3,568	3,568	0	0	0	0	0
560046 STEVE MACKO MEMORIAL ENDOWMENT	4,541	4,541	0	0	0	0	0
560062 COY GARRETT ENDOWMENT	2,648	2,648	0	0	0	0	0
560098 HELEN & GENE SCHRICKEL BSKT BA	3,109	3,109	0	0	0	0	0
560150 CARY COURTRIGHT MEMORIAL SCH.	1,663	1,663	0	0	0	0	0
560154 MARVIN BUTCH MCBROOM ENDOWED S	. 886	886	0	0	0	0	0
560166 CLAY GOULD MEMORIAL BASEBALL S	1,598	1,598	0	0	0	0	0
560181 DONALD R. DEERE MEMORIAL GOLF	1,393	1,393	0	0	0	0	0
560191 C.R. CHENA GILSTRAP SCHOLARSHI	1,197	1,197	0	0	0	0	0
560192 KAUTH MEM GOLF SCHOL END	1,657	1,657	0	0	0	0	0
560200 WADE ENDOWED BASEBALL SCHOLARS	1,713	1,713	0	0	0	0	0
560228 JAMES V LEGGETT JR ATH SCHOL E	1,585	1,585	0	0	0	0	0
560257 OPTIMIST CLUB OF ARLG,TX SCH E	590	590	0	0	0	0	0
560263 GREG HUNTER MEM SCH MEN'S BB E	599	599	0	0	0	0	0
560276 CHARLIE KEY ATHLETIC SCHOLARSH	1,028	1,028	0	0	0	0	0
560280 H JACK & CAROLYN L DAVIS SCH E	3,612	3,612	0	0	0	0	0
560349 CHRIS HUCKABEE WOMEN'S BASKETB	1,508	1,508	0	0	0	0	0
560350 DAVID & CARLOTTA DANIEL MEN'S	2,586	2,586	0	0	0	0	0
560398 MARVIN & SHIRLEY APPLEWHITE SC	5,778	5,778	0	0	0	0	0
560411 HUBERT J & CAROLYN DAVIS MEN'S	4,938	4,938	0	0	0	0	0
560431 MIKE & ESTHER FARHAT END FOR A	3,626	3,626	0	0	0	0	0
560527 ATHL-ROBERT OLIVER MEM ATH SCH	5,779	5,779	0	0	0	0	0
560528 ATHL-SEARS WARD BASEBALL ENDOW	2,208	2,208	0	0	0	0	0
560763 Raymond Matthews Endowed Schol	8,999	8,999	0	0	0	0	0
560769 J Ron Young EndowedScholarship	2,186	2,186	0	0	0	. 0	0
	2,200	2,100	Ü	Ü	O	O	Ü
ATHLETICS SUBTOTAL	186,837	78,995	0	(107,842)	0	0	0
VP FOR RESEARCH							
550033 VP RESEARCH OFFICIAL OCCASION	0	2,500	0	2,500	0	0	0
560017 AUTOMATION & ROBOTICS RESEARCH	149,606	149,606	0	0	0	0	0
560018 MONCRIEF-O'DONNELL CHAIR FOR A	86,519	86,519	0	0	0	0	0
560019 AUTOMATION&ROBOTICS RES INST E	158,888	158,888	0	0	0	0	0
560762 Robert E Schafrik EndowmentMER	4,114	4,114	0	0	0	0	0
560806 ACC End Schlshp & Rsrch	1,307	1,307	0	0	0	0	0
VP FOR RESEARCH SUBTOTAL	400,434	402,934		2.500			_
VF FOR RESEARCH SUBTOTAL	400,434	402,934		2,500	0	0	0
VP STUDENT AFFAIRS							
550046 OFFICIAL OCCASIONS-VP STUDENT	0	3,500	0	3,500	0	0	0
550047 CAREER SERVICES GIFT ACCOUNT	5,000	5,000	0	0	0	0	0
550051 OFFICE OF INTERNATIONAL EDUCAT	20,000	20,000	0	0	_		•
550061 ALLAN SAXE HANDICAPPED STUDENT	1,000	1,000	0	0	0	0	0
	1,000	1,000	U	U	0	0	0

			Transfers II	n (Out)			
	Estimated	Budgeted			Excess	Beginning	Ending
Department CITY OF THE PROPERTY OF THE PROPERT	Income	Expenses	Debt Service	Other	Income	Balance	Balance
550193 CAMPUS RECREATION GIFTS	10,875	10,875	0	0	0	0	0
550217 MOVIN' MAVS GIFT ACCOUNT	16,000	16,000	0	0	0	0	0
550223 FSL Gift Account	300	300	0	0	0	0	0
550224 EXCEL Gift Account	2,000	2,000	0	0	0	0	0
550225 LEADERSHIP CENTER GIFT ACCOUNT	6,000	6,000	0	0	0	0	0
550227 OFF. FOR STUDENTS W/DISABILITE	600	600	0	0	0	0	0
550229 PARENT & FAMILY GIFT ACCOUNT	55,000	55,000	0	0	0	0	0
550230 STUDENT LIFE FUND	10,000	10,000	0	0	0	0	0
550945 SA STUDENT EMERGENCY FUND	50,000	50,000	0	0	0	0	0
551089 DART	70,540	70,540	0	0	0	0	0
551272 Students Food Pantry-Gifts	50,000	50,000	0	0	0	0	0
551292 LGBTQ+ Scholarship	10,000	10,000	0	0	0	0	0
560052 Dycus Memorial Schol Endowment	4,261	4,261	0	0	0	0	0
560060 ALPHA PHI OMEGA SCHOLARSHIP	1,219	1,219	0	0	0	0	0
560087 STUDENT PUBLICATIONS SCHOLARSH	4,866	4,866	0	0	0	0	0
560124 DOROTHY ESTES SCHOLARSHIP ENDO	2,052	2,052	0	0	0	0	0
560125 WAYNE DUKE STUDENT LEADERSHIP	6,545	6,545	0	0	0	0	0
560168 WHEELCHAIR BASKETBALL TEAM FND	1,298	1,298	0	0	0	0	0
560251 KENT GARDNER ENDOWED SCHOLARSH	783	783	0	0	0	0	0
560274 UTA AMBASSADOR SCHOLARSHIP END	687	687	0	0	0	0	0
560300 SHAHRZAD AMIRANI ENDOWED SCHOL	13,932	13,932	0	0	0	0	0
560325 JOHN DYCUS & SHORTHORN SCH END	1,590	1,590	0	0	0	0	0
560406 JERRY LEWIS & MICHAEL S FULLER	801	801	0	0	0	0	0
560429 UTA VOLUNTEERS ENDOWED SCHOLAR	856	856	0	0	0	0	0
560460 GAITAN & PEET LEADERSHIP CENTE	3,177	3,177	0	0	0	0	0
560484 MAVERICK PARENT & FAMILY ASSOC	2,915	2,915	0	0	0	0	0
560523 INTL-SIAWE ENDOWED SCHOLARSHIP	2,845	2,845	0	0	0	0	0
560567 CAMPUS RECREATION ENDOW FUND	10,679	10,679	0	0	0	0	0
560721 Karbhari End Sch LadyMovinMavs	1,426	1,426	0	0	0	0	0
560726 Hadaway Sikes Jr Endow Scholar	1,636	1,636	0	0	0	0	0
560727 John Berry Rogers End Sch Fund	2,768	2,768	0	0	0	0	0
560750 UTA Alternative Breaks End Fnd	1,219	1,219	0	0	0	0	0
560793 CAPS Stephen J McIntosh Endow	946	946	0	0	0	0	0
560802 Follett Endowed Scholarship	5,186	5,186	0	0	0	0	0
VP STUDENT AFFAIRS SUBTOTAL	379,002	382,502	0	3,500	0	0	0
LIBRARY							
550622 LIBRARY GIFTS	5,000	5,000	0	0	0	0	0
550623 SPECIAL COLLECTIONS	10,000	10,000	0	0	0	0	0
560030 VIRGINIA & JENKINS GARRETT CAR	43,833	43,833	0	0	0	0	0
560299 FRIENDS OF UTA LIBRARY MCNAIR	1,315	1,315	0	0	0	0	0
560305 MARIE L KAUTH ENDOWMENT FUND	656	656	0	0	0	0	0

			Transfers I	n (Out)			
	Estimated	Budgeted			Excess	Beginning	Ending
Department	Income	Expenses	Debt Service	Other	Income	Balance	Balance
560323 FRIENDS OF THE UTA LIB FAC COL	3,080	3,080	0	0	0	0	0
560418 GERALD & JANIS SAXON ENDOWMENT	697	697	0	0	0	0	0
560442 ROBERT & JEANNE ISHAM END SPE	2,935	2,935	0	0	0	0	0
560464 TUCKER-DAVID ENDOWMENT	5,716	5,716	0	0	0	0	0
560493 THE GERALD SAXON DEAN'S EXC EN	5,006	5,006	0	0	0	0	0
560675 MARK & SELMA PERMENTER ENDOWME	570	570	0	0	0	0	0
560778 Library Endow Supporting COB	1,085	1,085	0	0	0	0	0
LIBRARY SUBTOTAL	79,893	79,893	0	0	0	0	0
VP ENROLLMENT MANAGEMENT							
550015 OUTREACH SERVICES SPECIAL OCC	0	15,000	0	15,000	0	0	0
550016 UNIVERSITY CROSSROADS EDUC CTR	60,000	60,000	0	0	0	0	0
550052 OFFICIAL OCCASIONS-VP ST ENROL	0	3,500	0	3,500	0	0	0
550077 GRACE GEE THORNTON SCHOLARSHIP	1,400,000	1,400,000	0	0	0	0	0
550093 GENERAL SCHOLARSHIPS	100,000	100,000	0	0	0	0	0
550095 SELDEN LEAVELL ENDOWED SCHOLAR	24,872	24,872	0	0	0	0	0
551075 Caryn Hutchinson Scholarship	34,000	34,000	0	0	0	0	0
560042 TAYLOR FAMILY UTA PRES SCHOLAR	2,649	2,649	0	0	0	0	0
560056 JOHN R LEWIE UNDERGRAD SCHOLAR	2,231	2,231	0	0	0	0	0
560082 THE SSC LABORATORY CENTENNIAL	2,167	2,167	0	0	0	0	0
560083 NETTIE C HILL MEMORIAL SCHOLAR	12,664	12,664	0	0	0	0	0
560084 ROBERT LEROY FOUNDATION SCHOLA	201,192	201,192	0	0	0	0	0
560086 HEMPHILL-GILMORE SCHOLARSHIP F	82,602	82,602	0	0	0	0	0
560096 COLONEL MICHAEL T PHILLIPS END	5,004	5,004	0	0	0	0	0
560108 U T A CENTENNIAL SCHOLARSHIP	22,866	22,866	0	0	0	. 0	0
560109 ELLEN COKER CENTENNIAL ENDOWME	4,854	4,854	0	0	0	0	0
560111 FRANKLIN L HODGE MEMORIAL SCHO	2,618	2,618	0	0	0	0	0
560123 ALEX GOOLSBY SCHOL ENDOW	11,081	11,081	0	0	0	· ·	0
560127 SJOERD STEUNEBRINK SCHOLARSHIP	4,872	4,872	0	0	0	0	0
560135 NTAC SCHOLARSHIP BRICK WALK	1,435	1,435	0	0	0	0	0
560201 GREATER TEXAS FOUNDATION ENDOW	7,984	7,984	0	0	•	0	0
560211 EMPLOYEE ROUNDHOUSE SCHOLARSHI	7,088	7,088	0	0	0	0	0
560244 CREEL ENDOWED SCHOLARSHIP	1,757	1,757	0		0	0	0
560333 HALL-STEPHENSON ENDOWED SCHOL	2,744	2,744	0	0	0	0	0
560507 STUDENT FOUND SOPHOMORE SCH	1,694	500	0	0	0	0	0
560508 SIMMONS-BLACKWELL ENDOWED SCH	27,239	1,694		0	0	0	0
560511 ALUMNI ASSOCIATION SCHOLARS PR	15,822	27,239	0	0	0	0	0
560521 APRV-WELLS FARGO ACADEMIC ACH		15,822	0	0	0	0	0
560525 SCHO-VICTOR H SEMOS ENDOWMENT	11,702	11,702	0	0	0	0	0
560526 SCHO-SHIRLEE J & TAYLOR GANDY	13,119	13,119	0	0	0	0	0
560562 JAMES D SPANIOLO FIRST GEN SCH	55,094	55,094	0	0	0	0	0
560566 SHALYN AL CLARK ACADEMIC ACH S	32,317	32,317	0	0	0	0	0
200200 2114F116 AF CFAUK ACADEMIC ACH 2	2,791	2,791	0	0	0	0	0

			Transfers II	n (Out)			
	Estimated	Budgeted			Excess	Beginning	Ending
Department	Income	Expenses	Debt Service	Other	Income	Balance	Balance
560579 KEWAL K GUPTA AWARD FUND ENDOW	954	954	0	0	0	0	0
560611 PATRICIA DEERE ENDOWED SCHOLAR	1,300	1,300	0	0	0	0	0
560717 Minerva Rodriguez Endowed Sch	1,278	1,278	0	0	0	0	0
560718 Ram Lal Seekri Endowed Scholar	1,249	1,249	0	0	0	0	0
560719 Rajeev & Ritu Malik Endow Sch	24,758	24,758	0	0	0	0	0
560730 Raul & Kerry Gonzalez End Sch	1,250	1,250	0	0	0	0	0
560775 FW POST SAME ENG, ARCH, SCI SC	2,952	2,952	0	0	0	0	0
560788 WyattAnnMarie Endowment	1,315	1,315	0	0	0	0	0
VP ENROLLMENT MANAGEMENT SUBTOTAL	2,189,514	2,208,014	0	18,500	0	0	0
DEAN OF CAPPA							
560801 Parekh Kaila Arch Sch Endow	934	934	0	0	0	0	0
560847 COMMER FUND	7,101	7,101	0	0	0	0	0
560848 H. RALPH HAWKINS, FAIA, CHAIR	56,752	56,752	0	0	0	0	0
560850 GEORGE S WRIGHT ENDOWED SCHOL	3,170	3,170	0	0	0	0	0
560851 THE RPGA DESIGN GROUP ENDOWMEN	4,506	4,506	0	0	0	0	0
560853 MOJY HADDAD ENDOWED SCHOLARSHI	1,612	1,612	0	0	0	0	0
560854 BOOZIOTIS & COMPANY EMPL ENDOW	2,630	2,630	0	0	0	0	0
560855 BENNETT BENNER PARTNERS GRADUA	1,083	1,083	0	0	0	0	0
560856 AIA FT WORTH ENDOWED SCHOLARSH	9,226	9,226	0	0	0	0	0
560857 AUSTIN COMMERCIAL INC ENDOWMEN	5,620	5,620	0	0	0	0	0
560858 ARCHITECT ALUMNI TOPPING OUT	1,154	1,154	0	0	0	0	0
560859 IIBEC North TX Chap GradFellow	3,849	3,849	0	0	0	0	0
560860 LUCY HENRY BILLINGSLEY RES END	2,628	2,628	0	0	0	0	0
560861 BOKA POWELL GRADUATE FELLOWSHI	2,872	2,872	0	0	0	0	0
560862 AIA FTW DEAN'S EXCEL ENDOWMENT	2,822	2,822	0	0	0	0	0
560864 Huitt-Zollars Endowment	1,550	1,550	0	0	0	0	0
560865 RICHARD MYRICK LANDSCAPE ARCH	13,347	13,347	0	0	0	0	0
560866 KAY TILLER SCHOLARSHIP FUND	926	926	0	0	0	0	0
560867 GLICK FAMILY ENDOWMENT	2,900	2,900	0	0	0	0	0
560868 STUDENT SCHOLARSHIP ENDOWMENT	4,496	4,496	0	0	0	0	0
560869 LANDSCAPE VISITING CRITIC /LEC	833	833	0	0	0	0	0
560870 ELBERT R SPENCE END SCHOL ARCH	3,692	3,692	0	0	0	0	0
560871 GREAT SOUTHWEST PROF OF URB AF	9,917	9,917	0	0	0	0	0
560872 DAVID & JERRY TEES ENDOWED SCH	4,167	4,167	0	0	0	0	0
560873 GEORGE C. CAMPBELL ENDOWED SCH	1,152	1,152	0	0	0	0	0
560874 NANCY AND EDWARD OVERMAN FLSHP	4,848	4,848	0	0	0	0	0
560875 JOHN W JACKSON, JR ENDOWED SCHO	3,050	3,050	0	0	0	0	0
560876 PAUL GEISEL ENDOWED SCHOLARSHI	3,001	3,001	0	0	0	0	0
560877 DEL TAEBEL ENDOWED SCHOLARSHIP	897	897	0	0	0	0	0
560878 TREY & YELVERTON ENDOW SCH	6,006	6,006	0	0	0	0	0
560879 JERRY & LUCY MEBUS GRAD FLW	6,090	6,090	0	0	0	0	0

		5	Transfers I	n (Out)			
Department	Estimated Income	Budgeted Expenses	Debt Service	Other	Excess Income	Beginning Balance	Ending Balance
560880 Richard Cole Memorial Endow	1,849	1,849	0	0	0	0	0
560881 IUS-DR. PAUL GEISEL ENDOWMENT	6,948	6,948	0	0	0	0	0
DEAN OF CAPPA SUBTOTAL	181,628	181,628			0		0
DEAN OF CAFFA SUBTOTAL	101,020	101,020					
BUSINESS							
550113 FT WORTH INSTIUTE FOR SUPPLY M	6,500	6,500	0	0	0	0	0
550362 DEAN'S EXCELLENCE FUND	200,000	200,000	0	0	0	0	0
550368 LOCKHEED MARTIN FACULTY, STUD&	3,500	3,500	0	0	0	0	0
550371 ACCOUNTING-GIFT	40,000	40,000	0	0	0	0	0
550386 ECONOMICS GIFT ACCOUNT	1,300	1,300	0	0	0	0	0
550827 YOUTH FINANCIAL ED PROGRAM	3,000	3,000	0	0	0	0	0
550874 NAMED ANNUAL SCHOLARSHIPS	6,000	6,000	0	0	0	0	0
550942 DR. STANLEY SEAT FAMILY FUND	1,500	1,500	0	0	0	0	0
551001 DFW HIMSS Doctoral Fellowship	1,000	1,000	0	0	0	0	0
551005 SALES COMPETITION FUND	10,000	10,000	0	0	0	0	0
551038 1895 Society Scholarships	4,000	4,000	0	0	0	0	0
551054 Dissertation Research	2,000	2,000	0	0	0	0	0
551065 UTA VBOC	85,000	85,000	0	0	0	0	0
551167 Dean's Scholarship Fund	140,000	140,000	0	0	0	0	0
560007 RYAN CTR FOR URBAN LAND UTIL	17,684	17,684	0	0	0	0	0
560008 EUNICE&JAMES L WEST CHAIR PRIV	124,894	124,894	0	0	0	0	0
560009 KUEMMERLEIN LECTURE SERIES IN	3,409	3,409	0	0	0	0	0
560010 ACCOUNTING ALUMNI PROFESSORSHI	33,561	33,561	0	0	0	0	0
560011 PUBLIC ACCOUNTING PROF ENDOWME	17,092	17,092	0	0	0	0	0
560014 THOMAS MCMAHON PROF IN BUS ETH	26,993	26,993	0	0	0	. 0	0
560016 GOULD/MAYFIELD PROFESSORSHIP I	29,444	29,444	0	0	0	0	0
560026 EUNICE & JAMES WEST DIST PROF	72,141	72,141	0	0	0	0	0
560027 EUNICE & JAMES WEST DIST PROF	61,891	61,891	0	0	0	0	0
560028 EUNICE & JAMES WEST PROFESSORS	38,577	38,577	0	0	0	0	0
560047 BARNEY C BARNES SCHOLARSHIP	1,992	1.992	0	0	0	0	0
560048 JOAN M MCCREA MEMORIAL FUND	35,302	35,302	0	0	0	0	0
560053 ALBERT S JR & ALLEE H LEWIE SC	4,195	4,195	0	0	0	0	0
560058 JOHN EDWARD THURMAN III MEMORI	3,090	3,090	0	0	0	0	0
560061 C J & CLARA EARLE SCHOLARSHIP	36,220	36,220	0	0	0	0	0
560065 MID-CITIES ASSC OF CPA'S ENDOW	1,864	1,864	0	0	0	0	0
560067 RAY AYRES SCHOLARSHIP FUND	1,657	1,657	0	0	0	0	0
560072 PETROLEUM ACCOUNTANTS ENDOWED	1,698	1,698	0	0	0	0	0
560095 ZIEGLER MEMORIAL ENDOWED SCHOL	1,700	1,700	0	0	0	0	0
560099 BILL ROSS ACCOUNTING ALUMNI EN	1,241	1,241	0	0	0	0	0
560110 ZELDA RAMSEY MEMORIAL SCHOLARS	7,668	7,668	0	0	0	0	0
560113 JACK EVANS SR LEADERSHIP SCH	835	835	0	•	0	•	
560114 COBA ENDOWED DOCTORAL SCHOLARS	747	747	0	0	0	0	0
	777	/4/	U	U	0	0	0

			Transfers In	(Out)			
partment	Estimated Income	Budgeted Expenses	Debt Service	Other	Excess Income	Beginning Balance	Ending Balance
560115 JOHN L. GOOLSBY LEADERSHIP SCH	1,370	1,370	0	0	0	0	
560116 RICHARD & BETTY DENNIS SCHOLAR	2,063	2,063	0	0	0	0	
560121 LAWRENCE SCHKADE ENDOWED FELLO	1,075	1,075	0	0	0	0	
560139 MICHAEL A. REILLY ENDOWED SCHO	736	736	0	0	0	0	
560140 JOHN P. RYAN ENDOWED SCHOLARSH	736	736	0	0	0	0	
560156 LEE AND GLORIA ROREX MEMORIAL	2,330	2,330	0	0	0	0	
560165 TERRY J. WITT ENDOWED SCHOLARS	832	832	0	0	0	0	
560186 KATHERINE M. HORSTMANN ENDOW.S	801	801	0	0	0	0	
560187 CLYDE E. WOMACK ENDOWED SCHOLA	3,342	3,342	0	0	0	0	
560195 JOSEPH ROSENSTEIN ENDOWED RESE	1,124	1,124	0	0	0	0	
560198 TOM MCMAHON MEMORIAL ENDOWED S	952	952	0	0	0	0	
560205 GOOLSBY JACQUALYN A FOUSE END	38,954	38,954	0	0	0	0	
560206 GOOLSBY - VIRGINIA & PAUL DORM	36,921	36,921	0	0	0	0	
560207 GOOLSBY THE EM MANNY ROSENTHAL	35,478	35,478	0	0	0	0	
560208 GOOLSBY LEADERSHIP ACADEMY	41,010	41,010	0	0	0	0	
560218 PHILIP BARNARD ENDOWED SCHOLAR	7,872	7,872	0	0	0	0	
560233 DONNY OLTEAN MEMORIAL SCHOLARS	938	938	0	0	0	0	
560255 CHESTER CHUCK CARLOCK DIST P	20,559	20,559	0	0	0	0	
560259 SUZANNE SPARVERO MEM SCHOL TEX	1,601	1,601	0	0	0	0	
560269 UTA ASIA SCHOLARSHIP	8,536	8,536	0	0	0	0	
560284 DON B PANTON SCHOLARSHIP IN FI	822	822	0	0	0	0	
560319 SALES & MKTG EXEC FT WORTH END	2,607	2,607	0	0	0	0	
560345 ACCTG ALUMNI ASSOC END SCHOLAR	813	813	0	0	0	0	
560354 MIKE BAYLOR GRAD FELLOW	18,101	18,101	0	0	0	0	
560469 JEFF & BRENDA SLATE END GRAD A	17,311	17,311	0	0	0	0	
560470 REUBEN & MARY TANIGUCHI GRAD A	10,916	10,916	0	0	0	0	
560473 DONALD WAYNE WATTS GRAD FELL	30,928	30,928	0	0	0	0	
560474 LUCINDA (CYNDY) K CARVER MEM A	982	982	0	0	0	0	
560494 DEPT OF ACCT GRAD FELLOWSHIP	5,164	5,164	0	0	0	0	
560495 THE DANIEL KAUTH ENDOWED SCHOL	1,488	1,488	0	0	0	0	
560506 MICHAEL & AMY BULL END GRAD FE	4,306	4,306	0	0	0	0	
560538 COBA-NORMA JANE PITMAN ROBERTS	1,215	1,215	0	0	0	0	
560539 COBA-JOHN MERRILL MBA FELLOWSH	13,778	13,778	0	0	0	0	
560540 COBA-ROY B MCDONALD ENDOWED SC	2,987	2,987	0	0	0	0	
560541 COBA-THE DANIEL HIMARIOS ENDOW	56,869	56,869	0	0	0	0	
560542 ACCT-PAUL M HOWELL END GRAD FE	5,125	5,125	0	0	0	0	
560543 ACCT-HC & MAXINE FOSTER GRAD F	8,363	8,363	0	0	0	0	
560544 ACCT-VINCE WHITE GRADUATE FELL	4,600	4,600	0	0	0	0	
560545 ACCT-WEAVER & TIDWELL,LLP GRAD	3,961	3,961	0	0	0	0	
560546 MGMT-MANAGEMENT PHD ALUMNI DOC	2,022	2,022	0	0	0	0	
560564 DEBRA_JIMMY BENNETT GRAD FELL	5,259	5,259	0	0	0	0	
560587 CARLA BUSS MEMORIAL GRAD. FELL	4,221	4,221	0	0	0	0	
560593 ERIC D COLEMAN ENDOWED SCHOLAR	2,820	2,820	0	0	0	0	

			Transfers I	n (Out)			
and the second s	Estimated	Budgeted			Excess	Beginning	Ending
Department	Income	Expenses	Debt Service	Other	Income	Balance	Balance
560613 RON & CARRIE MAIORANO END GRAC	2,640	2,640	0	0	0	0	C
560618 MICHAEL CLOCK ENDOWED GRADUATE	2,878	2,878	0	0	0	0	C
560626 MIKE AND CRIS CROWNOVER ENDOWM	3,663	3,663	0	0	0	0	C
560628 SAMUEL & RUTH ENDOW GRAD FELL	4,696	4,696	0	0	0	0	C
560639 MERRILL ENDOWMENT FIN & REAL E	22,613	22,613	0	0	0	0	C
560640 JOHN MERRILL END PROF CONSULT	23,069	23,069	0	0	0	0	C
560643 CHIEF FELICIA AJARA DIKKO END	1,419	1,419	0	0	0	0	(
560668 YOUNG HO KIM ENDOW SCHOLARSHIP	5,214	5,214	0	0	0	0	(
560676 JIMMY & CATHY CAMPBELL ENDOWME	26,585	26,585	0	0	0	0	C
560677 BRENT & PAM NICHOLSON ENDW	5,886	5,886	0	0	0	0	(
560684 NIADA Endowment	13,185	13,185	0	0	0	0	(
560685 Michael L & Mary Lee Hodge	7,003	7,003	0	0	0	0	0
560688 Duwaji Endowed Scholarship	5,527	5,527	0	0	0	0	(
560689 Mahmalji Scholarship	2,697	2,697	0	0	0	0	(
560693 MSMR Alumni Assoc Schol Endow	4,278	4,278	0	0	0	0	(
560699 Peggy E. Swanson Chair	61,586	61,586	0	0	0	0	(
560707 Mark D. Hixson Scholarship	5,092	5,092	0	0	0	0	
560709 Stacy Akinyemi Memorial Endow	1,365	1,365	0	0	0	0	·
560711 Uma Datla Endowed Scholarship	5,297	5,297	0	0	0	0	
560722 David C Mason Endowed Scholar	1,383	1,383	0	0	0	0	
560725 Mike Edwards Endowment for COB	4,021	4,021	0	0	0	0	Č
560740 Charles Busby Endowed Schol	1,240	1,240	0	0	0	0	
560743 COB-VanSiclen-DavisFam End Sch	1,553	1,553	0	0	0	0	(
560754 Morgan Endowed Grad Fellowship	1,219	1,219	0	0	0	0	(
560794 Aston Scholarship Trust	1,638	1,638	0	0	0	0	
560800 Harold & Mary Lee End MBA	934	934	0	0	0	. 0	(
560813 GOOLSBY LEADERS ENDOWED FUND	77,702	77,702	0	0	0	. 0	
560814 DAVID A MACK & CATHY J WEEKS S	1,635	1,635	0	0	0	-	0
560815 MICHAEL & SUSAN GASTON END SCH	1,817	1,817	0	0	0	0	0
560816 BNSF RAILWAY CO SCHOLARSHIP	29,496	29,496	0	0	0	0	C
560817 JOHN & KAREN LANIGAN END SCH	5,633	5,633	0	0	0	0	C
560818 ROY & BARBARA WILLIAMS END SCH	3,047	3,047	0	0	0	0	0
560819 TRINITY INDUSTRIES INC END SCH	2,914		0	•	0	0	0
560820 WILLIAM A MCWHIRTER END SCHOLA	3,730	2,914	•	0	0	0	0
560821 KEITH & CISSIE CARGILL END SCH		3,730	0	0	0	0	0
560822 LINDA F BURKET ENDOWED SCHOLAR	3,079	3,079	0	0	0	0	0
560823 HAROLD & LYNNE PRATER END SCH	4,216	4,216	0	0	0	0	0
	5,276	5,276	0	0	0	0	0
560824 TOM & MARY CRAVENS (WYSONG) HA	3,572	3,572	0	0	0	0	0
560825 RANDAL ROSE ENDOWED SCHOLARSHI	1,239	1,239	0	0	0	0	0
560826 FROST ENDOWED SCHOLARSHIP	1,241	1,241	0	0	0	0	0
560827 MICHAEL R BAYLOR ENDOWED SCHOL	3,034	3,034	0	0	0	0	0
560828 JIM & NANCY ASHWORTH ENDOWED S	3,126	3,126	0	0	0	0	0
560829 JOHN & JANE AVILA ENDOWED SCH	2,954	2,954	0	0	0	0	0

			Transfers In	(Out)			
	Estimated	Budgeted			Excess	Beginning	Ending
Department	Income	Expenses	Debt Service	Other	Income	Balance	Balance
560830 CHARLES & JULIA LAMBERT END SC	5,965	5,965	0	0	0	0	0
560831 HARRY & JAN DOMBROSKI END SCHO	6,048	6,048	0	0	0	0	0
560832 JACQUALYN A FOUSE ENDOWED SCHO	18,292	18,292	0	0	0	0	0
560833 DALE KINNEY ENDOWED SCHOLARSHI	1,268	1,268	0	0	0	0	0
560834 G L BARRON FOUNDATION END SCHO	4,218	4,218	0	0	0	0	0
560835 ALLAN J EKHOLM ENDOWED SCHOLAR	6,973	6,973	0	0	0	0	0
560836 TX HLTH RES SCH FD GOOLSBY LEA	4,397	4,397	0	0	0	0	0
560838 LOCKHEED MARTIN-GOOLSBY END SC	7,161	7,161	0	0	0	0	0
560839 ALCON INC END SCH FD GOOLSBY L	11,849	11,849	0	0	0	0	0
560840 BRIAN & JERRI SCHOOLEY END SCH	1,272	1,272	0	0	0	0	0
560841 JOSEPH & BARBARA PENSHORN END	5,888	5,888	0	0	0	0	0
560842 BNSF EARLY LEADERSHIP ENDOWED	43,234	43,234	0	0	0	0	0
560843 FROST NATL BANK LEADERSHIP END	4,689	4,689	0	0	0	0	0
560844 JIM & NANCY ASHWORTH EARLY LEA	2,832	2,832	0	0	0	. 0	0
560845 BNSF Foundation Goolsby Endow	26,918	26,918	0	0	0	0	0
BUSINESS SUBTOTAL	1,960,979	1,960,979	0	0	0	0	0
DUCATION							
550590 COEHP EXCELLENCE FUND	7,000	7,000	0	0	0	0	0
550595 MARY LYNN CROW ENDOWMENT	100	100	0	0	0	0	0
550812 EDUC-REV SOONWONG LEE MEM SCHO	1,000	1,000	0	0	0	0	0
560157 FRANK GAULT SCHOLARSHIP ENDOWM	2,369	2,369	0	0	0	0	0
560163 COED ENDOWED SCHOLARSHIP	1,451	1,451	0	0	0	0	0
560193 HOWARD MEYERS ENDOWED SCHOLARS	1,035	1,035	0	0	0	0	0
560222 LOCKHEED MARTIN SCHOLARSHIP EN	746	746	0	0	0	0	0
560225 REBECCA WRIGHT MEMORIAL SCHOLA	768	768	0	0	0	0	0
560266 MIND, BRAIN & EDUCATION ENDOWM	28,014	28,014	0	0	0	0	0
560288 HAROLD & LYNNE PRATER ENDOWED	4,937	4,937	0	0	0	0	0
560353 GREATER TX FOUNDATION SCH END	4,331	4,331	0	0	0	0	0
560377 RAUL MEDINA BOBADILLA END SCH	897	897	0	0	0	0	0
560515 STEFFEN PALKO ENDOWED GRAD FEL	3,542	3,542	0	0	0	0	0
560558 EDUC-PETER D CARLON END STUD L	500	500	0	0	0	0	0
560559 EDUC-DEE DEE DICKERSON MEM SCH	2,321	2,321	0	0	0	0	0
560570 DR JUNE JAMES III ENDOWED AWAR	770	770	0	0	0	0	0
560686 Fenton W Robnett Endowed Schol	16,372	16,372	0	0	0	0	0
560687 Fenton W Robnet Endowed Prof	13,186	13,186	0	0	0	0	0
EDUCATION SUBTOTAL	89,339	89,339	0	0	0	0	0
ENGINEERING							
550397 ENGINEERING DEAN'S EXCELLENCE	100,000	100,000	0	0	0	0	0
550480 IND ENGR-JN NICK FOX MEMORIAL	1,890	1,890	0	0	0	0	0

			Transfers I	n (Out)			
	Estimated	Budgeted			Excess	Beginning	Ending
Department	Income	Expenses	Debt Service	Other	Income	Balance	Balance
551135 IMSE Gift Account	1,667	1,667	0	0	0	0	0
560037 SYED QASIM PROFESSORSHIP	13,306	13,306	0	0	0	0	0
560039 JOHN M GOODWIN ENDOW SCHOLARSH	2,318	2,318	0	0	0	0	0
560040 JOE J RADY SCHOLARSHIP FUND	9,871	9,871	0	0	0	0	0
560043 NORTH AMER FOUNDATION SCHOLARS	2,059	2,059	0	0	0	0	0
560044 BETTYE M RADY SCHOLARSHIP FUND	9,168	9,168	0	0	0	0	0
560066 JOE R MARTIN SCHOLARS PROGRAM	8,912	8,912	0	0	0	0	0
560073 ERNEST L BUCKLEY SCHOLARSHIP F	2,162	2,162	0	0	0	0	0
560074 ARTHUR R POOR SCHOLARSHIP FUND	2,628	2,628	0	0	0	0	0
560075 TEXAS CHAPTER SAWE SCHOLARSHIP	2,597	2,597	0	0	0	0	0
560076 LAURA GOODNIGHT POOR ENDOWED 5	1,494	1,494	0	0	0	0	0
560077 AEROSPACE ENGINEERING CFD ENDO	7,149	7,149	0	0	0	0	0
560078 CHARLIE M MOORE SCHOLARSHIP FU	8,435	8,435	0	0	0	0	0
560079 ALBERT H HALFF ASSOCIATES SCHO	6,087	6,087	0	0	0	0	0
560080 FREESE AND NICHOLS SCHOLARSHIP	5,329	5,329	0	0	0	0	0
560081 ENDOWED UNDERGRADUATE SCHOLARS	1,602	1,602	0	0	0	0	0
560097 PROF PAUL M CUNNINGHAM ENDOWED	1,000	1,000	0	0	0	0	0
560101 JACK R WOOLF ENDOWMENT SCHOLAR	19,640	19,640	0	0	0	0	0
560104 STEPHEN T KUGLE ENDOWED SCHOLA	1,850	1,850	0	0	0	0	0
560117 V.T. HANCOCK/TX WATER UTILITIE	2,114	2,114	0	0	0	0	0
560118 ALVIN E. BETZEL, SR. SCHOLARSH	971	971	0	0	0	0	0
560131 JOHN J. HAYNES ENDOWED SCHOLAR	4,163	4,163	0	0	0	0	0
560142 CARTER & BURGESS ENDOWED SCHOL	7,515	7,515	0	0	0	0	0
560152 TSENG HUANG ENDOWED PROFESSORS	7,447	7,447	0	0	0	0	0
560161 INDUSTRY ADVISORY BOARD ENDOW.	9,576	9,576	0	0	0	0	0
560167 FAY VAN DAM STAFF AWARD FUND	1,472	1,472	0	0	0	0	0
560171 JOE J. RADY STUD AWARD & TRVL	788	788	0	0	0	0	0
560176 DOROTHY & GROVER GRUBB ENDOWED	951	951	0	0	0	0	0
560182 PROF. DAYLE M CLARK ENDOWED SC	1,706	1,706	0	0	0	0	0
560188 JAMES W. MITCHELL ENDOWED SCHO	793	793	0	0	0	0	0
560189 JOHN S. SCHUCHMAN SCHOLARSHIP	801	801	0	0	0	0	0
560190 KARAN HARBISON ENDOWED SCHOLAR	1,150	1,150	0	0	0	0	0
560203 G.T.STEVENS,JR.ENDOWED ALUMNI	1,896	1,896	0	0	0	0	0
560213 ROBERT AND CAROL EBERHART ENDO	2,803	2,803	0	0	0	0	0
560216 THE ANN SVIHEL MEM SCHOLAR END	17,367	17,367	0	0	0	0	0
560227 AMER CONCRETE INST NE TX CHAP	5,907	5,907	0	0	0	0	0
560230 STEPHEN UNDERWOOD ENDOWMENT FU	1,824	1,824	0	0	0	0	0
560232 JACK FITZER ENDOWED SCHOLARSHI	966	966	0	0	0	0	0
560235 FLOYD CASH ENDOWED SCHOLARSHIP	1,915	1,915	0	0	0	0	0
560242 AEROSPACE ENGINEERING END SCHO	1,744	1,744	0	0	0	0	0
560243 MECHANICAL ENGINEERING END SCH	2,679	2,679	0	0	0	0	0
560267 ALBERT & LEE B HALFF ENDOW SCH	2,111	2,111	0	0	0	0	0
560272 ALFRED & JANET POTVIN AWARD EN	8,180	8,180	0	0	0	0	0
	-,	-,-55		· ·	U	U	0

			Transfers In	(Out)			
Department	Estimated Income	Budgeted Expenses	Debt Service	Other	Excess Income	Beginning Balance	Ending Balance
560273 WENDELL H NEDDERMAN ENDOWMENT	23,790	23,790	0	0	0	0	0
560278 PALANIAPPAN / SOLUM ENDOWMENT	565	565	0	0	0	0	0
560279 FINE ARTS SOCIETY OF INDIA END	945	945	0	0	0	0	0
560285 ELINOR S PAPE ENDOWED SCH FUND	1,864	1,864	0	0	0	0	0
560289 ALFRED R & JANET H POTVIN ENDO	7,814	7,814	0	0	0	0	0
560290 THE ROY NEU DFW DACA SCHOL END	4,343	4,343	0	0	0	0	0
560291 JOHN AUGUSTA JJ JOHNSON MEM	510	510	0	0	0	0	0
560296 JOHN H MATTHYS P.E. SCHOLARSHP	1,501	1,501	0	0	0	0	0
560315 BOB WOODS ENDOWMENT FORMULA SA	2,563	2,563	0	0	0	0	0
560338 WIER & ASSOC END SCH FOR CE	4,066	4,066	0	0	0	0	C
560342 TEXAS INSTRUMENTS DIST UN CHR	110,708	110,708	0	0	0	0	C
560344 DOROTHY J & AW CROSS ENG BK SC	810	810	0	0	0	0	(
560348 GLENN CARTER END ENGINEERING S	2,141	2,141	0	0	0	0	(
560358 JANET & MIKE GREENE END ENG SC	4,149	4,149	0	0	0	0	(
560360 GARY TEAGUE ENDOWED CE SCHOLAR	1,781	1,781	0	0	0	0	(
560369 BILL D & MARSHA C CARROLL END	3,184	3,184	0	0	0	0	
560373 THOMAS DEWEY FIELD JR ENDOWED	3,563	3,563	0	0	0	0	
560381 CHARLES H & HARRY M GOODMAN ME	3,485	3,485	0	0	0	0	
560382 DONNA VRUWINK & DOROTHY WILL M	1,473	1,473	0	0	0	0	
560383 JANET & MICHAEL GREENE END PRO	16,439	16,439	0	0	0	0	
560390 CONSTRUCTION RES CTR UTA STUDE	662	662	0	0	0	0	
560392 ROGER D GOOLSBY GRAD FELL END	3,415	3,415	0	0	0	0	
560396 Texas Ventures CS&Eng End Sch	3,310	3,310	0	0	0	0	
560397 DR F ALEXANDER END FELL BIOMED	6,057	6,057	0	0	0	0	
560399 MEISTER FAMILY ENDOWED SCHOLAR	3,104	3,104	0	0	0	0	
560405 CHARLIE & MOLLIE DANIELS FAM E	13,748	13,748	0	0	0	0	
560410 LM MISSILES & FIRE CON GRAD FE	8,895	8,895	0	0	0	0	
560420 KELCY WARREN GRADUATE FELL FOR	18,148	18,148	0	0	0	0	
560422 LAWRENCE W STEPHENS ENDOWMENT	14,033	14,033	0	0	0	0	
560427 FT W BRANCH ASCE CE SCHOLARSHI	3,222	3,222	0	0	0	0	
560432 HUITT-ZOLLARS ENDOWED SCHOLARS	4,650	4,650	0	0	0	0	
560437 K&C WEISS INDUSTRIAL ENG SCH	1,978	1,978	0	0	0	0	
560444 ALFRED & JANET POTVIN DIST PRO	69,624	69,624	0	0	0	0	
560445 JOHN L MANCINI SCHOLARSHIP FUN	6,220	6,220	0	0	0	0	
560446 DALLAS BRANCH ASCE CE SCH ENDO	3,110	3,110	0	0	0	0	
560458 DAVID E BLOXOM SR ENGINEERING	8,500	8,500	0	0	0	0	
560462 RIM ENDOWED SCHOLARSHIP IN EE	8,814	8,814	0	0	0	0	
560468 MARY ALINE BAKER HADEN END SCH	2,810	2,810	0	0	0	0	
560475 ARMANIOS FAMILY ENDOWMENT	2,999	2,999	0	0	0	0	
560476 DICK MOELLER ENG MBA AWARD	2,950	2,950	0	0	0	0	
560477 ENGINEERING EXCELLENCE ENDOWME	69,892	69,892	0	0	0	0	
560481 BELL HELICOPTER END SCH FOR EN	3,961	3,961	0	0	0	0	(
560485 UTA CTR STRUCTURAL ENG RES END	13,612	13,612	0	0	0	0	

		Budgeted	Transfers In (Out)		Excess	Beginning	Ending
	Estimated						
epartment	Income	Expenses	Debt Service	Other	Income	Balance	Balance
560490 RON L CATES ENDOWED SCHOLARSHI	12,430	12,430	0	0	0	0	
560492 ZODIAC AEROSPAACE ENDOWMENT IN	2,852	2,852	0	0	0	0	
560500 IGOR FRAILBERG ENDOWED SCH ENG	31,590	31,590	0	0	0	. 0	
560502 NIKOLAI STELMAKH OUTSTANDING S	3,137	3,137	0	0	0	0	
560503 COLLEGE OF ENG BD OF ADVISORS	16,436	16,436	0	0	0	0	
560547 CENG-STRUCTURAL ENG ASSOC TX D	2,890	2,890	0	0	0	0	
560548 MAE -LAWRENCE STEPHENS AWARDS	3,307	3,307	0	0	0	0	
560549 MAE -MAE CHAIR'S DISCRETIONARY	3,020	3,020	0	0	0	0	
560550 MAE -ARNOLD E PETSCHE CTR AUTO	107,870	107,870	0	0	0	0	
560563 HARDIK SHAH ENDOWED SCHOLARSH	3,056	3,056	0	0	0	0	
560565 NOOYI ENDOWED DIST CHAIR	152,201	152,201	0	0	0	0	
560583 DR. SHAMIM SUGHRA MALIK ENDOW	8,570	8,570	0	0	0	0	
560588 CHANCE VOUGHT ENGINEERING AND	14,420	14,420	0	0	0	0	
560590 CHARLES & PATRICIA JENKINS END	2,939	2,939	0	0	0	0	
560592 TTI_MOUSER ENDOWED SCHOLARSHIP	2,792	2,792	0	0	0	0	
560601 ARGENTO ENGINEERING SCHOLARSHI	2,792	2,792	0	0	0	0	
560602 M&B CARROLL ENDOWED FACULTY FE	8,606	8,606	0	0	0	0	
560603 PROF A HAJI-SHEIKH ENDWMENT FO	2,877	2,877	0	0	0	0	
560604 JOHN PRIEST FAMILY ENDOWED SCH	4,372	4,372	0	0	0	0	
560605 DR. KR RAO ELEC. ENG. ENDWD. S	3,578	3,578	0	0	0	0	
560610 ROBERT GOOCH ENDOWED Prfssrshp	21,385	21,385	0	0	0	0	
560615 AMERICAN CONCRETE PIPE ASSOCIA	14,822	14,822	0	0	0	0	
560623 LAWRENCE FAMILY ENDOWMENT	2,845	2,845	0	0	0	0	
560624 DR. F ALEXANDER DOCTORAL FELLO	8,861	8,861	0	0	0	0	
560627 THE GRUBBS FAMILY ENDOW SCHOLA	1,595	1,595	0	0	0	0	
560634 Pickett Professorship Endowmen	19,731	19,731	0	0	0	0	
560641 LISA & JEFF SMITH ENDOWED SCHO	1,278	1,278	0	0	0	. 0	
560647 EMMA & DR VITTORIO ARGENTO END	1,300	1,300	0	0	0	0	
560658 CLARKE BENHAM EXCELL SCHOLAR	1,509	1,509	0	0	0	0	
560661 POTVIN ENDOWED CHAIR	65,968	65,968	0	0	0	0	
560663 CAROLYN AND DAN CAREY SCHOLARS	5,603	5,603	0	0	0	0	
560670 DR JAMES HELLUMS END SCH ELECT	12,242	12,242	0	0	0	0	
560671 STAN & JAN AGEE PIER ENDW SCHL	1,516	1,516	0	0	0	0	
560680 MARIE & BILL SAMPSON ENDOW SCH	2,760	2,760	0	0	0	0	
560681 Potvin BE Faculty Endow Fund	33,486	33,486	0	0	0	0	
560682 Samuel Quinn Endowed Scholar	4,247	4,247	0	0	0	0	
560706 Jennifer Hoa Nguyen Mem Sch Bi	1,262	1,262	0	0	0	0	
560713 Stephen C Robb Scholarship	3,036	3,036	0	0	0	0	
560714 DrBobWoodsDistinguishedChairAE	99,078	99,078	0	0	0	0	
560715 Prof Wen Chan Endowed Scholar	7,128	7,128	0	0	0	0	
560729 WVMNR Endowed Scholar Bioeng	1,251	1,251	0	0	0	0	(
560736 David Findley Endowed Sch ME	2,702	2,702	· ·	-		0	(
560737 Yu & Yang Endowed Grad Fellow	1,257	1,257	0	0	0	0	(
	1,237	1,25/	0	0	0	0	C

			Transfers In	n (Out)			
partment	Estimated Income	Budgeted Expenses	Debt Service	Other	Excess Income	Beginning Balance	Ending Balance
560739 Weiss Family End Sch In IE	3,409	3,409	0	0	0	0	Datatice
560742 COE-VanSiclen-DavisFam End Sch	1,553	1,553	0	0	0	0	
560744 Hong Kong Alum End G F Bioeng	1,237	1,237	0	0	0	0	
560745 Dr Mo-Shing Chen Sch Power Sys	2,632	2,632	0	0	0	0	
560751 Kalpana Chawla Endowed Schol	2,097	2,097	0	0	0	0	
560760 Robert & Debra Gnuse Endow Sch	1,167	1,167	0	0	0	0	
560761 JanetGoberSpiritAward End MAE	1,554	1,554	0	0	0	0	
560765 JE Miller Machine Design Endow	1,212	1,212	0	0	0	0	
560771 COE-Fitzer Endow Mem Scholarsh	1,168	1,168	0	0	0	0	
560772 Mark & Brenda Perkins Sch End	1,309	1,309	0	0	0	0	
560773 Ahsan Family Endowed Scholarsh	2,913	2,913	0	0	0	0	
560779 Meyyur Sojar End Fellowship	1,109	1,109	0	0	0	0	
560783 Nai Yuen Chen Fund Endow	114,485	114,485	0	0	0	0	
560786 M & R Priest Family End Schlsh	1,691	1,691	0	0	0	0	
560799 EE-Mrig Endowed Grad Fellow	3,736	3,736	0	0	0	0	
560805 CE-Morgan Endowed Scholarship	962	962	0	0	0	0	
560810 Pettinger Fellowship	3,848	3,848	0	0	0	0	
500810 Pettinger Fellowship	3,848	3,848	U	U	U	U	
ENGINEERING SUBTOTAL	1,616,090	1,616,090	0	0	0	0	
ERAL ARTS							
550172 BETTY JO GENTRY SCHOLARSHIP	500	500	0	0	0	0	
550174 DFWIMA COLLEGE SCHOLARSHIP FUN	2,000	2,000	0	0	0	0	
550236 DEAN'S EXCELLENCE FUND	7,000	7,000	0	0	0	0	
550242 THE GALLERY AT UTA	6,000	6,000	0	0	0	0	
550243 ART & ART HISTORY DEPT GIFT AC	26,710	26,710	0	0	0	0	
550244 MUSIC	24,000	24,000	0	0	0	0	
550245 BAND DIRECTOR'S FUND	18,000	18,000	0	0	0	0	
550247 MUSIC VOCAL ARTS DIVISION	18,000	18,000	0	0	0	0	
550249 MUSIC JAZZ DIVISION	50,600	50,600	0	0	0	0	
550250 SUMMER STRINGS CAMP	92,275	92,275	0	0	0	0	
550252 KEYBOARD DIVISION	4,000	4,000	0	0	0	0	
550254 VIOLA DIVISION	1,000	1,000	0	0	0	0	
550264 POLITICAL SCI CHAIR'S DISC FUN	1,000	1,000	0	0	0	0	
550266 HISTORY LOCAL ACCOUNT	414	414	0	0	0	0	
550279 COMMUNICATION GIFT ACCOUNT	420	420	0	0	0	0	
550280 BROADCAST COMM.EQUIP.DEPOSIT/R	500	500	0	0	0	0	
550774 COMM-UTA NEWS EN ESPANOL	5,000	5,000	0	0	0	0	
550775 COMM-ADVERTISING SEQUENCE GIFT	1,008	1,008	0	0	0	0	
550862 SERVICE LEARNING SCHOL INTERN	564	564	0	0	0	0	
550967 COLA NAMED ANNUAL SCHOLARSHIP	1,008	1,008	0	0	0	0	
551002 PRE-LAW CENTER GIFT	10,000	10,000	0	0	0	0	
551012 SUMMER JAZZ CAMP	13,000	13,000	0	0	0	0	

			Transfers I	n (Out)			
Paradaman and a second a second and a second a second and	Estimated	Budgeted			Excess	Beginning	Ending
Department COLA Novi Cola	Income	Expenses	Debt Service	Other	Income	Balance	Balance
551221 COLA-Native American Scholarsh	1,500	1,500	0	0	0	0	0
560002 RUDOLPH HERMANNS ENDOW-ENG ART	6,869	6,869	0	0	0	0	0
560005 DR CHARLES S PROCTOR ENDOWMENT	17,654	17,654	0	0	0	0	0
560012 WALTER PRESCOTT WEBB LECTURE F	28,964	28,964	0	0	0	0	0
560013 EC BARKSDALE MEMORIAL LECTURE	8,536	8,536	0	0	0	0	0
560015 JENKINS&VIRGINIA GARRETT CHAIR	70,921	70,921	0	0	0	0	0
560033 HELEN/GENE SCHRICKEL ENRICHMNT	2,713	2,713	0	0	0	0	0
560049 SHAKESPEARE CLUB OF ARLINGTON	4,431	4,431	0	0	0	0	0
560051 JACK THOMAS & JANICE N HOLMES	7,958	7,958	0	0	0	0	0
560059 TONY LITSEY SPANISH MEMORIAL_S	7,596	7,596	0	0	0	0	0
560063 CHARLES ARRENDELL SCHOLARSHIP	2,000	2,000	0	0	0	0	0
560068 DOUGLAS BRITT CARVEY CLASSICS	3,079	3,079	0	0	0	0	0
560102 MARY FRANCES REEL SCHOLARSHIP	9,218	9,218	0	0	0	0	0
560105 LIBERAL ARTS SCHOLARSHIP ENDOW	9,198	9,198	0	0	0	0	0
560106 TOM VANDERGRIFF ENDOWED SCHOLA	2,582	2,582	0	0	0	0	0
560107 CENTENNIAL MUSIC SCHOLARSHIP	3,750	3,750	0	0	0	0	0
560112 GARY D. HARL MEMORIAL SCHOLARS	1,157	1,157	0	0	0	0	0
560137 CREIGHTON ENDOWMENT	884	884	0	0	0	0	0
560141 BAND ALUMNI ENDOWMENT FUND	7,410	7,410	0	0	0	0	0
560144 BIG BAND MUSIC PRESERVATION EN	6,957	6,957	0	0	0	0	0
560147 VIC ISSA MEMORIAL SCHOLARSHIP	1,438	1,438	0	0	0	0	0
560153 NAKAMURA MEMORIAL PRIZE IN LIN	1,331	1,331	0	0	0	0	0
560155 HALL - KOHFELDT SCHOLARSHIP	1,559	1,559	0	0	0	0	0
560159 LLOYD CARR TALIAFERRO MEM SCH	1,000	1,000	0	0	0	0	0
560170 RICHARD R. & NANCY COOPER ENDO	774	774	0	0	0	0	0
560172 BROWN & LUPTON FOUNDATION ENDO	2,765	2,765	0	0	0	0	0
560179 SUZANNE J. KATSIKAS SCHOLARSHI	952	952	0	0	0	0	0
560194 DONALD & DOROTHY BUNNELL END.S	4,577	4,577	0	0	0	0	0
560196 CORP.JOEY CUSHMAN ENDOWED SCHO	1,124	1,124	0	0	0	0	0
560214 PHILLIP LYNN HALL ENDOWED SCH	701	701	0	0	0	0	0
560220 DANIEL C BURKHOLDER END SCH MU	15,264	15,264	0	0	0	0	0
560221 MURRAY C & NONA POSTON JOURNAL	4,152	4,152	0	0	0	0	0
560223 BILL SNODGRASS ENDOWED SCHOLAR	4,306	4,306	0	0	0	0	0
560224 BART LEWIS MEMORIAL SCHOLARSHI	7,555	7,555	0	0	0	0	0
560226 COL E H KELTNER ENDOWED SCHOL	1,353	1,353	0	0	0	0	0
560229 DR JAMES STEVENS MEM ENDOW SCH	685	685	0	0	0	0	0
560236 CADET CORPS ENDOWED SCHOLARSHI	7,781	7,781	0	0	0	0	0
560237 NEVA MCMURRY RIEDEL JOURNALISM	1,253	1,253	0	0	0	0	0
560238 DONNA DAROVICH ENDOW SCH JOURN	603	603	0	0	0	0	0
560239 WOLFSKILL ENDOWMENT SCHOLARSHI	1,352	1,352	0	0	0	0	0
560265 TERMINI ENDOWED LECTURES	4,713	4,713	0	0	0	0	0
560268 DANIEL C BURKHOLDER END MUSIC	22,549	22,549		and the same of	_	U	•
560271 BETTY J CARPENTER MEM ENDOWMEN			0	0	0	0	0
SOUZA Z SEATT A CART ENTER INICINI ENDOWNINEN	5,904	5,904	0	0	0	0	0

Transfers In (Out)

	Estimated Income		Transfers In (Out)				
epartment		Budgeted Expenses	Debt Service	Other	Excess Income	Beginning Balance	Ending Balance
560281 SAM LEA SCHOLARSHIP FUND	7,542	7,542	0	0	0	0	- (
560283 BLAINE T & JEAN WILLIAMS END S	2,322	2,322	0	0	0	0	(
560286 JHANG S MOON ENDOWED SCHOLARSH	860	860	0	0	0	0	(
560298 ROYCE H D'ARCY MUSIC EDUC END	2,317	2,317	0	0	0	0	(
560301 LINGUISTICS & TESOL ALUMNI END	695	695	0	0	0	0	
560306 JEFFREY A LEUSCHEL ENDOWED SCH	1,818	1,818	0	0	0	0	(
560308 O'NEILL GRADUATE TEACHING ASSI	1,065	1,065	0	0	0	0	(
560309 FESTIVAL OF IDEAS GLOBAL RES I	26,871	26,871	0	0	0	0	(
560351 LUNA RUTH TINKER KEYBOARD SCH	1,110	1,110	0	0	0	0	(
560359 GEORGE PROCTOR ENDOWED SCHOLAR	2,200	2,200	0	0	0	0	
560376 BILL & TILLEY WASSON ENDOWMENT	3,325	3,325	0	0	0	0	
560379 JOANNE HARRIS ENDOWMENT	14,288	14,288	0	0	0	0	
560388 BOBBITT FAMILY ENDOWED SCHOLAR	1,666	1,666	0	0	0	0	
560391 GENE PATRICK ENDOWED MUSIC SCH	2,971	2,971	0	0	0	0	
560402 EMORY ESTES ENDOWMENT	5,755	5,755	0	0	0	0	
560403 LAURA CUMBIE MEMORIAL SCHOLARS	2,379	2,379	0	0	0	0	
560414 PHILIP COHEN & ELAINA MCMILLAN	630	630	0	0	0	0	
560434 SHIRLEE J & TAYLOR GANDY SCH E	3,559	3,559	0	0	0	0	
560436 MORGAN WOODWARD ENDOWED PROFES	28,945	28,945	0	0	0	0	
560443 CHARLES T MCDOWELL CTR CRITICA	165,349	165,349	0	0	0	0	
560447 EVELYN ANITA SAWYER RAY END SC	1,511	1,511	0	0	0	0	
560449 ADONIS ROSE ENDOWED SCHOLARSHI	2,193	2,193	0	0	0	0	
560452 VIRGINIA & JENKINS GARRETT END	2,193		0	0	0	0	
560466 JOSEPH & BARBARA PENSHORN END		2,974	0	0	0	0	
	1,698	1,698		0	0	0	
560480 BRADSHAW ENDOWED PHILOSOPHY SC	18,218	18,218	0	0	0	0	
560482 UT ARLINGTON PRE-LAW CENTER EN	52,011	52,011	0			0	
560483 PROF R SLAUGHTER & N COX MEM E	3,331	3,331		0	0	0	
560497 THE JEROLD A EDMONDSON RES END	3,232	3,232	0	0	0	0	
560499 COTHBURN O'NEAL END SCH FUND	1,548	1,548	0	0	0	0	
560510 LLOYD CLARK JOURNALISM SCH	1,214	1,214	0	0	0	0	
560529 LIBA-NEWY SCRUGGS END STUDENT	722	722	0	0	0	0	
560530 POLS-IRVING O DAWSON SCHOLARSH	1,849	1,849	0	0	0	0	
560532 WSTD-JUNIOR WOMAN'S CLUB OF FT	2,890	2,890	0	0	0	0	
560573 PITMAN ROBERTS ENDOWED SCHOL	2,685	2,685	0	0	0	0	
560578 ARCHIBALD FOUNDTN ENDWMT FOR T	3,826	3,826	0	0	0	0	
560580 WRIGHT COLLEGE ENDOW FOR FACUL	24,106	24,106	0	0	0	0	
560581 WRIGHT COLLEGE ACCOLADE ENDOWM	5,348	5,348	0	0	0	0	
560582 MCCALLUM ENDOWED SCHOLARSHIP	2,827	2,827	0	0	0	0	
560584 BOBBY & MELBA BOGARD ENDOW SCH	615	615	0	0	0	0	
560591 DEPT MODERN LANG ENDOW SCHOL	1,518	1,518	0	0	0	0	
560597 CADET CORPS ALUMNI LIFE MEMBER	4,805	4,805	0	0	0	0	
560600 LT COL R ANDRAE MEMORIAL ENDOW	3,038	3,038	0	0	0	0	
560608 ARLINGTON GOODTIMES CHORUS END	529	529	0	0	0	0	

Department Estimated Income Budgeted Expenses Debt Service Other Excess Income Beginning Balance Ending Balance 560614 LUCRETIA C COCHRAN DAR END SCH 2,577 2,577 0 0 0 0 0 560625 BARKSDALE AND BAKERS ENDOWMENT 2,876 2,876 0 0 0 0 0 560632 TEAGUE CHAIR ENDOWMENT 2,813 2,813 0 0 0 0 0 0 560635 GLENDA HOBBS-REYNOLDS ENDOW 943 943 0 <td< th=""><th></th></td<>	
560614 LUCRETIA C COCHRAN DAR END SCH 2,577 2,577 0 0 0 0 560625 BARKSDALE AND BAKERS ENDOWMENT 2,876 2,876 0 0 0 0 560632 TEAGUE CHAIR ENDOWMENT 2,813 2,813 0 0 0 0 0 560635 GLENDA HOBBS-REYNOLDS ENDOW 943 943 0	
560625 BARKSDALE AND BAKERS ENDOWMENT 2,876 2,876 0 0 0 0 560632 TEAGUE CHAIR ENDOWMENT 2,813 2,813 0 0 0 0 560635 GLENDA HOBBS-REYNOLDS ENDOW 943 943 0 0 0 0 560646 PATRICIA SINCLAIR TYLER AWARD 827 827 0 0 0 0 560649 TERMINI GRADUATE FELLOWSHIP 2,891 2,891 0 0 0 0 560652 DAVID GRONER ENDOW SCHOLARSHIF 20,706 20,706 0 0 0 0 560673 ROY MULLINS ENDOW SCHOLARSHIP 3,551 3,551 0 0 0 0 560691 Fenton W Robnett Endowed Prof 13,066 13,066 0 0 0 0 560701 Leuschel Endowment Film 2,569 2,569 0 0 0 0 560704 Michael G Purgason Endowment 1,541 1,541 0 0 0 0 560712 Liddell Family Endowed Schol 2,178 2,178 0 0 0 0	
560632 TEAGUE CHAIR ENDOWMENT 2,813 2,813 0 0 0 0 560635 GLENDA HOBBS-REYNOLDS ENDOW 943 943 0 0 0 0 560646 PATRICIA SINCLAIR TYLER AWARD 827 827 0 0 0 0 560649 TERMINI GRADUATE FELLOWSHIP 2,891 2,891 0 0 0 0 560652 DAVID GRONER ENDOW SCHOLARSHIF 20,706 20,706 0 0 0 0 560673 ROY MULLINS ENDOW SCHOLARSHIP 3,551 3,551 0 0 0 0 560691 Fenton W Robnett Endowed Prof 13,066 13,066 0 0 0 0 560701 Leuschel Endowment Film 2,569 2,569 0 0 0 0 560704 Michael G Purgason Endowment 1,541 1,541 0 0 0 0 560712 Liddell Family Endowed Schol 2,178 2,178 0 0 0 0	0
560635 GLENDA HOBBS-REYNOLDS ENDOW 943 943 0 0 0 0 560646 PATRICIA SINCLAIR TYLER AWARD 827 827 0 0 0 0 560649 TERMINI GRADUATE FELLOWSHIP 2,891 2,891 0 0 0 0 560652 DAVID GRONER ENDOW SCHOLARSHIF 20,706 20,706 0 0 0 0 560673 ROY MULLINS ENDOW SCHOLARSHIP 3,551 3,551 0 0 0 0 560691 Fenton W Robnett Endowed Prof 13,066 13,066 0 0 0 0 560701 Leuschel Endowment Film 2,569 2,569 0 0 0 0 560704 Michael G Purgason Endowment 1,541 1,541 0 0 0 0 560712 Liddell Family Endowed Schol 2,178 2,178 0 0 0 0	0
560646 PATRICIA SINCLAIR TYLER AWARD 827 827 0 0 0 0 560649 TERMINI GRADUATE FELLOWSHIP 2,891 2,891 0 0 0 0 560652 DAVID GRONER ENDOW SCHOLARSHIF 20,706 20,706 0 0 0 0 560673 ROY MULLINS ENDOW SCHOLARSHIP 3,551 3,551 0 0 0 0 560691 Fenton W Robnett Endowed Prof 13,066 13,066 0 0 0 0 560701 Leuschel Endowment Film 2,569 2,569 0 0 0 0 560704 Michael G Purgason Endowment 1,541 1,541 0 0 0 0 560712 Liddell Family Endowed Schol 2,178 2,178 0 0 0 0	0
560649 TERMINI GRADUATE FELLOWSHIP 2,891 2,891 0 0 0 0 0 560652 DAVID GRONER ENDOW SCHOLARSHIF 20,706 20,706 0 0 0 0 0 560673 ROY MULLINS ENDOW SCHOLARSHIP 3,551 3,551 0 0 0 0 0 560691 Fenton W Robnett Endowed Prof 13,066 13,066 0 0 0 0 0 560701 Leuschel Endowment Film 2,569 2,569 0 0 0 0 0 560704 Michael G Purgason Endowment 1,541 1,541 0 0 0 0 560712 Liddell Family Endowed Schol 2,178 2,178 0 0 0 0	0
560652 DAVID GRONER ENDOW SCHOLARSHIF 20,706 20,706 0 0 0 0 560673 ROY MULLINS ENDOW SCHOLARSHIP 3,551 3,551 0 0 0 0 560691 Fenton W Robnett Endowed Prof 13,066 13,066 0 0 0 0 560701 Leuschel Endowment Film 2,569 2,569 0 0 0 0 560704 Michael G Purgason Endowment 1,541 1,541 0 0 0 0 560712 Liddell Family Endowed Schol 2,178 2,178 0 0 0 0	0
560673 ROY MULLINS ENDOW SCHOLARSHIP 3,551 3,551 0 0 0 0 0 560691 Fenton W Robnett Endowed Prof 13,066 13,066 0 0 0 0 0 560701 Leuschel Endowment Film 2,569 2,569 0 0 0 0 0 560704 Michael G Purgason Endowment 1,541 1,541 0 0 0 0 560712 Liddell Family Endowed Schol 2,178 2,178 0 0 0 0	0
560691 Fenton W Robnett Endowed Prof 13,066 13,066 0 0 0 0 0 560701 Leuschel Endowment Film 2,569 2,569 0 0 0 0 0 560704 Michael G Purgason Endowment 1,541 1,541 0 0 0 0 0 560712 Liddell Family Endowed Schol 2,178 2,178 0 0 0 0 0	0
560701 Leuschel Endowment Film 2,569 2,569 0 0 0 0 0 560704 Michael G Purgason Endowment 1,541 1,541 0 0 0 0 0 560712 Liddell Family Endowed Schol 2,178 2,178 0 0 0 0 0	0
560704 Michael G Purgason Endowment 1,541 1,541 0 0 0 0 0 560712 Liddell Family Endowed Schol 2,178 2,178 0 0 0 0 0	0
560712 Liddell Family Endowed Schol 2,178 2,178 0 0 0	0
	0
	0
560723 Roemer Next Step Scholarship 1,471 1,471 0 0 0 0 0	0
560728 Latham Family Endowed Scholar 1,214 1,214 0 0 0 0	0
560731 James A & Nancy V Wood Eng End 1,250 1,250 0 0 0 0	0
560732 Robert Hower Endowed Scholar 1,750 1,750 0 0 0 0	0
560735 Prof Beatrice Wright Endowment 1,250 1,250 0 0 0 0	0
560749 Schira Family Glass Endowment 13,235 13,235 0 0 0 0 0	0
560767 Jim Milan Endowed Jazz Fund 2,884 2,884 0 0 0 0	0
560781 Sue Mosby Music Scholar End 1,133 1,133 0 0 0 0	0
560782 Abbe Doss Patton Schl Endow 4,006 4,006 0 0 0	0
560790 D Woodward Endowed Scholarship 1,373 1,373 0 0 0 0	0
2,373	U
LIBERAL ARTS SUBTOTAL 1,084,526 1,084,526 0 0 0	0
NURSING	
550578 TX GRAD NURSES SCHOLARSHIP &LO 647 647 0 0 0 0	0
560006 GEORGE W & HAZEL M JAY PROFESS 22,868 22,868 0 0 0 0	0
560021 DEPT OF VET. AFFAIRS ENDOW.FEL 5,194 5,194 0 0 0 0	0
560022 KAISER PERMANENTE LECT IN HLTH 5,110 5,110 0 0 0 0	0
560023 MYRNA R PICKARD FUND 13,777 13,777 0 0 0 0	0
560024 SAMUEL T HUGHES JR PROF IN NUR 13,828 13,828 0 0 0 0	0
560025 DALLAS PAN AMERICAN ROUND TABL 1,503 1,503 0 0 0 0	0
560064 ANN ALSBURY & M J ALSBURY MEMO 3,939 3,939 0 0 0	0
560089 ELLEN SUE BARNES ENDOWED SCHOL 1,741 1,741 0 0 0 0	-
560090 VIRGINIA NORMAN THURMAN ENDOWE 3,346 3,346 0 0 0 0	0
ECONOL FUZABETH CALLAHAN DEPONUNTATA	0
FCOODS TRACK WAS NED DUNGER FAIROUNED SCH	0
ESCORD FRANCES & RAPNIES AFRA	0
ECONA FILA VATE 8 MALLACE PAISTON AU	0
EGO129 MARCV IGAN MACCVENIZIE SCHOLARCHI	0
560128 MARY JEAN MACKENZIE SCHOLARSHI 2,177 2,177 0 0 0 0 0 0 560134 MARY ELLEN WYERS SCHOLARSHIP 4 667 4 667 0 0 0 0 0 0 0 0 0 0 0 0 0 0 0 0 0 0	0
FEGURE PALLEDOM DANCE PROCEDIATION ON	0
560145 BALLROOM DANCE PRESERVATION EN 8,903 8,903 0 0 0 0	0


			Transfers In	(Out)			
partment	Estimated Income	Budgeted Expenses	Debt Service	Other	Excess Income	Beginning Balance	Ending Balance
560148 EUGENE W ANDERSON MEMORIAL END	855	855	0	0	0	0	
560149 NURSING ALUMNI ENDOWED SCHOLAR	1,343	1,343	0	0	0	0	
560151 NURSING ADVANCED PRACTICE ENDO	672	672	0	0	0	0	
560169 ARLINGTON MEMORIAL HOSP.SCHOLA	767	767	0	0	0	0	
560174 HONOR SOC NURSING, SIGMA THETA	3,673	3,673	0	0	0	0	
560175 UNITED SERV ASSOC-HEALTH CARE	2,832	2,832	0	0	0	0	
560177 IRVING HEALTHCARE FOUND/BAYLOR	696	696	0	0	0	0	
560183 UTA NURSING FACULTY & STAFF SC	875	875	0	0	0	0	
560184 DREAM MAKERS COMMUNITY END. SC	1,249	1,249	0	0	0	0	
560197 KYBA-SMITH NURSING ENDOWED SCH	2,453	2,453	0	0	0	0	
560217 FERNE C NEWMAN KYBA ENDOW FELL	4,291	4,291	0	0	0	0	
560231 NOVELLE DICKEY ENDOWED SCHOL	1,729	1,729	0	0	0	0	
560254 SHARON JUDKINS NURSING ADM END	757	757	0	0	0	0	
560256 JOYCE THOMPSON HALL ENDOWED SC	588	588	0	0	0	0	
560258 CTR HISPANIC STUDIES NURSG HLT	2,061	2,061	0	0	0	0	
560275 JEANNEANE CLINE-KEENE ENDOW SC	8,179	8,179	0	0	0	0	
560287 VIRGINIA HEAD D'ARCY NURSING S	2,344	2,344	0	0	0	0	
560292 TEXAS HEALTH RESOURCES	4,526	4,526	0	0	0	0	
560293 DR. MARY LOU BOND FELLOWSHIP	2,773	2,773	0	0	0	0	
560294 LESLIE & ARI BOLDIZAR END SCHO	484	484	0	0	0	0	
560295 JEANE GIBBS ENDOWED NURSING SC	812	812	0	0	0	0	
560303 BAYLOR HEALTH CARE RESEARCH PR	4,873	4,873	0	0	0	0	
560311 KATE SHROPSHIRE GRADUATE NURSI	10,972	10,972	0	0	0	0	
560312 CONHI-VanSiclen-DavisFam End S	1,549	1,549	0	0	0	0	
560318 PATRICIA ANNE KERN MEMORIAL SC	741	741	0	0	0	0	
560329 ELIZABETH & JEFFREY POSTER END	1,024	1,024	0	0	0	0	
560330 MEDICAL CITY & MED CITY CHILDR	3,086	3,086	0	0	0	0	
560332 THAD SMOTHERMAN & ALICIA WILKE	2,315	2,315	0	0	0	0	
560370 MARY FRANCES BAKER BUCKLER CRN	5,916	5,916	0	0	0	0	
560371 ROBERT ALLEN BOBBY LANE MEM SC	1,680	1,680	0	0	0	0	
560375 RON & SHERRY HOWELL ENDOWMENT	3,028	3,028	0	0	0	0	
560384 CAROLYN L CASON FACULTY RES FE	8,118	8,118	0	0	0	0	
560401 HONOR SOCIETY OF NURSING SIGMA	3,494	3,494	0	0	0	0	
560425 ELLEN PALMER MERIT SCH FOR NUR	3,055	3,055	0	0	0	0	
560430 JOSIE LU O'QUINN NURSING SCH E	753	753	0	0	0	0	
560441 COOK CHILDREN'S PAULA J WEBB N	2,841	2,841	0	0	0	0	
560451 BAYLOR HLTH CARE SYS END NURSI	2,845	2,845	0	0	0	0	
560455 NANCY & JAMES SCHAEFER NURSING	8,265	8,265	0	0	0	0	
560456 DAVID E BLOXOM SR NURSING SCH	8,282	8,282	0	0	0	0	
560467 SKJ GORDIAN ENDOWMENT	2,719	2,719	0	0	0	0	
560498 HONOR SOCIETY OF NURSING STTI	3,283	3,283	0	0	0	0	
560504 RN-BSN STUDENTS & DR JACKIE MI	3,471	3,471	0	0	0	0	
560517 PHILLIP & CAROLYN EVANSON RES	2,857	2,857	0	0	0	0	

			Transfers I	n (Out)			
4	Estimated	Budgeted	- 12 2 2		Excess	Beginning	Ending
Department	Income	Expenses	Debt Service	Other	Income	Balance	Balance
560531 KINE-NAGY FAMILY ENDOWMENT	2,789	2,789	0	0	0	0	0
560553 NURS-MORITZ CHAIR IN GERIATRIC	61,951	61,951	0	0	0	0	0
560554 NURS-APRIL ELIZABETH GILLESPIE	6,445	6,445	0	0	0	0	0
560555 NURS-FLORENCE DORA SNOWDEN ROS	3,061	3,061	0	0	0	0	0
560556 NURS-EMMA ALLISON MOREY NURSIN	5,295	5,295	0	0	0	0	0
560557 NURS-RUBY DEAN END SCHOLARSHIP	45,084	45,084	0	0	0	0	0
560568 MARIE COPE ENDOWED SCHOL	2,706	2,706	0	0	0	0	0
560574 ELIZABETH POSTER PROF ENDOW	13,926	13,926	0	0	0	0	0
560576 JOHN AND LOUISED SCHIRA FELLOW	10,786	10,786	0	0	0	0	0
560577 HONOR SOCIETY OF NURSING, SIGM	3,037	3,037	0	0	0	0	0
560586 COURAGE IN ADVERSITY B.FLORES	2,996	2,996	0	0	0	0	0
560599 ARLINGTON NURS STDNT ASSOC END	2,568	2,568	0	0	0	0	0
560622 PATRICK_JOYCE WYERS END SCHOL	2,716	2,716	0	0	0	0	0
560645 USA HEALTHCARE GRAD FELLOWSHIP	2,745	2,745	0	0	0	0	0
560662 STEVIE IRWIN ENDOWED SCHOLARSH	1,572	1,572	0	0	0	0	0
560666 JEAN ASHWILL LEADERSHIP AWARD	1,730	1,730	0	0	0	0	0
560683 Tonry/Orr Veterans Endowed Sch	1,324	1,324	0	0	0	0	0
560702 Garland HC Aux End Sch Nursing	1,220	1,220	0	0	0	0	0
560705 Jennifer GrayPhD Nursing Schol	835	835	0	0	0	0	0
560733 Bonnie Dowdy Nursing Schol End	4,731	4,731	0	0	0	0	0
560741 Quinn Family Nursing Schol End	1,559	1,559	0	0	0	0	0
560746 Endow Chair Gerontol Nurs Exc	71,985	71,985	0	0	0	0	0
560766 Kathryn Daniel Gero Grad Fel	2,447	2,447	0	0	0	0	0
560768 Adv. Healthcare N TX End Sch	46,933	46,933	0	0	0	0	0
560796 Braun Nursing Schlshp Endow	9,053	9,053	0	0	0	0	0
560797 CONHI-Edwrd&Drthy Perez End Sc	24,072	24,072	0	0	0	0	0
					-	U	U
NURSING SUBTOTAL	575,611	575,611	0	0	0	0	0
SCIENCE							
550096 LAWRENCE E BAKER MEMORIAL SCHO	16,836	16,836	0	0	0	0	0
550294 SCIENCE-SPECIAL	10,000	10,000	0	0	0	0	0
550307 CHEMISTRY - UNRESTRICTED	45,000	45,000	0	0	0	0	0
551243 COS Dean Leadership Circle	6,000	6,000	0	0	0	0	0
560035 JOSEPHINE PORTER ENDOWMENT	4,834	4,834	0	0	0	0	0
560036 ROBERT A WELCH CHAIR IN CHEMIS	159,458	159,458	0	0	0	0	0
560054 ALLAN SAXE HEALTH RELATED SCHO	2,029	2,029	0	0	0	0	0
560055 JACK MARQUIS SCHOLARSHIP-EARNI	1,730	1,730	0	0	0	0	•
560057 H A D DUNSWORTH SCHOLARSHIP FU	3,907	3,907	0	0	0	0	0
560069 SCHARF AWARDS	2,426	2,426	0		0	0	0
560070 WILEY F & BESSIE T MARTIN ENDO	4,059		-	0	0	0	0
560071 WILLIAM L & MARTHA HUGHES AWAR		4,059	0	0	0	0	0
560129 JOHN A. GARDNER FAMILY MATH SC	16,575	16,575	0	0	0	0	0
SOUTE SOUTH AT CAMPINET PAINTET WATER SC	11,806	11,806	0	0	0	0	0

			Transfers I	n (Out)			
	Estimated	Budgeted			Excess	Beginning	Ending
bepartment 560136 SCIENCE/DEAN'S EXCELLENCE SCHO	Income	Expenses	Debt Service	Other	Income	Balance	Balance
560162 N. CENTRAL REGION-TWUA SCHO.EN	10,792	10,792		0	0	0	0
	1,477	1,477	0		0	0	0
560173 JOHN T. MURCHISON ENDOWED SCHO	3,397	3,397	0	0	0	0	0
560178 KANNAN MEMORIAL SCHOLARSHIP EN	4,187	4,187	0	0	0	0	0
560209 STEPHEN BERNFELD SCHOLAR ENDOW	1,485	1,485	0	0	0	0	0
560215 WANDA SLAGLE SCHOLARSHIP ENDOW	916	916	0	0	0	0	0
560234 PLANETARIUM GIFT	7,356	7,356	0	0	0	0	0
560245 DONALD F REASER ENDOWMENT	5,202	5,202	0	0	0	0	0
560246 J.D. BOONE ENDOWMENT FUND	605	605	0	0	0	0	C
560248 FRANKLYN ALEXANDER SCHOL ENDOW	1,414	1,414	0	0	0	0	C
560264 TENG SCHOLARSHIP ENDOWMENT	583	583	0	0	0	0	0
560270 BERNICE LIVERS SONRICKER END S	531	531	0	0	0	0	C
560307 FORT WORTH WILDCATTERS ASSOC E	1,686	1,686	0	0	0	0	(
560320 NANCY P & JOHN G PENSON END PR	6,246	6,246	0	0	0	0	(
560324 LAURIE & PAUL PAULUS END SCHOL	4,093	4,093	0	0	0	0	(
560326 MICHAEL B & WANDA G RAY SCHOL	33,171	33,171	0	0	0	0	(
560328 WILLIAM F PYBURN FELLOWSHIP	1,206	1,206	0	0	0	0	(
560355 DANIEL W & LINDA ARMSTRONG END	2,823	2,823	0	0	0	0	(
560363 MARTIN, JULIA& DALE PRE-DENTAL	3,551	3,551	0	0	0	0	(
560368 DENNIS S MARYNICK SCH FUND END	724	724	0	0	0	0	(
560378 DR CHARLES K BAKER CHARACTER F	8,189	8,189	0	0	0	0	(
560380 JAMES L HORWITZ PHYSICS SCHOLA	3,519	3,519	0	0	0	0	(
560393 SHARON & DONALD L JERNIGAN CHE	2,874	2,874	0	0	0	0	(
560404 PLANETARIUM ENDOWMENT AT UT AR	12,492	12,492	0	0	0	0	
560408 SPINDLETOP UNDERGRADUATE SCHOL	3,886	3,886	0	0	0	0	
560409 B CECIL & JO THOMPSON UNDGRAD	3,108	3,108	0	0	0	0	(
560415 DEPT CHEM PRES SPANIOLO GRAD A	668	668	0	0	0	0	
560416 RALPH H RODICK SR MENTORING &	644	644	0	0	0	0	
560417 DR THOMAS R & EVELYN F HELLIER	1,082	1,082	0	0	0	0	
560419 DR DUNCAN & MRS SYLVAINE AUST	605	605	0	0	0	0	
560424 MATHEMATICS ACADEMIC EXELLENCE	10,793	10,793	0	0	0	0	
560428 HAMISH SMALL CHAIR OF ION ANAL	69,209	69,209	0	0	0	0	
560440 BOBBITT FAMILY ENDOWED SCHOLAR	1,624	1,624	0	0	0	0	
560448 CARMEN TRUJILLO NUNEZ PRE-MED	1,462	1,462	0	0	0	0	
560453 SUZANNE & ROBERT MONTAGUE PLAN	598	598	0	0	0	0	
560461 KEITH CRANDELL SPEAKER SERIES	4,330	4,330	0	0	0	0	
560471 THE BENNY M MCCARLEY SCH END M	2,576	2,576	0	0	0	0	
560486 ANN H BENHAM ENDOWED SCHOLARSH	7,720	7,720	0	0	0	0	
560487 ANN H BENHAM END FOR MATH & SC	10.356	10,356	0	0	0	0	
560489 SPINDLETOP GRADUATE FELLOWSHIP	3,641	3,641	0	0	0	0	
560520 RICHARD N CLAYTOR DISTINGUISH	31,903	31,903	0	0	0	0	
560533 SCIE-BRUCE & VICKI TANNER END	7,672	7,672	0	0	0	0	
560534 SCIE-BROCE & VICKI TANNER END					· ·		0
300334 SCIE-AT&T UTEACH SCHULAKSHIP	16,781	16,781	0	0	0	0	


			Transfers I	n (Out)			
Description	Estimated	Budgeted			Excess	Beginning	Ending
Department FEGE 1 OCKUFED MARTIN FOR LITTAGE	Income	Expenses	Debt Service	Other	Income	Balance	Balance
560535 SCIE-LOCKHEED MARTIN FOR UTEAC	2,797	2,797	0	0	0	0	0
560536 BIOL-ANNE & GARY DYE ENDOWMENT	15,674	15,674	0	0	0	0	0
560537 CHEM-CHEM BIOCHEM SOCIETY EXCE	3,053	3,053	0	0	0	0	0
560571 YOUNG JU CHOI H.E. PHYSICS RES	2,639	2,639	0	0	0	0	0
560575 TRUMAN BLACK ENDOWED SCHOLPH	7,658	7,658	0	0	0	0	0
560589 CHANCE VOUGHT SCIENCE ENDOWMEN	17,058	17,058	0	0	0	0	0
560594 JOHN FRY ENDOWED SCHOL IN PHYS	2,602	2,602	0	0	0	0	0
560606 L. CLEMONS TEACH FUTURE ENDOWM	4,047	4,047	0	0	0	0	0
560607 CHARLES & PATRICIA JENKINS END	2,845	2,845	0	0	0	0	0
560617 CHAD WATKINS MEMORIAL AWARD EN	2,325	2,325	0	0	0	0	0
560620 A. DALE THOMPSON PROFESSORSHIP	15,090	15,090	0	0	0	0	0
560657 M G PURGASON RESEARCH FUND	2,803	2,803	0	0	0	0	0
560669 SHIMADZU UNDERGRAD RESEARCH EX	3,786	3,786	0	0	0	0	0
560748 Michael & Wanda Ray COS Conf Awd End	2,263	2,263	0	0	0	0	0
560752 UTeach Endowment	2,504	2,504	0	0	0	0	0
560753 Dr Andy Baum Memorial Endow	4,831	4,831	0	0	0	0	0
560798 COS-Perez End Scholarship	24,074	24,074	0	0	0	0	0
560809 Scarlett Faculty Fellowship	3,724	3,724	0	0	0	. 0	0
SCIENCE SUBTOTAL	701,610	701,610	0	0	0	0	0
SOCIAL WORK							
560003 SOCIAL WORK ENDOWMENT	46,313	46,313	0	0	0	0	0
560004 ROY DULAK ENDOWED PROFESSORSHI	26,741	26,741	0	0	0	0	0
560029 SOUFLEE ENDOWMENT	2,221	2,221	0	0	0	0	0
560088 ROY & BETTY DULAK ENDOWED SCHO	6,783	6,783	0	0	0	0	0
560122 GLEN W. ROLLINS GRAD SCHOLARSH	1,597	1,597	0	0	0	0	0
560130 JUDITH BIRMINGHAM SCH. ENDOWME	2,838	2,838	0	0	0	0	0
560133 LILA B. HAGINS SCHOLARSHIP FUN	4,003	4,003	0	0	0	. 0	0
560146 PETER G. GAUPP ENDOWMENT	4,260	4,260	0	0	0	0	0
560185 COLEEN SHANNON ENDOWMENT	1,699	1,699	0	0	0	0	0
560219 JEANNETTE COBURN MSSW ENDOWMEN	2,112	2,112	0	0	0	0	
560277 CAROLYN & SANTOS HERNANDEZ SCH	1,932	1,932	0	0	0	•	0
560336 JOSEPH & LUCILLE HEGAR END SCH	759	759	0	0		0	0
560389 HONORED FACULTY ENDOWMENT	2,890	2,890	0		0	0	0
560463 JILLIAN M SMITH PROF FAMILY VI		0.00	-	0	0	0	0
	14,688	14,688	0	0	0	0	0
560505 CHERYL MILKES MOORE PROF MENTA	14,062	14,062	0	0	0	0	0
560700 Nazneen Mayadas Grad Fellow	7,237	7,237	0	0	0	0	0
560787 Muriel Yu Endowed Scholarship	2,104	2,104	0	0	0	0	0
SOCIAL WORK SUBTOTAL	142,239	142,239	0	0	0	0	0
GIFT FUNDS TOTAL	11,267,367	11,159,525		(107,842)	0		
				(,,-)			






The University of Texas at Arlington FY23 Budget Unexpended Plant Funds

			Transfers	In (Out)			
	Estimated	Budgeted			Excess	Beginning	Ending
Department	Income	Expenses	Debt Service	Other	Income	Balance	Balance
VP ADMIN CAMPUS OPERATIONS							
409601 Parking Lots and Facilities	0	300,000	0	300,000	0	0	0
409612 Reserve for Renewals and Replacements	0	150,000	0	150,000	0	0	0
500100 Purchase of Land and Buildings	0	100,000	0	100,000	0	0	0
500200 Minor Improvements	0	1,134,525	0	1,134,525	0	0	0
VP ADMIN CAMPUS OPERATIONS SUBTOTAL	0	1,684,525	0	1,684,525	0	0	0
VP BUSINESS AFFAIRS							
99990208 Institutional Projects	0	5,800,000		5,800,000	0	0	0
VP BUSINESS AFFAIRS SUBTOTAL	0	5,800,000	0	5,800,000	0	0	0
UNEXPENDED PLANT FUNDS TOTAL	0	7,484,525	0	7,484,525	0	0	0





Cost Center	Description	Page #
551038	1895 Society Scholarships	J.7
560620	A. Dale Thompson Professorship	J.21
560782	Abbe Doss Patton Sch Endow	J.17
310150	ABS - Billing and Collection Fees	G.4, G.26
313196	ABS-Collection Fees Revenue	G.5
312028	Acad Res Planning IDC Clearing	G.4
313392	Academic HR -M&O	G.6, G.27
200394	Academic HR-Salary	E.15
310014	Academic Initiatives - Provost Office	G.1, G.25
310617	Academic Partnership MSN Nursing	G.16, G.21
560759	Academic Partnerships Chair	J.1
313525	Academic Planning & Policy-DT	G.2, G.24
200375	Academic Planning and Analysis - E&G	E.15
315123	Academic Planning and Analysis-Des	G.5, G.26
200376	Academic Planning and Policy	E.15
470057	Academic Services	G.28, H.2
560806	ACC End Scholarship and Research	J.3
310244	Accom ASL/CART/Braille	G.8, G.29
200106	Accounting	E.5
310463	Accounting	G.11, G.30
550371	Accounting - Gift	J.7
560010	Accounting Alumni Professorship	J.7
310465	Accounting Enhanced Designated Tuition	G.11
200395	Accounting Services	E.25
310157	Accounting Services	G.4, G.26
560345	Acctg Alumni Assoc Endow Scholar	J.8
315147	ACCT-Growth Funds	G.30
560543		J.8
560542	ACCT-Paul M Howell Endowment Grad	J.8
560544		J.8
560545	ACCT-Weaver & Tidwell, LLP Grad	J.8
311785		G.7
470080	ADA Coordinator	H.2

Cost Center	Description	Page #
470083	Adapted Sports Program Fund	H.3
313365	Adm. Designated Positions	G.10, G.29
310125	Administration and Campus Operations	G.3, G.26
550199	Administration Gifts Account	J.2
313572	Administrative Allowances-FA	G.10
560449	Adonis Rose Endowed Scholarship	J.16
560768	Adv Healthcare N TX End Sch	J.19
310263	Advancement Services	G.7, G.27
310276	Advertising and Marketing Support	G.7, G.27
315136	Advising Case Management	G.2, G.25
310451	Advising Center	G.30
560077	Aerospace Engineering CFD Endow	J.11
560242	Aerospace Engineering Endow Scholarship	J.11
560773	Ahsan Family Endowed Scholarship	J.14
560856	AIA FT WORTH ENDOWED SCHOLARSH	J.6
560862	AIA FTW DEAN'S EXCEL ENDOWMENT	J.6
560479	Alan & Bonnie Petsche Award Hon	J.1
560267	Albert & Lee B Halff Endow Scholar	J.11
560079	Albert H Halff Associates Scholar	J.11
560053	Albert S Jr & Allee H Lewie Scholar	J.7
560839	ALCON INC END SCH FD GOOLSBY L	J.10
560123	Alex Goolsby Scholar Endowed	J.5
560272	Alfred & Janet Potvin Award Endow	J.11
560444	Alfred & Janet Potvin Dist Pro	J.12
560289	Alfred R & Janet H Potvin Endowed	J.12
310319	All State Choir Camp	G.14
560835	ALLAN J EKHOLM ENDOWED SCHOLAR	J.10
550061	Allan Saxe Handicapped Student	J.3
560054	Allan Saxe Health Related Scholar	J.19
310108	Allowance for Doubtful Accounts - Student	G.4, G.26
560060	Alpha Phi Omega Scholarship	J.4
560807	Altrusa Intl Endowment	J.2
560519	Alumni Assoc Lifetime Membership	J.2

Cost Center	Description	Page #
560511	Alumni Association Scholars	J.5
550233	Alumni Excellence Fund	J.2
560118	Alvin E. Betzel, Sr. Scholarship	J.11
560227	Amer Concrete Inst NE TX Chap	J.11
560615	American Concrete Pipe Assoc	J.13
360034	AMON G Carter Excellence Endow	G.2
200287	Analytics and Operations	E.27
320020	Animal Care Facility	F.1
200014	Animal Care Personnel Account	E.18
560064	Ann Alsbury & M J Alsbury Memorial	J.17
560487	Ann H Benham Endow for Math & Science	J.20
560486	Ann H Benham Endcwed Scholarship	J.20
360465	AP Inst Future Teachers Scholarship	G.3
311391	AP Revenue - Central	G.4
470103	Apartment and Residence Life	H.3
560521	Aprv-Wells Fargo Academic Ach	J.5
470092	Arbor Oaks - Timber Brook Apartments	G.21, H.1
313435	ARCH-Growth Funds	G.30
560578	Archibald Foundation Endowment	J.16
560858	ARCHITECT ALUMNI TOPPING OUT	J.6
200140	Architecture - Dean's Unallocated	E.9
200500	Architecture - E&G Salaries	E.10
200501	Architecture - GRA/GTA	E.10
200139	Architecture & Environmental	E.9
310593	Architecture Computer Lab	G.11, G.30
314138	Architecture Dept M&O	G.11, G.30
314139	Architecture Salary - DT	G.11, G.30
560601	Argento Engineering Scholarship	J.13
310132	Arlington Business Accelerator	G.3
560608	Arlington Goodtimes Chorus Endowment	J.16
470091	Arlington Hall	G.21, H.1
560169	Arlington Memorial Hosp. Scholar	J.18
560599	Arlington Nurs Student Assoc Endow	J.19

Cost Center	Description	Page #
560475	Armanios Family Endowment	J.12
310386	Armstrong AZYP	G.17
200040	ARR - Salaries and Benefits	E.27
310222	ARR Admissions	G.10, G.29
310224	ARR Records	G.10, G.29
200072	Art	E.1
310300	Art	G.14, G.32
310301	Art - Computer Use	G.14, G.32
550243	Art and Art History Dept Gift AC	J.14
313809	ART Instructional Support	G.16, G.32
313307	Art-Advisor Salaries	G.15, G.32
560074	Arthur R Poor Scholarship Fund	J.11
313531	Art-Strategic Initiatives	G.16, G.32
314095	ASC Retention and Completion	G.2, G.25
311222	ASIA Business Programs	G.2
311763	Assoc VP SA - Heather Snow	G.8, G.23, G.29
560794	Aston Scholarship Trust	J.9
470166	Athletic Broadcasting	G.28, H.3
470183	Athletic Facilities	G.28, H.3
470058	Athletic Field Maintenance	G.28, H.2
470121	Athletic Marketing	H.2
470055	Athletics-Special Projects	G.28
560527	Athl-Robert Oliver Memorial Ath Scholar	J.3
560528	Athl-Sears Ward Baseball Endow	J.3
311781	Audio Production Camp	G.15
315142	Audit Fees	G.1, G.24
560857	AUSTIN COMMERCIAL INC ENDOWMEN	J.6
313502	Austin Office Lease-Congress	G.1, G.24
560019	Automation & Robotics Res Inst E	J.3
560017	Automation & Robotics Research	J.3
311090	Automobile Liability Insurance Reserve	G.3
470132	Auxiliary - The Heights of Pecan Apartments	G.21, H.1
470130	Auxiliary - The Lofts at College Park	G.21, H.1

Cost Center	Description	Page #
470129	Auxiliary - Vandergriff Hall	G.21, H.1
470006	Auxiliary Admin - President's Office	H.1
470104	Auxiliary Admin - VP Development	H.2
470008	Auxiliary Administration	G.26, H.2
470138	Auxiliary Business Services	H.1
470016	Auxiliary Debt Service	G.34, H.2
560409	B Cecil & Jo Thompson Undergrad	J.20
312105	BA - Planned Additions - Student Services	G.5, G.26
560145	Ballroom Dance Preservation Endowed	J.17
560141	Band Alumni Endowment Fund	J.15
550245	Band Director's Fund	J.14
310149	Bank Account Analysis - Credit Card	G.4
312106	BA-Planned Additions-Research	G.5, G.26
560625	Barksdale and Bakers Endowment	J.17
560047	Barney C Barnes Scholarship	J.7
560224	Bart Lewis Memorial Scholarship	J.15
560303	Baylor Health Care Research Program	J.18
560451	Baylor HIth Care Sys Endow Nursing	J.18
312089	BE EDT Salaries	G.13
315113	BE Growth Funds	G.14, G.31
560481	Bell Helicopter Endow Scholar For En	J.12
560855	BENNETT BENNER PARTNERS GRADUA	J.6
560270	Bernice Livers Sonricker Endow	J.20
560271	Betty J Carpenter Memorial Endow	J.15
550172	Betty Jo Gentry Scholarship	J.14
560044	Bettye M Rady Scholarship Fund	J.11
560144	Big Band Music Preservation Endowed	J.15
560376	Bill & Tilley Wasson Endowment	J.16
560369	Bill D & Marsha C Carroll Endow	J.12
560099	Bill Ross Accounting Alumni Endowed	J.7
560223	Bill Snodgrass Endowed Scholar	J.15
370008	Bioeng Research Salaries	G.14, G.31
313944	BIOL GTA Tuition Scholarships	G.18, G.33
		,

Cost Center	Description	Page #
314026	BIOL Strategic Initiative	G.18, G.33
560536	BIOL-Anne & Gary Dye Endowment	J.21
200090	Biology	E.4
310392	Biology	G.17, G.33
200388	Biology GTA/Adjunct	E.4
314043	Biology National Academy	G.18, G.33
370014	Biology Research Salaries	G.19, G.33
310532	Bio-Med Research Account	G.13, G.31
200122	Biomedical Engineering	E.8
310530	Biomedical Engineering	G.13, G.31
560283	Blaine T & Jean Williams Endow Scholar	J.16
314115	Blaze Forward	G.10
320045	BMI-SIRT Recharge Center	F.1
560842	BNSF EARLY LEADERSHIP ENDOWED	J.10
560845	BNSF Foundation Goolsby Endow	J.10
560816	BNSF RAILWAY CO SCHOLARSHIP	J.9
560413	Bob & Ann Utley Grad Fellow	J.1
560315	Bob Woods Endowment Formula SA	J.12
560388	Bobbitt Family Endowed Scholar	J.16
560440	Bobbitt Family Endowed Scholar	J.20
560584	Bobby & Melba Bogard Endow Scholar	J.16
560861	BOKA POWELL GRADUATE FELLOWSHI	J.6
560733	Bonnie Dowdy Nursing Scholar Endow	J.19
560854	BOOZIOTIS & COMPANY EMPL ENDOW	J.6
560480	Bradshaw Endowed Philosophy Scholar	J.16
560777	Brandenburg End. Schol-CMAS	J.1
560796	Braun Nursing Scholarship Endow	J.19
560677	Brent & Pam Nicholson Endowment	J.9
560840	BRIAN & JERRI SCHOOLEY END SCH	J.10
550280	Broadcast Comm. Equipment Deposit/R	J.14
560172	Brown & Lupton Foundation Endow	J.15
470018	Budget Adjustments	G.26, H.2
310122	Budget and Financial Planning	G.4, G.26

Cost Center	Description	Page #
200112	Business - Dean's Unallocated	E.6
200105	Business - Support Service	E.5
310710	Business Office - Indirect Cost	G.4
310160	Business Services Check Cashing	G.4
560061	C J & Clara Earle Scholarship	J.7
560191	C.R. Chena Gilstrap Scholarship	J.3
560597	Cadet Corps Alumni Life Member	J.16
560236	Cadet Corps Endowed Scholarship	J.15
310076	Campus Initiatives	G.4, G.26
310114	Campus Oil & Gas Revenue	G.4
470186	Campus Radios	H.1
310253	Campus Recreation	G.8
470031	Campus Recreation	G.29, H.3
470137	Campus Recreation Auxiliary	H.3
560567	Campus Recreation Endow Fund	J.4
550193	Campus Recreation Gifts	J.4
470185	Camus Rec eSports	G.29, H.3
550212	Capital Improvements - Athletics	J.2
200355	CAPPA - Dean	E.10
270059	CAPPA - Instructional Reserve	E.11
200402	CAPPA Advise/Recruit Salary	E.10
313288	CAPPA Advising Salaries	G.30
200404	CAPPA BUS Admin Salaries	E.10
314128	CAPPA Cooper Street Facility	G.11. G.30
200401	CAPPA Dean Salaries	E.10
315125	CAPPA Dean's Office	G.11, G.30
315145	CAPPA Growth Funds	G.30
314134	CAPPA IDC - Indirect Cost Rec	G.11
200403	CAPPA IT/Facilities Salaries	E.10
314126	CAPPA Lab Printing Fee Fund	G.11
315101	CAPPA Landscape Architecture - Designated Tuition	G.30
314133	CAPPA PAPL AP Invoice Pmts	G.11
314132	CAPPA PAPL MPA AP Program	G.11, G.21
		,

Cost Center	Description	Page #
315100	CAPPA Planning Architecture - Designated Tuition	G.30
310589	CAPPA School of Architecture	G.30
313527	CAPPA Strategic Initiatives	G.30
310558	CAPPA Urban and Public Affairs	G.30
560793	CAPS Stephen J McIntosh Endow	J.4
200033	Career Services	E.26
310200	Career Services	G.8, G.23, G.29
310194	Career Services - Career Day	G.8, G.23
550047	Career Services Gift Account	J.3
310199	Career Services-Resume Fund	G.8, G.20
560587	Carla Buss Memorial Grad Fellow	J.8
560448	Carmen Trujillo Nunez Pre-Med	J.20
560277	Carolyn & Santos Hernandez Scholar	J.21
560663	Carolyn and Dan Carey Scholarship	J.13
560210	Carolyn Barros Endowed Scholar	J.1
360210	Carolyn Barros Endowed Scholarship	G.2
560384	Carolyn L Cason Faculty Res Fe	J.18
560412	Carrizo Oil & Gas, Inc Grad Re	J.1
560142	Carter & Burgess Endowed Scholar	J.11
560150	Cary Courtright Memorial Scholar	J.3
551075	Caryn Hutchinson Scholarship	J.5
315109	CE Growth Funds	G.14, G.31
314055	CE NTT TT Conversion	G.14, G.31
560805	CE-Morgan Endowed Scholarship	J.14
560547	CENG-Structural Eng Assoc TX	J.13
560107	Centennial Music Scholarship	J.15
470019	Center for Continuing Ed and Workforce Development	H.1
280002	Center for Entrep Econ Dev VPR	E.21
310700	Center for Greater Southwest Studies	G.15, G.33
200167	Center for Greater Southwestern Studies	E.19
200099	Center for High Energy Physics	E.19
200130	Center for Mexican - American Studies	E.18
310571	Center for Mexican - American Studies	G.2, G.24

Cost Center	Description	Page #
200015	Center for Renewable Energy (CREST)	E.19
310078	Center for Transforming Lives	G.3, G.26
320012	Central Mailing Service	F.1
310148	CFO Operations	G.4, G.26
200017	CFO Salaries	E.23
560617	Chad Watkins Memorial Award Endow	J.21
560588	Chance Vought Engineering	J.13
560589	Chance Vought Science Endowment	J.21
560830	CHARLES & JULIA LAMBERT END SC	J.10
560590	Charles & Patricia Jenkins Endowment	J.13
560607	Charles & Patricia Jenkins Endowment	J.21
560063	Charles Arrendell Scholarship	J.15
560740	Charles Busby Endowed Scholar	J.9
560381	Charles H & Harry M Goodman Memorial	J.12
560126	Charles R Knerr Memorial Scholar	J.1
360126	Charles R Knerr Memorial Scholarship	G.2
560443	Charles T McDowell Ctr Critical	J.16
560405	Charlie & Mollie Daniels Family Endow	J.12
560276	Charlie Key Athletic Scholarship	J.3
560078	Charlie M Moore Scholarship Fund	J.11
310235	Cheerleading Discretionary Account	G.8
313934	CHEM GTA Tuition Scholarships	G.18, G.33
560537	CHEM-Chem BioChem Society Excellence	J.21
310400	Chemistry	G.17, G.33
550307	Chemistry - Unrestricted	J.19
313197	Chemistry Book Funds	G.18
200389	Chemistry GTA/Adjunct/SU Fac	E.5
310401	Chemistry Research Account	G.17, G.33
370015	Chemistry Research Salaries	G.19, G.33
320033	Chemistry Stockroom Purch Rev	F.1
200092	Chemistry/Biochemistry	E.4
320040	CHEM-Shimadzu Center for Analy	F.1
560505	Cheryl Milkes Moore Prof Menta	J.21

Cost Center	Description	Page #
560255	Chester Chuck Carlock Dist P	J.8
560643	Chief Felicia Ajara Dikko Endowment	J.9
560349	Chris Huckabee Women's Basketball	J.3
560241	Cindy Atha Shira Simcha Pay IT	J.1
312118	Citibank Rebate Revenue	G.5
370003	Civil Eng Research Salaries	G.14, G.31
200116	Civil Engineering	E.7
310489	Civil Engineering	G.13, G.31
310763	Civil Engineering Research	G.13
310497	Civil Engineering Tuition Fund	G.13, G.31
560658	Clarke Benham Excell Scholar	J.13
200011	Classroom Support Services	E.14
310060	Classroom Support Services	G.9, G.30
560166	Clay Gould Memorial Baseball S	J.3
560187	Clyde E. Womack Endowed Scholar	J.8
313202	Cntr Innov & Digital Trans	G.11
470167	Coaching Bonus	G.28, H.3
270057	COB - Instructional Reserve	E.7
313912	COB ABM Operating-DES	G.12
313910	COB ABM Salaries-EDT	G.12
313353	COB Asia	G.11
313909	COB CR Operating-DES	G.12
313908	COB CR Salaries-EDT	G.12
313777	COB Diversity Fund	G.12, G.30
313913	COB EMBA Operating-DES	G.12
313915	COB GBS Operating-DES	H.12
200410	COB GBS Salaries-E&G	E.6
313916	COB GLA Operating-DES	G.12
313449	COB Grad Business Svcs Fund	G.11, G.30
313924	COB HCAD Operating-DES	G.12
200412	COB HCAD Salaries-E&G	E.7
200411	COB MRKT COMM Salaries-E&G	E.6
313922	COB MrktComm Operating-DES	G.12

Cost Center	Description	Page #
313920	COB MrktComm Salaries-EDT	G.12
313911	COB OIIR Operating-DES	G.12
313919	COB UG Outreach Oper-DES	G.12
200413	COB UG Outreach Salaries-E&G	E.7
313923	COB UG Studies Operating-DES	G.12
200414	COB UG Studies Salaries-E&G	E.7
313921	COB UG Studies Salaries-EDT	G.12
310961	COBA - Indirect Cost Recovery	G.11
560114	COBA Endowed Doctoral Scholarship	J.7
310462	COBA Enhanced Designated Tuition	G.11
560539	COBA-John Merrill MBA Fellowship	J.8
560538	COBA-Norma Jane Pitman Roberts	J.8
313119	COB-AO Accelerated Online MBA	G.21
560540	COBA-Roy B McDonald Endowed Scholar	J.8
560541	COBA-The Daniel Himarios Endowment	J.8
313394	COB-IS&OM-Business Analytics	G.11
560743	COB-VanSicien-Davis Family Endow Scholar	J.9
315114	COE Engineering Growth Fund	G.14, G.32
313821	COE Supplemental DF	G.13, G.32
318642	COEd Acad Part Invoice Pmts	G.12
310645	COEd Academic Services-Des	G.12, G.31
312017	COEd Clinical Experience Fee	G.12, G.21
200147	COEd Dean's Office	E.12
560163	COED Endowed Scholarship	J.10
315144	COEd Growth Funds	G.31
312018	COEd TEA Technology Fee	G.12, G.21
200387	COEd-Academic Services	E.12
270058	COEd-Instructional Reserve	E.12
560771	COE-Fitzer Endow Mem Scholarship	J.14
550590	COEHP Excellence Fund	J.10
310621	COEHP Office of AVP and Dean M&O	G.12, G.31
310622	COEHP Technology Account	G.12, G.31
560742	COE-VanSiclen-Davis Family Endow Scholar	J.14

Cost Center	Description	Page #
560226	Col EH Keltner Endowed Scholar	J.15
313295	COLA - Advising Salaries	G.33
270055	COLA - Instructional Reserve	E.3
318291	COLA Acad Partner Invoice Pmts	G.16
311713	COLA Grad Tuition Asst Pgm	G.15, G.33
313786	COLA Instruction	G.16, G.33
550967	COLA Named Annual Scholarship	J.14
551221	COLA-Native American Scholarship	J.15
560185	Coleen Shannon Endowment	J.21
310609	College Nursing Computer Lab	G.16
310449	College of Business	G.11, G.30
560503	College of Eng BD of Advisors	J.13
310477	College of Engineering	G.12, G.31
470096	College Park Center	G.25, H.1
470097	College Park Retail	H.1
560096	Colonel Michael T Phillips Endowment	J.5
313813	COMM Instructional Support	G.32
550775	COMM-Advertising Sequence Gift	J.14
310278	Commencement	G.8, G.20
560847	COMMER FUND	J.6
200080	Communication	E.2
310354	Communication	G.15, G.32
550279	Communication Gift Account	J.14
313336	Communication Strategic Initiatives	G.15, G.32
314097	Communications Operations	G.3
313308	Communications-Advisor Salaries	G.15, G.32
550774	COMM-UTA News En Espanol	J.14
310506	Computer and Information Technology	G.13, G.31
200121	Computer Science and Engineering	E.8
310521	Computer Science and Engineering	G.13, G.31
310793	Computer Science Engineering Research	G.13
320015	Computer Store	F.1
310478	Computer Use - Engineering	G.12, G.31

Cost Center	Description	Page #
310323	Computer Use - Foreign Language	G.32
310577	Computer Use - Social Work	G.19, G.34
310525	Computer Use CSE	G.13, G.31
310526	Computer Use CSE	G.13, G.31
310453	Computer Use Fee - College of Business	G.30
310285	Computer Use Liberal Arts	G.14, G.33
310514	Computing and Information Technology	G.13, G.31
313293	CONHI - Advising Salaries	G.33
270060	CONHI - Instructional Reserve	E.11
313859	CONHI MRKT and COMM	G.17
560797	CONHI-Edward and Dorothy Perez End	J.19
313517	CONHI-National Academy Faculty	G.17, G.33
560312	CONHI-VanSiclen-David Family Endow Scholar	J.18
560390	Construction Res Ctr UTA Stude	J.12
560441	Cook Children's Paula J Webb	J.18
211208	CORE OIC-GRA Wages	E.21
211210	CORE Research Fund - ARCH GRA	E.21
200358	CORE Research Fund - Landscape Architecture	E.21
211211	CORE Research Fund - LARC GRA	E.21
211212	CORE Research Fund - PAPL GRA Salaries	E.21
200357	CORE Research Fund - Planning Architecture	E.21
200202	CORE Research Fund Provost	E.19
200217	CORE Research Fund-Architecture	E.20
200205	CORE Research Fund-Art	E.19
200221	CORE Research Fund-Biology	E.20
200208	CORE Research Fund-Chemistry	E.19
200211	CORE Research Fund-Civil Engineering	E.20
200206	CORE Research Fund-Communication	E.19
200219	CORE Research Fund-Education	E.20
200213	CORE Research Fund-Electrical Engineering	E.20
200230	CORE Research Fund-Faculty Computer Science Engineering	E.21
200226	CORE Research Fund-Faculty Math	E.20
200207	CORE Research Fund-Linguistics	E.19

Cost Center	Description	Page #
200214	CORE Research Fund-Material Science Engineering	E.20
200212	CORE Research Fund-Mechanical Aerospace Engineering	E.20
200209	CORE Research Fund-Physics	E.19
200210	CORE Research Fund-Psychology	E.20
200215	CORE Research Fund-School of Urban and Public Affairs	E.20
200216	CORE Research Fund-SW	E.20
315105	Corp & Fnd Rel - Dev & Alumni	G.7, G.28
560196	Corp Joey Cushman Endowed Scholar	J.15
270053	COS - Instructional Reserve	E.5
318930	COS Acad Partner Invoice Pmts	G.18
551243	COS Dean Leadership Circle	J.19
313905	COS Strategic Initiative	G.18, G.34
560798	COS-Perez End Scholarship	J.21
310229	Cost - Share Tutorial Services	G.1, G.23
560499	Cothburn O'Neal Endow Scholar Fund	J.16
200035	Counseling Services	E.26
310197	Counseling Services	G.8, G.23, G.29
560586	Courage In Adversity B. Flores	J.19
560062	Coy Garrett Endowment	J.3
313309	CRCJ-Advisor Salaries	G.15, G.32
560244	Creel Endowed Scholarship	J.5
560137	Creighton Endowment	J.15
200084	Criminology and Criminal Justice	E.3
310368	Criminology and Criminal Justice - Operations	G.15, G.32
313388	CRTLE-M&O	G.2, G.25
270062	CRTLE-Salary	E.16
315116	CSE Growth Fund	G.14, G.31
313989	CSE NA Faculty	G.13, G.31
315119	CSE Research Account	G.14, G.31
560258	Ctr Hispanic Studies Nursing Health	J.18
200149	Curriculum and Instruction	E.12
310627	Curriculum and Instruction	G.31
560790	D Woodward Endowed Scholarship	J.17

Cost Center	Description	Page #	
560833	DALE KINNEY ENDOWED SCHOLARSHI	J.10	
560446	Dallas Branch Asce CE Scholar Endow	J.12	
560025	Dallas Pan American Round Table	J.17	
311733	Dallas Recruiting Office	G.10	
560407	Dan Dipert Endow Honors Coll	J.1	
360407	Dan Dipert Endow Honors College	G.2	
311146	Dan Dipert University Welcome Center	G.10, G.29	
560372	Dana Dunn Honors College Endow Scholar	J.1	
360372	Dana Dunn Honors College Endow Scholarship	G.2	
560268	Daniel C Burkholder Endow Music	J.15	
560220	Daniel C Burkholder Endow Scholar Mu	J.15	
560355	Daniel W & Linda Armstrong Endow	J.20	
551089	DART	J.4	
560350	David & Carlotta Daniel Men's	J.3	
560872	DAVID & JERRY TEES ENDOWED SCH	J.6	
560814	DAVID A MACK & CATHY J WEEKS	J.9	
560722	David C Mason Endowed Scholar	J.9	
560458	David E Bloxom Sr Engineering	J.12	
560456	David E Bloxom Sr Nursing Scholar	J.18	
560736	David Findley Endowed Sch ME	J.13	
560652	David Groner Endow Scholarship	J.17	
311458	DE - Academic Partnership Program	G.21	
310399	DE & Academic Partnership Program	G.17	
310428	DE & Academic Partnership Program	G.18	
310446	DE & Academic Partnership Program	G.18	
311112	DE & Academic Partnership Program	G.18	
310291	DE and Academic Partnership Program	G.14, G.20	
310390	DE and Academic Partnership Program	G.17, G.20	
310642	DE and Academic Partnership Program	G.12, G.21	
200138	Dean of Architecture	E.9	
200103	Dean of Business	E.5	
200114	Dean of Engineering	E.7	
310734	Dean of Engineering - Indirect Cost	G.13	

Cost Center	Description	Page #
200156	Dean of Graduate School	E.13
200068	Dean of Liberal Arts	E.1
310283	Dean of Liberal Arts - Operations	G.14, G.33
200088	Dean of Science	E.3
200133	Dean of Social Work	E.8
200142	Dean of the College of Nursing	E.11
200128	Dean of Urban Studies	E.9
550236	Dean's Excellence Fund	J.14
550362	Dean's Excellence Fund	J.7
360335	Dean's Faculty Excellence Endow	G.12
551167	Dean's Scholarship Fund	J.7
560564	Debra Jimmy Bennett Grad Fell	J.8
310675	DED Conference Services	G.6
311319	DED Contract Distribution-IDC	G.6
311600	Deferred Maintenance	G.3, G.26
560877	DEL TAEBEL ENDOWED SCHOLARSHIP	J.6
310088	Delinquent Accounts Receivable	G.4, G.20
560368	Dennis S Marynick Scholar Fund Endow	J.20
560415	Dept Chem Pres Spaniolo Grad A	J.20
560591	Dept Modern Lang Endowment Scholar	J.16
560494	Dept of Acct Grad Fellowship	J.8
560021	Dept of Veteran Affairs Endow Fel	J.17
313849	DES Library AO Nursing	G.9
310089	Designated Debt Service Payment	G.4, G.26
310090	Designated Tuition	G.4, G.24
320016	Desktop Services	F.1
313480	Dev-Community Relations	G.7, G.27
311813	Development - Special Events	G.7, G.27
312058	Development Alum Affinity Program	G.7
310258	Development Annual Giving	G.7, G.27
310257	Development Donor Relations	G.7
310256	Development M&O	G.7, G.27
200046	Development Salary	E.24

Cost Center	Description	Page #
312066	Development University Initiatives	G.7
313481	Dev-Maverick Speaker Series	G.7, G.28
551001	DFW HIMSS Doctorial Fellowship	J.7
550174	DFWIMA College Scholarship Fund	J.14
560476	Dick Moeller Eng MBA Award	J.12
311376	Digital Teach and Learn	G.4
314164	Disbursements Operations Des	G.5, G.26
200417	Disbursements Salaries E&G	E.25
551054	Dissertation Research	J.7
313966	Distance Ed Fee-PRV	G.2, G.21
318300	DNP Acad Part Invoice Pmts	G.17
560284	Don B Panton Scholarship In FI	J.8
560194	Donald & Dorothy Bunnell Endowment Scholar	J.15
560245	Donald F Reaser Endowment	J.20
560181	Donald R. Deere Memorial Golf	J.3
560473	Donald Wayne Watts Grad Fell	J.8
560238	Donna Darovich Endow Scholar Journal	J.15
560382	Donna Vruwink & Dorothy Will Memorial	J.12
560233	Donny Oltean Memorial Scholars	J.8
560176	Dorothy & Grover Grubb Endowed	J.11
560124	Dorothy Estes Scholarship Endowed	J.4
560344	Dorothy J & AW Cross Eng Bk Sc	J.12
560068	Douglas Britt Carvey Classics	J.15
310137	Downtown Arlington Management	G.3, G.26
560753	Dr Andy Baum Memorial Endowment	J.21
560714	Dr Bob Woods Distinguished Chair AE	J.13
560378	Dr Charles K Baker Character	J.20
560005	Dr Charles S Proctor Endowment	J.15
560419	Dr Duncan & Mrs Sylvaine Aust	J.20
560397	Dr F Alexander Endow Fell Biomed	J.12
560670	Dr James Hellums Endow Scholar Elect	J.13
560229	Dr James Stevens Memorial Endow Scholar	J.14
560570	Dr June James III Endowed Awards	J.10

Cost Center	Description	Page #
560605	Dr KR Rao Elec. Eng. Endowed Scholar	J.13
560745	Dr Mo-Shing Chen Scholar Power Sys	J.14
560417	Dr Thomas R & Evelyn F Hellier	J.20
560624	Dr. F Alexander Doctoral Fellowship	J.13
560293	Dr. Mary Lou Bond Fellowship	J.18
560583	Dr. Shamim Sughra Malik Endowment	J.13
550942	Dr. Stanley Seat Family Fund	J.7
560184	Dream Makers Community Endowment Scholar	J.18
314059	DSA Maverick Advantage	G.9, G.29
313914	DSS Academic Advising Support	G.2, G.25
310254	DSS Advising Salaries & Operations	G.1, G.25
200012	DSS Division of Student Success	E.14
313014	DSS EDT 1	G.2
313495	DSS Retention and Completion	G.25
310195	DSS-Division of Student Success1302	G.1, G.25
310064	DSS-Division Student Success	G.1, G.25
560522	DSS-Sheri S & James C Quick	J.1
560688	Duwaji Endowed Scholarship	J.9
560052	Dycus Memorial Scholarship Endowment	J.4
370016	Earth & Env Sci Research Salaries	G.19, G.33
200093	Earth and Environmental Sciences	E.4
310408	Earth and Environmental Sciences	G.18, G.33
560013	EC Barksdale Memorial Lecture	J.15
315148	ECON-Growth Funds	G.30
200110	Economics	E.6
310472	Economics	G.11, G.30
310473	Economics Enhanced Designated Tuition	G.11
550386	Economics Gift Account	J.7
311885	EDT Salaries	G.13
311697	EDUC Grad Tuition Asst Pgm	G.12
200152	Education - Dean's Unallocated	E.12
200150	Educational Leadership and Policy	E.12
310628	Educational Leadership and Policy Studies	G.12, G.31

Cost Center	Description	Page #
560559	EDUC-Dee Dee Dickerson Memorial Scholarship	J.10
560558	EDUC-Peter D Carlon Endow Stud	J.10
550812	EDUC-Rev Soonwong Lee Mem Scholar	J.10
315110	EE Growth Funds	G.14, G.31
314014	EE SI Faculty	G.14, G.31
560799	EE-Mrig Endowed Grad Fellow	J.14
313932	EES ENVR Field Camp Fees	G.18, G.21
313898	EES GTA Tuition Scholarships	G.18, G.33
200390	EES GTA/ADJ/FAC Summer	E.5
313901	EES Strategic Initiative	G.18, G.33
314082	EIR Accessibility	G.6, G.26
560870	ELBERT R SPENCE END SCHOL ARCH	J.6
370005	Electrical Eng Research Sal	G.14, G.31
200119	Electrical Engineering	E.7
310510	Electrical Engineering	G.13, G.31
310805	Electrical Engineering Research	G.13
310511	Electrical Engineering Research Account	G.13, G.31
310553	Electron Microscope Lab	G.13, G.31
200247	Eligible Waivers Under HB 877	E.30
560285	Elinor S Pape Endowed Scholar Fund	J.12
560329	Elizabeth & Jeffrey Poster Endow	J.18
560091	Elizabeth Callahan-Debruin Mem	J.17
560574	Elizabeth Poster Prof Endowment	J.19
560094	Ella Kate & Wallace Ralston Nu	J.17
560109	Ellen Coker Centennial Endowment	J.5
560425	Ellen Palmer Merit Scholar For Nursing	J.18
560089	Ellen Sue Barnes Endowed Scholar	J.17
313398	EM-Common App-Application Fees	G.10, G.21
315146	Emergency Management	G.4, G.25
560647	Emma & Dr Vittorio Argento Endowment	J.13
560402	Emory Estes Endowment	J.16
310175	Employee Assistance Program	G.6, G.27
560211	Employee Roundhouse Scholarship	J.5

Cost Center	Description	Page #
315124	Employee Tuition Reimbursement	G.5, G.26
560746	Endow Chair Gerontol Nurs Exc	J.19
560081	Endowed Undergraduate Scholars	J.11
310259	Endowment Compliance Fee	G.7
311088	Energy Conservation Project	G.25
313170	Eng Career Fair and Co-op	G.13
200126	Engineering - Dean's Unallocated	E.8
313289	Engineering Advisors' Salary	G.13, G.32
200123	Engineering Center for Distance Education	E.8
550397	Engineering Dean's Excellence	J.10
560477	Engineering Excellence Endowment	J.12
310480	Engineering On-Line Course	G.13, G.20
310479	Engineering Research Account	G.12, G.31
310732	Engineering Research Supplements	G.13
313797	ENGL Instructional Support	G.16, G.32
311175	Engl-First Year English Pearso	G.15
200070	English	E.1
310292	English	G.14, G.32
200071	English - Writing Lab	E.1
310360	English Language Institute	G.15
310293	English Writing Center	G.14, G.32
313310	English-Advisor Salaries	G.15, G.32
313532	English-Strategic Initiatives	G.16, G.32
311696	Engng Grad Tuition Asst Pgm	G.13, G.31
310610	Enhanced Designated Tuition	G.16
310598	Enhanced Designated Tuition Architecture	G.11
310640	Enhanced Designated Tuition ED	G.12
310487	Enhanced Designated Tuition Engineering	G.13
310389	Enhanced Designated Tuition Science	G.17
310289	Enhanced Designated Tuition Social Science	G.14
310290	Enhanced Designated Tuition Visual Arts	G.14
313894	Enrollment Mgmt-Systems	G.10
313895	Enrollment Mgmt-Systems DES	G.10, G.29
200409	Enrollment Mgmt-Systems E&G	E.27
310668	Enterprise Development - Other Environmental	G.6

Cost Center	Description	Page #
310660	Enterprise Development Administration	G.6
310665	Enterprise Development Healthcare	G.6
310662	Enterprise Development Open Enrollment	G.6
200240	Environmental Health and Safety	E.29
310714	Environmental Health and Safety	G.3
311089	Environmental Health and Safety	G.3, G.25
320003	Environmental Health and Safety Services	F.1
310679	Environmental Training Institute	G.6
310315	Equipment Repair and Replacement	G.14, G.32
560593	Eric D Coleman Endowed Scholar	J.8
560073	Ernest L Buckley Scholarship Fund	J.11
311743	ETSS Operations	G.10, G.30
560148	Eugene W Anderson Memorial Endow	J.18
560008	Eunice & James L West Chair Priv	J.7
560026	Eunice & James West Dist Prof	J.7
560027	Eunice & James West Dist Prof	J.7
560028	Eunice & James West Professors	J.7
560447	Evelyn Anita Sawyer Ray Endow Scholar	J.16
310242	EXCEL	G.8, G.23
550224	EXCEL Gift Account	J.4
313366	FA Designated Positions	G.10, G.29
311936	Fab Lab Memberships/Workshop	G.9
313103	Facilities Management - SEIR	G.3
311081	Facilities Management Admin	G.3, G.25
200233	Facilities Management Administration	E.29
200235	Facilities Management Building Maintenance	E.28
311083	Facilities Management Building Maintenance	G.3, G.25
311084	Facilities Management Custodial	G.3, G.25
200236	Facilities Management Custodial Services	E.28
200234	Facilities Management General Services	E.29
200237	Facilities Management Grounds	E.28
311085	Facilities Management Grounds	G.3, G.25
320005	Facilities Management Services	F.1
200238	Facilities Management Utilities	E.29
200239	Facilities Management Utilities	E.30

311086 Facilities Management Utilities G.3, G.26 200286 Faculty Affairs E.24 311375 Faculty Affairs G.2, G.25 313781 Faculty Affairs Leadership Academy G.2, G.25 200008 Faculty Development Leave E.13 310020 Faculty Senate G.1, G.25 560167 Fay Van Dam Staff Award Fund J.11 400 Federal - Academic I.1 100 Federal - Instruction I.1 300 Federal - Public Service I.1 200 Federal - Research I.1 997 Federal - Scholarships and Fellowships I.1 560687 Fenton W Robnett Endowed Prof J.10 560691 Fenton W Robnett Endowed Prof J.17	
311375 Faculty Affairs G.2, G.25 313781 Faculty Affairs Leadership Academy G.2, G.25 200008 Faculty Development Leave E.13 310020 Faculty Senate G.1, G.25 560167 Fay Van Dam Staff Award Fund J.11 400 Federal - Academic I.1 100 Federal - Instruction I.1 300 Federal - Public Service I.1 200 Federal - Research I.1 997 Federal - Scholarships and Fellowships I.1 560687 Fenton W Robnett Endowed Prof J.10	
313781 Faculty Affairs Leadership Academy G.2. G.25 200008 Faculty Development Leave E.13 310020 Faculty Senate G.1, G.25 560167 Fay Van Dam Staff Award Fund J.11 400 Federal - Academic I.1 100 Federal - Instruction I.1 300 Federal - Public Service I.1 200 Federal - Research I.1 997 Federal - Scholarships and Fellowships I.1 560687 Fenton W Robnett Endowed Prof J.10	
200008 Faculty Development Leave E.13 310020 Faculty Senate G.1, G.25 560167 Fay Van Dam Staff Award Fund J.11 400 Federal - Academic I.1 100 Federal - Instruction I.1 300 Federal - Public Service I.1 200 Federal - Research I.1 997 Federal - Scholarships and Fellowships I.1 560687 Fenton W Robnett Endowed Prof J.10	
200008 Faculty Development Leave E.13 310020 Faculty Senate G.1, G.25 560167 Fay Van Dam Staff Award Fund J.11 400 Federal - Academic I.1 100 Federal - Instruction I.1 300 Federal - Public Service I.1 200 Federal - Research I.1 997 Federal - Scholarships and Fellowships I.1 560687 Fenton W Robnett Endowed Prof J.10	
560167Fay Van Dam Staff Award FundJ.11400Federal - AcademicI.1100Federal - InstructionI.1300Federal - Public ServiceI.1200Federal - ResearchI.1997Federal - Scholarships and FellowshipsI.1560687Fenton W Robnett Endowed ProfJ.10	
400 Federal - Academic I.1 100 Federal - Instruction I.1 300 Federal - Public Service I.1 200 Federal - Research I.1 997 Federal - Scholarships and Fellowships I.1 560687 Fenton W Robnett Endowed Prof J.10	
100Federal - InstructionI.1300Federal - Public ServiceI.1200Federal - ResearchI.1997Federal - Scholarships and FellowshipsI.1560687Fenton W Robnett Endowed ProfJ.10	
300 Federal - Public Service I.1 200 Federal - Research I.1 997 Federal - Scholarships and Fellowships I.1 560687 Fenton W Robnett Endowed Prof J.10	
200Federal - ResearchI.1997Federal - Scholarships and FellowshipsI.1560687Fenton W Robnett Endowed ProfJ.10	
997 Federal - Scholarships and Fellowships I.1 560687 Fenton W Robnett Endowed Prof J.10	
560687 Fenton W Robnett Endowed Prof J.10	
560691 Fenton W Rohnett Endowed Prof	
J.1/	
560686 Fenton W Robnett Endowed Scholar J.10	
560217 Ferne C Newman Kyba Endow Fellow J.18	
560309 Festival of Ideas Global Res I J.16	
310413 Field Camp G.18, G.20)
200244 Fifth 5th Yr Acct Scholars E.30	
313041 FINA Miscellaneous G.11	
313904 FINA Strategic Initiative G.30	
315152 FINA-Growth Funds G.30	
310468 Finance G.11, G.30)
360334 Finance & Real Estate Dept Endow G.12	
200108 Finance and Real Estate E.6	
310469 Finance Enhanced Designated Tuition G.11	
560279 Fine Arts Society of India Endow J.12	
560235 Floyd Cash Endowed Scholarship J.11	
318467 FNP Prg Acad Part Invoice Pmts G.17	
560802 Follett Endowed Scholarship J.4	
310031 Foreign Student Application Fee - Graduate G.9, G.20,	G.30
313328 Forensic Sci Materials Fees G.15, G.25	
560307 Fort Worth Wildcatters Assoc Endow J.20	

Cost Center	Description	Page #
560093	Frances & Barney C Barnes Mem	J.17
560157	Frank Gault Scholarship Endowment	J.10
560111	Franklin L Hodge Memorial Scholarship	J.5
560248	Franklyn Alexander Scholar Endow	J.20
310241	Fraternity and Sorority Life	G.8, G.23, G.29
560080	Freese and Nichols Scholarship	J.11
310680	Friends of the Library	G.9
560323	Friends of the UTA Lib Fac Col	J.5
560299	Friends of UTA Library McNair	J.4
560826	FROST ENDOWED SCHOLARSHIP	J.9
560843	FROST NATL BANK LEADERSHIP END	J.10
550223	FSL Gift Account	J.4
560427	Ft W Branch Asce CE Scholarship	J.12
550113	FT Worth Institute for Supply	J.7
470115	FTW Center Bookstore/Market	H.1
470168	Fundraising Expenses	G.28, H.3
550946	FW Center Scholarships	J.1
560775	FW Post Same ENG, ARCH, SCI Scholar	J.6
560032	G Irene & Fernando G Torgerson	J.1
560834	G L BARRON FOUNDATION END SCHO	J.10
560203	G.T. Stevens, Jr. Endowed Alumni	J.11
311154	GAI - Center for Global Academic Initiatives	G.2
311155	GAI - Global Executive MBA Program	G.2
560460	Gaitan & Peet Leadership Center	J.4
560702	Garland HC Aux End Sch Nursing	J.19
560112	Gary D Harl Memorial Scholarship	J.15
560360	Gary Teague Endowed CE Scholar	J.12
320007	Gas Pump	F.1
560391	Gene Patrick Endowed Music Scholar	J.16
550093	General Scholarships	J.5
320032	Genomics Core Facility	F.1
560873	GEORGE C. CAMPBELL ENDOWED SCH	J.6
560359	George Proctor Endowed Scholar	J.16

Cost Center	Description	Page #
560850	GEORGE S WRIGHT ENDOWED SCHOL	J.6
560006	George W & Hazel M Jay Profess	J.17
560418	Gerald & Janis Saxon Endowment	J.5
318299	Gero NP Acad Part Invoice Pmts	G.17
310303	Glass Sales	G.14
560122	Glen W. Rollins Grad Scholarship	J.21
560635	Glenda Hobbs-Reynolds Endow	J.17
560348	Glenn Carter Endow Engineering Scholar	J.12
560867	GLICK FAMILY ENDOWMENT	J.6
311740	Global Ed - Distance Ed	G.6, G.27
200360	Global Education - Distance Education E&G	E.15
560206	Goolsby - Virginia & Paul Dorm	J.8
560205	Goolsby Jacqualyn A Fouse Endow	J.8
560813	GOOLSBY LEADERS ENDOWED FUND	J.9
360208	Goolsby Leadership Academy	G.12
560208	Goolsby Leadership Academy	J.8
560207	Goolsby The Em Manny Rosenthal	J.8
560016	Gould/Mayfield Professorship	J.7
360016	Gould/Mayfield Professorship Endowed	G.12
315126	Government Relations	G.1, G.24
200377	Government Relations - Salaries	E.25
311645	GPISD - MOU	G.10
550077	Grace Gee Thornton Scholarship	J.5
313337	Grad App Fee Transfers	G.10
317117	Grad Stu Prog Enhance Fee	G.2, G.20
311388	Graduate School	G.2, G.25
200134	Graduate School of Social Work	E.9
310032	Graduate Student Program Enhancement	G.1
310686	Graduate Thesis Fee	G.9
310226	Graduation Fee	G.10, G.20
200397	Grant Accounting	E.25
315127	Grant Accounting	G.5, G.26
560871	GREAT SOUTHWEST PROF OF URB AF	J.6

Cost Center	Description	Page #
560201	Greater Texas Foundation Endow	J.5
560353	Greater TX Foundation Scholar Endow	J.10
560263	Greg Hunter Memorial Scholar Men's BB Endow	J.3
470010	Ground Leases	H.1
200055	Group Insurance Premium Sharing	E.28
311512	Group Insurance Premium Sharing	G.4, G.26
560057	H A D Dunsworth Scholarship Fund	J.19
560280	H Jack & Carolyn L Davis Scholar Endow	J.3
560848	H. RALPH HAWKINS, FAIA, CHAIR	J.6
560726	Hadaway Sikes Jr Endow Scholar	J.4
560155	Hall - Kohfeldt Scholarship	J.15
560333	Hall-Stephenson Endowed Scholar	J.5
560428	Hamish Small Chair of Ion Anal	J.20
560563	Hardik Shah Endowed Scholarship	J.13
560823	HAROLD & LYNNE PRATER END SCH	J.9
560288	Harold & Lynne Prater Endowed	J.10
560800	Harold and Mary Lee End MBA	J.9
560831	HARRY & JAN DOMEROSKI END SCHO	J.10
560098	Helen & Gene Schrickel Bskt Ba	J.3
560033	Helen/Gene Schrickel Enrichment	J.15
560086	Hemphill-Gilmore Scholarship Fund	J.5
313801	HIST Instructional Support	G.33
200076	History	E.2
310334	History	G.15, G.33
310337	History - Computer Use	G.15, G.33
550266	History Local Accourt	J.14
313311	History-Advisor Salaries	G.15, G.33
313529	History-Strategic Initiatives	G.16, G.33
310249	Homecoming Account	G.8, G.23
551180	Homecoming Golf Gifts	J.2
311435	Homecoming Golf Tournament	G.3
560744	Hong Kong Alum End G F Bioeng	J.14
560174	Honor Soc Nursing, Sigma Theta	J.18

Cost Center	Description	Page #
560401	Honor Society of Nursing Sigma	J.18
560498	Honor Society of Nursing STTI	J.18
560577	Honor Society of Nursing, Sigma	J.19
560389	Honored Faculty Endowment	J.21
200155	Honors College	E.13
310650	Honors College	G.2, G.25
550030	Honors College Excellence Fund	J.1
360250	Honors College Gen Schol Endow	G.2
551170	Honors College Named Sch Fund	J.1
310062	Honors Instructional and Advising	G.1, G.25
470117	Housing - Fire & Life Safety	H.1
470116	Housing and UC Maintenance Service	H.1
560193	Howard Meyers Endowed Scholarship	J.10
560411	Hubert J & Carolyn Davis Men's	J.3
560432	Huitt-Zollars Endowed Scholars	J.12
560864	Huitt-Zollars Endowment	J.6
310176	Human Resources	G.6, G.27
310177	Human Resources - Training	G.6, G.27
311455	IDC - AAO	G.10
310783	IDC / CE / Abolmaali	G.13
310448	IDC Center High Energy Physics	G.18
310711	IDC Research Facility Maintenance	G.3
310713	IDC Research Facility Maintenance	G.3
313019	IE EDT Salaries	G.13
315111	IE Potential Growth Fund	G.14, G.31
560500	Igor Frailberg Endowed Scholar Eng	J.13
560859	IIBEC North TX Chap GradFellow	J.6
310518	IMSE Distance Education Course	G.13
551135	IMSE Gift Account	J.11
314013	IMSE Strategic Initiative	G.13, G.31
313802	IMSE-NAE Faculty Salaries	G.13, G.31
313411	IMSE-Presidential Hires	G.13, G.31
310022	In State Distance Education Revenue	G.20

Cost Center	Description	Page #
313884	Inclusive Access Fees	G.5, G.21
310977	Indirect Cost Rec/Dean of Lib	G.15
311061	Indirect Cost Recovery	G.12
310880	Indirect Cost Recovery - Chemistry	G.18
310861	Indirect Cost Recovery - Science	G.18
311054	Indirect Cost Recovery / Nursing	G.16
311034	Indirect Costs - Social Work	G.19
370006	Industrial Eng Research Salaries	G.14, G.31
200120	Industrial Engineering	E.8
310516	Industrial Engineering	G.13, G.31
550480	Industrial Engineering-JN Nick Fox Memorial	J.10
560161	Industry Advisory Board Endow	J.11
317086	Info and Tech Fee OIT	G.6, G.20
310075	Information Security Office	G.4, G.26
200109	Information Systems and Operations Management	E.6
310470	Information Systems and Operations Management	G.11, G.30
310471	Information Systems Enhanced Designated Tuition	G.11
313050	Inst and Supp Fund-Marketing	G.11, G.30
200162	Institute of Urban Studies	E.22
200510	Institute of Urban Studies	E.22
310009	Institutional Memberships	G.1, G.24
99990208	Institutional Projects	G.26, K.1
310264	Institutional Research and Planning	G.2, G.24
200052	Institutional Unallocated	E.24
313055	Instr & Supp Fund - Management	G.11, G.30
313054	Instr and Supp Fund-Economics	G.11. G.30
313051	Instr and Supp Fund-Fin and RE	G.11. G.30
313038	Instr and Supp Fund-IS and OM	G.11, G.30
310309	Instructional and Advising Art	G.14
310398	Instructional and Advising Biology	G.17
310502	Instructional and Advising CE	G.13
310407	Instructional and Advising Chemistry	G.17
310358	Instructional and Advising Communication	G.15

Cost Center	Description	Page #
310373	Instructional and Advising Criminal Justice	G.15
310515	Instructional and Advising EE	G.13
310418	Instructional and Advising EES	G.18
310299	Instructional and Advising English	G.14
310346	Instructional and Advising Kinesiology	G.16
310427	Instructional and Advising Math	G.18
310321	Instructional and Advising Music	G.14
310439	Instructional and Advising Physics	G.18
310333	Instructional and Advising Political Science	G.15
310445	Instructional and Advising Psychology	G.18
310587	Instructional and Advising Social Work	G.19
310353	Instructional and Advising Sociology	G.15
310367	Instructional and Advising Theatre Arts	G.15
200368	Instructional Reserve Pool	E.15
310312	Instrument Users - Music	G.14
470034	Intercollegiate Athletics - Admin	G.28, H.2
470039	Intercollegiate Athletics - Baseball	G.28, H.2
470035	Intercollegiate Athletics - Basketball	G.28, H.2
470050	Intercollegiate Athletics - Fees	H.2
470041	Intercollegiate Athletics - Golf	G.28, H.2
470040	Intercollegiate Athletics - Softball	G.28, H.2
470059	Intercollegiate Athletics - Sports Information	G.28, H.2
470046	Intercollegiate Athletics - Strength and Conditioning	G.28, H.2
470042	Intercollegiate Athletics - Tennis	G.28, H.2
470037	Intercollegiate Athletics - Track	G.28, H.2
470045	Intercollegiate Athletics - Training Room	G.28, H.2
470044	Intercollegiate Athletics - Volleyball	G.28, H.2
470036	Intercollegiate Athletics - Women's Basketball	G.28, H.2
470043	Intercollegiate Athletics - Women's Tennis	G.28, H.2
470038	Intercollegiate Athletics - Women's Track	G.28, H.2
477014	Intercollegiate Athletics Fee	G.20, H.3
550039	Interest on Current Restricted Funds	J.2
310085	Interest on Designated Funds	G.4

Cost Center	Description	Page #
310184	Internal Audit	G.1, G.24
312094	Internal Revenue Sharing	G.4
320034	Internal User Fees	F.1
313367	International Admissions	G.10, G.29
317103	International Ed Fee	G.9, G.20
310015	International Education Financial Aid	G.8
310203	International Recruitment and Development	G.8, G.20, G.29
310202	International Student Service Incidental Fee	G.8, G.20
310209	International UG Student App Fee	G.10, G.20, G.29
560523	Intl-Siawe Endowed Scholarship	J.4
311623	INTS Maintenance & Operation Expense	G.2, G.25
200338	INTS Salaries	E.14
310234	Involvement and Engagement	G.8, G.23, G.29
311794	IRP VPR Awards	G.7, G.28
311353	IRT Inst for Research Tech	G.7, G.28
560177	Irving Healthcare Found/Baylor	J.18
313282	IT Campus Oper - IDC	G.3
470176	IT Campus Oper - Technology	H.1
560881	IUS-DR. PAUL GEISEL ENDOWMENT	J.7
560769	J Ron Young Endowed Scholarship	J.3
560246	J.D. Boone Endowment Fund	J.20
560038	Jack & Ruth Davis Athletic Fund	J.3
560113	Jack Evans Sr Leadership Scholar	J.7
560232	Jack Fitzer Endowed Scholarship	J.11
560055	Jack Marquis Scholarship-Earn	J.19
560101	Jack R Woolf Endowment Scholar	J.11
560051	Jack Thomas & Janice N Holmes	J.15
560832	JACQUALYN A FOUSE ENDOWED SCHO	J.10
560731	James A & Nancy V Wood Eng Endow	J.17
560562	James D Spaniolo First Gen Sch	J.5
560380	James L Horwitz Physics Scholar	J.20
360085	James Minnie Edmonds Schol End	G.10
560228	James V Leggett Jr Ath Scholar	J.3

Cost Center	Description	Page #
560188	James W. Mitchell Endowed Scholar	J.11
560383	Janet & Michael Greene Endow Profess	J.12
560358	Janet & Mike Greene Endow Eng Scholar	J.12
560761	Janet Gober Spirit Award End MAE	J.14
560765	JE Miller Machine Design Endow	J.14
560666	Jean Ashwill Leadership Award	J.19
560295	Jeane Gibbs Endowed Nursing Scholar	J.18
560275	Jeanneane Cline-Keene Endow Scholar	J.18
560219	Jeannette Coburn MSSW Endowment	J.21
560469	Jeff & Brenda Slate Endow Grad	J.8
360103	Jeff Butler/Matt Russell Scholar	G.9
560306	Jeffrey A Leuschel Endowed Scholar	J.16
560015	Jenkins and Virginia Garrett Chair	J.15
310018	Jenkins Garrett Professorships	G.1, G.25
560705	Jennifer Gray PhD Nursing Scholar	J.19
560706	Jennifer Hoa Nguyen Memorial Scholar Bi	J.13
560879	JERRY & LUCY MEBUS GRAD FLW	J.6
560406	Jerry Lewis & Michael S Fuller	J.4
560286	Jhang S Moon Endowed Scholarship	J.16
560463	Jillian M Smith Prof Family Vi	J.21
560844	JIM & NANCY ASHWORTH EARLY LEA	J.10
560828	JIM & NANCY ASHWORTH ENDOWED	J.9
560767	Jim Milan Endowed Jazz Fund	J.17
560676	Jimmy & Cathy Campbell Endowment	J.9
560048	Joan M McCrea Memorial Fund	J.7
560379	Joanne Harris Endowment	J.16
560040	Joe J Rady Scholarship Fund	J.11
560171	Joe J. Rady Stud Award & Trvl	J.11
560066	Joe R Martin Scholars Program	J.11
560829	JOHN & JANE AVILA ENDOWED SCH	J.9
560817	JOHN & KAREN LANIGAN END SCH	J.9
560129	John A Gardner Family Math Scholar	J.19
560576	John and Louise Schira Fellow	J.19

Cost Center	Description	Page #
560291	John Augusta JJ Johnson Memorial	J.12
560727	John Berry Rogers Endow Scholar Fund	J.4
360325	John Dycus & Shorthorn Scholar Endow	G.9
560325	John Dycus & Shorthorn Scholar Endow	J.4
560058	John Edward Thurman III Memorial	J.7
560594	John Fry Endowed Scholar in Phys	J.21
560296	John H Matthys P.E. Scholarship	J.12
560131	John J. Haynes Endowed Scholar	J.11
560115	John L Goolsby Leadership Scholar	J.8
560445	John L Mancini Scholarship Fund	J.12
560039	John M Goodwin Endow Scholarship	J.11
560640	John Merrill Endow Prof Consult	J.9
560140	John P. Ryan Endowed Scholarship	J.8
560604	John Priest Family Endowed Scholar	J.13
560056	John R Lewie Undergrad Scholar	J.5
560189	John S. Schuchman Scholarship	J.11
560173	John T. Murchison Endowed Scholar	J.20
560875	JOHN W JACKSON, JR ENDOWED SCHO	J.6
560841	JOSEPH & BARBARA PENSHORN END	J.10
560466	Joseph & Barbara Penshorn Endow	J.16
560336	Joseph & Lucille Hegar Endow Scholar	J.21
560195	Joseph Rosenstein Endowed Research	J.8
560035	Josephine Porter Endowment	J.19
560430	Josie Lu O'Quinn Nursing Scholar Endow	J.18
360755	Jostens Professorships	G.3
560755	Jostens Professorships	J.1
560256	Joyce Thompson Hall Endowed Scholar	J.18
560130	Judith Birmingham Scholar Endowment	J.21
560488	K Rajeshwar & R Krishnan Grad	J.1
560437	K&C Weiss Industrial Eng Scholar	J.12
560022	Kaiser Permanente Lect In HIth	J.17
560751	Kalpana Chawla Endowed Scholar	J.14
470085	Kalpana Chawla Hall	G.21, H.1
		,

Cost Center	Description	Page #
560178	Kannan Memorial Scholarship Endow	J.20
560190	Karan Harbison Endowed Scholar	J.11
560721	Karbhari Endow Scholar Lady Movin Mavs	J.4
360716	Karl M Petruso Scholarship	G.3
560311	Kate Shropshire Graduate Nursing	J.18
560186	Katherine M. Horstmann Endowment Scholar	J.8
560766	Kathryn Daniel Gero Grad Fel	J.19
560395	Kathryn Head Scholarship Endow	J.1
560192	Kauth Mem Golf Scholarship Endowment	J.3
560866	KAY TILLER SCHOLARSHIP FUND	J.6
560821	KEITH & CISSIE CARGILL END SCH	J.9
560461	Keith Crandell Speaker Series	J.20
560420	Kelcy Warren Graduate Fell	J.12
560251	Kent Gardner Endowed Scholarship	J.4
560579	Kewal J Gupta Award Fund Endowment	J.6
320002	Key Control	F.1
310649	Key Control	G.3, G.25
200026	Key Control Shop	E.29
550252	Keyboard Division	J.14
313298	KINE - New Initiatives	G.17
312067	Kine - Public Health	G.16
318118	KINE Acad Part Invoice Pmts	G.17
313118	Kine-A/O Accelerated Online MBA	G.17, G.21
560531	KINE-Nagy Family Endowment	J.19
313518	KINE-National Academy Faculty	G.17, G.33
200151	Kinesiology	E.11
370001	Kinesiology Research Salaries	G.17, G.33
560009	Kuemmerlein Lecture Series In	J.7
560197	Kyba-Smith Nursing Endowed Scholar	J.18
560606	L. Clemons Teach Future Endowment	J.21
200351	Landscape Arch - Dean	E.9
200352	Landscape Arch - Dean's Unallocated	E.10
314142	Landscape Arch - Dept M&O	G.11, G.30

Cost Center	Description	Page #
200503	Landscape Arch - E&G Salaries	E.10
200504	Landscape Arch - E&G Salaries	E.10
560869	LANDSCAPE VISITING CRITIC /LEC	J.6
317081	Late Reg Fees-Enroll Mgmt	G.10, G.21
560728	Latham Family Endowed Scholar	J.17
560403	Laura Cumbie Memorial Scholars	J.16
560076	Laura Goodnight Poor Endowed	J.11
560324	Laurie & Paul Paulus Endow Scholar	J.20
550096	Lawrence E Baker Memorial Scholar	J.19
560623	Lawrence Family Endowment	J.13
560121	Lawrence Schkade Endowed Fellow	J.8
560422	Lawrence W Stephens Endowment	J.12
200005	Leadership and Service Staff	E.13
310240	Leadership Center	G.8, G.23, G.29
550225	Leadership Center Gift Account	J.4
310262	Leadership Gifts	G.7, G.27
560156	Lee and Gloria Rorex Memorial	J.8
315143	Legal Fees	G.1, G.24
560294	Leslie & Ari Boldizar Endow Scholar	J.18
560701	Leuschel Endowment Film	J.17
551292	LGBTQ+ Scholarship	J.4
314038	LGBTQPlus Outreach Program	G.9, G.23
560529	LIBA-Newy Scruggs Endow Student	J.16
200086	Liberal Arts - Dean's Unallocated	E.3
200069	Liberal Arts - Support Service	E.1
560105	Liberal Arts Scholarship Endow	J.15
313405	LIB-OER Funds	G.9
310687	Library - Lost Books and Operation	G.9, G.21
200164	Library - Operations	E.18
311640	Library A&D Materials	G.9
311639	Library A&D Serials	G.9
560778	Library Endow Supporting COB	1.5
310682	Library Fees	G.9

Cost Center	Description	Page #
310685	Library Fines	G.9, G.21
550622	Library Gifts	J.4
311080	Library Indirect Cost Recovery	G.9
310683	Library Service Fee	G.9, G.29
317107	Library Service Fee	G.9, G.20
310080	License and Royalty Income	G.4, G.26
560712	Liddell Family Endowed Scholarship	J.17
560133	Lila B. Hagins Scholarship Fund	J.21
560822	LINDA F BURKET ENDOWED SCHOLAR	J.9
560301	Linguistics & TESOL Alumni Endowment	J.16
200081	Linguistics and Tesol	E.2
310359	Linguistics and Tesol	G.15, G.32
560641	Lisa & Jeff Smith Endowed Scholar	J.13
560159	Lloyd Carr Taliaferro Mem Sch	J.15
560510	Lloyd Clark Journalism Scholar	J.16
560410	LM Missiles & Fire Con Grad Fe	J.12
100	Local - Instruction	1.1
200	Local - Research	1.1
300	Local Public Service	1.1
550601	Lockheed Martin Aeronaut Sch Fund	J.1
550368	Lockheed Martin Faculty, Student	J.7
560222	Lockheed Martin Scholarship Endow	J.10
560838	LOCKHEED MARTIN-GOOLSBY END SC	J.10
560600	Lt Col R Andrae Memorial Endowment	J.16
560474	Lucinda (Cyndy) K Carver Mem	J.8
560614	Lucretia C Cochran Dar Endow Scholar	J.17
560860	LUCY_HENRY BILLINGSLEY RES END	J.6
560351	Luna Ruth Tinker Keyboard Scholar	J.16
360100	Luther Wayne ODOM Scholarship	G.2
560100	Luther Wayne Odom Scholarship	J.1
560786	M and R Priest Family End Scholarship	J.14
560657	M G Purgason Research Fund	J.21
560602	M&B Carroll Endowed Faculty Fell	J.13

Cost Center	Description	Page #
310279	M&O Salary University Communications	G.7, G.27
313104	MAE Course Fee	G.13, G.21
312099	MAE EDT Salary Funds	G.13
315112	MAE Growth Funds	G.14, G.31
320022	MAE Machine Shop	F.1
310504	MAE Research Account	G.13, G.31
560550	MAE-Arnold E Petsche Ctr Auto	J.13
560548	MAE-Lawrence Stephens Awards	J.13
560549	MAE-MAE Chair's Discretionary	J.13
560689	Mahmalji Scholarship	J.9
200050	Mail Service	E.24
200111	Management	E.6
310474	Management	G.11, G.30
310476	Management Enhanced Designated Tuition	G.11
315151	MANA-Growth Funds	G.30
313052	Marching & Concert Band Camp	G.15
560680	Marie & Bill Sampson Endow Scholar	J.13
560568	Marie Cope Endowed Scholar	J.19
560305	Marie L Kauth Endowment Fund	J.4
560675	Mark & Selma Permenter Endowment	J.5
560772	Mark and Brenda Perkins Sch End	J.14
560707	Mark D. Hixson Scholarship	J.9
200107	Marketing	E.6
310466	Marketing	G.11, G.30
310467	Marketing Enhanced Designated Tuition	G.11
310274	Marketing Projects	G.7, G.27
315150	MARK-Growth Funds	G.30
560363	Martin, Julia & Dale Pre-Dental	J.20
560398	Marvin & Shirley Applewhite Scholar	J.3
560154	Marvin Butch McBroom Endowed Scholar	J.3
560468	Mary Aline Baker Haden Endow Scholar	J.12
560134	Mary Ellen Wyers Scholarship	J.17
560370	Mary Frances Baker Buckler CRN	J.18

Cost Center	Description	Page #
560102	Mary Frances Reel Scholarship	J.15
560128	Mary Jean Mackenzie Scholarship	J.17
550595	Mary Lynn Crow Endowment	J.10
310371	Masters Cohort	G.15, G.32
370009	Mat Sci Eng Research Salaries	G.14, G.31
200124	Material Science Engineering	E.8
310555	Material Science Engineering	G.13, G.31
313900	Math GTA Tuition Scholarships	G.18, G.33
200391	Math GTA/Adjunct/Faculty	E.5
313523	Math Strategic Initiative	G.18, G.33
360760	Math Student Scholarship Faculty Research	G.18
200094	Mathematics	E.4
310419	Mathematics	G.18, G.33
560424	Mathematics Academic Excellence	J.20
311444	Mathematics Emporium	G.18
470175	Mav Express	G.21, G.25, H.1
313303	Maventure Camp	G.9
313182	Maverick Advantage	G.8, G.28
313201	Maverick Advantage Service	G.29
313203	Maverick Advantage Service-FLC	G.29
313193	Maverick Advantage-Career	G.8, G.29
313194	Maverick Advantage-FLC	G.8, G.29
313192	Maverick Advantage-OIE	G.8, G.29
313358	Maverick Advantage-Provost	G.2, G.25
560484	Maverick Parent & Family Assoc	J.4
470088	Maverick Stadium	H.2
560582	McCallum Endowed Scholarship	J.16
370004	Mech and Aero Eng Research Salaries	G.14, G.31
200118	Mechanical and Aerospace Engineering	E.7
310503	Mechanical and Aerospace Engineering	G.13, G.31
560243	Mechanical Engineering Endow Scholar	J.11
310844	Mechanical Engineering Research	G.13
560330	Medical City & Med City Children	J.18

Cost Center	Description	Page #
200125	Medical Imaging and Diagnostic	E.19
477015	Medical Services Fee	G.20, H.3
560399	Meister Family Endowed Scholar	J.12
560639	Merrill Endowment Fin & Real Estate	J.9
560779	Meyyur Sojar End Fellowship	J.14
313903	MGMT Strategic Initiative	G.30
560546	MGMT-Management PhD Alumni Doc	J.8
560506	Michael & Amy Bull Endowed Grad Fe	J.8
560815	MICHAEL & SUSAN GASTON END SCH	J.9
560139	Michael A. Reilly Endowed Scholar	J.8
560748	Michael and Wanda Ray COS Conf Awd End	J.21
560326	Michael B & Wanda G Ray Scholar	J.20
560618	Michael Clock Endowed Graduate	J.9
560704	Michael G Purgason Endowment	J.17
560685	Michael L & Mary Lee Hodge	J.9
560827	MICHAEL R BAYLOR ENDOWED SCHOL	J.9
560065	Mid-Cities Assc of CPA's Endowment	J.7
560431	Mike & Esther Farhat Endow	J.3
560626	Mike and Cris Crownover Endowment	J.9
560354	Mike Baylor Grad Fellow	J.8
560725	Mike Edwards Endowment for COB	J.9
560435	Mike West Emerg Tuition Assist	J.1
310374	Military Science	G.15, G.32
200085	Military Science and Tactics	E.3
310376	Military Science Telephone Calls	G.15, G.32
560266	Mind, Brain & Education Endowment	J.10
560717	Minerva Rodriguez Endowed Scholar	J.6
500200	Minor Improvements	G.26, K.1
314057	MLTCLT AFF-Maverick Advantage	G.9, G.29
200074	Modern Languages	E.1
310322	Modern Languages	G.14, G.32
313312	Modern Languages-Advisor Salaries	G.15, G.32
313530	Modern Languages-Strategic Initiatives	G.16, G.32

Cost Center	Description	Page #
313795	MODL Instructional Support	G.16, G.32
560853	MOJY HADDAD ENDOWED SCHOLARSHI	J.6
560018	Moncrief-O'Donnell Chair For A	J.3
560754	Morgan Endowed Grad Fellowship	J.9
560436	Morgan Woodward Endowed Professor	J.16
320006	Motor Pool	F.1
550217	Movin' Mavs Gift Account	J.4
313902	MRKT Strategic Initiative	G.30
313008	MSE - EDT - Salaries Only	G.13
320025	MSE Characterization Ctr Mat	F.1
315108	MSE Growth Funds	G.14, G.31
310550	MSE Research Account	G.13, G.31
560693	MSMR Alumni Assoc Scholar Endowment	J.9
318617	MSN Nurs Acad Partner Invoice	G.17
310243	Multicultural Affairs	G.8, G.23, G.28
560787	Muriel Yu Endowed Scholarship	J.21
560221	Murray C & Nona Poston Journal	J.15
313833	MUSI Instructional Support	G.16, G.32
200073	Music	E.1
310310	Music	G.14, G.32
550244	Music	J.14
310314	Music - General Use	G.14, G.32
310313	Music Course Specific	G.14, G.20
360180	Music Endowment	G.16
550249	Music Jazz Division	J.14
550247	Music Vocal Arts Division	J.14
313424	Music-Advisor Salaries	G.16, G.32
560023	Myrna R Pickard Fund	J.17
560162	N. Central Region-TWUA Scholar Endow	J.20
560783	Nai Yuen Chen Fund Endow	J.14
560153	Nakamura Memorial Prize In Lin	J.15
550874	Named Annual Scholarships	J.7
560455	Nancy & James Schaefer Nursing	J.18

Cost Center	Description	Page #
560874	NANCY AND EDWARD OVERMAN FLSHP	J.6
560132	Nancy C Sommerman Memorial Scholar	J.1
360132	Nancy C Sommerman Memorial Scholarship	G.2
560320	Nancy P & John G Penson Endow Pr	J.20
320026	NANOFAB Center Recharge Account	F.1
470111	NANOFAB Income Account	H.3
200169	Nanofab Laboratory	E.19
560629	Nathan and Marie Cedars Endow	J.1
560679	Nationwide Faculty Fellow	J.1
560700	Nazneen Mayadas Grad Fellow	J.21
470161	NCAA Student Athlete Success	G.28, H.2
560083	Nettie C Hill Memorial Scholar	J.5
560237	Neva McMurry Riedel Journalism	J.15
310193	New Student Courses	G.1, G.24
310201	New Student Courses	G.23
200032	New Student Courses Salaries	E.26
560684	NIADA Endowment	J.9
560502	Nikolai Stelmakh Outstanding Scholar	J.13
560565	NOOYI Endowed Dist Chair	J.13
560043	North Amer Foundation Scholars	J.11
560231	Novelle Dickey Endowed Scholar	J.18
260000	NRUF-Texas Tier 1 Research	E.21
560135	NTAC Scholarship Brick Walk	J.5
313639	NTGC North TX Genomics Ctr Ops	G.7
313641	NTGC Salaries	G.8. G.28
313888	NTGC Salaries	G.7, G.28
318619	Nurs UG Acad Part Invoice Pmt	G.17
560554	NURS-April Elizabeth Gillespie	J.19
560556	NURS-Emma Allison Morey Nursing	J.19
560555	NURS-Florence Dora Snowden Ros	J.19
318302	NursGR RN-FNP Acad Part Invoice Pmt	G.17
370012	Nursing - GRAD Research Salaries	G.17, G.33
370011	Nursing - UG Research Salaries	G.17, G.33

Cost Center	Description	Page #
311467	Nursing Academic Partnership FNP Program	G.16, G.21
311466	Nursing Academic Partnership RNMSN	G.16, G.21
313299	Nursing Acd Part Adult Gero NP	G.17, G.21
313074	Nursing Acd Part DNP	G.16
313300	Nursing Acd Part DNP	G.17, G.21
313075	Nursing Acd Part Pediatric NP	G.16
313301	Nursing Acd Part Pediatric NP	G.17, G.21
313073	Nursing Acd Partnership Adult Gero NP	G.16
560151	Nursing Advanced Practice Endow	J.18
560149	Nursing Alumni Endowed Scholar	J.18
313079	Nursing Ctr for Res Support	G.16
370010	Nursing Dean Research Salaries	G.17, G.33
310604	Nursing Distance Education	G.16, G.21
313091	Nursing Enrollment Support	G.17, G.33
313086	Nursing GR Acad Part FNP PRG	G.16
313302	Nursing GR Acad. Part RN-FNP	G.17, G.21
313080	Nursing Grad Acad. Part MSN	G.16
313090	Nursing Grad Program Support	G.16, G.33
313980	Nursing Grad Strategic Initiatives	G.17, G.33
200382	Nursing Graduate	E.11
315139	Nursing Graduate EDT	G.17
313087	Nursing Smart Hospital - Support	G.16, G.33
313081	Nursing UG Acad. Part BSN	G.16
313082	Nursing UG Acad. Part RN - BSN	G.16
313089	Nursing UG Program Support	G.16, G.33
313979	Nursing UG Strat Initiatives	G.17, G.33
315138	Nursing Under Graduate EDT	G.17
200381	Nursing Undergraduate	E.11
560553	NURS-Moritz Chair in Geriatric	J.19
560557	NURS-Ruby Dean Endow Scholarship	J.19
200043	Office for Students with Disabilities	E.27
310246	Office for Students with Disabilities	G.8, G.23, G.29
550227	Office for Students with Disabilities	J.4

Cost Center	Description	Page #
311803	Office Grant and Contracts	G.7
200018	Office of Budgets and Planning	E.23
200022	Office of Human Resources	E.23
320014	Office of Information Technology	F.1
200047	Office of Institutional Research and Planning	E.24
200036	Office of International Education	E.26
550051	Office of International Education	J.3
200340	Office of Legal Affairs - Salary	E.24
311653	Office of Legal Affairs-M&O	G.1, G.24
200367	Office of Regulatory Services	E.25
311802	Office of Regulatory Services IDC	G.7
310708	Office of Research Administration	G.7, G.28
200189	Office of Sponsored Projects Grants and Contracts	E.14
200037	Office of Student Enrollment Services	E.26
310206	Office of Student Enrollment Services	G.9, G.29
200406	Office of Sustainabil ty	E.25
310181	Office of Sustainabil ty	G.3, G.25
200003	Office of the Provost	E.23
310013	Office of the Provost	G.1, G.25
200020	Office of VP for Administration	E.23
313893	Office Undergrad Res Ops & IDC	G.8
550235	Official Occasions	J.2
550012	Official Occasions Provost	J.1
550042	Official Occasions VF Admin	J.2
550038	Official Occasions VF Business Affairs	J.2
550231	Official Occasions VP Development	J.2
550046	Official Occasions VP Student Affairs	J.3
550052	Official Occasions VP Student Enrollment	J.5
313570	OIC-IDC	G.7
200399	OIC-Personnel	E.15
310205	OIE Case Management Service	G.8
313275	OIT Application Development	G.6
313259	OIT BTS Administration	G.5, G.26

Cost Center	Description	Page #
313260	OIT BTS Operations	G.5
313256	OIT Business Analysis	G.5, G.26
313279	OIT Business Process Mgmt	G.6, G.27
313634	OIT Continuous Improvements	G.6, G.27
313252	OIT Desktop	G.5, G.27
313278	OIT Digital Product Innov&Dev	G.6, G.27
313274	OIT EIR Accessibility	G.6, G.27
313271	OIT Electronic Information Svc	G.5, G.27
313957	OIT Endpoint Management	G.6, G.27
313257	OIT Enterprise App Support	G.5, G.27
313276	OIT Enterprise Content Mgmt	G.6, G.27
313273	OIT Enterprise Data Services	G.5, G.27
313272	OIT Enterprise Web Services	G.5, G.27
313636	OIT HelpDesk	G.6, G.27
313250	OIT Instructional Tech Service	G.5. G.27
313262	OIT IO Administration	G.5, G.27
313266	OIT IO Operations & Analytics	G.5, G.27
313933	OIT IO System Operations	G.6, G.27
313267	OIT IO Systems	G.5, G.27
313265	OIT Network Infrastructure	G.5, G.27
313255	OIT OCI Communication	G.5, G.27
313635	OIT OCI Knowledge Services	G.6, G.27
313246	OIT OCIO Administration	G.5, G.26
313248	OIT OCIO Governance	G.5
313247	OIT OCIO IT Finance & HR	G.5, G.26
313249	OIT OCIO Procure Vendor Mgmt	G.5, G.26
313251	OIT Pharos Printing	G.5
313277	OIT Project Management	G.6, G.27
313270	OIT Research Computing	G.5, G.27
313269	OIT Research Computing Admin	G.5
313268	OIT Security & Identity	G.5, G.27
313258	OIT Student Info Sys Development	G.5, G.27
313242	OIT VP Administration	G.5, G.26

Cost Center	Description	Page #
310113	On Time Graduation Tuition Reduction	G.4, G.26
560308	O'Neill Graduate Teaching Assi	J.16
560257	Optimist Club of Arlington Tx Scholar Endow	J.3
313792	ORS-Des Export Control POS	G.28
550617	OSHA Oil & Gas Safety Conference	J.2
310023	Out of State Distance Education Revenue	G.20
310019	Outreach Initiatives	G.9
311865	Outreach Program	G.6
550015	Outreach Services Special Occasion	J.5
200506	PA & Planning E&G Salaries	E.11
200507	PA & Planning GRA/GTA Salaries	E.11
314146	PA and Planning Dept M&O	G.11, G.30
560278	Palaniappan / Solum Endowment	J.12
314148	PAPL MPA AP Program	G.11
560801	Parekh Kaila Arch Sch Endow	J.6
200044	Parent and Family Center	E.27
550229	Parent and Family Gift Account	J.4
310252	Parent Initiative	G.8, G.23, G.29
470126	Parking Garages - College Park	H.1
409601	Parking Lots and Facilities	K.1
470021	Parking Services	G.21, H.1
200007	Part Time Faculty Enrollment Management	E.14
560776	Pat Brandenburg Endowment	J.1
560318	Patricia Anne Kern Memorial Scholar	J.18
560611	Patricia Deere Endowed Scholarship	J.6
560646	Patricia Sinclair Tyler Award	J.17
560622	Patrick Joyce Wyers Endow Scholar	J.19
560876	PAUL GEISEL ENDOWED SCHOLARSHI	J.6
200021	Payroll Services	E.23
310158	Payroll Services	G.4, G.26
314108	PD Hosted Training	G.4
314109	PD Training and Travel	G.4
313867	PD-Recruiting and Training	G.3, G.25

Cost Center	Description	Page #
318301	Ped NP Acad Part Invoice Pmt	G.17
560699	Peggy E Swanson Chair	J.9
312082	Persistence Help Desk	G.10, G.30
310730	Personnel Account	G.7, G.28
560146	Peter G. Gaupp Endowment	J.21
560072	Petroleum Accountants Endowed	J.7
560810	Pettinger Fellowship	J.14
310681	Pharos Income	G.9
560343	Phi Kappa Phi Student Awards	J.1
560218	Philip Barnard Endowed Scholar	J.8
560414	Philip Cohen & Elaine McMillan	J.16
560517	Phillip & Carolyn Evanson Res	J.18
560214	Phillip Lynn Hall Endowed Scholar	J.15
200077	Philosophy	E.2
310341	Philosophy	G.15, G.32
310684	Photographic Services	G.9
313945	PHYS GTA Tuition Scholarships	G.18, G.34
200095	Physics	E.4
310429	Physics	G.18, G.33
310924	Physics - Indirect Cost Recovery	G.18
200392	Physics GTA/Adjunct	E.5
320038	Physics Machine Shop Services	F.1
310430	Physics Research Account	G.18, G.34
370018	Physics Research Salaries	G.19, G.34
313505	Physics Strategic Initiative	G.18, G.34
560634	Pickett Professorship Endowment	J.13
560573	Pitman Roberts Endowed Scholar	J.16
310433	Planetarium	G.18
560404	Planetarium Endowment At UT Arl	J.20
560234	Planetarium Gift	J.20
312108	Planned Additions - Academic Support	G.5, G.26
312107	Planned Additions - Instruction	G.5, G.26
310261	Planned Giving	G.7, G.27

Cost Center 200353	Description Planning Arch - Dean	Page #
200353	Planning Arch - Dean's Unallocated	E.10
317096	Pledged Student Union Fee	E.10
315102	Police - Designated Tuition	G.4, G.20, G.35
315102	Police Communications	G.4, G.25
314099	Police Department - Admin	G.4, G.25 G.3
313868	Police Dept-CID Unit.	G.3, G.25
313866	Police Dept-Memberships	G.3, G.25
314098	Police Officer M&O	G.3
314096	Police Services	G.3
550264	Political Sci Chair's Disc Fun	J.14
200075	Political Science	E.2
310329	Political Science	G.15, G.32
313313	Political Science-Advisor Salaries	G.15, G.32
313796	POLS Instructional Support	G.32
560530	POLS-Irving O Dawson Scholarship	J.16
313892	POLS-Strategic Initiative	G.16, G.32
317082	Post Census Reg Fee Enroll Mgmt	G.10, G.21
470169	Post Season Travel	G.28
560681	Potvin BE Faculty Endow Fund	J.13
560661	Potvin Endowed Chair	J.13
311674	PPG Program Income	G.6
551002	Pre-Law Center Gift	J.14
312117	President Faculty Hiring	G.5
550009	President's Discretionary Fund	J.1
550888	President's Fund for Excellence	J.1
313508	President's National Academy Clearing	G.2, G.25
200001	President's Office	E.23
310003	President's Office	G.1, G.24
310004	President's Office Special	G.1, G.24
550111	President's Scholarship Fund	J.1
100	Private - Instruction	1.1
300	Private - Public Service	1.1

Cost Center	Description	Page #
200	Private - Research	1.1
316201	Product Management	G.6, G.26
560603	Prof A Haji-Sheikh Endowment	J.13
560735	Prof Beatrice Wright Endowment	J.17
560097	Prof Paul M Cunningham Endowed	J.11
560483	Prof R Slaughter & N Cox Memorial Endow	J.16
560715	Prof Wen Chan Endowed Scholar	J.13
560182	Prof. Dayle M Clark Endowed Scholar	J.11
315104	Professional Development and Alumni Relations	G.7, G.28
310647	Professional Development Insti	G.2
310174	Property Management Operating Services	G.4, G.26
320009	Property Management Services	F.1
200398	Property Mgmt Operating	E.29
310716	Provost - Indirect Cost Recovery	G.2
314044	PRV A&P Salary Reserve Pool	G.2, G.25
313899	PSYC GTA Tuition Scholarships	G.18, G.33
200393	Psyc GTA/Adjunct	E.5
313865	PSYC Strategic Initiative	G.18, G.33
200096	Psychology	E.4
310441	Psychology	G.18, G.33
370019	Psychology Research Salaries	G.19, G.33
311934	PSYC-Royalty Payments	G.18
560011	Public Accounting Prof Endowment	J.7
314100	Public Safety Officers	G.4
315120	Public Safety Officers	G.4, G.25
310678	Public Works Institute	G.6
500100	Purchase of Land and Buildings	G.26, K.1
200024	Purchasing Office	E.23
310178	Purchasing Services Operations	G.4, G.26
560741	Quinn Family Nursing Schol End	J.19
560719	Rajeev & Ritu Malik Endow Scholar	J.6
560416	Ralph H Rodick Sr Mentoring	J.20
560718	Ram Lal Seekri Endowed Scholar	J.6

Cost Center	Description	Page #
560825	RANDAL ROSE ENDOWED SCHOLARSHI	J.9
560730	Raul & Kerry Gonzalez Endow Scholar	J.6
560377	Raul Medina Bobadilla Endow Scholar	J.10
560067	Ray Ayres Scholarship Fund	J.7
560763	Raymond Matthews Endowed Schol	J.3
560225	Rebecca Wright Memorial Scholar	J.10
477012	Recreational Facilities Fee	G.20, H.3
313484	Recruiting-Go Centers	G.10
310211	Recruitment Publications	G.10, G.29
311082	Recycling Program	G.3
310067	Regulatory Services Operations	G.7, G.28
311795	REP VPR Awards	G.7, G.28
313889	Research Admin Personnel DES	G.8, G.28
200407	Research Admin Personnel E&G	E.25
310719	Research Support	G.7
409612	Reserve for Renewals and Replacements	G.26, K.1
310173	Returned Check Charge	G.4, G.20
560470	Reuben & Mary Taniguchi Grad	J.8
313215	Revature	G.3
560116	Richard & Betty Dennis Scholar	J.8
560880	Richard Cole Memorial Endow	J.7
560865	RICHARD MYRICK LANDSCAPE ARCH	J.6
560520	Richard N Claytor Distinguish	J.20
560170	Richard R. & Nancy Cooper Endowment	J.15
560462	Rim Endowed Scholarship In EE	J.12
560504	RN-BSN Students & Dr Jackie Mi	J.18
318466	RNMSN Acad Part Invoice Pmts	G.17
560442	Robert & Jeanne Isham Endow Spe	J.5
560036	Robert A Welch Chair in Chemistry	J.19
560371	Robert Allen Bobby Lane Memorial Scholar	J.18
560213	Robert and Carol Eberhart Endow	J.11
560760	Robert and Debra Gnuse Endow Scholar	J.14
560347	Robert D Riley Scholarship Endow	J.1

Cost Center	Description	Page #
560762	Robert E Schafrik Endowment	J.3
560386	Robert F McMahon Honor Coll	J.1
560610	Robert Gooch Endowed Chair	J.13
560732	Robert Hower Endowed Scholar	J.17
560084	Robert Leroy Foundation Scholar	J.5
560723	Roemer Next Step Scholarship	J.17
560392	Roger D Goolsby Grad Fell Endow	J.12
560613	Ron & Carrie Maiorano Endow Grad	J.9
560375	Ron & Sherry Howell Endowment	J.18
560490	Ron L Cates Endowed Scholarship	J.13
560818	ROY & BARBARA WILLIAMS END SCH	J.9
560088	Roy & Betty Dulak Endowed Scholar	J.21
560004	Roy Dulak Endowed Professorship	J.21
560673	Roy Mullins Endow Scholarship	J.17
560298	Royce H D'Arcy Music Educ Endowment	J.16
560002	Rudolph Hermanns Endow-Eng Art	J.15
560774	Rudolph Hermanns Excel Endowment	J.1
200163	Rural Hospital Outreach Program	E.22
313225	RVSP/LGBTQA Programs	G.8, G.23, G.29
560007	Ryan Ctr For Urban Land Util	J.7
313814	SA Instructional Support	G.32
550945	SA Student Emergency Fund	J.4
200004	SACS QEP Phase II	E.13
310025	SACS QEP Phase II	G.1, G.25
310671	Safety and Health Education Center	G.6
200049	Salary University Communications	E.24
310104	Sale of Surplus Property	G.4
560319	Sales & Mktg Exec Ft Worth Endowment	J.8
551005	Sales Competition Fund	J.7
560281	Sam Lea Scholarship Fund	J.16
560628	Samuel & Ruth Endow Grad Fellow	J.9
560682	Samuel Quinn Endowed Scholar	J.13
560024	Samuel T Hughes Jr Prof in Nursing	J.17

311791 SCAAC IDC G.	5.7
560809 Scarlett Faculty Fellowship J.2	.21
560069 Scharf Awards J.:	.19
560749 Schira Family Glass Endowment J.:	.17
310218 Scholarships G	6.10, G.29
310572 School of Social Work	6.19, G.34
560526 Scho-Shirlee J & Taylor Gandy J.S.	.5
560525 Scho-Victor H Semos Endowment J.S.	.5
313292 SCIE - Advising Salaries G	6.18, G.34
560534 SCIE-AT&T Uteach Scholarship J.2	.20
560533 SCIE-Bruce & Vicki Tanner Endow J.2	.20
560535 SCIE-Lockheed Martin for Uteach J.2	.21
	6.17, G.34
370013 Science - Dean Research Salaries G	6.19, G.34
550294 Science - Special J.:	.19
	6.17
311695 Science Grad Tuition Asst Pgm G	6.18, G.34
C C C C C C C C C C C C C C C C C C C	.4
•	6.18, G.33
560136 Science/Dean's Excellence Scholar J.:	.20
	6.3, G.25
550095 Selden Leavell Endowed Scholar J.:	.5
	6.2, G.25
	.15
	.14
560300 Shahrzad Amirani Endowed Scholar J.	.4
	.15
560566 Shalyn Al Clark Academic ACH Scholar J.:	.5
	.20
	.18
V/C-4-4-10	6.18
	.21
Shirlee J & Taylor Gandy Scholar Endow	.16

Cost Center	Description	Page #
477155	Shuttle Bus Fee	G.20, H.1
560508	Simmons-Blackwell Endowed Scholar	J.5
313070	Simulation Fee	G.16, G.21
560127	Sjoerd Steunebrink Scholarship	J.5
560467	SKJ Gordian Endowment	J.18
313314	Soci/Anth-Advisor Salaries	G.15, G.32
560003	Social Work Endowment	J.21
370020	Social Work Research Salaries	G.34
200079	Sociology and Anthropology	E.2
310347	Sociology and Anthropology	G.15, G.32
311215	SOCW - Center for African American Studies	G.2, G.24
313968	SOCW Online Course	G.19, G.21
550810	SOCW-Ctr for African American	J.1
313330	SOCW-Prof Liab Insurance	G.19, G.34
560029	Souflee Endowment	J.21
550623	Special Collections	J.4
310626	Special Concessions	G.12
470011	Special Concessions	H.2
310591	Special Concessions - Dean of Architecture	G.11
310284	Special Concessions - Dean of Liberal Arts	G.14
310605	Special Concessions - Dean of Nursing	G.16
310381	Special Concessions - Dean of Science	G.17, G.34
310575	Special Concessions - Dean of Social Work	G.19
310559	Special Concessions - Dean Urban Affairs	G.10
470148	Special Event Parking	H.1
310260	Special Events - VP Development	G.7, G.27
470098	Special Events Facilities Ticketing	G.25, H.1
560489	Spindletop Graduate Fellowship	J.20
560408	Spindletop Undergraduate Scholar	J.20
310238	Spirit Groups	G.8, G.23, G.29
470150	Sponsorships - Partnerships	H.2
313926	SSW Strategic Initiative DEI	G.19, G.34
560709	Stacy Akinyemi Memorial Endow	J.9

Cost Center	Description	Page #
311094	Staff Advisory Council	G.6, G.27
560671	Stan & Jan Agee Pier Endow Scholar	J.13
100	State - Instruction	1.1
300	State - Public Service	1.1
200	State - Research	1.1
310425	Statistical Consulting Lab - Math	G.18
317077	Stdnt Serv Fee Student Affairs	G.9, G.20, G.23
560515	Steffen Palko Endowed Grad Fellow	J.10
560209	Stephen Bernfeld Scholar Endow	J.20
560713	Stephen C Robb Scholarship	J.13
560104	Stephen T Kugle Endowed Scholar	J.11
560230	Stephen Underwood Endowment Fund	J.11
560046	Steve Macko Memorial Endowment	J.3
560662	Stevie Irwin Endowed Scholarship	J.19
360160	Stewart/Harding Endowment Fund	G.9
313318	Strategic Initiatives - ISOM	G.30
313528	Strategic Initiatives-COEd	G.12, G.31
313069	Strategic Inst. Reserve Pool	G.2, G.25
560665	Stuckler Family Endowed Scholar	J.1
310239	Student Activities Main	G.8, G.23, G.29
310230	Student Affairs	G.8, G.23, G.28
200396	Student Business Services	E.25
310159	Student Business Services	G.4, G.26
310232	Student Conduct	G.8, G.23, G.29
310231	Student Congress Computing and IT	G.8
310207	Student Enrollment	G.9, G.29
200038	Student Financial Aid	E.26
310213	Student Financial Aid	G.10, G.29
560507	Student Found Sophomore Scholar	J.5
310248	Student Governance Main	G.8, G.23
477013	Student ID Card Fee	G.20, H.1
550230	Student Life Fund	J.4
311775	Student Money Management Center	G.4, G.26

Cost Center	Description	Page #
312037	Student Organization Office	G.8, G.23, G.29
310251	Student Orientation Programs	G.8, G.20
360041	Student Property Deposit Scholarship	G.10
470032	Student Publications	G.23, G.29, H.3
560087	Student Publications Scholarship	J.4
310212	Student Recruitment	G.10, G.29
560868	STUDENT SCHOLARSHIP ENDOWMENT	J.6
313891	Student Transition Programs	G.9, G.23, G.29
551272	Students Food Pantry-Gifts	J.4
560781	Sue Mosby Music Scholar Endow	J.17
314151	Summer Camp-Libraries	G.9
470094	Summer Camps	H.1
551012	Summer Jazz Camp	J.14
550250	Summer Strings Camp	J.14
310228	Supplemental Instruction M&O	G.1, G.24
200041	Supplemental Instruction Program	E.14
560453	Suzanne & Robert Montague Plan	J.20
560179	Suzanne J. Katsikas Scholarship	J.15
560259	Suzanne Sparvero Memorial Scholar Tex	J.8
360654	SW Endow CAAS Scholarship	G.19
360653	SW Endow CMAS Scholarship	G.19
311750	SW Program Replacement Funds	G.19, G.34
560037	Syed Qasim Professorship	J.11
311187	TART - Drama Productions	G.15, G.32
560042	Taylor Family UTA Pres Scholar	J.5
560632	Teague Chair Endowment	J.17
310355	Tech Lab - Class Support	G.15, G.32
311943	Technology Replacement	G.9
310070	Technology Transfer IP Royalty	G.7
310069	Technology Transfer IP-IDC	G.7
320001	Telecommunications Services	F.1
317083	Telephone Reg Fee-Business Svc	G.5, G.20
560264	Teng Scholarship Endowment	J.20

Cost Center	Description	Page #
470062	Tennis Center	G.28, H.2
560265	Termini Endowed Lectures	J.15
560649	Termini Graduate Fellowship	J.17
560165	Terry J. Witt Endowed Scholars	J.8
200034	Testing Services	E.26
310192	Testing Services	G.1, G.20
560075	Texas Chapter Sawe Scholarship	J.11
311947	Texas Conducting Workshop	G.15
200252	Texas Grant Program	E.30
200045	Texas Hall	E.14
310250	Texas Hall	G.3, G.25
560292	Texas Health Resources	J.18
560342	Texas Instruments Dist Un Chr	J.12
560396	Texas Ventures CS & Eng Endow Scholar	J.12
200242	Texas Work Study Matching	E.27
560332	Thad Smotherman & Alicia Wilke	J.18
560216	The Ann Svihel Memorial Scholar Endow	J.11
560471	The Benny M McCarley Scholar Endow	J.20
560495	The Daniel Kauth Endowed Scholar	J.8
550242	The Gallery at UTA	J.14
560493	The Gerald Saxon Dean's Exc Endow	J.5
560627	The Grubbs Family Endowment Scholar	J.13
560497	The Jerold A Edmondson Res Endow	J.16
560158	The Manuel Gamio Endowment	J.1
560290	The Roy Neu DFW DACA Scholar Endowed	J.12
560851	THE RPGA DESIGN GROUP ENDOWMEN	J.6
560082	The SSC Laboratory Centennial	J.5
313834	THEA Instructional Support	G.16, G.32
313906	THEA Strategic Initiative	G.16, G.32
200083	Theatre Arts	E.3
310365	Theatre Arts	G.15, G.32
311583	Theatre Arts Dance Production	G.15
313315	Theatre Arts-Advisor Salaries	G.15, G.32

Cost Center	Description	Page #
360240	Thomas Dewey Field Jr End For	G.14
560373	Thomas Dewey Field Jr Endowed	J.12
560014	Thomas McMahon Prof In Bus Eth	J.7
310012	Tier One Strategic Initiatives	G.1, G.24
560824	TOM & MARY CRAVENS (WYSONG) HA	J.9
560198	Tom McMahon Memorial Endowed Scholar	J.8
560106	Tom Vandergriff Endowed Scholar	J.15
560683	Tonry/Orr Veterans Endowed Sch	J.19
560059	Tony Litsey Spanish Memorial Scholar	J.15
560092	Tracy Wagner Dwyer Endowed Scholar	J.17
310225	Transcripts	G.10, G.20
470023	Transportation Services	H.1
310663	Transportation Training	G.6
560878	TREY & YELVERTON ENDOW SCH	J.6
560819	TRINITY INDUSTRIES INC END SCH	J.9
560575	Truman Black Endowed Scholar-PH	J.21
550618	TSDOS Conference Gifts	J.2
560152	Tseng Huang Endowed Professors	J.11
560592	TTI Mouser Endowed Scholar	J.13
560464	Tucker-David Endowment	J.5
310214	Tuition Installment Fees - Financial	G.10
200246	Tuition Rebates	E.24
310219	Tuition Set Aside - Grad	G.10, G.29
310220	Tuition Set Aside - Undergrad	G.10, G.29
550578	TX Grad Nurses Scholarship & LO	J.17
560836	TX HLTH RES SCH FD GOOLSBY LEA	J.10
310216	TX Public ED Grant - Non-Resident	G.10
310215	TX Public ED Grant - Resident	G.10
312109	TX Research Inc Program	G.5
560108	U T A Centennial Scholarship	J.5
313493	UAC Advising Market Adjustment	G.2, G.24
470060	UIL Championship Events	H.2
311105	UIL Competitions	G.10

Cost Center	Description	Page #
560711	Uma Datla Endowed Scholarship	J.9
200408	Undergrad Rsrch-Personnel-E&G	E.15
310619	Undergraduate Academic Partnership	G.16, G.21
310208	Undergraduate Application Fee	G.9, G.20, G.29
200039	Undergraduate Recruitment	E.27
200057	Unemployment Compensation Insurance	E.28
560175	United Serv Assoc-Health Care	J.18
313942	Univ Compl-Youth Programs	G.3
310097	Universities Center at Dallas	G.4, G.20, G.26
200157	University Advising Center	E.14
310063	University Advising Center	G.1, G.24
310655	University Advising Center	G.2, G.24
200359	University Analytics	E.14
311730	University Analytics M&O	G.4, G.26
470093	University Board Plan	H.1
470084	University Center	G.25, G.35, H.1
200029	University Compliance Services	E.24
310186	University Compliance Services	G.3, G.25
550016	University Crossroads Education Ctr	J.5
320004	University Dining Services	F.1
470086	University Housing	G.21, H.1
200025	University Police Department	E.29
360212	University Scholars Endowment	G.2
314034	University Studies DES	G.2, G.25
200415	University Studies E&G	E.15
310134	University Sustainability Committee	G.3, G.25
200129	Urban & Regional Affairs	E.9
200131	Urban Studies - Dean's Unallocated	E.9
313550	US Student Application Charge	G.2, G.21
560645	USA Healthcare Grad Fellowship	J.19
360426	UT Arlington Academic Affairs	G.3
560482	UT Arlington Pre-Law Center Endow	J.16
200154	UTA - Fort Worth Campus	E.13

Cost Center	Description	Page #
310223	UTA - Outreach Initiatives	G.10, G.30
360050	UTA Academic Excellence Scholarship	G.10
560750	UTA Alternative Breaks Endow Fund	J.4
560274	UTA Ambassador Scholarship Endow	J.4
560269	UTA Asia Scholarship	J.8
560485	UTA Ctr Structural Eng Res Endow	J.12
310130	UTA Fort Worth Campus	G.3, G.26
310648	UTA Fort Worth Operations	G.2, G.24
550010	UTA Fund	J.1
470067	UTA Health Services	G.29, H.3
560183	UTA Nursing Faculty & Staff Scholar	J.18
310356	UTA Radio	G.15, G.32
313048	UTA Records	G.15
200190	UTA Research Institute (UTARI)	E.22
551065	UTA VBOC	J.7
560429	UTA Volunteers Endowed Scholar	J.4
313340	UTAFW Campus Events	G.2
560752	UTeach Endowment	J.21
200089	UTeach Hale	E.3
310387	UTeach Hale	G.17
312077	UTSI	G.2, G.25
560117	V.T. Hancock/TX Water Utilities	J.11
315134	Veteran Programs	G.9, G.23, G.29
310221	Veteran's Affairs	G.10
560147	Vic Issa Memorial Scholarship	J.15
200013	Vice President for Research	E.23
200030	Vice President for Student Affairs	E.26
310187	Vice President for Student Affairs	G.8, G.28
550254	Viola Division	J.14
560090	Virgina Norman Thurman Endowment	J.17
560030	Virginia & Jenkins Garrett Car	J.4
560452	Virginia & Jenkins Garrett Endow	J.16
310688	Virginia Garrett MAP Collection	G.9

560287 Virginia Head D'Arcy Nursing Scholar 1.18 3111603 VP Development Alumni Relations 6.7, 6.27 200405 VP Diversity, Equity, Inclusion 6.1, 6.24 550037 VP For HR Official Occasions J.2 310074 VP for HUman Resources G.6, G.27 550020 VP for Info Tech Official Occasion J.2 310065 VP for Research - Operations G.7, G.28 313063 VP Institutional Advancement G.7, G.28 550033 VP Research Official Occasion J.3 312116 VP Searches G.5, G.26 200378 VP University Advancement E.25 200370 VPBA Faculty Merit Reserve E.15 311173 VPDev - Development Sal-Other G.7, G.27 313155 VPR IDC Commitments G.7 560010 Wade Endowed Baseball Scholar J.3 560112 Walter Prescott Webb Lecture J.15 560125 Wanda Slagle Scholarship Endow J.20 560125 Wanda Slagle Scholarship Endow J.20 5602	Cost Center	Description	Page #
200405 VP Diversity, Equity, Inc Salary E.25 312120 VP Diversity, Equity, Inclusion G.1 G.24 550037 VP for HR Official Occasions J.2 310074 VP for Human Resources G.6, G.27 550020 VP for Info Tech Official Occasion J.2 310065 VP for Research - Official Occasion J.2 313063 VP Institutional Advancement G.7, G.28 550033 VP Research Official Occasion J.3 312116 VP Searches G.5, G.26 200378 VP University Advancement E.25 200370 VPBA Faculty Merit Reserve E.15 311173 VPDev - Development Sal-Other G.7, G.27 3131155 VPR IDC Commitments G.7 560210 Wale Endowed Baseball Scholar J.3 560212 Walter Prescott Webb Lecture J.15 560215 Walyne Duke Student Leadership J.4 31333 Webb Lectures G.15, G.33 560739 Weiss Family Endow Scholar in IE J.14 470171 W	560287	Virginia Head D'Arcy Nursing Scholar	J.18
312120 VP Diversity, Equity, Inclusion G.1. G.24 550037 VP for HR Official Occasions J.2 310074 VP for HR Official Occasion J.2 310075 VP for Info Tech Official Occasion J.2 310065 VP for Research - Operations G.7, G.28 313063 VP Institutional Advancement G.7, G.28 550033 VP Research Official Occasion J.3 312116 VP Searches G.5, G.26 200378 VP University Advancement E.25 200370 VPBA Faculty Merit Reserve E.15 311173 VPDev - Development Sal-Other G.7, G.27 313155 VPR IDC Commitments G.7 560200 Wade Endowed Baseball Scholar J.3 560215 Wanda Slagle Scholarship Endow J.20 560215 Wayne Duke Student Leadership J.4 310335 Web Lectures G.15, G.33 560739 Weiss Family Endow Scholar in IE J.14 560273 Wendell H Nedderman Endowment J.12 470172 West Campus Parking Garage H.1 470171 West	311603	VP Development Alumni Relations	G.7, G.27
550037 VP for HR Official Occasions J.2 310074 VP for Human Resources G.6, G.27 550020 VP for Info Tech Official Occasion J.2 310065 VP for Research - Operations G.7, G.28 313063 VP Institutional Advancement G.7, G.28 550033 VP Research Official Occasion J.3 312116 VP Searches G.5, G.26 200378 VP University Advancement E.25 200370 VPBA Faculty Merit Reserve E.15 311173 VPDev - Development Sal-Other G.7, G.27 313155 VPR IDC Commitments G.7 560200 Wade Endowed Baseball Scholar J.3 56012 Walter Prescott Webb Lecture J.15 56012 Walter Prescott Webb Lecture J.15 560125 Wayne Duke Student Leadership J.2 310335 Webb Lectures G.15, G.33 560125 Wayne Duke Student Endowment J.12 470172 West Campus Parking Garage H.1 470171 West Campus Parking Gar	200405	VP Diversity, Equity, Inc Salary	E.25
310074	312120	VP Diversity, Equity, Inclusion	G.1. G.24
550020 VP for Info Tech Official Occasion 1.2 310065 VP for Research - Operations G.7, G.28 313063 VP Institutional Advancement G.7, G.28 550033 VP Research Official Occasion J.3 312116 VP Searches G.5, G.26 200378 VP University Advancement E.25 200370 VPBA Faculty Merit Reserve E.15 311173 VPDev - Development Sal-Other G.7, G.27 313155 VPR IDC Commitments G.7 560200 Wade Endowed Baseball Scholar J.3 560112 Walter Prescott Webb Lecture J.15 560215 Wanda Slagle Scholarship Endow J.20 560125 Wayne Duke Student Leadership J.4 310335 Webb Lectures G.15, G.33 560739 Weiss Family Endow Scholar in IE J.14 560727 West Campus Parking Garage H.1 470172 West Campus Residence Hall G.15, G.32 310247 Wheelchair Basketball G.8, G.23, G.29 560168 Wheel	550037	VP for HR Official Occasions	J.2
310065 VP for Research - Operations G.7, G.28 313063 VP Institutional Advancement G.7, G.28 550033 VP Research Official Occasion J.3 312116 VP Searches G.5, G.26 200378 VP University Advancement E.25 200370 VPBA Faculty Merit Reserve E.15 311173 VPDev - Development Sal-Other G.7, G.27 313155 VPR IDC Commitments G.7 560200 Wade Endowed Baseball Scholar J.3 560012 Walter Prescott Webb Lecture J.15 560215 Wanda Slagle Scholarship Endow J.20 560125 Wayne Duke Student Leadership J.4 310335 Webb Lectures G.15, G.33 560739 Weiss Family Endow Scholar in IE J.14 560273 Wendell H Nedderman Endowment J.12 470172 West Campus Parking Garage H.1 470171 West Campus Residence Hall G.21, H.1 313808 WGS Instructional Support G.16, G.32 310247 Wheelchair Basketball G.8, G.23, G.29 560168 Wheelchair Basketball Team Fund J.4 560338 Wier & Assoc Endow Scholar For CE J.12 560070 Wiley F & Bessie T Martin Endowment J.19 560820 WILLIAM A MCWHIRTER END SCHOLA J.9 560821 William L & Martha Hughes Award J.19	310074	VP for Human Resources	G.6, G.27
313063 VP Institutional Advancement G.7, G.28 550033 VP Research Official Occasion J.3 312116 VP Searches G.5, G.26 200378 VP University Advancement E.25 200370 VPBA Faculty Merit Reserve E.15 311173 VPDev - Development Sal-Other G.7, G.27 313155 VPR IDC Commitments G.7 560200 Wade Endowed Baseball Scholar J.3 560011 Walter Prescott Webb Lecture J.15 560215 Wanda Slagle Scholarship Endow J.20 560125 Wayne Duke Student Leadership J.4 310335 Webb Lectures G.15, G.33 560739 Weiss Family Endow Scholar in IE J.14 560273 Wendell H Nedderman Endowment J.12 470172 West Campus Parking Garage H.1 470171 West Campus Residence Hall G.21, H.1 313808 WGS Instructional Support G.16, G.32 310247 Wheelchair Basketball G.8, G.23, G.29 560168 Wheelchair Basketball Team Fund J.4 560820 WILLIAM	550020	VP for Info Tech Official Occasion	J.2
550033 VP Research Official Occasion J.3 312116 VP Searches G.5, G.26 200378 VP University Advancement E.25 200370 VPBA Faculty Merit Reserve E.15 311173 VPDev - Development Sal-Other G.7, G.27 313155 VPR IDC Commitments G.7 560200 Wade Endowed Baseball Scholar J.3 560112 Walter Prescott Webb Lecture J.15 560215 Wanda Slagle Scholarship Endow J.20 560125 Wayne Duke Student Leadership J.4 310335 Webb Lectures G.15, G.33 560739 Weiss Family Endow Scholar in IE J.14 560273 Wendell H Nedderman Endowment J.12 470172 West Campus Parking Garage H.1 470171 West Campus Residence Hall G.21, H.1 313808 WGS Instructional Support G.16, G.32 310247 Wheelchair Basketball G.8, G.23, G.29 560168 Wheelchair Basketball Team Fund J.4 560328 Willey F & Bess	310065	VP for Research - Operations	G.7, G.28
312116 VP Searches G.5, G.26 200378 VP University Advancement E.25 200370 VPBA Faculty Merit Reserve E.15 311173 VPDev - Development Sal-Other G.7, G.27 313155 VPR IDC Commitments G.7 560200 Wade Endowed Baseball Scholar J.3 560012 Walter Prescott Webb Lecture J.15 560215 Wanda Slagle Scholarship Endow J.20 560125 Wayne Duke Student Leadership J.4 310335 Webb Lectures G.15, G.33 560739 Weiss Family Endow Scholar in IE J.14 560273 Wendell H Nedderman Endowment J.12 470172 West Campus Parking Garage H.1 470171 West Campus Residence Hall G.21, H.1 313808 WGS Instructional Support G.16, G.32 310247 Wheelchair Basketball G.8, G.23, G.29 560168 Wheelchair Basketball Team Fund J.12 560338 Wiler & Assoc Endow Scholar For CE J.12 560070 Wilkej F	313063	VP Institutional Advancement	G.7, G.28
200378 VP University Advancement E.25 200370 VPBA Faculty Merit Reserve E.15 311173 VPDev - Development Sal-Other G.7, G.27 313155 VPR IDC Commitments G.7 560200 Wade Endowed Baseball Scholar J.3 56012 Walter Prescott Webb Lecture J.15 560215 Wanda Slagle Scholarship Endow J.20 560125 Wayne Duke Student Leadership J.4 310335 Webb Lectures G.15, G.33 560739 Weiss Family Endow Scholar in IE J.14 560273 Wendell H Nedderman Endowment J.12 470172 West Campus Parking Garage H.1 470171 West Campus Residence Hall G.21, H.1 313808 WGS Instructional Support G.16, G.32 310247 Wheelchair Basketball G.8, G.23, G.29 560168 Wheelchair Basketball Team Fund J.12 560338 Wier & Assoc Endow Scholar For CE J.12 560070 Wiley F & Bessie T Martin Endowment J.19 560328	550033	VP Research Official Occasion	J.3
200370 VPBA Faculty Merit Reserve E.15 311173 VPDev - Development Sal-Other G.7, G.27 313155 VPR IDC Commitments G.7 560200 Wade Endowed Baseball Scholar J.3 560012 Walter Prescott Webb Lecture J.15 560215 Wanda Slagle Scholarship Endow J.20 560125 Wayne Duke Student Leadership J.4 310335 Webs Lectures G.15, G.33 560739 Weiss Family Endow Scholar in IE J.14 560273 Wendell H Nedderman Endowment J.12 470172 West Campus Parking Garage H.1 470171 West Campus Residence Hall G.21, H.1 313808 WGS Instructional Support G.16, G.32 310247 Wheelchair Basketball G.8, G.23, G.29 560168 Wheelchair Basketball Team Fund J.4 560338 Wier & Assoc Endow Scholar For CE J.12 560070 Wiley F & Bessie T Martin Endowment J.19 560328 William F Pyburn Fellowship J.20 560071		VP Searches	G.5, G.26
311173 VPDev - Development Sal-Other G.7, G.27 313155 VPR IDC Commitments G.7 560200 Wade Endowed Baseball Scholar J.3 560012 Walter Prescott Webb Lecture J.15 560215 Wanda Slagle Scholarship Endow J.20 560125 Wayne Duke Student Leadership J.4 310335 Webb Lectures G.15, G.33 560739 Weiss Family Endow Scholar in IE J.14 560273 Wendell H Nedderman Endowment J.12 470172 West Campus Parking Garage H.1 470171 West Campus Residence Hall G.21, H.1 313808 WGS Instructional Support G.16, G.32 310247 Wheelchair Basketball G.8, G.23, G.29 560168 Wheelchair Basketball Team Fund J.4 560338 Wier & Assoc Endow Scholar For CE J.12 560070 Wiley F & Bessie T Martin Endowment J.9 560328 William L & Martha Hughes Award J.20 560071 William L & Martha Hughes Award J.19		VP University Advancement	E.25
313155 VPR IDC Commitments G.7 560200 Wade Endowed Baseball Scholar J.3 560012 Walter Prescott Webb Lecture J.15 560215 Wanda Slagle Scholarship Endow J.20 560125 Wayne Duke Student Leadership J.4 310335 Webb Lectures G.15, G.33 560739 Weiss Family Endow Scholar in IE J.14 560273 Wendell H Nedderman Endowment J.12 470172 West Campus Parking Garage H.1 470171 West Campus Residence Hall G.21, H.1 31388 WGS Instructional Support G.16, G.32 310247 Wheelchair Basketball G.8, G.23, G.29 560168 Wheelchair Basketball Team Fund J.4 560338 Wier & Assoc Endow Scholar For CE J.12 560070 Wiley F & Bessie T Martin Endowment J.19 560328 William F Pyburn Fellowship J.20 560071 William L & Martha Hughes Award J.19		VPBA Faculty Merit Reserve	E.15
560200 Wade Endowed Baseball Scholar J.3 560012 Walter Prescott Webb Lecture J.15 560215 Wanda Slagle Scholarship Endow J.20 560125 Wayne Duke Student Leadership J.4 310335 Webb Lectures G.15, G.33 560739 Weiss Family Endow Scholar in IE J.14 560273 Wendell H Nedderman Endowment J.12 470172 West Campus Parking Garage H.1 470171 West Campus Residence Hall G.21, H.1 31388 WGS Instructional Support G.16, G.32 310247 Wheelchair Basketball G.8, G.23, G.29 560168 Wheelchair Basketball Team Fund J.4 560338 Wier & Assoc Endow Scholar For CE J.12 560070 Wiley F & Bessie T Martin Endowment J.19 560328 William F Pyburn Fellowship J.20 560071 William L & Martha Hughes Award J.19	311173	VPDev - Development Sal-Other	G.7, G.27
560012 Walter Prescott Webb Lecture J.15 560215 Wanda Slagle Scholarship Endow J.20 560125 Wayne Duke Student Leadership J.4 310335 Webb Lectures G.15, G.33 560739 Weiss Family Endow Scholar in IE J.14 560273 Wendell H Nedderman Endowment J.12 470172 West Campus Parking Garage H.1 470171 West Campus Residence Hall G.21, H.1 313808 WGS Instructional Support G.16, G.32 310247 Wheelchair Basketball G.8, G.23, G.29 560168 Wheelchair Basketball Team Fund J.4 560338 Wier & Assoc Endow Scholar For CE J.12 560070 Willey F & Bessie T Martin Endowment J.9 560328 William F Pyburn Fellowship J.20 560071 William L & Martha Hughes Award J.19			G.7
560215 Wanda Slagle Scholarship Endow J.20 560125 Wayne Duke Student Leadership J.4 310335 Webb Lectures G.15, G.33 560739 Weiss Family Endow Scholar in IE J.14 560273 Wendell H Nedderman Endowment J.12 470172 West Campus Parking Garage H.1 470171 West Campus Residence Hall G.21, H.1 313808 WGS Instructional Support G.16, G.32 310247 Wheelchair Basketball G.8, G.23, G.29 560168 Wheelchair Basketball Team Fund J.4 560338 Wier & Assoc Endow Scholar For CE J.12 560070 Wiley F & Bessie T Martin Endowment J.9 560328 William F Pyburn Fellowship J.20 560071 William L & Martha Hughes Award J.19			J.3
560125 Wayne Duke Student Leadership J.4 310335 Webb Lectures G.15, G.33 560739 Weiss Family Endow Scholar in IE J.14 560273 Wendell H Nedderman Endowment J.12 470172 West Campus Parking Garage H.1 470171 West Campus Residence Hall G.21, H.1 313808 WGS Instructional Support G.16, G.32 310247 Wheelchair Basketball G.8, G.23, G.29 560168 Wheelchair Basketball Team Fund J.4 560338 Wier & Assoc Endow Scholar For CE J.12 560070 Willey F & Bessie T Martin Endowment J.19 560820 WILLIAM A MCWHIRTER END SCHOLA J.9 560328 William F Pyburn Fellowship J.20 560071 William L & Martha Hughes Award J.19	560012		J.15
310335 Webb Lectures G.15, G.33 560739 Weiss Family Endow Scholar in IE J.14 560273 Wendell H Nedderman Endowment J.12 470172 West Campus Parking Garage H.1 470171 West Campus Residence Hall G.21, H.1 313808 WGS Instructional Support G.16, G.32 310247 Wheelchair Basketball G.8, G.23, G.29 560168 Wheelchair Basketball Team Fund J.4 560338 Wier & Assoc Endow Scholar For CE J.12 560070 Wiley F & Bessie T Martin Endowment J.19 560820 WILLIAM A MCWHIRTER END SCHOLA J.9 560328 William F Pyburn Fellowship J.20 560071 William L & Martha Hughes Award J.19	560215	Wanda Slagle Scholarship Endow	J.20
560739 Weiss Family Endow Scholar in IE J.14 560273 Wendell H Nedderman Endowment J.12 470172 West Campus Parking Garage H.1 470171 West Campus Residence Hall G.21, H.1 313808 WGS Instructional Support G.16, G.32 310247 Wheelchair Basketball G.8, G.23, G.29 560168 Wheelchair Basketball Team Fund J.4 560338 Wier & Assoc Endow Scholar For CE J.12 560070 Wiley F & Bessie T Martin Endowment J.19 560820 WILLIAM A MCWHIRTER END SCHOLA J.9 560328 William F Pyburn Fellowship J.20 560071 William L & Martha Hughes Award J.19	560125		J.4
560273 Wendell H Nedderman Endowment J.12 470172 West Campus Parking Garage H.1 470171 West Campus Residence Hall G.21, H.1 313808 WGS Instructional Support G.16, G.32 310247 Wheelchair Basketball G.8, G.23, G.29 560168 Wheelchair Basketball Team Fund J.4 560338 Wier & Assoc Endow Scholar For CE J.12 560070 Wiley F & Bessie T Martin Endowment J.19 560820 WILLIAM A MCWHIRTER END SCHOLA J.9 560328 William F Pyburn Fellowship J.20 560071 William L & Martha Hughes Award J.19		Webb Lectures	G.15, G.33
West Campus Parking Garage H.1 West Campus Residence Hall G.21, H.1 G.313808 WGS Instructional Support G.16, G.32 Wheelchair Basketball G.8, G.23, G.29 Wheelchair Basketball Team Fund J.4 S60338 Wier & Assoc Endow Scholar For CE J.12 S60070 Wiley F & Bessie T Martin Endowment J.19 S60820 WILLIAM A MCWHIRTER END SCHOLA J.9 S60328 William F Pyburn Fellowship J.20 William L & Martha Hughes Award J.19		Weiss Family Endow Scholar in IE	J.14
470171 West Campus Residence Hall 313808 WGS Instructional Support 310247 Wheelchair Basketball 560168 Wheelchair Basketball Team Fund 560338 Wier & Assoc Endow Scholar For CE 560070 Wiley F & Bessie T Martin Endowment 560820 WILLIAM A MCWHIRTER END SCHOLA 560328 William F Pyburn Fellowship 560071 William L & Martha Hughes Award 560404			J.12
313808 WGS Instructional Support G.16, G.32 310247 Wheelchair Basketball G.8, G.23, G.29 560168 Wheelchair Basketball Team Fund J.4 560338 Wier & Assoc Endow Scholar For CE J.12 560070 Wiley F & Bessie T Martin Endowment J.19 560820 WILLIAM A MCWHIRTER END SCHOLA J.9 560328 William F Pyburn Fellowship J.20 560071 William L & Martha Hughes Award J.19			H.1
310247 Wheelchair Basketball 560168 Wheelchair Basketball Team Fund 560338 Wier & Assoc Endow Scholar For CE 560070 Wiley F & Bessie T Martin Endowment 560820 WILLIAM A MCWHIRTER END SCHOLA 560328 William F Pyburn Fellowship 560071 William L & Martha Hughes Award 560401		·	G.21, H.1
560168Wheelchair Basketball Team FundJ.4560338Wier & Assoc Endow Scholar For CEJ.12560070Wiley F & Bessie T Martin EndowmentJ.19560820WILLIAM A MCWHIRTER END SCHOLAJ.9560328William F Pyburn FellowshipJ.20560071William L & Martha Hughes AwardJ.19			G.16, G.32
560338Wier & Assoc Endow Scholar For CEJ.12560070Wiley F & Bessie T Martin EndowmentJ.19560820WILLIAM A MCWHIRTER END SCHOLAJ.9560328William F Pyburn FellowshipJ.20560071William L & Martha Hughes AwardJ.19			G.8, G.23, G.29
560070 Wiley F & Bessie T Martin Endowment J.19 560820 WILLIAM A MCWHIRTER END SCHOLA J.9 560328 William F Pyburn Fellowship J.20 560071 William L & Martha Hughes Award J.19			J.4
560820 WILLIAM A MCWHIRTER END SCHOLA J.9 560328 William F Pyburn Fellowship J.20 560071 William L & Martha Hughes Award J.19			J.12
560328 William F Pyburn Fellowship J.20 560071 William L & Martha Hughes Award J.19			J.19
560071 William L & Martha Hughes Award J.19			J.9
FC0401 William C.W 15 1			J.20
560491 William S Ward Endowment J.1		The state of the s	J.19
	560491	William S Ward Endowment	J.1

Cost Center	Description	Page #
560239	Wolfskill Endowment Scholarship	J.15
313180	Womens Faculty/Staff Network	G.2, G.25
470152	Women's Golf Program	G.28, H.2
200082	Women's Studies	E.2
310363	Women's Studies	G.15, G.32
200054	Workers Compensation Insurance	E.27
560581	Wright College Accolade Endowment	J.16
560580	Wright College Endow for Faculty	J.16
560532	WSTD-Junior Woman's Club of Ft Worth	J.16
560729	WVMNR Endowed Scholar Bioeng	J.13
560788	WyattAnnMarie Endowment	J.6
560668	Young Ho Kim Endow Scholarship	J.9
560571	Young Ju Choi H.E. Physics Res	J.21
550827	Youth Financial Ed Program	J.7
560737	Yu and Yang Endowed Grad Fellow	J.13
560110	Zelda Ramsey Memorial Scholarship	J.7
560095	Ziegler Memorial Endowed Scholar	J.7
560492	Zodiac Aerospace Endowment	J.13



