THE UNIVERSITY OF TEXAS AT DALLAS



OPERATING BUDGET FISCAL YEAR ENDING AUGUST 31, 2023

Adopted by the U. T. System Board of Regents August 25, 2022



THE UNIVERSITY OF TEXAS AT DALLAS



OPERATING BUDGET FISCAL YEAR ENDING AUGUST 31, 2023

Adopted by the U. T. System Board of Regents August 25, 2022



THE UNIVERSITY OF TEXAS AT DALLAS

TABLE OF CONTENTS

	PAGE
Budget Rules and Regulations	A. 1
All Funds Operating Budget Summary	B. 1
Summary of Educational and General Budget, Year to Year Comparison	
Summary of Faculty Salaries, Departmental Operating Expenses, and Instructional Administration	D. 1
Educational and General Funds	E. 1
Instruction	E. 1
Executive VPAA and Provost	E. 1
School of Arts and Humanities	
School of Natural Sciences and Mathematics	E. 3
School of Economic, Po itical, & Policy Sciences	E. 6
School of Management	
School of Behavioral and Brain Sciences	E. 8
School of Interdisciplinary Studies	E. 10
School of Engineering & Computer Science	E. 11
School of Arts, Technology, Emerging Communication	E. 14
Other Instructional Programs	E. 15
Academic Support	
Organized Activities	E. 18
Special Item Instructional Support	E. 21
Science, Engineering, and Math	
Academic Bridge Program	E. 22
Basic Research	
Research Enhancement	
Special Item Directed Research	
Center for Applied Biology	
Center for Nanotechnology Research	
Middle School Brain Years	E. 31
Public Service	E. 33
Organized Activities	E. 34
Special Items Public Service	
Special Items	
Institutional Support	E. 39
Student Services	E. 43
Staff Benefits to Eligible Employees	F. 45

	PAGE
Operation and Maintenance of Plant	E. 47
Operation and Maintenance of Plant	E. 47
Building Maintenance Custodial Services	E. 49
Custodial Services	E. 50
Grounds Maintenance	E. 51
Utilities	E. 52
Scholarships & Fellowships	E. 54
Service Departments & Revolving Funds	F. 1
Designated Funds	G. 1
Auxiliary Enterprises	H. 1
Restricted Funds – Contracts & Grants	I. 1
Restricted Funds – Gifts	J. 1
Unexpended Plant Funds	K. 1
Index by Cost Center	L. 1



THE UNIVERSITY OF TEXAS SYSTEM

OPERATING BUDGET RULES AND PROCEDURES

For Fiscal Year Ending August 31, 2023

A. INITIAL BUDGET

- 1. Any transfers subsequent to the approval of the initial budget shall be made only after careful consideration of the allocations, transfer limitations, and general provisions of the current general appropriations act. (See B. Budget Amendments)
- 2. All appointments are subject to the provisions of the U. T. System Board of Regents' *Rules and Regulations* ("Regents' *Rules"*) for the governance of The University of Texas System.
- 3. The established merit policy will be observed in determining salary rates.
- 4. All academic salary rates in the instructional departments of the academic institutions are nine- month rates (September 1 May 31) unless otherwise specified. In the health-related institutions, all salary rates are twelve-month rates unless otherwise specified.
- 5. All appointments of classified personnel are based on twelve-month rates and are made within appropriate salary ranges as defined by the classified personnel Pay Plan approved by the president or Chancellor. All appointments of administrative and professional personnel are based on twelve-month rates.
- 6. Compensation for continuing personnel services (for a period longer than one month), though paid for on an hourly basis, is not to be paid out of maintenance and equipment, or like appropriations, except upon specific approval of the president of the institution or the Chancellor.
- 7. All maintenance and operation, equipment, and travel appropriations are for twelve months (September 1 August 31) and should be budgeted and expended accordingly.

B. BUDGET AMENDMENTS

- 1. Items requiring approval of the U. T. System Administration and subsequent approval by the U. T. System Board of Regents through the Consent Agenda
 - a. New appointments of tenured faculty (Regents' Rule 31007).
 - b. Award of tenure to any faculty member (Regents' Rule 31007).
 - c. New appointments as Regental Professor (Regents' Rule 31001). Titles set forth in Regents' Rule 20301 including Chancellor Emeritus, President Emeritus and similar honorary designations are conferred by the U. T. System Board of Regents.
 - d. Appointments, promotions, and salary increases involving the president (Regents' Rules 20201, 20202, 20203).
 - e. New contracts or contract changes involving athletic directors or head coaches whose total annual compensation, or total contractual compensation, equals or exceeds the amounts specified by Regents' Rule 10501 Section 2.2.12.
 - f. Compensation changes for Key Executives as defined by Regents' Rule 20203.
 - g. Compensation for personnel whose total annual compensation for the first time is, or may exceed, \$1,000,000 during the year (Highly Compensated Personnel) and who are not subject to B.1.e or B.2.f (Regents' Rule 20204).
 - h. Compensation changes for Highly Compensated Personnel greater than five percent (Regents' Rule 20204).
 - i. Increases in budgeted amounts from income or unappropriated balances for Educational and General, Auxiliary Enterprises, Designated Funds, Service Departments, Revolving Funds, and Plant Funds, subject to the thresholds established in B.5 below.
 - j. Increases to Plant Funds which result from transfers from Educational and General Funds, Auxiliary Enterprises, Designated Funds, Service Departments, and Revolving Funds, subject to the thresholds established in B.5 below.
- 2. Items requiring approval of U. T. System Administration (no Consent Agenda approval required)
 - a. Reappropriation of prior year Educational and General Fund balances, subject to the thresholds established in B.5 below.
 - b. Increases in budgeted amounts from income or unappropriated balances for Educational and General, Auxiliary Enterprises, Designated Funds, Service Departments, Revolving Funds, and Plant Funds, subject to the thresholds established in B.5 below.

- c. Increases to Plant Funds which result from transfers from Educational and General Funds, Auxiliary Enterprises, Designated Funds, Service Departments, and Revolving Funds, subject to the thresholds established in B.5 below.
- d. Compensation changes for Highly Compensated Personnel whose change in total annual compensation is five percent or less and whose initial compensation was previously approved by the U. T. System Board of Regents (Regents' Rule 20204).
- e. Appointments and promotions involving administrative and professional personnel reporting directly to the president.
- 3. Items requiring approval of the president only (Chancellor for U. T. System Administration)
 - a. All interdepartmental transfers.
 - b. All budget transfers between line-item appropriations within a department.
 - c. Increases in budgeted amounts from income or unappropriated balances for Educational and General Funds, Auxiliary Enterprises, Designated Funds, Service Departments, and Revolving Funds, subject to the thresholds established in B.5 below.
 - d. Reallocation of unallocated Faculty Salaries. All unfilled and uncommitted line-item faculty salary positions will lapse to the institutional "Unallocated Faculty Salaries" account.
 - e. Reappropriation of Prior Year Educational and General Fund Balances, subject to the thresholds established in B.5 below.
 - f. Promotions involving tenured faculty.
 - g. New honorary title appointments as Dean Emeritus, Chair Emeritus, Professor Emeritus, and similar honorary designations (Regents' Rule 31001).
 - h. Transactions involving all other personnel except those specified in B.1.a, B.1b, B.1c, B.1d, B.1e, B.1f, B.1g, B.1h, B.2d, and B.2e as defined above.
 - i. Changes in sources of funds, changes in time assignments, and other changes in status for personnel categorized in Item B.1, provided no change in the individual's salary rate is involved. In the case of Medical Faculty, this provision applies to "Total Compensation."
 - j. Summer Session Budgets.
 - k. Clinical faculty appointments or changes, including medical or hospital staff, without salary provided the clinical faculty member is not considered to be Highly Compensated Personnel.

4. Effective date of appointments and compensation increases

- a. Any increase in approved compensation for the current fiscal year without a change in classification or position is not to be effective prior to the first day of the month in which the required final approval of the rate change is obtained.
- b. A compensation increase resulting from an appointment to another classification or to a position involving new and different duties may be made effective to the time of the first performance of duties under the new appointment.
- c. The effective date of an appointment is the date on which the individual is first to perform service for the institution under that appointment.
- d. The original appointment during a fiscal year of a person not in a budget for that year or not under an existing appointment for that year may relate back to the first performance of duties during the fiscal year although such person may have been employed in a previous fiscal year and although increased compensation for the same classification or position is involved.

5. Budget amendment criteria

- a. Institutions other than U. T. System Administration with budgeted revenue, including transfers from the Available University Fund, of \$1 billion or more will have a threshold of:
 - i. For B.1i and B.1j Equal to or greater than \$5,000,000 (budget increase approval on Consent Agenda)
 - ii. For B.2a Equal to or greater than \$2,000,000 (reappropriation of E&G balances approval by U. T. System Administration)
 - iii. For B.2b and B.2c Equal to or greater than \$2,000,000 and less than \$5,000,000 (budget increase approval by U. T. System Administration)
 - iv. For B.3c and B.3e Less than \$2,000,000 (approval by president)
- b. Institutions other than U. T. System Administration with budgeted revenue, including transfers from the Available University Fund, between \$250 million and \$1 billion will have a threshold of:
 - i. For B.1i and B.1j Equal to or greater than \$2,500,000 (budget increase approval on Consent Agenda)
 - ii. For B.2a Equal to or greater than \$1,000,000 (reappropriation of E&G balances approval by U. T. System Administration)
 - iii. For B.2b and B.2c Equal to or greater than \$1,000,000 and less than \$2,500,000 (budget increase approval by U. T. System Administration)
 - iv. For B.3c and B.3e Less than \$1,000,000 (approval by president)

- c. Institutions other than U. T. System Administration with budgeted revenue, including transfers from the Available University Fund, less than \$250 million will have a threshold of:
 - i. For B.1i and B.1j Equal to or greater than \$1,000,000 (budget increase approval on Consent Agenda)
 - ii. For B.2a Equal to or greater than \$250,000 (reappropriation of E&G balances approval by U. T. System Administration)
 - iii. For B.2b and B.2c Equal to or greater than \$250,000 and less than \$1,000,000 (budget increase approval by U. T. System Administration)
 - iv. For B.3c and B.3e Less than \$250,000 (approval by president)
- d. U. T. System Administration will have athreshold of:
 - i. For B.1i and B.1j Equal to or greater than \$1,000,000 (budget increase approval on Consent Agenda)
 - ii. For B.2a and B.3e All amounts may be approved by the Chancellor (reappropriation of E&G balances)
 - iii. For B.2b, B.2c, and B.3c All amounts less than \$1,000,000 may be approved by the Chancellor (budget increase approval)
 - iv. Notwithstanding i., ii., and iii., the Chancellor may authorize any budget amendment in the U. T. System revolving insurance funds without limitation.
- e. Notwithstanding a., b., and c. of this section, the president of an institution may authorize any budget amendment related to hospital patient care activities or Medical, Dental, Nursing, and Faculty Services Research and Development Plans, the Allied Health Faculty Services Plan or the Physicians Referral Service Plan without limitation if the budget increase is supported by a corresponding increase in revenue. This exception does not apply to increases from unappropriated balances.

C. OTHER CONSIDERATIONS

- 1. All appropriations not actually expended or encumbered by August 31 will automatically lapse to the Unappropriated Balance Account except for those reallocated pursuant to Item B.2a and Item B.3e.
- 2. Compensation indicated as "MSRDP Funds," "DSRDP Funds," "PRS Funds," "FSRDP Funds, "Allied Health Faculty Services Plan" or "Nursing Clinical Enterprise Health Services, Research and Development Plan" is contingent upon its being earned or available in accordance with the regulations applicable to the appropriate Medical Service Research and Development Plan, Dental Service Research and Development Plan, Physicians Referral Service Plan, Faculty Services Research and Development Plan, Allied Health Faculty Services Plan, or Nursing Clinical Enterprise Health Services Research and Development Plan.
- 3. Budgeted expenditures authorized from sources of funds other than Educational and General Funds are contingent upon receipt of such funds. Appointments from such fund sources will not become an obligation of the institution in the event the supplemental or grant funds are not realized.

- 4. Leaves of Absence may be granted only in accordance with provisions contained in Regents' Rule 30201.
- 5. In these Rules, Compensation means total annual compensation as defined by Regents' Rule 20204 or total compensation under a multiyear contract.
- 6. Appropriations of the Available University Fund are subject to the appropriation limitations and notice requirements found in the General Appropriations Act.

THE UNIVERSITY OF TEXAS SYSTEM

FACULTY WORKLOAD REQUIREMENTS FOR ACADEMIC INSTITUTIONS

For Fiscal Year Ending August 31, 2023

FACULTY WORKLOAD REQUIREMENTS FOR ACADEMIC INSTITUTIONS

The general workload policy for faculty employed at U. T. System academic institutions is set forth in Regents' Rule 31006. Through established shared governance processes, each academic institution has been authorized by the U. T. System Board of Regents to establish a faculty workload policy that adheres to the provisions and reporting requirements of Rule 31006. As required by *Texas Education Code* Section 51.402 and Rule 31006, each academic institution has included their faculty workload policy in this operating budget.

UTDPP1060 - Faculty Workload and Reporting Requirements Policy Statement

The University of Texas at Dallas recognizes that teaching (including classroom and on-line delivery), creative productivity and professional achievement, service, administrative activities, and professional development are important elements of faculty workloads.

Reason for Policy

Regents' Rules and Regulations Rule 31006 requires that each academic institution establish a faculty workload policy.

Scope

This policy applies to all faculty members who hold a title defined in Regents' Rules and Regulations Rule 31001.

Contacts

Office of the Vice President for Academic Affairs and Provost

Responsibilities and Procedures

Faculty members at The University of Texas at Dallas have workload responsibility in the following broad areas:

- Teaching: Through teaching that is imaginative, effective, innovative, and interactive, we seek to prepare students to take leading roles in scholarship, their future professions, public service, and the lives of their communities.
- Creative Productivity and Professional Achievement: We seek to engage in research, scholarship, and creative and professional activities that are significant, substantive, and impactful.
- Service: Service activities support our university of scholars and students and our wider professional communities. Service obligations are commitments to scholarship, education, and to the university and external communities.
- Professional Development: Faculty are encouraged to take advantage of opportunities to develop as scholars and educators. In some Schools and disciplines, professional development is a formal requirement of accreditation agencies.

Each School, and in some cases departments/programs, shall establish, publish, and monitor specific academic unit workload requirements that set forth equitable and fair guidelines that permit each academic unit to best deploy its faculty members, in accordance with this policy, to foster student success, and to advance the university, school, and department/program missions. All workload decisions should be made with educational mission and financial implications in mind.

A dean or department/program head may assign differential teaching loads in recognition of differing individual circumstances such as large class sizes, team-taught courses, research productivity, time bought out by external grants, significant administrative or service assignments, significant advising responsibilities, or other activities aligned with the institution's mission and/or critical to student success.

The workload requirements shall give appropriate weight to the teaching, creative productivity and professional achievement, service (including administrative service), and professional development responsibilities and expectations of:

- Tenured and tenure-track faculty who have active programs in creative productivity and professional achievement;
- · Tenured faculty who are less active or no longer active in creative productivity and professional achievement; and
- Nontenure-system faculty.

Specific Academic Unit Workload Requirements

Teaching load shall be set by Schools and departments/programs to be aligned with their disciplines and peers, based on faculty members total contribution in teaching, creative productivity and professional achievement, and service. It is expected that tenured faculty members with marginal research and service contributions teach up to eight courses per academic year as a recognition that teaching is their primary contribution to the unit.

Specific academic unit workload requirements for tenured/tenure-track faculty:

- · Faculty appointed in the tenure system have responsibilities for teaching, creative productivity and professional achievement, and service.
- Each specific academic unit must establish the following criteria:
 - 1. a minimum undergraduate class size;
 - 2. a minimum graduate class size;
 - 3. a maximum buyout cf organized courses and of SCH; and
 - 4. principles that would justify an exception.
- Prior to the academic year, the dean, in consultation with the provost, shall set teaching workload standards or goals for the School's tenured and tenure-track faculty as a whole, including the number of classes they will teach and the semester credit hours (SCH) they will generate.
- Each specific academic unit shall establish a teaching workload for probationary tenure-track faculty that is nationally competitive. For tenured faculty, teaching workloads may be adjusted up or down for teaching productivity as measured in SCH (i.e., significantly smaller or larger class enrollments), for either high or marginal scholarly productivity, for either high or marginal productivity in the supervision of externally funded research measured in numbers of externally supported research assistants, and for significant service and administrative assignments.
- Adjustment to teaching workload may also arise from the buyout of courses from funds derived from external research grants or from income
 derived from endowed faculty appointments.

Specific academic unit workload requirements for full-time nontenure-system faculty:

The primary responsibility of full-time nontenure-system faculty is organized course instruction, service, and professional development unless
otherwise specified in their appointment letters. The standard teaching load of such faculty is equivalent to eight three semester credit hours of
organized instruction per academic year.

- Prior to the academic year, the dean, in consultation with the provost, shall set teaching workload standards or goals for the School's nontenuresystem faculty as a whole, including the number of classes they will teach and the SCH they will generate.
- Teaching workloads may be adjusted for high teaching productivity as measured in SCH (i.e., significantly larger class enrollments), for significant
 scholarly productivity, for significant service and administrative assignments, and for professional development as required by accreditation boards,
 such as AACSB and ABET.

Compliance and Reporting Requirements

Each dean is responsible for reviewing and approving the workload requirements in her/his School. Workload requirements are subject to approval by the provost and shall be filed with the Office of the Provost once every three years.

Each department/program head is responsible for ensuring that faculty members within their academic unit are in compliance with their stated workload requirements each year.

The President has designated the Provost as the University's officer responsible for monitoring workload, preparing and reviewing appropriate reports, and reporting faculty workload information to the Texas Higher Education Coordinating Board and to the University of Texas System Administration that shows evidence of compliance with requirements established by this policy and the University of Texas System Board of Regents, *Regents' Rules and Regulations* Rule 31006.

Related Statutes, Policies, Requirements or Standards

Regents' Rules and Regulations Rule 31006 Faculty Workload and Reporting Requirements https://www.utsystem.edu/board-of-regents/rules/31006-faculty-workload-and-reporting-requirements

Regents' Rules and Regulations Rule 31001 Faculty Appointments and Titles https://www.utsystem.edu/board-of-regents/rules/31001-faculty-appointments-and-titles

Texas Education Code 51.402 Report of Institutional and Academic Duties https://statutes.capitol.texas.gov/Docs/ ED/htm/ED.51.htm#51.402

Policy History

Issued: 1976-04-15
Revised: 1977-04-15
Revised: 1978-01-05
Revised: 1979-08-01
Revised: 1998-11-13

Editorial Amendments: 2000-09-01

• Editorial Amendments: 2010-03-05

· Revised: 2019-01-11

Policy Links


• Permalink for this policy: https://policy.utdallas.edu/utdpp1060

• L nk to PDF version: https://policy.utdallas.edu/pdf/utdpp1060

• Link to printable version: https://policy.utdallas.edu/print/utdpp1060



All Funds Budget Summary



The University of Texas at Dallas 2022 - 2023 Operating Budget All Funds Operating Budget Summary

Fund Group	2021-22 Adjusted	% of Budget	2022-23 Recommended	% of Budget	Increase (Decrease)	% Inc (% Dec)
Educational & General Funds	\$208,700,525	23.59%	\$223,132,737	24.62%	\$14,432,212	6.92%
Designated Funds	\$432,351,996	48.87%	\$477,018,604	52.63%	\$44,666,608	10.33%
Auxiliary Enterprise Funds	\$62,387,981	7.05%	\$72,698,578	8.02%	\$10,310,597	16.53%
Restricted Current Funds - Contracts	\$146,885,892	16.60%	\$95,233,106	10.51%	(\$51,652,786)	-35.17%
Restricted Current Funds - Gifts	\$34,390,572	3.89%	\$36,281,057	4.00%	\$1,890,485	5.50%
Unexpended Plant Funds	\$0	0.00%	\$2,000,000	0.22%	\$2,000,000	0.00%
Sub-totals	\$884,716,966	100.00%	\$906,364,082	100.00%	\$21,647,116	2.45%
Adjustments:						
Tuition Discounting	(\$169,809,948)		(\$149,352,521)		\$20,457,427	-12.05%
Capital Outlay	(\$14,390,453)		(\$16,345,164)		(\$1,954,711)	13.58%
Debt Principal Transfers	(\$9,407,000)		(\$22,261,523)		(\$12,854,523)	136.65%
Capitalized Lease/SBITA Principal	(\$3,101,857)		(\$3,054,368)		\$47,489	-1.53%
Depreciation Expense	\$91,832,350		\$88,201,993		(\$3,630,357)	-3.95%
Total	\$779,840,058		\$803,552,499		\$23,712,441	3.04%

The University of Texas at Dallas Operating Budget - Expenses by Functional Classification Fiscal Year Ending August 31, 2023

	Adjusted FY 2022		Educational	Designated	Audlian	Available University	Bastolated	Unexpended	Cultural	Adhana	FY 2023 Total Operating
	Budget	Operating Revenues:	and General	Designated	Auxiliary	Fund	Restricted	Plant Funds	Subtotal	Adjustments	Budget
\$	476 074 793	Tuition and Fees (Gross)	67,861,826	412,021,339	32,568,558				512,451,723		512,451,723
7	(169,809,948)		07,801,820	412,021,333	32,308,338				312,431,723	(149,352,521)	(149,352,521
		Federal Sponsored Programs		18,517,092			44,416,526		62,933,618	(149,332,321)	62,933,618
		State Sponsored Programs	16,458,054	18,517,092							
		Local and Private Sponsored Programs	10,436,034	2 170 500			2,241,656		18,699,710		18,699,710
		The state of the s	0.004.000	2,178,599			12,621,944		14,800,543		14,800,543
	36,433,834	Net Sales and Services of Educational Activities	8,081,998	28,193,185			923,000	-	37,198,183		37,198,183
	-	Net Sales and Services of Hospital and Clinics									
		Net Professional Fees				-			•		
		Net Auxiliary Enterprises			51,523,512			-	51,523,512		51,523,512
_	8,975,200	Other Operating Revenues	-	7,461,361		-	1,751,000	-	9,212,361		9,212,361
_	494,295,000	Total Operating Revenues	92,401,878	468,371,576	84,092,070	-	61,954,126	-	706,819,650	(149,352,521)	557,467,129
		Operating Expenses:									
	224,086,972	Instruction	128,617,222	117,520,436		-	1,526,635		247,664,293	(11,390,767)	236,273,526
	80,795,569	Academic Support	21,110,503	66,035,930		-	5,425,446	-	92,571,879	(3,966,130)	88,605,749
	106,299,381	Research	14,746,822	53,499,676		-	76,539,661		144,786,159	(18,334,603)	126,451,55
	10,482,337	Public Service	4,262,128	3,427,575			2,954,151		10,643,854	(198,108)	10,445,74
		Hospitals and Clinics			_						
		Institutional Support	19,055,992	31,288,006		_	3,231,736		53,575,734	(644,863)	52,930,87
		Student Services	297,290	22,802,879			590,077		23,690,246	(1,369,504)	22,320,74
		Operation and Maintenance of Plant	17,943,234	39,817,738			1,255,039	2,000,000	61,016,011	(2,492,405)	58,523,60
		Scholarships and Fellowships	17,099,546	124,761,905			39,831,329	2,000,000	181,692,780	(130,199,934)	51,492,84
		Auxiliary Enterprises	17,055,540	124,701,505	48,275,378		33,031,323	Park Carlotte	48,275,378	(632,463)	47,642,91
		Depreciation and Amortization	see being see son		40,273,370				40,273,370		
_	759,023,090	Total Operating Expenses	223,132,737	459,154,145	48,275,378		121 254 074	2 000 000	062.046.224	88,201,993	88,201,99
_		Operating Surplus/Deficit	(130,730,859)	9,217,431	35,816,692		131,354,074 (69,399,948)	2,000,000	863,916,334	(81,026,784)	782,889,550
_	(204,728,030)	Operating surplus/Dentit	(130,730,839)	9,217,431	33,816,692		(69,399,948)	(2,000,000)	(157,096,684)	(68,325,737)	(225,422,42
		Budgeted Nonoperating Revenues (Expenses):									
		State Appropriations	129,486,370		-	-	-		129,486,370		129,486,37
	87,860,980	Federal Sponsored Programs - Nonoperating		-	-	-	35,952,980		35,952,980		35,952,98
		State/Local Sponsored Programs - Nonoperating		11,324,826	-	-	-		11,324,826		11,324,82
		Gifts in Support of Operations		3,000	-	-	12,770,000		12,773,000		12,773,00
	35,294,037	Net Investment Income	100,000	23,615,381	-		21,632,757		45,348,138		45,348,13
	-	Other Non-Operating Revenue			-	-					
		Other Non-Operating (Expenses)	-	-	-	-	-				
_	263,787,260	Net Budgeted Non-Operating Revenue/(Expenses)	129,586,370	34,943,207			70,355,737	•	234,885,314	-	234,885,31
		Transfers and Other:									
	6,752,606	AUF and Appropriation Transfers Received	6,379,791	-	-	-			6,379,791		6,379,79
	-	AUF Transfers (Made)							-		
	(20.816.968)	Trsfrs for Debt Svc - Interest and Lease/SBITA Interest		(5,847,851)	(14,243,285)		(95,089)		(20,186,225)	(476,724)	(20,662,94
		Trsfrs for Debt Svc - Principal and Lease/SBITA Principal		(12,016,608)	(10,179,915)		(65,000)		(22,261,523)	(3,054,368)	(25,315,89
	(507,062)	Budget Transfers	(5,235,302)	2,711,772	(10,1,0,010)		(05,000)	2,000,000	(523,530)	(3,034,300)	(523,53
		Total Transfers and Other	1,144,489	(15,152,687)	(24,423,200)	-	(160,089)	2,000,000	(36,591,487)	(3,531,092)	(40,122,57
\$	(28,021,111)	Budget Surplus (Deficit)		29,007,951	11,393,492		795,700		41,197,143	(71,856,829)	(30,659,686
\$	764,834.866	Total Revenues and AUF/Appropriation Transfers	228,368,039	503,314,783	84,092,070		132,309,863		948,084,755	(149,352,521)	798,732,23
•	(779,840,058)		(223,132,737)	(465,001,996)	(62,518,663)		(131,449,163)	(2,000,000)	(884,102,559)	80,550,060	(803,552,49
5		Excess (Deficiency) of Revenue over Expenses	5,235,302	38,312,787	21,573,407	-	860,700	(2,000,000)	63,982,196	(68,802,461)	(4,820,26
	(15,005,152)	Excess (sericicity) of nevertue over expenses	3,233,302	30,312,787	21,373,407		800,700	(2,000,000)	03,962,196	(08,802,461)	(4,820,2

The University of Texas at Dallas Explanations of Adjustments to Operating Budget - Functional Classification Fiscal Year Ending August 31, 2023

		FY 2022	FY 2023
	ash Reduction of Revenue and Expenses)		
	tion of Revenue in:		
	n and Fee (Discounts and Allowar ces)	169,809,948	149,352,521
	uxiliary Activities		
Total	Reduction of Revenue	169,809,948	149,352,521
Reduc	tion of Scholarship Expenses in:		
Instru	ction	11,395,714	10,784,422
Acade	mic Support	21,878	21,900
Resea	rch	9,359,662	9,281,300
Public	Service	39,380	46,232
Hospi	tals and Clinics	-	-
Institu	itional Support	-	-
Stude	nt Services	284,080	258,242
Opera	tion and Maintenance of Plant	-	-
Schola	arships and Fellowships	148,444,506	128,452,902
Auxili	ary Enterprises	264,728	507,523
Total	Reduction of Expenses	169,809,948	149,352,521
2) Capital Outlay Included in E	udgeted Fund Totals		
Instru	ction	143,508	250,525
Acade	mic Support	2,866,131	3,198,123
Resea	rch	10,054,785	8,458,650
Public	Service	253,954	115,192
Hospi	tals and Clinics	-	
Institu	itional Support	261,711	363,349
Stude	nt Services	11,651	736,255
Opera	tion and Maintenance of Plant	464,892	2,455,090
Schola	arships and Fellowships	-	767,980
	ary Enterprises	333,821	
Total		14,390,453	16,345,164
3) Capitalized Lease Activity a	nd Subscription-Based IT Arrangements (SBITA) Included in Budgeted Fund Totals		
Instru	ction	202,823	355,820
Acade	mic Support	568,798	746,107
Resea	rch	48,258	594,653
Public	Service	25,146	36,684
Hospi	tals and Clinics	-	-
	itional Support	2,007,506	281,514
	nt Services	37,345	375,007
	tion and Maintenance of Plant	531,109	37,315
	arships and Fellowships	-	979,052
	ary Enterprises	220,134	124,940
Total		3,641,119	3,531,092
	SBITA Interest (Reclassified from Functional Expenses)	539,262	476,724
Lease	SBITA Principal (Reclassified from Functional Expenses)	3,101,857	3,054,368
Total		3,641,119	3,531,092
4) Depreciation and Amortiza	ion Expense		
Amort	ization - Right of Use Assets on Leases/SBITA	3,787,678	3,520,860
Depre	ciation and Amortization - All Other	88,044,672	84,681,133
		91,832,350	88,201,993
5) Transfers fcr Debt Service -	Principal	9,407,000	22,261,523
Recap of Impact on Revenues a	nd Expenses:		
Net In	crease (Decrease) in Revenue:	(169,809,948)	(149,352,521)
	crease) Decrease in Expenses	95,469,908	80,550,060
Net In	crease (Decrease) in Budget Surplus	(74,340,040)	(68,802,461)
		((00,002,401)

The University of Texas at Dallas Operating Budget - Expenses by Natural Classification Fiscal Year Ending August 31, 2023

Adjusted FY 2022 Budget		Educational and General	Designated	Auxiliary	Available University Fund	Restricted	Unexpended Plant Funds	Subtotal	Adjustments	FY 2023 Total Operating Budget
	Operating Revenues:		- conginated	riuniiui y	Tunu	Restricted	Tidite Failus	Jubtotui	Aujustilicitis	Duuget
476,074,79	3 Tuition and Fees	67,861,826	412,021,339	32,568,558				512,451,723		512,451,723
(169,809,94				-				-	(149,352,521)	(149,352,52
	3 Federal Sponsored Programs		18,517,092			44,416,526		62,933,618	(145,552,521)	62,933,61
	2 State Sponsored Programs	16,458,054				2,241,656		18,699,710		18,699,71
	1 Local and Private Sponsored Programs		2,178,599			12,621,944		14,800,543		14,800,54
	4 Net Sales and Services of Educational Activities	8,081,998	28,193,185			923,000		37,198,183		
30,433,03	Net Sales and Services of Hospital and Clinics	5,001,550	20,133,103			923,000		37,130,103		37,198,18
	- Net Professional Fees									
	5 Net Auxiliary Enterprises		Bullian III	51,523,512		10.40 - 10.	•	E4 E22 E42		E1 E22 E1
	O Other Operating Revenues		7,461,361	31,323,312		1 751 000		51,523,512		51,523,51
494,295,00		02 404 070			-	1,751,000	•	9,212,361	(440.050.504)	9,212,36
494,293,000	Total Operating Revenues	92,401,878	468,371,576	84,092,070	-	61,954,126		706,819,650	(149,352,521)	557,467,12
	Operating Expenses:									
150,652,23	1 Compensation - Faculty	86,634,357	56,248,014	27,802	-	14,362,600		157,272,773		157,272,7
155,092,87	2 Compensation - Non-Faculty	65,198,502	74,659,222	17,046,516		11,100,074		168,004,314		168,004,3
44,764,63	1 Wages	754,734	24,976,382	3,200,209	-	15,586,705		44,518,030		44,518,0
93,157,70	4 Benefits	48,616,176	44,615,282	6,604,181	-	6,703,145		106,538,784		106,538,78
443,667,43	B Personnel Costs	201,203,769	200,498,900	26,878,708		47,752,524		476,333,901	-	476,333,9
12,636,32			12,637,746	20,070,700		47,752,524		12,637,746		12,637,74
	3 Scholarships and Fellowships	20,960,067	144,479,137	695,237		40,083,622		206,218,063		206,218,0
	8) Less Discounts and Allowances	20,300,007	144,473,137	033,237		40,083,022		200,218,003	(149,352,521)	(149,352,5
	B Operations, Maintenance and Travel	968,901	101,538,362	20,701,433		43,517,928	2,000,000	169 726 624	(149,332,321)	
	2) Less Capitalized Portion and Cap Lease/SBITA Activity	300,301	101,336,362	20,701,433	-	43,517,928	2,000,000	168,726,624	(40.076.256)	168,726,63
					-				(19,876,256)	(19,876,25
759,023,09	D Depreciation and Amortization	222 422 727	450 454 445	40.275.270	-	-			88,201,993	88,201,99
		223,132,737	459,154,145	48,275,378	-	131,354,074	2,000,000	863,916,334	(81,026,784)	782,889,5
(204,728,09)	0) Operating Surplus/Deficit	(130,730,859)	9,217,431	35,816,692	-	(69,399,948)	(2,000,000)	(157,096,684)	(68,325,737)	(225,422,42
	Budgeted Nonoperating Revenues (Expenses):									
128,135,314	4 State Appropriations	129,486,370					-	129,486,370		129,486,3
87,860,980	Federal Sponsored Programs - Nonoperating				-	35,952,980		35,952,980		35,952,9
1,090,92	9 State/Local Sponsored Programs - Nonoperating		11,324,826		-	-		11,324,826		11,324,8
11,406,000	O Gifts in Support of Operations		3,000	-	-	12,770,000		12,773,000		12,773,0
35,294,03	7 Net Investment Income	100,000	23,615,381			21,632,757		45,348,138		45,348,1
	- Other Non-Operating Revenue					-		-		10,010,2
	- Other Non-Operating (Expenses)									
262 707 26	Net Budgeted Non-Operating Revenue/(Expenses)	129,586,370	34,943,207		-	70,355,737		234,885,314		234,885,3
263,787,260	- Her bangered Herr operating Hereinach (Expenses)	220,000,070	34,343,207			10,555,757				
263,787,260			34,343,207	-		70,333,737				
	Transfers and Other:		34,343,207			70,333,737				
	Transfers and Other: 6 AUF and Appropriation Transfers Received	6,379,791	34,343,207			-		6,379,791		6,379,7
6,752,600	Transfers and Other: 6 AUF and Appropriation Transfers Received - AUF Transfers (Made)						1			
6,752,600	Transfers and Other: 6 AUF and Appropriation Transfers Received - AUF Transfers (Made) 8) Trsfrs for Debt Svc - Interest and Lease/SBITA Interest		(5,847,851)	- - (14,243,285)		(95,089)	:	6,379,791 - (20,186,225)	(476,724)	
6,752,600 (20,816,960 (12,508,85	Transfers and Other: AUF and Appropriation Transfers Received AUF Transfers (Made) Trsfrs for Debt Svc - Interest and Lease/SBITA Interest Trsfrs for Debt Svc - Principal and Lease/SBITA Principal	6,379,791 - - -	(5,847,851) (12,016,608)				:		(476,724) (3,054,368)	(20,662,9
6,752,600 (20,816,960 (12,508,85) (507,06)	Transfers and Other: AUF and Appropriation Transfers Received AUF Transfers (Made) Trsfrs for Debt Svc - Interest and Lease/SBITA Interest Trsfrs for Debt Svc - Principal and Lease/SBITA Principal Budget Transfers	6,379,791 - - - - (5,235,302)	(5,847,851) (12,016,608) 2,711,772	- (14,243,285) (10,179,915) -	:	(95,089)	- - - - 2,000,000	(20,186,225)		(20,662,9 (25,315,8
6,752,600 (20,816,960 (12,508,85) (507,06)	Transfers and Other: AUF and Appropriation Transfers Received AUF Transfers (Made) Trsfrs for Debt Svc - Interest and Lease/SBITA Interest Trsfrs for Debt Svc - Principal and Lease/SBITA Principal	6,379,791 - - -	(5,847,851) (12,016,608)	- - (14,243,285)	:	(95,089)	- - - 2,000,000 2,000,000	(20,186,225) (22,261,523)		(20,662,94 (25,315,89 (523,5)
6,752,601 (20,816,961 (12,508,85 (507,06) (27,080,28)	Transfers and Other: AUF and Appropriation Transfers Received AUF Transfers (Made) Trsfrs for Debt Svc - Interest and Lease/SBITA Interest Trsfrs for Debt Svc - Principal and Lease/SBITA Principal Budget Transfers	6,379,791 - - - - (5,235,302)	(5,847,851) (12,016,608) 2,711,772	- (14,243,285) (10,179,915) -	:	(95,089) (65,000)		(20,186,225) (22,261,523) (523,530)	(3,054,368)	(20,662,9 (25,315,8 (523,5 (40,122,5
6,752,600 (20,816,96) (12,508,85) (507,06) (27,080,28) (28,021,11)	Transfers and Other: AUF and Appropriation Transfers Received AUF Transfers (Made) Transfers (Made) Transfers for Debt Svc - Interest and Lease/SBITA Interest Trsfrs for Debt Svc - Principal and Lease/SBITA Principal Transfers Total Transfers and Other Budget Surplus (Deficit)	6,379,791 - - - (5,235,302) 1,144,489	(5,847,851) (12,016,608) 2,711,772 (15,152,687) 29,007,951	(14,243,285) (10,179,915) (24,423,200) 11,393,492	:	(95,089) (65,000) (160,089) 795,700		(20,186,225) (22,261,523) (523,530) (36,591,487) 41,197,143	(3,054,368) (3,531,092) (71,856,829)	(20,662,94 (25,315,84 (523,54 (40,122,54 (30,659,64
6,752,600 (20,816,966 (12,508,85° (507,06) (27,080,28) (28,021,11)	Transfers and Other: AUF and Appropriation Transfers Received AUF Transfers (Made) Trsfrs for Debt Svc - Interest and Lease/SBITA Interest Trsfrs for Debt Svc - Principal and Lease/SBITA Principal Budget Transfers Total Transfers and Other	6,379,791 - - - - (5,235,302)	(5,847,851) (12,016,608) 2,711,772 (15,152,687)	(14,243,285) (10,179,915) - (24,423,200)	:	(95,089) (65,000) - (160,089)		(20,186,225) (22,261,523) (523,530) (36,591,487)	(3,054,368)	6,379,79 (20,662,94 (25,315,81 (523,51) (40,122,51 (30,659,68

The University of Texas at Dallas Explanations of Adjustments to Operating Budget - Natural Classification Fiscal Year Ending August 31, 2023

	FY 2022	FY 2023
1) Tuition Discounting (Non-Cash Reduction of Revenue and Expenses)		
Reduction of Revenue in:		
Tuition and Fee (Discounts and Allowances)	169,809,948	149,352,521
Net Auxiliary Activities		
Total Reduction of Revenue	169,809,948	149,352,521
Reduction of Scholarship Expenses in:	169,809,948	149,352,521
2) Capital Outlay Included in Budgeted Fund Totals	14,390,453	16,345,164
3) Capitalized Lease Activity and Subscription-Based IT Arrangements (SBITA) Included in Budgeted Fund Totals		
Reduction of Operations, Maintenance and Travel	3,641,119	3,531,092
Lease/SBITA Interest (Reclassified from O&M)	539,262	476,724
Lease/SBITA Principal (Reclassified from O&M)	3,101,857	3,054,368
4) Depreciation and Amortization Expense (Including Right of Use Asset Amortization)	91,832,350	88,201,993
5) Transfers for Debt Service - Principal	9,407,000	22,261,523
Recap of Impact on Revenues and Expenditures:		
Net Increase (Decrease) in Revenue:	(169,809,948)	(149,352,521)
Net (Increase) Decrease in Expenditures	95,469,908	80,550,060
Net Increase (Decrease) in Budget Surplus	(74,340,040)	(68,802,461)

The University of Texas at Dallas Operating Budget Revisions Fiscal Year Ending August 31, 2023

		Board of Regents Approved	Revised Operating	Budget Cha Administratively Pursuant to Boa	Approved
		Budget	Budget	Amount	Percent
Operating Revenues:					
Tuition and Fees	\$	512,451,723	512,451,723		0.0%
Less Discounts and Allowances		(149,352,521)	(149,352,521)		0.0%
Federal Sponsored Programs		62,933,618	62,933,618		0.0%
State Sponsored Programs		18,699,710	18,699,710		0.0%
Local and Private Sponsored Programs		14,800,543	14,800,543		0.0%
Net Sales and Services of Educational Activities		37,198,183	37,198,183		0.0%
Net Sales and Services of Hospital and Clinics					-
Net Professional Fees					
Net Auxiliary Enterprises		51,523,512	51,523,512		0.0%
Other Operating Revenues		9,212,361	9,212,361		0.0%
Total Operating Revenues	-	557,467,129	557,467,129		0.0%
rotal operating nevertues	-	337,407,123	331,401,123		0.070
Operating Expenses:					
Compensation - Faculty		157,272,773	157,272,773		0.0%
Compensation - Non-Faculty		168,004,314	168,004,314		0.0%
Wages		44,518,030	44,518,030		0.0%
Benefits	_	106,548,463	106,538,784	(9,679)	0.0%
Personnel Costs		476,343,580	476,333,901	(9,679)	0.0%
Utilities		12,637,746	12,637,746		0.0%
Scholarships and Fellowships		206,218,063	206,218,063		0.0%
Less Discounts and Allowances		(149,352,521)	(149,352,521)	-	0.0%
Operations, Maintenance and Travel		168,716,945	168,726,624	9,679	0.0%
Less Capitalized Portion		(19,876,256)	[19,876,256]		0.0%
Depreciation and Amortization		88,201,993	88,201,993		0.0%
Total Operating Expenses	_	782,889,550	782,889,550	-	0.0%
Operating Surplus/Deficit	-	(225,422,421)	(225,422,421)	-	0.0%
	_		(,,		
Budgeted Nonoperating Revenues (Expenses):					
State Appropriations		129,486,370	129,486,370		0.0%
Federal Sponsored Programs (Nonoperating)		35,952,980	35,952,980		0.0%
State/Local Sponsored Programs (Nonoperating)		11,324,826	11,324,826		0.0%
Gifts in Support of Operations		12,773,000	12,773,000		0.0%
Net Investment Income		45,348,138	45,348,138		0.0%
Other Non-Operating Revenue					
Other Non-Operating (Expenses)		-			
Net Non-Operating Revenue/(Expenses)	=	234,885,314	234,885,314	-	0.0%
Transfers and Other:					
AUF Transfers Received for Operations		6,379,791	C 270 701		0.0%
AUF Transfers (Made) for Operations		6,3/9,/91	6,379,791		0.0%
Transfers (Made) for Operations Transfers for Debt Service - Interest		(20.552.040)	(00.000.010)	•	
Total Transfers and Other	_	(20,662,949)	[20,662,949]	-	0.0%
Total Transfers and Other	-	(14,283,158)	[14,283,158]		0.0%
Budget Margin (Deficit)	_	(4,820,265)	(4,820,265)	-	0.0%
Reconciliation to Change in Net Position:					
Net Non-Profit Health Corp Activity					
Net Inc./(Dec.) in Fair Value of Investments					
Interest Expense on Capital Asset Financings					
Capital Approp., Gifts and Sponsored Programs					
Additions to Permanent Endowments		4,000,000	4,000,000		0.0%
Transfers for Debt Service - Principal					
		(22,261,523)	[22,261,523]		0.0%
Reverse Transfers for Debt Service (System Only)					-
Transfers and Other		6,500,000	6,500,000	-	0.0%
SRECNP Change in Net Position	\$_	(16,581,788)	[16,581,788]		0.0%

Total Revenues and AUF Transfers	\$ 798,732,234	798,732,234	-	0.0%
Total Expenses (Including Transfers for Interest)	(803,552,499)	(803,552,499)	-	0.0%
Budget Margin (Deficit)	\$ (4,820,265)	(4,820,265)	-	
Reconciliation to Use of Prior Year Balances				
Depreciation	88,201,993	88,201,993		
Capital Outlay	(16,345,164)	(16,345,164)		
Transfers for Debt Service - Principal	(25,315,891)	(25,315,891)		
Budgeted Transfers	 (523,530)	(523,530)		
Net Additions to (Uses of) Prior Year Balances	41,197,143	41,197,143		


The University of Texas at Dallas Operating Budget - Operating Expenses by Function Fiscal Year Ending August 31, 2023

			Budget Cha	inges	
	Board of Regents	Revised	Administratively Approved		
	Approved	Operating	Pursuant to Boa	oard Motion	
	Budget	Budget	Amount	Percent	
Operating Expenses:					
Instruction	\$ 236,273,526	236,273,526		0.0%	
Academic Support	88,605,749	88,605,749	-	0.0%	
Research	126,451,556	126,451,556		0.0%	
Public Service	10,445,746	10,445,746		0.0%	
Hospitals and Clinics			-	-	
Institutional Support	52,930,871	52,930,871	-	0.0%	
Student Services	22,320,742	22,320,742	-	0.0%	
Operations and Maintenance of Plant	58,523,606	58,523,606	-	0.0%	
Scholarships and Fellowships	51,492,846	51,492,846	-	0.0%	
Auxiliary Enterprises	47,642,915	47,642,915		0.0%	
Depreciation and Amortization	88,201,993	88,201,993	-	0.0%	
Total Operating Expenses	\$ 782,889,550	782,889,550	-	0.0%	


Operating Budget - Expenditures by Fund Fiscal Year Ending August 31, 2023

			Budget Ch	anges	
	Board of Regents	Revised	Administratively Approved Pursuant to Board Motion		
	Approved	Operating			
	Budget	Budget	Amount	Percent	
Educational and General	223,132,737	223,132,737	-	0.0%	
Designated	477,018,604	477,018,604	-	0.0%	
Auxiliary	72,698,578	72,698,578	-	0.0%	
Available University Fund				-	
Restricted	131,514,163	131,514,163	-	0.0%	
Unexpended Plant	2,000,000	2,000,000	-	0.0%	
Subtotal - Expenditures (All Funds)	906,364,082	906,364,082	-	0.0%	
Reconciling Adjustments:					
Tuition Discounting	(149,352,521)	(149,352,521)	-	0.0%	
Depreciation	88,201,993	88,201,993		0.0%	
Capital Outlay	(16,345,164)	(16,345,164)		0.0%	
Transfers for Debt Service - Principal	(25,315,891)	(25,315,891)	-	0.0%	
Total Expenses (Including Transfers for Interest)	803,552,499	803,552,499		0.0%	

NOTE: In their August 25, 2022, motion to approve the 2023 U. T. System Operating Budget, the U. T. System Board of Regents authorized the Chancellor to make editorial and other non-substantive changes, with any material changes to be reported through the Consent Agenda.



Educational and General Funds



SUMMARY - EDUCATIONAL AND GENERAL BUDGET

Comparison of Adjusted 2022 with 2023 Budget

		Adjusted		Increase or (Decrease)		
Item		2022	2023	Amount	Percent	
METHOD OF FINANCING						
GENERAL REVENUE						
General Appropriations Act	\$	106,684,317 \$	106,666,141 \$	(18,176)	0.0%	
GAA Article IX Appropriation		7,870,113	7,870,113	0	0.0%	
Less Tuition Rev Bond Debt Svc Trsfrd to UT System		(8,756,550)	(8,756,950)	(400)	0.0%	
Transfer from Higher Education Group Insurance		8,555,447	8,555,448	1	0.0%	
Benefits Paid By the State		13,781,987	15,151,618	1,369,631	9.9%	
Subtotal - General Revenue		128,135,314	129,486,370	1,351,056	1.1%	
ESTIMATED EDUCATIONAL & GENERAL INCOME						
Tuition		54,831,159	65,566,546	10,735,387	19.6%	
Tuition		48,880,781	58,946,709	10,065,928	20.6%	
Tuition Differential		5,950,378	6,619,837	669,459	11.3%	
Student Fees		1,993,600	2,295,280	301,680	15.1%	
Interest on Time Deposits		180,000	100,000	(80,000)	(44.4%)	
Organized Activities		7,950,066	8,081,998	131,932	1.7%	
Organized Activities Relating to Instruction		7,950,066	8,081,998	131,932	1.7%	
Other Income		0	0	0		
Transfers of E&G Income		(5,070,613)	(5,235,302)	(164,689)	3.2%	
Transfer for Texas Public Education Grants		(5,070,613)	(5,235,302)	(164,689)	3.2%	
Subtotal - Estimated Educational & General Income		59,884,212	70,808,522	10,924,310	18.2%	
OTHER SOURCES						
Transfers from/to Other Funds		0	0	0		
Transfer from Other Funds		0	0	0	-	
State/Federal Grants, Contracts and Transfers		20,680,999	22,837,845	2,156,846	10.4%	
THECB - College Work Study		89,805	90,281	476	0.5%	
THECB - TEXAS Grant Program		13,068,787	15,503,920	2,435,133	18.6%	
THECB - Top 10% Scholarship		0	0	0	-	
THECB - 5th Year Accounting Scholarship		25,948	60,000	34,052	131.2%	
Miscellaneous State Awards		743,853	803,853	60,000	8.1%	
Perm Fund - Military and Veterans Exemptions		296,426	220,419	(76,007)	(25.6%)	
Texas Veterans Commission - Hazlewood		194,791	338,475	143,684	73.8%	

SUMMARY - EDUCATIONAL AND GENERAL BUDGET

Comparison of Adjusted 2022 with 2023 Budget

	Adjusted		Increase or (Decrease)	
Item	2022	2023	Amount	Percent
Available National Research University Fund	6,261,389	5,820,897	(440,492)	(7.0%)
Subtotal - Other Sources	20,680,999	22,837,845	2,156,846	10.4%
TOTAL RESOURCES	\$ 208,700,525	223,132,737 \$	14,432,212	6.9%

SUMMARY - EDUCATIONAL AND GENERAL BUDGET

Comparison of Adjusted 2022 with 2023 Budget

		Adjusted		Increase or (E	Decrease)
Item		2022	2023	Amount	Percent
DGETED EXPENDITURES					
INSTRUCTION AND ACADEMIC SUPPORT					
Academic	\$	103,220,644 \$	110,964,737 \$	7,744,093	7.5%
Faculty Salaries		79,598,768	83,554,672	3,955,904	5.0%
Departmental Operating Expense		19,424,928	23,709,438	4,284,510	22.1%
Instructional Administrat on		4,196,948	3,700,627	(496,321)	(11.8%)
Library		0	0	0	
Organized Activities		4,232,024	4,324,957	92,933	2.2%
Special Items - Instructional Support		874,217	342,017	(532,200)	(60.9%)
Science, Engineering and Math		470,163	0	(470, 163)	(100.0%)
Academic Bridge Program (Instr Supt)		404,054	342,017	(62,037)	(15.4%)
Subtotal - Instruction and Academic Support		108,326,885	115,631,711	7,304,826	6.7%
RESEARCH					
Research Enhancement		14,115,103	10,590,309	(3,524,794)	(25.0%)
Special Items - Research		1,973,632	2,012,554	38,922	2.0%
Center for Applied Biology		199,781	202,794	3,013	1.5%
Center for Nanotechnology Research		108,314	108,314	0	0.0%
Middle School Brain Years		1,665,537	1,701,446	35,909	2.2%
Subtotal - Research		16,088,735	12,602,863	(3,485,872)	(21.7%)
PUBLIC SERVICE					
Public Service		3,728,176	3,772,353	44,177	1.2%
Public Service		10,134	15,312	5,178	51.1%
Public Service - Organized Activities		3,718,042	3,757,041	38,999	1.0%
Special Items - Public Service		303,407	365,444	62,037	20.4%
Academic Bridge Program		259,361	321,398	62,037	23.9%
African American Museum Internship		44,046	44,046	0	0.0%
Subtotal - Public Service		4,031,583	4,137,797	106,214	2.6%
INSTITUTIONAL SUPPORT					
Institutional Support		11,177,620	13,940,779	2,763,159	24.7%
Subtotal - Institutional Support		11,177,620	13,940,779	2,763,159	24.7%
STUDENT SERVICES					
Student Services		181,736	218,458	36,722	20.2%
	The state of the s				

181,736

218,458

36,722

20.2%

Subtotal - Student Services

SUMMARY - EDUCATIONAL AND GENERAL BUDGET Comparison of Adjusted 2022 with 2023 Budget

	Adjusted			Increase or (Decrease)		
Item		2022	2023	Amount	Percent	
STAFF BENEFITS						
Staff Benefits		42,705,679	46,558,837	3,853,158	9.0%	
Old Age and Survivors Insurance		10,167,564	10,919,561	751,997	7.4%	
Staff Group Insurance Premiums		18,359,354	20,043,469	1,684,115	9.2%	
Longevity Pay		880,948	859,440	(21,508)	(2.4%)	
Workers Compensation Insurance		151,834	163,698	11,864	7.8%	
Retirement Contributions		11,151,309	12,065,187	913,878	8.2%	
Unemployment Compensation Insurance		63,664	99,678	36,014	56.6%	
Accrued Vacation and Sick Leave		1,931,006	2,407,804	476,798	24.7%	
Subtotal - Staff Benefits		42,705,679	46,558,837	3,853,158	9.0%	
OPERATION & MAINTENANCE OF PLANT						
Operation and Maintenance of Plant		11,671,480	12,942,746	1,271,266	10.9%	
Plant Support Services		8,045,111	9,071,463	1,026,352	12.8%	
Building Maintenance		1,732,736	1,788,289	55,553	3.2%	
Custodial Services		409,569	496,752	87,183	21.3%	
Grounds Maintenance		727,753	806,441	78,688	10.8%	
Utilities		756,311	779,801	23,490	3.1%	
Subtotal - Operation & Maintenance of Plant		11,671,480	12,942,746	1,271,266	10.9%	
SCHOLARSHIPS & FELLOWSHIPS						
Scholarships and Fellowships		14,516,807	17,099,546	2,582,739	17.8%	
Scholarships		14,516,807	17,099,546	2,582,739	17.8%	
Subtotal - Scholarships & Fellowships		14,516,807	17,099,546	2,582,739	17.8%	
TOTAL BUDGETED EXPENDITURES	\$	208,700,525 \$	223,132,737 \$	14,432,212	6.9%	
E & G Capital Projects		0	0	0	-	
GRAND TOTAL		208,700,525	223,132,737	14,432,212	6.9%	
Excess of Resources Over Estimated		0	0			
Expenditures Estimated Unappropriated Balance, September 1:						
E&G Capital Projects		0	0			
Operating Budget		0	0			
Estimated Unappropriated Balance, August 31:	\$_	0 \$	0			

THE UNIVERSITY OF TEXAS AT DALLAS SUMMARY - EDUCATIONAL AND GENERAL BUDGET

	Budget	Method of Finance					
BUDGETED EXPENDITURES	2023	General Revenue	Other E&G Income	Other Sources			
INSTRUCTION AND ACADEMIC SUPPORT							
Academic	\$ 110,964,737	\$ 75,708,876	\$ 35,255,861	\$ -			
Faculty Salaries	83,554,672	57,007,573	26,547,099	-			
Departmental Operating Expense	23,709,438	16,176,444	7,532,994				
Instructional Administration	3,700,627	2,524,859	1,175,768				
Library							
Organized Activities	4,324,957		4,324,957				
Special Items Instructional Support	342,017	342,017	•				
Academic Bridge Program	342,017_	342,017		<u> </u>			
Subtotal - INSTRUCTION AND ACADEMIC SUPPORT	115,631,711	76,050,893	39,580,818				
RESEARCH							
Research Enhancement	10,590,309	4,121,468		6,468,841			
Special Items - Research	2,012,554	1,787,618	224,936				
Center for Applied Biology	202,794	189,002	13,792				
Center for Nanotechnology Research	108,314	108,314					
Middle School Brain Years	1,701,446	1,490,302	211,144	-			
Subtotal - RESEARCH	12,602,863	5,909,086	224,936	6,468,841			
PUBLIC SERVICE							
Public Service	15,312	10,447	4,865				
Public Service - Organized Activities	3,757,041	2,563,349	1,193,692				
Special Items - Public Service	365,444	365,444					
Academic Bridge Program	321,398	321,398	•	-			
African American Internship Program	44,046	44,046		-			
Subtotal - PUBLIC SERVICE	4,137,797	2,939,240	1,198,557				
INSTITUTIONAL SUPPORT							
Institutional Support	13,940,779	9,511,496	4,429,283				
Special Items - Institutional Support	<u> </u>						
Subtotal - INSTITUTIONAL SUPPORT	13,940,779	9,511,496	4,429,283	-			
STUDENT SERVICES							
Student Services	218,458	149,049	69,409				
Subtotal - STUDENT SERVICES	218,458	149,049	69,409				


THE UNIVERSITY OF TEXAS AT DALLAS SUMMARY - EDUCATIONAL AND GENERAL BUDGET

	Budget		Method of Finance	
BUDGETED EXPENDITURES	2023	General Revenue	Other E&G Income	Other Sources
Staff Benefits	46,558,837	26,096,046	20,462,791	
Old Age and Survivors Insurance	10,919,561	7,582,510	3,337,051	-
Staff Group Insurance Premiums	20,043,469	8,555,448	11,488,021	-
Longevity Pay	859,440	586,378	273,062	
Worker's Compensation Insurance	163,698	91,800	71,898	-
Retirement Contribution	12,065,187	7,569,109	4,496,078	-
Unemployment Compensation Insurance	99,678	68,008	31,670	
Accrued Vacation and Sick Leave	2,407,804	1,642,793	765,011	
Subtotal - STAFF BENEFITS	46,558,837	26,096,046	20,462,791	
OPERATION & MAINTENANCE OF PLANT				
Operation & Maintenance of Plant	12,942,746	8,830,560	4,112,186	
Plant Support Services	9,071,463	6,189,266	2,882,197	-
Building Maintenance	1,788,289	1,220,111	568,178	
Custodial Service	496,752	338,923	157,829	
Grounds Maintenance	806,441	550,218	256,223	-
Utilities	779,801	532,042	247,759	
Capital Equity				
Special Items - Operations & Maintenance of Plant				-
Debt Service - NSERL				
Tuition Revenue Bond Retirement				
Subtotal - OPERATIONS & MAINTENANCE OF PLANT	12,942,746	8,830,560	4,112,186	
SCHOLARSHIPS & FELLOWSHIPS				
Special Items - Scholarships & Fellowships	17,099,546		730,542	15,810,110
THECB - College Work Study	90,281			90,281
THECB - TEXAS Grant Program	15,503,920			15,503,920
THECB - Top 10% Scholarship				
THECB - 5th Year Accounting Scholarships	60,000			60,000
Educational Aide Exemption	5,909			5,909
GEERF-TX Reskiling Support	150,000			150,000
Scholarship Exemptions	730,542		730,542	
TX Veterans Commission - Hazelwood	338,475			338,475
Perm Fund - Military and Veterans Exemptions	220,419			220,419
Subtotal - SCHOLARSHIPS & FELLOWSHIPS	17,099,546		730,542	16,369,004

THE UNIVERSITY OF TEXAS AT DALLAS SUMMARY - EDUCATIONAL AND GENERAL BUDGET


	Budget	Method of Finance				
BUDGETED EXPENDITURES	2023	General Revenue	Other E&G Income	Other Sources		
TOTAL - Budgeted Expenditures	\$ 223,132,737	\$ 129,486,370	\$ 70,808,522	\$ 22,837,845		

This Schedule complies with Article III, Section 6 of the General Appropriations Act.



THE UNIVERSITY OF TEXAS AT DALLAS 2022 - 2023 BUDGET SUMMARY OF FACULTY SALARIES, DEPARTMENTAL OPERATING EXPENSES, AND INSTRUCTIONAL ADMINISTRATION

		202	1-2022			202	2-2023	
	TOTAL	FACULTY SALARIES	DOE	INSTRUCTIONAL ADMINISTRATION	TOTAL	FACULTY SALARIES	DOE	INSTRUCTIONAL ADMINISTRATION
PROVOST AND V.P. ACADEMIC AFFAIRS	\$858,090	\$0	\$0	\$858,090	\$905,745	\$0	\$905,745	\$0
SCHOOL OF ARTS AND HUMANITIES	\$7,229,145	\$5,937,313	\$300,430	\$991,402	\$7,311,836	\$6,278,200	\$1,003,584	\$30,052
SCHOOL OF NATURAL SCIENCES AND MATHEMATICS	\$17,608,105	\$15,355,793	\$1,483,983	\$768,329	\$19,101,527	\$16,078,069	\$742,669	\$2,280,789
SCHOOL OF ECONOMIC, POLITICAL & POLICY SCIENCES	\$7,053,581	\$6,905,646	\$147,935	\$0	\$7,068,683	\$6,911,872	\$0	\$156,811
SCHOOL OF MANAGEMENT	\$23,772,202	\$18,919,001	\$4,853,201	\$0	\$24,583,939	\$18,776,479	\$0	\$5,807,460
SCHOOL OF BEHAVIORAL AND BRAIN SCIENCES	\$5,673,936	\$5,486,936	\$187,000	\$0	\$9,005,558	\$7,206,933	\$0	\$1,798,625
SCHOOL OF INTERDISCIPLINARY STUDIES	\$1,242,213	\$723,308	\$418,373	\$100,532	\$1,274,151	\$751,426	\$87,445	\$435,280
SCHOOL OF ENGINEERING AND COMPUTER SCIENCE	\$24,246,537	\$20,178,520	\$2,714,452	\$1,353,595	\$25,116,636	\$21,210,967	\$858,084	\$3,047,585
SCHOOL OF ARTS, TECHNOLOGY, EMERGING COMMUNICATION	\$3,946,837	\$2,991,620	\$955,247	\$0	\$4,001,011	\$3,119,296	\$0	\$881,715
OTHER INSTRUCTIONAL SUPPORT	\$11,589,938	\$3,100,631	\$8,364,307	\$125,000	\$12,595,651	\$3,221,430	\$103,100	\$9,271,121
TOTAL OF FACULTY SALARIES, DOE, AND INSTRUCTIONAL ADMINISTRATION	\$103,220,644	\$79,598,768	\$19,424,928	\$4,196,948	\$110,964,737	\$83,554,672	\$3,700,627	\$23,709,438



INSTRUCTION

Executive VPAA and Provost

		2021	-2022			2022-2023			
		SALARIES	OTHER			SALARIES	OTHER		
APPROPRIATION ITEMS	FTE	and WAGES	EXPENSES	TOTAL	FTE	and WAGES	EXPENSES	TOTAL	
F2 Acad Supp Provost									
21020004									
Budget - Admin Salaries	4.0000	\$355,205	\$0	\$355,205	3.7500	\$330,229	\$0	\$330,229	
Budget - Adm Salaries-Lump Sum	0.0000	\$0	\$0	\$0	0.0000	\$39,016	\$0	\$39,016	
Budget - Classified Salaries	10.0000	\$502,885	\$0	\$502,885	10.0000	\$529,200	\$0	\$529,200	
Budget -Clas Salaries-Lump Sum	0.0000	\$0	\$0	\$0	0.0000	\$7,300	\$0	\$7,300	
	14.0000	\$858,090	\$0	\$858,090	13.7500	\$905,745	\$0	\$905,745	
Total Executive VPAA and Provost									
Budget - Admin Salaries	4.0000	\$355,205	\$0	\$355,205	3.7500	\$330,229	\$0	\$330,229	
Budget - Adm Salaries-Lump Sum	0.0000	\$0	\$0	\$0	0.0000	\$39,016	\$0	\$39,016	
Budget - Classified Salaries	10.0000	\$502,885	\$0	\$502,885	10.0000	\$529,200	\$0	\$529,200	
Budget -Clas Salaries-Lump Sum	0.0000	\$0	\$0	\$0	0.000	\$7,300	\$0	\$7,300	
	14.0000	\$858,090	\$0	\$858,090	13.7500	\$905,745	\$0	\$905,745	

INSTRUCTION School of Arts and Humanities

2021-2022 2022-2023 SALARTES OTHER SALARIES OTHER APPROPRIATION ITEMS FTE and WAGES EXPENSES TOTAL FTE and WAGES EXPENSES TOTAL AH FS - Academic 31020001 Budget - Admin Salaries 0.3220 \$80,494 \$0 \$80,491 0.0000 \$0 \$0 \$0 Budget - Faculty Salaries \$3,275,442 34.3542 \$3,462,812 \$0 \$3,462,812 30.5400 \$3,275,442 \$0 34.6762 \$3,543,306 \$0 \$3,543,305 30.5400 \$3.275.442 \$0 \$3,275,442 A&H Deans Office Salary 31020002 Budget - Admin Salaries \$377,149 4.0000 \$342,866 \$0 \$342.865 4.1050 \$377.149 \$0 Budget - Fac Salaries-Lump Sum 0.0000 \$0 \$0 0.0000 \$0 \$14 \$14 Budget - Classified Salaries 13.4500 \$645,899 \$0 \$645.899 12.0000 \$626,435 \$0 \$626,435 Budget -Clas Salaries-Lump Sum 0.0000 \$2,637 \$0 \$2,637 0.0000 \$0 \$0 17.4500 \$991,402 \$991,402 16.1050 \$1,003,598 \$0 \$0 \$1,003,598 A&H FS - NTT 31020006 Budget - Admin Salaries 2,0000 \$219,936 \$0 \$219,935 0.0000 \$0 \$0 \$0 Budget - Faculty Salaries 40.7000 \$2,431,073 \$0 \$2,431,073 47.8965 \$3.002.744 \$0 \$3.002.744 Budget - Fac Salaries-Lump Sum 0.0000 \$43,428 \$0 \$43,423 0.0000 \$0 \$0 \$0 Budget - Classified Salaries 0.0000 \$0 0.4500 \$28,642 \$0 \$28,642 42.7000 \$2,694,437 \$0 \$2,694,437 48.3465 \$3,031,386 \$0 \$3,031,386 A&H Central Lab Fees 31022008 Budget - M&O 0.0000 \$0 \$0 \$0 0.0000 \$0 \$1,410 \$1,410 0.0000 \$0 \$0 \$0 0.0000 \$0 \$1,410 \$1,410 Total School of Arts and Humanities Budget - Admin Salaries 6.3220 \$643,296 \$0 \$643,295 4.1050 \$377.149 \$0 \$377.149 Budget - Faculty Salaries 75.0542 \$5,893,885 \$0 \$5,893,885 78.4365 \$6,278,186 \$0 \$6,278,186 Budget - Fac Salaries-Lump Sum 0.0000 \$43,428 \$0 \$43,423 0.0000 \$14 \$0 \$14 Budget - Classified Salaries 13.4500 \$645,899 \$0 \$645,899 12.4500 \$655,077 \$0 \$655,077 Budget -Clas Salaries-Lump Sum 0.0000 \$2,637 \$0 \$2.637 0.0000 \$0 \$0 \$0 Budget - M&O 0.0000 \$0 \$0 0.0000 \$0 \$1,410 \$1,410 94.8262 \$7,229,145 \$0 \$7,229,145 94.9915 \$7,310,426 \$1,410 \$7,311,836

INSTRUCTION School of Natural Sciences and Math

2021-2022 2022-2023 SALARIES OTHER SALARIES OTHER APPROPRIATION ITEMS FTE and WAGES EXPENSES TOTAL FTE and WAGES EXPENSES TOTAL NS&M FS - Dean Office Academic 32120001 Budget - Fac Salaries-Lump Sum 0.0000 \$11,861 \$0 \$11,861 0.0000 \$0 \$0 \$0 0.0000 \$11,861 \$0 \$11,861 0.0000 \$0 \$0 \$0 NS&M Dean Office Salary 32120003 Budget - Admin Salaries 2.0000 \$300.132 \$0 \$300.132 \$205,233 2.0000 \$0 \$205,233 Budget - Adm Salaries-Lump Sum 0.0000 \$5,281 \$0 \$5.281 0.0000 \$0 \$0 \$0 Budget - Faculty Salaries 0.0000 \$0 \$0 1.0000 \$0 \$165,888 \$0 \$165,888 Budget - Classified Salaries 7.4800 \$462,916 \$0 \$462.916 7.4800 \$499.975 \$0 \$499.975 Budget -Clas Salaries-Lump Sum 0.0000 \$0 0.0000 \$37,461 \$0 \$37,461 9.4800 \$768.329 \$0 \$768.329 10.4800 \$908,557 \$0 \$908,557 NS&M Dean Office Spc Ops 32120006 Budget - Faculty Salaries 1.0000 \$117,000 \$0 \$117,000 1.0000 \$131.005 \$0 \$131,005 1.0000 \$117,000 \$0 \$117,000 1.0000 \$131,005 \$0 \$131,005 NSM - Lab Fees 32122004 Budget - M&O 0.0000 \$0 \$0 \$0 0.0000 \$0 \$390,000 \$390,000 0.0000 \$0 \$0 \$0 0.0000 \$0 \$390,000 \$390,000 NS&M FS - Chemistry Academic 32220001 Budget - Faculty Salaries 20.3300 \$2,508,091 \$0 \$2,508,091 20.0000 \$2,681,530 \$0 \$2,681,530 20.3300 \$2,508,091 \$0 \$2,508,091 20.0000 \$2,681,530 \$0 \$2,681,530 NS&M FS - Chemistry NTT 32220003 Budget - Faculty Salaries 11.0000 \$613,999 \$0 \$613.999 12,0000 \$704,329 \$0 \$704,329 11,0000 \$613,999 \$0 \$613,999 12.0000 \$704,329 \$0 \$704,329 NS&M Chemistry - Adm Salary 32220004 Budget - Admin Salaries 1,0000 \$77,132 \$0 \$77,132 0.5000 \$55,000 \$0 \$55,000 Budget - Classified Salaries 6.0000 \$311,597 \$0 \$311,597 5.0000 \$260,797 \$0 \$260,797 7.0000 \$388,729 \$0 \$388,729 5.5000 \$315,797 \$0 \$315,797 NS&M FS - Geoscience Academic 32320001 Budget - Faculty Salaries 5.0000 \$595,485 \$0 \$595,485 4.7500 \$612,042 \$0 \$612,042 5.0000 \$595,485 \$0 \$595,485 4.7500 \$612,042 \$0 \$612,042 NS&M FS - Geoscience NTT 32320003 Budget - Faculty Salaries 3.0000 \$0 \$177,342 \$157,255 \$157,255 3.0000 \$0 \$177,342 3.0000 \$0 \$157,255 \$157,255 3.0000 \$177,342 \$0 \$177,342

INSTRUCTION

School of Natural Sciences and Math

		2021	L-2022			2022-2023		
		SALARIES	OTHER			SALARIES	OTHER	
APPROPRIATION ITEMS	FTE	and WAGES	EXPENSES	TOTAL	FTE	and WAGES	EXPENSES	TOTAL
NS&M Geoscience - Admin Salary								
32320004								
Budget - Classified Salaries	1.0000	\$52,770	\$0	\$52,770	1.5000	\$75,945	\$0	\$75,945
	1.0000	\$52,770	\$0	\$52,770	1.5000	\$75,945	\$0	\$75,945
NS&M FS - Math Science Acad 32420001								
Budget - Faculty Salaries	34.7500	\$3,826,749	\$0	\$3,826,749	34.7500	\$4,044,390	\$0	\$4,044,390
	34.7500	\$3,826,749	\$0	\$3,826,749	34.7500	\$4,044,390	\$0	\$4,044,390
NS&M FS - Math Science NTT 32420003								
Budget - Faculty Salaries	27.4900	\$1,561,895	\$0	\$1,561,895	25.4900	\$1,553,416	\$0	\$1,553,416
	27.4900	\$1,561,895	\$0	\$1,561,895	25.4900	\$1,553,416	\$0	\$1,553,416
NS&M Math Science Admin Salary 32420004								
Budget - Classified Salaries	4.0000	\$168,465	\$0	\$168,465	4.0000	\$174,334	\$0	\$174,334
	4.0000	\$168,465	\$0	\$168,465	4.0000	\$174,334	\$0	\$174,334
NS&M FS - Biology Academic 32520001								
Budget - Faculty Salaries	14.5700	\$1,596,043	\$0	\$1,596,043	14.0400	\$1,588,936	\$0	\$1,588,936
	14.5700	\$1,596,043	\$0	\$1,596,043	14.0400	\$1,588,936	\$0	\$1,588,936
NS&M FS - Biology NTT 32520003								
Budget - Faculty Salaries	19.9630	\$1,205,996	\$0	\$1,205,995	18.5830	\$1,141,715	\$0	\$1,141,715
	19.9630	\$1,205,996	\$0	\$1,205,995	18.5830	\$1,141,715	\$0	\$1,141,715
NS&M Biology Admin Salary 32520004								
Budget - Classified Salaries	8.0000	\$349,548	\$0	\$349,548	8.0000	\$372,941	\$0	\$372,941
	8.0000	\$349,548	\$0	\$349,548	8.0000	\$372,941	\$0	\$372,941
NS&M FS - Physics Academic 32720001								
Budget - Faculty Salaries	23.2500	\$2,691,486	\$0	\$2,691,485	21.8000	\$2,670,911	\$0	\$2,670,911
	23.2500	\$2,691,486	\$0	\$2,691,485	21.8000	\$2,670,911	\$0	\$2,670,911
NS&M FS - Physics NTT 32720003								
Budget - Faculty Salaries	4.0000	\$207,431	\$0	\$207,431	4.0000	\$230,314	\$0	\$230,314
	4.0000	\$207,431	\$0	\$207,431	4.0000	\$230,314	\$0	\$230,314
NS&M Physics - Admin Salary 32720004								
Budget - Classified Salaries	4.0000	\$218,069	\$0	\$218,069	4.0000	\$225,199	\$0	\$225,199
	4.0000	\$218,069	\$0	\$218,069	4.0000	\$225,199	\$0	\$225,199
NS&M FS - Sci Ed Academic 32820001								
Budget - Admin Salaries	1.0000	\$76,357	\$0	\$76,357	1.0000	\$79,032	\$0	\$79,032
Budget - Faculty Salaries	1.0000	\$102,804	\$0	\$102,801	1.0000	\$106,402	\$0	\$106,402
	2.0000	\$179,161	\$0	\$179,161	2.0000	\$185,434	\$0	\$185,434

INSTRUCTION

School of Natural Sciences and Math

2021-2022 2022-2023 SALARIES OTHER SALARIES OTHER APPROPRIATION ITEMS FTE and WAGES EXPENSES TOTAL FTE and WAGES EXPENSES TOTAL NS&M FS - Sci Ed-NTT 32820003 Budget - Admin Salaries 2.0000 \$116,752 \$0 \$116.752 1,0000 \$72,821 \$0 \$72,821 Budget - Faculty Salaries 3.0000 \$159,698 \$0 \$159,698 3.0000 \$182,355 \$0 \$182,355 Budget - Classified Salaries 0.0000 \$0 1.0000 \$54,002 \$0 \$54,002 5.0000 \$276,450 \$0 \$276,450 5.0000 \$309,178 \$0 \$309,178 NS&M FS - F2 SI Sem 32820004 Budget - Admin Salaries 0.0000 \$0 \$0 \$0 5.0000 \$393,698 \$0 \$393,698 Budget - Faculty Salaries 0.0000 \$0 \$0 1.0000 \$87,494 \$0 \$87,494 \$0 0.0000 \$0 \$0 \$0 6.0000 \$481,192 \$0 \$481,192 NS&M Science Ed - Admin Salary 32820005 Budget - Classified Salaries 2.5000 \$113,293 \$0 \$113,293 2.5000 \$127.020 \$0 \$127,020 2.5000 \$113,293 \$0 \$113,293 2.5000 \$0 \$127,020 \$127.020 Total School of Natural Sciences and Math Budget - Admin Salaries 6.0000 \$570,373 \$0 \$570,373 9.5000 \$805,784 \$805,784 \$0 Budget - Adm Salaries-Lump Sum 0.0000 \$5.281 \$0 \$5,281 0.0000 \$0 \$0 \$0 Budget - Faculty Salaries 168.3530 \$15,343,932 \$0 \$15,343,932 165.4130 \$16,078,069 \$0 \$16,078,069 Budget - Fac Salaries-Lump Sum 0.0000 \$11.861 \$0 \$11,861 0.0000 \$0 \$0 \$0 Budget - Classified Salaries 32.9800 \$1,676,658 \$0 \$1,676,658 33.4800 \$1,790,213 \$0 \$1,790,213 Budget -Clas Salaries-Lump Sum 0.0000 \$0 \$0 0.0000 \$0 \$37,461 \$0 \$37,461 Budget - M&O 0.0000 \$0 0.0000 \$390,000 \$390,000 207.3330 \$17,608,105 \$0 \$17,608,105 208.3930 \$18,711,527 \$390,000 \$19,101,527

INSTRUCTION

School of Economic Political & Policy Sciences

		2021	L-2022			2022-2023		
		SALARIES	OTHER			SALARIES	OTHER	
APPROPRIATION ITEMS	FTE	and WAGES	EXPENSES	TOTAL	FTE	and WAGES	EXPENSES	TOTAL
EPPS FS - Academic								
33020002								
Budget - Faculty Salaries	52.5744	\$6,028,468	\$0	\$6,028,468	50.9511	\$6,005,333	\$0	\$6,005,333
	52.5744	\$6,028,468	\$0	\$6,028,468	50.9511	\$6,005,333	\$0	\$6,005,333
EPPS Dean Office Salary								
33020004								
Budget - Faculty Salaries	2.2500	\$277,949	\$0	\$277,949	1.7500	\$237,174	\$0	\$237,174
	2.2500	\$277,949	\$0	\$277,949	1.7500	\$237,174	\$0	\$237,174
EPPS Admin Salaries								
33020011								
Budget - Admin Salaries	1.0000	\$83,045	\$0	\$83,045	1.0000	\$88,028	\$0	\$88,028
Budget - Classified Salaries	1.0000	\$64,890	\$0	\$64,890	1.0000	\$68,783	\$0	\$68,783
	2.0000	\$147,935	\$0	\$147,935	2.0000	\$156,811	\$0	\$156,811
EPPS FS - NTT								
33020018								
Budget - Faculty Salaries	7.7500	\$599,229	\$0	\$599,229	8.7500	\$669,343	\$0	\$669,343
Budget - Fac Salaries-Lump Sum	0.0000	\$0	\$0	\$0	0.0000	\$22	\$0	\$22
	7.7500	\$599,229	\$0	\$599,229	8.7500	\$669,365	\$0	\$669,365
Total School of Economic Political & P	olicy Sciences							
Budget - Admin Salaries	1.0000	\$83,045	\$0	\$83,045	1.0000	\$88,028	\$0	\$88,028
Budget - Faculty Salaries	62.5744	\$6,905,646	\$0	\$6,905,645	61.4511	\$6,911,850	\$0	\$6,911,850
Budget - Fac Salaries-Lump Sum	0.0000	\$0	\$0	\$3	0.0000	\$22	\$0	\$22
Budget - Classified Salaries	1.0000	\$64,890	\$0	\$64,890	1.0000	\$68,783	\$0	\$68,783
	64.5744	\$7,053,581	\$0	\$7,053,581	63.4511	\$7,068,683	\$0	\$7,068,683

INSTRUCTION

School of Management

		2021-2022				2022-2023		
		SALARIES	OTHER			SALARIES	OTHER	
APPROPRIATION ITEMS	FTE	and WAGES	EXPENSES	TOTAL	FTE	and WAGES	EXPENSES	TOTAL
MGMT FS - Academic								
34020001								
Budget - Faculty Salaries	57.7500	\$10,418,108	\$0	\$10,418,108	51.7500	\$9,933,928	\$0	\$9,933,928
	57.7500	\$10,418,108	\$0	\$10,418,108	51.7500	\$9,933,928	\$0	
MGMT FS - Summer			4.5	420,120,100	31.7500	99,933,920	\$0	\$9,933,928
34020006								
Budget - Fac Salaries-Lump Sum	0.0000	\$0	\$0	\$0	0.0000	\$645,214	\$0	\$645,214
	0.0000	\$0	\$0	\$0	0.0000	\$645,214	\$0	\$645,214
JSOM FS - NTT						, ,	40	Q013,211
34020008								
Budget - Faculty Salaries	96.7440	\$8,500,893	\$0	\$8,500,893	88.4865	\$8,197,337	\$0	\$8,197,337
	96.7440	\$8,500,893	\$0	\$8,500,893	88.4865	\$8,197,337	\$0	\$8,197,337
Mgmt Admin Staff Salary						4-77	40	40,157,557
34020011								
Budget - Admin Salaries	16.5000	\$1,340,255	\$0	\$1,340,255	18.5000	\$1,519,669	\$0	\$1,519,669
Budget - Classified Salaries	66.2500	\$3,142,149	\$0	\$3,142,149	73.7500	\$3,590,231	\$0	\$3,590,231
Budget -Clas Salaries-Lump Sum	0.0000	\$25,780	\$0	\$25,780	0.0000	\$235,230	\$0	\$235,230
	82.7500	\$4,508,184	\$0	\$4,508,184	92.2500	\$5,345,130	\$0	\$5,345,130
DOE Cohort MBA						40/010/200	Ψ0	Q3,343,130
34020015								
Budget - Admin Salaries	2.0000	\$227,609	\$0	\$227,609	2.0000	\$243,999	\$0	\$243,999
Budget - Classified Salaries	2.0000	\$117,408	\$0	\$117,408	4.0000	\$218,331	\$0	\$218,331
	4.0000	\$345,017	\$0	\$345,017	6.0000	\$462,330	\$0	\$462,330
Total School of Management								
Budget - Admin Salaries	18.5000	\$1,567,864	\$0	\$1,567,864	00 5000			
Budget - Faculty Salaries	154.4940	\$18,919,001			20.5000	\$1,763,668	\$0	\$1,763,668
Budget - Fac Salaries-Lump Sum	0.0000	\$18,919,001	\$0 \$0	\$18,919,001	140.2365	\$18,131,265	\$0	\$18,131,265
Budget - Classified Salaries	68.2500	\$3,259,557	\$0	\$0	0.0000	\$645,214	\$0	\$645,214
Budget -Clas Salaries-Lump Sum	0.0000	\$3,259,557	\$0	\$3,259,557	77.7500	\$3,808,562	\$0	\$3,808,562
J Lamp Dum	241.2440	\$23,772,202	\$0	\$25,780	0.0000	\$235,230	\$0	\$235,230
	211.2110	943,114,202	\$0	\$23,772,202	238.4865	\$24,583,939	\$0	\$24,583,939

INSTRUCTION

School of Behavioral and Brain Sciences

		2021	-2022			2022	22-2023	
		SALARIES	OTHER			SALARIES	OTHER	
APPROPRIATION ITEMS	FTE	and WAGES	EXPENSES	TOTAL	FTE	and WAGES	EXPENSES	TOTAL
BBS FS - Academic								
35020002								
Budget - Fac Salaries-Lump Sum	0.0000	\$13,744	\$0	\$13,744	0.0000	\$276,040	\$0	\$276,040
	0.0000	\$13,744	\$0	\$13,744	0.0000	\$276,040	\$0	\$276,040
BBS CCF Staff Salary								
35020006								
Budget - Classified Salaries	0.0000	\$0	. \$0	50	2.4300	\$154,570	\$0	\$154,570
	0.0000	\$0	\$0	50	2.4300	\$154,570	\$0	\$154,570
BBS Staff Salary								
35020007								
Budget - Admin Salaries	0.0000	\$0	\$0	S0	3.0000	\$286,117	\$0	\$286,117
Budget - Classified Salaries	0.0000	\$0	\$0	50	5.0000	\$259,207	\$0	\$259,207
Budget -Clas Salaries-Lump Sum	0.0000	\$0	\$0	50	0.0000	\$13,000	\$0	\$13,000
	0.0000	\$0	\$0	50	8.0000	\$558,324	\$0	\$558,324
BBS Lab Fee								
35022002								
Budget - M&O	0.0000	\$0	\$0	\$0	0.0000	\$0	\$8,220	\$8,220
	0.0000	\$0	\$0	\$0	0.0000	\$0	\$8,220	\$8,220
NSC FS - Academic								
35120001								
Budget - Faculty Salaries	12.0000	\$1,398,443	\$0	\$1,398,443	11.0000	\$1,205,355	\$0	\$1,205,355
	12.0000	\$1,398,443	\$0	\$1,398,443	11.0000	\$1,205,355	\$0	\$1,205,355
BBS FS - NSC NTT								
35120002								
Budget - Faculty Salaries	0.0000	\$0	\$0	\$0	5.0000	\$335,425	\$0	\$335,425
Budget - Lecturers	0.0000	\$0	\$0	\$0	0.0000	\$38,000	\$0	\$38,000
	0.0000	\$0	\$0	\$0	5.0000	\$373,425	\$0	\$373,425
BBS NSC Staff Salary								
35120003								
Budget - Classified Salaries	0.0000	\$0	\$0	\$0	3.5000	\$168,312	\$0	\$168,312
	0.0000	\$0	\$0	\$0	3.5000	\$168,312	\$0	\$168,312
PSY FS - Academic								
35220001								
Budget - Admin Salaries	0.0000	\$0	\$0	\$0	0.7500	\$222,658	\$0	\$222,658
Budget - Faculty Salaries	21.5100	\$2,304,426	\$0	\$2,304,426	21.5100	\$2,381,289	\$0	\$2,381,289
	21.5100	\$2,304,426	\$0	\$2,304,426	22.2600	\$2,603,947	\$0	\$2,603,947
PSY Faculty Leadership Salary 35220002								
Budget - Faculty Salaries	2.0000	\$251,056	\$0	\$251,056	2.0000	\$259,741	\$0	\$259,741
· · · · · · · · · · · · · · · · · · ·	2.0000	\$251,056	\$0	\$251,056	2.0000	\$259,741	\$0	\$259,741

INSTRUCTION

School of Behavioral and Brain Sciences

2021-2022 2022-2023 SALARIES OTHER SALARIES OTHER APPROPRIATION ITEMS FTE and WAGES EXPENSES TOTAL FTE and WAGES EXPENSES TOTAL BBS FS - PSY NTT 35220004 Budget - Faculty Salaries 0.0000 \$0 \$0 \$0 5.5000 \$369,693 \$0 \$369,693 Budget - Lecturers 0.0000 \$0 \$0 \$0 \$152,000 0.0000 \$152,000 \$0 0.0000 \$0 \$0 \$0 5.5000 \$521,693 \$0 \$521,693 BBS PSY Staff Salary 35220005 Budget - Classified Salaries 0.0000 \$0 \$0 \$0 5.0000 \$245,063 \$0 \$245.063 0.0000 \$0 \$0 \$0 5.0000 \$245,063 \$0 \$245,063 SLH FS - Academic 35320001 Budget - Faculty Salaries 12.0000 \$1,395,575 \$0 \$1,395,575 10.0000 \$1,132,916 \$0 \$1,132,916 12.0000 \$1,395,575 \$0 \$1,395,575 10.0000 \$1,132,916 \$0 \$1,132,916 SLH Faculty Leadership Salary 35320002 Budget - Admin Salaries 1.0000 \$187,000 \$0 \$187.000 1 0000 \$192,610 \$0 \$192,610 Budget - Faculty Salaries 1.0000 \$123,692 \$0 \$123,692 1.0000 \$127,403 \$0 \$127,403 2.0000 \$310,692 \$0 \$310,692 2.0000 \$320,013 \$0 \$320,013 BBS FS - SLH NTT 35320003 Budget - Admin Salaries 0.0000 \$0 \$0 \$0 1.0000 \$110,343 \$0 \$110,343 Budget - Faculty Salaries 0.0000 \$0 \$0 \$0 12.5000 \$889,071 \$0 \$889.071 Budget - Lecturers 0.0000 \$0 \$0 \$0 0.0000 \$40,000 \$0 \$40,000 0.0000 \$0 \$0 \$0 13.5000 \$1,039,414 \$0 \$1,039,414 BBS SLH Staff Salary 35320004 Budget - Classified Salaries 0.0000 \$0 \$0 \$0 3.0000 \$138,525 \$0 \$138,525 0.0000 \$0 \$0 \$0 3.0000 \$138,525 \$0 \$138,525 Total School of Behavioral and Brain Sciences Budget - Admin Salaries 1.0000 \$187,000 \$0 \$187,000 5.7500 \$811,728 \$0 \$811,728 Budget - Faculty Salaries 48.5100 \$5,473,192 \$0 \$5,473,192 68.5100 \$6,700.893 \$0 \$6,700,893 Budget - Fac Salaries-Lump Sum 0.0000 \$13,744 \$0 \$13,744 0.0000 \$276,040 \$0 \$276,040 Budget - Lecturers 0.0000 \$0 \$0 \$0 0.0000 \$230,000 \$0 \$230,000 Budget - Classified Salaries 0.0000 \$0 \$0 \$0 18.9300 \$965,677 \$0 \$965,677 Budget -Clas Salaries-Lump Sum 0.0000 \$0 \$0 \$0 0.0000 \$13,000 \$0 \$13,000 Budget - M&O 0.0000 \$0 0.0000 \$0 \$8,220 \$8,220 49.5100 \$5,673,936 \$0 \$5,673,936 93.1900 \$8,997,338 \$8,220 \$9,005,558

INSTRUCTION

School of Interdisciplinary Studies

		2021	21-2022 2022-2023		OTHER EXPENSES \$0 \$0			
		SALARIES	OTHER			SALARIES	OTHER	
APPROPRIATION ITEMS	FTE	and WAGES	EXPENSES	TOTAL	FTE	and WAGES	EXPENSES	TOTAL
IS FS - Academic								
36020001								
Budget - Faculty Salaries	2.0000	\$214,303	\$0	\$214,303	2.0000	\$227,162	\$0	\$227,162
	2.0000	\$214,303	\$0	\$214,303	2.0000	\$227,162	\$0	\$227,162
IS FS - Teach Ed Academic 36020002								
Budget - Adm Salaries-Lump Sum	0.0000	\$0	\$0	\$0	0.0000	\$590	\$0	\$590
Budget - Faculty Salaries	2.0000	\$128,376	\$0	\$128,376	2.0000	\$127,756	\$0	\$127,756
	2.0000	\$128,376	\$0	\$128,376	2.0000	\$128,346	\$0	\$128,346
IS Dean Office Salary 36020003								
Budget - Admin Salaries	0.5658	\$53,061	\$0	\$53,061	0.5000	\$38,075	\$0	\$38,075
Budget - Classified Salaries	1.0000	\$47,471	\$0	\$47,471	1.0000	\$49,370	\$0	\$49,370
	1.5658	\$100,532	\$0	\$100,532	1.5000	\$87,445	\$0	\$87,445
IS FS - NTT 36020006								
Budget - Faculty Salaries	6.0000	\$380,629	\$0	\$380,629	6.0000	\$396,508	\$0	\$396,508
	6.0000	\$380,629	\$0	\$380,629	6.0000	\$396,508	\$0	\$396,508
IS Admin Staff Salary 36020010								
Budget - Adm Salaries-Lump Sum	0.0000	\$0	\$0	\$0	0.0000	\$2,000	\$0	\$2,000
Budget - Classified Salaries	3.0000	\$148,500	\$0	\$148,500	3.0000	\$156,815	\$0	\$156,815
	3.0000	\$148,500	\$0	\$148,500	3.0000	\$158,815	\$0	\$158,815
IS Teach Ed Admin Salary 36020012								
Budget - Admin Salaries	3.0000	\$199,106	\$0	\$199,106	3.0000	\$202,277	\$0	\$202,277
Budget - Classified Salaries	1.8500	\$70,767	\$0	\$70,767	1.8500	\$73,598	\$0	\$73,598
	4.8500	\$269,873	\$0	\$269,873	4.8500	\$275,875	\$0	\$275,875
Total School of Interdisciplinary Stud	ies							
Budget - Admin Salaries	3.5658	\$252,167	\$0	\$252,167	3.5000	\$240,352	\$0	\$240,352
Budget - Adm Salaries-Lump Sum	0.0000	\$0	\$0	\$0	0.0000	\$2,590	\$0	\$2,590
Budget - Faculty Salaries	10.0000	\$723,308	\$0	\$723,308	10.0000	\$751,426	\$0	\$751,426
Budget - Classified Salaries	5.8500	\$266,738	\$0	\$266,738	5.8500	\$279,783	\$0	\$279,783
	19.4158	\$1,242,213	\$0	\$1,242,213	19.3500	\$1,274,151	\$0	\$1,274,151

INSTRUCTION

School of Engineering and Computer Science

		2021	-2022			2022	2022-2023	
		SALARIES	OTHER			SALARIES OTHER		
APPROPRIATION ITEMS	FTE	and WAGES	EXPENSES	TOTAL	FTE	and WAGES	EXPENSES	TOTAL
ECS Dean Office Adm Salary								
37020002								
Budget - Admin Salaries	4.0000	\$343,927	\$0	\$343,927	0.0000	\$0	\$0	\$0
Budget - Classified Salaries	13.8200	\$784,333	\$0	\$784,333	7.8700	\$443,877	\$0	\$443,877
Budget -Clas Salaries-Lump Sum	0.0000	\$11,430	\$0	\$11,430	0.0000	\$17,074	\$0	\$17,074
	17.8200	\$1,139,690	\$0	\$1,139,690	7.8700	\$460,951	\$0	\$460,951
ECS Dean Office Salary								
37020005								
Budget - Admin Salaries	1.0000	\$97,470	\$0	\$97,470	2.0000	\$167,806	\$0	\$167,806
Budget - Faculty Salaries	2.0000	\$160,169	\$0	\$160,169	0.0000	\$0	\$0	\$0
Budget - Classified Salaries	2.1300	\$116,435	\$0	\$116,435	4.1300	\$215,532	\$0	\$215,532
Budget -Clas Salaries-Lump Sum	0.0000	\$0	\$0	\$0	0.0000	\$13,795	\$0	\$13,795
	5.1300	\$374,074	\$0	\$374,074	6.1300	\$397,133	\$0	\$397,133
ECS Lab Fee								
37022008								
Budget - M&O	0.0000	\$0	\$0	\$0	0.0000	\$0	\$185,000	\$185,000
	0.0000	\$0	\$0	\$0	0.0000	\$0	\$185,000	\$185,000
ECS FS - MSE Academic								
37120001								
Budget - Faculty Salaries	7.5450	\$1,182,777	\$0	\$1,182,777	9.1100	\$1,409,055	\$0	\$1,409,055
Budget - Fac Salaries-Lump Sum	0.0000	\$8,957	\$0	\$8,957	0.0000	\$3,000	\$0	\$3,000
	7.5450	\$1,191,734	\$0	\$1,191,734	9.1100	\$1,412,055	\$0	\$1,412,055
ECS MSE Adm Staff Salary								
37120003								
Budget - Classified Salaries	7.6000	\$377,765	\$0	\$377,765	7.6000	\$391,891	\$0	\$391,891
	7.6000	\$377,765	\$0	\$377,765	7.6000	\$391,891	\$0	\$391,891
ECS FS - EE Academic								
37220001		Manager Continue State Control						
Budget - Faculty Salaries	12.5100	\$1,552,981	\$0	\$1,552,981	16.2600	\$2,192,657	\$0	\$2,192,657
Budget - Fac Salaries-Lump Sum	0.0000	\$0	\$0	\$0	0.0000	\$4,850	\$0	\$4,850
	12.5100	\$1,552,981	\$0	\$1,552,981	16.2600	\$2,197,507	\$0	\$2,197,507
ECS FS - EE NTT							,	
37220003								
Budget - Faculty Salaries	10.7500	\$915,862	\$0	\$915,862	10.5000	\$938,548	\$0	\$938,548
DCC DE NA CASE CALL	10.7500	\$915,862	\$0	\$915,862	10.5000	\$938,548	\$0	\$938,548
ECS EE Adm Staff Salary								
37220004	42 222							
Budget - Classified Salaries	13.0000	\$534,654	\$0	\$534,654	13.0000	\$573,106	\$0	\$573,106
	13.0000	\$534,654	\$0	\$534,654	13.0000	\$573,106	\$0	\$573,106

INSTRUCTION

School of Engineering and Computer Science

SALARIES OTHER SALARIES APPROPRIATION ITEMS FTE and WAGES EXPENSES TOTAL FTE and WAGES ECS FS - Biomed Academic	OTHER EXPENSES	TOTAL
	EXPENSES	TOTAL.
ECC EC Diemod Agademia		101111
pco to - promed Academic		
37320001		
Budget - Admin Salaries 0.0000 \$0 \$0 \$0 0.3750 \$44,600	\$0	\$44,600
Budget - Faculty Salaries 13.7800 \$1,662,487 \$0 \$1,662,487 15.7800 \$1,973,88	\$0	\$1,973,881
Budget - Fac Salaries-Lump Sum	\$0	\$0
13.7800 \$1,786,086 \$0 \$1,786,086 16.1550 \$2,018,48	\$0	\$2,018,481
ECS Biomedical Adm Staff 37320002		
Budget - Classified Salaries	\$0	\$513,382
9.0000 \$463,328 \$0 \$463,32B 9.0000 \$513,38	\$0	\$513,382
ECS FS - Biomed NTT 37320009		
Budget - Faculty Salaries 9.0000 \$742,734 \$0 \$742,734 8.0000 \$685,09	\$0	\$685,099
9.0000 \$742,734 \$0 \$742,734 8.0000 \$685,09	\$0	\$685,099
ECS FS - CS Academic 37420001		
Budget - Faculty Salaries 42.9200 \$6,173,698 \$0 \$6,173,699 44.0000 \$6,444,70	7 \$0	\$6,444,707
Budget - Fac Salaries-Lump Sum 0.0000 \$0 \$0 \$0 0.0000 \$19,89	\$0	\$19,897
42.9200 \$6,173,698 \$0 \$6,173,693 44.0000 \$6,464,60	\$0	\$6,464,604
ECS FS - CS NTT		
37420002		
Budget - Faculty Salaries43.0000 \$3,669,196 \$0 \$3,669,195 44.0000 \$3,876,86	\$0	\$3,876,861
43.0000 \$3,669,196 \$0 \$3,669,195 44.0000 \$3,876,86	L \$0	\$3,876,861
ECS CS Adm Staff Salary 37420003		
Budget - Adm Salaries-Lump Sum 0.0000 \$60 \$0 \$60 0.0000 \$	\$0	\$0
Budget - Faculty Salaries 0.0800 \$9,480 \$0 \$9,480 0.0000 \$	\$0	\$0
Budget - Classified Salaries	7 \$0	\$552,367
15.0800 \$614,516 \$0 \$614,515 13.0000 \$552,36	7 \$0	\$552,367
ECS FS - ME NTT 37520002		
Budget - Faculty Salaries	\$0	\$570,684
6.0000 \$535,717 \$0 \$535,717 6.0000 \$570,68	\$0	\$570,684
ECS ME Admin Staff 37520003		
Budget - Classified Salaries	\$0	\$599,671
9.0000 \$473,181 \$0 \$473,181 11.0000 \$599,67	\$0	\$599,671
ECS FS - ME Academic 37520011		
Budget - Faculty Salaries 22.0000 \$2,860,573 \$0 \$2,860,573 24.0000 \$2,970,78	\$0	\$2,970,783
Budget - Fac Salaries-Lump Sum	\$0	\$15,945
22.0000 \$2,860,573 \$0 \$2,860,573 24.0000 \$2,986,72	\$0	\$2,986,728

INSTRUCTION

School of Engineering and Computer Science

		2021	L-2022			2022	2-2023	
		SALARIES	OTHER			SALARIES	OTHER	
APPROPRIATION ITEMS	FTE	and WAGES	EXPENSES	TOTAL	FTE	and WAGES	EXPENSES	TOTAL
Industrical Practice Program								
37620005								
Budget - Admin Salaries	1.0000	\$95,720	\$0	\$95,720	0.0000	\$0	\$0	\$0
Budget - Classified Salaries	4.0000	\$164,768	\$0	\$164,768	3.0000	\$137,043	\$0	\$137,043
	5.0000	\$260,488	\$0	\$260,488	3.0000	\$137,043	\$0	\$137,043
ECS FS - SE Academic								
37720001								
Budget - Faculty Salaries	2.5000	\$580,290	\$0	\$580,290	1.0000	\$105,000	\$0	\$105,000
	2.5000	\$580,290	\$0	\$580,290	1.0000	\$105,000	\$0	\$105,000
System Engineering								4-00/000
37720002								
Budget - Classified Salaries	0.0000	\$0	\$0	\$0	1.0000	\$50,525	\$0	\$50,525
	0.0000	\$0	\$0	\$0	1.0000	\$50,525	\$0	\$50,525
Total School of Engineering and Compu	ter Science							
Budget - Admin Salaries	6.0000	\$537,117	\$0	\$537,117	2.3750	\$212,406	\$0	\$212,406
Budget - Adm Salaries-Lump Sum	0.0000	\$60	\$0	\$60	0.0000	\$0	\$0	\$0
Budget - Faculty Salaries	172.0850	\$20,045,964	\$0	\$20,045,964	178.6500	\$21,167,275	\$0	\$21,167,275
Budget - Fac Salaries-Lump Sum	0.0000	\$132,556	\$0	\$132,556	0.0000	\$43,692	\$0	\$43,692
Budget - Classified Salaries	73.5500	\$3,519,440	\$0	\$3,519,440	69.6000	\$3,477,394	\$0	\$3,477,394
Budget -Clas Salaries-Lump Sum	0.0000	\$11,430	\$0	\$11,430	0.0000	\$30,869	\$0	\$30,869
Budget - M&O	0.0000	\$0	\$0	\$0	0.0000	\$0	\$185,000	\$185,000
	251.6350	\$24,246,567	\$0	\$24,246,567	250.6250	\$24,931,636	\$185,000	\$25,116,636

INSTRUCTION

School of Arts, Technology, Emerging Communication

		2021	-2022			2022	2022-2023		
		SALARIES	OTHER			SALARIES	OTHER		
APPROPRIATION ITEMS	FTE	and WAGES	EXPENSES	TOTAL	FTE	and WAGES	EXPENSES	TOTAL	
ATEC FS - Academic Salaries 38020001									
Budget - Faculty Salaries	36.0000	\$2,991,620	\$0	\$2,991,620	36.0000	\$3,119,296	\$0	\$3,119,296	
	36.0000	\$2,991,620	\$0	\$2,991,620	36.0000	\$3,119,296	\$0	\$3,119,296	
ATEC - Admin Salaries 38020003									
Budget - Admin Salaries	2.0000	\$163,232	\$0	\$163,232	3.0000	\$254,761	\$0	\$254,761	
Budget - Classified Salaries	14.0000	\$792,015	\$0	\$792,015	10.0796	\$625,274	\$0	\$625,274	
	16.0000	\$955,247	\$0	\$955,247	13.0796	\$880,035	\$0	\$880,035	
ATEC - Lab Fees 38022005									
Budget - M&O	0.0000	\$0	\$0	\$0	0.0000	\$0	\$1,680	\$1,680	
	0.0000	\$0	\$0	\$0	0.0000	\$0	\$1,680	\$1,680	
Total School of Arts, Technology, Emer	ging Communication	n							
Budget - Admin Salaries	2.0000	\$163,232	\$0	\$163,232	3.0000	\$254,761	\$0	\$254,761	
Budget - Faculty Salaries	36.0000	\$2,991,620	\$0	\$2,991,620	36.0000	\$3,119,296	\$0	\$3,119,296	
Budget - Classified Salaries	14.0000	\$792,015	\$0	\$792,015	10.0796	\$625,274	\$0	\$625,274	
Budget - M&O	0.0000	\$0	\$0	\$0	0.0000	\$0	\$1,680	\$1,680	
	52.0000	\$3,946,867	\$0	\$3,946,867	49.0796	\$3,999,331	\$1,680	\$4,001,011	

INSTRUCTION

Other Instructional Programs

2021-2022 2022-2023 SALARIES OTHER SALARIES OTHER APPROPRIATION ITEMS FTE and WAGES EXPENSES TOTAL FTE and WAGES EXPENSES TOTAL McDermott Scholars 10320001 Budget - Admin Salaries 1.5700 \$148,914 \$0 \$148,914 1.5700 \$157,106 \$0 \$157,106 1.5700 \$148,914 \$0 \$148,914 1.5700 \$157,106 \$0 \$157,106 VP For Research 14020001 Budget - Admin Salaries 10.3800 \$1,183,344 \$0 \$1,183,344 10.5850 \$1,340,542 \$0 \$1,340,542 Budget - Adm Salaries-Lump Sum 0.0000 \$72,314 \$0 \$72,314 0.0000 \$0 \$0 \$0 Budget - Faculty Salaries 0.5000 \$43,530 \$0 \$43,530 0.5000 \$45,707 \$0 \$45,707 Budget - Classified Salaries \$2,257,573 37.7200 \$0 \$2,257,573 36.7200 \$2,404,736 \$0 \$2,404,736 Budget -Clas Salaries-Lump Sum 0.0000 \$19.589 \$0 \$19.589 0.0000 \$48 \$0 \$48 18.6000 \$3,576,350 \$0 \$3,576,350 47.8050 \$3,791,033 \$0 \$3,791,033 Rsch Supp - Cent Res Off 14020009 Budget - Admin Salaries 5.0000 \$659,066 \$0 \$659,066 6.0000 \$791,716 \$0 \$791,716 Budget - Adm Salaries-Lump Sum 0.0000 \$6,493 \$0 \$6,493 0.0000 \$0 \$0 \$0 Budget - Classified Salaries 32,0000 \$1,839,954 \$0 \$1,839,954 30.3457 \$1,720,320 \$0 \$1,720,320 Budget -Clas Salaries-Lump Sum 0.0000 \$0 \$0 \$0 0.0000 \$94,320 \$0 \$94,320 Budget - M&O 0.0000 \$0 \$0 \$0 0.0000 \$1 \$1 37.0000 \$2,505,513 \$0 \$2,505,513 36.3457 \$2,606,356 \$1 \$2,606,357 Undergraduate Education 21220001 Budget - Admin Salaries 4.0000 \$323,049 \$323,049 \$0 4.0000 \$339.008 \$0 \$339,008 Budget - Classified Salaries 6.1068 \$343.695 \$0 \$343,695 5.9658 \$363,157 \$0 \$363,157 10.1068 \$666,744 \$0 \$666,744 9.9658 \$702,165 \$0 \$702,165 Graduate Education 21620000 Budget - Admin Salaries 1.5000 \$148,038 \$0 \$148,038 1.7500 \$177,900 \$0 \$177,900 Budget - Classified Salaries _0.0000 \$471,861 \$0 \$471,861 11.0000 \$537,094 \$0 \$537,094 Budget -Clas Salaries-Lump Sum 0.0000 \$0 0.0000 \$59,390 \$0 \$59,390 11.5000 \$619,899 \$0 \$619,899 12.7500 \$774.384 \$0 \$774,384 Honors Programs 22020001 Budget - Classified Salaries 1.9707 \$101.212 \$0 \$101.212 2.0000 \$103,388 \$0 \$103,388 1.9707 \$101,212 \$0 \$101,212 2.0000 \$103,388 \$0 \$103,388 Merit Pool-101 43020030 Budget - Adm Salaries-Lump Sum 0.0000 \$129,655 \$0 \$129,655 0.0000 \$121,285 \$0 \$121,285 Budget - Fac Salaries-Lump Sum 0.0000 \$3,018,165 \$0 \$3,018,165 0.0000 \$3,137,046 \$0 \$3,137,046 Budget -Clas Salaries-Lump Sum 0.0000 \$326,417 \$0 \$326.417 0.0000 \$503.855 \$0 \$503,855 0.0000 \$3,474,237 \$0 \$3,474,237 0.0000 \$3,762,186 \$0 \$3,762,186

INSTRUCTION

Other Instructional Programs

		2021	-2022		2022-2023				
		SALARIES	OTHER			SALARIES	OTHER		
APPROPRIATION ITEMS	FTE	and WAGES	EXPENSES	TOTAL	FTE	and WAGES	EXPENSES	TOTAL	
Merit Pool-401						la me			
43020042									
Budget - Adm Salaries-Lump Sum	0.0000	\$158,454	\$0	\$158,454	0.0000	\$186,328	\$0	\$186,328	
Budget - Fac Salaries-Lump Sum	0.0000	\$38,936	\$0	\$38,936	0.0000	\$38,677	\$0	\$38,677	
Budget -Clas Salaries-Lump Sum	0.0000	\$299,679	\$0	\$299,679	0.0000	\$473,757	\$0	\$473,757	
	0.0000	\$497,069	\$0	\$497,069	0.0000	\$698,762	\$0	\$698,762	
MVC Lab Fees									
61122002									
Budget - M&O	0.0000	\$0	\$0	\$0	0.0000	\$0	\$270	\$270	
	0.0000	\$0	\$0	\$0	0.0000	\$0	\$270	\$270	
Total Other Instructional Programs									
Budget - Admin Salaries	22.4500	\$2,462,411	\$0	\$2,462,411	23.9050	\$2,806,272	\$0	\$2,806,272	
Budget - Adm Salaries-Lump Sum	0.0000	\$366,916	\$0	\$366,916	0.0000	\$307,613	\$0	\$307,613	
Budget - Faculty Salaries	0.5000	\$43,530	\$0	\$43,530	0.5000	\$45,707	\$0	\$45,707	
Budget - Fac Salaries-Lump Sum	0.0000	\$3,057,101	\$0	\$3,057,101	0.000	\$3,175,723	\$0	\$3,175,723	
Budget - Classified Salaries	87.7975	\$5,014,295	\$0	\$5,014,295	86.0315	\$5,128,695	\$0	\$5,128,695	
Budget -Clas Salaries-Lump Sum	0.0000	\$645,685	\$0	\$645,685	0.0000	\$1,131,370	\$0	\$1,131,370	
Budget - M&O	0.0000	\$0	\$0	\$0	0.0000	\$0	\$271	\$271	
	110.7475	\$11,589,938	\$0	\$11,589,938	110.4365	\$12,595,380	\$271	\$12,595,651	

INSTRUCTION

		2021	L-2022			2022	2-2023	
		SALARIES	OTHER			SALARIES	OTHER	
APPROPRIATION ITEMS	FTE	and WAGES	EXPENSES	TOTAL	FTE	and WAGES	EXPENSES	TOTAL
Total INSTRUCTION								
Budget - Admin Salaries	70.8378	\$6,821,710	\$0	\$6,821,710	77.3850	\$7,690,377	\$0	\$7,690,377
Budget - Adm Salaries-Lump Sum	0.0000	\$372,257	\$0	\$372,257	0.0000	\$349,219	\$0	\$349,219
Budget - Faculty Salaries	727.5706	\$76,340,078	\$0	\$76,340,078	739.1971	\$79,183,967	\$0	\$79,183,967
Budget - Fac Salaries-Lump Sum	0.0000	\$3,258,690	\$0	\$3,258,690	0.0000	\$4,140,705	\$0	\$4,140,705
Budget - Lecturers	0.0000	\$0	\$0	\$0	0.0000	\$230,000	\$0	\$230,000
Budget - Classified Salaries	306.8775	\$15,742,377	\$0	\$15,742,377	325.1711	\$17,328,658	\$0	\$17,328,658
Budget -Clas Salaries-Lump Sum	0.0000	\$685,532	\$0	\$685,532	0.0000	\$1,455,230	\$0	\$1,455,230
Budget - M&O	0.0000	\$0	\$0	\$0	0.0000	\$0	\$586,581	\$586,581
	1,105.2859	\$103,220,644	\$0	\$103,220,644	1,141.7532	\$110,378,156	\$586,581	\$110,964,737

ACADEMIC SUPPORT Organized Activities

		2021	1-2022		2022-2023			
		SALARIES	OTHER			SALARIES	OTHER	
APPROPRIATION ITEMS	FTE	and WAGES	EXPENSES	TOTAL	FTE	and WAGES	EXPENSES	TOTAL
Callier - Contingency								
35729001								
Budget - M&O	0.0000	\$0	\$500	\$500	0.0000	\$0	\$500	\$500
	0.0000	\$0	\$500	\$500	0.0000	\$0	\$500	\$500
Callier - Administration								
35729002								
Budget - M&O	0.0000	\$0	\$2,000	\$2,000	0.0000	\$0	\$1,500	\$1,500
Budget - Travel	0.0000	\$0	\$500	\$500	0.0000	\$0	\$500	\$500
	0.0000	\$0	\$2,500	\$2,500	0.0000	\$0	\$2,000	\$2,000
Callier - Speech Language Path								
35729003								
Budget - Other Salary & Wages	0.0000	\$20,000	\$0	\$20,000	0.0000	\$14,000	\$0	\$14,000
Budget - Benefits	0.0000	\$0	\$100	\$100	0.0000	\$0	\$74	\$74
Budget - M&O	0.0000	\$0	\$4,000	\$4,000	0.0000	\$0	\$2,000	\$2,000
	0.0000	\$20,000	\$4,100	\$24,100	0.0000	\$14,000	\$2,074	\$16,074
Callier - Educ Programs								
35729012								
Budget - Classified Salaries	1.0500	\$38,088	\$0	\$38,088	1.0500	\$39,611	\$0	\$39,611
Budget -Clas Salaries-Lump Sum	0.0000	\$2,000	\$0	\$2,000	0.0000	\$2,000	\$0	\$2,000
Budget - Other Salary & Wages	0.0000	\$2,000	\$0	\$2,000	0.0000	\$2,000	\$0	\$2,000
Budget - Longevity Pay	0.0000	\$788	\$0	\$788	0.0000	\$539	\$0	\$539
Budget - Benefits	0.0000	\$0	\$15,689	\$15,689	0.0000	\$0	\$16,492	\$16,492
Budget - M&O	0.0000	\$0	\$7,122	\$7,122	0.0000	\$0	\$22,000	\$22,000
	1.0500	\$42,876	\$22,811	\$65,687	1.0500	\$44,150	\$38,492	\$82,642
Callier - Audiology								
35729014								
Budget - Other Salary & Wages	0.0000	\$2,226	\$0	\$2,226	0.0000	\$3,000	\$0	\$3,000
Budget - Benefits	0.0000	\$0	\$11	\$11	0.0000	\$0	\$16	\$16
Budget - M&O	0.0000	\$0	\$7,000	\$7,000	0.0000	\$0	\$6,000	\$6,000
	0.0000	\$2,226	\$7,011	\$9,237	0.0000	\$3,000	\$6,016	\$9,016
Callier - Technical Service								
35729016								
Budget - M&O	0.0000	\$0	\$2,500	\$2,500	0.0000	\$0	\$650	\$650
Budget - Travel	0.0000	\$0	\$139	\$139	0.0000	\$0	\$100	\$100
	0.0000	\$0	\$2,639	\$2,639	0.0000	\$0	\$750	\$750
Callier - Business Office								
35729017								
Budget - Other Salary & Wages	0.0000	\$15,000	\$0	\$15,000	0.0000	\$10,000	\$0	\$10,000
Budget - Benefits	0.0000	\$0	\$75	\$75	0.0000	\$0	\$53	\$53
Budget - M&O	0.0000	\$0	\$345,000	\$345,000	0.0000	\$0	\$109,800	\$109,800
Budget - Travel	0.0000	\$0	\$278	\$273	0.0000	\$0	\$200	\$200
	0.0000	\$15,000	\$345,353	\$360,353	0.0000	\$10,000	\$110,053	\$120,053

ACADEMIC SUPPORT Organized Activities

2021-2022 2022-2023 SALARIES OTHER SALARIES OTHER APPROPRIATION ITEMS FTE and WAGES EXPENSES TOTAL FTE and WAGES EXPENSES TOTAL Callier - Clinical Support 35729020 Budget - Admin Salaries 19.8900 \$1,414,579 \$0 \$1,414,579 20.9600 \$1,590,033 \$0 \$1,590,033 Budget - Adm Salaries-Lump Sum 0.0000 \$81,098 \$0 \$81,098 0.0000 \$60,228 \$0 \$60,228 Budget - Admin Salaries-Suppl 0.0000 \$0 \$0 \$0 0.0000 \$10,000 \$0 \$10,000 Budget - Fac Salaries-Suppl 0.0000 \$0 \$0 \$0 0.0000 \$6,000 \$0 \$6,000 Budget - Classified Salaries 23.9700 \$1,135,475 \$0 \$1,135,475 24.5000 \$1,216,827 \$0 \$1,216,827 Budget -Clas Salaries-Lump Sum 0.0000 \$65,000 \$0 \$65,000 0.0000 \$79,000 \$0 \$79,000 Budget - Other Salary & Wages 0.0000 \$55,000 \$0 \$55,000 0.0000 \$55,000 \$0 \$55,000 Budget - Longevity Pay 0.0000 \$32,267 \$0 \$32,267 0.0000 \$29,932 \$0 \$29,932 Budget - Benefits 0.0000 \$0 \$967.022 \$967,022 0.0000 \$0 \$1,033,779 \$1,033,779 Budget - M&O 0.0000 \$16,567 \$16,567 0.0000 \$13,123 \$13,123 43.8600 \$2,783,419 \$983,589 \$3,767,008 45.4600 \$3,047,020 \$1,046,902 \$4,093,922 Total Organized Activities Budget - Admin Salaries 19.8900 \$1,414,579 \$0 \$1,414,579 20.9600 \$1,590,033 \$0 \$1,590,033 Budget - Adm Salaries-Lump Sum 0.0000 \$81,098 \$0 \$81,098 0.0000 \$60,228 \$0 \$60,228 Budget - Admin Salaries-Suppl 0.0000 \$0 \$0 \$0 0.0000 \$10,000 \$0 \$10,000 Budget - Fac Salaries-Suppl 0.0000 \$0 \$0 \$0 0.0000 \$6,000 \$0 \$6,000 Budget - Classified Salaries 25.0200 \$1,173,563 \$0 \$1,173,563 25.5500 \$1,256,438 \$0 \$1,256,438 Budget -Clas Salaries-Lump Sum 0.0000 \$67,000 \$0 \$67,000 0.0000 \$81,000 \$0 \$81,000 Budget - Other Salary & Wages 0.0000 \$94,226 \$0 \$94,226 0.0000 \$84,000 \$0 \$84,000 Budget - Longevity Pay 0.0000 \$33,055 \$0 \$33,055 0.0000 \$30,471 \$0 \$30,471 Budget - Benefits 0.0000 \$0 \$982.897 \$982,897 0.0000 \$1,050,414 \$0 \$1,050,414 Budget - M&O 0.0000 \$0 \$384,689 \$384,689 0.0000 \$0 \$155,573 \$155,573 Budget - Travel 0.0000 \$917 \$917 0.0000 \$800 \$800 44.9100 \$2,863,521 \$1,368,503 \$4,232,024 46.5100 \$3,118,170 \$1,206,787 \$4,324,957

ACADEMIC SUPPORT

		202:	1-2022		2022-2023				
		SALARIES	OTHER			SALARIES	OTHER		
APPROPRIATION ITEMS	FTE	and WAGES	EXPENSES	TOTAL	FTE	and WAGES	EXPENSES	TOTAL	
Total ACADEMIC SUPPORT									
Budget - Admin Salaries	19.8900	\$1,414,579	\$0	\$1,414,579	20.9600	\$1,590,033	\$0	\$1,590,033	
Budget - Adm Salaries-Lump Sum	0.0000	\$81,098	\$0	\$81,098	0.0000	\$60,228	\$0	\$60,228	
Budget - Admin Salaries-Suppl	0.0000	\$0	\$0	\$0	0.0000	\$10,000	\$0	\$10,000	
Budget - Fac Salaries-Suppl	0.0000	\$0	\$0	\$0	0.0000	\$6,000	\$0	\$6,000	
Budget - Classified Salaries	25.0200	\$1,173,563	\$0	\$1,173,563	25.5500	\$1,256,438	\$0	\$1,256,438	
Budget -Clas Salaries-Lump Sum	0.0000	\$67,000	\$0	\$67,000	0.0000	\$81,000	\$0	\$81,000	
Budget - Other Salary & Wages	0.0000	\$94,226	\$0	\$94,226	0.0000	\$84,000	\$0	\$84,000	
Budget - Longevity Pay	0.0000	\$33,055	\$0	\$33,055	0.0000	\$30,471	\$0	\$30,471	
Budget - Benefits	0.0000	\$0	\$982,897	\$982,897	0.0000	\$0	\$1,050,414	\$1,050,414	
Budget - M&O	0.0000	\$0	\$384,689	\$384,689	0.0000	\$0	\$155,573	\$155,573	
Budget - Travel	0.0000	\$0	\$917	\$917	0.0000	\$0	\$800	\$800	
	44.9100	\$2,863,521	\$1,368,503	\$4,232,024	46.5100	\$3,118,170	\$1,206,787	\$4,324,957	

SPECIAL ITEM INSTRUCTIONAL SUPPORT Science, Engineering, and Math

belonee, ingineering, and main									
_		2021	-2022			2022-2023 SALARIES OTHER and WAGES EXPENSES TOTAL \$0 \$0 \$0 \$0 \$0 \$0 \$0 \$0 \$0 \$0 \$0 \$0 \$0 \$			
		SALARIES	OTHER			SALARIES	OTHER		
APPROPRIATION ITEMS	FTE	and WAGES	EXPENSES	TOTAL	FTE	and WAGES	EXPENSES	TOTAL	
NS&M FS - F2 SI Sem									
32820004									
Budget - Admin Salaries	5.0000	\$381,030	\$0	\$381,030	0.0000	\$0	\$0	\$0	
Budget - Faculty Salaries	1.0000	\$87,494	\$0	\$87,494	0.0000			\$0	
Budget - M&O	0.0000	\$0	\$1,639	\$1,639	0.0000	\$0	\$0	\$0	
	6.0000	\$468,524	\$1,639	\$470,163	0.0000	\$0	\$0	\$0	
Total Science, Engineering, and Math									
Budget - Admin Salaries	5.0000	\$381,030	\$0	\$381,030	0.0000	\$0	\$0	\$0	
Budget - Faculty Salaries	1.0000	\$87,494	\$0	\$87,494	0.0000	\$0	\$0	\$0	
Budget - M&O	0.0000	\$0	\$1,639	\$1,639	0.0000	\$0	\$0	\$0	
	6.0000	\$468,524	\$1,639	\$470,163	0.0000	\$0	\$0	\$0	

SPECIAL ITEM INSTRUCTIONAL SUPPORT Academic Bridge Program

		2021	-2022			2022	2-2023	
		SALARIES	OTHER			SALARIES	OTHER	
APPROPRIATION ITEMS	FTE	and WAGES	EXPENSES	TOTAL	FTE	and WAGES	EXPENSES	TOTAL
Academic Bridge Program Op Exp 36020017								
Budget - M&O	0.0000	\$0	\$404,054	\$404,054	0.0000	\$0	\$342,017	\$342,017
	0.0000	\$0	\$404,054	\$404,054	0.0000	\$0	\$342,017	\$342,017
Total Academic Bridge Program								
Budget - M&O	0.0000	\$0	\$404,054	\$404,054	0.0000	\$0	\$342,017	\$342,017
	0.0000	\$0	\$404,054	\$404,054	0.0000	\$0	\$342,017	\$342,017

SPECIAL ITEM INSTRUCTIONAL SUPPORT

		2021	-2022			2022		
		SALARIES	OTHER			SALARIES	OTHER	
APPROPRIATION ITEMS	FTE	and WAGES	EXPENSES	TOTAL	FTE	and WAGES	EXPENSES	TOTAL
Total SPECIAL ITEM INSTRUCTIONAL SUPP	OPT							
Budget - Admin Salaries	5.0000	\$381,030	\$0	\$381,030	0.0000	\$0	\$0	Ċ0
Budget - Faculty Salaries	1.0000	\$87,494	\$0	\$87,494	0.0000	\$0	\$0	\$0 \$0
Budget - M&O	0.0000	\$0	\$405,693	\$405,693	0.0000	\$0	\$342,017	\$342,017
	6.0000	\$468,524	\$405,693	\$874,217	0.0000	\$0	\$342,017	\$342.017

		2021	L-2022			2022	-2023	
		SALARIES	OTHER			SALARIES	OTHER	
APPROPRIATION ITEMS	FTE	and WAGES	EXPENSES	TOTAL	FTE	and WAGES	EXPENSES	TOTAL
Digital MEMS								
14020016								
Budget - Faculty Salaries	0.9445	\$262,207	\$0	\$262,207	0.1000	\$28,317	\$0	\$28,317
	0.9445	\$262,207	\$0	\$262,207	0.1000	\$28,317	\$0	\$28,317
Brain Health Institute								,,
14520004								
Budget - Admin Salaries	2.1716	\$282,112	\$0	\$282,112	2.4250	\$251,224	\$0	\$251,224
Budget - Classified Salaries	7.5000	\$429,033	\$0	\$429,033	6.9474	\$432,026	\$0	\$432,026
Budget - M&O	0.0000	\$0	\$10	\$10	0.0000	\$0	\$4	\$4
	9.6716	\$711,145	\$10	\$711,155	9.3724	\$683,250	\$4	\$683,254
Rsch Supp - CVL								
21820013								
Budget - Admin Salaries	1.0000	\$92,720	\$0	\$92,720	1.0000	\$98,255	\$0	\$98,255
Budget - Faculty Salaries	0.0750	\$848	\$0	\$848	0.0250	\$283	\$0	\$283
Budget - Fac Salaries-Suppl	0.0000	\$0	\$0	\$0	0.0000	\$42,000	\$0	\$42,000
Budget - Classified Salaries	7.0000	\$425,996	\$0	\$425,996	7.0000	\$440,625	\$0	\$440,625
Budget - M&O	0.0000	\$0	\$38,239	\$38,239	0.0000	\$0	\$29,539	\$29,539
	8.0750	\$519,564	\$38,239	\$557,803	8.0250	\$581,163	\$29,539	\$610,702
Foundation Modern Euro CIV 21920001								
Budget - Classified Salaries	2.0000	\$95,063	\$0	\$95,063	2.0000	\$99,784	\$0	\$99,784
	2.0000	\$95,063	\$0	\$95,063	2.0000	\$99,784	\$0	\$99,784
Rsch Supp - NSM								
32020001								
Budget - Admin Salaries	1.5000	\$356,290	\$0	\$356,290	2.2000	\$365,896	\$0	\$365,896
Budget - Faculty Salaries	2.0000	\$317,004	\$0	\$317,004	2.0000	\$325,068	\$0	\$325,068
Budget - Classified Salaries	0.5000	\$23,994	\$0	\$23,994	0.5000	\$23,994	\$0	\$23,994
Budget - M&O	0.0000	\$0	\$124,422	\$124,422	0.0000	\$0	\$171,914	\$171,914
	4.0000	\$697,288	\$124,422	\$821,710	4.7000	\$714,958	\$171,914	\$886,872
Startup - Julia Chan								
32220021								
Budget - Admin Salaries	1.0000	\$48,000	\$0	\$48,000	0.0000	\$0	\$0	\$0
	1.0000	\$48,000	\$0	\$48,000	0.0000	\$0	\$0	\$0
Rsch Dev - Mac Institute 32620007								
Budget - Admin Salaries	3.0000	\$284,630	\$0	\$284,630	3.0000	\$294,592	\$0	\$294,592
Budget - Faculty Salaries	1.0000	\$273,925	\$0	\$273,925	1.0000	\$283,512	\$0	\$283,512
Budget - M&O	0.0000	\$0	\$14,936	\$14,936	0.0000	\$0	\$14,936	\$14,936
	4.0000	\$558,555	\$14,936	\$573,491	4.0000	\$578,104	\$14,936	\$593,040
Rsch Supp - EPPS 33020062								
Budget - Faculty Salaries	0.6856	\$143,541	\$0	\$143,541	0.6900	\$145,471	\$0	\$145,471
Budget - Fac Salaries-Lump Sum	0.0000	\$90	\$0	\$90	0.0000	\$225	\$0	\$225
	0.6856	\$143,631	\$0	\$143,631	0.6900	\$145,696	\$0	\$145,696

		2021	L-2022			2022	2-2023	
		SALARIES	OTHER			SALARIES	OTHER	
APPROPRIATION ITEMS	FTE	and WAGES	EXPENSES	TOTAL	FTE	and WAGES	EXPENSES	TOTAL
Research Expenditure								
34020002								
Budget - M&O	0.0000	\$0	\$304,500	\$304,500	0.0000	\$0	\$0	\$(
Budget - Travel	0.0000	\$0	\$500,000	\$500,000	0.0000	\$0	\$0	\$0
Rsch Supp - BBS	0.0000	\$0	\$804,500	\$804,500	0.0000	\$0	\$0	\$0
35020087								
Budget - Fac Salaries-Lump Sum	0.0000	\$9,095	\$0	\$9,095	0.0000	\$0	\$0	\$0
**************************************	0.0000	\$9,095	\$0	\$9,095	0.0000	\$0	\$0	\$0
AY20-21 Autism Grant Program 35021091								
Budget - Classified Salaries	3.5625	\$202,043	\$0	\$202,043	3.7500	\$251,100	\$0	\$251,100
Budget - Longevity Pay	0.0000	\$1,110	\$0	\$1,110	0.0000	\$1,640	\$0	\$1,640
Budget - Benefits	0.0000	\$0	\$70,078	\$70,078	0.0000	\$0	\$84,897	\$84,897
	3.5625	\$203,153	\$70,078	\$273,231	3.7500	\$252,740	\$84,897	\$337,637
PSY Rsch Supp - BBS 35220003								
Budget - Admin Salaries	0.7500	\$216,173	\$0	\$216,173	0.0000	\$0	\$0	\$0
Budget - Faculty Salaries	2.0000	\$544,985	\$0	\$544,985	3.0000	\$745,968	\$0	\$745,968
Budget - Fac Salaries-Lump Sum	0.000	\$0	\$0	\$0	0.0000	\$9,332	\$0	\$9,332
	2.7500	\$761,158	\$0	\$761,158	3.0000	\$755,300	\$0	\$755,300
Rsch Supp - ECS 37020009						,,	**	4,00,000
Budget - Admin Salaries	1.0000	\$65,000	\$0	\$65,000	1.0140	\$72,388	\$0	\$72,388
Budget - M&O	0.0000	\$0	\$0	\$0	0.0000	\$0	\$2	\$72,380
	1.0000	\$65,000	\$0	\$65,000	1.0140	\$72,388	\$2	\$72,390
ECS FS - MSE Academic				,	-11	4.2,300	Y 2	Ų 12,330
37120009								
Budget - Admin Salaries	1.0000	\$86,879	\$0	\$86,879	1.0000	\$95,567	\$0	\$95,567
Budget - Faculty Salaries	4.6750	\$741,430	\$0	\$741,430	4.7300	\$793,892	\$0	\$793,892
Budget - Fac Salaries-Lump Sum	0.0000	\$8,958	\$0	\$8,958	0.0000	\$3,000	\$0	\$3,000
	5.6750	\$837,267	\$0	\$837,267	5.7300	\$892,459	\$0	\$892,459
ECS FS - BE Academic 37320004								4052,105
Budget - Faculty Salaries	2.2200	\$343,497	\$0	\$343,497	2.2200	\$369,550	\$0	\$369,550
	2.2200	\$343,497	\$0	\$343,497	2.2200	\$369,550	\$0	\$369,550
A&H RA T&F		4-10,121		4313/13/	2.2200	\$369,550	\$0	\$369,550
40024001								
Budget - Other Expenses	0.0000	\$0	\$12,423	\$12,423	0.0000	\$0	\$127,843	\$127,843
AMEG DA MED	0.0000	\$0	\$12,423	\$12,423	0.0000	\$0	\$127,843	\$127,843
ATEC RA T&F								
40024002		j						
Budget - Other Expenses	0.0000	\$0	\$100,280	\$100,280	0.0000	\$0	\$108,098	\$108,098
	0.0000	\$0	\$100,280	\$100,280	0.0000	\$0	\$108,098	\$108,098

		202	1-2022			202	\$0 \$749,010 \$74 \$0 \$749,010 \$74 \$0 \$749,010 \$74 \$0 \$0 \$0 \$0 \$0 \$146,407 \$14			
		SALARIES	OTHER			SALARIES	OTHER			
APPROPRIATION ITEMS	FTE	and WAGES	EXPENSES	TOTAL	FTE	and WAGES	EXPENSES	TOTAL		
BBS RA T&F										
40024003										
Budget - Other Expenses	0.0000	\$0	\$534,164	\$534,164	0.0000	\$0	\$749,010	\$749,010		
	0.0000	\$0	\$534,164	\$534,164	0.0000	\$0	\$749,010	\$749,010		
ECS RA T&F										
40024004										
Budget - Other Expenses	0.0000	\$0	\$6,469,612	\$6,469,612	0.0000	\$0	\$0	\$0		
	0.0000	\$0	\$6,469,612	\$6,469,612	0.0000	\$0	\$0	\$0		
EPPS RA T&F										
40024005										
Budget - Other Expenses	0.0000	\$0	\$104,514	\$104,514	0.0000	\$0	\$146,407	\$146,407		
	0.0000	\$0	\$104,514	\$104,514	0.0000	\$0	\$146,407	\$146,407		
JSOM RA T&F										
40024006										
Budget - Other Expenses	0.0000	\$0	\$0	\$0	0.0000	\$0	\$803,103	\$803,103		
	0.0000	\$0	\$0	\$0	0.0000	\$0	\$803,103	\$803,103		
NSM RA T&F										
40024007										
Budget - Other Expenses	0.0000	\$0	\$0	\$0	0.0000	\$0	\$2,575,235	\$2,575,235		
	0.0000	\$0	\$0	\$0	0.0000	\$0	\$2,575,235	\$2,575,235		
Administrative RA T&F				**	0.000	7.	42/3/3/200	42,5,5,255		
40024009										
Budget - Other Expenses	0.0000	\$0	\$28,792	\$28,792	0.0000	\$0	\$0	\$0		
	0.0000	\$0	\$28,792	\$28,792	0.0000	\$0	\$0	\$0		
Merit Pool-201			4-07.00	4207722	0.000	70	40	40		
43020040										
Budget - Adm Salaries-Lump Sum	0.0000	\$88,195	\$0	\$88,195	0.0000	\$70,117	\$0	\$70,117		
Budget - Fac Salaries-Lump Sum	0.0000	\$110,365	\$0	\$110,365	0.0000	\$113,133	\$0	\$113,133		
Budget -Clas Salaries-Lump Sum	0.0000	\$76,362	\$0	\$76,362	0.0000	\$112,055	\$0	\$112,055		
Danie Danie Danie	0.0000	\$274,922	\$0	\$274,922	0.0000	\$295,305	\$0	\$295,305		
Autism Grant Program	0.000	42,1,322	40	9214,322	0.0000	7293,303	70	\$295,305		
43021046										
Budget - Fac Salaries-Lump Sum	0.0000	\$25,231	\$0	\$25,231	0.0000	\$37,776	\$0	\$37,776		
Budget - Research Asst-Salary	0.0000	\$30,153	\$0	\$30,153	0.0000	\$41,706	\$0	\$41,706		
Budget -Clas Salaries-Lump Sum	0.0000	\$45,439	\$0	\$45,439	0.0000	\$116,935	\$0	\$116,935		
Budget - Other Salary & Wages	0.0000	\$130,105	\$0	\$130,105	0.0000	\$62,223	\$0	\$62,223		
Budget - Benefits	0.0000	\$130,105	\$14,229	\$14,229	0.0000					
Budget - M&O	0.0000	\$0	\$36,431	\$36,431	0.0000	\$0	\$31,533	\$31,533		
Budget - Travel	0.0000	\$0	\$2,000	\$2,000	0.0000	\$0 \$0	\$18,581	\$18,581		
Dauget Haver	0.0000	\$230,928	\$52,660	\$2,000	0.0000	\$258,640	\$1,553	\$1,553 \$310,307		

	2021-2022				2022-2023			
		SALARIES	OTHER			SALARIES	OTHER	
APPROPRIATION ITEMS	FTE	and WAGES	EXPENSES	TOTAL	FTE	and WAGES	EXPENSES	TOTAL
Total Research Enhancement								
Budget - Admin Salaries	11.4216	\$1,431,804	\$0	\$1,431,804	10.6390	\$1,177,922	\$0	\$1,177,922
Budget - Adm Salaries-Lump Sum	0.0000	\$88,195	\$0	\$88,195	0.0000	\$70,117	\$0	\$70,117
Budget - Faculty Salaries	13.6001	\$2,627,437	\$0	\$2,627,437	13.7650	\$2,692,061	\$0	\$2,692,061
Budget - Fac Salaries-Lump Sum	0.0000	\$153,739	\$0	\$153,739	0.0000	\$163,466	\$0	\$163,466
Budget - Fac Salaries-Suppl	0.0000	\$0	\$0	\$0	0.0000	\$42,000	\$0	\$42,000
Budget - Research Asst-Salary	0.0000	\$30,153	\$0	\$30,153	0.0000	\$41,706	\$0	\$41,706
Budget - Classified Salaries	20.5625	\$1,176,129	\$0	\$1,176,129	20.1974	\$1,247,529	\$0	\$1,247,529
Budget -Clas Salaries-Lump Sum	0.0000	\$121,801	\$0	\$121,801	0.0000	\$228,990	\$0	\$228,990
Budget - Other Salary & Wages	0.0000	\$130,105	\$0	\$130,105	0.0000	\$62,223	\$0	\$62,223
Budget - Longevity Pay	0.0000	\$1,110	\$0	\$1,110	0.0000	\$1,640	\$0	\$1,640
Budget - Benefits	0.0000	\$0	\$84,307	\$84,307	0.0000	\$0	\$116,430	\$116,430
Budget - M&O	0.0000	\$0	\$518,538	\$518,538	0.0000	\$0	\$234,976	\$234,976
Budget - Travel	0.0000	\$0	\$502,000	\$502,000	0.0000	\$0	\$1,553	\$1,553
Budget - Other Expenses	0.0000	\$0	\$7,249,785	\$7,249,785	0.0000	\$0	\$4,509,696	\$4,509,696
	15.5842	\$5,760,473	\$8,354,630	\$14,115,103	44.6014	\$5,727,654	\$4,862,655	\$10,590,309

BASIC RESEARCH

	2021-2022				2022-2023			
APPROPRIATION ITEMS	FTE	SALARIES and WAGES	OTHER EXPENSES	TOTAL	FTE	SALARIES and WAGES	OTHER EXPENSES	TOTAL
Total BASIC RESEARCH								
Budget - Admin Salaries	11.4216	\$1,431,804	\$0	\$1,431,804	10.6390	\$1,177,922	\$0	\$1,177,92
Budget - Adm Salaries-Lump Sum	0.0000	\$88,195	\$0	\$88,195	0.0000	\$70,117	\$0	\$70,113
Budget - Faculty Salaries	13.6001		\$0					
-		\$2,627,437		\$2,627,437	13.7650	\$2,692,061	\$0	\$2,692,061
Budget - Fac Salaries-Lump Sum	0.0000	\$153,739	\$0	\$153,739	0.0000	\$163,466	\$0	\$163,466
Budget - Fac Salaries-Suppl	0.0000	\$0	\$0	\$0	0.0000	\$42,000	\$0	\$42,000
Budget - Research Asst-Salary	0.0000	\$30,153	\$0	\$30,153	0.0000	\$41,706	\$0	\$41,70
Budget - Classified Salaries	20.5625	\$1,176,129	\$0	\$1,176,129	20.1974	\$1,247,529	\$0	\$1,247,52
Budget -Clas Salaries-Lump Sum	0.0000	\$121,801	\$0	\$121,801	0.0000	\$228,990	\$0	\$228,99
Budget - Other Salary & Wages	0.0000	\$130,105	\$0	\$130,105	0.0000	\$62,223	\$0	\$62,22
Budget - Longevity Pay	0.0000	\$1,110	\$0	\$1,110	0.0000	\$1,640	\$0	\$1,64
Budget - Benefits	0.0000	\$0	\$84,307	\$84,307	0.0000	\$0	\$116,430	\$116,43
Budget - M&O	0.0000	\$0	\$518,538	\$518,538	0.0000	\$0	\$234,976	\$234,97
Budget - Travel	0.0000	\$0	\$502,000	\$502,000	0.0000	\$0	\$1,553	\$1,55
Budget - Other Expenses	0.0000	\$0	\$7,249,785	\$7,249,785	0.0000	\$0	\$4,509,696	\$4,509,69
	45.5842	\$5,760,473	\$8,354,630	\$14,115,103	44.6014	\$5,727,654	\$4,862,655	\$10,590,309

SPECIAL ITEMS DIRECTED RESEARCH Center for Applied Biology

		2021	L-2022			2022-2023			
		SALARIES	OTHER			SALARIES	OTHER		
APPROPRIATION ITEMS	FTE	and WAGES	EXPENSES	TOTAL	FTE	and WAGES	EXPENSES	TOTAL	
S.I. Center Applied Biology 32120013									
Budget - MiO	0.0000	\$0	\$68,048	\$68,048	0.0000	\$0	\$66,561	\$66,561	
	0.0000	\$0	\$68,048	\$68,048	0.0000	\$0	\$66,561	\$66,561	
SI Center Applied Biology 2 32120016								,,	
Budget - Faculty Salaries	1.0000	\$131,733	\$0	\$131,733	1.0000	\$136,233	\$0	\$136,233	
	1.0000	\$131,733	\$0	\$131,733	1.0000	\$136,233	\$0	\$136,233	
Total Center for Applied Biology									
Budget - Faculty Salaries	1.0000	\$131,733	\$0	\$131,733	1.0000	\$136,233	\$0	\$136,233	
Budget - M&O	0.0000	\$0	\$68,048	\$68,048	0.0000	\$0	\$66,561	\$66,561	
	1.0000	\$131,733	\$68,048	\$199,781	1.0000	\$136,233	\$66,561	\$202,794	

SPECIAL ITEMS DIRECTED RESEARCH
Center for Nanotechnology Research

		2021	-2022	2022-2023				
		SALARIES	OTHER			SALARIES	OTHER	
APPROPRIATION ITEMS	FTE	and WAGES	EXPENSES	TOTAL	FTE	and WAGES	EXPENSES	TOTAL
Nano Technology S.I. F2 32620004								
Budget - Classified Salaries	1.0000	\$42,480	\$0	\$42,480	1.0000	\$49,487	\$0	\$49,487
Budget - M&O	0.0000	\$0	\$65,834	\$65,834	0.0000	\$0	\$58,827	\$58,827
	1.0000	\$42,480	\$65,834	\$108,314	1.0000	\$49,487	\$58,827	\$108,314
Total Center for Nanotechnology Resea	rch							
Budget - Classified Salaries	1.0000	\$42,480	\$0	\$42,480	1.0000	\$49,487	\$0	\$49,487
Budget - M&O	0.0000	\$0	\$65,834	\$65,834	0.0000	\$0	\$58,827	\$58,827
	1.0000	\$42,480	\$65,834	\$108,314	1.0000	\$49,487	\$58,827	\$108,314

SPECIAL ITEMS DIRECTED RESEARCH Middle School Brain Years

2021-2022 2022-2023 SALARIES OTHER SALARIES OTHER APPROPRIATION ITEMS FTE and WAGES EXPENSES TOTAL FTE and WAGES EXPENSES TOTAL F1 Middle School Brain Years 14520002 Budget - Admin Salaries 6.7451 \$608.150 \$0 \$608.150 5,4500 \$575,008 \$0 \$575,008 Budget - Classified Salaries 15.3000 \$882,146 \$0 \$882,146 17.8490 \$1,126,425 \$0 \$1,126,425 Budget - M&O 0.0000 \$0 \$6 0.0000 \$13 \$13 22.0451 \$1,490,296 \$6 \$1,490,302 23.2990 \$1,701,433 \$13 \$1,701,446 F2 Middle School Brain Years 14520003 Budget - Admin Salaries 1.2068 \$164,896 \$0 \$164,896 0.0000 \$0 \$0 \$0 Budget - Classified Salaries 0.2000 \$10,329 \$0 \$10,329 0.0000 \$0 \$0 \$0 Budget - M&O 0.0000 \$10 \$10 0.0000 \$0 \$0 \$0 1.4068 \$175,225 \$10 \$175,235 0.0000 \$0 \$0 \$0 Total Middle School Brain Years Budget - Admin Salaries 7.9519 \$773,046 \$0 \$773,046 5.4500 \$575,008 \$0 \$575,008 Budget - Classified Salaries 15.5000 \$892,475 \$0 \$892,475 17.8490 \$1,126,425 \$0 \$1,126,425 Budget - M&O 0.0000 \$16 \$16 0.0000 \$0 \$13 \$13 23.4519 \$1,665,521 \$16 \$1,665,537 23,2990 \$1,701,433 \$13 \$1,701,446

SPECIAL ITEMS DIRECTED RESEARCH

		2021	-2022			2022-2023			
APPROPRIATION ITEMS	FTE	SALARIES and WAGES	OTHER EXPENSES	TOTAL	FTE	SALARIES and WAGES	OTHER EXPENSES	TOTAL	
Total SPECIAL ITEMS DIRECTED RESEARCH									
Budget - Admin Salaries	7.9519	\$773,046	\$0	\$773,045	5.4500	\$575,008	\$0	\$575,008	
Budget - Faculty Salaries	1.0000	\$131,733	\$0	\$131,733	1.0000	\$136,233	\$0	\$136,233	
Budget - Classified Salaries	16.5000	\$934,955	\$0	\$934,955	18.8490	\$1,175,912	\$0	\$1,175,912	
Budget - M&O	0.0000	\$0	\$133,898	\$133,893	0.0000	\$0	\$124,665	\$124,665	
	25.4519	\$1,839,734	\$133,898	\$1,973,632	25.2990	\$1,887,153	\$124,665	\$2,011,818	

PUBLIC SERVICE
Public Service

		2021	2022			2022	-2023	
		SALARIES	OTHER			SALARIES	OTHER	
APPROPRIATION ITEMS	FTE	and WAGES	EXPENSES	TOTAL	FTE	and WAGES	EXPENSES	TOTAL
Merit Pool-305								
43020041								
Budget - Adm Salaries-Lump Sum	0.0000	\$8,340	\$0	\$8,340	0.0000	\$8,673	\$0	\$8,673
Budget -Clas Salaries-Lump Sum	0.0000	\$1,794	\$0	\$1,794	0.0000	\$6,639	\$0	\$6,639
	0.0000	\$10,134	\$0	\$10,134	0.0000	\$15,312	\$0	\$15,312
Total Public Service								
Budget - Adm Salaries-Lump Sum	0.0000	\$8,340	\$0	\$8,340	0.0000	\$8,673	\$0	\$8,673
Budget -Clas Salaries-Lump Sum	0.0000	\$1,794	\$0	\$1,794	0.0000	\$6,639	\$0	\$6,639
	0.0000	\$10,134	\$0	\$10,134	0.0000	\$15,312	\$0	\$15,312

PUBLIC SERVICE Organized Activities

		2021	L-2022			2023	2-2023	
		SALARIES	OTHER			SALARIES	OTHER	
APPROPRIATION ITEMS	FTE	and WAGES	EXPENSES	TOTAL	FTE	and WAGES	EXPENSES	TOTAL
Callier - Organized Activity								
35729000								
Budget - M&O	0.0000	\$0	\$55,870	\$55,870	0.0000	\$0	\$128,410	\$128,410
	0.0000	\$0	\$55,870	\$55,870	0.0000	\$0	\$128,410	\$128,410
Cochlear Implant Service							,,	,,
35729005								
Budget - Other Salary & Wages	0.0000	\$3,000	\$0	\$3,000	0.0000	\$3,000	\$0	\$3,000
Budget - Benefits	0.0000	\$0	\$15	\$15	0.0000	\$0	\$16	\$16
Budget - M&O	0.0000	\$0	\$1,000	\$1,000	0.0000	\$0	\$800	\$800
Budget - Travel	0.0000	\$0	\$696	\$695	0.0000	\$0	\$200	\$200
	0.0000	\$3,000	\$1,711	\$4,711	0.0000	\$3,000	\$1,016	\$4,016
DISD Speech		1-7	,-,	1.7		40,000	42,020	41,010
35729006								
Budget - Admin Salaries	0.0000	\$0	\$0	\$3	0.5000	\$40,857	\$0	\$40,857
Budget - Adm Salaries-Lump Sum	0.0000	\$750	\$0	\$750	0.0000	\$1,300	\$0	\$1,300
Budget - Faculty Salaries	0.5000	\$37,500	\$0	\$37,500	0.5000	\$38,625	\$0	\$38,625
Budget - Fac Salaries-Lump Sum	0.0000	\$5,700	\$0	\$5,700	0.0000	\$1,300	\$0	\$1,300
Budget -Clas Salaries-Lump Sum	0.0000	\$38,000	\$0	\$38,000	0.0000	\$70,527	\$0	\$70,527
Budget - Other Salary & Wages	0.0000	\$105,000	\$0	\$105,000	0.0000	\$62,000	\$0	\$62,000
Budget - Longevity Pay	0.0000	\$0	\$0	\$3	0.0000	\$740	\$0	\$740
Budget - Benefits	0.0000	\$0	\$19,133	\$19,133	0.0000	\$0	\$37,539	\$37,539
Budget - M&O	0.0000	\$0	\$56,326	\$56,325	0.0000	\$0	\$10,000	\$10,000
Dadget Me	0.5000	\$186,950	\$75,459	\$262,409	1.0000	\$215,349	\$47,539	\$262,888
Callier - Hearing Aid Disp	0.3000	9100,550	475,455	Q202,403	1.0000	\$215,549	247,539	\$202,000
35729008								
Budget - Other Salary & Wages	0.0000	\$20,000	\$0	\$20,000	0.0000	\$15,000	\$0	\$15,000
Budget - Benefits	0.0000	\$0	\$100	\$100	0.0000	\$13,000	\$80	\$13,000
Budget - M&O	0.0000	\$0	\$125,000	\$125,000	0.0000	\$0	\$500	\$500
Dadget Mas	0.0000	\$20,000	\$125,100	\$145,100	0.0000	\$15,000	\$580	\$15,580
Callier - DayCallier - re	0.0000	920,000	\$125,100	\$145,105	0.0000	\$15,000	2360	\$15,560
35729013								
Budget - Adm Salaries-Lump Sum	0.0000	\$3,000	\$0	\$3,000	0.0000	\$0	\$0	\$0
Budget - Fac Salaries-Lump Sum	0.0000	\$60	\$0	\$60	0.0000	\$0	\$0	\$0
Budget - Classified Salaries	49.9500	\$1,713,649	\$0	\$1,713,649	45.7000	\$1,612,386	\$0	\$1,612,386
Budget -Clas Salaries-Lump Sum	0.0000	\$33,000	\$0	\$33,000	0.0000	\$160,624	\$0	\$160,624
Budget - Other Salary & Wages	0.0000	\$192,619	\$0	\$192,619	0.0000	\$230,000	\$0	\$230,000
Budget - Longevity Pay	0.0000	\$35,152	\$0	\$35,152	0.0000	\$32,781	\$0	\$32,781
Budget - Benefits	0.0000	\$0	\$781,999	\$781,999	0.0000	\$32,781	\$741,005	\$741,005
Budget - M&O	0.0000	\$0	\$177,112	\$177,112	0.0000	\$0	\$300,591	\$300,591
	49.9500	\$1,977,480	\$959,111	\$2,936,591	45.7000	\$2,035,791	\$1,041,596	\$3,077,387
	45.5500	91,5/1,400	4939,111	42,330,331	45.7000	22,033,791	71,041,596	23,011,381

PUBLIC SERVICE Organized Activities

2021-2022 2022-2023 SALARIES OTHER SALARIES OTHER APPROPRIATION ITEMS FTE and WAGES EXPENSES TOTAL FTE and WAGES EXPENSES TOTAL Callier Child Food Service 35729024 Budget - Classified Salaries \$0 2.0000 \$54.366 \$54.366 3.0000 \$103.018 \$0 \$103.018 Budget -Clas Salaries-Lump Sum \$28,973 \$28,973 0.0000 \$0 0.0000 \$10,000 \$0 \$10,000 Budget - Other Salary & Wages \$16,000 0.0000 \$0 \$16,000 0.0000 \$16,000 \$0 \$16,000 Budget - Longevity Pay 0.0000 \$2,360 \$0 \$2,360 0.0000 \$2,560 \$0 \$2,560 Budget - Benefits 0.0000 \$0 \$35,755 \$35,755 0.0000 \$0 \$43,182 \$43,182 Budget - M&O 0.0000 \$0 \$72.546 \$72.546 0.0000 \$90,000 \$90,000 2.0000 \$101,699 \$108,301 \$210,000 3.0000 \$131,578 \$133,182 \$264,760 Callier Adult Lunch Program 35729025 Budget - Classified Salaries 1.0000 \$37,296 \$0 \$37,296 0.0000 \$0 \$0 \$0 Budget -Clas Salaries-Lump Sum 0.0000 \$800 \$0 \$800 0.0000 \$0 \$0 \$0 Budget - Other Salary & Wages 0.0000 \$7,000 \$0 \$7,000 0.0000 \$1,000 \$0 \$1,000 Budget - Longevity Pay 0.0000 \$480 \$480 0.0000 \$0 \$0 \$0 \$0 Budget - Benefits 0.0000 \$0 \$15,147 \$15,147 0.0000 \$0 \$5 \$5 Budget - M&O 0.0000 \$0 \$42,638 \$42,638 0.0000 \$0 \$2,995 \$2,995 1.0000 \$45,576 \$57,785 \$103,361 0.0000 \$1,000 \$3,000 \$4,000 Total Organized Activities Budget - Admin Salaries \$0 \$0 0.0000 \$0 0.5000 \$40,857 \$0 \$40,857 Budget - Adm Salaries-Lump Sum 0.0000 \$3,750 \$0 \$3,750 0.0000 \$1,300 \$0 \$1,300 Budget - Faculty Salaries 0.5000 \$37,500 \$0 \$37,500 0.5000 \$38,625 \$0 \$38,625 Budget - Fac Salaries-Lump Sum 0.0000 \$5,760 \$0 \$5,760 0.0000 \$1,300 \$0 \$1,300 Budget - Classified Salaries 52.9500 \$1,805,311 \$0 \$1,805,311 48.7000 \$1,715,404 \$0 \$1,715,404 Budget -Clas Salaries-Lump Sum \$100,773 0.0000 \$0 \$100,773 0.0000 \$241,151 \$0 \$241,151 Budget - Other Salary & Wages 0.0000 \$343,619 \$0 \$343,619 0.0000 \$327,000 \$0 \$327,000 Budget - Longevity Pay 0.0000 \$37,992 \$0 \$37,992 0.0000 \$36,081 \$0 \$36,081 Budget - Benefits 0.0000 \$0 \$852,149 \$852,149 0.0000 \$0 \$821,827 \$821,827 Budget - M&O 0.0000 \$0 \$530,492 \$530,492 0.0000 \$0 \$533,296 \$533,296 Budget - Travel 0.0000 \$696 0.0000 \$200 \$200 53.4500 \$2,334,705 \$1,383,337 \$3,718,042 49.7000 \$2,401,718 \$1,355,323 \$3,757,041

PUBLIC SERVICE

		202	1-2022			202	2-2023	
		SALARIES	OTHER			SALARIES	OTHER	
APPROPRIATION ITEMS	FTE	and WAGES	EXPENSES	TOTAL	FTE	and WAGES	EXPENSES	TOTAL
Total PUBLIC SERVICE								
Budget - Admin Salaries	0.0000	\$0	\$0	\$0	0.5000	\$40,857	\$0	\$40,85
Budget - Adm Salaries-Lump Sum	0.0000	\$12,090	\$0	\$12,090	0.0000	\$9,973	\$0	\$9,973
Budget - Faculty Salaries	0.5000	\$37,500	\$0	\$37,500	0.5000	\$38,625	\$0	\$38,625
Budget - Fac Salaries-Lump Sum	0.0000	\$5,760	\$0	\$5,760	0.0000	\$1,300	\$0	\$1,300
Budget - Classified Salaries	52.9500	\$1,805,311	\$0	\$1,805,311	48.7000	\$1,715,404	\$0	\$1,715,404
Budget -Clas Salaries-Lump Sum	0.0000	\$102,567	\$0	\$102,567	0.0000	\$247,790	\$0	\$247,790
Budget - Other Salary & Wages	0.0000	\$343,619	\$0	\$343,619	0.0000	\$327,000	\$0	\$327,000
Budget - Longevity Pay	0.0000	\$37,992	\$0	\$37,992	0.0000	\$36,081	\$0	\$36,081
Budget - Benefits	0.0000	\$0	\$852,149	\$852,149	0.0000	\$0	\$821,827	\$821,827
Budget - M&O	0.0000	\$0	\$530,492	\$530,492	0.0000	\$0	\$533,296	\$533,296
Budget - Travel	0.0000	\$0	\$696	\$696	0.0000	\$0	\$200	\$200
	53.4500	\$2,344,839	\$1,383,337	\$3,728,176	49.7000	\$2,417,030	\$1,355,323	\$3,772,353

SPECIAL ITEMS PUBLIC SERVICE Special Items

2021-2022 2022-2023 SALARIES OTHER SALARIES OTHER APPROPRIATION ITEMS FTE and WAGES EXPENSES TOTAL FTE and WAGES EXPENSES TOTAL Academic Bridge Program 36020016 Budget - Admin Salaries 3.0000 \$208,491 \$0 \$208,491 3.0000 \$216,831 \$0 \$216,831 Budget - Classified Salaries 1.0000 \$44,840 \$0 \$44,840 2.0000 \$95,624 \$0 \$95,624 Budget - M&O 0.0000 \$8,943 \$6,030 \$6,030 0.0000 \$0 \$8,943 4.0000 \$253,331 \$6,030 \$259,361 5.0000 \$312,455 \$8,943 \$321,398 African American Museum 40020010 Budget - M&O 0.0000 \$0 \$44,046 0.0000 \$44.046 \$0 \$44,046 \$44,046 0.0000 \$0 \$44,046 \$44,046 0.0000 \$0 \$44,046 \$44,046 Total Special Items Budget - Admin Salaries 3.0000 \$208,491 \$0 \$208,491 3.0000 \$216,831 \$0 \$216,831 Budget - Classified Salaries 1.0000 \$44,840 \$0 \$44,840 2.0000 \$95,624 \$0 \$95,624 Budget - M&O 0.0000 \$50,076 \$50,076 \$0 0.0000 \$52,989 \$52,989 4.0000 \$253,331 \$50,076 \$303,407 5.0000 \$312,455 \$52,989 \$365,444

SPECIAL ITEMS PUBLIC SERVICE

		2021	-2022			2022	-2023	
ADDRODDING TOWN		SALARIES	OTHER			SALARIES	OTHER	
APPROPRIATION ITEMS	FTE	and WAGES	EXPENSES	TOTAL	FTE	and WAGES	EXPENSES	TOTAL
Total SPECIAL ITEMS PUBLIC SERVICE								
Budget - Admin Salaries	3.0000	\$208,491	\$0	\$208,491	3.0000	\$216,831	\$0	\$216,831
Budget - Classified Salaries	1.0000	\$44,840	\$0	\$44,840	2.0000	\$95,624	\$0	\$95,624
Budget - M&O	0.0000	\$0	\$50,076	\$50,076	0.0000	\$0	\$52,989	\$52,989
	4.0000	\$253,331	\$50,076	\$303,407	5.0000	\$312,455	\$52,989	\$365,444

INSTITUTIONAL SUPPORT Institutional Support

2021-2022 2022-2023 SALARIES OTHER SALARIES OTHER APPROPRIATION ITEMS and WAGES EXPENSES TOTAL STE EXPENSES FTE and WAGES TOTAL ICET Salary 10320007 Budget - Admin Salaries 2.0000 \$233,936 \$0 \$233,936 2.0000 \$271,258 \$0 \$271,258 Budget - Classified Salaries 3 0000 \$224 650 50 \$224 650 3 0000 \$236.389 \$0 \$236,389 Budget -Clas Salaries-Lump Sum 0.0000 \$17.717 \$0 \$17.717 0.0000 \$0 \$0 \$507,647 5.0000 \$476.303 \$0 \$476,303 5.0000 \$507,647 \$0 VP for Development - State 11020001 Budget - Admin Salaries 21.3300 \$2,434,760 \$0 \$2,434,760 20.9550 \$2.514.812 \$0 \$2,514,812 Budget - Adm Salaries-Lump Sum 0.0000 \$0 0.0000 30 \$49.034 \$49,034 \$0 \$0 Budget - Classified Salaries 19.8700 \$1,046,235 \$0 \$1,046,235 20.0000 \$1,090,465 \$0 \$1,090,465 Budget -Clas Salaries-Lump Sum 0.0000 \$10,939 \$0 \$10,939 0.0000 \$94.055 \$0 \$94,055 41.2000 \$3,491,934 \$0 \$3,491,934 40.9550 \$3,748,366 \$0 \$3,748,366 Internal Audit Salaries State 13020001 Budget - Admin Salaries 1.0000 \$210,000 \$0 \$210,000 1.0000 \$225.750 \$0 \$225,750 Budget - Classified Salaries 6.5000 \$477.150 \$477,150 \$0 7.0000 \$503,358 \$0 \$503,358 7.5000 \$687,150 \$0 \$687,150 8.0000 \$729,108 \$0 \$729,108 Planning & Analysis 15020001 Budget - Classified Salaries 7.0000 \$523.312 \$0 \$523.312 7 0000 \$0 \$549 477 \$549,477 7.0000 \$523,312 \$0 7.0000 \$0 \$523,312 \$549,477 \$549,477 Galerstein Gender Center 17020002 Budget - Admin Salaries 2.0000 \$136.777 \$0 \$136,777 2.0000 \$146,229 \$0 \$146,229 Budget - Adm Salaries-Lump Sum 0.0000 \$4,900 \$0 \$4,900 0.0000 \$4,900 \$0 \$4,900 Budget - Classified Salaries 1.2300 \$59,990 \$0 \$59,990 1.2300 \$62,389 \$0 \$62.389 3.2300 \$201,667 \$0 \$201,667 3.2300 \$213,518 \$0 \$213,518 Commeng Salaries 17020003 Budget - Admin Salaries 1.0000 \$52.908 \$52.908 \$0 1.0000 \$53,966 \$0 \$53,966 Budget - Classified Salaries 1.0000 \$37,000 \$0 \$37,000 1.0000 \$50,000 \$0 \$50,000 Budget -Clas Salaries-Lump Sum 0.0000 \$0 0.0000 \$13,066 \$0 \$0 \$13,066 2.0000 \$89,908 \$0 \$89,908 2.0000 \$117,032 \$0 \$117,032 VP Communications - State 19020001 Budget - Admin Salaries 5.0000 \$538.828 \$0 \$538,828 5.0000 \$581,651 \$0 \$581.651 Budget - Classified Salaries 19.3000 \$1,232,061 \$0 \$1,232,061 19.0000 \$1,284,473 \$0 \$1,284,473 Budget -Clas Salaries-Lump Sum 0.0000 \$0 \$0 0.0000 \$12,916 \$0 \$12,916 24.3000 \$1,770,889 \$0 \$1,770,889 24.0000 \$1,879,040 \$0 \$1,879,040

INSTITUTIONAL SUPPORT Institutional Support

					2022-2023 SALARIES OTHER		
	SALARIES	OTHER			SALARIES	OTHER	
FTE	and WAGES	EXPENSES	TOTAL	FTE	and WAGES	EXPENSES	TOTAL
0.0000	\$0	\$0	\$0	1.0000	\$98,000	\$0	\$98,000
2.0000	\$152,150	\$0	\$152,150	2.0000	\$170,551	\$0	\$170,551
2.0000	\$152,150	\$0	\$152,150	3.0000	\$268,551	\$0	\$268,551
1.0000	\$60,300	\$0	\$60,300	1.0000	\$62,800	\$0	\$62,800
1.0000	\$60,300	\$0	\$60,300	1.0000	\$62,800	\$0	\$62,800
1.0000	\$70,000	\$0	\$70,000	1.0000	\$80,000	\$0	\$80,000
5.0000	\$220,026	\$0	\$220,026	5.0000			\$238,554
0.0000	\$0	\$0	\$0	0.0000			\$25,480
6.0000	\$290,026	\$0					\$344,034
					1		,,,,,,,,,,,,,,,,,,,,,,,,,,,,,,,,,,,,,,,
0.0000	\$0	\$0	\$0	1.0000	\$115.491	\$0	\$115,491
7.2500							\$386,495
0.0000							\$6,600
							\$508,586
	41,0,000	40	41,0,030	7.2300	4500,500	90	2300,300
2.0000	\$250.866	\$0	\$250.866	3 0000	\$382 777	\$0	\$382,777
							\$955,842
							\$53,469
							\$1,392,088
	42/225/550	40	41,223,320	10.5700	Q1,332,000	Ģ0	\$1,392,000
0.0000	\$0	(\$3 000 439)	(\$3 000 439)	0.0000	¢n.	(\$1 622 270)	(\$1,623,379
							(\$1,623,379
0.0000	40	(45,000,455)	(\$3,000,43)	0.0000	\$0	(\$1,623,379)	(\$1,623,373
0.0000	\$199 973	¢n.	\$100 072	0 0000	¢225 075	¢0	\$225,975
							\$438,213 \$664,188
0.0000	2550,057	70	2230,037	0.0000	2004,100	20	\$664,188
2 0000	\$280 380	¢n.	\$200 200	2 0000	¢205 775	¢0	¢205 775
							\$295,775
							\$287,128
0.000	Ş U	20	⊋U	0.0000	\$12,802	\$0	\$12,802
	0.0000 2.0000 2.0000 1.0000 1.0000 5.0000 0.0000 6.0000	0.0000 \$0 2.0000 \$152,150 2.0000 \$152,150 2.0000 \$152,150 1.0000 \$60,300 1.0000 \$60,300 1.0000 \$70,000 5.0000 \$220,026 0.0000 \$0 6.0000 \$290,026 0.0000 \$470,030 0.0000 \$0 7.2500 \$470,030 0.0000 \$0 7.2500 \$470,030 2.0000 \$250,866 14.5000 \$978,684 0.0000 \$0 16.5000 \$1,229,550 0.0000 \$0 0.0000 \$0 0.0000 \$0 0.0000 \$0 0.0000 \$0 0.0000 \$199,973 0.0000 \$338,864 0.0000 \$538,837	0.0000 \$0 \$0 2.0000 \$152,150 \$0 2.0000 \$152,150 \$0 1.0000 \$60,300 \$0 1.0000 \$60,300 \$0 1.0000 \$60,300 \$0 1.0000 \$70,000 \$0 5.0000 \$220,026 \$0 0.0000 \$0 \$0 6.0000 \$290,026 \$0 0.0000 \$0 \$0 7.2500 \$470,030 \$0 0.0000 \$0 \$0 2.0000 \$250,866 \$0 14.5000 \$978,684 \$0 0.0000 \$0 \$0 16.5000 \$1,229,550 \$0 0.0000 \$0 \$3,000,439 0.0000 \$338,864 \$0 0.0000 \$538,837 \$0 2.0000 \$280,380 \$0 4.0000 \$256,550 \$0	0.0000 \$0 \$0 \$0 2.0000 \$152,150 \$0 \$152,150 2.0000 \$152,150 \$0 \$152,150 1.0000 \$60,300 \$0 \$60,300 1.0000 \$60,300 \$0 \$60,300 1.0000 \$70,000 \$0 \$70,000 5.0000 \$220,026 \$0 \$220,026 0.0000 \$0 \$0 \$0 6.0000 \$290,026 \$0 \$290,026 0.0000 \$0 \$0 \$0 7.2500 \$470,030 \$0 \$470,030 0.0000 \$0 \$0 \$0 7.2500 \$470,030 \$0 \$470,030 2.0000 \$250,866 \$0 \$250,866 14.5000 \$978,684 \$0 \$978,684 0.0000 \$0 \$0 \$0 16.5000 \$1,229,550 \$0 \$1,229,550 0.0000 \$0 \$0 \$0 \$0 \$338,	0.0000 \$0 \$0 \$0 \$0 1.0000 2.0000 \$152,150 \$0 \$152,150 \$0 \$152,150 \$0.0000 2.0000 \$152,150 \$0 \$152,150 \$0.0000 \$10000 1.0000 \$60,300 \$0 \$60,300 \$1.0000 \$1.0000 1.0000 \$60,300 \$0 \$60,300 \$0.0000 \$1.0000 1.0000 \$60,300 \$0 \$60,300 \$0.0000 \$1.0000 1.0000 \$70,000 \$0 \$70,000 \$0.0000 \$1.0000 5.0000 \$220,026 \$0 \$220,026 \$0.0000 \$0.0000 6.0000 \$0 \$0 \$0 \$290,026 \$0.0000 0.0000 \$0 \$0 \$0 \$200,026 \$0.0000 0.0000 \$0 \$0 \$0 \$0 \$0.0000 7.2500 \$470,030 \$0 \$470,030 \$0.0000 2.0000 \$250,866 \$0 \$250,866 \$0.0000	0.0000 \$0 \$0 \$0 \$0 \$0 \$152,150 \$0 \$152,150 \$0 \$152,150 \$0 \$152,150 \$0 \$152,150 \$0 \$152,150 \$0 \$152,150 \$0 \$152,150 \$0 \$152,150 \$0 \$152,150 \$0 \$152,150 \$0 \$152,150 \$0 \$152,150 \$0 \$152,150 \$0 \$152,150 \$0 \$152,150 \$0 \$152,150 \$0 \$10000 \$268,551 1.0000 \$60,300 \$0 \$60,300 \$0	0.0000 \$0 \$0 \$0 \$152,150 \$0 \$152,150 \$2,0000 \$170,551 \$0 2.0000 \$152,150 \$0 \$152,150 \$0 \$152,150 \$0 \$152,150 \$0 \$152,150 \$0 \$170,551 \$0 1.0000 \$60,300 \$0 \$60,300 \$0 \$60,300 \$0 \$60,300 \$0

INSTITUTIONAL SUPPORT Institutional Support

2021-2022 2022-2023 SALARIES OTHER SALARIES OTHER APPROPRIATION ITEMS FTE and WAGES EXPENSES TOTAL FTE and WAGES EXPENSES TOTAL Procurement - State Operating 44120001 Budget - Admin Salaries 2.0000 \$175.432 \$0 \$175,432 2.0000 \$190.351 \$0 \$190.351 Budget - Classified Salaries 14.0000 \$642,460 \$0 \$642,460 13.0000 \$656,921 \$0 \$656,921 Budget -Clas Salaries-Lump Sum 0.0000 \$0 0.0000 \$4,941 \$0 \$4,941 16.0000 \$817,892 \$0 \$817,892 15.0000 \$852,213 \$0 \$852,213 Contracts - State Operating 46120001 Budget - Admin Salaries 1.0000 \$95,000 \$0 \$95,000 1.0000 \$98,800 \$0 \$98,800 Budget - Classified Salaries 3.0000 \$170,776 \$0 \$170,776 3.0000 \$187.779 \$0 \$187,779 4.0000 \$265.776 \$0 \$265,776 4.0000 \$286,579 \$0 \$286,579 Payroll - State Operating 47120001 Budget - Admin Salaries 1.0000 \$110,000 \$0 \$110,000 1.0000 \$0 \$110,000 \$110,000 Budget - Classified Salaries 8.0000 \$459,897 \$0 \$459,897 9.0000 \$563.372 \$0 \$563.372 Budget -Clas Salaries-Lump Sum 0.0000 \$0 0.0000 \$4,000 \$0 \$4,000 9.0000 \$569,897 \$0 \$569.897 10.0000 \$677.372 \$0 \$677,372 VPFED Salaries 50020000 Budget - Admin Salaries 1.0000 \$97,810 \$0 \$97.810 1.0000 \$112,002 \$0 \$112,002 Budget - Classified Salaries 3.0000 \$152,334 \$0 \$152,334 2.5331 \$141,980 \$0 \$141,980 4.0000 \$250,144 \$0 \$250,144 3.5331 \$253,982 \$0 \$253,982 HR - State Salaries 55020022 Budget - Admin Salaries 2.0000 \$341,586 \$0 \$341,586 2.0000 \$371,819 \$0 \$371.819 Budget - Adm Salaries-Lump Sum 0.0000 \$44,300 \$0 \$44,300 0.0000 \$0 \$0 \$0 Budget - Classified Salaries 22,2500 \$1,349,978 \$0 \$1,349,978 24.0000 \$1,542,053 \$0 \$1,542,053 Budget -Clas Salaries-Lump Sum 0.0000 \$19,500 \$0 \$19,500 0.0000 \$0 24.2500 \$1,755,364 \$1,755,364 \$0 26.0000 \$1,913,872 \$1,913,872 \$0 Total Institutional Support Budget - Admin Salaries 44.3300 \$5,028,283 \$0 \$5,028,283 46.9550 \$5,648,681 \$0 \$5,648,681 Budget - Adm Salaries-Lump Sum 0.0000 \$249,173 \$0 \$249,173 0.0000 \$279,909 \$279,909 \$0 Budget - Classified Salaries 141.9000 \$8,513,583 \$0 \$8,513,583 141.5831 \$8,970,026 \$0 \$8,970,026 Budget -Clas Salaries-Lump Sum 0.0000 \$387,020 \$0 \$387,020 0.0000 \$665,542 \$0 \$665,542 Budget - M&O 0.0000 (\$3,000,439)(\$3,000,439) 0.0000 (\$1,623,379) (\$1,623,379) 186.2300 \$14,178,059 (\$3,000,439) \$11,177,620 188.5381 \$15,564,158 (\$1,623,379)\$13,940,779

INSTITUTIONAL SUPPORT

		202	1-2022			202	2-2023	
		SALARIES	OTHER			SALARIES	OTHER	
APPROPRIATION ITEMS	FTE	and WAGES	EXPENSES	TOTAL	FTE	and WAGES	EXPENSES	TOTAL
Total INSTITUTIONAL SUPPORT								
Budget - Admin Salaries	44.3300	\$5,028,283	\$0	\$5,028,283	46.9550	\$5,648,681	\$0	\$5,648,681
Budget - Adm Salaries-Lump Sum	0.0000	\$249,173	\$0	\$249,173	0.0000	\$279,909	\$0	\$279,909
Budget - Classified Salaries	141.9000	\$8,513,583	\$0	\$8,513,583	141.5831	\$8,970,026	\$0	\$8,970,026
Budget -Clas Salaries-Lump Sum	0.0000	\$387,020	\$0	\$387,020	0.0000	\$665,542	\$0	\$665,542
Budget - M&O	0.0000	\$0	(\$3,000,439)	(\$3,000,439)	0.0000	\$0	(\$1,623,379)	(\$1,623,379
	186.2300	\$14,178,059	(\$3,000,439)	\$11,177,620	188.5381	\$15,564,158	(\$1,623,379)	\$13,940,779

STUDENT SERVICES
Student Services

Student Services									
		2021	-2022			.0000 \$133,896 \$0 \$133,8 .0000 \$27,342 \$0 \$27,3			
		SALARIES	OTHER			SALARIES	OTHER		
APPROPRIATION ITEMS	FTE	and WAGES	EXPENSES	TOTAL	FTE	and WAGES	EXPENSES	TOTAL	
Chess Competition									
10320003									
Budget - Admin Salaries	2.0000	\$128,746	\$0	\$128,746	2.0000	\$133,896	\$0	\$133,896	
Budget - Adm Salaries-Lump Sum	0.0000	\$0	\$0	\$0	0.0000	\$27,342	\$0	\$27,342	
Budget - Classified Salaries	1.0000	\$46,000	\$0	\$46,000	1.0000	\$47,840	\$0	\$47,840	
	3.0000	\$174,746	\$0	\$174,746	3.0000	\$209,078	\$0	\$209,078	
Merit Pool-605									
43020032									
Budget - Adm Salaries-Lump Sum	0.0000	\$5,150	\$0	\$5,150	0.0000	\$5,356	\$0	\$5,356	
Budget -Clas Salaries-Lump Sum	0.0000	\$1,840	\$0	\$1,840	0.0000	\$4,024	\$0	\$4,024	
	0.0000	\$6,990	\$0	\$6,990	0.0000	\$9,380	\$0	\$9,380	
Total Student Services									
Budget - Admin Salaries	2.0000	\$128,746	\$0	\$128,746	2.0000	\$133,896	\$0	\$133,896	
Budget - Adm Salaries-Lump Sum	0.0000	\$5,150	\$0	\$5,150	0.0000	\$32,698	\$0	\$32,698	
Budget - Classified Salaries	1.0000	\$46,000	\$0	\$46,000	1.0000	\$47,840	\$0	\$47,840	
Budget -Clas Salaries-Lump Sum	0.0000	\$1,840	\$0	\$1,840	0.0000	\$4,024	\$0	\$4,024	
	3.0000	\$181,736	\$0	\$181,736	3.0000	\$218,458	\$0	\$218,458	

STUDENT SERVICES

		2021	-2022			2022	-2023	
		SALARIES	OTHER			SALARIES	OTHER	
APPROPRIATION ITEMS	FTE	and WAGES	EXPENSES	TOTAL	FTE	and WAGES	EXPENSES	TOTAL
Total STUDENT SERVICES								
Budget - Admin Salaries	2.0000	\$128,746	\$0	\$128,745	2.0000	\$133,896	\$0	\$133,896
Budget - Adm Salaries-Lump Sum	0.0000	\$5,150	\$0	\$5,150	0.0000	\$32,698	\$0	\$32,698
Budget - Classified Salaries	1.0000	\$46,000	\$0	\$46,000	1.0000	\$47,840	\$0	\$47,840
Budget -Clas Salaries-Lump Sum	0.0000	\$1,840	\$0	\$1,840	0.0000	\$4,024	\$0	\$4,024
	3.0000	\$181,736	\$0	\$181,735	3.0000	\$218,458	\$0	\$218,458

STAFF BENEFITS TO ELIGIBLE EMPLOYEES Staff Benefits to Eligible Employees

_		202	1-2022			202	22-2023	
		SALARIES	OTHER			SALARIES	OTHER	
APPROPRIATION ITEMS	FTE	and WAGES	EXPENSES	TOTAL	FTE	and WAGES	EXPENSES	TOTAL
Longevity Pay								
43020016								
Budget - Longevity Pay	0.0000	\$880,948	\$0	\$880,948	0.0000	\$859,440	\$0	\$859,440
	0.0000	\$880,948	\$0	\$880,948	0.0000	\$859,440	\$0	\$859,440
Benefit Pool - Fund 1 & 0238								
43020029								
Budget - Benefits	0.0000	\$0	\$41,824,731	\$41,824,731	0.0000	\$0	\$45,699,397	\$45,699,397
	0.0000	\$0	\$41,824,731	\$41,824,731	0.0000	\$0	\$45,699,397	\$45,699,397
Total Staff Benefits to Eligible Employ	rees							
Budget - Longevity Pay	0.0000	\$880,948	\$0	\$880,948	0.0000	\$859,440	\$0	\$859,440
Budget - Benefits	0.0000	\$0	\$41,824,731	\$41,824,731	0.0000	\$0	\$45,699,397	\$45,699,397
	0.0000	\$880,948	\$41,824,731	\$42,705,679	0.0000	\$859,440	\$45,699,397	\$46,558,837

STAFF BENEFITS TO ELIGIBLE EMPLOYEES

		202	1-2022			2022-2023 SALARIES OTHER and WAGES EXPENSES TOTA			
APPROPRIATION ITEMS	FTE	SALARIES and WAGES	OTHER EXPENSES	TOTAL	FTE			TOTAL	
Total STAFF BENEFITS TO ELIGIBLE E	MPLOYEES								
Budget - Longevity Pay	0.0000	\$880,948	\$0	\$880,948	0.0000	\$859,440	\$0	\$859,440	
Budget - Benefits	0.0000	\$0	\$41,824,731	\$41,824,731	0.0000	\$0	\$45,699,397	\$45,699,397	
	0.0000	\$880,948	\$41,824,731	\$42,705,679	0.0000	\$859,440	\$45,699,397	\$46,558,837	

OPERATION AND MAINTENANCE OF PLANT Plant Support Services

2021-2022 2022-2023 SALARIES OTHER SALARIES OTHER APPROPRIATION ITEMS FTE and WAGES EXPENSES TOTAL FTE and WAGES EXPENSES TOTAL Legal OMP State Salaries 10320010 Budget - Classified Salaries 1.0000 \$61.920 \$0 \$61,920 1.0000 \$68.112 \$68,112 1.0000 \$61,920 \$0 \$61,920 1.0000 \$68,112 \$0 \$68,112 Salaries Health & Safety 14020005 Budget - Admin Salaries 1.0000 \$68.815 \$0 \$68,815 0.0000 \$0 \$0 \$0 Budget - Classified Salaries 2,0000 \$165,000 \$0 \$165,000 3.4897 \$267,792 \$0 \$267.792 Budget -Clas Salaries-Lump Sum 0.0000 \$41,520 \$0 \$41.520 0.0000 \$0 3.0000 \$275,335 \$0 \$275,335 3.4897 \$267.792 \$0 \$267.792 Merit Pool-811 43020044 Budget - Adm Salaries-Lump Sum 0.0000 \$60,398 \$0 \$60.398 0.0000 \$66.839 \$0 \$66.839 Budget -Clas Salaries-Lump Sum 0.0000 \$377,132 \$0 \$377.132 0.0000 \$597.535 \$0 \$597,535 0.0000 \$437,530 \$0 \$437,530 0.0000 \$664.374 \$0 \$664.374 Info Security- State Operating 48120001 Budget - Admin Salaries 2.0000 \$353,880 \$0 \$353.880 2.0000 \$400,083 \$0 \$400.083 Budget - Classified Salaries 1.0000 \$47,360 \$0 \$47,360 1.0000 \$49,728 \$0 \$49,728 3.0000 \$401.240 \$0 \$401,240 3.0000 \$449,811 \$0 \$449.811 FM Support Svcs 52020001 Budget - Acmin Salaries 1.6600 \$224,799 \$0 \$224.799 1.6600 \$238.874 \$0 \$238 874 Budget - Classified Salaries 10.3750 \$516,830 \$0 \$516,830 10.5000 \$549,592 \$0 \$549,592 Budget -Clas Salaries-Lump Sum 0.0000 \$7,000 \$0 \$7.000 0.0000 \$5,427 \$0 \$5,427 12.0350 \$748,629 \$0 \$748,629 12.1600 \$793,893 \$0 \$793.893 FM Research Facilities Ops 52020015 Budget - Acmin Salaries 1,0000 \$95,274 \$0 \$95,274 1.0000 \$99,180 \$0 \$99,180 Budget - Classified Salaries 11.0000 \$532,316 \$0 \$532,316 11.0000 \$543,024 \$0 \$543,024 Budget -Clas Salaries-Lump Sum 0.0000 \$0 0.0000 \$10,432 \$0 \$10,432 12.0000 \$627,590 \$0 \$627,590 12.0000 \$652,636 \$0 \$652,636 FM Sustainability 52020017 Budget - Admin Salaries 0.0000 \$0 \$0 \$0 1.0000 \$77,500 \$0 \$77,500 Budget - Adm Salaries-Lump Sum 0.0000 \$0 \$0 \$0 0.0000 \$6.000 \$0 \$6,000 Budget - Classified Salaries 2.0000 \$116.960 \$0 \$116.960 1.0000 \$45,000 \$0 \$45,000 2.0000 \$116,960 \$0 \$116,960 2.0000 \$128,500 \$0 \$128,500 FM Engineering 52020102 Budget - Admin Salaries 1.1700 \$193,622 \$0 \$193,622 1.1700 \$203.304 \$0 \$203.304 Budget - Classified Salaries 9.2125 \$640,735 \$0 \$640,735 8.4000 \$715,626 \$0 \$715,626 Budget -Clas Salaries-Lump Sum 0.0000 \$34.280 \$0 \$34,280 0.0000 \$0 \$0 10.3825 \$868,637 \$0 \$868,637 9.5700 \$918,930 Sn \$918,930

OPERATION AND MAINTENANCE OF PLANT Plant Support Services

2021-2022 2022-2023 SALARIES OTHER SALARIES OTHER APPROPRIATION ITEMS FTE and WAGES EXPENSES TOTAL FTE EXPENSES and WAGES TOTAL University Police 56020003 Budget - Admin Salaries 2.0000 \$258,087 \$0 \$258,087 2.0000 \$286,581 \$0 \$286,581 Budget - Classified Salaries 66.7500 \$3,392,624 \$0 \$3,392,624 68.0000 \$3,927,371 \$0 \$3,927,371 Budget -Clas Salaries-Lump Sum 0.0000 \$100,557 \$0 \$100,557 0.0000 \$47,979 \$0 \$47,979 Budget - Other Salary & Wages 0.0000 \$102,034 \$0 \$102,034 0.0000 \$150,000 \$0 \$150,000 68.7500 \$3,853,302 \$0 \$3,853,302 70.0000 \$4,411,931 \$0 \$4,411,931 Police - CA South CB 56020004 Budget - Classified Salaries \$0 8.0000 \$247,072 \$247,072 8.0000 \$300,994 \$0 \$300,994 8.0000 \$247,072 \$0 \$0 \$247,072 8.0000 \$300,994 \$300,994 Logistics & Dist Serv Salaries 57020001 Budget - Classified Salaries 11.0000 \$406,896 \$0 \$406.896 11.2312 \$414,490 \$0 \$414,490 11.0000 \$406,896 \$0 \$406,896 11.2312 \$414,490 \$0 \$414,490 Total Plant Support Services Budget - Admin Salaries 8.8300 \$1,194,477 \$0 \$1,194,477 8.8300 \$1,305,522 \$0 \$1,305,522 Budget - Adm Salaries-Lump Sum 0.0000 \$60,398 \$0 \$60,398 0.0000 \$72,839 \$0 \$72,839 Budget - Classified Salaries 122.3375 \$6,127,713 \$0 \$6,127,713 123.6209 \$6,881,729 \$6,881,729 \$0 Budget -Clas Salaries-Lump Sum 0.0000 \$560,489 \$0 \$560,489 0.0000 \$661,373 \$0 \$661,373 Budget - Other Salary & Wages 0.0000 \$102,034 \$0 \$102,034 0.0000 \$150,000 \$0 \$150,000 131.1675 \$8,045,111 \$0 \$8,045,111 132.4509 \$9,071,463 \$0 \$9,071,463

OPERATION AND MAINTENANCE OF PLANT Building Maintenance

2021-2022 2022-2023 SALARIES OTHER SALARIES OTHER APPROPRIATION ITEMS FTE EXPENSES and WAGES TOTAL FTE and WAGES EXPENSES TOTAL FM Bldg Maintenance 52020003 Budget - Admin Salaries 1.4500 \$170,608 \$0 \$170,608 1.5500 \$188,936 \$0 \$188,936 Budget - Classified Salaries 21.7000 \$1,002,435 \$0 \$1,002,435 21.3000 \$1,027,599 \$0 \$1,027,599 Budget -Clas Salaries-Lump Sum 0.0000 \$6,787 \$0 \$6,787 0.0000 \$0 \$0 \$0 23.1500 \$1,179,830 \$0 \$1,179,830 22.8500 \$1,216,535 \$0 \$1,216,535 FM Bldg Maintenance - CA 52020004 Budget - Classified Salaries 3.7500 \$167,220 \$0 \$167,220 2.7500 \$140,955 \$0 \$140,955 3.7500 \$167,220 \$0 \$167,220 2.7500 \$140,955 \$0 \$140,955 FM Key Access 52020005 Budget - Admin Salaries 0.1000 \$9,220 \$0 \$9,220 0.2500 \$22,000 \$0 \$22,000 Budget - Classified Salaries 3.1500 \$129,626 \$0 \$129,626 3.4000 \$143,832 \$0 \$143,832 3.2500 \$138,846 \$0 \$138,846 3.6500 \$165,832 \$0 \$165,832 FM Bldg Maintenance - CBH 52020006 Budget - Classified Salaries 2.1000 \$108.117 \$108,117 2.1000 \$111.857 \$0 \$111,857 2.1000 \$108,117 \$0 \$108,117 2.1000 \$111,857 \$0 \$111.857 FM Building Maintenance - BPI 52020016 Budget - Classified Salaries 3.4500 \$138,723 \$0 \$138,723 3.4500 \$153,110 \$0 \$153,110 3.4500 \$138,723 \$0 \$138,723 3.4500 \$153,110 \$0 \$153,110 Total Building Maintenance Budget - Admin Salaries 1.5500 \$179,828 \$0 \$179,828 1.8000 \$210,936 \$0 \$210,936 Budget - Classified Salaries 34.1500 \$1,546,121 \$0 \$1,546,121 33.0000 \$1,577,353 \$0 \$1,577,353 Budget -Clas Salaries-Lump Sum 0.0000 \$6,787 \$6,787 0.0000 \$0 \$0 35.7000 \$1,732,736 \$0 \$1,732,736 34.8000 \$1,788,289 \$0 \$1,788,289

OPERATION AND MAINTENANCE OF PLANT Custodial Services

					2022-2023			
		SALARIES	OTHER			SALARIES	OTHER	
APPROPRIATION ITEMS	FTE	and WAGES	EXPENSES	TOTAL	FTE	and WAGES	EXPENSES	TOTAL
Custodial Services								
52020007								
Budget - Admin Salaries	0.2500	\$23,051	\$0	\$23,051	0.3500	\$30,800	\$0	\$30,800
Budget - Classified Salaries	12.3500	\$383,109	\$0	\$383,109	13.4000	\$465,952	\$0	\$465,952
Budget -Clas Salaries-Lump Sum	0.0000	\$3,409	\$0	\$3,409	0.0000	\$0	\$0	\$0
	12.6000	\$409,569	\$0	\$409,569	13.7500	\$496,752	\$0	\$496,752
Total Custodial Services								
Budget - Admin Salaries	0.2500	\$23,051	\$0	\$23,051	0.3500	\$30,800	\$0	\$30,800
Budget - Classified Salaries	12.3500	\$383,109	\$0	\$383,109	13.4000	\$465,952	\$0	\$465,952
Budget -Clas Salaries-Lump Sum	0.0000	\$3,409	\$0	\$3,409	0.0000	\$0	\$0	\$0
	12.6000	\$409,569	\$0	\$409,569	13.7500	\$496,752	\$0	\$496,752
	0.0000	\$3,409	\$0	\$3,409	0.0000	\$0		\$0

OPERATION AND MAINTENANCE OF PLANT Grounds Maintenance

2021-2022 2022-2023 SALARIES OTHER SALARIES OTHER FTE APPROPRIATION ITEMS and WAGES EXPENSES TOTAL FTE and WAGES EXPENSES TOTAL FM Grounds Maintenance 52020010 Budget - Admin Salaries 0.3000 \$27,661 \$0 \$27,661 0.3000 \$26,400 \$0 \$26,400 Budget - Classified Salaries 19.0000 18.7500 \$665,317 \$0 \$665,317 \$744,664 \$0 \$744,664 19.0500 \$692,978 \$0 \$692,978 19.3000 \$771,064 \$0 \$771,064 FM Garage 52020012 \$9,220 \$0 \$9,220 \$0 \$8,800 Budget - Admin Salaries 0.1000 0.1000 \$8,800 Budget - Classified Salaries 0.5000 \$25,555 \$0 \$25,555 0.5000 \$26,577 \$0 \$26,577 0.6000 \$34,775 \$0 \$34,775 0.6000 \$35,377 \$0 \$35,377 Total Grounds Maintenance Budget - Admin Salaries 0.4000 \$36,881 \$0 \$36,881 0.4000 \$35,200 \$0 \$35,200 Budget - Classified Salaries 19.2500 \$690,872 \$0 \$690,872 19.5000 \$771.241 \$0 \$771,241 19.6500 \$727,753 \$0 \$727,753 \$0 19.9000 \$806,441 \$806,441

OPERATION AND MAINTENANCE OF PLANT Utilities

		2021	L-2022		2022-2023				
APPROPRIATION ITEMS	FTE	SALARIES and WAGES	OTHER EXPENSES	TOTAL	FTE	SALARIES and WAGES	OTHER EXPENSES	TOTAL	
FM EMS 52020013									
Budget - Admin Salaries	0.5200	\$75,744	\$0	\$75,744	0.6200	\$88,563	\$0	\$88,563	
Budget - Classified Salaries	13.1000	\$680,567	\$0	\$680,567	13.0500	\$691,238	\$0	\$691,238	
	13.6200	\$756,311	\$0	\$756,311	13.6700	\$779,801	\$0	\$779,801	
Total Utilities									
Budget - Admin Salaries	0.5200	\$75,744	\$0	\$75,744	0.6200	\$88,563	\$0	\$88,563	
Budget - Classified Salaries	13.1000	\$680,567	\$0	\$680,567	13.0500	\$691,238	\$0	\$691,238	
	13.6200	\$756,311	\$0	\$756,311	13.6700	\$779,801	\$0	\$779,801	

OPERATION AND MAINTENANCE OF PLANT

		2021	-2022			2022-2023				
		SALARIES	OTHER			SALARIES	OTHER			
APPROPRIATION ITEMS	FTE	and WAGES	EXPENSES	TOTAL	FTE	and WAGES	EXPENSES	TOTAL		
Total OPERATION AND MAINTENANCE OF PLA	NIT									
Budget - Admin Salaries	11.5500	\$1,509,981	\$0	\$1,509,981	12.0000	\$1,671,021	\$0	\$1,671,021		
Budget - Adm Salaries-Lump Sum	0.0000	\$60,398	\$0	\$60,398	0.0000	\$72,839	\$0	\$72,839		
Budget - Classified Salaries	201.1875	\$9,428,382	\$0	\$9,428,382	202.5709	\$10,387,513	\$0	\$10,387,513		
Budget -Clas Salaries-Lump Sum	0.0000	\$570,685	\$0	\$570,685	0.0000	\$661,373	\$0	\$661,373		
Budget - Other Salary & Wages	0.0000	\$102,034	\$0	\$102,034	0.0000	\$150,000	\$0	\$150,000		
	212.7375	\$11,671,480	\$0	\$11,671,480	214.5709	\$12,942,746	\$0	\$12 942 746		

SCHOLARSHIPS & FELLOWSHIPS Scholarships & Fellowships

		202	1-2022		2022-2023				
		SALARIES	OTHER			SALARIES	OTHER		
APPROPRIATION ITEMS	FTE	and WAGES	EXPENSES	TOTAL	FTE	and WAGES	EXPENSES	TOTAL	
Texas Grant									
18021007									
Budget - Other Expenses	0.0000	\$0	\$13,068,787	\$13,068,787	0.0000	\$0	\$15,503,920	\$15,503,920	
	0.0000	\$0	\$13,068,787	\$13,068,787	0.0000	\$0	\$15,503,920	\$15,503,920	
Scholar - 5th Year 18021008									
Budget - Other Expenses	0.0000	\$0	\$25,948	\$25,943	0.0000	\$0	\$60,000	\$60,000	
	0.0000	\$0	\$25,948	\$25,943	0.0000	\$0	\$60,000	\$60,000	
Educational Aide Exemption 18021012									
Budget - Other Expenses	0.0000	\$0	\$5,909	\$5,909	0.0000	\$0	\$5,909	\$5,909	
	0.0000	\$0	\$5,909	\$5,909	0.0000	\$0	\$5,909	\$5,909	
GEERF-TX Reskiling Support FGP 18024004									
Budget - Other Expenses	0.0000	\$0	\$90,000	\$90,000	0.0000	\$0	\$150,000	\$150,000	
Dadget Conc. Diponde	0.0000	\$0	\$90,000	\$90,000	0.0000	\$0	\$150,000	\$150,000	
Hazlewood - TVC-997 SCO&FELLO 41021026		40	430,000	φ30,000	0.0000	40	Ų130,000	Q130,000	
Budget - M&O	0.0000	\$0	\$296,426	\$296,425	0.0000	\$0	\$338,475	\$338,475	
	0.0000	\$0	\$296,426	\$296,425	0.0000	\$0	\$338,475	\$338,475	
Hazlewood-M1try Vets Exempt997			4220,120	4233,123	0.000		4330,173	4330,173	
Budget - M&O	0.0000	\$0	\$194,791	\$194,791	0.0000	\$0	\$220,419	\$220,419	
	0.0000	\$0	\$194,791	\$194,791	0.0000	\$0	\$220,419	\$220,419	
E&G Budget Reporting 43020034			4	,,,,,,			4220,123	4220,113	
Budget - Other Expenses	0.0000	\$0	\$745,141	\$745,141	0.0000	\$0	\$730,542	\$730,542	
	0.0000	\$0	\$745,141	\$745,141	0.0000	\$0	\$730,542	\$730,542	
Fin Aid - TX College Wk Study 61021000				,,,,,,,					
Budget - Other Salary & Wages	0.0000	\$89,805	\$0	\$89,805	0.0000	\$89,805	\$0	\$89,805	
Budget - Benefits	0.0000	\$0	\$0	\$0	0.0000	\$0	\$476	\$476	
	0.0000	\$89,805	\$0	\$89,805	0.0000	\$89,805	\$476	\$90,281	
Total Scholarships & Fellowships									
Budget - Other Salary & Wages	0.0000	\$89,805	\$0	\$89,805	0.0000	\$89,805	\$0	\$89,805	
Budget - Benefits	0.0000	\$0	\$0	\$0	0.0000	\$0	\$476	\$476	
Budget - M&O	0.0000	\$0	\$491,217	\$491,217	0.0000	\$0	\$558,894	\$558,894	
Budget - Other Expenses	0.0000	\$0	\$13,935,785	\$13,935,785	0.0000	\$0	\$16,450,371	\$16,450,371	
	0.0000	\$89,805	\$14,427,002	\$14,516,807	0.0000	\$89,805	\$17,009,741	\$17,099,546	

SCHOLARSHIPS & FELLOWSHIPS


		202	1-2022			2022-2023			
		SALARIES	OTHER			SALARIES	OTHER		
APPROPRIATION ITEMS	FTE	and WAGES	EXPENSES	TOTAL	FTE	and WAGES	EXPENSES	TOTAL	
Total SCHOLARSHIPS & FELLOWSHIPS									
Budget - Other Salary & Wages	0.0000	\$89,805	\$0	\$89,805	0.0000	\$89,805	\$0	\$89,805	
Budget - Benefits	0.0000	\$0	\$0	\$0	0.0000	\$0	\$476	\$476	
Budget - M&O	0.0000	\$0	\$491,217	\$491,217	0.0000	\$0	\$558,894	\$558,894	
Budget - Other Expenses	0.0000	\$0	\$13,935,785	\$13,935,785	0.000	\$0	\$16,450,371	\$16,450,371	
	0.0000	\$89,805	\$14,427,002	\$14,516,807	0.0000	\$89,805	\$17,009,741	\$17,099,546	

		202	1-2022		2022-2023				
		SALARIES	OTHER			SALARIES	OTHER		
APPROPRIATION ITEMS	FTE	and WAGES	EXPENSES	TOTAL	FTE	and WAGES	EXPENSES	TOTAL	
Total EDUCATIONAL AND GENERAL FUNDS									
Budget - Admin Salaries	175.9813	\$17,697,670	\$0	\$17,697,670	178.8890	\$18,744,626	\$0	\$18,744,626	
Budget - Adm Salaries-Lump Sum	0.0000	\$868,361	\$0	\$868,361	0.0000	\$874,983	\$0	\$874,983	
Budget - Admin Salaries-Suppl	0.0000	\$0	\$0	50	0.0000	\$10,000	\$0	\$10,00	
Budget - Faculty Salaries	743.6707	\$79,224,242	\$0	\$79,224,242	754.4621	\$82,050,886	\$0	\$82,050,88	
Budget - Fac Salaries-Lump Sum	0.0000	\$3,418,189	\$0	\$3,418,189	0.0000	\$4,305,471	\$0	\$4,305,47	
Budget - Lecturers	0.0000	\$0	\$0	50	0.0000	\$230,000	\$0	\$230,00	
Budget - Fac Salaries-Suppl	0.0000	\$0	\$0	SO	0.0000	\$48,000	\$0	\$48,00	
Budget - Research Asst-Salary	0.0000	\$30,153	\$0	\$30,153	0.0000	\$41,706	\$0	\$41,70	
Budget - Classified Salaries	766.9975	\$38,865,140	\$0	\$38,865,140	785.6215	\$42,224,944	\$0	\$42,224,94	
Budget -Clas Salaries-Lump Sum	0.0000	\$1,936,445	\$0	\$1,936,445	0.0000	\$3,343,949	\$0	\$3,343,94	
Budget - Other Salary & Wages	0.0000	\$759,789	\$0	\$759,789	0.0000	\$713,028	\$0	\$713,02	
Budget - Longevity Pay	0.0000	\$953,105	\$0	\$953,105	0.0000	\$927,632	\$0	\$927,63	
Budget - Benefits	0.0000	\$0	\$43,744,084	\$43,744,084	0.0000	\$0	\$47,688,544	\$47,688,54	
Budget - M&O	0.0000	\$0	(\$485,836)	(\$485,836)	0.0000	\$0	\$966,348	\$966,34	
Budget - Travel	0.0000	\$0	\$503,613	\$503,613	0.0000	\$0	\$2,553	\$2,55	
Budget - Other Expenses	0.0000	\$0	\$21,185,570	\$21,185,570	0.0000	\$0	\$20,960,067	\$20,960,06	
	1,686.6495	\$143,753,094	\$64,947,431	\$208,700,525	1,718.9726	\$153,515,225	\$69,617,512	\$223,132,73	



THE UNIVERSITY OF TEXAS AT DALLAS 2022-2023 BUDGET SERVICE DEPARTMENTS AND REVOLVING FUNDS

				TRANSFERS I	N (OUT)			
		ESTIMATED	BUDGETED	DEBT		EXCESS	BEGINNING	ENDING
DEPARTMENT	COST CENTER	INCOME	EXPENSES	SERVICE	OTHER	INCOME	BALANCE	BALANCE
DGAC Revenue - Internal	11039011	\$206,272	\$58,801	\$0	\$0	\$147,471	\$0	\$147,471
OIT - Texas Schools Project	12039012	\$5,860	\$5,860	\$0	\$0	\$0	\$0	\$0
Zoom License	12039015	\$5,672	\$5,672	\$0	\$0	\$0	\$0	\$0
Clean Room Service	14039006	\$220,000	\$83,134	\$0	(\$136,866)	\$0	\$0	\$0
Imaging & Histology Core SC	14039022	\$95,449	\$16,000	\$0	(\$79,449)	\$0	\$0	\$0
SC Capital Reserve Clean Room	14039023	\$0	\$136,866	\$0	\$136,866	\$0	\$0	\$0
Genome Center Service Center	14039025	\$100,097	\$26,000	\$0	(\$74,097)	\$0	\$0	\$0
FACS Core Service Center	14039026	\$10,000	\$0	\$0	(\$141,812)	(\$131,812)	\$131,812	\$0
SC Capital Reserve Imag & Hist	14039027	\$0	\$79,449	\$0	\$79,449	\$0	\$0	\$0
SC Capital Reserve Genome Ctr	14039028	\$0	\$74,097	\$0	\$74,097	\$0	\$0	\$0
MoPAC Service Center	14039029	\$103,442	\$103,442	\$0	\$0	\$0	\$0	\$0
Vivarium Service Center	14039031	\$750,028	\$429,979	\$0	(\$116,125)	\$203,924	\$0	\$203,924
SC Capital Reserve Vivarium	14039032	\$0	\$116,125	\$0	\$116,125	\$0	\$0	\$0
Mass Spectrometry Svc Center	14039037	\$10,000	\$0	\$0	(\$36,000)	(\$26,000)	\$26,000	\$0
Mass Spectrometer Cap Reserve	14039038	\$0	\$36,000	\$0	\$36,000	\$0	\$0	\$0
FACS Core Reserve	14039070	\$0	\$141,812	\$0	\$141,812	\$0	\$0	\$0
BrainHealth MRI Service Center	14539029	\$815,000	\$488,249	\$0	(\$519,015)	(\$192,264)	\$192,264	\$0
BrainHealth SC Capital Reserve	14539030	\$0	\$519,015	\$0	\$519,015	\$0	\$0	\$0
Media Services Revenue Acct	21039043	\$15,136	\$22,750	\$0	\$0	(\$7,614)	\$7,614	\$0
Chemical Storeroom	32239004	\$175,494	\$175,000	\$0	\$0	\$494	\$0	\$494
Liquid Nitrogen Service Center	32239011	\$42,942	\$42,942	\$0	\$0	\$0	\$0	\$0
Callier Copy Service	35739002	\$37,502	\$16,773	\$0	\$0	\$20,729	\$0	\$20,729
ECS Machine Shop Service CC	37039015	\$433,712	\$272,310	\$0	(\$37,663)	\$123,739	\$0	\$123,739
SC Capital Reserve MachineShop	37039020	\$0	\$37,663	\$0	\$37,663	\$0	\$0	\$0
EM Facility	37139002	\$153,145	\$0	\$0	(\$153,145)	\$0	\$0	\$0
SC Capital Reserve EM Facility	37139017	\$0	\$153,145	\$0	\$153,145	\$0	\$0	\$0
SC Capital Reserve Surf & Mate	37139018	\$0	\$1,582	\$0	\$1,582	\$0	\$0	\$0
Mat and Surface Tech Resource	37139023	\$10,497	\$8,915	\$0	(\$1,582)	\$0	\$0	\$0
MSE Facility	37139026	\$32,863	\$32,863	\$0	\$0	\$0	\$0	\$0
Leave Benefit Revolving Fund	43039005	\$2,761,052	\$2,587,328	\$0	\$0	\$173,724		
Retiree Premium Sharing	43039013	\$6,585,506	\$6,585,506	\$0	\$0		\$0	\$173,724
FM Purchase Service Center	52039004	\$635,911	\$635,911	\$0	\$0	\$0	\$0	\$0
FM Garage Service Center	52039004	\$122,295	\$122,295	\$0		\$0	\$0	\$0
FM Maintenance Svc Center	52039008	\$1,223,727	\$1,217,069	\$0	\$0	\$0	\$0	\$0
FM Parts Inventory	52039009	\$78,171			(\$6,658)	\$0	\$0	\$0
FM Maint Svc Center Equipment	52039009	\$78,171	\$78,171	\$0	\$0	\$0	\$0	\$0
University Events	56039000		\$6,658	\$0	\$6,658	\$0	\$0	\$0
University Events University Shipping/Receiving	57139002	\$55,000	\$53,099	\$0	\$0	\$1,901	\$0	\$1,901
Copy Center Internal		\$12,903	\$12,903	\$0	\$0	\$0	\$0	\$0
Total SERVICE DEPTS. REVOLVING	57339002	\$347,383	\$347,383	\$0	\$0	\$0	. \$0	\$0
ICCAL SERVICE DEPTS. REVOLVING		\$15,045,059	\$14,730,767	\$0	\$0	\$314,292	\$357,690	\$671,982





		ESTIMATED	BUDGETED	DEBT	(001)	EXCESS	BEGINNING	ENDING
DEPARTMENT	COST CENTER	INCOME	EXPENSES	SERVICE	OTHER	INCOME	BALANCE	BALANCE
Pres Office - Designated	10030002	\$0	\$246,589	\$0	\$246,589	\$0	\$0	\$0
Presidents Office	10030011	\$0	\$431,961	\$0	\$431,961	\$0	\$0	\$0
McDermott Schol - Designated	10330007	\$0	\$31,717	\$0	\$31,717	\$0	\$0	\$0
Chess Competition Designated	10330009	\$0	\$94,794	\$0	\$94,794	\$0	\$0	\$0
Scholar - Chess	10330010	\$0	\$495,000	\$0	\$495,000	\$0	\$0	\$0
AES - FY19 Stipend	10330019	\$0	\$15,221	\$0	\$15,221	\$0	\$0	\$0
ICET Operations M&O	10330021	\$0	\$84,672	\$0	\$84,672	\$0	\$0	\$0
Compliance Salary - Designated	10330025	\$0	\$447,617	\$0	\$447,617	\$0	\$0	\$0
VP COS Operating	10330028	\$0	\$978,766	\$0	\$978,766	\$0	\$0	\$0
Legal Affairs Operating	10330029	\$0	\$24,041	\$0	\$24,041	\$0	\$0	\$0
AES - FY20 Stipend	10330030	\$0	\$2,641,255	\$0	\$2,641,255	\$0	\$0	\$0
Designated Salary	10330031	\$0	\$548,726	\$0	\$548,726	\$0	\$0	\$0
Designated General Insurance	10330037	\$0	\$845,000	\$0	\$845,000	\$0	\$0	\$0
TRIP - Research on Holocaust	10338001	\$0	\$86,225	\$0	\$0	(\$86,225)	\$86,225	\$0
Chess Camp	10339001	\$24,000	\$24,000	\$0	\$0	\$0	\$0	\$0
VP for Developmnt - Designated	11030001	\$0	\$2,276	\$0	\$2,276	\$0	\$0	\$0
Strength In Numbers	11030003	\$0	\$400,622	\$0	\$400,622	\$0	\$0	\$0
Student AMBAssadors	11030004	\$0	\$15,000	\$0	\$15,000	\$0	\$0	\$0
Commencement Expense	11030005	\$0	\$200,000	\$0	\$200,000	\$0	\$0	\$0
DGAC Operations - Designated	11030006	\$0	\$185,229	\$0	\$185,229	\$0	\$0	\$0
DevAR Annual Contracts	11030008	\$0	\$110,000	\$0	\$110,000	\$0	\$0	\$0
DevAR Subscriptions	11030009	\$0	\$40,000	\$0	\$40,000	\$0	\$0	\$0
DevAR Meals/Conf/Travel	11030012	\$0	\$40,000	\$0	\$40,000	\$0	\$0	\$0
DevAR Supplies, Postage, Print	11030014	\$0	\$50,000	\$0	\$50,000	\$0	\$0	•
DevAR Annual Fees	11030015	\$0	\$40,000	\$0	\$40,000	\$0	\$0	\$0 \$0
Funding Development	11035004	\$3,990,000	\$3,966,126	\$0	(\$30,000)	(\$6,126)	\$6,126	\$0
Campus Enh - Alcorn	11039007	\$1,018	\$1,018	\$0	\$0	\$0	\$0,126	\$0
Davidson-Gundy Alumni Quasi	11039009	\$5,694	\$5,694	\$0	\$0	\$0	\$0	\$0
DGAC Revenue - External	11039010	\$100,000	\$100,000	\$0	\$0	\$0	\$0	
Infotech-Acad Support Instrc	12031021	\$0	\$4,241,491	\$0	\$4,241,491	\$0	\$0	\$0
IT Institutional Support	12031026	\$0	\$7,113,105	\$0	\$7,113,105	\$0	\$0	\$0
IT for Operations	12031037	\$0	\$8,597,039	\$0	\$8,597,039	\$0	\$0	\$0
Infotech-Student Services	12031038	\$0	\$1,454,073	\$0	\$1,454,073	\$0	\$0	\$0
OIT Infrastructure	12031039	\$0	\$636,798	\$0	\$636,798	\$0	\$0	\$0
Rsch Enh - Chris Simmons	12037002	\$0	\$4,000	\$0	\$4,000	\$0		\$0
Learn	12039006	\$1,163,989	\$1,054,916	\$0	\$4,000	\$109,073	\$0	\$0
OIT - Federal Reserve Bank	12039013	\$200,000	\$87,121	\$0	\$0	\$112,879	\$0 \$0	\$109,073
Internal Audit	13030002	\$0	\$104,383	\$0	\$104,383			\$112,879
Rsch Supp - Ops	14030008	\$0	\$199,000	\$0	\$199,000	\$0	\$0	\$0
Rsch Supp Travel & Memberships	14030009	\$0	\$30,000	\$0	\$30,000	\$0	\$0	\$0
Rsch Supp - OTC Operating	14030012	\$0	\$200,000	\$0	\$200,000	\$0	. \$0	\$0
Rsch Supp - Lab Safety Ops	14030014	\$0	\$500,000	\$0		\$0	\$0	\$0
Research Core Facilities Ops	14030016	\$0	\$120,000	\$0	\$500,000	\$0	\$0	\$0
Other Admin Support Salaries	14030017	\$0	\$160,912	\$0	\$120,000	\$0	\$0	\$0
Vice President for Research	14030017	\$0	\$1,484,452	\$0	\$160,912	\$0	\$0	\$0
VPR Operating Support	14030010	\$0	\$300,000	\$0	\$1,484,452	\$0	\$0	\$0
Clean Room Ops	14030022	\$0	\$300,000		\$300,000	\$0	\$0	\$0
*		ŞU	Ş300,000	\$0	\$300,000	\$0	\$0	\$0

DEPARTMENT	COST CENTER	ESTIMATED INCOME	BUDGETED EXPENSES	DEBT SERVICE	OTHER	EXCESS	BEGINNING BALANCE	ENDING BALANCE
Nanocharacter Ops	14030023	\$0	\$200,000	\$0	\$200,000	\$0	\$0	\$0
NSERL/BSB Building Ops	14030024	\$0	\$300,000	\$0	\$300,000	\$0	\$0	\$0
UTSW/UTD Occhealth Program	14030028	\$0	\$270,000	\$0	\$270,000	\$0	\$0	\$0
RCES - Operating	14030029	\$0	\$80,128	\$0	\$80,128	\$0	\$0	\$0
RCES - Indoor Air Quality	14030030	\$0	\$15,000	\$0	\$15,000	\$0	\$0	\$0
RCES - Asbestos Testing	14030030	\$0	\$15,000	\$0	\$15,000	\$0	\$0	\$0
RCES - Fire & Life Safety	14030031	\$0	\$150,500	\$0	\$150,500	\$0	\$0	\$0
RCES - Occupational Safety	14030032	\$0	\$5,000	\$0	\$5,000	\$0	\$0	\$0
RCES -Environmental Management	14030034	\$0	\$5,000	\$0	\$5,000	\$0	\$0	\$0
Vice President for Research	14030035	\$0	\$408,441	\$0	\$408,441	\$0	\$0	\$0
Research Events and Outreach	14030038	\$0	\$60,000	\$0	\$60,000	\$0	\$0	\$0
Vivarium Operations - Main	14030038	\$0	\$200,000	\$0	\$200,000	\$0	\$0	\$0
Research VPR Operations	14037037	\$0	\$499	\$0		(\$200,000)	\$200,000	\$0
Clean Room Doe		\$300,000		\$0	(\$199,501)			
	14039004		\$300,000		\$0	\$0	\$0	\$0
VDC - Operating	14039012	\$350,000	\$350,000	\$0	\$0	\$0	\$0	\$0
Licensing Revenue	14039013	\$4,200,000	\$4,200,000	\$0	\$0	\$0	\$0	\$0
Imaging & Histology Revenue	14039033	\$3,000	\$2,000	\$0	\$0	\$1,000	\$0	\$1,000
Genome Revenue	14039034	\$2,000	\$2,000	\$0	\$0	\$0	\$0	\$0
MOPAC External Sales	14039035	\$2,000	\$2,000	\$0	\$0	\$0	\$0	\$0
Startup - Filbey	14530004	\$0	\$8,597	\$0	\$8,597	\$0	\$0	\$0
Rsch Enh - Chapman S	14536001	\$0	\$3,518	\$0	\$3,518	\$0	\$0	\$0
Rsch Enh - Filbey F	14536002	\$0	\$14,191	\$0	\$14,191	\$0	\$0	\$0
Rsch Enh - Krawczyk D	14536003	\$0	\$4,279	\$0	\$4,279	\$0	\$0	\$0
Rsch Enh - Rypma B	14537006	\$0	\$1,473	\$0	\$1,473	\$0	\$0	\$0
TRIP - Brainhealth Research	14538005	\$0	\$1,488,105	\$0	\$0	(\$1,488,105)	\$1,488,105	\$0
TRIP - Neuro BrainHealth Rsch	14538013	\$0	\$108,718	\$0	\$0	(\$108,718)	\$108,718	\$0
CBH Miscellaneous Sales	14539006	\$34,301	\$34,301	\$0	\$0	\$0	\$0	\$0
Chair - The Meadow Foundation	14539008	\$26,091	\$43,939	\$0	\$0	(\$17,848)	\$17,848	\$0
Adolescent Reasoning Services	14539009	\$5,000	\$5,000	\$0	\$0	\$0	\$0	\$0
Corporate Services	14539010	\$129,491	\$0	\$0	\$0	\$129,491	\$0	\$129,491
1725 ENHANCEMENT OF COGNITIVE	14539011	\$1,125,000	\$1,125,000	\$0	\$0	\$0	\$0	\$0
Chair - Bert Moore	14539014	\$25,688	\$47,340	\$0	\$0	(\$21,652)	\$21,652	\$0
Social Cognition Services	14539016	\$99,070	\$70,330	\$0	\$0	\$28,740	\$0	\$28,740
Fellow - Dianne Cash Graduate	14539018	\$2,651	\$2,651	\$0	\$0	\$0	\$0	\$0
BPI Sales Pool	14539024	\$11,678	\$0	\$0	\$0	\$11,678	\$0	\$11,678
BPI Credit Card Fees	14539025	\$7,007	\$0	\$0	\$0	\$7,007	\$0	\$7,007
SPA - Designated	15030001	\$0	\$711,966	\$0	\$711,966	\$0	\$0	\$0
OSPA RS	15032001	\$3,000	\$3,000	\$0	\$0	\$0	\$0	\$0
VP Public Affairs Operating	16030001	\$0	\$458,295	\$0	\$458,295	\$0	\$0	\$0
VP Diversity Comm Engagement	17030002	\$0	\$46,056	\$0	\$46,056	\$0	\$0	\$0
VP Diversity - Designated	17030003	\$0	\$838,807	\$0	\$838,807	\$0 .	\$0	\$0
Galerstein Gender Center	17030008	\$0	\$110,657	\$0	\$110,657	\$0	\$0	\$0
Scholar - UTD Diversity	17030009	\$0	\$364,000	\$0	\$364,000	\$0	\$0	\$0
VP Diversity Salary	17030012	\$0	\$630,439	\$0	\$630,439	\$0	\$0	\$0
Community Engagement Salary	17030013	\$0	\$198,906	\$0	\$198,906	\$0	\$0	\$0
Multicultural Ctr - Central	17030015	\$0	\$5,256	\$0	\$5,256	\$0	\$0	\$0
Diversity Initiatives Salaries	17030021	\$0	\$107,360	\$0	\$107,360	\$0	\$0	\$0

		ESTIMATED	BUDGETED	DEBT	W (001)	EXCESS	BEGINNING	The Third	
DEPARTMENT	COST CENTER	INCOME	EXPENSES	SERVICE	OTHER	INCOME	BALANCE	ENDING BALANCE	
Galerstein Gender Center Fund	17039007	\$2,607	\$2,607	\$0	\$0	\$0			
Multicultural Center Licensing	17039011	\$200	\$200	\$0	\$0	\$0			\$ O
Fin Aid - UTD Promise	18030008	\$0	\$100,000	\$0	\$100,000	\$0			\$0 \$0
Fin Aid - EAG UG	18030011	\$0	\$24,164,086	\$0	\$24,164,086	\$0			\$0 \$0
Fin Aid - EAG GR	18030012	\$0	\$3,792,930	\$0	\$3,792,930	\$0			\$0 \$0
Adm&Enr Ops M&O - Operating	18031002	\$0	\$65,500	\$0	\$65,500	\$0	1.0		\$0 \$0
Adm&Enr Ops Salary - Operating	18031008	\$0	\$4,144,978	\$0	\$4,144,978	\$0			\$0 \$0
Adm Recruiting - Operating	18031009	\$0	\$397,759	\$0	\$397,759	\$0			\$0 \$0
Fin Aid Salary - Operating	18031013	\$0	\$2,763,348	\$0	\$2,763,348	\$0			50
Registrar Salary - Operating	18031014	\$0	\$2,269,102	\$0	\$2,269,102	\$0			50
Registrar M&O - Operating	18031015	\$0	\$111,020	\$0	\$111,020	\$0			0
Fin Aid M&O - Operating	18031016	\$0	\$2,650	\$0	\$2,650	\$0	4 -		0 0
Enr Mgmt Postage - Operating	18031017	\$0	\$150,000	\$0	\$150,000	\$0	1 -		0
Enr Mgmt Shared - Operating	18031018	\$0	\$21,558	\$0	\$21,558	\$0			50
Enr Ops M&O - Operating	18032013	\$0	\$552,564	\$0	\$552,564	\$0			0
Fin Aid - EAG - GR ECS	18032018	\$0	\$101,173	\$0	\$101,173	\$0			0
Fin Aid - EAG - UG ECS	18032019	\$0	\$1,073,079	\$0	\$1,073,079	\$0			50
Fin Aid - EAG - GR JSOM	18032020	\$0	\$461,194	\$0	\$461,194	\$0			50
Fin Aid - EAG - UG JSOM	18032021	\$0	\$950,191	\$0	\$950,191	\$0			0
Fin Aid - EAG - UG ATEC	18032022	\$0	\$161,113	\$0	\$161,113	\$0	4 -		0
Fin Aid - EAG - GR ATEC	18032023	\$0	\$3,633	\$0	\$3,633	\$0			50
Fin Aid - EAG - GR PA	18032024	\$0	\$8,471	\$0	\$8,471	\$0	4 -		0
Fin Aid - EAG - GR SPAU	18032025	\$0	\$42,479	\$0	\$42,479	\$0	\$0		0
A&E App Fee Salaries - Op	18032028	\$0	\$1,643,470	\$0	\$1,643,470	\$0	\$0		0
Adm M&O - Operating	18032029	\$0	\$139,000	\$0	\$139,000	\$0	\$0		0
Fin Aid - TPEG Resident	18039004	\$0	\$3,480,367	\$0	\$3,480,367	\$0	\$0		0
Fin Aid - TPEG Non Resident	18039005	\$0	\$1,231,405	\$0	\$1,231,405	\$0	\$0		0
Financial Aid Administration	18039006	\$32,500	\$54,934	\$0	\$0	(\$22,434			0
Scholar - Mathew Sisters	18039007	\$1,387	\$1,387	\$0	\$0	\$0	\$0		0
Scholar - First Graduates Fund	18039008	\$1,387	\$1,387	\$0	\$0	\$0	\$0		0
Registrar eDiploma	18039009	\$4,700	\$4,700	\$0	\$0	\$0	\$0		0
VA Admin	18039010	\$11,000	\$11,000	\$0	\$0	\$0	\$0		0
Communications - Designated	19030001	\$0	\$61,049	\$0	\$61,049	\$0	\$0		0
Operating - Media Relations	19030002	\$0	\$33,000	\$0	\$33,000	\$0	ź \$0		0
Operating - Editorial	19030003	\$0	\$130,000	\$0	\$130,000	\$0	\$0		0
Operating - Marketing	19030004	\$0	\$12,500	\$0	\$12,500	\$0	\$0		0
Operating - Exec Comm	19030005	\$0	\$17,500	\$0	\$17,500	\$0	\$0		0
Operating - Web Services	19030008	\$0	\$2,000	\$0	\$2,000	\$0	\$0		0
VP Communications	19030010	\$0	\$609,954	\$0	\$609,954	\$0	\$0	\$	
VP Communications - IT Fee	19031002	\$0	\$1,435,918	\$0	\$1,435,918	\$0	\$0	\$	
Academic Program Review	21030002	\$0	\$64,000	\$0	\$64,000	\$0	\$0	\$	
Provost - SACS	21030004	\$0	\$39,231	\$0	\$39,231	\$0	\$0	\$	
Provost Designated - Travel	21030006	\$0	\$20,000	\$0	\$20,000	\$0	\$0		
Provost Office M&O	21030016	\$0	\$100,000	\$0	\$100,000	\$0	\$0	\$	
Faculty Mentoring	21030019	\$0	\$10,000	\$0	\$10,000	\$0	\$0	\$	
Rsch Supp - Inga Musselman	21030027	\$0	\$83,622	\$0	\$83,622	\$0		\$	
Academic Affairs Reserve	21030041	\$0	\$3,285,850	\$0	\$3,285,850		\$0	\$	
			, , , , , , , , , , , , , , , , , , , ,	40	73,203,630	\$0	\$0	\$1	0

		ESTIMATED	BUDGETED	DEBT		EXCESS	BEGINNING	ENDING
DEPARTMENT	COST CENTER	INCOME	EXPENSES	SERVICE	OTHER	INCOME	BALANCE	BALANCE
Scholar - HI TECC Support	21030043	\$0	\$50,000	\$0	\$50,000	\$0	\$0	\$0
DT Provost Office Salaries	21030072	\$0	\$2,054,804	\$0	\$2,054,804	\$0	\$0	\$0
Teaching and Learning Center	21030077	\$0	\$477,469	\$0	\$477,469	\$0	\$0	\$0
Green Fellows - Des	21030080	\$0	\$43,192	\$0	\$43,192	\$0	\$0	\$0
Instructional Improvement	21030084	\$0	\$30,000	\$0	\$30,000	\$0	\$0	\$0
ETS Operations	21030089	\$0	\$164,896	\$0	\$164,896	\$0	\$0	\$0
QEP - Orbit	21030091	\$0	\$219,292	\$0	\$219,292	\$0	\$0	\$0
DT- Academic Governance	21030099	\$0	\$78,792	\$0	\$78,792	\$0	\$0	\$0
O'Donnell Auditorium	21030146	\$0	\$282,432	\$0	\$282,432	\$0	\$0	\$0
DT- Asian Studies	21030148	\$0	\$100,000	\$0	\$100,000	\$0	\$0	\$0
New Faculty Salaries	21030150	\$0	\$1,188,035	\$0	\$1,188,035	\$0	\$0	\$0
VP Academic Affairs Salary	21030151	\$0	\$533,372	\$0	\$533,372	\$0	\$0	\$0
Media Services	21031028	\$0	\$90,428	\$0	\$90,428	\$0	\$0	\$0
Media Services - IT Fee	21031032	\$0	\$2,586,308	\$0	\$2,586,308	\$0	\$0	\$0
Testing Center - IT Fee	21031033	\$0	\$207,306	\$0	\$207,306	\$0	\$0	\$0
Rsch Enh - Diehl P	21037005	\$0	\$27	\$0	\$27	\$0	\$0	\$0
Advance Placement Inst	21039017	\$250,000	\$250,000	\$0	\$0	\$0	\$0	\$0
F Fellow - McDermott Prof #1	21039032	\$14,782	\$14,782	\$0	\$0	\$0	\$0	\$0
F Fellow - McDermott Prof #2	21039033	\$14,786	\$14,786	\$0	\$0	\$0	\$0	\$0
F Fellow - McDermott Prof #3	21039034	\$14,782	\$14,782	\$0	\$0	\$0	\$0	\$0
F Fellow - McDermott Prof #4	21039035	\$14,737	\$73,305	\$0	\$0	(\$58,568)	\$58,568	\$0
F Fellow - McDermott Prof #10	21039036	\$9,780	\$9,780	\$0	\$0	\$0	\$0	\$0
Eugene McDermott Prof #11	21039042	\$11,615	\$11,615	\$0	\$0	\$0	\$0	\$0
Archer Program Fee Income	21039045	\$626,400	\$626,400	\$0	\$0	\$0	\$0	\$0
AS - Community Class	21039046	\$20,000	\$20,000	\$0	\$0	\$0	\$0	\$0
Archer Scholars & Fellows	21039048	\$600,000	\$600,000	\$0	\$0	\$0	\$0	\$0
Archer Instructional Support	21039049	\$300,000	\$300,000	\$0	\$0	\$0	\$0	\$0
Archer Fellow Support Services	21039050	\$50,000	\$50,000	\$0	\$0	\$0	\$0	\$0
Archer Staff Support	21039051	\$50,000	\$70,319	\$0	\$0	(\$20,319)	\$20,319	\$0
UTD General Endowment	21039053	\$14,379	\$14,379	\$0	\$0	\$0	\$0	\$0
Dean Of Undergrad Education	21230026	\$0	\$466,787	\$0	\$466,787	\$0	\$0	\$0
UGAdvFee - Central UG Advising	21231005	\$0	\$1,082,614	\$0	\$1,082,614	\$0	\$0	\$0
UGAdvFee - Hlth Prof Advising	21231006	\$0	\$501,328	\$0	\$501,328	\$0	\$0	\$0
UGAdvFee - Legal Prof Advising	21231008	\$0	\$286,885	\$0	\$286,885	\$0	\$0	\$0
UGAdvFee - GEMS	21231016	\$0	\$1,619,423	\$0	\$1,619,423	\$0	\$0	\$0
UGAdvFee - Dean of UG Edu Oper	21231020	\$0	\$336,828	\$0	\$336,828	\$0	\$0	\$0
First Year Leader Program	21231021	\$0	\$15,000	\$0	\$15,000	\$0	\$0	\$0
UG Education Mentor Program	21231022	\$0	\$75,000	\$0	\$75,000	\$0	\$0	\$0
UG Success Scholars Program	21231023	\$0	\$30,000	\$0	\$30,000	\$0	\$0	\$0
Cultural Scholars Program	21231024	\$0	\$30,000	\$0	\$30,000	\$0	\$0	\$0
Peer Lead Team Learning	21231025	\$0	\$1,000	\$0	\$1,000	\$0	\$0	\$0
Peer Tutoring Math & Science	21231026	\$0	\$1,000	\$0	\$1,000	\$0	\$0	\$0
Supplemental Instruction	21231027	\$0	\$1,000	\$0	\$1,000	\$0	\$0	\$0
Writing Center - Comm Lab	21231028	\$0	\$1,000	\$0	\$1,000	\$0	\$0	\$0
Academic Success Coaching PALS	21231029	\$0	\$1,000	\$0	\$1,000	\$0	\$0	\$0
SSC-Technical & Media Services	21231030	\$0	\$1,000	\$0	\$1,000	\$0	\$0	\$0
Peer Education Program	21231031	\$0	\$1,000	\$0	\$1,000	\$0	\$0	\$0

		ESTIMATED	BUDGETED	DEBT		EXCESS	BEGINNING	ENDING
DEPARTMENT	COST CENTER	INCOME	EXPENSES	SERVICE	OTHER	INCOME	BALANCE	BALANCE
Learning Resources - Adv Fee	21231033	\$0	\$224,927	\$0	\$224,927	\$0	\$0	\$0
MCAT Review	21239007	\$9,000	\$9,000	\$0	\$0	\$0	\$0	\$0
ALEKS	21239008	\$100,000	\$100,000	\$0	\$0	\$0	\$0	\$0
Learning Resources	21239009	\$20,000	\$20,000	\$0	\$0	\$0	\$0	\$0
Champagne Undergraduate Rsch	21239016	\$5,244	\$5,244	\$0	\$0	\$0	\$0	\$0
Eodiah - Designated	21330001	\$0	\$464,666	\$0	\$464,666	\$0	\$0	\$0
Translation Center	21330004	\$0	\$143,720	\$0	\$143,720	\$0	\$0	\$0
UTD Crow - Operating	21330014	\$0	\$2,350,960	\$0	\$2,350,960	\$0	\$0	\$0
Rsch Supp - T Miller	21330016	\$0	\$1,442	\$0	\$1,442	\$0	\$0	\$0
Rsch Enh - Hanushek E	21336001	\$0	\$2,807	\$0	\$2,807	\$0	\$0	\$0
Rsch Enh - Andrews R	21336003	\$0	\$2,033	\$0	\$2,033	\$0	\$0	\$0
Rsch Enh - TSP	21337001	\$0	\$3,622	\$0	\$3,622	\$0	\$0	\$0
TRIP - Texas Schools Project	21338004	\$0	\$126,329	\$0	\$0	(\$126,329)	\$126,329	\$0
Other-EODIAH Fund Quasi-Endow	21339005	\$524,449	\$364,449	\$0	(\$160,000)	\$0	\$0	\$0
Texas Schools Project Ext Sale	21339007	\$100,000	\$100,000	\$0	\$0	\$0	\$0	\$0
EOF- Naples Center	21339009	\$0	\$160,000	\$0	\$160,000	\$0	\$0	\$0
AmonCarter	21339010	\$42,068	\$42,068	\$0	\$0	\$0	\$0	\$0
Rsch Enh - Engineer C	21437003	\$0	\$10,679	\$0	\$10,679	\$0	\$0	\$0
Rsch Enh - Kildebeck E	21437004	\$0	\$35,462	\$0	\$35,462	\$0	\$0	\$0
TRIP RettSyndrome.org Kilgard	21438000	\$0	\$8,781	\$0	\$0	(\$8,781)	\$8,781	\$0
TRIP RettSyndrome.org Hays	21438001	\$0	\$8,781	\$0	\$0	(\$8,781)	\$8,781	\$0
Library Acquisition - Central	21531002	\$0	\$5,296,623	\$0	\$5,296,623	\$0	\$0	\$0
Library Salaries	21531004	\$0	\$3,956,716	\$0	\$3,956,716	\$0	\$0	\$0
Library Des - Operating	21531005	\$0	\$340,952	\$0	\$340,952	\$0	\$0	\$0
Library Fine Lost Book	21532001	\$18,000	\$18,000	\$0	\$0	\$0	\$0	\$0
GFT - Mcdermott Friends	21535001	\$3,000	\$3,000	\$0	\$0	\$0	\$0	\$0
Special Collection - Operating	21539002	\$5,000	\$5,000	\$0	\$0	\$0	\$0	\$0
DT- Graduate Education Operati	21630005	\$0	\$216,004	\$0	\$216,004	\$0	\$0	\$0
Dissertation Research Awards	21630009	\$0	\$25,000	\$0	\$25,000	\$0	\$0	\$0
Dean GR Adv Fee-Grad Education	21631003	\$0	\$335,209	\$0	\$335,209	\$0	\$0	\$0
Rsch Enh - Gonzalez J	21637003	\$0	\$632	\$0	\$632	\$0	\$0	\$0
CVL Outreach - Designated	21830003	\$0	\$114,108	\$0	\$114,108	\$0	\$0	\$0
Rsch Enh - Park D	21836001	\$0	\$30,290	\$0	\$30,290	\$0	\$0	\$0
Rsch Enh - Rugg M	21836003	\$0	\$124,022	\$0	\$20,862	(\$103,160)	\$103,160	\$0
Rsch Enh - Kennedy K	21836005	\$0	\$10,492	\$0	\$10,492	\$0	\$103,160	\$0
Rsch Enh - Rodrigue K	21836006	\$0	\$10,486	\$0	\$10,486	\$0	\$0	\$0
Rsch Enh - Gagaan Wig	21836007	\$0	\$12,455	\$0	\$12,455	\$0	\$0	\$0
Rsch Enh - Basak	21836008	\$0	\$14,404	\$0	\$14,404	\$0	\$0	\$0
D Chair - ELL New - BBS	21839006	\$61,153	\$61,038	\$0	\$0	\$115	\$0	\$115
Ackerman Operations- Designate	21930005	\$0	\$28,785	\$0	\$28,785	\$0		
Annual Scholars Conference	21939005	\$15,000	\$15,000	\$0	\$0		\$0	\$0
Archer Housing	22030001	\$13,000	\$145,000	\$0	\$145,000	\$0 \$0	. \$0	\$0
Honors Advisement	22030001	\$0	\$30,000	\$0			\$0	\$0
NMSP Operations	22030002	\$0	\$63,000	\$0	\$30,000	\$0	\$0	\$0
Phi Kappa Phi Operations - DT	22030005	\$0		·	\$63,000	\$0	\$0	\$0
Honors Operations - Designated	22030005		\$16,000	\$0	\$16,000	\$0	\$0	\$0
CV Courses - Designated		\$0	\$1,288,213	\$0	\$1,288,213	\$0	\$0	\$0
c. courses - Designated	22030007	\$0	\$501,312	\$0	\$501,312	\$0	\$0	\$0

		ESTIMATED	BUDGETED	DEBT		EXCESS	BEGINNING	ENDING
DEPARTMENT	COST CENTER	INCOME	EXPENSES	SERVICE	OTHER	INCOME	BALANCE	BALANCE
Terry Scholarship Program - DT	22030008	\$0	\$189,348	\$0	\$189,348	\$0	\$0	\$0
National Merit FY19 Stipend	22030018	\$0	\$69,421	\$0	\$69,421	\$0	\$0	\$0
Dean Honors Oper - Designated	22030019	\$0	\$234,838	\$0	\$234,838	\$0	\$0	\$0
National Merit FY20 Stipend	22030020	\$0	\$1,965,860	\$0	\$1,965,860	\$0	\$0	\$0
National Merit FY21 Stipend	22030021	\$0	\$3,253,448	\$0	\$3,253,448	\$0	\$0	\$0
National Merit FY22 Stipend	22030022	\$0	\$2,184,715	\$0	\$2,184,715	\$0	\$0	\$0
National Merit FY23 Stipend	22030023	\$0	\$2,382,918	\$0	\$2,382,918	\$0	\$0	\$0
Dean of Honors College	22039003	\$5,525	\$5,525	\$0	\$0	\$0	\$0	\$0
Debate Program Support	22130001	\$0	\$225,667	\$0	\$225,667	\$0	\$0	\$0
Scholar - Debate	22130002	\$0	\$52,000	\$0	\$52,000	\$0	\$0	\$0
Debate Camp	22139002	\$300,000	\$300,000	\$0	\$0	\$0	\$0	\$0
Theater and Dance	31030003	\$0	\$60,131	\$0	\$60,131	\$0	\$0	\$0
A&H Deans - Operating	31030007	\$0	\$223,580	\$0	\$223,580	\$0	\$0	\$0
A&H - TA	31030011	\$0	\$1,189,650	\$0	\$1,189,650	\$0	\$0	\$0
A&H - TA Summer	31030012	\$0	\$51,500	\$0	\$51,500	\$0	\$0	\$0
Center For Values	31030019	\$0	\$15,000	\$0	\$15,000	\$0	\$0	\$0
A&H Program Staff Salaries	31030020	\$0	\$178,971	\$0	\$178,971	\$0	\$0	\$0
A&H FS - 3000	31030021	\$0	\$1,230,923	\$0	\$1,230,923	\$0	\$0	\$0
CUSLAI	31030035	\$0	\$15,000	\$0	\$15,000	\$0	\$0	\$0
T/TT Faculty Salary Reserve	31030037	\$0	\$652,839	\$0	\$652,839	\$0	\$0	\$0
Center For Translation Studies	31030038	\$0	\$15,000	\$0	\$15,000	\$0	\$0	\$0
UGAdvFee - A&H	31031001	\$0	\$196,530	\$0	\$196,530	\$0	\$0	\$0
Infra Fee - A&H	31031004	\$0	\$110,000	\$0	\$110,000	\$0	\$0	\$0
Rsch Enh - Brown M	31036004	\$0	\$2,908	\$0	\$2,908	\$0	\$0	\$0
AH IDC Earnings	31037011	\$0	\$11,631	\$0	\$11,631	\$0	\$0	\$0
CV4 Sales Revenue	31039004	\$2,700	\$100	\$0	\$0	\$2,600	\$0	\$2,600
Reunion Journal	31039005	\$100	\$100	\$0	\$0	\$0		\$0
Raw Grad Student Symposium	31039007	\$1,250	\$0	\$0	\$0	\$1,250	\$0	\$1,250
Athenaeum Review	31039011	\$1,500	\$100	\$0	\$0	\$1,400	\$0	\$1,400
A &P Curricular Account	31230005	\$0	\$62,011	\$0	\$62,011	\$0	\$0	\$0
A &P Season Budget	31230006	\$0	\$62,011	\$0	\$62,011	\$0	\$0	\$0
Arts and Perform Use Fee	31239003	\$1,500	\$100	\$0	\$0	\$1,400		\$1,400
Rsch Supp R Draper Fund	32039001	\$497	\$497	\$0	\$0	\$0		\$0
Draper Faculty Award	32039004	\$49,122	\$49,122	\$0	\$0	\$0		\$0
NS&M Deans - Operating	32130004	\$0	\$1,612,865	\$0	\$1,612,865	\$0		\$0
T/TT Faculty Salary Reserve	32130028	\$0	\$759,688	\$0	\$759,688	\$0		\$0
Infra Fee - NS&M	32131004	\$0	\$277,062	\$0	\$277,062	\$0		\$0
UGAdvFee - NS&M UG Support	32131005	\$0	\$794,835	\$0	\$794,835	\$0		\$0
IDC Earnings	32137004	\$0	\$1,618,466	\$0	\$1,618,466	\$0		\$0
ICR - NS&M	32137005	\$0	\$620	\$0	\$620	\$0		\$0
NS&M Chemistry - Operating	- 32230003	\$0	\$127,998	\$0	\$127,998	\$0		\$0
NS&M - TA Chemistry	32230005	\$0	\$1,236,000	\$0	\$1,236,000	\$0		\$0
NS&M FS - Chem NTT	32230027	\$0	\$199,224	\$0	\$199,224	\$0		\$0
NS&M FS - Chemistry Summer	32230028	\$0	\$119,360	\$0	\$119,360	\$0		\$0
Infrastructure - Chemistry	32231001	\$0	\$100,000	\$0	\$100,000	\$0		\$0
Rsch Enh - Stefan M	32236002	\$0	\$1,619	\$0	\$1,619	\$0		\$0
Rsch Enh - Balkus K	32236003	\$0	\$1,256	\$0	\$1,256	\$0		\$0

			PUDGETED DEET						
Ball to the second		ESTIMATED	BUDGETED	DEBT		EXCESS	BEGINNING	ENDING	
DEPARTMENT	COST CENTER	INCOME	EXPENSES	SERVICE	OTHER	INCOME	BALANCE	BALANCE	
Rsch Enh - Ferraris J	32236004	\$0	\$1,294	\$0	\$1,294	\$0	\$0		\$0
Rsch Enh - Musselman I	32236006	\$0	\$1,256	\$0	\$1,256	\$0	\$0		\$0
Rsch Enh - Yang D	32236011	\$0	\$1,366	\$0	\$1,366	\$0	\$0		\$0
Rsch Enh - Smaldone R	32236015	\$0	\$4,279	\$0	\$4,279	\$0	\$0		\$0
Rsch Enh - Gassensmit	32236016	\$0	\$8,495	\$0	\$8,495	\$0	\$0		\$0
Rsch Enh - Chan J	32236017	\$0	\$2,251	\$0	\$2,251	\$0	\$0		\$0
Rsch Enh - Sheel Dodani	32236019	\$0	\$9,074	\$0	\$9,074	\$0	\$0		\$0
Rsch Enh - Sheena Darcy	32236020	\$0	\$12,356	\$0	\$12,356	\$0	\$0		\$0
Rsch Enh - Gabriel Meloni	32236021	\$0	\$13,501	\$0	\$13,501	\$0	\$0		\$0
Rsch Enh - Zheng	32237008	\$0	\$17,004	\$0	\$17,004	\$0	\$0		\$0
Rsch Enh - Ahn	32237012	\$0	\$8,562	\$0	\$8,562	\$0	\$0		\$0
Rsch Enh - Gevorgyan, Vladimir	32237037	\$0	\$9,564	\$0	\$9,564	\$0	\$0		\$0
Rsch Enh - Mengxiao Yu	32237041	\$0	\$9,342	\$0	\$9,342	\$0	\$0		\$0
2022 BIC - GrapheneTX	32239016	\$0	\$10,078	\$0	\$0	(\$10,078)	\$10,078		\$0
NS&M Geoscience - Operating	32330002	\$0	\$79,240	\$0	\$79,240	\$0	\$0		\$0
NS&M - TA Geoscience	32330004	\$0	\$231,750	\$0	\$231,750	\$0	\$0		\$0
NS&M - TA Geoscience Sum	32330006	\$0	\$53,045	\$0	\$53,045	\$0	\$0		\$0
Rsh Development DT Geo	32330010	\$0	\$50,000	\$0	\$50,000	\$0	\$0		\$0
DES NSM FS GEOSCI NTT	32330014	\$0	\$44,272	\$0	\$44,272	\$0	\$0		\$0
Infrastructure - Geoscience	32331001	\$0	\$75,000	\$0	\$75,000	\$0	\$0		\$0
FTrip Fee - Geoscience Accts	32332001	\$28,074	\$28,074	\$0	\$0	\$0	\$0		\$0
Rsch Enh - David Lumley	32336007	\$0	\$879	\$0	\$879	\$0	\$0		\$0
Rsch Enh - Geissman J	32336008	\$0	\$750	\$0	\$750	\$0	\$0		\$0
Rsch Enh - Henjun Zhu	32336012	\$0	\$3,605	\$0	\$3,605	\$0	\$0		\$0
ICR - Lithospheric	32337007	\$0	\$120	\$0	\$120	\$0	\$0		\$0
Geophysical Consortion Fund	32339005	\$304,212	\$304,212	\$0	\$0	\$0	\$0		\$0
Rsch - Carter Fund Geo	32339006	\$138,352	\$138,352	\$0	\$0	\$0	\$0		\$0
NS&M Math - Operating	32430002	\$0	\$187,979	\$0	\$187,979	\$0	\$0		\$0
NS&M - TA Math Science	32430004	\$0	\$164,022	\$0	\$164,022	\$0	\$0		\$0
DES NSM FS MATH NTT	32430026	\$0	\$88,544	\$0	\$88,544	\$0	\$0		
Infra Fee - Math S	32431001	\$0	\$50,000	\$0	\$50,000	\$0	\$0		\$0
NSM - TA Math Sci - Infra Fee	32431006	\$0	\$1,442,000	\$0	\$1,442,000	\$0			\$0
Rsch Enh - Efromovich	32436001	\$0	\$3,184	\$0	\$3,184	\$0	\$0 \$0		\$0
Rsch Enh - Dragovic V	32436006	\$0	\$2,189	\$0	\$2,189	\$0			\$0
Rsch Enh - Biswas	32436007	\$0	\$2,393	\$0			\$0		\$0
Rsch Enh - Yulia Gel	32436014	\$0	\$7,739	\$0	\$2,393	\$0	\$0		\$0
Rsch Enh - Oleg Makarenkov	32436014	\$0	\$1,683	\$0	\$7,739	\$0	\$0		\$0
Rsch Enh - Susan Minkoff	32436017	\$0	\$590	\$0	\$1,683	\$0	\$0		\$0
Rsch Enh - Anh Tran	32436018	\$0	\$29		\$590	\$0	\$0		\$0
Rsch Enh - Yifei Lou	32436019			\$0	\$29	\$0	\$0		\$0
Rsch Enh - Arreche, Carlos	32437035	\$0 \$0	\$7,924	\$0	\$7,924	\$0	\$0		\$0
Rsch Enh - Ohsawa, Tomoki	32437036	•	\$1,113	\$0	\$1,113	\$0	\$0		\$0
Rsch Enh - Ronan Conlon		\$0	\$2,859	\$0	\$2,859	\$0	\$0		\$0
	32437039	\$0	\$1,259	\$0	\$1,259	\$0	\$0		\$0
Rsch Enh - Coskunuzer	32437040	\$0	\$195	\$0	\$195	\$0	\$0		\$0
Rsch Enh - Sunyoung Shin	32437041	\$0	\$638	\$0	\$638	\$0	\$0		\$0
NS&M Biology - Operating	32530002	\$0	\$98,179	\$0	\$98,179	\$0	\$0		\$0
NS&M - TA Biology	32530004	\$0	\$1,133,000	\$0	\$1,133,000	\$0	\$0		\$0

				TRANSFERS	IN (OUT)		DUCTED DESCRIPTING		
DEPARTMENT	GOGE GENERAL	ESTIMATED	BUDGETED	DEBT		EXCESS	BEGINNING	ENDING	
NS&M - TA Biology Summer	COST CENTER	INCOME	EXPENSES	SERVICE	OTHER	INCOME	BALANCE	BALANCE	
	32530006	\$0	\$257,500	\$0				\$0	
NS&M FS - Biology NTT Infrastructure - Biology	32530021	\$0	\$55,340	\$0				\$0	
31	32531001	\$0	\$100,000	\$0				\$0	
Rsch Enh - Reitzern L	32536005	\$0	\$104	\$0		\$104 \$0		\$0	
Rsch Enh - Mcb Dept	32536007	\$0	\$16	\$0		\$16 \$0		\$0	
Rsch Enh - Palmer	32536013	\$0	\$22,379	\$0				\$0	
Rsch Enh - Winkler D	32536015	\$0	\$6,955	\$0		955 \$0		\$0	
Rsch Enh - Campbell Z	32536018	\$0	\$22,455	\$0				\$0	
Rsch Enh - Nikki Delk	32536019	\$0	\$890	\$0		\$890 \$0		\$0	
Rsch Enh - Tae Hoon Kim	32536021	\$0	\$3,161	\$0		161 \$0		\$0	
Rsch Enh - Faruck Morcos	32536023	\$0	\$15,260	\$0				\$0	
Rsch Enh - Zhenyu Xuan	32536028	\$0	\$692	\$0		\$692 \$0		\$0	
Rsch Enh - Zhang L	32537010	\$0	\$671	\$0		\$671 \$0		\$0	
Rsch Enh - Zhang M	32537020	\$0	\$2,168	\$0	\$2,	168 \$0		\$0	
Rsch Enh - Jyoti Misra	32537035	\$0	\$6,668	\$0	\$6,	668 \$0	\$0	\$0	
Rsch Enh - Lin Jia	32537037	\$0	\$749	\$0	\$	\$749 \$0	\$0	\$0	
RKDA Account	32539004	\$0	\$93,373	\$0		\$0 (\$93,373	\$93,373	\$0	
RKDA De Nisco	32539005	\$0	\$43,870	\$0		\$0 (\$43,870	\$43,870	\$0	
RKDA Wang	32539007	\$0	\$99,050	\$0		\$0 (\$99,050	\$99,050	\$0	
D Chair- Draper Biological Sci	32539010	\$27,856	\$27,856	\$0		\$0 \$0	\$0	\$0	
Rsch Supp - Purna Joshi	32539013	\$0	\$50,948	\$0		\$0 (\$50,948	\$50,948	\$0	
Rsch Supp - Nicholas Dillon	32539014	\$0	\$53,536	\$0		\$0 (\$53,536	\$53,536	\$0	
Rsh Development DT Mac Insti	32630004	\$0	\$93,904	\$0	\$93,	904 \$0	\$0	\$0	
Rsch Enh - Baughman R	32636002	\$0	\$10,181	\$0	\$10,	181 \$0	\$0	\$0	
Rsch Enh - Aliev A	32636003	\$0	\$1,502	\$0	\$1,	502 \$0	\$0	\$0	
Nanotech Revenue 639452	32639002	\$51,137	\$51,137	\$0		\$0 \$0	\$0	\$0	
NS&M Physics - Operating	32730004	\$0	\$62,872	\$0	\$62,	872 \$0	\$0	\$0	
NS&M - TA Physics	32730006	\$0	\$1,030,000	\$0	\$1,030,	.000 \$0	\$0	\$0	
NS&M - TA Physics Summer	32730009	\$0	\$132,613	\$0	\$132,	613 \$0	\$0	\$0	
UG Research - Physics	32730016	\$0	\$55,340	\$0	\$55,	340 \$0	\$0	\$0	
NS&M FS - Physics Summer	32730020	\$0	\$101,456	\$0	\$101,	456 \$0	\$0	\$0	
DES NSM FS PHYSICS NTT	32730023	\$0	\$38,738	\$0	\$38,	738 \$0	\$0	\$0	
Infra Fee - Physics	32731002	\$0	\$75,000	\$0	\$75,	.000 \$0	\$0	\$0	
Rsch Enh - Izen J	32736005	\$0	\$8,959	\$0	\$8,	959 \$0	\$0	\$0	
Rsch Enh - Gartstein Y	32736007	\$0	\$2,025	\$0	\$2,	025 \$0	\$0	\$0	
Rsch Enh - Zhang C	32736008	\$0	\$9,634	\$0	\$9,	634 \$0	\$0	\$0	
Rsch Enh - King L	32736009	\$0	\$2,153	\$0	\$2,	153 \$0	\$0	\$0	
Rsch Enh - Lumata L	32736010	\$0	\$2,325	\$0	\$2,	325 \$0	\$0	\$0	
Rsch Enh - Lee M	32736012	\$0	\$8,661	\$0	\$8,	661 \$0	\$0	\$0	
Rsch Enh - Bing Lv	32736015	\$0	\$9,068	\$0	\$9,	068 \$0	\$0	\$0	
Rsch Enh - Fan Zhang	32736017	\$0	\$8,246	\$0	\$8,	246 \$0	\$0	\$0	
Rsch Enh - Michael Kesden	32736018	\$0	\$5,863	\$0		863 \$0		\$0	
Rsch Enh - Kaloyan Penev	32736019	\$0	\$3,821	\$0		821 \$0		\$0	
Rsch Enh - Ishak-Bous M	32737007	\$0	\$1,845	\$0		845 \$0		\$0	
Rsch Enh - Malko A	32737011	\$0	\$5,329	\$0		329 \$0		\$0	
Rsch Enh - Jason Slinker	32737022	\$0	\$2,576	\$0		576 \$0		\$0	
Rsch Enh - Kolodrubetz	32737027	\$0	\$3,329	\$0		329 \$0		\$0	

		ESTIMATED	BUDGETED	DEBT	(002)	EXCESS	BEGINNING	F	NDING
DEPARTMENT	COST CENTER	INCOME	EXPENSES	SERVICE	OTHER	INCOME	BALANCE		BALANCE
NS&M Sci Ed - Operating	32830005	\$0	\$70,092	\$0	\$70,092		\$0	\$0	\$0
NS&M - TA Science Education	32830007	\$0	\$84,872	\$0	\$84,872		\$0	\$0	\$0
NS&M - TA Science Ed Summer	32830009	\$0	\$36,050	\$0	\$36,050		\$0	\$0	\$0
DES NSM FS SCIED NTT	32830015	\$0	\$18,816	\$0	\$18,816		\$0	\$0	\$0
Infrastructure - NS&M Sci Ed	32831001	\$0	\$50,000	\$0	\$50,000		\$0	\$0	\$0
AdvFee - Science Education	32831003	\$0	\$68,825	\$0	\$68,825		\$0	\$0	\$0
Rsch Enh - Urquhart M	32836001	\$0	\$1,592	\$0	\$1,592		\$0	\$0	\$0
C-SER General Account	32839002	\$150,000	\$150,000	\$0	\$0		\$0	\$0	\$0
Hanson Center	32930001	\$0	\$159,874	\$0	\$159,874		\$0	\$0	\$0
Rsch Enh - Anderson P	32936001	\$0	\$5,550	\$0	\$5,550		\$0	\$0	\$0
Rsch Enh - Hairston M	32936004	\$0	\$4,236	\$0	\$4,236		\$0	\$0	\$0
Rsch Enh - Heelis R	32936005	\$0	\$41,005	\$0	\$41,005		\$0	\$0	\$0
Rsch Enh - Lary	32936009	\$0	\$867	\$0	\$867		\$0	\$0	\$0
Rsch Enh - Rodrigues R	32936011	\$0	\$6,852	\$0	\$6,852		\$0	\$0	\$0
Rsch Enh - Chen L	32936012	\$0	\$21,231	\$0	\$21,231		\$0	\$0	\$0
Rsch Enh - Stoneback R	32936013	\$0	\$8,756	\$0	\$8,756		\$0	\$0	\$0
Rsch Enh - Cesar Valladares	32936014	\$0	\$9,378	\$0	\$9,378		\$0	\$0	\$0
Rsch Enh - Yun-Ju Chen	32937012	\$0	\$3,541	\$0	\$3,541		\$0	\$0	\$0
EPPS Deans Office - Operating	33030015	\$0	\$446,690	\$0	\$446,690		\$0	\$0	\$0
EPPS - RA	33030018	\$0	\$49,440	\$0	\$49,440		\$0	\$0	\$0
EPPS PNM Student Enrichment	33030028	\$0	\$7,164	\$0	\$7,164		\$0	\$0	\$0
EPPS - TA Stipend Gis	33030047	\$0	\$185,400	\$0	\$185,400		\$0	\$0	\$0
EPPS - TA Stipend Pol Sci	33030048	\$0	\$192,805	\$0	\$192,805		\$0	\$0	\$0
EPPS - TA Stipend PNM	33030049	\$0	\$121,045	\$0	\$121,045		\$0	\$0	\$0
EPPS - TA Stipend IPE PPPE	33030050	\$0	\$195,605	\$0	\$195,605		\$0	\$0	\$0
EPPS Graduate Program Admin Sa	33030058	\$0	\$323,520	\$0	\$323,520		\$0	\$0	\$0
EPPS FS - T/TT	33030060	\$0	\$693,588	\$0	\$693,588		\$0	\$0	\$0
EPPS FS - NTT	33030061	\$0	\$83,010	\$0	\$83,010		\$0	\$0	\$0
T/TT Faculty Salary Reserve	33030115	\$0	\$1,485,568	\$0	\$1,485,568		\$0	\$0	\$0
Infra Fee - EPPS	33031006	\$0	\$301,789	\$0	\$301,789		\$0	\$0	\$0
UGAdvFee - EEPS	33031007	\$0	\$551,503	\$0	\$551,503		\$0	\$0	\$0
GR Support DT - EPPS	33032005	\$0	\$61,793	\$0	\$61,793		\$0	\$0	\$0
Rsch Enh - Beron K	33036012	\$0	\$439	\$0	\$439		\$0	\$0	\$0
Rsch Enh - Crim	33036014	\$0	\$58	\$0	\$58		\$0	\$0	\$0
Rsch Enh - Brandt P	33036020	\$0	\$4,603	\$0	\$4,603		\$0	\$0	\$0
Rsch Enh - Qiu F	33036021	\$0	\$1,051	\$0	\$1,051		\$0	\$0	\$0
Rsch Enh - Chun Y	33036046	\$0	\$3,046	\$0	\$3,046		\$0	\$0	\$0
Rsch Enh - Sabharwal M	33036048	\$0	\$179	\$0	\$179		\$0	\$0	\$0
Rsch Enh - Kim D	33036051	\$0	\$922	\$0	\$922		\$0	\$0	\$0
Rsch Enh - Cummings A	33036054	\$0	\$1,174	\$0	\$1,174		\$0	\$0	\$0
Rsch Enh - Vito D'Orazio	33036058	\$0	\$1,684	\$0	\$1,684		\$0	\$0	\$0
Rsch Enh - May Yuan	33036059	\$0	\$5,266	\$0	\$5,266		\$0 .	\$0	\$0
Rsch Enh - Bray	33037012	\$0	\$3,999	\$0	\$3,999		\$0	\$0	
EPPS IDC Earnings	33037014	\$0	\$80,468	\$0	\$80,468		\$0	\$0	\$0 \$0
Rsch Enh - Elizabeth Searing	33037037	\$0	\$581	\$0	\$581		\$0	\$0	
PNM Conferences	33039016	\$25,000	\$25,000	\$0	\$0		\$0	\$0	\$0
Prof - Holmes Jr. Prof Qausi-U	33039017	\$2,531	\$2,531	\$0	\$0				\$0
		72,331	42,331	90	\$0		\$0	\$0	\$0

		ESTIMATED	BUDGETED	DEBT		EXCESS	BEGINNING	ENDING
DEPARTMENT	COST CENTER	INCOME	EXPENSES	SERVICE	OTHER	INCOME	BALANCE	BALANCE
Opp Fund- Public and Nonprofit	33039023	\$428	\$428	\$0	\$0	\$0	\$0	\$0
Scholar - Political Science	33039024	\$899	\$899	\$0	\$0	\$0	\$0	\$0
Research Expenditure	34030001	\$0	\$779,992	\$0	\$779,992	\$0	\$0	\$0
JSOM Deans Office - Operating	34030008	\$0	\$456,382	\$0	\$456,382	\$0	\$0	\$0
JSOM - TA	34030011	\$0	\$2,987,000	\$0	\$2,987,000	\$0	\$0	\$0
JSOM - Student Worker	34030012	\$0	\$276,458	\$0	\$276,458	\$0	\$0	\$0
JSOM - TA Summer	34030013	\$0	\$333,501	\$0	\$333,501	\$0	\$0	\$0
JSOM Rsch Stanimir Markov	34030021	\$0	\$10,000	\$0	\$10,000	\$0	\$0	\$0
JSOM Rsch Ashiq Ali	34030022	\$0	\$10,000	\$0	\$10,000	\$0	\$0	\$0
JSOM Rsch Gil Sadka	34030023	\$0	\$8,000	\$0	\$8,000	\$0	\$0	\$0
JSOM Rsch Chris Linsteadt	34030024	\$0	\$1,334	\$0	\$1,334	\$0	\$0	\$0
JSOM Rsch Jieying Zhang	34030025	\$0	\$8,000	\$0	\$8,000	\$0	\$0	\$0
JSOM Rsch Jennifer Johnson	34030029	\$0	\$1,334	\$0	\$1,334	\$0	\$0	\$0
JSOM Rsch Naim Ozel	34030031	\$0	\$10,000	\$0	\$10,000	\$0	\$0	\$0
JSOM Rsch Maria Loumioti	34030032	\$0	\$12,000	\$0	\$12,000	\$0	\$0	\$0
JSOM Rsch Mary Beth Goodrich	34030033	\$0	\$1,334	\$0	\$1,334	\$0	\$0	\$0
JSOM Rsch Matt Polze	34030034	\$0	\$1,334	\$0	\$1,334	\$0	\$0	\$0
JSOM Rsch Ramachandran Nataraj	34030035	\$0	\$4,000	\$0	\$4,000	\$0	\$0	\$0
JSOM Rsch Rebecca Files	34030036	\$0	\$4,667	\$0	\$4,667	\$0	\$0	\$0
JSOM Rsch John Gamino	34030039	\$0	\$1,334	\$0	\$1,334	\$0	\$0	\$0
JSOM Rsch Steven Solcher	34030040	\$0	\$1,334	\$0	\$1,334	\$0	\$0	\$0
JSOM Rsch Suresh Radhakrishnan	34030041	\$0	\$10,000	\$0	\$10,000	\$(\$0	\$0
JSOM Rsch Surya Janakiraman	34030042	\$0	\$2,667	\$0	\$2,667	\$0	\$0	\$0
JSOM Rsch Tiffany Bortz	34030043	\$0	\$1,334	\$0	\$1,334	\$0	\$0	\$0
JSOM Rsch Joseph Mauriello	34030044	\$0	\$1,334	\$0	\$1,334	\$0	\$0	\$0
JSOM Rsch Umit Gurun	34030045	\$0	\$20,000	\$0	\$20,000	\$0	\$0	\$0
JSOM Rsch William Cready	34030047	\$0	\$10,000	\$0	\$10,000	\$0	\$0	\$0
JSOM Rsch Ying Huang	34030048	\$0	\$10,667	\$0	\$10,667	\$0	\$0	\$0
JSOM Rsch Yibin Zhou	34030049	\$0	\$5,334	\$0	\$5,334	\$0	\$0	\$0
JSOM Rsch Zhonglan Dai	34030050	\$0	\$4,000	\$0	\$4,000	\$0	\$0	\$0
JSOM Rsch Alejandro Zentner	34030051	\$0	\$6,667	\$0	\$6,667	\$0	\$0	\$0
JSOM Rsch Jean-Marie Meier	34030053	\$0	\$10,000	\$0	\$10,000	\$0	\$0	\$0
JSOM Rsch Xiaoxiao Tang	34030054	\$0	\$10,000	\$0	\$10,000	\$0	\$0	\$0
JSOM Rsch Christian VonDrathen	34030056	\$0	\$10,000	\$0	\$10,000	\$0	\$0	\$0
JSOM Rsch Feng Zhao	34030058	\$0	\$5,334	\$0	\$5,334	\$0	\$0	\$0
JSOM Rsch Harold Zhang	34030061	\$0	\$6,000	\$0	\$6,000	\$0	\$0	\$0
JSOM Rsch Vikram Nanda	34030063	\$0	\$10,000	\$0	\$10,000	\$0	\$0	\$0
JSOM Rsch Kelsey Wei	34030064	\$0	\$6,667	\$0	\$6,667	\$0	\$0	\$0
JSOM Rsch Michael Rebello	34030065	\$0	\$10,000	\$0	\$10,000	\$0	\$0	\$0
JSOM Rsch Simon Siegenthaler	34030066	\$0	\$10,000	\$0	\$10,000	\$0	\$0	\$0
JSOM Rsch Nina Baranchuk	34030067	\$0	\$2,667	\$0	\$2,667	\$0	\$0	\$0
JSOM Rsch Peter Lewin	34030068	\$0	\$1,667	\$0	\$1,667	\$0	\$0	\$0
JSOM Rsch Robert Kieschnick	34030069	\$0	\$5,334	\$0	\$5,334	\$0	\$0	\$0
JSOM Rsch Stanley Liebowitz	34030070	\$0	\$10,000	\$0	\$10,000	\$(\$0	\$0
JSOM Rsch Yexiao Xu	34030073	\$0	\$4,667	\$0	\$4,667	\$(\$0	\$0
JSOM Rsch Alain Bensoussan	34030075	\$0	\$5,000	\$0	\$5,000	\$0	\$0	\$0
JSOM Rsch Avanti Sethi	34030076	\$0	\$667	\$0	\$667	\$(\$0	\$0

		ESTIMATED	BUDGETED	D DEBT		EXCESS BEGINNING		ENDING	
DEPARTMENT	COST CENTER	INCOME	EXPENSES	SERVICE	OTHER	INCOME	BALANCE	BALANCE	
JSOM Rsch Atanu Lahiri	34030078	\$0	\$6,667	\$0	\$6,667	\$0		\$0	
JSOM Rsch Divakar Rajamani	34030079	\$0	\$1,334	\$0	\$1,334	\$0		\$0	
JSOM Rsch Ganesh Janakiraman	34030080	\$0	\$10,000	\$0	\$10,000	\$0		\$0	
JSOM Rsch Harpreet Singh	34030082	\$0	\$5,334	\$0	\$5,334	\$0		\$0	
JSOM Rsch Shaojie Tang	34030083	\$0	\$6,667	\$0	\$6,667	\$0			
JSOM Rsch Huseyin Cavusoglu	34030084	\$0	\$6,000	\$0	\$6,000	\$0	1.0	\$0 \$0	
JSOM Rsch Judd Bradbury	34030087	\$0	\$1,334	\$0	\$1,334	\$0		\$0	
JSOM Rsch Zhe Zhang	34030088	\$0	\$8,000	\$0	\$8,000	\$0		\$0	
JSOM Rsch Kannan Ramanathan	34030089	\$0	\$1,334	\$0	\$1,334	\$0	1 -	\$0	
JSOM Rsch Kathryn Stecke	34030090	\$0	\$10,000	\$0	\$10,000	\$0		\$0	
JSOM Rsch Lou Thompson	34030091	\$0	\$1,334	\$0	\$1,334	\$0	100	\$0	
JSOM Rsch Mark Thouin	34030092	\$0	\$1,334	\$0	\$1,334	\$0	4 -	\$0	
JSOM Rsch Metin Cakanyildirim	34030093	\$0	\$8,000	\$0	\$8,000	\$0	1 -	\$0	
JSOM Rsch Athena Alimirzaei	34030094	\$0	\$1,334	\$0	\$1,334	\$0	, -	\$0	
JSOM Rsch Milind Dawande	34030095	\$0	\$10,000	\$0	\$10,000	\$0	1000	\$0	
JSOM Rsch Ozalp Ozer	34030096	\$0	\$3,000	\$0	\$3,000	\$0	1 -		
JSOM Rsch Radha Mookerjee	34030098	\$0	\$10,000	\$0	\$10,000	\$0	\$0	\$0	
JSOM Rsch Shawn Alborz	34030099	\$0	\$2,000	\$0	\$2,000	\$0	\$0	\$0	
JSOM Rsch Srinivasan Raghunath	34030101	\$0	\$10,000	\$0	\$10,000	\$0	\$0	\$0	
JSOM Rsch Sumit Majumdar	34030102	\$0	\$4,667	\$0	\$4,667	\$0	•	\$0	
JSOM Rsch Sumit Sarkar	34030103	\$0	\$10,000	\$0	\$10,000	\$0	\$0	\$0	
JSOM Rsch Suresh Sethi	34030104	\$0	\$10,000	\$0	\$10,000	\$0	\$0	\$0	
JSOM Rsch Syam Menon	34030105	\$0	\$4,667	\$0	\$4,667		\$0	\$0	
JSOM Rsch Varghese Jacob	34030106	\$0	\$10,000	\$0	\$10,000	\$0	\$0	\$0	
JSOM Rsch Vijay Mookerjee	34030107	\$0	\$10,000	\$0	\$10,000	\$0	\$0	\$0	
JSOM Rsch Young Ryu	34030109	\$0	\$6,667	\$0	\$6,667	\$0	\$0	\$0	
JSOM Rsch Zhiqiang -Eric Zheng	34030110	\$0	\$10,000	\$0		\$0	\$0	\$0	
JSOM Rsch Abhijit Biswas	34030111	\$0	\$1,334	\$0	\$10,000	\$0	\$0	\$0	
JSOM Rsch Alexander Edsel	34030111	\$0	\$1,334	\$0	\$1,334	\$0	\$0	\$0	
JSOM Rsch Parneet Pahwa	34030113	\$0	\$2,667	\$0	\$1,334	\$0	\$0	\$0	
JSOM Rsch Bps Murthi	34030115	\$0	\$4,000		\$2,667	\$0	\$0	\$0	
JSOM Rsch Brian Ratchford	34030115	\$0	\$5,000	\$0	\$4,000	\$0	\$0	\$0	
JSOM Rsch Fang Wu	34030118	\$0	\$3,334	\$0	\$5,000	\$0	\$0	\$0	
JSOM Rsch Guido Tirone	34030119	\$0		\$0	\$3,334	\$0	\$0	\$0	
JSOM Rsch Julie Hayworth	34030119	\$0	\$1,667	\$0	\$1,667	\$0	\$0	\$0	
JSOM Rsch Nanda Kumar	34030120	\$0	\$1,334	\$0	\$1,334	\$0	\$0	\$0	
JSOM Rsch Ram Rac	34030121	\$0	\$6,000	\$0	\$6,000	\$0	\$0	\$0	
JSOM Rsch Upender Subramanian	34030123	\$0	\$7,500	\$0	\$7,500	\$0	\$0	\$0	
JSOM Rsch Cuili Qian	34030124		\$5,334	\$0	\$5,334	\$0	\$0	\$0	
JSOM Rsch David Ford		\$0	\$10,667	\$0	\$10,667	\$0	\$0	\$0	
JSOM Rsch Diane Mcnulty	34030129	\$0	\$5,000	\$0	\$5,000	\$0	\$0	\$0	
JSOM Rsch Eric Tsang	34030130	\$0	\$2,000	\$0	\$2,000	\$0	\$0	\$0	
JSOM Rsch Hubert Zydorek	34030131	\$0	\$10,000	\$0	\$10,000	\$0	\$0	\$0	
JSOM Rsch Habte Woldu	34030132	\$0	\$1,334	\$0	\$1,334	\$0	\$0	\$0	
JSOM Rsch Jack Kimzey	34030134	\$0	\$1,667	\$0	\$1,667	\$0	\$0	\$0	
4	34030135	\$0	\$1,334	\$0	\$1,334	\$0	\$0	\$0	
JSOM Rsch Kathryn Lookadoo JSOM Rsch Laurie Ziegler	34030139	\$0	\$1,000	\$0	\$1,000	\$0	\$0	\$0	
John Room Daurie Miegrer	34030140	\$0	\$1,667	\$0	\$1,667	\$0	\$0	\$0	

		POTTMATED BI		PINOPTED DEPT			BYGRGG DEGINETEG BYDING		
		ESTIMATED	BUDGETED	DEBT		EXCESS	BEGINNING	ENDING	
DEPARTMENT	COST CENTER	INCOME	EXPENSES	SERVICE	OTHER	INCOME	BALANCE	BALANCE	
JSOM Rsch Livia Markoczy	34030141	\$0	\$6,000	\$0	\$6,000	\$		\$0	
JSOM Rsch Maria Hasenhuttl	34030143	\$0	\$1,334	\$0	\$1,334	\$		\$0	
JSOM Rsch Mcclain Watson	34030145	\$0	\$1,334	\$0	\$1,334	\$		\$0	
JSOM Rsch Mike Peng	34030146	\$0	\$10,000	\$0	\$10,000	\$		\$0	
JSOM Rsch Britt Berrett	34030147	\$0	\$2,000	\$0	\$2,000	\$	\$0	\$0	
JSOM Rsch Rajiv Shah	34030150	\$0	\$667	\$0	\$667	\$	0 \$0	\$0	
JSOM Rsch Victoria Mccrady	34030152	\$0	\$1,000	\$0	\$1,000	\$	0 \$0	\$0	
JSOM Rsch Sheen Levine	34030153	\$0	\$6,667	\$0	\$6,667	\$	\$0	\$0	
JSOM Rsch Seung-Hyun Lee	34030154	\$0	\$10,667	\$0	\$10,667	\$	0 \$0	\$0	
JSOM Rsch Tevfik Dalgic	34030155	\$0	\$1,334	\$0	\$1,334	\$	0 \$0	\$0	
JSOM Rsch Zhiang John Lin	34030157	\$0	\$5,334	\$0	\$5,334	\$	\$0	\$0	
JSOM Rsch Alejandro Rivera	34030159	\$0	\$10,000	\$0	\$10,000	\$	\$0	\$0	
JSOM Rsch Ayfer Gurun	34030160	\$0	\$1,334	\$0	\$1,334	\$	\$0	\$0	
JSOM Rsch Steven Xiao	34030161	\$0	\$10,000	\$0	\$10,000	\$	0 \$0	\$0	
JSOM Rsch Han Xia	34030162	\$0	\$5,334	\$0	\$5,334	\$	0 \$0	\$0	
JSOM Rsch Sanjay Jain	34030165	\$0	\$10,000	\$0	\$10,000	\$	0 \$0	\$0	
JSOM Rsch Jiangqing Chen	34030167	\$0	\$11,334	\$0	\$11,334	\$	0 \$0	\$0	
JSOM Rsch Emily Choi	34030168	\$0	\$1,667	\$0	\$1,667	\$	0 \$0	\$0	
JSOM Rsch Ahmet Simsek	34030169	\$0	\$10,000	\$0	\$10,000	\$	0 \$0	\$0	
JSOM Rsch Sarah Moore	34030170	\$0	\$1,750	\$0	\$1,750	\$	0 \$0	\$0	
JSOM Rsch Larry Chasteen	34030171	\$0	\$1,667	\$0	\$1,667	\$	0 \$0	\$0	
Enternal Affairs	34030172	\$0	\$100,000	\$0	\$100,000	\$	0 \$0	\$0	
JSOM FS - NON T/TT	34030175	\$0	\$884,652	\$0	\$884,652	\$	0 \$0	\$0	
JSOM Rsch Jeff Weekley	34030176	\$0	\$4,000	\$0	\$4,000	\$	0 \$0	\$0	
JSOM Rsch Sora Jun	34030177	\$0	\$30,000	\$0	\$30,000	\$	0 \$0	\$0	
JSOM Rsch Ningzhong Li	34030180	\$0	\$10,667	\$0	\$10,667	\$		\$0	
JSOM Rsch Yuan Zhang	34030181	\$0	\$6,667	\$0	\$6,667	\$		\$0	
JSOM Rsch Gary Bolton	34030182	\$0	\$10,000	\$0	\$10,000	\$		\$0	
JSOM Rsch Jun Li	34030183	\$0	\$5,333	\$0	\$5,333	\$		\$0	
JSOM Rsch Randall Guttery	34030185	\$0	\$2,667	\$0	\$2,667	\$		\$0	
JSOM Rsch Robert Molina	34030186	\$0	\$1,334	\$0	\$1,334	\$		\$0	
JSOM Rsch Mehmet Ayvaci	34030187	\$0	\$6,000	\$0	\$6,000	\$		\$0	
JSOM Rsch Elena Katok	34030188	\$0	\$10,000	\$0	\$10,000	\$		\$0	
JSOM Rsch Sonia Leach	34030189	\$0	\$1,334	\$0	\$1,334	\$		\$0	
JSOM Rsch Monica Brussolo	34030190	\$0	\$1,334	\$0	\$1,334	\$		\$0	
JSOM Rsch Howard Dover	34030191	\$0	\$3,334	\$0	\$3,334	\$		\$0	
JSOM Rsch Dmitri Kuksov	34030192	\$0	\$10,000	\$0	\$10,000	\$		\$0	
JSOM Rsch Ying Xie	34030193	\$0	\$6,667	\$0	\$6,667	\$		\$0	
JSOM Rsch Kathy Zolton	34030196	\$0	\$1,000	\$0	\$1,000	\$		\$0	
JSOM Rsch Robert Wright	34030197	\$0	\$1,000	\$0	\$1,000	\$		\$0	
JSOM Rsch Semiramis Amirpour	34030198	\$0	\$1,334	\$0	\$1,334	\$		\$0	
JSOM Rsch Shawn Carraher	34030199	\$0	\$2,000	\$0	\$2,000	\$		\$0	
JSOM Rsch - Dennis Park	34030199	\$0	\$10,000	\$0	\$10,000	\$		\$0	
JSOM Rsch Jun Xia	34030200	\$0	\$6,667	\$0	\$6,667	\$		\$0	
JSOM Rsch Junfeng Wu	34030201	\$0	\$10,000	\$0	\$10,000	\$		\$0	
JSOM Rsch Margaret Smallwood	34030202	\$0	\$1,000	\$0	\$1,000	\$		\$0	
JSOM Rsch Riki Takeuchi	34030203	\$0	\$20,000	\$0	\$20,000	\$		\$0	

Department			ESTIMATED F		BUDGETED DEBT			EVOTOG DEGENERAL		
SOOK Reach Decoration	DEPARTMENT	COST CENTER				OMITTED	EXCESS	BEGINNING	ENDING	
JSEM Rach Dorothee Holhone 34030026 30 \$6,687 30 30 30 30 30 30 30 3										4.5
JEDM Rach Daven 34030207 90 22,667 00 32,667 00 30 30,000 JEDM Rach Nyale Hymdhan 34030207 90 50 510,000 90 51,000 90 50 50,000 JEDM Rach Myale Hymdhan 34030214 90 51,334 90 81,334 90 90 90 JEDM Rach Rach Rach Myale Rach Myale Rach Myale Rach Rach Rach Rach Rach Rach Rach Rach					•					
JSON Rich Kyle Nyrdman 34030239 30 \$10,000 20 \$10,000 30 30 30 30 30 30 30										
JOHN Rach Moran Bluestein 34010213 90 \$1,334 20 31,234 50 20 20 20 20 20 20 20										
JOHN Ruch Liping Ma					•				•	
JOON Rach Anyan Ol 34030221 50 36,667 50 \$6,667 50 \$2,000 \$0 \$0 \$0 \$0 \$0 \$0 \$0										
JONN Rach Charlel Rajaratham 34030224 50 \$2,000 50 \$2,000 \$0 \$2,000 \$0 \$0 \$0 \$0 \$0 \$0 \$0	1 3								•	
JSON Rach Caroline Reschert 34030224 \$0			·		1.5					
JSON Rach Redward Meda	_								•	
JSON Rach Hallam Refeley 34030227 \$0 \$4,000 \$0 \$24,000 \$0 \$0 \$0 \$0 \$0 \$0 \$0										
JSON Rach Prithi Narasimham 34030238				100000000000000000000000000000000000000						
JSON Rach Amit Mehra	-				•					
SOM Rach Jeff Manzi										
See Rech Khai Xiang Chiong 34030214 \$0 \$10,000 \$0 \$10,000 \$0 \$0 \$0 \$0 \$0 \$0 \$0										
JOSH Rech Shouqiang Wang 34030235 \$0 \$10,000 \$0 \$10,000 \$0 \$0 \$0 \$0 \$0 \$0 \$0									•	
JSON Rach Revasiddha Khanapure 34030237					•				•	
JSOM PS Summer Research 34030239					•					
JSOM Rach Rawavir Bose 34030240 \$0 \$2,667 \$0 \$2,667 \$0 \$0 \$0 \$0 \$0 \$0 \$0 \$0 \$0 \$0 \$0 \$0 \$0	_		·							
JSOM Rach Jason Parker 34030241			·							
SCM Rach Mohammad Naseri 34030242 \$0 \$1,334 \$0 \$1,334 \$0 \$0 \$0 \$0 \$0 \$0 \$0 \$										
JSOM Rach David Parks										
JSOM Dean Office Salary 34030245 \$0 \$608,613 \$0 \$508,613 \$0 \$0 \$0 \$0 \$0 \$0 \$0 \$0 \$0 \$0 \$0 \$0 \$0										
JSOM Rach Aysegul Bilham 34030247 \$0 \$1,667 \$0 \$1,667 \$0 \$0 \$0 \$50 JSOM Rach Ramesh Subramoniam 34030248 \$0 \$1,667 \$0 \$1,667 \$0 \$0 \$0 \$50 JSOM Rach Khatereh Ahadi 34030249 \$0 \$1,667 \$0 \$1,667 \$0 \$0 \$0 \$50 JSOM Rach Khatereh Ahadi 34030249 \$0 \$1,667 \$0 \$1,667 \$0 \$0 \$0 \$50 JSOM Rach Khatereh Ahadi 34030249 \$0 \$1,667 \$0 \$1,667 \$0 \$0 \$0 \$50 JSOM Rach Negin Ahangar 34030250 \$0 \$1,667 \$0 \$1,667 \$0 \$1,667 \$0 \$0 \$0 \$0 \$0 \$0 \$0 \$0 \$0 \$0 \$0 \$0 \$0					•					
JSOM Rsch Ramesh Subramoniam 34330248 \$0 \$11,667 \$0 \$11,667 \$0 \$0 \$0 \$0 \$0 \$0 \$0 \$	•								•	\$0
JSOM Rsch Khatereh Ahadi 34030249 \$0 \$1,667 \$0 \$1,667 \$0 \$1,667 \$0 \$0 \$0 \$0 \$0 \$0 \$0 \$0 \$0 \$0 \$0 \$0 \$0										
JSOM Rsch Negin Ahangar 34030250 \$0 \$1,667 \$0 \$1,667 \$0 \$0 \$0 \$0 \$0 \$0 \$0 \$,	34.00.24.00.0000				\$0
JSOM Rsch Bin Hu 34030251 \$0 \$10,000 \$0 \$10,000 \$0 \$0 \$0 \$0 \$0 \$0 \$0 \$0 \$0 \$0 \$0 \$0										\$0
JSOM Rsch Andrew Frazelle 34030252 \$0 \$10,500 \$0 \$0 \$0 \$0 \$0 \$0 \$0 \$0 \$0 \$0 \$0 \$0 \$										\$0
JSOM Rsch Shervin Tehrani 34030253					•					\$0
JSOM Rsch Joonhwi Joo 34030254 \$0 \$10,000 \$0 \$10,000 \$0 \$0 \$0 \$0 \$0 \$0 \$0 \$0 \$0 \$0 \$0 \$0										\$0
JSOM Rsch Naser Islam					1.00				\$0	\$0
Development 34030258 \$0 \$57,720 \$0 \$50 \$0 \$0 JSOM NTT 34030259 \$0 \$1,527,384 \$0 \$1,527,384 \$0 \$0 JSOM RSCh - Gaurav Shekhar 34030261 \$0 \$1,667 \$0 \$1,667 \$0 \$0 JSOM RSCh - Rafael Copat 34030262 \$0 \$10,000 \$0 \$10,000 \$0 JSOM RSCh - Kirti Sinha 34030263 \$0 \$10,000 \$0 \$10,000 \$0 JSOM RSCh - Michael Hasler 34030264 \$0 \$10,667 \$0 \$10,667 \$0 JSOM RSCh - Dupinderjeet Kaur 34030265 \$0 \$10,667 \$0 \$1,667 \$0 JSOM RSCh - Dupinderjeet Kaur 34030265 \$0 \$1,667 \$0 \$1,667 \$0 JSOM RSCh - Daniel Sibley 34030266 \$0 \$1,000 \$0 \$1,000 \$0 JSOM RSCh - Hongchang Wang 34030267 \$0 \$11,334 \$0 \$11,334 \$0 JSOM RSCh - Timothy Stephens 34030268 \$0 \$1,667 \$0 \$1,667 \$0 JSOM RSCh - Scott Janke 34030270 \$0 \$11,334 \$0 \$11,334 \$0 \$0 JSOM RSCh - Scott Janke 34030271 \$0 \$11,334 \$0 \$11,334 \$0 \$0 JSOM RSCh - Scott Janke 34030272 \$0 \$11,000 \$0 \$1,667 \$0 \$1,667 \$0 SOM RSCh - Dupinderjeet Kaur 34030272 \$0 \$11,334 \$0 \$11,334 \$0 \$0 JSOM RSCh - Scott Janke 34030272 \$0 \$11,334 \$0 \$11,334 \$0 \$0 JSOM RSCh - Scott Janke 34030272 \$0 \$11,000 \$0 \$1,667 \$0 \$1,667 \$0 SOM RSCh - Dupinderjeet Kaur 34030272 \$0 \$11,000 \$0 \$1,667 \$0 SOM RSCh - Scott Janke 34030272 \$0 \$11,000 \$0 \$1,667 \$0 SOM RSCh - Scott Janke 34030272 \$0 \$11,000 \$0 \$1,667 \$0 SOM RSCh - Scott Janke 34030272 \$0 \$11,000 \$0 \$1,667 \$0 SOM RSCH - Scott Middificated 34030272 \$0 \$1,000 \$0 \$1,000 \$0 SOM Sch - Christina Betanzos 34030272 \$0 \$1,000 \$0 \$1,000 \$0 SOM RSCH - Scott Middificated 34030272 \$0 \$1,000 \$0 \$1,000 \$0 SOM Sch - Christina Betanzos 34030272 \$0 \$1,000 \$0 \$1,000 \$0 SOM Sch - Scott Middificated 34030272 \$0 \$1,000 \$0 \$1,000 \$0 SOM Sch - Christina Betanzos 34030272 \$0 \$1,000 \$0 \$1,000 \$0 SOM Sch - Christina Betanzos 34030272 \$0 \$1,000 \$0 \$1,000 \$0 SOM Sch - Scott Middificated 34030272 \$0 \$1,000 \$0 \$1,000 \$0 SOM Sch - Scott Middificated 34030272 \$0 \$1,000 \$0 SOM Sch - Scott Middificated 34030272 \$0 \$1,000 \$0 SOM Sch - Scott Middificated 34030272 \$0 \$1,000 \$0 SOM Sch - Scott Middificated 34030272 \$0 \$1,000 \$0 SOM Sch - Scott Middificated 34030272 \$0 \$1,000 \$0 SOM Sch - Sc						\$10,000	\$	0	\$0	\$0
JSOM NTT 34030259 \$0 \$1,527,384 \$0 \$1,527,384 \$0 \$0 \$0 \$0 \$0 \$0 \$0 \$0 \$0 \$0 \$0 \$0 \$0							\$	0	\$0	\$0
JSOM Rsch - Gaurav Shekhar 34030261 \$0 \$1,667 \$0 \$1,667 \$0 \$0 \$0 \$0 \$0 \$0 \$0 \$0 \$0 \$0 \$0 \$0 \$0							\$	0	\$0	\$0
JSOM Rsch - Rafael Copat 34030262 \$0 \$10,000 \$0 \$10,000 \$0 \$0 \$0 \$0 \$0 \$0 \$0 \$0 \$0 \$0 \$0 \$0									\$0	\$0
JSOM Rsch - Kirti Sinha 34030263 \$0 \$10,000 \$0 \$10,000 \$0 \$0 \$0 \$0 \$0 \$0 \$0 \$0 \$0 \$0 \$0 \$0						\$1,667	\$	0	\$0	\$0
JSOM Rsch - Michael Hasler 34030264 \$0 \$10,667 \$0 \$10,667 \$0 \$0 \$0 \$0 \$0 \$0 \$0 \$0 \$0 \$0 \$0 \$0 \$0			•						\$0	\$0
JSOM Rsch - Dupinderjeet Kaur 34030265 \$0 \$1,667 \$0 \$1,667 \$0 \$0 \$0 \$0 \$0 \$0 \$0 \$0 \$0 \$0 \$0 \$0 \$0							\$	0	\$0	\$0
JSOM Rsch - Daniel Sibley 34030266 \$0 \$1,000 \$0 \$1,000 \$0 \$0 \$0 \$0 \$0 \$0 \$0 \$0 \$0 \$0 \$0 \$0						\$10,667	\$	0	\$0	\$0
JSOM Rsch - Hongchang Wang 34030267 \$0 \$11,334 \$0 \$11,334 \$0 \$0 \$0 \$0 \$0 \$0 \$0 \$0 \$0 \$0 \$0 \$0 \$0					•	\$1,667	\$	0	\$0	\$0
JSOM Rsch - Timothy Stephens 34030268 \$0 \$1,667 \$0 \$1,667 \$0 \$0 \$0 JSOM Rsch Ashwin Venkataraman 34030269 \$0 \$11,334 \$0 \$11,334 \$0 \$0 JSOM Rsch - Guihua Wang 34030270 \$0 \$11,334 \$0 \$11,334 \$0 \$0 JSOM Rsch - Scott Janke 34030271 \$0 \$1,667 \$0 \$1,667 \$0 \$0 JSOM Rsch - Christina Betanzos 34030272 \$0 \$1,000 \$0 \$1,000 \$0 \$0 \$0 \$0 \$0 \$0 \$0 \$0 \$0 \$0 \$0 \$0 \$0 \$0 \$						\$1,000	\$	0	\$0	\$0
JSOM Rsch Ashwin Venkataraman 34030269 \$0 \$11,334 \$0 \$11,334 \$0 \$0 \$0 \$0 \$0 \$0 \$0 \$0 \$0 \$0 \$0 \$0 \$0			•			\$11,334	\$	0	\$0	\$0
JSOM Rsch - Guihua Wang 34030270 \$0 \$11,334 \$0 \$0 \$0 JSOM Rsch - Scott Janke 34030271 \$0 \$1,667 \$0 \$1,667 \$0 \$0 JSOM Rsch - Christina Betanzos 34030272 \$0 \$1,000 \$0 \$1,000 \$0 \$0 JSOM Rsch - David Middifield 34030272 \$0 \$1,000 \$0 \$1,000 \$0 \$0					•	\$1,667	\$	0	\$0	\$0
JSOM Rsch - Scott Janke 34030271 \$0 \$1,667 \$0 \$1,667 \$0 \$0 \$0 \$0 \$0 \$0 \$0 \$0 \$0 \$0 \$0 \$0 \$0						\$11,334	\$	0 .	\$0	\$0
JSOM Rsch - Christina Betanzos 34030272 \$0 \$1,000 \$0 \$1,000 \$0 \$0	3					\$11,334	\$	0	\$0	\$0
750M Pech - David Widdifield 34000000						\$1,667	\$	0	\$0	\$0
					\$0	\$1,000	\$	0	\$0	\$0
50 \$1,667 \$0 \$1,667 \$0 \$0	obom Racii - David Widdlileid	34030273	\$0	\$1,667	\$0	\$1,667	\$	0	\$0	

		ESTIMATED	BUDGETED	DEBT		EXCESS	BEGINNING	ENDING
DEPARTMENT	COST CENTER	INCOME	EXPENSES	SERVICE	OTHER	INCOME	BALANCE	BALANCE
JSOM Rsch - Tom Henderson	34030275	\$0	\$1,334	\$0	\$1,334	\$0	\$0	\$0
JSOM Rsch - Daniel Karnuta	34030276	\$0	\$1,334	\$0	\$1,334	\$0	\$0	\$0
JSOM Rsch - Praksh Shrivastava	34030277	\$0	\$1,667	\$0	\$1,667	\$0	\$0	\$0
JSOM RSCH - Keith Thurgood	34030278	\$0	\$1,667	\$0	\$1,667	\$0	\$0	\$0
JSOM Rsch - Julie Lynch	34030279	\$0	\$1,667	\$0	\$1,667	\$0	\$0	\$0
MGMT FS - Academic T/TT	34030280	\$0	\$8,097,818	\$0	\$8,097,818	\$0	\$0	\$0
JSOM FS - Summer Supp	34030281	\$0	\$294,498	\$0	\$294,498	\$0	\$0	\$0
JSOM Rsch - Jedson Pinto	34030282	\$0	\$11,334	\$0	\$11,334	\$0	\$0	\$0
JSOM Rsch - Christopher Mace	34030283	\$0	\$11,334	\$0	\$11,334	\$0	\$0	\$0
JSOM Rsch - PIngle Wang	34030284	\$0	\$11,334	\$0	\$11,334	\$0	\$0	\$0
JSOM Rsch - Stephen Haynes	34030285	\$0	\$1,667	\$0	\$1,667	\$0	\$0	\$0
JSOM Rsch - Shujing Sun	34030286	\$0	\$11,334	\$0	\$11,334	\$0	\$0	\$0
JSOM Rsch - Zixuan Meng	34030287	\$0	\$11,334	\$0	\$11,334	\$0	\$0	\$0
JSOM Rsch - Tongil Kim	34030288	\$0	\$11,334	\$0	\$11,334	\$0	\$0	\$0
JSOM Rsch - Ignacio Rios	34030289	\$0	\$11,334	\$0	\$11,334	\$0	\$0	\$0
JSOM Rsch - Jason Kautz	34030290	\$0	\$11,334	\$0	\$11,334	\$0	\$0	\$0
JSOM Rsch - Rasoul Ramezani	34030291	\$0	\$1,334	\$0	\$1,334	\$0	\$0	\$0
JSOM Rsch - Soraya Fatehi	34030292	\$0	\$11,334	\$0	\$11,334	\$0	\$0	\$0
T/TT Faculty Salary Reserve	34030293	\$0	\$2,452,728	\$0	\$2,452,728	\$0	\$0	\$0
JSOM Rsch - Hirofumi Nishi	34030294	\$0	\$3,842	\$0	\$3,842	\$0	\$0	\$0
JSOM Rsch - Charles Haseman	34030295	\$0	\$667	\$0	\$667	\$0	\$0	\$0
JSOM Rsch - Samir Mamdehussene	34030296	\$0	\$11,334	\$0	\$11,334	\$0	\$0	\$0
JSOM Rsch - Jennifer Murray	34030297	\$0	\$1,334	\$0	\$1,334	\$0	\$0	\$0
JSOM Rsch - Agnieszka Skuza	34030298	\$0	\$1,334	\$0	\$1,334	\$0	\$0	\$0
UGAdvFee - Management	34031002	\$0	\$2,117,186	\$0	\$2,117,186	\$0	\$0	\$0
Infra Fee - JSOM	34031006	\$0	\$890,883	\$0	\$890,883	\$0	\$0	\$0
Mgmt Admin Staff - IT Fee	34031009	\$0	\$1,285,232	\$0	\$1,285,232	\$0	\$0	\$0
Global MBA	34032002	\$1,300,000	\$1,016,816	\$0	\$0	\$283,184	\$0	\$283,184
FTrip Fee - JSOM Study Abroad	34032004	\$300,000	\$300,000	\$0	\$0	\$0	\$0	\$0
Chec Fee - Collin County	34032005	\$80,000	\$60,453	\$0	\$0	\$19,547	\$0	\$19,547
JSOM - TA Summer	34032009	\$0	\$800,000	\$0	\$800,000	\$0	\$0	\$0
JSOM FS Summer Reserve	34032010	\$0	\$1,120,406	\$0	\$1,120,406	\$0	\$0	\$0
JSOM FS - Acad Term	34032011	\$0	\$4,585,519	\$0	\$4,585,519	\$0	\$0	\$0
JSOM FS - Acad Term	34032012	\$0	\$5,589,753	\$0	\$5,589,753	\$0	\$0	\$0
MS Accounting - Cohort	34034003	\$500,000	\$453,180	\$0	\$0	\$46,820	\$0	\$46,820
ExEd Fee - Hold Corporate	34034006	\$200,000	\$125,000	\$0	\$0	\$75,000	\$0	\$75,000
ExEd Fee - Hold Degree	34034007	\$2,900,000	\$390,000	\$0	(\$2,275,000)	\$235,000	\$0	\$235,000
ExEd Fee - Hold Coach	34034011	\$200,000	\$200,000	\$0	\$0	\$0	\$0	\$0
CPA Review Course	34034016	\$275,000	\$230,000	\$0	\$0	\$45,000	\$0	\$45,000
ExEd Fee - Hold Project Mgmt	34034018	\$100,000	\$80,000	\$0	\$0	\$20,000	\$0	\$20,000
Exed Fee - Hold Med Mgmt	34034019	\$100,000	\$75,000	\$0	\$0	\$25,000	\$0	\$25,000
ExEd Fee - PMBA Program	34034020	\$35,000	\$35,000	\$0	\$0	\$0	\$0	\$0
ExEd Fee - LBOE Science Center	34034024	\$5,000	\$5,000	\$0	\$0	\$0	\$0	\$0
ExEd Fee - Supp Chn Ldrship Co	34034026	\$450	\$450	\$0	\$0	\$0	\$0	\$0
MS Finance - Cohort	34034027	\$450,000	\$438,400	\$0	\$0	\$11,600	\$0	\$11,600
Exed Fee - Finance Activity	34034030	\$0	\$5,000	\$0	\$5,000	\$0	\$0	\$0
FERM/FTEC	34034041	\$450,000	\$448,878	\$0	\$0	\$1,122	\$0	\$1,122

		EGMTWA MED	BUDGETED DEBT						
DEPARTMENT	COST CENTER	ESTIMATED INCOME	EXPENSES	SERVICE	OTHER	EXCESS INCOME	BEGINNING BALANCE	ENDING BALANCE	
MS BUAN - Cohort	34034046	\$2,665,000	\$463,145	\$0	\$0	\$2,201,855	\$0	\$2,201,855	
JSOM Business Analytics Online	34034055	\$650,000	\$181,456	\$0	\$0	\$468,544	\$0	\$468,544	
Cohort Orientation	34034059	\$28,250	\$28,250	\$0	\$0	\$0	\$0	\$0	
SEM Program	34034060	\$400,000	\$229,094	\$0	\$0	\$170,906	\$0	\$170,906	
JSOM IDC Earnings	34037002	\$0	\$6,402	\$0	\$6,402	\$0	\$0	\$0	
JSOM FS Summer Research	34037006	\$0	\$1,051,755	\$0	\$1,051,755	\$0	\$0	\$0	
Scholar - Deans Excel Scholars	34039014	\$0	\$2,100,000	\$0	\$2,100,000	\$0	\$0	\$0	
JSOM External Affairs	34039025	\$0	\$10,000	\$0	\$10,000	\$0	\$0	\$0	
GMAT Prep Course	34039027	\$10,000	\$9,468	\$0	\$0	\$532	\$0	\$532	
BASSI4MS Conference	34039029	\$32,485	\$30,715	\$0	\$0	\$1,770	\$0	\$1,770	
Graduate Dean Funding	34039190	\$0	\$30,000	\$0	\$30,000	\$0	\$0	\$0	
Exed Fees - Info Sys Activity	34039191	\$0	\$30,000	\$0	\$30,000	\$0	\$0	\$0	
Career Connection	34039216	\$0	\$30,000	\$0	\$30,000	\$0	\$0	\$0	
Recruiting Expenditures	34039219	\$0	\$30,000	\$0	\$30,000	\$0	\$0	\$0	
Davidson Mgmt Honors Program	34039220	\$186,976	\$186,976	\$0	\$0	\$0	\$0	\$0	
Naveen Jindal Student Support	34039221	\$417,931	\$417,931	\$0	\$0	\$0	\$0	\$0	
Naveen Jindal Scholars Program	34039222	\$169,147	\$169,147	\$0	\$0	\$0	\$0	\$0	
Sales Operations	34039244	\$60,000	\$90,000	\$0	\$30,000	\$0	\$0	\$0	
Scholar O - Steven W Lyle	34039251	\$730	\$730	\$0	\$0	\$0	\$0	\$0	
Scholar - CITM Academic Excell	34039253	\$1,387	\$1,387	\$0	\$0	\$0	\$0	\$0	
Sales Enable Soc Opp Fund	34039254	\$2,902	\$2,902	\$0	\$0	\$0	\$0	\$0	
JSOM Development	34039255	\$0	\$10,000	\$0	\$10,000	\$0			
Weitzman Institute RE Support	34039256	\$23,963	\$23,963	\$0	\$10,000	\$0	\$0	\$0	
Scholar - Ray Hemmig Leader	34039257	\$1,363	\$1,363	\$0	\$0	\$0	\$0	\$0	
Mike Brodie Family Prof (Q-U)	34039258	\$2,367	\$2,367	\$0	\$0	\$0	\$0 \$0	\$0	
Fellow - McGregor Scholarship	34039259	\$677	\$677	\$0	\$0			\$0	
Opp Fund - Capital One Quasi-U	34039260	\$695	\$695	\$0		\$0	\$0	\$0	
Fellow - Saboowala Graduate	34039263	\$521	\$521		\$0	\$0	\$0	\$0	
Scholar/Fellow - Beck Grp Q-U	34039264	\$647		\$0	\$0	\$0	\$0	\$0	
Rsch- JSOM Information Systems	34039265	\$3,615	\$647	\$0	\$0	\$0	\$0	\$0	
Chair - Lars Magnus Ericsson Q		, , ,	\$3,615	\$0	\$0	\$0	\$0	\$0	
	34039345	\$26,294	\$26,294	\$0	\$0	\$0	\$0	\$0	
Rsch Supp - Jindal Faculty	34039351	\$244,452	\$244,452	\$0	\$0	\$0	\$0	\$0	
Scholar - Moore Leadership	34039352	\$1,924	\$1,924	\$0	\$0	\$0	\$0	\$0	
Opp Fund Info Tech and Mgmt	34039357	\$2,194	\$2,194	\$0	\$0	\$0	\$0	\$0	
Opp Fund EMBA '95	34039358	\$860	\$860	\$0	\$0	\$0	\$0	\$0	
Opp Fund - Graves Foundation	34039359	\$1,257	\$1,257	\$0	\$0	\$0	\$0	\$0	
Scholar/Fellow - Peter Buffet	34039360	\$1,339	\$1,339	\$0	\$0	\$0	\$0	\$0	
Scholar - Angelica Barriga (Q)	34039368	\$1,396	\$1,396	\$0	\$0	\$0	\$0	\$0	
JSOM Fund for Excellence	34039369	\$259,198	\$259,198	\$0	\$0	\$0	\$0	\$0	
Scholar - T W Conner Leadershp	34039370	\$2,640	\$2,640	\$0	\$0	\$0	\$0	\$0	
Steven Penson Leadership Schol	34039371	\$1,806	\$1,806	\$0	\$0	\$0	\$0	\$0	
ITS Academy	34039372	\$12,000	\$12,000	\$0	\$0	\$0	\$0	\$0	
Fellow Lars Magnus Ericsson Q	34039373	\$1,574	\$1,574	\$0	\$0	\$0	\$0	\$0	
Scholar - Lars Mag Ericsson Q	34039374	\$834	\$834	\$0	\$0	\$0	\$0	\$0	
D Prof Constantine Konstans Q	34039375	\$1,065	\$1,065	\$0	\$0	\$0	\$0	\$0	
Center for Internal Auditing Q	34039380	\$1,779	\$1,779	\$0	\$0	\$0	\$0	\$0	
D Prof - Joseph Picken Quasi-U	34039381	\$2,553	\$2,553	\$0	\$0	\$0	\$0	\$0	

		ESTIMATED	BUDGETED	DEBT		EXCESS	BEGINNING	ENDING
Capital One One TIE Ouagi	COST CENTER 34039383	INCOME	EXPENSES	SERVICE	OTHER	INCOME	BALANCE	BALANCE
Capital One Opp IIE Quasi	34039383	\$1,933	\$1,933	\$0	\$0	\$0	\$0	\$0
Scholar - Ebby Halliday Quasi		\$992	\$992	\$0	\$0	\$0	\$0	\$0
Enterprise Holdings Opp Quasi	34039385	\$1,629	\$1,629	\$0	\$0	\$0	\$0	\$0
Rsch - Jindal School Fnd Fin Rsch - Jindal School Fnd Acct	34039386	\$21,677	\$21,677	\$0	\$0	\$0	\$0	\$0
	34039387	\$90,822	\$90,822	\$0	\$0	\$0	\$0	\$0
Rsch - Jindal Schl Fnd Op Mgmt	34039388	\$57,413	\$57,413	\$0	\$0	\$0	\$0	\$0
Ins Council of Tx Edu Fnd Opp	34039391	\$468	\$468	\$0	\$0	\$0	\$0	\$0
Scholar - State Farm Qausi	34039395	\$1,169	\$1,169	\$0	\$0	\$0	\$0	\$0
Cntr for Professional Sales Op	34039396	\$3,415	\$3,415	\$0	\$0	\$0	\$0	\$0
ExEd - Corporate Programs	34134001	\$490,720	\$410,819	\$0	\$0	\$79,901	\$0	\$79,901
ExEd - Executive MBA	34134002	\$1,588,135	\$1,471,043	\$0	\$0	\$117,092	\$0	\$117,092
ExEd - OB Coach&Consult	34134004	\$1,946,568	\$1,902,051	\$0	\$0	\$44,517	\$0	\$44,517
ExEd - Assoc Deans Office	34134009	\$1,122,069	\$971,755	\$0	(\$68,250)	\$82,064	\$0	\$82,064
ExEd - Project Management	34134010	\$630,119	\$604,943	\$0	\$0	\$25,176	\$0	\$25,176
ExEd - GLEMBA	34134013	\$1,844,640	\$1,786,243	\$0	\$0	\$58,397	\$0	\$58,397
ExEd - Alliance Phy Leadership	34134015	\$842,959	\$816,304	\$0	\$0	\$26,655	\$0	\$26,655
ExEd - HC Leadership Mgmt	34134019	\$515,972	\$504,146	\$0	\$0	\$11,826	\$0	\$11,826
Monterrey Tech Grad Acctg Prgm	34134021	\$125,000	\$125,000	\$0	\$0	\$0	\$0	\$0
Intell Supply Ntw Center C4iSn	34234007	\$200,000	\$120,000	\$0	\$0	\$80,000	\$0	\$80,000
Rsch Enh - Bensoussan A	34236003	\$0	\$59,185	\$0	\$1,600	(\$57,585)	\$57,585	\$0
Corporate Governance	34239007	\$85,000	\$111,932	\$0	\$0	(\$26,932)	\$26,932	\$0
Innovation	34337001	\$0	\$260,737	\$0	\$200,000	(\$60,737)	\$60,737	\$0
Wyly Fam Opp Fnd in IIE (Q-U)	34339004	\$2,415	\$2,415	\$0	\$0	\$0	\$0	\$0
Interlock Partners Opp IIE -QU	34339005	\$1,198	\$1,198	\$0	\$0	\$0	\$0	\$0
BBS - Operating	35030010	\$0	\$25,374	\$0	\$25,374	\$0	\$0	\$0
BBS - TA	35030014	\$0	\$1,483,174	\$0	\$1,483,174	\$0	\$0	\$0
BBS - TA Summer	35030016	\$0	\$309,000	\$0	\$309,000	\$0	\$0	\$0
BBS Marketing	35030038	\$0	\$5,000	\$0	\$5,000	\$0	\$0	\$0
BBS Development	35030039	\$0	\$10,000	\$0	\$10,000	\$0	\$0	\$0
BBS Staff Salary	35030041	\$0	\$6,032	\$0	\$6,032	\$0	\$0	\$0
BBS FS Admin Supplements	35030042	\$0	\$28,656	\$0	\$28,656	\$0	\$0	\$0
BBS FS - Summer Instruction	35030074	\$0	\$322,272	\$0	\$322,272	\$0	\$0	\$0
BBS Recruitment	35030075	\$0	\$5,000	\$0	\$5,000	\$0	\$0	\$0
BBS Colloquium	35030077	\$0	\$7,500	\$0	\$7,500	\$0	\$0	\$0
Research Support-Sasson	35030081	\$0	\$7,500	\$0	\$7,500	\$0	\$0	\$0
Research Support - Pinkham	35030082	\$0	\$10,000	\$0	\$10,000	\$0	\$0	\$0
Startup - Swanson	35030085	\$0	\$75,705	\$0	\$75,705	\$0	\$0	\$0
BBS Dean's Discretionary	35030089	\$0	\$5,000	\$0	\$5,000	\$0	\$0	\$0
BBS Dean Salary	35030091	\$0	\$497,540	\$0	\$497,540	\$0	\$0	\$0
T/TT Faculty Salary Reserve	35030093	\$0	\$270,235	\$0	\$270,235	\$0	\$0	\$0
Infra Fee - BBS	35031011	\$0	\$531,630	\$0	\$531,630	\$0	\$0	\$0
AdvFee - BBS Salaries	35031013	\$0	\$704,263	\$0	\$704,263	\$0	\$0	\$0
UGAdvFee - BBS Operating	35031017	\$0	\$40,000	\$0	\$40,000	\$0	\$0	\$0
Supplemental Fee Reserves	35032001	\$0	\$329,147	\$0	\$329,147	\$0	\$0	\$0
Rsch Enh - Otoole A	35036005	\$0	\$11,432	\$0	\$11,432	\$0	\$0	\$0
Rsch Enh - Owen M	35036007	\$0	\$8,372	\$0	\$8,372	\$0	\$0	\$0
Rsch Enh - Thibodeau L	35036009	\$0	\$3,300	\$0	\$3,300	\$0	\$0	\$0

No. Company No. Company No. No					IRANSFERS	IN (OUT)			
Bech Eth - Golden R 3503013	DED & DOWNSAM		ESTIMATED	BUDGETED	DEBT		EXCESS	BEGINNING	
Rech Reh - Kilgard M									BALANCE
Rach Rah - Ramaker R								\$0	\$0
Rach Rah - Rennaker R \$3000007							•		\$0
Rach Rach - Kroemer S 18098027 1809 23,932 1809 20, 32						\$10,507	\$0	\$0	\$0
Rach Rach - Millar C					\$0	\$38,192	\$0	\$0	\$0
Rach Enh - Dussor G 35036039 \$0 \$16,233 \$0 \$16,233 \$0 \$16,233 \$0 \$0 \$66,900 \$0 \$0 \$0 \$0 \$0 \$0 \$0 \$0 \$0 \$0 \$0 \$0 \$				\$2,932	\$0	\$2,932	\$0	\$0	\$0
Rach Enh - Price T 35036040 \$0 \$66,903 \$0 \$66,003 \$0 \$66,003 \$0 \$0 \$0 \$0 \$0 \$0 \$0 \$0 \$0 \$0 \$0 \$0 \$0					\$0	\$1,267	\$0	\$0	\$0
Rach Rah - Any Pinkham 3903045 \$0					\$0	\$16,233	\$0	\$0	\$0
Rach Enh - Michael Burton 3505606 30 \$2,438 \$0 \$3,448 \$0 \$0 \$0 Rach Enh - Michael Burton 3505606 30 \$5,509 \$0 \$5,009 \$0 \$0 \$0 \$0 Rach Enh - Edward Lobarinas 35036051 \$0 \$10,834 \$0 \$10,834 \$0 \$0 \$0 \$0 Rach Enh - Edward Lobarinas 35036051 \$0 \$10,834 \$0 \$10,834 \$0 \$0 \$0 \$0 Rach Enh - Edward Lobarinas 35036052 \$0 \$14,471 \$0 \$0 \$0 \$0 Rach Enh - Horn 35036056 \$0 \$22,359 \$0 \$2,359 \$0 \$0 \$0 \$0 Rach Enh - Horn 35036056 \$0 \$22,359 \$0 \$2,359 \$0 \$0 \$0 \$0 Rach Enh - Horn 35036056 \$0 \$0 \$25,000 \$0 \$0 Rach Enh - Le Frell \$35036057 \$0 \$21,011 \$0 \$2,011 \$0 \$0 \$0 \$0 Rach Enh - Le Frell \$35036057 \$0 \$21,011 \$0 \$2,011 \$0 \$0 \$0 \$0 Rach Enh - Le Frell \$35037038 \$0 \$31,662 \$0 \$0 \$0 \$0 Rach Enh - Swanson \$35037038 \$0 \$31,662 \$0 \$0 \$0 \$0 Rach Enh - Swanson \$35037051 \$0 \$31,4487 \$0 \$0 \$31,662 \$0 \$0 \$0 \$0 Rach Enh - Swanson \$35037051 \$0 \$31,487 \$0 \$0 \$31,662 \$0 \$0 \$0 \$0 Rach Enh - Swanson \$35037051 \$0 \$31,487 \$0 \$0 \$31,662 \$0 \$0 \$0 \$0 Rach Enh - Swanson \$35037051 \$0 \$31,487 \$0 \$0 \$31,662 \$0 \$0 \$0 \$0 Rach Enh - Swanson \$35037051 \$0 \$31,988 \$0 \$0 \$1,615,109 \$0 \$0 \$1,615,109 \$0 \$0 \$0 \$0 Rach Enh - Swanson \$35037051 \$0 \$31,988 \$0 \$0 \$0 \$0 \$0 \$0 \$0 \$0 \$0 \$0 \$0 \$0 \$0				\$66,903	\$0	\$66,903	\$0	\$0	\$0
Rach Rah - Michael Burton 35036050 S0 \$5,099 \$0 \$5,099 \$0 \$0 \$0 \$0 \$0 \$0 \$0 \$0 \$0 \$0 \$0 \$0 \$0	-	35036045	\$0	\$18,200	\$0	\$18,200	\$0	\$0	\$0
Rach Rah - Edward Lobarinas 35036051	-	35036046	\$0	\$2,438	\$0	\$2,438	\$0	\$0	\$0
Rach Rah - Raul Rojas 35036052 50 \$1.471 \$0 \$1.471 \$0 \$0 \$0 \$0 \$0 \$0 \$0 \$		35036050	\$0	\$5,099	\$0	\$5,099	\$0	\$0	\$0
Rach Rah-Thorn 35036053 \$0 \$2,159 \$0 \$2,159 \$0 \$0 \$0 \$0 \$0 \$0 \$0 \$	Rsch Enh - Edward Lobarinas	35036051	\$0	\$10,834	\$0	\$10,834	\$0	\$0	\$0
Rach Enh-Thorn 35036053 \$0 \$2,359 \$0 \$2,359 \$0 \$0 \$0 \$0 \$0 \$0 \$0 \$	Rsch Enh - Raul Rojas	35036052	\$0	\$1,471	\$0	\$1,471	\$0	\$0	\$0
Rach Rach - Le Prell 35046057 \$0 \$2,911 \$0 \$2,911 \$0 \$2,911 \$0 \$0 \$0 \$0 \$0 \$0 \$0 \$0 \$0 \$0 \$0 \$0 \$0	Rsch Enh-Thorn	35036053	\$0	\$2,359	\$0	\$2,359	\$0	\$0	\$0
Rach Bah - Le Prell 35036057 \$0 \$2,911 \$0 \$2,911 \$0 \$0 \$0 \$0 \$0 \$0 \$0	Rsch Enh - Goffman	35036056	\$0	\$15,673	\$0	\$15,673	\$0	\$0	\$0
Res Enh - Hart	Rsch Enh - Le Prell	35036057	\$0	\$2,911	\$0	\$2,911	\$0	\$0	
Rach Enh - Swanson 35037051	Res Enh - Hart	35037038	\$0	\$31,662	\$0	\$31,662	\$0	\$0	
Rach Each - Campbell 35037057	Rsch Enh - Swanson	35037051	\$0	\$4,487	\$0	\$4,487	\$0		
IDC Earnings BBS 35037061 \$0 \$1,615,109 \$0 \$1,615,109 \$0 \$0 \$0 \$0 \$0 \$0 \$0	Rsch Enh - Campbell	35037057	\$0	\$13,988	\$0	\$0	(\$13,988)	\$13.988	
CCF External Sales 35039012 \$4,000 \$4,000 \$0 \$0 \$0 \$0 \$0 \$0 \$0	IDC Earnings BBS	35037061	\$0	\$1,615,109	\$0	\$1,615,109			
D Chair - In Neuroscience 35039013 \$54,702 \$54,702 \$0 \$0 \$0 \$0 \$0 \$0 \$0	CCF External Sales	35039012	\$4,000	\$4,000	\$0				
CAPS supplement for SCI 55039015 \$0 \$97,558 \$0 \$0 \$(\$97,558) \$97,558 \$0 \$0 \$0 \$0 \$0 \$0 \$0 \$	D Chair - In Neuroscience	35039013	\$54,702	\$54,702	\$0				
NSC Staff Salary 35130002 \$0 \$6,032 \$0 \$6,032 \$0 \$0 \$0 \$0 \$0 \$0 \$0 \$0 \$0 \$0 \$0 \$0 \$0	CAPS supplement for SCI	35039015	\$0	\$97,558	\$0	\$0			
NSC Fadmin Supplements 35130003 \$0 \$28,656 \$0 \$28,656 \$0 \$0 \$28,656 \$0 \$0 \$0 \$0 \$0 \$0 \$0 \$0 \$0 \$0 \$0 \$0 \$0	NSC Staff Salary	35130002	\$0	\$6,032	\$0				
NSC Faculty Salary Designated 35130005 \$0 \$702,371 \$0 \$702,371 \$0 \$0 \$0 \$0 \$0 \$0 \$0 \$0 \$0 \$0 \$0 \$0 \$0	NSC FS Admin Supplements	35130003	\$0					•	
NSC - Operating 35130006 \$0 \$25,000 \$0 \$25,000 \$0 \$25,000 \$0 \$0 \$0 \$0 \$0 \$0 \$0 \$0 \$0 \$0 \$0 \$0	NSC Faculty Salary Designated	35130005							
NSC Infrastructure 35131001 \$0 \$17,000 \$0 \$17,000 \$0 \$0 \$0 \$0 \$0 \$0 \$0 \$0 \$0 \$0 \$0 \$0									
Rsch Enh - Kolber B 35137001 \$0 \$0,811 \$0 \$0,811 \$0 \$0,80 \$0 PSY Staff Salary 35230002 \$0 \$6,032 \$0 \$6,032 \$0 \$0 PSY Staff Salary 35230003 \$0 \$57,312 \$0 \$5,002 \$0 \$0 PSY FS Admin Supplements 35230005 \$0 \$125,821 \$0 \$57,312 \$0 \$0 PSY Faculty Salary Designated 35230005 \$0 \$125,821 \$0 \$125,821 \$0 \$0 PSY - Operating 35230006 \$0 \$25,000 \$0 \$0 \$25,000 \$0 PSY - Operating 3523001 \$0 \$6,000 \$0 \$0 \$25,000 \$0 \$0 PSY - Operating 3523001 \$0 \$6,000 \$0 \$0 \$0 \$0 PSY - Operating 3523001 \$0 \$6,000 \$0 \$0 \$0 \$0 PSY - Operating 3523001 \$0 \$6,000 \$0 \$0 \$0 \$0 PSY - Operating 3523001 \$0 \$6,000 \$0 \$0 \$0 \$0 \$0 PSY - Operating 3523002 \$0 \$85,451 \$0 \$88,451 \$0 \$0 PSY - Operating 3523003 \$0 \$68,058 \$0 \$0 PSY - Operating 35330003 \$0 \$68,058 \$0 \$0 PSY - Operating 35330003 \$0 \$0 \$0 PSY - Operating 35330005 \$0 PSY - Operating 3530005 \$0 PSY - Operating 3530005 \$0 PSY - Operating 3530005	NSC Infrastructure								
PSY Staff Salary 35230002 \$0 \$6.032 \$0 \$6.032 \$0 \$0 \$0 PSY FS Admin Supplements 35230003 \$0 \$57,312 \$0 \$57,312 \$0 \$0 PSY Faculty Salary Designated 35230005 \$0 \$125,821 \$0 \$125,821 \$0 \$0 PSY - Operating 35230006 \$0 \$25,000 \$0 \$25,000 \$0 \$0 PSY Infrastructure 35231001 \$0 \$6,000 \$0 \$25,000 \$0 \$0 PSY Infrastructure 35330002 \$0 \$85,451 \$0 \$86,000 \$0 \$0 PSY Infrastructure 35330002 \$0 \$85,451 \$0 \$86,058 \$0 \$0 PSY Staff Salary Besignated 35330005 \$0 \$0 \$0 PSY Infrastructure 35330002 \$0 \$85,451 \$0 \$86,058 \$0 \$0 PSY Infrastructure 35330005 \$0 \$0 PSY Infrastructure 3533000 \$0 \$0 PSY Infrastructure 3533000 \$0 \$0 \$0 PSY Infrastructure 3533000 \$0 \$0 \$0 PSY Infrastructure 3533000 \$0 \$0 \$0 PSY Infrastructure 3533000 \$0 \$0 \$0 \$0 \$0 PSY Infrastructure 3533000 \$0 \$0 \$0 \$0 \$0 PSY Infrastructure 3533000 \$0 \$0 \$0 \$0 \$0 \$0 PSY Infrastructure 3533000 \$0 \$0 \$0 \$0 \$0 \$0 \$0 PSY Infrastructure 3533000 \$0 \$0 \$0 \$0 \$0 \$0 \$0 \$0 PSY Infrastructure 3533000 \$0 \$0 \$0 \$0 \$0 \$	Rsch Enh - Kolber B								
PSY FS Admin Supplements 35230003 \$0 \$57,312 \$0 \$5 \$57,312 \$0 \$0 \$0 \$90 \$90 \$90 \$90 \$90 \$90 \$90 \$9	PSY Staff Salary						· ·		
PSY Faculty Salary Designated 35230005 \$0 \$125,821 \$0 \$125,821 \$0 \$0 \$0 \$0 \$0 \$0 \$0 \$0 \$0 \$0 \$0 \$0 \$0									
PSY - Operating 35230006 \$0 \$25,000 \$0 \$0 \$0 \$0 \$0 \$0 \$0 \$0 \$0 \$0 \$0 \$0									
PSY Infrastructure 35231001 \$0 \$6,000 \$0 \$6,000 \$0 \$0 \$0 \$0 \$0 \$0 \$0 \$0 \$0 \$0 \$0 \$0									
SLH Staff Salary 35330002 \$0 \$85,451 \$0 \$0 \$0 \$0 \$0 \$0 \$0 \$0 \$0 \$0 \$0 \$0 \$0									
SLH FS Admin Supplements 35330003 \$0 \$68,058 \$0 \$68,058 \$0 \$0 \$0 \$0 \$0 \$0 \$0 \$0 \$0 \$0 \$0 \$0 \$0			•						
SLH Faculty Salary Designated 35330005 \$0 \$713,811 \$0 \$7713,811 \$0 \$0 \$0 \$0 \$0 \$0 \$0 \$0 \$0 \$0 \$0 \$0 \$0									•
SLH - Operating 35330006 \$0 \$25,000 \$0 \$0 \$0 \$0 \$0 \$0 \$0 \$0 \$0 \$0 \$0 \$0			1 -						
SLH Infrastructure 35331001 \$0 \$20,000 \$0 \$20,000 \$0 \$0 \$0 \$0 \$0 \$0 \$0 \$0 \$0 \$0 \$0 \$0					•				\$0
Rsch Enh - Lee Y 35337001 \$0 \$466 \$0 \$0 \$0 \$0 \$0 \$0 \$0 \$0 \$0 \$0 \$0 \$0 \$0							•		\$0
Callier Benefits - Designated 35730003 \$0 \$672,899 \$0 \$0 \$0 \$0 \$0 \$0 \$0 \$0 \$0 \$0 \$0 \$0 \$0								\$0	\$0
Preverbal Program 35739003 \$30,000 \$30,000 \$0 \$0 \$0 \$0 \$0 \$0 \$0 \$0 \$0 \$0 \$0 \$0			1					\$0	\$0
Group Activity Fee 35739005 \$12,000 \$12,000 \$0 \$0 \$0 \$0 \$0 \$0 \$0 \$0 \$0 \$0 \$0 \$0								\$0	\$0
Callier UTSW Parking 35739007 \$10,000 \$10,000 \$0 \$0 \$0 \$0 \$0 \$0 \$0 \$0 \$0 \$0 \$0 \$0					****			\$0	\$0
COMD Practicum 35739010 \$2,000 \$2,000 \$0 \$0 \$0 \$0 \$0 \$0 \$0 \$0 \$0 \$0 \$0 \$0	-						\$0	\$0	\$0
SIARC 35739013 \$1,000 \$1,000 \$0 \$0 \$0 \$0 \$0 \$0 \$0							\$0	\$0	\$0
SIARC 35739013 \$1,000 \$1,000 \$0 \$0 \$0 \$0 \$0 \$0 \$0						\$0	\$0	\$0	\$0
Callier Azusa Scale 35739014 \$3,000 \$3,000				\$1,000	\$0	\$0	\$0	\$0	
	Callier Azusa Scale	35739014	\$3,000	\$3,000	\$0	\$0	\$0	\$0	

		ESTIMATED		BUDGETED DEBT			BEGINNING	ENDING	
DEPARTMENT	COST CENTER	INCOME	EXPENSES	SERVICE	OTHER	INCOME	BALANCE	BALANCE	
Student liability insurance	35739018	\$4,500	\$4,500	\$0	\$0	\$0	\$0	\$0	
Callier Events and Registratio	35739019	\$30,000	\$30,000	\$0	\$0	\$0	\$0	\$0	
Callier Events External Sales	35739020	\$7,000	\$7,000	\$0	\$0	\$0	\$0	\$0	
Acad Bridge Program - DT	36030002	\$0	\$212,678	\$0	\$212,678	\$0	\$0	\$0	
IS Deans Office - Operating	36030004	\$0	\$501,823	\$0	\$501,823	\$0	\$0	\$0	
IS Teach Ed - Operating	36030005	\$0	\$29,942	\$0	\$29,942	\$0	\$0	\$0	
Scholar - ABP Leadrshp Housing	36030013	\$0	\$700,530	\$0	\$700,530	\$0	\$0	\$0	
IS Teach Ed Fac Salary - NTT	36030015	\$0	\$470,956	\$0	\$470,956	\$0	\$0	\$0	
IS FS - NTT	36030016	\$0	\$427,094	\$0	\$427,094	\$0	\$0	\$0	
Infra Fee - GS	36031005	\$0	\$30,000	\$0	\$30,000	\$0	\$0	\$0	
UGAdvFee - GS	36031006	\$0	\$426,462	\$0	\$426,462	\$0	\$0	\$0	
Student Teaching Fee	36032001	\$20,000	\$20,000	\$0	\$0	\$0	\$0	\$0	
Physical Instructure Fee	36032003	\$6,000	\$6,000	\$0	\$0	\$0	\$0	\$0	
SGS Distance Education Fee	36032005	\$60,000	\$60,000	\$0	\$0	\$0	\$0	\$0	
ECS - Deans - Operating	37030004	\$0	\$572,300	\$0	\$572,300	\$0	\$0	\$0	
ECS Dean Off Adm Sal 37022002	37030020	\$0	\$919,367	\$0	\$919,367	\$0	\$0	\$0	
ECS FS - Summer 37022001	37030021	\$0	\$1,611,590	\$0	\$1,611,590	\$0	\$0	\$0	
Assessment 37022004	37030022	\$0	\$133,321	\$0	\$133,321	\$0	\$0	\$0	
Distinguished Lecture Series	37030030	\$0	\$100	\$0	\$100	\$0	\$0	\$0	
ECS School Events	37030031	\$0	\$105	\$0	\$105	\$0	\$0	\$0	
ECS GR Recruitment	37030036	\$0	\$100	\$0	\$100	\$0	\$0	\$0	
T/TT Faculty Salary Reserve	37030037	\$0	\$1,786,379	\$0	\$1,786,379	\$0	\$0	\$0	
ECS Faculty Recruitment	37030038	\$0	\$100	\$0	\$100	\$0	\$0	\$0	
ECS Staff Advisory Group	37030039	\$0	\$100	\$0	\$100	\$0	\$0	\$0	
Dean Adams Research	37030077	\$0	\$125,000	\$0	\$125,000	\$0	\$0	\$0	
Infra Fee - ECS DOE	37031006	\$0	\$50,000	\$0	\$50,000	\$0	\$0	\$0	
ECS IT Fee Infrastructure	37031014	\$0	\$1,378,836	\$0	\$1,378,836	\$0	\$0	\$0	
ECS UG DT Resv	37032002	\$0	\$506,084	\$0	\$506,084	\$0	\$0	\$0	
ECS GR DT Resv	37032004	\$0	\$294,844	\$0	\$294,844	\$0	\$0	\$0	
ECS Dean Off Admin Sal GR DT	37032005	\$0	\$933,211	\$0	\$933,211	\$0	\$0	\$0	
ECS Dean Off Salary GR DT	37032006	\$0	\$1,023,864	\$0	\$1,023,864	\$0	\$0	\$0	
ECS Dean Operating SDT	37032007	\$0	\$264,329	\$0	\$264,329	\$0	\$0	\$0	
ECS Assoc Dean Rsch Ops SDT	37032008	\$0	\$10,000	\$0	\$10,000	\$0	\$0	\$0	
ECS Communications Ops SDT	37032009	\$0	\$60,000	\$0	\$60,000	\$0	\$0	\$0	
ECS Development Ops SDT	37032010	\$0	\$60,500	\$0	\$60,500	\$0	\$0	\$0	
ECS IT Operating SDT	37032011	\$0	\$217,626	\$0	\$217,626	\$0	\$0	\$0	
EIPP Fee - Indust Practice Pqm	37034002	\$10,000	\$10,000	\$0	\$0	\$0	\$0	\$0	
Rsch Enh - Tran B	37036005	\$0	\$16,750	\$0	\$16,750	\$0	\$0	\$0	
Rsch Enh - ECS	37036008	\$0	\$925	\$0	\$925	\$0	\$0	\$0	
ICR - ECS	37037006	\$0	\$11,940	\$0	\$0	(\$11,940)	\$11,940	\$0	
Rsch Enh - Wetterskog	37037022	\$0	\$186	\$0	\$186	\$0	\$0	\$0	
Rsch Enh - Stephanie Adams	37037023	\$0	\$5,358	\$0	\$5,358	\$0	\$0	\$0	
ECS IDC Earnings	37037024	\$0	\$3,550,040	\$0	\$3,550,040	\$0	\$0	\$0	
Chair - Bioengineering Fund	37039012	\$161,854	\$161,854	\$0	\$0	\$0	\$0	\$0	
ECS UTDesign	37039014	\$500,000	\$500,000	\$0	\$0	\$0	\$0	\$0	
E-Plan Service	37039016	\$800,000	\$800,000	\$0	\$0	\$0	\$0	\$0	
D Chair - In Engineering	37039021	\$54,702	\$54,702	\$0	\$0	\$0	\$0	\$0	

		ESTIMATED	BUDGETED	DEBT	N (001)	EXCESS	BEGINNING	ENDING
DEPARTMENT	COST CENTER	INCOME	EXPENSES	SERVICE	OTHER	INCOME	BALANCE	ENDING BALANCE
Chair - Jonsson School 1	37039022	\$27,351	\$27,351	\$0	\$0	\$0	\$0	\$0
Chair - Jonsson School 2	37039023	\$27,351	\$27,351	\$0	\$0	\$0	\$0	\$0
D Prof - Engineering	37039024	\$20,121	\$20,121	\$0	\$0	\$0	\$0	\$0
D Prof - Jonsson School 1	37039025	\$13,676	\$13,676	\$0	\$0	\$0	\$0	
D Prof - Jonsson School 2	37039026	\$13,676	\$13,676	\$0	\$0	\$0	\$0	\$0 \$0
ECS FS - MSE Academic	37130010	\$0	\$6,565	\$0	\$6,565	\$0	\$0	\$0
ECS FS - MSE NTT	37130013	\$0	\$98,296	\$0	\$98,296	\$0	\$0	\$0
MSE Graduate Advising	37131003	\$0	\$69,608	\$0	\$69,608	\$0	\$0	
TA - MSE UG DT	37132001	\$0	\$72,100	\$0	\$72,100	\$0	\$0	\$0 \$0
ECS MSE Operating SDT	37132003	\$0	\$67,634	\$0	\$67,634	\$0	\$0	
Rsch Enh - Kim J	37136002	\$0	\$10,898	\$0	\$10,898	\$0	\$0	\$0
Rsch Enh - Cho K	37136004	\$0	\$11,475	\$0	\$11,475	\$0	\$0	\$0
Rsch Enh - Kim M	37136006	\$0	\$4,394	\$0	\$4,394	\$0	\$0	\$0 \$0
Rsch Enh - Wallace R	37136007	\$0	\$21,927	\$0	\$21,927	\$0	\$0	\$0
Rsch Enh - Fischetti	37136008	\$0	\$6,291	\$0	\$6,291	\$0	\$0	
Rsch Enh - Hsu	37136009	\$0	\$5,388	\$0	\$5,388	\$0	\$0	\$0
Rsch Enh - Gelb	37136010	\$0	\$3,862	\$0	\$3,862	\$0	\$0	\$0
Rsch Enh - Young C	37136011	\$0	\$172	\$0	\$172	\$0	\$0	\$0
Rsch Enh - Vandenberghe	37136021	\$0	\$11,392	\$0	\$11,392	\$0	\$0	\$0
Rsch Enh - Quevedeo-Lopez	37137006	\$0	\$6,023	\$0	\$6,023	\$0	\$0	\$0
Rsch Enh - Voit W	37137022	\$0	\$1,977	\$0	\$1,977	\$0	\$0	\$0
Rsch Enh - Walker	37137025	\$0	\$5,017	\$0	\$5,017	\$0		\$0
Material Science Research	37137026	\$0	\$12,000	\$0	\$0	(\$12,000)	\$0	\$0
Rsch Enh - Kui Tan	37137051	\$0	\$4,032	\$0	\$4,032	\$0	\$12,000	\$0
Rsch Enh - Jean-Francois Veyan	37137056	\$0	\$1,027	\$0	\$1,027	\$0	\$0 \$0	\$0
ECS FS - EE Academic	37230017	\$0	\$4,212,277	\$0	\$4,212,277	\$0	\$0	\$0
Infra Fee - ECS Lab	37231002	\$0	\$5,000	\$0	\$5,000	\$0	\$0	\$0
ECE-Grad Advising	37231004	\$0	\$195,111	\$0	\$195,111	\$0		\$0
TA - ECE UG DT	37232001	\$0	\$1,306,198	\$0	\$1,306,198	\$0	\$0	\$0
ECS ECE Operating SDT	37232003	\$0	\$106,740	\$0	\$106,740	\$0	\$0	\$0
ECE Teaching Lab SDT	37232004	\$0	\$75,000	\$0	\$75,000		\$0	\$0
Rsch Enh - Aldhahir N	37236003	\$0	\$2,674	\$0	\$2,674	\$0	\$0	\$0
Rsch Enh - Sechen C	37236008	\$0	\$448	\$0	\$448	\$0	\$0	\$0
Rsch Enh - Lee JB	37236011	\$0	\$3,329	\$0	\$3,329	\$0	\$0	\$0
Rsch Enh - Henderson R	37236013	\$0	\$4,808	\$0	\$4,808	\$0	\$0	\$0
Rsch Enh - Hansen J	37236016	\$0	\$20,255	\$0	\$20,255	\$0	\$0	\$0
Rsch Enh - Fumagalli A	37236018	\$0	\$3,323	\$0	\$3,323	\$0	\$0	\$0
Rsch Enh - Pourkamali A	37236019	\$0	\$7,123	\$0	\$7,123	\$0	\$0	\$0
Rsch Enh - Torlak M	37236024	\$0	\$543	\$0		\$0	\$0	\$0
Rsch Enh - Nosratinia A	37236025	\$0	\$15,168	\$0	\$543	\$0	\$0	\$0
Rsch Enh - Babak	37236031	\$0	\$2,295	\$0	\$15,168	\$0	\$0	\$0
Rsch Enh - Panahi I	37236032	\$0	\$6,428	\$0	\$2,295	\$0	\$0	\$0
Rsch Enh - Bilal A	37236044	\$0	\$1,772	\$0	\$6,428	\$0	\$0	\$0
Rsch Enh - Minn	37237011	\$0	\$4,483	\$0 \$0	\$1,772	\$0	\$0	\$0
Rsch Enh - Carlos Busso	37237011	\$0	\$13,695		\$4,483	\$0	. \$0	\$0
Rsch Enh - Makris	37237042	\$0	\$36,760	\$0	\$13,695	\$0	\$0	\$0
Rsch Enh - Swartz	37237049	\$0		\$0	\$36,760	\$0	\$0	\$0
	3/23/000	ŞU	\$252	\$0	\$252	\$0	\$0	\$0

				TRANSFERS	IN (OUT)	EVERE PECINING FINDING			
		ESTIMATED	BUDGETED	DEBT		EXCESS	BEGINNING	ENDING	
DEPARTMENT	COST CENTER	INCOME	EXPENSES	SERVICE	OTHER	INCOME	BALANCE	BALANCE	
Rsch Enh - Friedman J	37237070	\$0	\$3,518	\$0	\$3,518	\$0		\$0	
Rsch Enh - Qing Gu	37237071	\$0	\$7,151	\$0	\$7,151	\$0		\$0	
Rsch Enh - Yang Hu	37237072	\$0	\$3,773	\$0	\$3,773	\$0	\$0	\$0	
Rsch Enh - Carrion Schaefer	37237073	\$0	\$405	\$0	\$405	\$0	\$0	\$0	
Rsch Enh - Kanad Basu	37237076	\$0	\$2,630	\$0	\$2,630	\$0	\$0	\$0	
Rsch Enh - Matthew Gardner	37237077	\$0	\$1,151	\$0	\$1,151	\$(\$0	\$0	
BE GR Advising	37331001	\$0	\$69,114	\$0	\$69,114	\$0	\$0	\$0	
TA - BE UG DT	37332001	\$0	\$361,237	\$0	\$361,237	\$0	\$0	\$0	
BE Buyout Rsch GR SDT	37332003	\$0	\$38,819	\$0	\$38,819	\$0	\$0	\$0	
ECS BE Operating SDT	37332004	\$0	\$58,884	\$0	\$58,884	\$0	\$0	\$0	
BE Wet Lab Consumables SDT	37332005	\$0	\$38,655	\$0	\$38,655	\$0	\$0	\$0	
Rsch Enh - Levene S	37336001	\$0	\$645	\$0	\$645	\$0	\$0	\$0	
Rsch Enh - Prasad S	37336002	\$0	\$38,102	\$0	\$38,102	\$1	\$0	\$0	
Rsch Enh - Rodrigues D	37336004	\$0	\$15,058	\$0	\$15,058	\$1	\$0	\$0	
Rsch Enh - Hayenga H	37336005	\$0	\$14,422	\$0	\$14,422	\$1	\$0	\$0	
Rsch Enh - Hays S	37336007	\$0	\$47,344	\$0	\$47,344	\$1	\$0	\$0	
Rsch Enh - David Schmidtke	37336009	\$0	\$4,853	\$0	\$4,853	\$1	0 \$0	\$0	
Rsch Enh - Stuart Cogan	37336010	\$0	\$19,177	\$0	\$19,177	\$1	0 \$0	\$0	
Rsch Enh - Kenneth Hoyt	37336012	\$0	\$27,238	\$0	\$27,238	\$	0 \$0	\$0	
Rsch Enh - Joseph Pancrazio	37336014	\$0	\$18,649	\$0	\$18,649	\$	0 \$0	\$0	
Rsch Enh - Sirsi	37336016	\$0	\$9,974	\$0	\$9,974	\$	0 \$0	\$0	
Rsch Enh - Baowei Fei	37336020	\$0	\$14,017	\$0	\$14,017	\$	0 \$0	\$0	
Rsch Enh - Bleris	37337002	\$0	\$8,599	\$0	\$8,599	\$	0 \$0	\$0	
Rsch Enh - Mario Romero-Ortega	37337007	\$0	\$12,102	\$0	\$12,102	\$	0 \$0	\$0	
Rsch Enh - Victor Varner	37337010	\$0	\$12,949	\$0	\$12,949	\$	0 \$0	\$0	
Rsch Enh - Girgis Obaid	37337013	\$0	\$9,496	\$0	\$9,496	\$	0 \$0	\$0	
Rsch Enh - Yichen Ding	37337018	\$0	\$4,827	\$0	\$4,827	\$	0 \$0	\$0	
Rsch Enh - Caroline Jones	37337019	\$0	\$7,198	\$0	\$7,198	\$	0 \$0	\$0	
ECS FS - CS Academic 37422001	37430006	\$0	\$1,193,403	\$0	\$1,193,403	\$	0 \$0	\$0	
CS Graduate Advising	37431003	\$0	\$392,473	\$0	\$392,473	\$	0 \$0	\$0	
TA - CS UG DT	37432001	\$0	\$2,861,092	\$0	\$2,861,092	\$	0 \$0	\$0	
ECS CS Operating SDT	37432003	\$0	\$100,884	\$0	\$100,884	\$	0 \$0	\$0	
ExEd Fee - Computer Science	37434001	\$500,000	\$500,000	\$0	\$0	\$	0 \$0	\$0	
Rsch Enh - Wong W	37436004	\$0	\$3,781	\$0	\$3,781	\$	0 \$0	\$0	
Rsch Enh - Bastani F	37436006	\$0	\$67	\$0	\$67	\$	0 \$0	\$0	
Rsch Enh - Ng Y	37436007	\$0	\$2,538	\$0	\$2,538	\$	0 \$0	\$0	
Rsch Enh - Thuraisingham B	37436011	\$0	\$4,204	\$0	\$4,204	\$	0 \$0	\$0	
Rsch Enh - Jue J	37436012	\$0	\$2,276	\$0	\$2,276	\$	0 \$0	\$0	
Rsch Enh - Daescu O	37436014	\$0	\$1,980	\$0	\$1,980	\$		\$0	
Rsch Enh - Berg S	37436015	\$0	\$1,790	\$0	\$1,790	\$		\$0	
Rsch Enh - Gupta G	37436026	\$0	\$10,728	\$0	\$10,728	\$		\$0	
Rsch Enh - Prabhakaran B	37436027	\$0	\$3,583	\$0	\$3,583	\$		\$0	
Rsch Enh - Wu W	37436029	\$0	\$549	\$0	\$549	\$		\$0	
Rsch Enh - Du	37436034	\$0	\$3,462	\$0	\$3,462	\$		\$0	
Rsch Enh - Mittal	37436035	\$0	\$355	\$0	\$355	\$		\$0	
Rsch Enh - Zygmunt Haas	37436041	\$0	\$1,870	\$0	\$1,870	\$		\$0	
Rsch Enh - Andrian Marcus	37436042	\$0	\$5,285	\$0	\$5,285	\$		\$0	

		ESTIMATED	BUDGETED	DEBT	(EXCESS	BEGINNING	ENDING
DEPARTMENT	COST CENTER	INCOME	EXPENSES	SERVICE	OTHER	INCOME	BALANCE	BALANCE
Rsch Enh - Cong Liu	37436043	\$0	\$5,515	\$0	\$5,515	\$0	\$0	\$0
Rsch Enh - Nicholas Ruozzi	37436046	\$0	\$642	\$0	\$642	\$0	\$0	\$0
Rsch Enh - Natarajan	37436047	\$0	\$12,943	\$0	\$12,943	\$0	\$0	\$0
Rsch Enh - Kantarcio	37437010	\$0	\$14,981	\$0	\$14,981	\$0	\$0	\$0
Rsch Enh - Sarac	37437012	\$0	\$9,362	\$0	\$9,362	\$0	\$0	\$0
Rsch Enh - Guo	37437013	\$0	\$5,332	\$0	\$5,332	\$0	\$0	\$0
Rsch Enh - Hamlen	37437017	\$0	\$20,110	\$0	\$20,110	\$0	\$0	\$0
Rsch Enh - Khan	37437018	\$0	\$7,165	\$0	\$7,165	\$0	\$0	\$0
Rsch Enh - Gogate	37437038	\$0	\$19,082	\$0	\$19,082	\$0	\$0	\$0
Rsch Enh - Tien Nguyen	37437051	\$0	\$4,254	\$0	\$4,254	\$0	\$0	\$0
Rsch Enh - Benjamin Raichel	37437052	\$0	\$3,828	\$0	\$3,828	\$0	\$0	\$0
Rsch Enh - Shiyi Wei	37437055	\$0	\$2,240	\$0	\$2,240	\$0	\$0	\$0
Rsch Enh - Shuang Hao	37437057	\$0	\$2,253	\$0	\$2,253	\$0	\$0	\$0
Rsch Enh - Feng Chen	37437058	\$0	\$6,201	\$0	\$6,201	\$0	\$0	\$0
Rsch Enh - Serdar Erbatur	37437061	\$0	\$28	\$0	\$28	\$0	\$0	\$0
Rsch Enh - Kyle Fox	37437062	\$0	\$1,310	\$0	\$1,310	\$0	\$0	\$0
K-12 Classes & Camp Fee	37439010	\$600,000	\$600,000	\$0	\$0	\$0	\$0	\$0
ECS FS - ME Academic 37522001	37530009	\$0	\$813,918	\$0	\$813,918	\$0	\$0	\$0
ME GR Advising	37531000	\$0	\$129,862	\$0	\$129,862	\$0	\$0	\$0
TA - ME UG DT	37532001	\$0	\$679,670	\$0	\$679,670	\$0	\$0	\$0
ECS ME Operating SDT	37532004	\$0	\$89,134	\$0	\$89,134	\$0	\$0	\$0
ME Machine Shop Consum SDT	37532005	\$0	\$75,000	\$0	\$75,000	\$0	\$0	\$0
ME Teaching Lab SDT	37532006	\$0	\$65,000	\$0	\$65,000	\$0	\$0	\$0
Rsch Enh - Hassanipour F	37536002	\$0	\$1,245	\$0	\$1,245	\$0	\$0	\$0
Rsch Enh - Hongbing	37536003	\$0	\$8,131	\$0	\$8,131	\$0	\$0	\$0
Rsch Enh - Rotea	37536004	\$0	\$14,552	\$0	\$14,552	\$0	\$0	\$0
Rsch Enh - Tadesse Y	37536005	\$0	\$3,267	\$0	\$3,267	\$0	\$0	\$0
Rsch Enh - Minary M	37536006	\$0	\$12,934	\$0	\$12,934	\$0	\$0	
Rsch Enh - Leonardi S	37536009	\$0	\$507	\$0	\$507	\$0	\$0	\$0 \$0
Rsch Enh - You S	37536010	\$0	\$2,747	\$0	\$2,747	\$0	\$0	
Rsch Enh - Qian D	37536011	\$0	\$2,526	\$0	\$2,526	\$0	\$0	\$0
Rsch Enh-Giacomo Valerio Iungo	37536013	\$0	\$8,019	\$0	\$8,019	\$0		\$0
Rsch Enh - Anderson W	37536017	\$0	\$5,412	\$0	\$5,412	\$0	\$0	\$0
Rsch Enh - Tyler Summers	37536020	\$0	\$7,825	\$0	\$7,825	\$0	\$0 \$0	\$0
Rsch Enh - Jie Zhang	37536021	\$0	\$10,687	\$0	\$10,687	\$0		\$0
Rsch Enh - Zhenpeng Qin	37536022	\$0	\$56,088	\$0	\$56,088	\$0	\$0	\$0
Rsch Enh - Arif Malik	37536023	\$0	\$4,012	\$0	\$4,012	\$0	\$0	\$0
Rsch Enh - Griffith	37536025	\$0	\$23,844	\$0	\$23,844	\$0	\$0	\$0
Rsch Enh - Bernal	37536026	\$0	\$2,459	\$0	\$2,459		\$0	\$0
Rsch Enh - Xianming Dai	37537022	\$0	\$7,191	\$0	\$7,191	\$0	\$0	\$0
Rsch Enh - Justin Koeln	37537023	\$0	\$3,882	\$0		\$0	\$0	\$0
Rsch Enh - Golden Kumar	37537024	\$0	\$4,147	\$0	\$3,882 \$4,147	\$0	\$0	\$0
Rsch Enh - Zhengpeng Qin	37537029	\$0	\$599	\$0	\$4,147	\$0	\$0	\$0
Rsch Enh - Guoping Xiong	37537029	\$0	\$2,716	\$0	\$2,716	\$0	\$0	\$0
UGAdvFee - ECS	37631001	\$0	\$1,517,113	\$0		\$0	\$0	\$0
ECS UG Operating SDT	37632001	\$0	\$15,000		\$1,517,113	\$0	\$0	\$0
Employer Spotlight	37632001	\$10,000		\$0	\$15,000	\$0	\$0	\$0
	3,03,001	\$10,000	\$10,000	\$0	\$0	\$0	\$0	\$0

				TRANSFER	RS IN (OUT)			
		ESTIMATED	BUDGETED	DEBT			EXCESS	BEGINNING	ENDING
DEPARTMENT	COST CENTER	INCOME	EXPENSES	SERVICE		OTHER	INCOME	BALANCE	BALANCE
Scholar - Marple Cantrel Quasi	37639002	\$823	\$823		0 0	\$0	\$0	\$0	\$0
System Engineering - 37722002	37730003	\$0	\$878,179		50	\$878,179	\$0	\$0	\$0
SE GR Advising	37731001	\$0	\$67,575	\$	0 0	\$67,575	\$0	\$0	\$0
TA - SYSE UG DT	37732001	\$0	\$77,874	\$	0	\$77,874	\$0	\$0	\$0
ECS SYSE Operating SDT	37732003	\$0	\$39,134	\$	0 \$	\$39,134	\$0	\$0	\$0
Rsch Enh - Reza Moheimani	37736003	\$0	\$19,051	\$	0 \$	\$19,051	\$0	\$0	\$0
Rsch Enh - Dongsheng Ma	37836000	\$0	\$2,214	\$	0 \$	\$2,214	\$0	\$0	\$0
Rsch Enh - Shichijo S	37836001	\$0	\$483	\$	0	\$483	\$0	\$0	\$0
Rsch Enh - Andrew Marshall	37836003	\$0	\$3,423	\$	0	\$3,423	\$0	\$0	\$0
Rsch Enh - O Kenneth	37837001	\$0	\$13,256	\$	0	\$13,256	\$0	\$0	\$0
TxAce Operations	37837005	\$0	\$500,876	\$	0	\$500,876	\$0	\$0	\$0
TRIP Match - Analog Center	37838007	\$0	\$89,169	\$	0	\$0	(\$89,169)	\$89,169	\$0
TRIP Match - Shichijo	37838008	\$0	\$37,931	\$	0	\$0	(\$37,931)	\$37,931	\$0
ATEC FS - Academic	38030001	\$0	\$1,304,789	\$	\$0	\$1,304,789	\$0	\$0	\$0
ATEC FS - Summer	38030002	\$0	\$20,000	\$	0	\$20,000	\$0	\$0	\$0
ATEC Administrative Salaries	38030003	\$0	\$426,261	\$	\$0	\$426,261	\$0	\$0	\$0
ATEC - Operating	38030004	\$0	\$109,872	\$	50	\$109,872	\$0	\$0	\$0
ATEC Events	38030008	\$0	\$1,000	Ś	0	\$1,000	\$0	\$0	\$0
ATEC Facilities	38030012	\$0	\$5,000		30	\$5,000	\$0	\$0	\$0
AREA-Animation and Games	38030015	\$0	\$4,200		30	\$4,200	\$0	\$0	\$0
AREA-Critical Media Studies	38030016	\$0	\$4,200		50	\$4,200	\$0	\$0	\$0
AREA-Design, Production, Creat	38030017	\$0	\$4,200		30	\$4,200	\$0	\$0	\$0
ATEC Comms Operating	38030018	\$0	\$50,000		30	\$50,000	\$0	\$0	\$0
Rsch Supp - Wu, Hong-An	38030074	\$0	\$5,000		\$0	\$5,000	\$0	\$0	\$0
Rsch Supp- Llamas Rodriguez, J	38030075	\$0	\$10,000		50	\$10,000	\$0	\$0	\$0
ATEC Rsch, Creative Tech	38030084	\$0	\$1,000		\$0	\$1,000	\$0	\$0	\$0
T/TT Faculty Salary Reserve	38030086	\$0	\$670,619		50	\$670,619	\$0	\$0	\$0
Infrastructure - ATEC	38031001	\$0	\$441,527		\$0	\$441,527	\$0	\$0	\$0
UGAdvFee - ATEC	38031002	\$0	\$520,587		\$0	\$520,587	\$0	\$0	\$0
Grad Adv Fee - ATEC	38031002	\$0	\$177,820		\$0	\$177,820	\$0	\$0	\$0
GR Support DT - ATEC Reserve	38032001	\$0	\$921		\$0	\$921	\$0	\$0	\$0
GR Support DT - ATEC Reserve	38032001	\$0	\$38,820				\$0	\$0	\$0
UG Support DT - ATEC	38032002	\$0	\$934,221		\$0	\$38,820	\$0	\$0	\$0
Investment Earnings					\$0	\$934,221			
	40030024	\$10,100,000	\$0		\$0	\$0	\$10,100,000	\$0	\$10,100,000
ADA Employee Request	40030031	\$0	\$85,000		\$0	\$85,000	\$0	\$0	\$0
Criminal Background Checks	40030032	\$0	\$150,000		\$0	\$150,000	\$0	\$0	\$0
Misc Building Leases - DT	40030034	\$0	\$762,568		\$0	\$762,568	\$0	\$0	\$0
Synergy Park North Center - DT	40030035	\$0	\$3,904,724		\$0	\$3,904,724	\$0	\$0	\$0
LTF Investments	40030036	\$5,000,000	\$0		\$0	\$0	\$5,000,000	\$0	\$5,000,000
AES FY20 T&F	40030206	\$0	\$12,358,519		\$0	\$12,358,519	\$0	\$0	\$0
AES FY21 T&F	40030208	\$0	\$4,515,764		\$0	\$4,515,764	\$0	\$0	\$0
AES FY22 T&F	40030209	\$0	\$2,281,425		\$0	\$2,281,425	\$0	\$0	\$0
AES FY23 T&F	40030210	\$0	\$25,811,599		\$0	\$25,811,599	\$0	\$0	\$0
National Merit FY20 T&F	40030236	\$0	\$2,509,138		\$0	\$2,509,138	\$0	\$0	\$0
National Merit FY21 T&F	40030237	\$0	\$2,013,846		\$0	\$2,013,846	\$0	. \$0	\$0
National Merit FY22 T&F	40030238	\$0	\$2,636,964		\$0	\$2,636,964	\$0	\$0	\$0
National Merit FY23 T&F	40030239	\$0	\$5,383,530	\$	\$0	\$5,383,530	\$0	\$0	\$0


				TRANSFERS I	N (OUT)			
DEPARTMENT	GOGE GENERAL	ESTIMATED	BUDGETED	DEBT		EXCESS	BEGINNING	ENDING
	COST CENTER	INCOME	EXPENSES	SERVICE	OTHER	INCOME	BALANCE	BALANCE
ECS TA T&F	40030253	\$0	\$3,090,838	\$0	\$3,090,838	\$0	\$0	\$0
NS&M TA T&F	40030256	\$0	\$4,647,247	\$0	\$4,647,247	\$0	\$0	\$0
PTK T&F	40030270	\$0	\$474,397	\$0	\$474,397	\$0	\$0	\$0
Comet Transfer T&F	40030271	\$0	\$5,063,978	\$0	\$5,063,978	\$0	\$0	\$0
Startup - ECS R. Moheimani	40030405	\$0	\$475,006	\$0	\$0	(\$475,006)	\$475,006	\$0
Startup - NSM F. Morcos	40030420	\$0	\$82,763	\$0	\$0	(\$82,763)	\$82,763	\$0
Startup - ECS X. Dai	40030467	\$0	\$55,455	\$0	\$0	(\$55,455)	\$55,455	\$0
Strategic Reserves	40030482	\$0	\$4,000,000	\$0	\$4,000,000	\$0	\$0	\$0
Startup - NSM S. Chiou	40030496	\$0	\$64,932	\$0	\$0	(\$64,932)	\$64,932	\$0
AES FY19 T&F	40030512	\$0	\$32,693	\$0	\$32,693	\$0	\$0	\$0
NRUF Central Holding-VPR	40030600	\$0	\$1,396,982	\$0	\$1,396,982	\$0	\$0	\$0
NRUF Central Holding-Provost	40030601	\$0	\$4,423,776	\$0	\$4,423,776	\$0	\$0	\$0
A&H TA T&F	40031004	\$0	\$1,139,072	\$0	\$1,139,072	\$0	\$0	\$0
ATEC TA T&F	40031005	\$0	\$459,077	\$0	\$459,077	\$0	\$0	\$0
BBS TA T&F	40031006	\$0	\$1,471,692	\$0	\$1,471,692	\$0	\$0	\$0
EPPS TA T&F	40031008	\$0	\$1,181,033	\$0	\$1,181,033	\$0	\$0	\$0
JSOM TA T&F	40031009	\$0	\$1,399,800	\$0	\$1,399,800	\$0	\$0	\$0
Faculty Startup Holding	40037008	\$0	\$2,000,000	\$0	\$2,000,000	\$0	\$0	\$0
Startup -NSM V. Gevorgyan	40037010	\$0	\$183,400	\$0	\$0	(\$183,400)	\$183,400	\$0
Startup - BBS K. Seaman	40037016	\$0	\$77,093	\$0	\$0	(\$77,093)	\$77,093	\$0
Startup - NSM J. Misra	40037023	\$0	\$72,442	\$0	\$0	(\$72,442)	\$72,442	\$0
Startup - NSM S. McKeown	40037026	\$0	\$69,080	\$0	\$0	(\$69,080)	\$69,080	\$0
Startup - BBS B. Kolber	40037032	\$0	\$72,442	\$0	\$0	(\$72,442)	\$72,442	\$0
Startup - BBS Y. Lee	40037033	\$0	\$61,302	\$0	\$0	(\$61,302)	\$61,302	\$0
Startup - BBS B. Park	40037034	\$0	\$118,780	\$0	\$0	(\$118,780)	\$118,780	\$0
Startup - BBS a. Shembel	40037035	\$0	\$73,593	\$0	\$0	(\$73,593)	\$73,593	\$0
Startup - ME S. Cui	40037036	\$0	\$61,933	\$0	\$0	(\$61,933)		
Startup - BE J. Ferruzzi	40037038	\$0	\$72,730	\$0	\$0	(\$72,730)	\$61,933	\$0
Startup - ME J. Summers	40037040	\$0	\$61,933	\$0	\$0		\$72,730	\$0
Startup - BE C. Jones	40037049	\$0	\$56,727	\$0	\$0	(\$61,933)	\$61,933	\$0
Startup - NSM R. Conlon	40037054	\$0	\$67,931	\$0		(\$56,727)	\$56,727	\$0
Startup - NSM S. Du	40037055	\$0	\$65,532		\$0	(\$67,931)	\$67,931	\$0
Startup - NSM L. Jia	40037057	\$0		\$0	\$0	(\$65,532)	\$65,532	\$0
Startup - NSM H. Torabifard	40037059	\$0	\$48,258	\$0	\$0	(\$48,258)	\$48,258	\$0
ECS RA T&F	40037039		\$59,174	\$0	\$0	(\$59,174)	\$59,174	\$0
Startup - BBS J. Kelly	40037243	\$0	\$6,648,931	\$0	\$6,648,931	\$0	\$0	\$0
Startup - BBS J. Kent		\$0	\$46,769	\$0	\$0	(\$46,769)	\$46,769	\$0
Startup - BBS M. Rincon-Cortes	40037250	\$0	\$46,769	\$0	\$0	(\$46,769)	\$46,769	\$0
-	40037251	\$0	\$81,236	\$0	\$0	(\$81,236)	\$81,236	\$0
Startup - NSM P. Joshi	40037258	\$0	\$70,519	\$0	\$0	(\$70,519)	\$70,519	\$0
Startup - NSM G. Cisneros	40037261	\$0	\$72,730	\$0	\$0	(\$72,730)	\$72,730	\$0
VP Bud & Finance - Operating	40130021	\$0	\$235,983	\$0	\$235,983	\$0	\$0	\$0
External Audit Fee	40130025	\$0	\$5,000	\$0	\$5,000	\$0	\$0	\$0
Designated Salaries	40130026	\$0	\$458,587	\$0	\$458,587	\$0	\$0	\$0
VP B&F-SBS Reserve	40131001	\$0	\$17,995	\$0	\$17,995	\$0	\$0	\$0
VP Rebates	40139001	\$165,000	\$165,000	\$0	\$0	\$0	. \$0	\$0
Designated Salaries	40230002	\$0	\$47,401	\$0	\$47,401	\$0	\$0	\$0
Debt Service - DT	41030002	\$0	\$0	(\$17,864,459)	\$17,864,459	\$0	\$0	\$0
						4.0	40	40

		BUDGETED DEBT (OUT)							
	ESTIMATED	BUDGETED	DEBT			EXCESS	BEGINNING	ENDING	
	INCOME	EXPENSES	SERVICE			INCOME		BALANCE	
41032001	\$928,000	\$928,000		\$0	\$0	\$0	\$0	\$0	
41130003	\$0	\$78,000		\$0	\$78,000	\$0	\$0	\$0	
41131001	\$0	\$602,346	:	\$0	\$602,346	\$0	\$0	\$0	
41131003	\$0	\$1,639,946	5	\$0	\$1,639,946	\$0	\$0	\$0	
41131005	\$0	\$187,019	5	\$0	\$187,019	\$0	\$0	\$0	
41132001	\$0	\$185,080	5	\$0	\$185,080	\$0	\$0	\$0	
41132003	\$0	\$230,405		\$0	\$230,405	\$0	\$0	\$0	
41132005	\$0	\$42,389		\$0	\$42,389	\$0	\$0	\$0	
41135002	\$0	\$30,000	5	\$0	\$30,000	\$0	\$0	\$0	
43030001	\$261,999,942	\$0		\$0	(\$249,620,950)	\$12,378,992	\$0	\$12,378,992	
43030006	\$0	\$1,140,000	:	\$0	\$1,140,000	\$0	\$0	\$0	
43030020	\$0	\$1,320,491		\$0	\$1,320,491	\$0	\$0	\$0	
43030023	\$0	\$8,335	:	\$0	\$8,335	\$0	\$0	\$0	
43030024	\$0	\$459,149		\$0	\$459,149	\$0	\$0	\$0	
43030029	\$0	\$6,951,640		\$0	\$6,951,640	\$0	\$0	\$0	
43030030	\$0	\$3,000,000		\$0	\$3,000,000	\$0	\$0	\$0	
43030031	\$0	\$316,199	:	\$0	\$316,199	\$0	\$0	\$0	
43030039	\$1,095,098	\$0	:	\$0	\$0	\$1,095,098	\$0	\$1,095,098	
43030047	\$24,164,086	\$0		\$0	(\$24,164,086)	\$0	\$0	\$0	
43030049	\$3,792,930	\$0		\$0	(\$3,792,930)	\$0	\$0	\$0	
43030055	\$0	\$1,623,379		\$0		\$0	\$0	\$0	
43030057	\$0	\$18,699		\$0		\$0	\$0	\$0	
43030058	\$0	\$2,131		\$0		\$0	\$0	\$0	
43030059	\$0			\$0		\$0	\$0	\$0	
	\$0					\$0	\$0	\$0	
	\$6,695,468			\$0		\$0	\$0	\$0	
	\$0			\$0		\$0	\$0	\$0	
	\$156,000	The state of the s				\$156,000	\$0	\$156,000	
43031009	\$15,059,797						\$0	\$1,893,249	
								\$0	
						1.00		\$0	
								\$108,491	
				-				\$0	
								\$0	
								\$0	
								\$748,699	
						· · · · · · · · · · · · · · · · · · ·		\$0	
								\$0	
								\$0	
		Carried and Carrie						\$0	
								\$0	
				-				\$0	
								\$60,000	
								\$13,983	
								\$2,092	
								\$148,317	
13032010	40, 143,031	20		40	(40,555,520)	2140,311	20	5140,311	
	41130003 41131001 41131003 41131005 41132001 41132003 41132005 41135002 43030001 43030006 43030020 43030023 43030024 43030029 43030029 43030030 43030030 43030030 43030030 43030030 43030039 43030047 43030049 43030055 43030057	COST CENTER INCOME 41032001 \$928,000 41131001 \$0 41131003 \$0 41131005 \$0 41132001 \$0 41132003 \$0 41132005 \$0 4135002 \$0 43030006 \$0 43030020 \$0 43030023 \$0 43030024 \$0 43030030 \$0 43030031 \$0 43030039 \$1,095,098 43030047 \$24,164,086 43030055 \$0 43030057 \$0 43030058 \$0 43030059 \$0 43030050 \$0 43031011 \$0 43031002 \$0 43031003 \$0 43031004 \$0 43031005 \$0 43031006 \$0 43031007 \$0 43031001 \$156,000 4303101 \$0 <	COST CENTER INCOME EXPENSES 41032001 \$928,000 \$928,000 41130003 \$0 \$78,000 41131001 \$0 \$602,346 41131005 \$0 \$1,639,946 41131005 \$0 \$187,019 41132001 \$0 \$185,080 41132003 \$0 \$230,405 41135002 \$0 \$30,000 43030001 \$261,999,942 \$0 43030020 \$0 \$1,320,491 43030023 \$0 \$45,320,491 43030024 \$0 \$459,149 43030023 \$0 \$3,000,000 43030024 \$0 \$459,149 43030029 \$0 \$6,951,640 43030031 \$0 \$316,199 43030047 \$24,164,086 \$0 43030047 \$24,164,086 \$0 43030055 \$0 \$1,623,379 43030057 \$0 \$1,623,379 43030060 \$0 \$1,755,500	COST CENTER INCOME EXPENSES DEBT SERVICE 41032001 \$928,000 \$928,000 41131001 \$0 \$602,346 41131003 \$0 \$1,639,946 41131005 \$0 \$185,080 41132001 \$0 \$185,080 41132003 \$0 \$230,405 41135002 \$0 \$330,000 43030001 \$261,999,942 \$0 43030006 \$0 \$1,140,000 43030020 \$0 \$33,000 43030023 \$0 \$459,149 43030024 \$0 \$459,149 43030029 \$0 \$3,000,000 43030030 \$0 \$3,000,000 43030047 \$24,164,086 \$0 43030049 \$3,792,930 \$0 43030055 \$0 \$1,623,379 43030059 \$0 \$2,131 43030059 \$0 \$2,2131 43030059 \$0 \$2,000,000 43031001 \$156,000	COST CENTER ESTIMATED BUDGETED DEBT 41032001 \$928,000 \$928,000 \$0 4113003 \$0 \$78,000 \$0 41131001 \$0 \$602,346 \$0 41131005 \$0 \$187,019 \$0 41132001 \$0 \$185,080 \$0 41132003 \$0 \$230,405 \$0 41132005 \$0 \$30,000 \$0 41132005 \$0 \$30,000 \$0 43030001 \$261,999,942 \$0 \$0 43030002 \$0 \$1,140,000 \$0 43030020 \$0 \$1,320,491 \$0 43030023 \$0 \$48,335 \$0 43030024 \$0 \$49,149 \$0 43030029 \$0 \$6,951,640 \$0 43030030 \$0 \$3,000,000 \$0 43030031 \$0 \$316,199 \$0 43030047 \$24,164,086 \$0 \$0 <t< td=""><td> COST CENTER</td><td> COST CENTER</td><td> STIMARED SUNCINS SERVICE SUNCINS SERVICE SUNCINS SUN</td></t<>	COST CENTER	COST CENTER	STIMARED SUNCINS SERVICE SUNCINS SERVICE SUNCINS SUN	

		ESTIMATED		DEBT	14 (001)	EXCESS	DEGENERAL	ENDING	
DEPARTMENT	COST CENTER	INCOME	BUDGETED EXPENSES	SERVICE	OTHER	INCOME	BEGINNING BALANCE	ENDING BALANCE	
UG Support DT - JSOM	43032018	\$5,667,316	\$0	\$0	(\$5,589,753)	\$77,563	\$0	\$77,563	
GR Support DT - ATEC	43032019	\$40,094	\$0	\$0	(\$39,741)	\$353	\$0	\$353	
GR Support DT - JSOM	43032020	\$6,783,128	\$0	\$0	(\$6,505,925)	\$277,203	\$0	\$277,203	
GR Support DT - ECS	43032021	\$3,068,939	\$0	\$0	(\$2,903,193)	\$165,746	\$0	\$165,746	
Bursar Fee - Late	43032024	\$523,000	\$0	\$0	(\$466,796)	\$56,204	\$0	\$56,204	
DT Set Aside - UG - ATEC REV	43032029	\$161,113	\$0	\$0	(\$161,113)	\$0,204	\$0	\$30,204	
DT Set Aside - UG - ECS Rev	43032032	\$1,073,079	\$0	\$0	(\$1,073,079)	\$0	\$0	\$0	
DT Set Aside - UG - JSOM Rev	43032033	\$950,191	\$0	\$0	(\$950,191)	\$0	\$0	\$0	
DT Set Aside - Grad - ECS Rev	43032034	\$101,173	\$0	\$0	(\$101,173)	\$0	\$0	\$0	
DT Set Aside - Grad - JSOM Rev	43032035	\$461,194	\$0	\$0	(\$461,194)	\$0	\$0	\$0	
DT Set Aside - Grad - ATEC Rev	43032036	\$3,633	\$0	\$0	(\$3,633)	\$0	\$0	\$0	
DT Set Aside - Grad - PA Rev	43032037	\$8,471	\$0	\$0	(\$8,471)	\$0	\$0	\$0	
DT Set Aside - Grad - SPAU Rev	43032038	\$42,479	\$0	\$0	(\$42,479)	\$0	\$0	\$0	
Merit Pool ApplFee-615	43032039	\$0	\$83,651	\$0	\$83,651	\$0	\$0	\$0	
Application Fee	43032040	\$2,997,072	\$0	\$0	(\$2,418,685)	\$578,387	\$0		
Merit Pool BursarFee-615	43032041	\$0	\$8,922	\$0	\$8,922	\$576,367	\$0	\$578,387	
General Activities	43037004	\$0	\$68,250	\$0	\$68,250	\$0	\$0	\$0 \$0	
IDC Revenue	43037005	\$20,695,691	\$220,327	\$0	(\$18,942,067)	\$1,533,297	\$0		
TRIP Match - FY23 Holding	43038013	\$11,324,826	\$11,324,826	\$0	\$0	\$1,533,297	\$0	\$1,533,297	
Scholar - Waterview Park	43039003	\$1,526,206	\$1,526,206	\$0	\$0	\$0	•	\$0	
Academic Excellence Quasi	43039010	\$100,262	\$98,500	\$0	\$0		\$0	\$0	
SIS Revenue	43039012	\$2,000,000	\$900,000	\$0	\$0	\$1,762 \$1,100,000	\$0	\$1,762	
Designated - Budget	43130005	\$0	\$254,054	\$0	\$254,054	\$1,100,000	\$0 \$0	\$1,100,000	
Campus Monthly Travel Fee	44130004	\$0	\$75,000	\$0	\$75,000	\$0		\$0	
Designated Salaries	44130004	\$0	\$19,985	\$0	\$19,985	\$0	\$0	\$0	
IDC Univ Contract Fees	46137001	\$0	\$55,000	\$0	\$55,000	\$0	\$0	\$0	
Designated Salaries	47130001	\$0	\$9,997	\$0	\$9,997	\$0	\$0 \$0	\$0	
SBS Salaries	47131001	\$0	\$79,927	\$0				\$0	
Info Security - Operating	48130001	\$0	\$304,192	\$0	\$79,927	\$0	\$0	\$0	
Info Security - IT Fee	48131002	\$0	\$1,264,987	\$0	\$304,192	\$0	\$0	\$0	
Infra Fee - Info Sec	48131002	\$0	\$534,335	\$0	\$1,264,987	\$0	\$0	\$0	
VPFED Operations	50030013	\$0	\$523,653	\$0	\$534,335	\$0	\$0	\$0	
Designated Swept Funds	50030013	\$0	\$260,060	\$0	\$523,653	\$0	\$0	\$0	
Annual Golf Tournament	50039006	\$25,000	\$25,000	\$0	\$260,060	\$0	\$0	\$0	
FM Bldg Maint - Callier	52030001	\$25,000	\$135,000	\$0	\$0	\$0	\$0	\$0	
FM Custodial Svc - Callier	52030001	\$0	\$198,000	\$0	\$135,023	\$0	\$0	\$0	
FM Bldg Maint - CBH	52030003	\$0	\$43,113	\$0	\$198,000	\$0	\$0	\$0	
FM Custodial Svc - CBH	52030003	\$0	\$69,000	\$0	\$43,113	\$0	\$0	\$0	
Facilities Management	52030005	\$0	\$15,000	\$0	\$69,000	\$0	\$0	\$0	
FM Support Svcs	52030006	\$0		\$0	\$15,000	\$0	\$0	\$0	
FM Engineering	52030007	\$0	\$47,008		\$47,008	\$0	\$0	\$0	
FM Bldq Maint	52030007	\$0	\$78,617	\$0	\$78,617	\$0	\$0	\$0	
FM Grounds Maintenance - CA	52030008	\$0	\$1,286,848	\$0	\$1,286,848	\$0	\$0	\$0	
FM Key Access	52030009	\$0 \$0	\$5,600	\$0	\$5,600	\$0	\$0	\$0	
FM Custodial Svc	52030010	\$0	\$104,191	\$0	\$104,191	\$0	\$0	\$0	
FM Grounds Mainitenance - CBH	52030011		\$2,586,417	\$0	\$2,586,417	\$0	\$0	\$0	
FM Grounds Maint		\$0	\$1,800	\$0	\$1,800	\$0	\$0	\$0	
Stoulds maint	52030014	\$0	\$500,000	\$0	\$500,000	\$0	\$0	\$0	

		ESTIMATED	BUDGETED	DEBT		EXCESS	BEGINNING	ENDING
DEPARTMENT	COST CENTER	INCOME	EXPENSES	SERVICE	OTHER	INCOME	BALANCE	BALANCE
FM Garage	52030015	\$0	\$4,132	\$0	\$4,132	\$0	\$0	\$0
FM EMS	52030016	\$0	\$616,697	\$0	\$616,697	\$0	\$0	\$0
FM Energy - Sustainability	52030018	\$0	\$19,000	\$0	\$19,000	\$0	\$0	\$0
FM BSB Building Operations	52030020	\$0	\$500,000	\$0	\$500,000	\$0	\$0	\$0
FM DGAC Building Operations	52030021	\$0	\$83,738	\$0	\$83,738	\$0	\$0	\$0
FM Secured Shred Services	52030022	\$0	\$12,000	\$0	\$12,000	\$0	\$0	\$0
Purchase Utilities	52030100	\$0	\$11,870,341	\$0	\$11,870,341	\$0	\$0	\$0
Purchase Utility - Callier	52030101	\$0	\$270,000	\$0	\$270,000	\$0	\$0	\$0
Purchas Utility - CBH	52030102	\$0	\$215,000	\$0	\$215,000	\$0	\$0	\$0
FM Grounds Maintenance - BPI	52030103	\$0	\$12,600	\$0	\$12,600	\$0	\$0	\$0
FM Purchased Utilities - BPI	52030104	\$0	\$277,405	\$0	\$277,405	\$0	\$0	\$0
FM Building Maintenance - BPI	52030105	\$0	\$45,417	\$0	\$45,417	\$0	\$0	\$0
FM Custodial Services - BPI	52030106	\$0	\$73,406	\$0	\$73,406	\$0	\$0	\$0
FM NSERL Building Operations	52030107	\$0	\$719,178	\$0	\$719,178	\$0	\$0	\$0
Infra Fee - Maintenance	52031003	\$0	\$579,301	\$0	\$579,301	\$0	\$0	\$0
FM Morale Recognition	52039002	\$2,000	\$2,000	\$0	\$0	\$0	\$0	\$0
HR - Operating	55030001	\$0	\$116,779	\$0	\$116,779	\$0	\$0	\$0
Police - Designated	56030001	\$0	\$211,408	\$0	\$211,408	\$0	\$0	\$0
Security Technology	56030002	\$0	\$100,000	\$0	\$100,000	\$0	\$0	\$0
EMC Operating	56030006	\$0	\$32,000	\$0	\$32,000	\$0	\$0	\$0
Logistics M &O	57030001	\$0	\$50,126	\$0	\$50,126	\$0	\$0	\$0
Surplus Sales Expense	57239001	\$50,000	\$44,643	\$0	\$0	\$5,357	\$0	\$5,357
Copy Center External	57339004	\$13,000	\$13,000	\$0	\$0	\$0	\$0	\$0
Program for Minors	60030003	\$0	\$180,903	\$0	\$180,903	\$0	\$0	\$0
Student Affairs Inst Support	60030006	\$0	\$281,003	\$0	\$281,003	\$0	\$0	\$0
VPSA Main	60031001	\$0	\$738,378	\$0	\$738,378	\$0	\$0	\$0
Registration Fee Minors	60039004	\$52,000	\$52,000	\$0	\$0	\$0	\$0	\$0
International Education	61030011	\$0	\$552,728	\$0	\$552,728	\$0	\$0	\$0
Wellness - Operating	61030013	\$0	\$43,047	\$0	\$43,047	\$0	\$0	\$0
Scholar - Study Abroad	61031003	\$298,777	\$298,777	\$0	\$0	\$0	\$0	\$0
Student AccessAbility	61031004	\$0	\$643,108	\$0	\$643,108	\$0	\$0	\$0
Intern Program	61031005	\$0	\$117,489	\$0	\$117,489	\$0	\$0	\$0
Comet Card Office Main	61031006	\$0	\$438,816	\$0	\$438,816	\$0	\$0	\$0
Practical Training	61032003	\$560,000	\$560,000	\$0	\$0	\$0	\$0	\$0
International Student Spec Fee	61032004	\$0	\$1,676,219	\$0	\$1,676,219	\$0	\$0	\$0
International Travel Ins Fee	61032007	\$66,000	\$66,000	\$0	\$0	\$0	\$0	\$0
SA Fee - Application	61032008	\$14,325	\$14,325	\$0	\$0	\$0	\$0	\$0
International Student Spec Fee	61032009	\$1,400,000	\$0	\$0	(\$1,676,219)	(\$276,219)	\$276,219	\$0
FWS Admin Cost Allowance	61037001	\$63,661	\$63,661	\$0	\$0	\$0	\$0	\$0
Employer Services	61039001	\$153,500	\$131,539	\$0	\$0	\$21,961	\$0	\$21,961
Men & Women Tennis Camp	61039002	\$10,000	\$7,515	\$0	\$0	\$2,485	\$0	\$2,485
Mens Basketball Camp	61039003	\$15,000	\$13,500	\$0	\$0	\$1,500	\$0	\$1,500
Mens Soccer Camp	61039004	\$30,000	\$27,000	\$0	\$0	\$3,000	\$0	\$3,000
Womens Basketball Cam	61039005	\$7,750	\$6,975	\$0	\$0	\$775	\$0	\$775
Field Maintenance	61039006	\$275,000	\$113,715	\$0	\$0	\$161,285	\$0	\$161,285
Softball Camp	61039007	\$5,075	\$4,567	\$0	\$0	\$508	\$0	\$508
Baseball Camp	61039008	\$3,500	\$2,902	\$0	\$0	\$598	\$0	\$598

		ESTIMATED	BUDGETED	DEBT		EXCESS	BEGINNING	ENDING
DEPARTMENT	COST CENTER	INCOME	EXPENSES	SERVICE	OTHER	INCOME	BALANCE	BALANCE
Volleyball Camp	61039009	\$6,500	\$5,850	\$0	\$0	\$650	\$0	\$650
Womens Soccer Camp	61039012	\$15,000	\$13,500	\$0	\$0	\$1,500	\$0	\$1,500
Bystander Intervention Program	61039013	\$30,904	\$27,817	\$0	\$0	\$3,087	\$0	\$3,087
After Hours Crisis Line	61039014	\$5,486	\$4,937	\$0	\$0	\$549	\$0	\$549
BASICS Program	61039018	\$25,000	\$25,000	\$0	\$0	\$0	\$0	\$0
Transfer Student Orientation	61132001	\$167,500	\$150,737	\$0	\$0	\$16,763	\$0	\$16,763
New Student Orientation	61132002	\$450,000	\$405,030	\$0	\$0	\$44,970	\$0	\$44,970
Intl Student Orientation	61132003	\$125,000	\$112,520	\$0	\$0	\$12,480	\$0	\$12,480
GFT - Alt Spring Break	61135001	\$15,000	\$13,500	\$0	\$0	\$1,500	\$0	\$1,500
Comet Camp	61139001	\$66,000	\$59,400	\$0	\$0	\$6,600	\$0	\$6,600
Family Day	61139002	\$36,000	\$32,400	\$0	\$0	\$3,600	\$0	\$3,600
Total DESIGNATED FUNDS		\$503,314,783	\$459,154,145	(\$17,864,459)	\$2,711,772	\$29,007,951	\$11,314,794	\$40,322,745



THE UNIVERSITY OF TEXAS AT DALLAS 2022-2023 BUDGET

Budgeted Tuition and Student Fees 2021-22

		2024	Budgeted Tuition	and Student Fees		2022.2		
	General	2021- Designated	Auxiliary	Total	General	2022-2 Designated	3 Auxiliary	Total
Tuition								
Tuition	48,135 640	293,340,605		341,476,245	58,216,167	317,497,739		375,713,906
Tuition Differential	5,950,378			5,950,378	6,619,837			6,619,837
Exemption	745,141	5,640,417		6,385,558	730,542	5,100,655		5,831,197
Net Tuition	54,831 159	298,981,022		353,812,181	65,566,546	322,598,394		388,164,940
Laboratory & Supplemental Fees								
Laboratory Fees	661,000			661,000	586,580			586,580
Excessive Hours	330,000			330,000	438,000			438,000
Three Peat Fee	980,000			980,000	1,246,000			1,246,000
Supplementary Fees	22,600			22,600	24,700			24,700
Exemption								
Total Laboratory & Supplemental Fees	1,993,600			1,993,600	2,295,280			2,295,280
Mandatory Student Fees								
Advising Fee		15,041,010		15,041,010		15,059,797		15,059,797
Athletic Program Fee			2,786,578	2,786,578			2,850,503	2,850,503
Information Technology Fee		27,568,162		27,568,162		26,997,584		26,997,584
Infrastructure Fee		13,791,904		13,791,904		13,640,756		13,640,756
Library Acquisition Fee		9,849,992		9,849,992		9,933,998		9,933,998
Medical Service Fee			2,462,695	2,462,695			2,668,437	2,668,437
Recreation Fee			3,976,250	3,976,250			4,117,377	4,117,377
Student Business Services Fee		13,087,029		13,087,029		13,401,749	,,,,,,,,,,,,,,,,,,,,,,,,,,,,,,,,,,,,,,,	13,401,749
Student Services Fee		20,007,020	12,635,628	12,635,628		20,102,710	12,849,595	12,849,595
Student Services Building Fee			4,396,284	4,396,284			4,497,752	4,497,752
Student Union Fee			3,670,346	3,670,346			3,800,509	3,800,509
Transportation Fee			1,116,693	1,116,693			1,143,148	1,143,148
Exemption		1,796,147	295,829	2,091,976		1,594,813	641,237	2,236,050
Total Mandatory Student Fees		81,134,244	31,340,303	112,474,547		80,628,697	32,568,558	113,197,255
Program, Course Related & Other Incidental Fees								
Application Fee		2,353,614		2,353,614		2,997,072		2,997,072
Bursar Fees, Late Fees		660,000		660.000				
[1] (2) [2] [2] [2] [2] [2] [2] [2] [2] [2] [2]						523,000		523,000
Chec Collin County		80,000		80,000		80,000		80,000
Credit Card Services Fee		734,000		734,000		928,000		928,000
EIPP Fee - Indust Practice Pgm		36,000		36,000		10,000		10,000
Ftrip Fee - Geosciences		28,074		28,074		28,074		28,074
Ftrip Fee - JSOM Study Abroad		300,000		300,000		300,000		300,000
General Studies Distance Education Fee		60,000		60,000		60,000		60,000
Global MBA Distance Fee		1,300,000		1,300,000		1,300,000		1,300,000
International Education Fee		298,777		298,777		298,777		298,777
International Student Orientation Fee		125,000		125,000		125,000		125,000
International Student Special Serv Fee		1,200,000		1,200,000		1,400,000		1,400,000
International Travel Ins Fee		20,000		20,000		66,000		66,000
Library Fines/Lost Book Fund		25,000		25,000		18,000		18,000
Physical Instruction Fee		6,000		6,000		6,000		6,000
Practice Training Fee		450,000		450,000		560,000		560,000
Record Late/Reinstatement Fee		90,000		90,000		60,000		60,000
SA Fee - Application		8,000		8,000		14,325		14,325
Student Teaching Fee		20,000		20,000		20,000		20,000
Total Program, Course Related & Other Fees		7,794,465		7,794,465		8,794,248		8,794,248
Total Tuition and Student Fees	56,824,759	387,909,731	31,340,303	476,074,793	67,861,826	412,021,339	32,568,558	512,451,723
				THE RESERVE THE PARTY OF THE PA	Service and a se			, 102,120

The University of Texas at Dallas Reconciliation for Designated Tuition posted on G.28

		FY2023
43030001	Designated Tuition	261,999,942
43030039	Designated Tuition Debt Service Set Aside	1,095,098
43032018	UG Supplemental Designated Tuition - Management	5,667,316
43032020	GR Supplemental Designated Tuition - Management	6,783,128
43032016	UG Supplemental Designated Tuition - ECS	6,743,637
43032021	GR Supplemental Designated Tuition - ECS	3,068,939
43032014	UG Supplemental Designated Tuition - ATEC	948,204
43032019	GR Supplemental Designated Tuition - ATEC	40,094
43032015	GR Supplemental Designated Tuition - BBS	331,239
43032017	GR Supplemental Designated Tuition - EPPS	61,793
43030047	DT Set Aside Undergrad	24,164,086
43030049	DT Set Aside Graduate	3,792,930
43032033	DT Set Aside-Undergrad-JSOM	950,191
43032035	DT Set Aside-Graduate-JSOM	461,194
43032032	DT Set Aside-Undergrad-ECS	1,073,079
43032034	DT Set Aside-Graduate- ECS	101,173
43032029	DT Set Aside-Undergrad-ATEC	161,113
43032036	DT Set Aside-Grad-ATEC	3,633
43032038	DT Set Aside-Grad-SPAU	42,479
43032037	DT Set Aside-Grad-PA	8,471
		317,497,739

	COST CENTER	2021-2022 BUDGET	2022-2023 BUDGET
ESTIMATED INCOME			
Student Tuition and Fees - Revenue	43030001	\$241,531,107	\$261,999,942
TOTAL ESTIMATED INCOME		\$241,531,107	\$261,999,942
TRANSFERS			
Transfer to PRES OFFICE - DESIGNATED	10030002	(\$84,099)	(\$246,589)
Transfer to PRESIDENTS OFFICE	10030011	(\$337,096)	(\$431,961)
Transfer to NEW FACULTY INITIATIVE	10030014	(\$120,000)	\$0
Transfer to MCDERMOTT SCHOL - DESIGNATED	10330007	(\$16,086)	(\$31,717)
Transfer to CHESS COMPETITION DESIGNATED	10330009	(\$45,254)	(\$94,794)
Transfer to SCHOLAR - CHESS	10330010	(\$450,000)	(\$495,000)
Transfer to SHOAH EDUCATION AND OUTREACH	10330012	(\$24,820)	\$0
Transfer to AES - FY18 STIPEND	10330013	(\$17,000)	\$0
Transfer to AES - FY19 STIPEND	10330019	(\$1,250,000)	(\$15,221)
Transfer to ICET OPERATIONS M&O	10330021	(\$115,836)	(\$84,672)
Transfer to COMPLIANCE SALARY - DESIGNATED	10330025	(\$161,760)	(\$447,617)
Transfer to VP COS OPERATING	10330028	(\$604,604)	(\$978,766)
Transfer to LEGAL AFFAIRS OPERATING	10330029	(\$25,700)	(\$24,041)
Transfer to AES - FY20 STIPEND	10330030	(\$2,432,000)	(\$2,641,255)
Transfer to DESIGNATED SALARY	10330031	(\$374,080)	(\$548,726)
Transfer to AES - FY21 STIPEND	10330032	(\$2,952,443)	\$0
Transfer to DESIGNATED GENERAL INSURANCE	10330037	\$0	(\$845,000)
Transfer to VP FOR DEVELOPMNT - DESIGNATED	11030001	(\$10,463)	(\$2,276)
Transfer to STRENGTH IN NUMBERS	11030003	(\$271,983)	(\$400,622)
Transfer to STUDENT AMBASSADORS	11030004	(\$15,000)	(\$15,000)
Transfer to COMMENCEMENT EXPENSE	11030005	(\$200,000)	(\$200,000)
Transfer to DGAC OPERATIONS - DESIGNATED	11030006	(\$131,220)	(\$185,229)
Transfer to VP FOR DEVELOPMENT	11030007	(\$20,000)	\$0
Transfer to DEVAR ANNUAL CONTRACTS	11030008	(\$114,000)	(\$110,000)
Transfer to DEVAR SUBSCRIPTIONS	11030009	(\$10,000)	(\$40,000)
Transfer to DEVAR OPERATIONS	11030010	(\$2,000)	\$0
Transfer to DEVAR MEALS/CONF/TRAVEL	11030012	(\$1,000)	(\$40,000)
Transfer to DEVAR SUPPLIES, POSTAGE, PRINT	11030014	(\$10,000)	(\$50,000)
Transfer to DEVAR ANNUAL FEES	11030015	(\$10,000)	(\$40,000)
Transfer to DEVAR CONFERENCE EXPENSES	11030016	(\$1,000)	\$0
Transfer to INTERNAL AUDIT	13030002	(\$104,382)	(\$104,383)
Transfer to RSCH SUPP - OPS	14030008	\$0	(\$199,000)
Transfer to RSCH SUPP TRAVEL & MEMBERSHIPS		\$0	(\$30,000)
Transfer to RSCH SUPP - OTC OPERATING	14030012	\$0	(\$200,000)
Transfer to RSCH SUPP - LAB SAFETY OPS	14030014	\$0	(\$500,000)
Transfer to RESEARCH CORE FACILITIES OPS	14030016	\$0	(\$120,000)
Transfer to OTHER ADMIN SUPPORT SALARIES	14030017	(\$217,597)	(\$160,912)
Transfer to VICE PRESIDENT FOR RESEARCH	14030018	(\$10,166)	(\$1,484,452)
Transfer to VPR OPERATING SUPPORT	14030021	\$0	(\$300,000)
Transfer to CLEAN ROOM OPS	14030022	\$0	(\$300,000)
Transfer to NANOCHARACTEF OPS	14030023	\$0	(\$200,000)
Transfer to NSERL/BSB BUILDING OPS	14030024	\$0	(\$300,000)

	COST CENTER	2021-2022 BUDGET	2022-2023 BUDGET
Transfer to UTSW/UTD OCCHEALTH PROGRAM	14020000	(4070, 002)	(4050, 000)
Transfer to RCES - OPERATING	14030028	(\$270,000)	(\$270,000)
	14030029	(\$80,123)	(\$80,128)
Transfer to RCES - INDOOR AIR QUALITY	14030030	(\$15,000)	(\$15,000)
Transfer to RCES - ASBESTOS TESTING	14030031	(\$15,000)	(\$15,000)
Transfer to RCES - FIRE & LIFE SAFETY	14030032	(\$150,500)	(\$150,500)
Transfer to RCES - OCCUPATIONAL SAFETY	14030034	(\$5,000)	(\$5,000)
Transfer to RCES -ENVIRONMENTAL MANAGEMENT		(\$5,000)	(\$5,000)
Transfer to VICE PRESIDENT FOR RESEARCH	14030036	\$3	(\$408,441)
Transfer to RESEARCH EVENTS AND OUTREACH	14030038	\$0	(\$60,000)
Transfer to VIVARIUM OPERATIONS - MAIN	14030039	\$0	(\$200,000)
Transfer to STARTUP - FILBEY	14530004	\$0	(\$8,597)
Transfer to SPA - DESIGNATED	15030001	(\$544,536)	(\$711,966)
Transfer to VP PUBLIC AFFAIRS OPERATING	16030001	(\$337,561)	(\$458,295)
Transfer to VP DIVERSITY COMM ENGAGEMENT	17030002	(\$30,287)	(\$46,056)
Transfer to VP DIVERSITY - DESIGNATED	17030003	(\$102,501)	(\$838,807)
Transfer to GALERSTEIN GENDER CENTER	17030008	(\$63,090)	(\$110,657)
Transfer to SCHOLAR - UTD DIVERSITY	17030009	(\$364,000)	(\$364,000)
Transfer to VP DIVERSITY SALARY	17030012	(\$291,853)	(\$630,439)
Transfer to COMMUNITY ENGAGEMENT SALARY	17030013	(\$139,137)	(\$198,906)
Transfer to MULTICULTURAL CTR - CENTRAL	17030015	(\$3,640)	(\$5,256)
Transfer to DIVERSITY INITIATIVES SALARIES	17030021	\$0	(\$107,360)
Transfer to FIN AID - UTD PROMISE	18030008	(\$50,000)	(\$100,000)
Transfer to COMMUNICATIONS - DESIGNATED	19030001	(\$57,892)	(\$61,049)
Transfer to OPERATING - MEDIA RELATIONS	.19030002	(\$65,000)	(\$33,000)
Transfer to OPERATING - EDITORIAL	19030003	(\$130,000)	(\$130,000)
Transfer to OPERATING - MARKETING	19030004	(\$32,000)	(\$12,500)
Transfer to OPERATING - EXEC COMM	19030005	(\$32,000)	(\$17,500)
Transfer to OPERATING - WEB SERVICES	19030008	(\$2,000)	(\$2,000)
Transfer to VP COMMUNICATIONS	19030010	(\$286,370)	(\$609,954)
Transfer to ACADEMIC PROGRAM REVIEW	21030002	(\$10,000)	(\$64,000)
Transfer to PROVOST - SACS	21030004	(\$40,000)	(\$39,231)
Transfer to PROVOST DESIGNATED - TRAVEL	21030006	\$0	(\$20,000)
Transfer to PROVOST OFFICE M&O	21030016	(\$87,792)	(\$100,000)
Transfer to FACULTY MENTORING	21030019	(\$10,000)	(\$10,000)
Transfer to RSCH SUPP - INGA MUSSELMAN	21030027	\$0	(\$83,622)
Transfer to ACADEMIC AFFAIRS RESERVE	21030041	(\$8,052,228)	(\$3,285,850)
Transfer to SCHOLAR - HI TECC SUPPORT	21030043	(\$25,000)	(\$50,000)
Transfer to HIPAA PRIVACY	21030067	(\$66,043)	\$0
Transfer to DT PROVOST OFFICE SALARIES	21030072	(\$1,321,010)	(\$2,054,804)
Transfer to TEACHING AND LEARNING CENTER	21030077	(\$340,000)	(\$477,469)
Transfer to GREEN FELLOWS - DES	21030080	(\$27,631)	(\$43,192)
Transfer to INSTRUCTIONAL IMPROVEMENT	21030084	\$0	(\$30,000)
Transfer to ETS OPERATIONS	21030089	(\$47,950)	(\$164,896)
Transfer to QEP - ORBIT	21030091	(\$177,453)	(\$219,292)
Transfer to DT- ACADEMIC GOVERNANCE	21030099	(\$66,008)	(\$78,792)
Transfer to O'DONNELL AUDITORIUM	21030146	(\$148,080)	(\$282,432)
Transfer to DT- ASIAN STUDIES	21030148	\$0	(\$100,000)

	COST CENTER	2021-2022 BUDGET	2022-2023 BUDGET
Transfer to NEW FACULTY SALARIES	21030150	(\$922,500)	(\$1,188,035)
Transfer to VP ACADEMIC AFFAIRS SALAFY	21030151	(\$417,080)	(\$533,372)
Transfer to DEAN OF UNDERGRAD EDUCATION	21230026	(\$276,811)	(\$466,787)
Transfer to EODIAH - DESIGNATED	21330001	(\$323,377)	(\$464,666)
Transfer to TRANSLATION CENTER	21330004	(\$92,599)	(\$143,720)
Transfer to O 'DONNELL ART HISTORY - DMA	21330006	(\$25,500)	\$0
Transfer to UTD CROW - OPERATING	21330014	(\$1,800,000)	(\$2,350,960)
Transfer to RSCH SUPP - T MILLER	21330016	\$0	(\$1,442)
Transfer to DT- GRADUATE EDUCATION OFERATI		(\$128,045)	(\$216,004)
Transfer to DISSERTATION RESEARCH AWARDS	21630009	(\$25,000)	(\$25,000)
Transfer to CVL OUTREACH - DESIGNATED	21830003	(\$81,000)	(\$114,108)
Transfer to ACKERMAN OPERATIONS- DESIGNATE	21930005	(\$24,937)	(\$28,785)
Transfer to ARCHER HOUSING	22030001	\$0	(\$145,000)
Transfer to HONORS ADVISEMENT	22030002	\$0	(\$30,000)
Transfer to NMSP OPERATIONS	22030003	(\$1,000)	(\$63,000)
Transfer to PHI KAPPA PHI OPERATIONS - DT	22030005	(\$1,000)	(\$16,000)
Transfer to HONORS OPERATIONS - DESIGNATED	22030006	(\$946,613)	(\$1,288,213)
Transfer to CV COURSES - DESIGNATED	22030007	(\$330,000)	(\$501,312)
Transfer to TERRY SCHOLARSHIP PROGRAM - DT	22030008	(\$128,222)	(\$189,348)
Transfer to NATIONAL MERIT STIPEND - RESID	22030009	(\$5,500)	\$0
Transfer to NATIONAL MERIT FY18 STPEND	22030016	(\$120,600)	\$0
Transfer to NATIONAL MERIT FY19 STIPEND	22030018	(\$2,009,040)	(\$69,421)
Transfer to DEAN HONORS OPER - DESIGNATED	22030019	(\$191,953)	(\$234,838)
Transfer to NATIONAL MERIT FY20 STIPEND	22030020	(\$2,508,125)	(\$1,965,860)
Transfer to NATIONAL MERIT FY21 STIPEND	22030021	(\$1,218,130)	(\$3,253,448)
Transfer to NATIONAL MERIT FY22 STIPEND	22030022	\$0	(\$2,184,715)
Transfer to NATIONAL MERIT FY23 STIPEND	22030023	\$0	(\$2,382,918)
Transfer to DEBATE PROGRAM SUPPORT	22130001	(\$160,000)	(\$225,667)
Transfer to SCHOLAR - DEBATE	22130002	(\$55,000)	(\$52,000)
Transfer to THEATER AND DANCE	31030003	(\$44,000)	(\$60,131)
Transfer to A&H DEANS - OPERATING	31030007	(\$148,000)	(\$223,580)
Transfer to A&H - TA	31030011	(\$1,065,000)	(\$1,189,650)
Transfer to A&H - TA SUMMER	31030012	(\$55,000)	(\$51,500)
Transfer to CENTER FOR VALUES	31030019	(\$17,500)	(\$15,000)
Transfer to A&H PROGRAM STAFF SALARIES	31030020	(\$119,000)	(\$178,971)
Transfer to A&H FS - 3000	31030021	(\$746,861)	(\$1,230,923)
Transfer to CUSLAI	31030035	(\$15,000)	(\$15,000)
Transfer to T/TT FACULTY SALARY RESERVE	31030037	(\$541,167)	(\$652,839)
Transfer to CENTER FOR TRANSLATION STUDIES		\$0	(\$15,000)
Transfer to A &P CURRICULAR ACCOUNT	31230005	(\$32,000)	(\$62,011)
Transfer to A &P SEASON BUDGET	31230006	(\$35,000)	(\$62,011)
Transfer to NS&M DEANS - OPERATING	32130004	(\$963,328)	(\$1,612,865)
Transfer to T/TT FACULTY SALARY RESERVE	32130028	\$0	(\$759,688)
Transfer to NS&M CHEMISTRY - OPERATING	32230003	(\$90,182)	(\$127,998)
Transfer to NS&M - TA CHEMISTRY	32230005	(\$1,000,000)	(\$1,236,000)
Transfer to NS&M FS - CHEM NTT	32230027	(\$110,175)	(\$199,224)
Transfer to NS&M FS - CHEMISTRY SUMMER	32230028	(\$200,000)	(\$119,360)

	COST	2021-2022 BUDGET	2022-2023 BUDGET
Transfer to NS&M GEOSCIENCE - OPERATING	32330002	(\$40,000)	(\$79,240)
Transfer to NS&M - TA GEOSCIENCE	32330004	(\$280,000)	(\$231,750)
Transfer to NS&M - TA GEOSCIENCE SUM	32330006	(\$50,000)	(\$53,045)
Transfer to RSH DEVELOPMENT DT GEO	32330010	(\$50,000)	(\$50,000)
Transfer to DES NSM FS GEOSCI NTT	32330014	(\$30,000)	(\$44,272)
Transfer to NS&M MATH - OPERATING	32430002	(\$148,567)	(\$187,979)
Transfer to NS&M - TA MATH SCIENCE	32430004	(\$239,000)	(\$164,022)
Transfer to NS&M - TA MATH SCI SUMMER	32430006	(\$100,000)	\$0
Transfer to NS&M DT MATH SCI - ACADEMIC	32430011	(\$115,000)	\$0
Transfer to NS&M FS - MATHMATICS SUMMER	32430023	(\$100,000)	\$0
Transfer to DES NSM FS MATH NTT	32430026	(\$299,341)	(\$88,544)
Transfer to NS&M BIOLOGY - OPERATING	32530002	(\$95,932)	(\$98,179)
Transfer to NS&M - TA BIOLOGY	32530004	(\$800,000)	(\$1,133,000)
Transfer to NS&M - TA BIOLOGY SUMMER	32530006	(\$200,000)	(\$257,500)
Transfer to NS&M FS - BIOLOGY NTT	32530021	(\$10,000)	(\$55,340)
Transfer to NSM FS BIOLOGY SUMMER	32530036	(\$300,000)	\$0
Transfer to RSH DEVELOPMENT DT MAC INSTI	32630004	(\$64,901)	(\$93,904)
Transfer to NS&M PHYSICS - OPERATING	32730004	(\$52,188)	(\$62,872)
Transfer to NS&M - TA PHYSICS	32730006	(\$925,000)	(\$1,030,000)
Transfer to NS&M - TA PHYSICS SUMMER	32730009	(\$165,000)	(\$132,613)
Transfer to UG RESEARCH - PHYSICS	32730016	(\$50,000)	(\$55,340)
Transfer to NS&M FS - PHYSICS SUMMER	32730020	\$0	(\$101,456)
Transfer to DES NSM FS PHYSICS NTT	32730023	(\$35,000)	(\$38,738)
Transfer to NS&M SCI ED - OPERATING	32830005	(\$46,985)	(\$70,092)
Transfer to NS&M - TA SCIENCE EDUCATION	32830007	(\$80,000)	(\$84,872)
Transfer to NS&M - TA SCIENCE ED SUMMER	32830009	(\$50,000)	(\$36,050)
Transfer to DES NSM FS SCIED NTT	32830015	(\$15,000)	(\$18,816)
Transfer to HANSON CENTER	32930001	(\$139,416)	(\$159,874)
Transfer to EPPS DEANS OFFICE - OPERATING	33030015	(\$255,000)	(\$446,690)
Transfer to EPPS - RA	33030018	\$0	(\$49,440)
Transfer to EPPS PNM STUDENT ENRICHMENT	33030018	(\$6,000)	(\$7,164)
Transfer to EPPS - TA STIPEND ECON	33030026	(\$44,763)	\$0
Transfer to EPPS - TA STIPEND GIS	33030047	(\$115,463)	(\$185,400)
Transfer to EPPS - TA STIPEND POL SCI	33030047	(\$170,854)	(\$192,805)
Transfer to EPPS - TA STIPEND PNM	33030049	(\$93,000)	(\$121,045)
Transfer to EPPS - TA STIPEND IPE PPPE	33030049	(\$190,000)	(\$195,605)
Transfer to EPPS GRADUATE PROGRAM ADMIN SA		(\$157,560)	(\$323,520)
Transfer to EPPS FS - T/TT	33030060	(\$623,960)	(\$693,588)
Transfer to EPPS FS - NTT	33030061	\$0	(\$83,010)
Transfer to T/TT FACULTY SALARY RESERVE	33030001	(\$621,875)	(\$1,485,568)
Transfer to RESEARCH EXPENDITURE	34030001	\$0	(\$779,992)
Transfer to JSOM DEANS OFFICE - OPERATING	34030001	(\$670,976)	(\$456,382)
Transfer to JSOM - TA	34030000	(\$1,076,724)	(\$2,987,000)
Transfer to JSOM - STUDENT WORKER	34030011	(\$275,000)	(\$276,458)
Transfer to JSOM - TA SUMMER	34030012	(\$879,332)	(\$333,501)
Transfer to JSOM RSCH STANIMIR MARKOV	34030013	(\$7,500)	(\$10,000)
Transfer to JSOM RSCH ASHIO ALI	34030021		
Transfer to uson keen Abniy Ali	34030022	(\$5,000)	(\$10,000)

	COST CENTER	2021-2022 BUDGET	2022-2023 BUDGET
Transfer to JSOM RSCH GIL SADKA	34030023	(\$6,000)	(\$8,000)
Transfer to JSOM RSCH CHRIS LINSTEADT	34030024	(\$1,000)	(\$1,334)
Transfer to JSOM RSCH JIEYING ZHANG	34030025	(\$6,000)	(\$8,000)
Transfer to JSOM RSCH JENNIFER JOHNSCN	34030029	(\$1,000)	(\$1,334)
Transfer to JSOM RSCH NAIM OZEL	34030031	(\$7,500)	(\$10,000)
Transfer to JSOM RSCH MARIA LOUMIOTI	34030032	(\$9,000)	(\$12,000)
Transfer to JSOM RSCH MARY BETH GOODRICH	34030033	(\$1,000)	(\$1,334)
Transfer to JSOM RSCH MATT POLZE	34030034	(\$1,000)	(\$1,334)
Transfer to JSOM RSCH RAMACHANDRAN NATARAJ		(\$3,000)	(\$4,000)
Transfer to JSOM RSCH REBECCA FILES	34030036	(\$3,500)	(\$4,667)
Transfer to JSOM RSCH RICHARD BOWEN	34030037	(\$1,000)	\$0
Transfer to JSOM RSCH JOHN GAMINO	34030039	(\$1,000)	(\$1,334)
Transfer to JSOM RSCH STEVEN SOLCHER	34030040	(\$1,000)	(\$1,334)
Transfer to JSOM RSCH SURESH RADHAKRISHNAN		(\$5,000)	(\$10,000)
Transfer to JSOM RSCH SURYA JANAKIRAMAN	34030042	(\$2,000)	(\$2,667)
Transfer to JSOM RSCH TIFFANY BORTZ	34030043	(\$1,000)	(\$1,334)
Transfer to JSOM RSCH JOSEPH MAURIELLO	34030044	(\$1,000)	(\$1,334)
Transfer to JSOM RSCH UMIT GURUN	34030045	(\$8,500)	(\$20,000)
Transfer to JSOM RSCH WILLIAM CREADY	34030047	(\$7,500)	(\$10,000)
Transfer to JSOM RSCH YING HUANG	34030047	(\$8,000)	(\$10,667)
Transfer to JSOM RSCH YIBIN ZHOU	34030049	(\$4,000)	(\$5,334)
Transfer to JSOM RSCH ZHONGLAN DAI	34030050	(\$3,000)	(\$4,000)
Transfer to JSOM RSCH ALEJANDRO ZENTNER	34030051	(\$5,000)	(\$6,667)
Transfer to JSOM RSCH AMAL EL-ASHMAWI	34030052	(\$1,000)	\$0
Transfer to JSOM RSCH JEAN-MARIE MEIER	34030053	(\$7,500)	(\$10,000)
Transfer to JSOM RSCH XIAOXIAO TANG	34030054	(\$7,500)	(\$10,000)
Transfer to JSOM RSCH DAVID CORDELL	34030055	(\$2,500)	\$0
Transfer to JSOM RSCH CHRISTIAN VONDRATHEN		(\$7,500)	(\$10,000)
Transfer to JSOM RSCH DAVID SPRINGATE	34030057	(\$1,500)	\$0
Transfer to JSOM RSCH FENG ZHAO	34030058	(\$4,000)	(\$5,334)
Transfer to JSOM RSCH HAROLD ZHANG	34030061	(\$4,500)	(\$6,000)
Transfer to JSOM RSCH VIKRAM NANDA	34030063	(\$5,000)	(\$10,000)
Transfer to JSOM RSCH KELSEY WEI	34030064	(\$5,000)	(\$6,667)
Transfer to JSOM RSCH MICHAEL REBELLO	34030065	(\$5,000)	(\$10,000)
Transfer to JSOM RSCH SIMON SIEGENTHALER	34030066	(\$7,500)	(\$10,000)
Transfer to JSOM RSCH NINA BARANCHUK	34030067	(\$2,000)	(\$2,667)
Transfer to JSOM RSCH PETER LEWIN	34030067	(\$1,250)	(\$2,667)
Transfer to JSOM RSCH FETER HENTN Transfer to JSOM RSCH ROBERT KIESCHNICK	34030069	(\$4,000)	(\$5,334)
Transfer to JSOM RSCH STANLEY LIEBOWITZ	34030009	(\$5,000)	(\$10,000)
Transfer to JSOM RSCH YEXIAO XU	34030070	(\$3,500)	(\$4,667)
Transfer to JSOM RSCH ALAIN BENSOUSSAN	34030075	(\$6,248)	(\$4,667)
Transfer to JSOM RSCH AVANTI SETHI	34030075	(\$500)	
Transfer to JSOM RSCH AVANII SEIHI Transfer to JSOM RSCH ATANU LAHIRI	34030078	(\$5,000)	(\$667)
Transfer to JSOM RSCH DIVAKAR RAJAMANI	34030078	(\$1,000)	(\$6,667) (\$1,334)
Transfer to JSOM RSCH DIVARAR RAJAMANI Transfer to JSOM RSCH GANESH JANAKIRAMAN	34030079		
Transfer to JSOM RSCH GANESH JANAKIKAMAN Transfer to JSOM RSCH HARPREET SINGH		(\$3,500)	(\$10,000)
	34030082	(\$4,000)	(\$5,334)
Transfer to JSOM RSCH SHAOJIE TANG	34030083	(\$5,000)	(\$6,667)

					COST	2021-2022 BUDGET	2022-2023 BUDGET
Transfer	to	JSOM	RSCH	HUSEYIN CAVUSOGLU	34030084	(\$4,500)	(\$6,000)
Transfer	to	JSOM	RSCH	VIVEK ARORA	34030085	(\$1,000)	\$0
Transfer	to	JSOM	RSCH	JUDD BRADBURY	34030087	(\$1,000)	(\$1,334)
Transfer	to	JSOM	RSCH	ZHE ZHANG	34030088	(\$6,000)	(\$8,000)
Transfer	to	JSOM	RSCH	KANNAN RAMANATHAN	34030089	(\$1,000)	(\$1,334)
Transfer	to	JSOM	RSCH	KATHRYN STECKE	34030090	(\$7,500)	(\$10,000)
Transfer	to	JSOM	RSCH	LOU THOMPSON	34030091	(\$1,000)	(\$1,334)
Transfer	to	JSOM	RSCH	MARK THOUIN	34030092	(\$1,000)	(\$1,334)
Transfer	to	JSOM	RSCH	METIN CAKANYILDIRIM	34030093	(\$6,000)	(\$8,000)
Transfer	to	JSOM	RSCH	ATHENA ALIMIRZAEI	34030094	(\$1,000)	(\$1,334)
Transfer	to	JSOM	RSCH	MILIND DAWANDE	34030095	(\$5,000)	(\$10,000)
Transfer	to	JSOM	RSCH	OZALP OZER	34030096	(\$7,500)	(\$3,000)
Transfer	to	JSOM	RSCH	RADHA MOOKERJEE	34030098	(\$7,500)	(\$10,000)
Transfer	to	JSOM	RSCH	SHAWN ALBORZ	34030099	(\$1,500)	(\$2,000)
Transfer	to	JSOM	RSCH	SRINIVASAN RAGHUNATH	34030101	(\$5,000)	(\$10,000)
				SUMIT MAJUMDAR	34030102	(\$3,500)	(\$4,667)
Transfer	to	JSOM	RSCH	SUMIT SARKAR	34030103	(\$5,000)	(\$10,000)
				SURESH SETHI	34030104	(\$5,000)	(\$10,000)
				SYAM MENON	34030105	(\$3,500)	(\$4,667)
				VARGHESE JACOB	34030106	(\$5,000)	(\$10,000)
				VIJAY MOOKERJEE	34030107	(\$5,000)	(\$10,000)
Transfer	to	JSOM	RSCH	YOUNG RYU	34030109	(\$5,000)	(\$6,667)
				ZHIOIANG -ERIC ZHENG		(\$5,000)	(\$10,000)
				ABHIJIT BISWAS	34030111	(\$1,000)	(\$1,334)
Transfer	to	JSOM	RSCH	ALEXANDER EDSEL	34030112	(\$1,000)	(\$1,334)
				PARNEET PAHWA	34030113	(\$2,000)	(\$2,667)
Transfer	to	JSOM	RSCH	BPS MURTHI	34030115	(\$3,000)	(\$4,000)
				BRIAN RATCHFORD	34030116	(\$1,000)	(\$5,000)
Transfer					34030118	(\$2,500)	(\$3,334)
Transfer	to	JSOM	RSCH	GUIDO TIRONE	34030119	(\$1,250)	(\$1,667)
Transfer	to	JSOM	RSCH	JULIE HAYWORTH	34030120	(\$1,000)	(\$1,334)
				NANDA KUMAR	34030121	(\$4,500)	(\$6,000)
				NORRIS BRUCE	34030122	(\$5,000)	\$0
Transfer					34030123	(\$5,000)	(\$7,500)
				UPENDER SUBRAMANIAN	34030124	(\$4,000)	(\$5,334)
				JEROME GAFFORD	34030125	(\$2,000)	\$0
				CHARLIE HAZZARD	34030127	(\$500)	\$0
				CUILI OIAN	34030128	(\$8,000)	(\$10,667)
				DAVID FORD	34030129	(\$3,000)	(\$5,000)
				DIANE MCNULTY	34030129	(\$1,500)	(\$2,000)
				ERIC TSANG	34030131	(\$5,000)	(\$10,000)
				HUBERT ZYDOREK	34030132	(\$1,000)	(\$1,334)
				HABTE WOLDU	34030134	(\$1,250)	(\$1,667)
				JACK KIMZEY	34030134	(\$1,000)	(\$1,334)
				KATHRYN LOOKADOO	34030139	(\$750)	(\$1,000)
				LAURIE ZIEGLER	34030140	(\$1,250)	(\$1,667)
				LIVIA MARKOCZY	34030140	(\$4,500)	(\$6,000)
					-1000111	(74,500)	(50,000)

					COST CENTER	2021-2022 BUDGET	2022-2023 BUDGET
Transfer	+0	TROM	Decn	MADISON PEDIGO	34030142	(\$1,250)	\$0
				MARIA HASENHUTTL	34030142	(\$1,000)	(\$1,334)
				MARILYN KAPLAN	34030143	(\$2,000)	\$0
				MCCLAIN WATSON	34030145	(\$1,000)	(\$1,334)
				MIKE PENG	34030146	(\$5,000)	(\$10,000)
				BRITT BERRETT	34030147	(\$1,500)	(\$2,000)
				TOYAH MILLER	34030149	(\$6,000)	\$0
				RAJIV SHAH	34030150	(\$500)	(\$667)
				VICTORIA MCCRAEY	34030152	(\$750)	(\$1,000)
				SHEEN LEVINE	34030153	(\$5,000)	(\$6,667)
				SE'JNG-HYUN LEE	34030154	(\$8,000)	(\$10,667)
				TE'FIK DALGIC	34030155	(\$1,000)	(\$1,334)
				ZHIANG JOHN LIN	34030157	(\$4,000)	(\$5,334)
				ALEJANDRO RIVERA	34030159	(\$7,500)	(\$10,000)
				AYFER GURUN	34030160	(\$1,000)	(\$1,334)
				STEVEN XIAO	34030161	(\$7,500)	(\$10,000)
Transfer					34030162	(\$4,000)	(\$5,334)
Transfer	to	JSOM	RSCH	SANJAY JAIN	34030165	(\$5,000)	(\$10,000)
Transfer	to	JSOM	RSCH	JIANGOING CHEN	34030167	(\$8,500)	(\$11,334)
Transfer	to	JSOM	RSCH	EMILY CHOI	34030168	\$0	(\$1,667)
				AHMET SIMSEK	34030169	(\$7,500)	(\$10,000)
Transfer	to	JSOM	RSCH	SARAH MOORE	34030170	(\$750)	(\$1,750)
Transfer	to	JSOM	RSCH	LARRY CHASTEEN	34030171	(\$1,250)	(\$1,667)
Transfer	to	ENTER	NAL A	AFFAIRS	34030172	(\$180,000)	(\$100,000)
Transfer	to	JSOM	FS -	NON T/TT	34030175	\$0	(\$884,652)
Transfer	to	JSOM	RSCH	JEFF WEEKLEY	34030176	(\$3,000)	(\$4,000)
Transfer	to	JSOM	RSCH	SORA JUN	34030177	(\$15,000)	(\$30,000)
Transfer	to	JSOM	RSCH	MENG LI	34030179	(\$4,000)	\$0
Transfer	to	JSOM	RSCH	NINGZHONG LI	34030180	(\$4,000)	(\$10,667)
Transfer	to	JSOM	RSCH	YUAN ZHANG	34030181	(\$5,000)	(\$6,667)
Transfer	to	JSOM	RSCH	GARY BOLTON	34030182	(\$5,000)	(\$10,000)
Transfer	to	JSOM	RSCH	JUN LI	34030183	(\$4,000)	(\$5,333)
Transfer	to	JSOM	RSCH	RANDALL GUTTERY	34030185	(\$2,000)	(\$2,667)
Transfer	to	JSOM	RSCH	ROBERT MOLINA	34030186	(\$1,000)	(\$1,334)
Transfer	to	JSOM	RSCH	MEHMET AYVACI	34030187	(\$4,500)	(\$6,000)
Transfer	to	JSOM	RSCH	ELENA KATOK	34030188	(\$5,000)	(\$10,000)
Transfer	to	JSOM	RSCH	SONIA LEACH	34030189	(\$1,000)	(\$1,334)
Transfer	to	JSOM	RSCH	MONICA BRUSSOLO	34030190	(\$1,000)	(\$1,334)
Transfer	to	JSOM	RSCH	HOWARD DOVER	34030191	(\$2,500)	(\$3,334)
Transfer	to	JSOM	RSCH	DMITRI KUKSOV	34030192	(\$6,000)	(\$10,000)
Transfer	to	JSOM	RSCH	YING XIE	34030193	(\$5,000)	(\$6,667)
Transfer	to	JSOM	RSCH	KRISTEN LAWSON	34030194	(\$750)	\$0
Transfer	to	JSOM	RSCH	KATHY ZOLTON	34030196	(\$750)	(\$1,000)
Transfer	to	JSOM	RSCH	ROBERT WRIGHT	34030197	(\$750)	(\$1,000)
Transfer	to	JSOM	RSCH	SEMIRAMIS AMIRPOUR	34030198	(\$1,000)	(\$1,334)
Transfer	to	JSOM	RSCH	SHAWN CARRAHER	34030199	(\$1,500)	(\$2,000)
Transfer	to	JSOM	RSCH	- DENNIS PARK	34030200	(\$7,500)	(\$10,000)

					COST CENTER	2021-2022 BUDGET	2022-2023 BUDGET
Transfer	to	TSOM	DCCH	TIN YTA	34030201	(\$5,000)	(\$6,667)
					34030201	(\$7,503)	(\$10,000)
				MARGARET SMALLWOOD	34030202	(\$7,303)	(\$1,000)
				RIKI TAKEUCHI	34030203	(\$7,500)	(\$20,000)
				JEFF HICKS	34030204	(\$7,303)	(\$1,000)
				DOROTHEE HONHON	34030205	(\$5,000)	
				DAWN OWENS	34030206		(\$6,667)
				RAVI NARAYAN	34030207	(\$2,000)	(\$2,667) \$0
				KYLE HYNDMAN	34030208	(\$1,000)	
				MORAN BLUESTEIN	34030209	(\$7,500)	(\$10,000)
				LIPING MA	34030213	(\$1,000)	(\$1,334)
						(\$1,000)	(\$1,334)
				STEPHEN PEABODY	34030219	(\$2,000)	\$0
Transfer					34030221	(\$5,000)	(\$6,667)
				DANIEL RAJARATNAM	34030222	(\$1,500)	(\$2,000)
				CAROLINE REICHERT	34030224	(\$1,250)	(\$1,667)
				EDWARD MEDA	34030225	(\$1,000)	(\$2,334)
				WILLIAM HEFFLEY	34030227	(\$3,000)	(\$4,000)
				PRITHI NARASIMHAM	34030228	(\$750)	(\$1,000)
				NASSIM SOHAEE	34030229	(\$1,000)	\$0
Transfer	to	JSOM	RSCH	AMIT MEHRA	34030230	(\$7,500)	(\$10,000)
Transfer	to	JSOM	RSCH	JEFF MANZI	34030231	(\$1,000)	(\$1,334)
Transfer	to	JSOM	RSCH	KHAI XIANG CHIONG	34030234	(\$7,500)	(\$10,000)
Transfer	to	JOSM	RSCH	SHOUQIANG WANG	34030235	(\$7,500)	(\$10,000)
Transfer	to	JSOM	RSCH	REVASIDDHA KHANAPURE	34030237	(\$1,000)	(\$1,334)
Transfer	to	JSOM	FS ST	JMMER RESEARCH	34030239	\$0	(\$1,415,346)
Transfer	to	JSOM	RSCH	RAVAVIR BOSE	34030240	(\$2,000)	(\$2,667)
Transfer	to	JSOM	RSCH	JASON PARKER	34030241	(\$2,000)	(\$2,667)
Transfer	to	JSOM	RSCH	MOHAMMAD NASERI	34030242	(\$1,000)	(\$1,334)
Transfer	to	JSOM	RSCH	DAVID PARKS	34030243	(\$2,000)	(\$2,667)
Transfer	to	JSOM	DEAN	OFFICE SALARY	34030245	(\$485,781)	(\$608,613)
Transfer	to	JSOM	RSCH	AYSEGUL BILHAN	34030247	(\$1,250)	(\$1,667)
Transfer	to	JSOM	RSCH	RAMESH SUBRAMONIAM	34030248	(\$1,250)	(\$1,667)
Transfer	to	JSOM	RSCH	KHATEREH AHADI	34030249	(\$1,250)	(\$1,667)
Transfer	to	JSOM	RSCH	NEGIN AHANGAR	34030250	(\$1,250)	(\$1,667)
Transfer	to	JSOM	RSCH	BIN HU	34030251	(\$7,500)	(\$10,000)
Transfer	to	JSOM	RSCH	ANDREW FRAZELLE	34030252	(\$7,500)	(\$10,500)
Transfer	to	JSOM	RSCH	SHERVIN TEHRANI	34030253	(\$7,500)	(\$10,000)
Transfer	to	JSOM	RSCH	JOONHWI JOO	34030254	(\$7,500)	(\$10,000)
				NASER ISLAM	34030256	(\$1,250)	(\$1,667)
				SOURAV CHATTERJEE	34030257	(\$1,250)	\$0
Transfer					34030258	(\$57,720)	(\$57,720)
Transfer					34030259	(\$1,380,000)	(\$1,527,384)
				- GAURAV SHEKHAR	34030261	(\$1,250)	(\$1,667)
				- RAFAEL COPAT	34030262	(\$7,500)	(\$10,000)
				- KIRTI SINHA	34030263	(\$7,500)	(\$10,000)
				- MICHAEL HASLER	34030264	(\$8,000)	(\$10,667)
				- DUPINDERJEET KAUR	34030265	(\$1,250)	
Transfel		3 DOM	CII	LOI INDUNOUS RAOK	31030203	(91,250)	(\$1,667)

	COST CENTER	2021-2022 BUDGET	2022-2023 BUDGET
Transfer to JSOM RSCH - DANIEL SIBLEY	34030266	(\$750)	(\$1,000)
Transfer to JSOM RSCH - HONGCHANG WANG	34030267	(\$8,500)	(\$11,334)
Transfer to JSOM RSCH - TIMOTHY STEPHENS	34030268	(\$1,250)	(\$1,667)
Transfer to JSOM RSCH ASHWIN VENKATARAMAN	34030269	(\$8,500)	(\$11,334)
Transfer to JSOM RSCH - GUIHUA WANG	34030270	(\$8,500)	(\$11,334)
Transfer to JSOM RSCH - SCOTT JANKE	34030271	(\$1,250)	(\$1,667)
Transfer to JSOM RSCH - CHRISTINA BETANZOS		(\$750)	(\$1,000)
Transfer to JSOM RSCH - DAVID WIDDIFIELD Transfer to JSOM RSCH - MEA AHLBERG	34030273 34030274	(\$1,250)	(\$1,667)
Transfer to JSOM RSCH - MEA AHLBERG Transfer to JSOM RSCH - TOM HENDERSON	34030274	(\$1,000)	\$0
Transfer to JSOM RSCH - DANIEL KARNUTA	34030275	(\$1,000) (\$1,000)	(\$1,334) (\$1,334)
Transfer to JSOM RSCH - PRAKSH SHRIVASTAVA		(\$1,000)	(\$1,667)
Transfer to JSOM RSCH - KEITH THURGOCD	34030277	(\$1,250)	(\$1,667)
Transfer to JSOM RSCH - JULIE LYNCH	34030278	(\$1,250)	(\$1,667)
Transfer to MGMT FS - ACADEMIC T/TT	34030279	(\$5,896,568)	(\$8,097,818)
Transfer to JSOM FS - SUMMER SUPP	34030280	\$0	(\$294,498)
Transfer to JSOM RSCH - JEDSON PINTO	34030281	(\$8,500)	(\$11,334)
Transfer to JSOM RSCH - CHRISTOPHER MACE	34030282	(\$8,500)	(\$11,334)
Transfer to JSOM RSCH - PINGLE WANG	34030284	(\$8,500)	(\$11,334)
Transfer to JSOM RSCH - STEPHEN HAYNES	34030285	(\$1,250)	(\$1,667)
Transfer to JSOM RSCH - SHUJING SUN	34030286	(\$8,500)	(\$11,334)
Transfer to JSOM RSCH - ZIXUAN MENG	34030287	(\$8,500)	(\$11,334)
Transfer to JSOM RSCH - TONGIL KIM	34030287	(\$8,500)	(\$11,334)
Transfer to JSOM RSCH - IGNACIO RIOS	34030289	(\$8,500)	(\$11,334)
Transfer to JSOM RSCH - JASON KAUTZ	34030290	(\$8,500)	(\$11,334)
Transfer to JSOM RSCH - RASOUL RAMEZANI	34030291	(\$1,000)	(\$1,334)
Transfer to JSOM RSCH - SORAYA FATEHI	34030292	(\$8,500)	(\$11,334)
Transfer to T/TT FACULTY SALARY RESERVE	34030293	(\$1,260,680)	(\$2,452,728)
Transfer to JSOM RSCH - HIROFUMI NISHI	34030294	\$0	(\$3,842)
Transfer to JSOM RSCH - CHARLES HASEMAN	34030295	\$0	(\$667)
Transfer to JSOM RSCH - SAMIR MAMDEHUSSENE		\$0	(\$11,334)
Transfer to JSOM RSCH - JENNIFER MURRAY	34030297	\$0	(\$1,334)
Transfer to JSOM RSCH - AGNIESZKA SKUZA	34030298	\$0	(\$1,334)
Transfer to BBS - OPERATING	35030010	(\$100,000)	(\$25,374)
Transfer to BBS - TA	35030014	(\$1,439,975)	(\$1,483,174)
Transfer to BBS - TA SUMMER	35030016	(\$300,000)	(\$309,000)
Transfer to CCF - OPERATING	35030026	(\$149,263)	\$0
Transfer to BBS MARKETING	35030038	(\$5,000)	(\$5,000)
Transfer to BBS DEVELOPMENT	35030039	(\$10,000)	(\$10,000)
Transfer to BBS FS - NTT	35030040	(\$115,000)	\$0
Transfer to BBS STAFF SALARY	35030010	(\$473,176)	(\$6,032)
Transfer to BBS FS ADMIN SUPPLEMENTS	35030042	\$0	(\$28,656)
Transfer to BBS FS - SUMMER INSTRUCTION	35030074	(\$352,658)	(\$322,272)
Transfer to BBS RECRUITMENT	35030071	\$0	(\$5,000)
Transfer to BBS COLLOQUIUM	35030077	(\$12,500)	(\$7,500)
Transfer to RESEARCH SUPFORT-SASSON	35030077	(\$7,500)	(\$7,500)
Transfer to RESEARCH SUPFORT - PINKHAM	35030082	(\$10,000)	(\$10,000)
TIMINAPI	33030002	(\$10,000)	(\$10,000)

	COST	2021-2022 BUDGET	2022-2023 BUDGET
Transfer to STARTUP - SWANSON	35030085	\$0	(\$75,705)
Transfer to BBS DEAN'S DISCRETIONARY	35030089	(\$5,000)	(\$5,000)
Transfer to BBS DEAN SALARY	35030091	(\$400,000)	(\$497,540)
Transfer to T/TT FACULTY SALARY RESERVE	35030093	(\$146,468)	(\$270,235)
Transfer to NSC FS - NTT	35130001	(\$328,175)	\$0
Transfer to NSC STAFF SALARY	35130002	(\$162,575)	(\$6,032)
Transfer to NSC FS ADMIN SUPPLEMENTS	35130003	(\$12,000)	(\$28,656)
Transfer to NSC FACULTY SALARY DESIGNATED	35130005	(\$273,432)	(\$702,371)
Transfer to NSC - OPERATING	35130006	(\$54,700)	(\$25,000)
Transfer to PSY FS - NTT	35230001	(\$494,447)	\$0
Transfer to PSY STAFF SALARY	35230002	(\$179,740)	(\$6,032)
Transfer to PSY FS ADMIN SUPPLEMENTS	35230003	(\$48,000)	(\$57,312)
Transfer to PSY FACULTY SALARY DESIGNATED	35230005	(\$90,000)	(\$125,821)
Transfer to PSY - OPERATING	35230006	(\$60,962)	(\$25,000)
Transfer to SLH FS - NTT	35330001	(\$867,005)	\$0
Transfer to SLH STAFF SALARY	35330002	(\$212,500)	(\$85,451)
Transfer to SLH FS ADMIN SUPPLEMENTS	35330003	(\$18,000)	(\$68,058)
Transfer to SLH FACULTY SALARY DESIGNATED	35330005	(\$394,112)	(\$713,811)
Transfer to SLH - OPERATING	35330006	(\$41,815)	(\$25,000)
Transfer to CALLIER BENEFITS - DESIGNATED	35730003	(\$672,899)	(\$672,899)
Transfer to ACAD BRIDGE PROGRAM - DT	36030002	(\$212,529)	(\$212,678)
Transfer to IS DEANS OFFICE - OPERATING	36030004	(\$181,284)	(\$501,823)
Transfer to IS TEACH ED - OPERATING	36030005	(\$19,443)	(\$29,942)
Transfer to SCHOLAR - ABP LEADRSHP HOUSING		(\$700,000)	(\$700,530)
Transfer to IS TEACH ED FAC SALARY - NTT	36030015	(\$417,000)	(\$470,956)
Transfer to IS FS - NTT	36030016	(\$378,600)	(\$427,094)
Transfer to ECS - DEANS - OPERATING	37030004	(\$125,752)	(\$572,300)
Transfer to ECS - TA	37030004	(\$18,000)	\$0
Transfer to ECS ASSOCIATE DEAN RSH - OPER	37030009	(\$18,000)	\$0
Transfer to ECS DEAN OFF ADM SAL 37022002	37030019	(\$818,982)	(\$919,367)
Transfer to ECS FS - SUMMER 37022001	37030020	(\$443,898)	(\$1,611,590)
Transfer to ASSESSMENT 37022004	37030021	(\$91,575)	(\$133,321)
Transfer to ECS DEAN OFF SALARY 37022005	37030022	(\$679,741)	\$0
Transfer to DISTINGUISHED LECTURE SERIES	37030023	(\$7,582)	(\$100)
Transfer to ECS SCHOOL EVENTS	37030030	(\$20,000)	(\$100)
Transfer to ECS SCHOOL COMMUNICATIONS	37030031	(\$30,000)	\$0
Transfer to ECS SCHOOL DEV INITIATIVE	37030032	(\$30,250)	\$0
Transfer to STARTUP - WEI YANG	37030033	(\$20,000)	\$0
Transfer to ECS GR RECRUITMENT	37030034	(\$10,000)	(\$100)
Transfer to T/TT FACULTY SALARY RESERVE	37030037	(\$1,246,410)	(\$1,786,379)
Transfer to ECS FACULTY RECRUITMENT	37030037	\$0	(\$100)
Transfer to ECS STAFF ADVISORY GROUP	37030039	\$0	(\$100)
Transfer to DEAN ADAMS RESEARCH	37030039	(\$120,000)	(\$100)
Transfer to ECS MSE - OPERATING	37130001	(\$21,860)	\$0
Transfer to TA - MSE	37130001	(\$45,000)	\$0
Transfer to ECS MSE ADM STAFF SAL 37122003		(\$29,750)	\$0
Transfer to ECS FS - MSE ACADEMIC	37130005	\$0	(\$6,565)
Transfer to bee to Pist ACADEMIC	37130010	70	(50,505)

		COST	2021-2022 BUDGET	2022-2023 BUDGET
Transfer	to ECS FS - MSE NTT	37130013	\$0	(\$98,296)
Transfer	to ECS EE - OPERATING	37230001	(\$32,979)	\$0
Transfer	to ECS - TA EE	37230005	(\$164,536)	\$0
Transfer	to ECS EE ADM STAFF SAL 37222004	37230014	(\$22,420)	\$0
Transfer	to ECS FS - EE ACADEMIC	37230017	\$0	(\$4,212,277)
Transfer	to ECS ECE TEACHING LAB	37230019	(\$37,500)	\$0
Transfer	to ECS BM - OPERATING	37330001	(\$17,386)	\$0
Transfer	to TA - BIOENGINEERING	37330002	(\$225,000)	\$0
Transfer	to BE WET LAB CONSUMABLE SUFPLIES	37330003	(\$19,766)	\$0
Transfer	to ECS BIOMED ADM STAFF 37322002	37330007	(\$22,500)	\$0
Transfer	to ECS CS - OPERATING	37430001	(\$38,862)	\$0
Transfer	to ECS FS - CS ACADEMIC 37422001	37430006	\$0	(\$1,193,403)
Transfer	to ECS CS ADM STAFF SAL 37422003	37430008	(\$22,500)	\$0
Transfer	to ECS ME - OPERATNG	37530001	(\$34,125)	\$0
Transfer	to ECS - TA ME	37530002	(\$417,400)	\$0
Transfer	to ME MACHINE SHOP LAB CONSUMABLE	37530005	(\$37,818)	\$0
Transfer	to ME TEACHING LAB CONSUMABLE SUP	37530006	(\$32,500)	\$0
Transfer	to ECS ME ADMIN STAFF - 37522003	37530008	(\$82,000)	\$0
Transfer	to ECS FS - ME ACADEMIC 37522001	37530009	(\$618,000)	(\$813,918)
Transfer	to ECS OUGA - OPERATING	37630004	(\$7,634)	\$0
Transfer	to TA - SYSTEMS ENGINEERING	37730001	(\$76,344)	\$0
Transfer	to ECS - SE - OPERATING	37730002	(\$7,287)	\$0
Transfer	to SYSTEM ENGINEERING - 37722002	37730003	(\$167,183)	(\$878,179)
Transfer	to ATEC FS - ACADEMIC	38030001	(\$809,744)	(\$1,304,789)
Transfer	to ATEC FS - SUMMER	38030002	(\$20,000)	(\$20,000)
Transfer	to ATEC ADMINISTRATIVE SALARIES	38030003	(\$233,910)	(\$426,261)
Transfer	to ATEC - OPERATING	38030004	(\$30,159)	(\$109,872)
	to ATEC EVENTS	38030008	(\$8,900)	(\$1,000)
	to ATEC FACILITIES	38030012	(\$9,000)	(\$5,000)
Transfer	to AREA-ANIMATION AND GAMES	38030015	(\$4,200)	(\$4,200)
Transfer	to AREA-CRITICAL MEDIA STUDIES	38030016	(\$4,200)	(\$4,200)
Transfer	to AREA-DESIGN, PRODUCTION, CREAT	38030017	(\$4,200)	(\$4,200)
Transfer	to ATEC COMMS OPERATING	38030018	(\$30,000)	(\$50,000)
Transfer	to RSCH SUPP - SUNG, WENDY	38030067	(\$7,500)	\$0
	to RSCH SUPP - WU, HONG-AN	38030074	(\$5,000)	(\$5,000)
	to RSCH SUPP- LLAMAS RODRIGUEZ, J	38030075	(\$10,000)	(\$10,000)
	to ATEC RSCH, CREATIVE TECH	38030084	(\$10,000)	(\$1,000)
	to T/TT FACULTY SALARY RESERVE	38030086	(\$451,174)	(\$670,619)
	to ADA EMPLOYEE REQUEST	40030031	(\$85,000)	(\$85,000)
	to CRIMINAL BACKGROUND CHECKS	40030032	(\$150,000)	(\$150,000)
	to MISC BUILDING LEASES - DT	40030034	(\$762,568)	(\$762,568)
	to SYNERGY PARK NORTH CENTER - DT		(\$3,798,080)	(\$3,904,724)
	to AES T&F - RESIDUAL	40030200	(\$1,060,587)	\$0
	to AES FY20 T&F	40030206	(\$16,962,060)	(\$12,358,519)
	to AES FY21 T&F	40030208	(\$8,787,170)	(\$4,515,764)
	to AES FY22 T&F	40030209	(\$13,339,068)	(\$2,281,425)
Transfer	to AES FY23 T&F	40030210	\$0	(\$25,811,599)

	COST	2021-2022 BUDGET	2022-2023 BUDGET
Transfer to NATIONAL MERIT FY20 T&F	40030236	(\$2,595,836)	(\$2,509,138)
Transfer to NATIONAL MERIT FY21 T&F	40030237	(\$2,979,997)	(\$2,013,846)
Transfer to NATIONAL MERIT FY22 T&F	40030238	(\$3,942,737)	(\$2,636,964)
Transfer to NATIONAL MERIT FY23 T&F	40030239	\$0	(\$5,383,530)
Transfer to A&H TA T&F	40030250	(\$1,292,420)	\$0
Transfer to ECS TA T&F	40030253	(\$2,573,096)	(\$3,090,838)
Transfer to NS&M TA T&F	40030256	(\$4,464,295)	(\$4,647,247)
Transfer to PTK T&F	40030270	(\$474,397)	(\$474,397)
Transfer to COMET TRANSFER T&F	40030271	(\$5,063,978)	(\$5,063,978)
Transfer to AES FY18 T&F	40030479	(\$24,525)	\$0
Transfer to NATIONAL MERIT FY18 T&F	40030480	(\$14,786)	\$0
Transfer to STRATEGIC RESERVES	40030482	(\$4,000,000)	(\$4,000,000)
Transfer to AES FY19 T&F	40030512	(\$9,826,590)	(\$32,693)
Transfer to NATIONAL MERIT FY19 T&F	40030513	(\$2,151,014)	\$0
Transfer to NRUF CENTRAL HOLDING-VPR	40030600	(\$1,502,733)	(\$1,396,982)
Transfer to NRUF CENTRAL HOLDING-PROVOST	40030601	\$0	(\$4,423,776)
Transfer to HUB OPERATING	40130003	(\$5,238)	\$0
Transfer to VP BUD & FINANCE - OPERATING	40130021	\$0	(\$235,983)
Transfer to EXTERNAL AUDIT FEE	40130025	(\$5,000)	(\$5,000)
Transfer to DESIGNATED SALARIES	40130026	(\$359,414)	(\$458,587)
Transfer to CBO - OPERATING	40230001	(\$18,258)	\$0
Transfer to DESIGNATED SALARIES	40230002	(\$55,119)	(\$47,401)
Transfer to OBF CENTRAL SUPPLIES	40230003	(\$42,233)	\$0
Transfer to DEBT SERVICE - DT	41030002	(\$10,112,156)	(\$17,864,459)
Transfer to FINANCE - BANKING	41130003	(\$78,000)	(\$78,000)
Transfer to DESIGNATED SALARIES	41130011	(\$65,682)	\$0
Transfer to STAFF EDU BENEFIT SCHOLAR	43030006	(\$1,140,000)	(\$1,140,000)
Transfer to BENEFIT LOCAL 90 DAY - DT	43030008	(\$400,000)	\$0
Transfer to MERIT POOL DT-101	43030020	(\$1,024,051)	(\$1,320,491)
Transfer to MERIT POOL DT-305	43030023	(\$4,674)	(\$8,335)
Transfer to MERIT POOL DT-401	43030024	(\$320,254)	(\$459,149)
Transfer to DT - RESERVE	43030029	(\$6,100,000)	(\$6,951,640)
Transfer to BENEFITS DESIGNATED	43030030	(\$13,956,057)	(\$3,000,000)
Transfer to MERIT POOL DT-713	43030031	(\$176,252)	(\$316,199)
Transfer to FAC MGMT UNFORESEEN PROJECTS	43030051	(\$1,000,000)	(\$1,000,000)
Transfer to SALARY SAVINGS RESERVE FUND DT		(\$3,000,439)	(\$1,623,379)
Transfer to MERIT POOL DT-201	43030057	(\$37,604)	(\$18,699)
Transfer to MERIT POOL DT-811	43030058	\$0	(\$2,131)
Transfer to DESIGNATED CONTINGENCY FUNDS	43030059	\$0	(\$2,000,000)
Transfer to PENDING ALLOCATIONS	43030060	(\$1,708,500)	(\$1,758,500)
Transfer to MERIT POOL DT-615	43030062	(\$9,315)	(\$1,846)
Transfer to DESIGNATED - BUDGET	43130005	(\$221,975)	(\$254,054)
Transfer to CAMPUS MONTHLY TRAVEL FEE	44130004	(\$75,000)	(\$75,000)
Transfer to DESIGNATED SALARIES	44130006	(\$81,061)	(\$19,985)
Transfer to CONTRACT ADMINISTRATION	46130000	(\$22,575)	\$0
Transfer to PAYROLL - OPERATING	47130000	(\$42,117)	\$0
Transfer to DESIGNATED SALARIES	47130000		(\$9,997)
TIGHTOL CO DEGLORATED GARAKTED	4/130001	(\$28,056)	(156,66)

	COST CENTER	2021-2022 BUDGET	2022-2023 BUDGET
Transfer to INFO SECURITY - OPERATING	48130001	(\$303,792)	(\$304,192)
Transfer to VPFED OPERATIONS	50030013	(\$313,972)	(\$523,653)
Transfer to DESIGNATED SWEPT FUNDS	50030024	\$0	(\$260,060)
Transfer to FM BLDG MAINT - CALLIER	52030001	(\$104,023)	(\$135,023)
Transfer to FM CUSTODIAL SVC - CALLIER	52030002	(\$150,000)	(\$198,000)
Transfer to FM BLDG MAINT - CBH	52030003	(\$43,113)	(\$43,113)
Transfer to FM CUSTODIAL SVC - CBH	52030004	(\$87,000)	(\$69,000)
Transfer to FACILITIES MANAGEMENT	52030005	(\$25,000)	(\$15,000)
Transfer to FM SUPPORT SVCS	52030006	(\$66,958)	(\$47,008)
Transfer to FM ENGINEERING	52030007	(\$62,980)	(\$78,617)
Transfer to FM BLDG MAINT	52030008	(\$1,286,848)	(\$1,286,848)
Transfer to FM GROUNDS MAINTENANCE - CA	52030009	(\$5,600)	(\$5,600)
Transfer to FM KEY ACCESS	52030010	(\$104,191)	(\$104,191)
Transfer to FM CUSTODIAL SVC	52030011	(\$2,395,667)	(\$2,586,417)
Transfer to FM GROUNDS MAINITENANCE - CBH	52030012	(\$1,800)	(\$1,800)
Transfer to FM GROUNDS MAINT	52030014	(\$556,152)	(\$500,000)
Transfer to FM GARAGE	52030015	(\$4,132)	(\$4,132)
Transfer to FM EMS	52030016	(\$623,697)	(\$616,697)
Transfer to FM ENERGY - SUSTAINABILITY	52030018	(\$19,000)	(\$19,000)
Transfer to FM BSB BUILDING OPERATIONS	52030020	(\$500,000)	(\$500,000)
Transfer to FM DGAC BUILDING OPERATIONS	52030021	(\$83,738)	(\$83,738)
Transfer to FM SECURED SHRED SERVICES	52030022	(\$12,000)	(\$12,000)
Transfer to PURCHASE UTILITIES	52030100	(\$11,870,341)	(\$11,870,341)
Transfer to PURCHASE UTILITY - CALLIER	52030101	(\$270,000)	(\$270,000)
Transfer to PURCHAS UTILITY - CBH	52030102	(\$215,000)	(\$215,000)
Transfer to FM GROUNDS MAINTENANCE - BPI	52030103	(\$12,600)	(\$12,600)
Transfer to FM PURCHASED UTILITIES - BPI	52030104	(\$277,405)	(\$277,405)
Transfer to FM BUILDING MAINTENANCE - BPI	52030105	(\$60,417)	(\$45,417)
Transfer to FM CUSTODIAL SERVICES - BPI	52030106	(\$77,406)	(\$73,406)
Transfer to FM NSERL BUILDING OPERATIONS	52030107	(\$774,655)	(\$719,178)
Transfer to HR - OPERATING	55030001	(\$30,958)	(\$116,779)
Transfer to HR- LOCAL SALARIES	55030007	(\$5,200)	\$0
Transfer to POLICE - DESIGNATED	56030001	(\$211,408)	(\$211,408)
Transfer to SECURITY TECHNOLOGY	56030002	(\$100,000)	(\$100,000)
Transfer to EMC OPERATING	56030006	(\$32,000)	(\$32,000)
Transfer to LOGISTICS M &O	57030001	(\$50,058)	(\$50,126)
Transfer to PROGRAM FOR MINORS	60030003	(\$122,118)	(\$180,903)
Transfer to STUDENT AFFAIRS INST SUPPORT	60030006	(\$219,000)	(\$281,003)
Transfer to INTERNATIONAL EDUCATION	61030011	(\$232,260)	(\$552,728)
Transfer to COMET CARD OFFICE	61030011	(\$309,021)	\$0
Transfer to WELLNESS - OPERATING	61030013	(\$39,606)	(\$43,047)
TOTAL TRANSFERS		(\$224,737,478)	(\$249,620,950)
EXCESS INCOME AFTER TRANSFERS		\$16,793,629	\$12,378,992
ESTIMATED BEGINNING BALANCE		\$0	\$0

 COST
 2021-2)22
 2022-2023

 CENTER
 BUDGET
 BUDGET

 \$16,793,629
 \$12,378,992

ESTIMATED ENDING BALANCE

The university offers four year guaranteed and variable tuition plans for each freshman class. For fiscal year 2023, the four resident undergraduate student cohorts enrolled in 15 semester credit hours will pay in the range of \$275.47 to \$346.52 per hour in Designated Tuition. Supplemental designated tuition of \$50 to \$100 per semester credit hour is also assessed for undergraduate and graduates in specific courses.

THE UNIVERSITY OF TEXAS AT DALLAS 2022-2023 BUDGET FIN AID - DT SETASIDE UG

	COST	2021-2022	2022-2023
	CENTER	BUDGET	BUDGET
ESTIMATED INCOME			
Student Tuition and Fees - Revenue	43030047	\$23,944,235	\$24,164,086
TOTAL ESTIMATED INCOME		\$23,944,235	\$24,164,086
TRANSFERS			
Transfer to FIN AID - EAG UG	18030011	(\$23,944,235)	(\$24,164,086)
TOTAL TRANSFERS		(\$23,944,235)	(\$24,164,086)
EXCESS INCOME AFTER TRANSFERS		\$0	\$0
ESTIMATED BEGINNING BALANCE		\$0	\$0
ESTIMATED ENDING BALANCE		\$0	\$0

THE UNIVERSITY OF TEXAS AT DALLAS 2022-2023 BUDGET DT SET ASIDE GRADUATE

	COST	2021-2022	2022-2023
	CENTER	BUDGET	BUDGET
ESTIMATED INCOME			
Student Tuition and Fees - Revenue	43030049	\$5,241,623	\$3,792,930
TOTAL ESTIMATED INCOME		\$5,241,623	\$3,792,930
TRANSFERS			
Transfer to FIN AID - EAG GR	18030012	(\$5,241,623)	(\$3,792,930)
TOTAL TRANSFERS		(\$5,241,623)	(\$3,792,930)
EXCESS INCOME AFTER TRANSFERS		\$0	\$0
ESTIMATED BEGINNING BALANCE		\$0	\$0
ESTIMATED ENDING BALANCE		\$0	\$0

THE UNIVERSITY OF TEXAS AT DALLAS 2022-2023 BUDGET UG SUPPORT DT - ATEC

	COST	2021-2022	2022-2023
	CENTER	BUDGET	BUDGET
ESTIMATED INCOME			
Student Tuition and Fees - Revenue	43032014	\$855,914	\$948,204
TOTAL ESTIMATED INCOME		\$855,914	\$948,204
TRANSFERS			
Transfer to ATEC FS - ACADEMIC	38030001	(\$855,914)	\$0
Transfer to UG SUPPORT DI - ATEC	38032004	\$0	(\$934,221)
TOTAL TRANSFERS		(\$855,914)	(\$934,221)
EXCESS INCOME AFTER TRANSFERS		\$0	\$13,983
ESTIMATED BEGINNING BALANCE		\$0	\$0
ESTIMATED ENDING BALANCE		\$0	\$13,983

THE UNIVERSITY OF TEXAS AT DALLAS 2022-2023 BUDGET GR SUPPORT DT - BBS

	COST	2021-2022	2022-2023
	CENTER	BUDGET	BUDGET
ESTIMATED INCOME			
Student Tuition and Fees - Revenue	43032015	\$317,293	\$331,239
TOTAL ESTIMATED INCOME		\$317,293	\$331,239
TRANSFERS			
Transfer to BBS - TA	35030014	(\$317,293)	\$0
Transfer to SUPPLEMENTAL FEE RESERVES	35032001	\$0	(\$329,147)
TOTAL TRANSFERS		(\$317,293)	(\$329,147)
EXCESS INCOME AFTER TRANSFERS		\$0	\$2,092
ESTIMATED BEGINNING BALANCE		\$0	\$0
ESTIMATED ENDING BALANCE		\$0	\$2,092

THE UNIVERSITY OF TEXAS AT DALLAS 2022-2023 BUDGET UG SUPPORT DT - ECS

	COST CENTER	2021-2022 BUDGET	2022-2023 BUDGET
ESTIMATED INCOME			
Student Tuition and Fees - Revenue	43032016	\$5,759,988	\$6,743,637
TOTAL ESTIMATED INCOME		\$5,759,988	\$6,743,637
TRANSFERS			
Transfer to ECS UG DT RESV	37032002	\$0	(\$506,084)
Transfer to TA - MSE UG DT	37132001	\$0	(\$72,100)
Transfer to ECS MSE OPERATING SDT	37132003	\$0	(\$67,634)
Transfer to ECS FS - EE ACADEMIC	37230017	(\$4,025,462)	\$0
Transfer to TA - ECE UG DT	37232001	\$0	(\$1,306,198)
Transfer to ECS ECE OPERATING SDT	37232003	\$0	(\$106,740)
Transfer to ECE TEACHING LAB SDT	37232004	\$0	(\$75,000)
Transfer to TA - BE UG DT	37332001	\$0	(\$361,237)
Transfer to ECS BE OPERATING SDT	37332004	\$0	(\$58,884)
Transfer to BE WET LAB CONSUMABLES SDT	37332005	\$0	(\$38,655)
Transfer to ECS - TA CS	37430002	(\$1,734,526)	\$0
Transfer to TA - CS UG DT	37432001	\$0	(\$2,861,092)
Transfer to ECS CS OPERATING SDT	37432003	\$0	(\$100,884)
Transfer to TA - ME UG DT	37532001	\$0	(\$679,670)
Transfer to ECS ME OPERATING SDT	37532004	\$0	(\$89,134)
Transfer to ME MACHINE SHOP CONSUM SDI	37532005	\$0	(\$75,000)
Transfer to ME TEACHING LAB SDT	37532006	\$0	(\$65,000)
Transfer to ECS UG OPERATING SDT	37632001	\$0	(\$15,000)
Transfer to TA - SYSE UG DT	37732001	\$0	(\$77,874)
Transfer to ECS SYSE OPERATING SDT	37732003	\$0	(\$39,134)
TOTAL TRANSFERS		(\$5,759,988)	(\$6,595,320)
EXCESS INCOME AFTER TRANSFERS		\$0	\$148,317
ESTIMATED BEGINNING BALANCE		\$0	\$0
ESTIMATED ENDING BALANCE		\$0	\$148,317

THE UNIVERSITY OF TEXAS AT DALLAS 2022-2023 BUDGET GR SUPPORT DT - EPPS

	COST	2021-2022	2022-2023
	CENTER	BUDGET	BUDGET
ESTIMATED INCOME			
Student Tuition and Fees - Revenue	43032017	\$63,388	\$61,793
TOTAL ESTIMATED INCOME		\$63,383	\$61,793
TRANSFERS			
Transfer to EPPS - TA STIPEND ECON	33030046	(\$63,383)	\$0
Transfer to GR SUPPORT DT - EPPS	33032005	\$3	(\$61,793)
TOTAL TRANSFERS		(\$63,383)	(\$61,793)
EXCESS INCOME AFTER TRANSFERS		\$)	\$0
ESTIMATED BEGINNING BALANCE		\$3	\$0
ESTIMATED ENDING BALANCE		\$3	\$0

THE UNIVERSITY OF TEXAS AT DALLAS 2022-2023 BUDGET UG SUPPORT DT - JSOM

	COST	2021-2022	2022-2023
	CENTER	BUDGET	BUDGET
ESTIMATED INCOME			
Student Tuition and Fees - Revenue	43032018	\$5,142,043	\$5,667,316
TOTAL ESTIMATED INCOME		\$5,142,043	\$5,667,316
TRANSFERS			
Transfer to JSOM FS - ACAD TERM	34030244	(\$5,142,043)	\$0
Transfer to JSOM FS - ACAD TERM	34032012	\$0	(\$5,589,753)
TOTAL TRANSFERS		(\$5,142,043)	(\$5,589,753)
EXCESS INCOME AFTER TRANSFERS		\$0	\$77,563
ESTIMATED BEGINNING BALANCE		\$0	\$0
ESTIMATED ENDING BALANCE		\$0	\$77,563

THE UNIVERSITY OF TEXAS AT DALLAS 2022-2023 BUDGET GR SUPPORT DT - ATEC

	COST	2021-2022	2022-2023
	CENTER	BUDGET	BUDGET
ESTIMATED INCOME			
Student Tuition and Fees - Revenue	43032019	\$37,639	\$40,094
TOTAL ESTIMATED INCOME		\$37,639	\$40,094
TRANSFERS			
Transfer to ATEC FS - ACADEMIC	38030001	(\$37,639)	\$0
Transfer to GR SUPPORT DT - ATEC RESERVE	38032001	\$0	(\$921)
Transfer to GR SUPPORT DT - ATEC	38032002	\$0	(\$38,820)
TOTAL TRANSFERS		(\$37,639)	(\$39,741)
EXCESS INCOME AFTER TRANSFERS		\$)	\$353
ESTIMATED BEGINNING BALANCE		\$3	\$0
ESTIMATED ENDING BALANCE		\$)	\$353

THE UNIVERSITY OF TEXAS AT DALLAS 2022-2023 BUDGET GR SUPPORT DT - JSOM

	COST	2021-2022	2022-2023
	CENTER	BUDGET	BUDGET
ESTIMATED INCOME			
Student Tuition and Fees - Revenue	43032020	\$4,933,922	\$6,783,128
TOTAL ESTIMATED INCOME		\$4,933,922	\$6,783,128
TRANSFERS			
Transfer to JSOM - TA	34030011	(\$1,823,276)	\$0
Transfer to JSOM FS - ACAD TERM	34030244	(\$3,110,646)	\$0
Transfer to JSOM - TA SUMMER	34032009	\$0	(\$800,000)
Transfer to JSOM FS SUMMER RESERVE	34032010	\$0	(\$1,120,406)
Transfer to JSOM FS - ACAD TERM	34032011	\$0	(\$4,585,519)
TOTAL TRANSFERS		(\$4,933,922)	(\$6,505,925)
EXCESS INCOME AFTER TRANSFERS		\$0	\$277,203
ESTIMATED BEGINNING BALANCE		\$0	\$0
ESTIMATED ENDING BALANCE		\$0	\$277,203

THE UNIVERSITY OF TEXAS AT DALLAS 2022-2023 BUDGET GR SUPPORT DT - ECS

	COST	2021-2022 BUDGET	2022-2023 BUDGET
ESTIMATED INCOME	CENTER	BUDGET	BUDGET
Student Tuition and Fees - Revenue	43032021	\$1,959,500	\$3,068,939
TOTAL ESTIMATED INCOME		\$1,959,500	\$3,068,939
TRANSFERS			
Transfer to ECS GR DT RESV	37032004	\$3	(\$294,844)
Transfer to ECS DEAN OFF ADMIN SAL GR DT	37032005	\$3	(\$933,211)
Transfer to ECS DEAN OFF SALARY GR DT	37032006	\$3	(\$1,023,864)
Transfer to ECS DEAN OPERATING SDT	37032007	\$3	(\$264,329)
Transfer to ECS ASSOC DEAN RSCH OPS SDT	37032008	\$3	(\$10,000)
Transfer to ECS COMMUNICATIONS OPS SDT	37032009	\$3	(\$60,000)
Transfer to ECS DEVELOPMENT OPS SDT	37032010	\$3	(\$60,500)
Transfer to ECS IT OPERATING SDT	37032011	\$3	(\$217,626)
Transfer to ECS - TA EE	37230005	(\$647,064)	\$0
Transfer to BE BUYOUT RSCH GR SDT	37332003	\$3	(\$38,819)
Transfer to ECS - TA CS	37430002	(\$6,715)	\$0
Transfer to ECS FS - CS ACADEMIC 37422001	37430006	(\$1,305,720)	\$0
TOTAL TRANSFERS		(\$1,959,500)	(\$2,903,193)
EXCESS INCOME AFTER TRANSFERS		\$3	\$165,746
ESTIMATED BEGINNING BALANCE		\$3	\$0
ESTIMATED ENDING BALANCE		\$0	\$165,746

DT SET ASIDE - UG - ATEC REV

	COST	2021-2022 BUDGET	2022-2023 BUDGET
ESTIMATED INCOME			
Student Tuition and Fees - Revenue	43032029	\$145,696	\$161,113
TOTAL ESTIMATED INCOME		\$145,696	\$161,113
TRANSFERS			
Transfer to FIN AID - EAG - UG ATEC	18032022	(\$145,696)	(\$161,113)
TOTAL TRANSFERS		(\$145,696)	(\$161,113)
EXCESS INCOME AFTER TRANSFERS		\$0	\$0
ESTIMATED BEGINNING BALANCE		\$0	\$0
ESTIMATED ENDING BALANCE		\$0	\$0

THE UNIVERSITY OF TEXAS AT DALLAS 2022-2023 BUDGET DT SET ASIDE - UG - ECS REV

	COST	2021-2022	2022-2023
	CENTER	BUDGET	BUDGET
ESTIMATED INCOME			
Student Tuition and Fees - Revenue	43032032	\$908,329	\$1,073,079
TOTAL ESTIMATED INCOME		\$908,329	\$1,073,079
TRANSFERS			
Transfer to FIN AID - EAG - UG ECS	18032019	(\$908,329)	(\$1,073,079)
TOTAL TRANSFERS		(\$908,329)	(\$1,073,079)
EXCESS INCOME AFTER TRANSFERS		\$3	\$0
ESTIMATED BEGINNING BALANCE		\$3	\$0
ESTIMATED ENDING BALANCE		\$3	\$0

DT SET ASIDE - UG - JSOM REV

	COST	2021-2022 BUDGET	2022-2023 BUDGET
ESTIMATED INCOME Student Tuition and Fees - Revenue	43032033	\$867,151	\$950,191
TOTAL ESTIMATED INCOME	13032033	\$867,151	\$950,191
TRANSFERS		Q007,131	\$330,131
Transfer to FIN AID - EAG - UG JSOM	18032021	(\$867,151)	(\$950,191)
TOTAL TRANSFERS		(\$867,151)	(\$950,191)
EXCESS INCOME AFTER TRANSFERS		\$0 60	\$0
ESTIMATED BEGINNING BALANCE		\$0 	\$0
ESTIMATED ENDING BALANCE		\$0	\$0

DT SET ASIDE - GRAD - ECS REV

	COST	2021-2022	2022-2023
	CENTER	BUDGET	BUDGET
ESTIMATED INCOME			
Student Tuition and Fees - Revenue	43032034	\$69,515	\$101,173
TOTAL ESTIMATED INCOME		\$69,515	\$101,173
TRANSFERS			
Transfer to FIN AID - EAG - GR ECS	18032018	(\$69,515)	(\$101,173)
TOTAL TRANSFERS		(\$69,515)	(\$101,173)
EXCESS INCOME AFTER TRANSFERS		\$0	\$0
ESTIMATED BEGINNING BALANCE		\$3	\$0
ESTIMATED ENDING BALANCE		\$0	\$0

DT SET ASIDE - GRAD - JSOM REV

	COST CENTER	2021-2022 BUDGET	2022-2023 BUDGET
ESTIMATED INCOME			
Student Tuition and Fees - Revenue	43032035	\$435,316	\$461,194
TOTAL ESTIMATED INCOME		\$435,316	\$461,194
TRANSFERS			
Transfer to FIN AID - EAG - GR JSOM	18032020	(\$435,316)	(\$461,194)
TOTAL TRANSFERS		(\$435,316)	(\$461,194)
EXCESS INCOME AFTER TRANSFERS		\$0	\$0
ESTIMATED BEGINNING BALANCE		\$0	\$0
ESTIMATED ENDING BALANCE		\$0	\$0

DT SET ASIDE - GRAD - ATEC REV

	COST	2021-2022	2022-2023
	CENTER	BUDGET	BUDGET
ESTIMATED INCOME			
Student Tuition and Fees - Revenue	43032036	\$3,201	\$3,633
TOTAL ESTIMATED INCOME		\$3,201	\$3,633
TRANSFERS			
Transfer to FIN AID - EAG - GR ATEC	18032023	(\$3,20L)	(\$3,633)
TOTAL TRANSFERS		(\$3,201)	(\$3,633)
EXCESS INCOME AFTER TRANSFERS		\$)	\$0
ESTIMATED BEGINNING BALANCE		\$0	\$0
ESTIMATED ENDING BALANCE		\$3	\$0

DT SET ASIDE - GRAD - PA REV

	COST	2021-2022 BUDGET	2022-2023 BUDGET
ESTIMATED INCOME			
Student Tuition and Fees - Revenue	43032037	\$8,627	\$8,471
TOTAL ESTIMATED INCOME		\$8,627	\$8,471
TRANSFERS			
Transfer to FIN AID - EAG - GR PA	18032024	(\$8,627)	(\$8,471)
TOTAL TRANSFERS		(\$8,627)	(\$8,471)
EXCESS INCOME AFTER TRANSFERS		\$0	\$0
ESTIMATED BEGINNING BALANCE		\$0	\$0
ESTIMATED ENDING BALANCE		\$0	\$0

DT SET ASIDE - GRAD - SPAU REV

	COST	2021-2022	2022-2023
	CENTER	BUDGET	BUDGET
ESTIMATED INCOME			
Student Tuition and Fees - Revenue	43032038	\$39,417	\$42,479
TOTAL ESTIMATED INCOME		\$39,417	\$42,479
TRANSFERS			
Transfer to FIN AID - EAG - GR SPAU	18032025	(\$39,417)	(\$42,479)
TOTAL TRANSFERS		(\$39,417)	(\$42,479)
EXCESS INCOME AFTER TRANSFERS		\$0	\$0
ESTIMATED BEGINNING BALANCE		\$0	\$0
ESTIMATED ENDING BALANCE		\$0	\$0

Auxiliary Enterprises Funds



THE UNIVERSITY OF TEXAS AT DALLAS 2022-2023 BUDGET AUXILIARY EXPENSES

TRANSFERS IN (OUT)

		ESTIMATED	DIIDAMMD	TRANSFERS I	N (OUT)			
DEPARTMENT	COST CENTER	INCOME	BUDGETED	DEBT SERVICE		EXCESS	BEGINNING	ENDING
CometPrint Print Management	12049001	\$11,000	\$11,000		OTHER	INCOME	BALANCE	BALANCE
SS Fee - Multi-Cultu	17040001	\$11,000	\$716,626	\$0	\$0	\$0	\$0	\$0
SS Fee - Galerstein Gender Ctr	17040001	\$0		\$0	\$716,626	\$0	\$0	\$0
SS Fee - Mock Trial	21240001	\$0	\$164,069	\$0	\$164,069	\$0	\$0	\$0
SS Fee - Legal Mediation	21240001		\$87,844	\$0	\$87,844	\$0	\$0	\$0
SS Fee - Moot Court	21240005	\$0	\$33,011	\$0	\$33,011	\$0	\$0	\$0
IL Fee - Library Services	21543001	\$0	\$49,458	\$0	\$49,458	\$0	\$0	\$0
SS Fee - Model Un	22040001	\$20,000	\$20,000	\$0	\$0	\$0	\$0	\$0
SS Fee - Debate Comp	22140001	\$0	\$80,114	\$0	\$80,114	\$0	\$0	\$0
SS Fee - Pep Band	31040001	\$0	\$109,000	\$0	\$109,000	\$0	\$0	\$0
SS Fee - Reunion		\$0	\$28,351	\$0	\$28,351	\$0	\$0	\$0
SS Fee - Drumline	31040002	\$0	\$19,608	\$0	\$19,608	\$0	\$0	\$0
Performing Arts	31040004	\$0	\$6,639	\$0	\$6,639	\$0	\$0	\$0
SS Fee - CA EXT Lib	31246001	\$4,000	\$4,000	\$0	\$0	\$0	\$0	\$0
	35740001	\$0	\$10,475	\$0	\$10,475	\$0	\$0	\$0
Dining Hall Debt Service CC	40043003	\$0	\$0	(\$1,165,854)	\$1,165,854	\$0	\$0	\$0
Bookstore Debt Service CC	40046005	\$0	\$0	(\$189,997)	\$189,997	\$0	\$0	\$0
UTD Bookstore	40046006	\$400	\$29,900	\$0	(\$395,454)	(\$424,954)	\$424,954	\$0
Food Service	40046007	\$1,062,566	\$1,090,435	\$0	(\$572,034)	(\$599,903)	\$599,903	\$0
Vending	40046008	\$114,600	\$18,000	\$0	(\$198,038)	(\$101,438)	\$101,438	\$0
Catering Events	40046009	\$0	\$25,000	\$0	\$25,000	\$0	\$0	\$0
Technology Store	40049001	\$44,100	\$4,075	\$0	\$0	\$40,025	\$0	\$40,025
Auxiliary Assessment Main	43049001	\$0	\$0	\$0	\$1,976,795	\$1,976,795	\$0	\$1,976,795
Aux Budget Reporting	43049002	\$641,237	\$641,237	\$0	\$0	\$0	\$0	\$0
Parking Revenue - Salaries	50043004	\$0	\$641,064	\$0	\$589,000	(\$52,064)	\$52,064	\$0
Meal Plan	58043001	\$1,345,911	\$177,555	\$0	(\$1,165,854)	\$2,502	\$0	\$2,502
Auxiliary Services General	58049002	\$0	\$660,127	\$0	\$660,127	\$0	\$0	\$0
Auxiliary Marketing & Events	58049004	\$0	\$50,000	\$0	\$50,000	\$0	\$0	\$0
Transp Fee - Transp Service	58140000	\$0	\$915,110	\$0	\$915,110	\$0	\$0	\$0
Transp Fee - Revenue	58140001	\$1,150,148	\$0	\$0	(\$915,110)	\$235,038	\$0	\$235,038
P &T Lot Maintenance	58143001	\$0	\$500,114	\$0	\$500,114	\$0	\$0	\$0
Park Fee - Park Service	58143002	\$0	\$1,419,264	\$0	\$1,419,264	\$0	\$0	\$0
Park Fee - Park & Traffic Rev.	58143003	\$5,459,911	\$0	\$0	(\$5,540,368)	(\$80,457)	\$80,457	\$0
P &T Debt Service Cost Center	58143004	\$0	\$0	(\$2,777,718)	\$2,777,718	\$0	\$0	\$0
Ath Fee - Athletic Program	60040001	\$2,850,503	\$0	\$0	(\$3,056,295)	(\$205,792)	\$205,792	\$0
Student Services Building Fee	60040003	\$4,497,752	\$0	\$0	(\$3,108,723)	\$1,389,029	\$205,792	\$1,389,029
SSB Fee - Building Operations	60040004	\$0	\$180,696	\$0	\$180,696	\$0	\$0	\$1,389,029
Student Services Fee	60040005	\$12,849,595	\$0	\$0	(\$12,531,432)	\$318,163	\$0	\$318,163
SS Fee - VPSA Office	60040006	\$0	\$440,875	\$0	\$440,875	\$0	\$0	
Medical Services Fee	60040008	\$2,668,437	\$90	\$0	(\$2,194,013)	\$474,334	\$0	\$0
Recreation Facility Fee	60040010	\$4,117,377	\$0	\$0	(\$3,475,812)	\$641,565		\$474,334
Rec F Fee - AC Operations	60040011	\$0	\$885,795	(\$594,606)	\$1,480,401		\$0	\$641,565
Student Union Fee	60040014	\$3,800,509	\$0	\$0	(\$1,786,738)	\$0	\$0	\$0
SU Fee - Stu Union Bldg Oper.	60040015	\$0	\$377,789	(\$186,706)		\$2,013,771	\$0	\$2,013,771
SS Fee - Assessment	60040026	\$0	\$149,291	\$0	\$564,495	\$0	\$0	\$0
SSB Fee - Debt Service	60040030	\$0	\$149,291	(\$2,352,378)	\$149,291	\$0	\$0	\$0
Student Union Rental	60046004	\$0	\$100,000		\$2,352,378	\$0	\$0	\$0
GU Fee - Administration	61040002			\$0	\$100,000	\$0	\$0	\$0
32401011	01040002	\$0	\$1,222,243	\$0	\$1,222,243	\$0	\$0	\$0

THE UNIVERSITY OF TEXAS AT DALLAS 2022-2023 BUDGET AUXILIARY EXPENSES

TRANSFERS IN (OUT)

				TRANSFERS	IN (OUT)			
		ESTIMATED	BUDGETED	DEBT		EXCESS	BEGINNING	ENDING
DEPARTMENT	COST CENTER	INCOME	EXPENSES	SERVICE	OTHER	INCOME	BALANCE	BALANCE
SS Fee - Career Service	61040004	\$0	\$1,553,784	\$0	\$1,553,784	\$0		\$0
Med Fee - Student Council	61040006	\$0	\$2,194,013	\$0	\$2,194,013	\$(\$0
Ath Fee - Atlhletic Operations	61040008	\$0	\$2,201,705	\$0	\$2,201,705	\$0	\$0	\$0
Ath Fee - Baseball	61040009	\$0	\$95,274	\$0	\$95,274	\$0	\$0	\$0
Ath Fee - BBL MNS	61040010	\$0	\$79,071	\$0	\$79,071	\$0	\$0	\$0
Ath Fee - BBL WN	61040011	\$0	\$80,759	\$0	\$80,759	\$0	\$0	\$0
Ath Fee - C Country	61040012	\$0	\$32,340	\$0	\$32,340	\$0	\$0	\$0
Ath Fee - Golf	61040013	\$0	\$82,310	\$0	\$82,310	\$(\$0	\$0
Ath Fee - Men Soccer	61040014	\$0	\$67,993	\$0	\$67,993	\$0	\$0	\$0
Ath Fee - Women Soccer	61040015	\$0	\$68,143	\$0	\$68,143	\$(\$0	\$0
Ath Fee - Softball	61040016	\$0	\$73,730	\$0	\$73,730	\$(\$0	\$0
Ath Fee - Tennis	61040017	\$0	\$47,220	\$0	\$47,220	\$0	\$0	\$0
Ath Fee - Volleyball	61040018	\$0	\$63,470	\$0	\$63,470	\$0	\$0	\$0
SS Fee - Athletics Supplement	61040020	\$0	\$523,300	\$0	\$523,300	\$0	\$0	\$0
Rec F Fee - Field Main	61040031	\$0	\$380,551	\$0	\$380,551	\$0	\$0	\$0
SS Fee - Sports	61040032	\$0	\$460,698	\$0	\$460,698	\$(\$0	\$0
Rec F Fee - Activity Center	61040033	\$0	\$1,614,860	\$0	\$1,614,860	\$(\$0	\$0
SS Fee - Student Wellness Ctr	61040035	\$0	\$366,278	\$0	\$366,278	\$1	\$0	\$0
SS Fee - Student Government	61040037	\$0	\$295,477	\$0	\$295,477	SI	\$0	\$0
SS Fee - Dean of Student	61040038	\$0	\$893,289	\$0	\$893,289	\$1	\$0	\$0
SS Fee - Student Leadership	61040039	\$0	\$126,159	\$0	\$126,159	\$1		\$0
SS Fee - Campus Events	61040042	\$0	\$171,683	\$0	\$171,683	\$(\$0
SS Fee - Meteor Thea	61040043	\$0	\$73,752	\$0	\$73,752	\$1		\$0
SS Fee - Spirit Program	61040044	\$0	\$174,407	\$0	\$174,407	Š		\$0
SS Fee - SUAAB	61040045	\$0	\$511,171	\$0	\$511,171	\$1		\$0
SS Fee - Fraternity Sorority L	61040046	\$0	\$311,357	\$0	\$311,357	\$(\$0
SS Fee - Organization - SOF	61040047	\$0	\$407,332	\$0	\$407,332	\$(\$0
SS Fee - Mercury	61040049	\$0	\$65,416	\$0	\$65,416	\$(\$0
SS Fee - Modest Prop	61040051	\$0	\$53,638	\$0	\$53,638	Š		\$0
SS Fee - Radio UTD	61040052	\$0	\$55,280	\$0	\$55,280	\$(\$0
SS Fee - Student Media - Admin	61040053	\$0	\$257,551	\$0	\$257,551	\$(\$0
SS Fee - Student Media-UTD TV	61040054	\$0	\$47,685	\$0	\$47,685	\$(
SS Fee - Disability Service	61040055	\$0	\$4,500	\$0		\$(\$0
SSB Fee - Maintenance	61040056	\$0	\$575,649	\$0	\$4,500 \$575,649	\$(\$0
SS Fee - Stdt Health Insurance	61040057	\$0	\$1,795,302	\$0		\$(\$0
SS Fee - Child Care	61040060	\$0			\$1,795,302			\$0
SS Fee - Ctr for Stu Recovery	61040063	\$0	\$33,650	\$0	\$33,650	\$(\$0
Athletic Fee- Marketing	61040064		\$162,591	\$0	\$162,591	\$(\$0
Ath Fee-Strength & Condtioning		\$0	\$40,000	\$0	\$40,000	\$(\$0
	61040065	\$0	\$48,940	\$0	\$48,940	\$(\$0
Athletic Fee - Ath Training SS Fee- eSports	61040066	\$0	\$39,000	\$0	\$39,000	\$(\$0
	61040067	\$0	\$40,156	\$0	\$40,156	\$(\$0
Graduate Student Assembly	61040068	\$0	\$55,500	\$0	\$55,500	\$(\$0
Ath Fee - Track & Field	61040069	\$0	\$36,340	\$0	\$36,340	\$(\$0
Housing Administration	61046001	\$349,044	\$10,236,164	\$0	\$9,887,120	\$0		\$0
Advanced Ticket Sales	61046004	\$45,000	\$45,000	\$0	\$0	\$0		\$0
Lab Med Revenue	61046005	\$400,000	\$333,177	\$0	\$0	\$66,823		\$66,823
Athletic Concession Sale	61046006	\$100,000	\$33,333	\$0	(\$3,639)	\$63,028	\$0	\$63,028

THE UNIVERSITY OF TEXAS AT DALLAS 2022-2023 BUDGET AUXILIARY EXPENSES

TRANSFERS IN (OUT)

		ESTIMATED	BUDGETED	DEBT		EXCESS	BEGINNING	ENDING
DEPARTMENT	COST CENTER	INCOME	EXPENSES	SERVICE	OTHER	INCOME	BALANCE	BALANCE
Athletic Ticket Sales	61046007	\$15,000	\$13,175	\$0	\$0	\$1,825	\$0	\$1,825
Housing Debt & Operations	61046010	\$0	\$0	(\$17,155,941)	\$17,155,941	\$0	\$0	\$0
Activity Center Revenue	61046012	\$100,000	\$71,426	\$0	(\$9,475)	\$19,099	\$0	\$19,099
Athletic Sponsorships	61046019	\$160,000	\$160,000	\$0	\$0	\$0	\$0	\$0
University Village	61046031	\$19,584,678	\$3,755,090	\$0	(\$12,500,000)	\$3,329,588	\$0	\$3,329,588
University Commons	61046041	\$15,918,260	\$887,403	\$0	(\$14,169,259)	\$861,598	\$0	\$861,598
Canyon Creek Heights	61046051	\$5,402,951	\$366,434	\$0	(\$4,655,941)	\$380,576	\$0	\$380,576
Mercury Revenue	61049001	\$25,000	\$22,503	\$0	\$0	\$2,497	\$0	\$2,497
Spirit Program Revenue	61049002	\$3,500	\$2,250	\$0	\$0	\$1,250	\$0	\$1,250
Student Government Revenue	61049004	\$500	\$450	\$0	\$0	\$50	\$0	\$50
SS Fee - Student Pgm - Admin	61140001	\$0	\$203,807	\$0	\$203,807	\$0	\$0	\$0
SS Fee - New Student Program	61140002	\$0	\$614,526	\$0	\$614,526	\$0	\$0	\$0
SS Fee - Student Volunteer	61140004	\$0	\$385,412	\$0	\$385,412	\$0	\$0	\$0
SS Fee - Veteran	61140009	\$0	\$266,011	\$0	\$266,011	\$0	\$0	\$0
SS Fee - Junior Yr Experience	61140010	\$0	\$103,230	\$0	\$103,230	\$0	\$0	\$0
SS Fee - Student Aff Marketing	61140011	\$0	\$249,655	\$0	\$249,655	\$0	\$0	\$0
SS Fee - ISS Program	61140012	\$0	\$373,474	\$0	\$373,474	\$0	\$0	\$0
Conference Services	61143001	\$1,347,591	\$307,297	\$0	\$0	\$1,040,294	\$0	\$1,040,294
Resident Life Program	61146002	\$0	\$2,318,215	\$0	\$2,318,215	\$0	\$0	\$0
LLC - Living Learning Communit	61146005	\$0	\$394,917	\$0	\$394,917	\$0	\$0	\$0
Tau Sigma	61149001	\$2,500	\$2,250	\$0	\$0	\$250	\$0	\$250
Total AUXILIARY EXPENSES		\$84,092,070	\$48,275,378	(\$24,423,200)	\$0	\$11,393,492	\$1,464,608	\$12,858,100




THE UNIVERSITY OF TEXAS AT DALLAS 2022-2023 BUDGET STUDENT SERVICES FEE

	FEE	COST CENTER	2021-2022 BUDGET	2022-2023 BUDGET
ESTIMATED INCOME				
Student Services Fee	20.08	60040005	\$12,635,628	\$12,849,595
TOTAL ESTIMATED INCOME			\$12,635,628	\$12,849,595
TRANSFERS				
Transfer to SS FEE - MULTI-CULTU		17040001	(\$518,964)	(\$716,626)
Transfer to SS FEE - GALERSTEIN GENDER CT	R	17040002	(\$118,547)	(\$164,069)
Transfer to SS FEE - MOCK TRIAL		21240001	(\$77,760)	(\$87,844)
Transfer to SS FEE - LEGAL MEDIATION		21240005	(\$32,400)	(\$33,011)
Transfer to SS FEE - MOOT COURT		21240006	(\$43,400)	(\$49,458)
Transfer to SS FEE - MODEL UN		22040001	(\$70,381)	(\$80,114)
Transfer to SS FEE - DEBATE COMP		22140001	(\$107,400)	(\$109,000)
Transfer to SS FEE - PEP BAND		31040001	(\$24,031)	(\$28,351)
Transfer to SS FEE - REUNION		31040002	(\$19,600)	(\$19,608)
Transfer to SS FEE - DRUMLINE		31040004	(\$6,626)	(\$6,639)
Transfer to SS FEE - CA EXT LIB		35740001	(\$10,920)	(\$10,475)
Transfer to SS FEE - BENEFIT		43040006	(\$2,343,720)	\$0
Transfer to SS FEE - VPSA OFFICE		60040006	(\$225,800)	(\$440,875)
Transfer to SS FEE - ASSESSMENT		60040026	(\$114,975)	(\$149,291)
Transfer to SS FEE - CAREER SERVICE		61040004	(\$1,042,227)	(\$1,553,784)
Transfer to SS FEE - ATHLETICS SUPPLEMENT		61040020	(\$290,250)	(\$523,300)
Transfer to SS FEE - SPORTS		61040032	(\$1,051,941)	(\$460,698)
Transfer to SS FEE - STUDENT WELLNESS CTR		61040035	(\$255,191)	(\$366,278)
Transfer to SS FEE - STUDENT GOVERNMENT		61040037	(\$242,841)	(\$295,477)
Transfer to SS FEE - DEAN OF STUDENT		61040038	(\$578,437)	(\$893,289)
Transfer to SS FEE - STUDENT LEADERSHIP		61040039	(\$109,932)	(\$126,159)
Transfer to SS FEE - CAMPUS EVENTS		61040042	(\$171,675)	(\$171,683)
Transfer to SS FEE - METEOR THEA		61040043	(\$68,076)	(\$73,752)
Transfer to SS FEE - SPIRIT PROGRAM		61040044	(\$149,119)	(\$174,407)
Transfer to SS FEE - SUAAB		61040045	(\$458,899)	(\$511,171)
Transfer to SS FEE - FRATERNITY SORORITY	L	61040046	(\$238,638)	(\$311,357)
Transfer to SS FEE - ORGANIZATION - SOF		61040047	(\$344,591)	(\$407,332)
Transfer to SS FEE - MERCURY		61040049	(\$65,071)	(\$65,416)
Transfer to SS FEE - MODEST PROP		61040051	(\$53,500)	(\$53,638)
Transfer to SS FEE - RADIO UTD		61040052	(\$53,903)	(\$55,280)
Transfer to SS FEE - STUDENT MEDIA - ADMI	N	61040053	(\$166,193)	(\$257,551)
Transfer to SS FEE - STUDENT MEDIA-UTD TV		61040054	(\$47,490)	(\$47,685)
Transfer to SS FEE - DISABILITY SERVICE		61040055	(\$4,500)	(\$4,500)
Transfer to SS FEE - STDT HEALTH INSURANCE	E	61040057	(\$1,247,415)	(\$1,795,302)
Transfer to SS FEE - CHILD CARE		61040060	(\$33,650)	(\$33,650)
Transfer to SS FEE - CTR FOR STU RECOVERY		61040063	(\$98,009)	(\$162,591)
Transfer to SS FEE- ESPORTS		61040067	(\$40,000)	(\$40,156)
Transfer to GRADUATE STUDENT ASSEMBLY		61040068	\$0	(\$55,500)
Transfer to SS FEE - STUDENT PGM - ADMIN		61140001	(\$145,339)	(\$203,807)
Transfer to SS FEE - NEW STUDENT PROGRAM		61140002	(\$470,664)	(\$614,526)
Transfer to SS FEE - STUDENT VOLUNTEER		61140004	(\$268,037)	(\$385,412)
Transfer to SS FEE - SOYE PROGRAM		61140005	(\$18,225)	\$0

THE UNIVERSITY OF TEXAS AT DALLAS 2022-2023 BUDGET STUDENT SERVICES FEE

	COST FEE CENTER	2021-2022 BUDGET	2022-2023 BUDGET
Transfer to SS FEE - SRYE PROGRAM	61140006	(\$66,783)	\$0
Transfer to SS FEE - VETERAN	61140009	(\$169,875)	(\$266,011)
Transfer to SS FEE - JUNIOR YR EXPERIENCE	61140010	(\$13,725)	(\$103,230)
Transfer to SS FEE - STUDENT AFF MARKETING	61140011	(\$182,043)	(\$249,655)
Transfer to SS FEE - ISS PROGRAM	61140012	(\$258,673)	(\$373,474)
TOTAL TRANSFERS		(\$12,119,439)	(\$12,531,432)
EXCESS INCOME AFTER TRANSFERS		\$516,189	\$318,163
ESTIMATED BEGINNING BALANCE		\$0	\$0
ESTIMATED ENDING BALANCE		\$516,189	\$318,163



THE UNIVERSITY OF TEXAS AT DALLAS

2022-2023 BUDGET

RESTRICTED FUNDS

TRANSFERS IN (OUT)

DEPARTMENT	COST CENTER	ESTIMATED INCOME	BUDGETED EXPENSES	DEBT SERVICE	OTHER	INCOME	BEGINNING BALANCE	ENDING BALANCE
BPM Federal Sponsored Rsrch	43055002	\$44,392,318	\$44,392,318	\$0	\$0	\$0	\$0	\$0
BPM Federal Sponsored Pub Svc	43055003	\$24,208	\$24,208	\$0	\$0	\$0	\$0	\$0
BPM State Sponsored Rsrch	43056002	\$2,135,047	\$2,135,047	\$0	\$0	\$0	\$0	\$0
BPM State Sponsored Pub Svc	43056003	\$34,527	\$34,527	\$0	\$0	\$0	\$0	\$0
BPM State Sponsored Acad Supp	43056004	\$72,082	\$72,082	\$0	\$0	\$0	\$0	\$0
BPM Loc/Priv Sponsored Rsrch	43058002	\$12,334,796	\$12,334,796	\$0	\$0	\$0	\$0	\$0
BPM Loc/Priv Sponsored Pub Svc	43058003	\$44,435	\$44,435	\$0	\$0	\$0	\$0	\$0
BPM Loc/Priv Sponsored Acad Sp	43058004	\$242,713	\$242,713	\$0	\$0	\$0	\$0	\$0
22-23 Federal Pell Grant	18055075	\$33,500,000	\$33,500,000	\$0	\$0	\$0	\$0	\$0
22-23 Federal TEACH Grant	18055076	\$50,000	\$50,000	\$0	\$0	\$0	\$0	\$0
22-23 Federal SEOG	18055077	\$937,046	\$937,046	\$0	\$0	\$0	\$0	\$0
Fin Aid - FY23 Fed Wk Study CS	61055047	\$366,483	\$366,483	\$0	\$0	\$0	\$0	\$0
Fin Aid - FY23 Fed Wk Study Pr	61055048	\$1,099,451	\$1,099,451	\$0	\$0	\$0	\$0	\$0
Total RESTRICTED FUNDS - CONTRACTS	& GRANTS	\$95,233,106	\$95,233,106	\$0	\$0	\$0	\$0	\$0

SUMMARY

FEDERAL GOVERNMENT	\$80,369,506
STATE GOVERNMENT	\$2,241,656
OTHER	\$12,621,944
TOTAL	\$95,233,106



2022-2023 BUDGET

RESTRICTED FUNDS

		ESTIMATED	BUDGETED	DEBT		EXCESS	BEGINNING	ENDING
DEPARTMENT	COST CENTER	INCOME	EXPENSES	SERVICE	OTHER	INCOME	BALANCE	BALANCE
D Chair - Eugene Mcdermott	10051001	\$117,858	\$117,858	\$0	\$0	\$0	\$0	\$0
Mcdermott Landscape	10051002	\$95,139	\$95,139	\$0	\$0	\$0	\$0	\$0
D Prof - TI Alum Assocication	10051009	\$14,633	\$14,633	\$0	\$0	\$0	\$0	\$0
Presidents Leadership	10051010	\$302,510	\$302,510	\$0	\$0	\$0	\$0	\$0
EEF - Presidents Fund	10051012	\$0	\$200,000	\$0	\$200,000	\$0	\$0	\$0
EEF-Presidential/Univ Mmbrship	10051019	\$0	\$150,000	\$0	\$150,000	\$0	\$0	\$0
EEF - President Salary	10051021	\$0	\$515,160	\$0	\$515,160	\$0	\$0	\$0
EEF - Outstanding Teacher Bene	10051022	\$0	\$5,000	\$0	\$5,000	\$0	\$0	\$0
EOF-Scholar - Mcdermott Enrich	10351001	\$0	\$963,532	\$0	\$963,532	\$0	\$0	\$0
EOF - Scholar - Mcdermott Hous	10351002	\$0	\$650,000	\$0	\$650,000	\$0	\$0	\$0
EOF - McDermott Recruitment	10351003	\$0	\$200,000	\$0	\$200,000	\$0	\$0	\$0
Scholar - McDermott Income	10351004	\$2,063,532	\$0	\$0	(\$2,063,532)	\$0	\$0	\$0
EOF - McDermott Grp Activi	10351005	\$0	\$250,000	\$0	\$250,000	\$0	\$0	\$0
Wildenthal-McDermott Schl Fund	10351007	\$52,281	\$52,281	\$0	\$0	\$0	\$0	\$0
Fellow - Graduate Fund	10351008	\$1,235,404	\$1,235,404	\$0	\$0	\$0	\$0	\$0
Wildenthal-McDermott Fellow Fn	10351009	\$52,281	\$52,281	\$0	\$0	\$0	\$0	\$0
Research On The Holocaust Fro	10351010	\$54,702	\$54,702	\$0	\$0	\$0	\$0	\$0
Mcdermott Scholars and Dallas	10351011	\$50,380	\$50,380	\$0	\$0	\$0	\$0	\$0
EEF-VP COS	10351012	\$0	\$25,000	\$0	\$25,000	\$0	\$0	\$0
EEF - Staff Council - Operatin	10451002	\$0	\$76,174	\$0	\$76,174	\$0	\$0	\$0
EEF - VP Dewelopment	11051005	\$0	\$10,000	\$0	\$10,000	\$0	\$0	\$0
EEF-Ut Fund for Excellence Exp	11051007	\$0	\$75,000	\$0	\$75,000	\$0	\$0	\$0
Campus Enh - Booziotis	11051008	\$521	\$521	\$0	\$0 \$0	\$0	\$0	\$0
EEF - Official Function	11051010	\$0	\$75,000	\$0	\$75,000	\$0	\$0	\$0
EEF - Employee Services Award	11051011	\$0	\$21,000	\$0	\$21,000	\$0	\$0	
Davidson-Gundy Alumni Ctr	11051012	\$84,954	\$84,954	\$0	\$0	\$0	\$0	\$0
Accor Enhancement	11051013	\$757	\$757	\$0	\$0	\$0	\$0	\$0
Campus Enh - Mitchell	11051014	\$785	\$785	\$0	\$0	\$0	, -	\$0
Kain Memorial Fund	11051015	\$652	\$652	\$0	\$0	\$0	\$0	\$0
Campus Enh - Ritter	11051016	\$691	\$691	\$0	\$0		\$0	\$0
Campus Enh - Claudia E Tatum	11051017	\$553	\$553	\$0		\$0	\$0	\$0
Mcdermott Scholars Alumni Asso	11051017	\$2,988	\$2,988	\$0	\$0	\$0	\$0	\$0
Campus Enh - Scherry Johnson	11051010	\$590	\$590		\$0	\$0	\$0	\$0
Campus Enh - Cantrell	11051019	\$591	\$590	\$0 \$0	\$0	\$0	\$0	\$0
Campus Enh - Victor L Worsfold	11051020	\$611	\$611		\$0	\$0	\$0	\$0
Conley Campus Enhanc	11051021	\$652		\$0	\$0	\$0	\$0	\$0
Rhodes Campus Enhanc	11051022	7.00	\$652	\$0	\$0	\$0	\$0	\$0
Campus Enhancement 2	11051023	\$6,367	\$6,367	\$0	\$0	\$0	\$0	\$0
TI Founders Leadership Program		\$6,596	\$6,596	\$0	\$0	\$0	\$0	\$0
EEF - Alumni Funds	11051026	\$32,832	\$32,832	\$0	\$0	\$0	\$0	\$0
	11051027	\$0	\$50,000	\$0	\$50,000	\$0	\$0	\$0
EEF - Fresh Convocation EEF - VPIR	11051028	\$0	\$15,000	\$0	\$15,000	\$0	\$0	\$0
	12051000	\$0	\$10,000	\$0	\$10,000	\$0	\$0	\$0
EEF - VPRCE Disc	14051000	\$0	\$10,000	\$0	\$10,000	\$0	\$0	\$0
Other - L Calkin Research Fund	14051001	\$1,367	\$1,367	\$0	\$0	\$0	\$0	\$0
D Chair - E5 DEE Wyly	14551002	\$13,073	\$13,073	\$0	\$0	\$0	\$0	\$0

2022-2023 BUDGET

RESTRICTED FUNDS

		ESTIMATED		DEBT			BEGINNING	ENDING
DEPARTMENT	COST CENTER	INCOME	EXPENSES	SERVICE	OTHER	INCOME	BALANCE	BALANCE
Crystal Charity Ball	14551003	\$16,135	\$16,135	\$0	\$0	\$0	\$0	\$0
Berman Lectures	14551004	\$5,108	\$5,108	\$0	\$0	\$0	\$0	\$0
D Chair - Pickens	14551007	\$103,872	\$115,637	\$0	\$0	(\$11,765)	\$11,765	\$0
DU Chair - B Smith	14551019	\$108,650	\$108,650	\$0	\$0	\$0	\$0	\$0
DU Chair - Dee Wyly	14551021	\$241,703	\$241,703	\$0	\$0	\$0	\$0	\$0
Opp Fund - Lee Roy Jordan	14551022	\$2,665	\$2,665	\$0	\$0	\$0	\$0	\$0
Opp Fund - Daryl Johnston	14551023	\$2,665	\$2,665	\$0	\$0	\$0	\$0	\$0
Opp Fund - Buck Horn	14551024	\$3,226	\$3,226	\$0	\$0	\$0	\$0	\$0
Chair - Debbie & Jim Francis	14551025	\$26,296	\$26,296	\$0	\$0	\$0	\$0	\$0
Opp Fund - Laurie G Glasgow	14551027	\$1,109	\$1,109	\$0	\$0	\$0	\$0	\$0
Other Hamon For Veteran Suppor	14551028	\$49,378	\$49,378	\$0	\$0	\$0	\$0	\$0
Spieth Family Foundation Opp	14551029	\$2,345	\$2,345	\$0	\$0	\$0	\$0	\$0
Weddle Opp Fund for BrainHeath	14551030	\$482	\$482	\$0	\$0	\$0	\$0	\$0
EEF - Pubic Affairs DOE	16051000	\$0	\$25,000	\$0	\$25,000	\$0	\$0	\$0
EEF - Public Affairs Spons	16051001	\$0	\$25,000	\$0	\$25,000	\$0	\$0	\$0
EEF - Leg Activities	16051002	\$0	\$20,000	\$0	\$20,000	\$0	\$0	\$0
Montemayor Memorial Fund	17051003	\$824	\$824	\$0	\$0	\$0	\$0	\$0
EEF - VP Diversity	17051004	\$0	\$4,000	\$0	\$4,000	\$0	\$0	\$0
EEF - Div Fac Staff Stud Div	17051005	\$0	\$38,000	\$0	\$38,000	\$0	\$0	\$0
EEF - Military & Veteran ERG	17051009	\$0	\$1,000	\$0	\$1,000	\$0	\$0	\$0
EEF - QuTD ERG	17051010	\$0	\$1,000	\$0	\$1,000	\$0	\$0	\$0
EEF - Young Professionals ERG	17051011	\$0	\$1,000	\$0	\$1,000	\$0	\$0	\$0
EEF - Black Staff & Fac ERG	17051012	\$0	\$1,000	\$0	\$1,000	\$0	\$0	\$0
EEF - Latino Fac & Staff ERG	17051013	\$0	\$1,000	\$0	\$1,000	\$0	\$0	\$0
EEF - Women ERG	17051014	\$0	\$1,000	\$0	\$1,000	\$0	\$0	\$0
EEF - Advising ERG	17051015	\$0	\$1,000	\$0	\$1,000	\$0	\$0	\$0
Douglas Aundre Peterson Fund	17051016	\$894	\$894	\$0	\$0	\$0	\$0	\$0
EEF - Universal Access-ERG	17051017	\$0	\$1,000	\$0	\$1,000	\$0	\$0	\$0
Scholar - Lundell Textbk	18051002	\$1,951	\$1,951	\$0	\$0	\$0	\$0	\$0
Scholar - S Leavell	18051003	\$18,578	\$18,578	\$0	\$0	\$0	\$0	\$0
Scholar - Richardson Women Clb	18051004	\$1,223	\$1,223	\$0	\$0	\$0	\$0	\$0
Scholar - Greater TX Fnd Endo	18051005	\$6,366	\$6,366	\$0	\$0	\$0	\$0	\$0
Scholar - Alumni Assoc Fund	18051006	\$3,787	\$3,787	\$0	\$0	\$0	\$0	\$0
Scholar - Clark Pres	18051007	\$8,739	\$8,739	\$0	\$0	\$0	\$0	\$0
Scholar - Caddell	18051010	\$3,551	\$3,551	\$0	\$0	\$0	\$0	\$0
Scholar - Henry Memorial	18051012	\$1,431	\$1,431	\$0	\$0	\$0	\$0	\$0
Scholar - Seekri	18051015	\$740	\$740	\$0	\$0	\$0	\$0	\$0
Scholar - Robert W Best Fund	18051016	\$5,470	\$5,470	\$0	\$0	\$0	\$0	\$0
Scholar - Steunebrink	18051017	\$4,740	\$4,740	\$0	\$0	\$0	\$0	\$0
Scholar - Minnie K. Patton	18051023	\$5,026	\$5,026	\$0	\$0	\$0	\$0	\$0
EEF - VP Enrollment Mgmt	18051025	\$0	\$5,000	\$0	\$5,000	\$0	\$0	\$0
Scholar - NASIM Foundation	18051026	\$1,243	\$1,243	\$0	\$0	\$0	\$0	\$0
Scholar - Soc of Iran-American	18051027	\$1,702	\$1,702	\$0	\$0	\$0	\$0	\$0
Scholar - Morgan/Dunlop Schola	18051028	\$1,375	\$1,375	\$0	\$0	\$0	\$0	\$0
Scholar - Presidential Achieve	18051029	\$148,199	\$148,199	\$0	\$0	\$0	\$0	\$0

2022-2023 BUDGET

RESTRICTED FUNDS

DEPARTMENT	TRANSFERS IN (OUT)									
	COST CENTER	ESTIMATED INCOME	BUDGETED EXPENSES	DEBT SERVICE	OTHER	EXCESS INCOME	BEGINNING BALANCE	ENDING BALANCE		
Scholar-Hicks Memorial	18051030	\$1,362	\$1,362	\$0	\$0	\$0	\$0	\$(
Scholar - Judy and Larry Sall	18051031	\$11,455	\$11,455	\$0	\$0	\$0	\$0	\$0		
Fellowship - Ivan Sotelo	18051032	\$1,209	\$1,209	\$0	\$0	\$0	\$0	\$0		
Scholar - Moller Endowed	18051033	\$5,395	\$5,395	\$0	\$0	\$0	\$0	\$0		
Scholar/Fellow-Habibullah NED	18051035	\$4,791	\$4,791	\$0	\$0	\$0	\$0	\$0		
Keith-Huckaba Student Support	18051036	\$1,751	\$1,751	\$0	\$0	\$0	\$0	\$(
Scholar - Northwood Club	18051037	\$13,206	\$13,206	\$0	\$0	\$0	\$0	\$0		
White Emergency Program	18051038	\$12,083	\$12,083	\$0	\$0	\$0	\$0	\$0		
Scholar - HumCap STEM	18051043	\$2,088	\$2,088	\$0	\$0	\$0	\$0	\$0		
Scholar - Scott Wuensch Mem	18051046	\$6,774	\$6,774	\$0	\$0	\$0	\$0	\$0		
EEF - VP Comm	19051000	\$0	\$10,000	\$0	\$10,000	\$0	\$0	\$0		
D Chair - E0 Green MCD	21051010	\$62,735	\$62,735	\$0	\$0	\$0	\$0	\$0		
D Chair - E0 Green Sysbio 2	21051016	\$152,471	\$152,471	\$0	\$0	\$0	\$0	\$0		
Prof - E0 Green Sysbio 2	21051017	\$12,044	\$12,044	\$0	\$0	\$0	\$0	\$0		
Prof - E2 Green Sysbio 3	21051018	\$12,044	\$12,044	\$0	\$0	\$0	\$0	\$0		
Prof - E2 Green Sysbio 1	21051020	\$11,825	\$11,825	\$0	\$0	\$0	\$0	\$0		
Grn Dist Lect Series	21051021	\$17,076	\$17,076	\$0	\$0	\$0	\$0	\$0		
Scholar - Green Endw Schlar Fd	21051022	\$44,231	\$44,231	\$0	\$0	\$0	\$0	\$0		
Chair - E5 Green Sysbio 3	21051038	\$59,137	\$59,137	\$0	\$0	\$0	\$0	\$0		
Chair - E2 Green Sysbio 2	21051040	\$78,840	\$78,881	\$0	\$0	(\$41)	\$41	\$0		
EEF - X0 AA Prog Supp	21051043	\$0	\$10,000	\$0	\$10,000	\$0	\$0	\$0		
EEF - Kusch Lectures	21051044	\$0	\$5,000	\$0	\$5,000	\$0	\$0	\$0		
Scholar - Cecil Green Quasi	21051048	\$30,856	\$30,856	\$0	\$0	\$0	\$0	\$0		
Fac Fellow - Scholars Prog #5	21051049	\$14,782	\$14,782	\$0	\$0	\$0	\$0	\$0		
F Fellow - McDermott Prof #6	21051050	\$14,782	\$14,782	\$0	\$0	\$0	\$0	\$0		
F Fellow - McDermott Prof #7	21051051	\$14,782	\$14,782	\$0	\$0	\$0	\$0	\$0		
F Fellow - McDermott Prof #8	21051052	\$14,782	\$14,782	\$0	\$0	\$0	\$0	\$0		
F Fellow - McDermott Prof #9	21051054	\$14,651	\$14,651	\$0	\$0	\$0	\$0	\$0		
F Fellow - McDermott Prof #10	21051055	\$6,353	\$6,353	\$0	\$0	\$0	\$0	\$0		
Scholar - Archer Alumni	21051058	\$1,027	\$1,027	\$0	\$0	\$0	\$0	\$0		
Scholar-Carlson Scholarship QR	21051059	\$11,865	\$11,865	\$0	\$0	\$0	\$0	\$0		
Archer Center Trust Friends	21051061	\$1,895	\$1,895	\$0	\$0	\$0	\$0	\$0		
Archer Center Quasi Endowment	21051062	\$28,071	\$28,071	\$0	\$0	\$0	\$0	\$0		
Scholar - Todd M. Hill Alumni	21051063	\$562	\$562	\$0	\$0	\$0	\$0	\$0		
Funk Charitable Foundation End	21051064	\$4,650	\$4,650	\$0	\$0	\$0	\$0	\$0		
Romano Emergency Scholar Fund	21051065	\$503	\$503	\$0	\$0	\$0	\$0	\$0		
Elizabeth & James Bayless Endw	21051068	\$427	\$427	\$0	\$0	\$0	\$0	\$0		
Bjornson Endw for Archer Ctr	21051069	\$181	\$181	\$0	\$0	\$0	\$0	\$0		
Scholar - Eisenberg for Archer	21051070	\$902	\$902	\$0	\$0	\$0	\$0	\$0		
D Chair - Undergraduate	21251004	\$30,162	\$30,162	\$0	\$0	\$0	\$0	\$0		
Scholar - Pinch Undergraduate	21251005	\$13,451	\$13,451	\$0	\$0	\$0	\$0	\$0		
Opp Fund - Champagne A - PrLaw	21251012	\$2,387	\$2,387	\$0	\$0	\$0	\$0	\$0		
DU Chair - Richard R Brettell	21351001	\$155,646	\$155,646	\$0	\$0	\$0	\$0	\$0		
D Chair - E. O 'Donnell	21351002	\$51,882	\$51,882	\$0	\$0	\$0	\$0	\$0		
D Chair - E. O 'Donnell 2	21351003	\$51,882	\$51,882	\$0	\$0	\$0	\$0	\$0		

2022-2023 BUDGET

RESTRICTED FUNDS

		ESTIMATED	BUDGETED	DEBT		EXCESS	BEGINNING	ENDING	
DEPARTMENT	COST CENTER	INCOME	EXPENSES	SERVICE	OTHER	INCOME	BALANCE	BALANCE	
D Chair - E. O 'Donnell 3	21351004	\$51,882	\$51,882	\$0	\$0	\$0	\$0	\$0	
D Chair - E. O 'Donnell 4	21351005	\$51,882	\$51,882	\$0	\$0	\$0	\$0	\$0	
Fellow - Edith O 'Donnell GR	21351006	\$363,174	\$363,174	\$0	\$0	\$0	\$0	\$0	
The Edith O 'Donnell Institue	21351007	\$152,448	\$152,448	\$0	\$0	\$0	\$0	\$0	
Prof - E1 K R Cecil	21351009	\$10,312	\$10,312	\$0	\$0	\$0	\$0	\$0	
D Chair - E1 M Mcdermott	21351010	\$60,504	\$60,504	\$0	\$0	\$0	\$0	\$0	
Other R Bretell Lectureship Aw	21351012	\$103,969	\$103,969	\$0	\$0	\$0	\$0	\$0	
Trish & Richard Kurjan Fund	21351018	\$4,215	\$4,215	\$0	\$0	\$0	\$0	\$0	
Crow Museum of Asian Art Endw	21351019	\$1,141,507	\$1,069,920	(\$71,587)	\$0	\$0	\$0	\$0	
Biomedical Devices Fund	21451004	\$570,624	\$570,624	\$0	\$0	\$0	\$0	\$0	
Mclemore End Fund	21551001	\$6,994	\$6,994	\$0	\$0	\$0	\$0	\$0	
Air America Holding Fund	21551002	\$11,365	\$11,365	\$0	\$0	\$0	\$0	\$0	
Aviation Library Fund	21551003	\$49,197	\$49,197	\$0	\$0	\$0	\$0	\$0	
Jalonick Memorial Fund	21551004	\$9,096	\$9,096	\$0	\$0	\$0	\$0	\$0	
Friends Library Endw	21551005	\$1,762	\$1,762	\$0	\$0	\$0	\$0	\$0	
Philatelic Res Fund	21551006	\$35,352	\$35,352	\$0	\$0	\$0	\$0	\$0	
Doolittle Library	21551007	\$5,337	\$5,337	\$0	\$0	\$0	\$0	\$0	
Library Enhancements	21551008	\$11,626	\$11,626	\$0	\$0	\$0	\$0	\$0	
Opp Fund - Hamilton	21551009	\$2,333	\$2,333	\$0	\$0	\$0	\$0	\$0	
Opp Fund - James & J. Davilla	21551010	\$789	\$789	\$0	\$0	\$0	\$0	\$0	
Opp Fund - Jan Collmer	21551010	\$549	\$549	\$0	\$0	\$0	\$0	\$0	
Opp Fund - Judy & Larry Sall	21551012	\$862	\$862	\$0	\$0	\$0	\$0	\$0	
Opp Fund - Miriam Watson	21551013	\$1,497	\$1,497	\$0	\$0	\$0	\$0	\$0	
Madeline Safley/Clare Derey	21551014	\$1,282	\$1,282	\$0	\$0	\$0	\$0	\$0	
Twirly Birds Endowment	21551015	\$691	\$691	\$0	\$0		\$0	\$0	
McDermott Scholars Class 2017	21551018	\$899	\$899			\$0			
				\$0	\$0	\$0	\$0	\$0	
Fellow - Daniel	21651001	\$1,625	\$1,625	\$0	\$0	\$0	\$0	\$0	
Betty Gifford GR Scholar	21651002	\$14,729	\$14,729	\$0	\$0	\$0	\$0	\$0	
EEF - X0 GS Program Support	21651003	\$0	\$7,000	\$0	\$7,000	\$0	\$0	\$0	
EEF Johnson Chair Graduate Edu	21651004	\$0	\$25,000	\$0	\$25,000	\$0	\$0	\$0	
DU Chair - CVL BBS	21851001	\$152,882	\$152,882	\$0	\$0	\$0	\$0	\$0	
Booziotis Fund	21851004	\$5,557	\$5,557	\$0	\$0	\$0	\$0	\$0	
Opp Fund - Pomberg & Hammer	21851005	\$4,488	\$4,488	\$0	\$0	\$0	\$0	\$0	
EEF - Unrestricted CVL	21851006	\$0	\$5,000	\$0	\$5,000	\$0	\$0	\$0	
Other Asche Fund	21851007	\$2,228	\$2,228	\$0	\$0	\$0	\$0	\$0	
Booziotis Neuroscience Lecture	21851008	\$2,606	\$2,606	\$0	\$0	\$0	\$0	\$0	
Booziotis Public Lecture Aging	21851009	\$12,192	\$12,192	\$0	\$0	\$0	\$0	\$0	
Holocaust Library Collection	21951000	\$15,896	\$15,896	\$0	\$0	\$0	\$0	\$0	
Ackerman Ctr For Holocaust	21951001	\$109,370	\$109,370	\$0	\$0	\$0	\$0	\$0	
Einspruch Lectures	21951002	\$20,777	\$20,777	\$0	\$0	\$0	\$0	\$0	
D Chair - Hillel A. Feinberg	21951003	\$51,162	\$51,162	\$0	\$0	\$0	\$0	\$0	
Fellow - Belo	21951004	\$5,721	\$5,721	\$0	\$0	\$0	\$0	\$0	
Chair - Lewis Holo	21951005	\$34,811	\$34,811	\$0	\$0	\$0	\$0	\$0	
D Prof - Rabin	21951007	\$13,370	\$13,370	\$0	\$0	\$0	\$0	\$0	
Fellow - Mala & A. Einspruch	21951009	\$2,109	\$2,109	\$0	\$0	\$0	\$0	\$0	

2022-2023 BUDGET

RESTRICTED FUNDS

DEPARTMENT	COST CENTER	ESTIMATED INCOME	BUDGETED EXPENSES	DEBT SERVICE	OTHER	EXCESS INCOME	BEGINNING BALANCE	ENDING BALANCE
Opp Fund - Schuman-Ellman	21951010	\$985	\$985	\$0	\$0	\$0	\$0	\$(
Fellow - Mike Jacobs in Holo	21951010	\$1,823	\$1,823	\$0	\$0	\$0	\$0	\$(
Rsch Supp - Ozsvath Research	21951012	\$16,994	\$16,994	\$0	\$0	\$0	\$0	\$(
Rsch Supp - Abrams Research	21951013	\$1,331	\$1,331	\$0	\$0	\$0	\$0	\$(
Fellow - Ozsvath Post-Doc	21951013	\$5,212	\$5,212	\$0	\$0	\$0	\$0	\$(
Ackerman Center Conf and Lec	21951015	\$1,265	\$1,265	\$0	\$0	\$0	\$0	\$(
Prof - Wald Prof in Holocaust	21951016	\$4,700	\$4,700	\$0	\$0	\$0	\$0	\$(
Schwarz Endowment in Holocaust	21951017	\$1,197	\$1,197	\$0	\$0	\$0	\$0	\$(
Gundy Family Endw in Holocaust	21951018	\$2,037	\$2,037	\$0	\$0	\$0	\$0	\$(
RFTF2: Researching for future	21951019	\$538	\$538	\$0	\$0	\$0	\$0	\$(
Barnett Scholars' Conf Endowme	21951020	\$1,787	\$1,787	\$0	\$0	\$0	\$0	\$(
Max and Florence Wolens Rsch	21951021	\$4,973	\$4,973	\$0	\$0	\$0	\$0	\$(
Chair - Mirlam Lewis Barnett	21951023	\$22,108	\$22,108	\$0	\$0	\$0	\$0	\$(
Green Center Library	22051001	\$4,839	\$4,839	\$0	\$0	\$0	\$0	\$(
Thomsen Fund Honors College	22051002	\$84,067	\$84,067	\$0	\$0	\$0	\$0	\$(
Victor Worsfold Grant Program	22051003	\$2,033	\$2,033	\$0	\$0	\$0	\$0	\$(
Chair - McDermott Cook Honors	22051004	\$30,162	\$30,162	\$0	\$0	\$0	\$0	\$(
McDermott Undergraduate Resear	22051005	\$523,232	\$523,232	\$0	\$0	\$0	\$0	\$(
Clark - Memorial Fund	22051006	\$103,721	\$103,721	\$0	\$0	\$0	\$0	\$(
Scholar - Armstrong R	31051001	\$21,586	\$21,586	\$0	\$0	\$0	\$0	\$(
Lord Taylor Art Bn	31051002	\$2,012	\$2,012	\$0	\$0	\$0	\$0	\$(
Scholar - Jordan Schl Arts	31051003	\$13,556	\$13,556	\$0	\$0	\$0	\$0	\$(
Prof - E1 Rockover	31051004	\$10,171	\$10,171	\$0	\$0	\$0	\$0	\$(
Prof - El Watson	31051005	\$14,450	\$14,450	\$0	\$0	\$0	\$0	\$(
Bone Creative Writin	31051006	\$906	\$906	\$0	\$0	\$0	\$0	\$(
Chair - E1 A A MCD	31051007	\$33,080	\$33,080	\$0	\$0	\$0	\$0	\$(
Chair - E1 A H MCD	31051009	\$33,334	\$33,334	\$0	\$0	\$0	\$0	\$(
Scholar - Nelsen Writing	31051010	\$1,835	\$1,835	\$0	\$0	\$0	\$0	\$(
Prof - Cleveland	31051011	\$9,001	\$9,001	\$0	\$0	\$0	\$0	\$(
Opp Fund - In Honor Dean Kratz	31051013	\$1,414	\$1,414	\$0	\$0	\$0	\$0	\$(
Opp Fund - Eetty Bitsy Carter	31051014	\$806	\$806	\$0	\$0	\$0	\$0	\$(
Opp Fund - F.obinson S of A&H	31051015	\$2,519	\$2,519	\$0	\$0	\$0	\$0	\$(
Frank R Rossiter Book Award	31051016	\$515	\$515	\$0	\$0	\$0	\$0	\$(
Scholar - Gavin R. G. Hambly	31051017	\$4,696	\$4,696	\$0	\$0	\$0	\$0	\$(
Opp Fund - Sabine Madriguera	31051019	\$518	\$518	\$0	\$0	\$0	\$0	\$(
Opp Fund - Jelcy & C Romberg	31051027	\$503	\$503	\$0	\$0	\$0	\$0	\$(
EEF - Deans Discretionary	31051028	\$0	\$7,000	\$0	\$7,000	\$0	\$0	\$(
EEF - X1 Founders Prof	31051029	\$0	\$20,000	\$0	\$20,000	\$0	\$0	\$(
EEF - A&H Ashbel Smith 2	31051030	\$0	\$25,000	\$0	\$25,000	\$0	\$0	\$(
Wolfgang Rindler Memorial Fund	31051031	\$628	\$628	\$0	\$0	\$0	\$0	\$(
McClintock Memorial Harp Fund	31051032	\$473	\$473	\$0	\$0	\$0	\$0	\$(
D Prof - Stone	31051033	\$11,838	\$11,838	\$0	\$0	\$0	\$0	\$(
Rsch - Dennis Kratz Endw Fund	31051034	\$779	\$779	\$0	\$0	\$0	\$0	
Scholar/Fellow - Stone	31051035	\$1,588	\$1,588	\$0	\$0	\$0	\$0	\$(
Scholar & Fellow - Lambert A&H	31051036	\$2,432	\$2,432	\$0	\$0	20	20	\$0

2022-2023 BUDGET

RESTRICTED FUNDS

			DEBT		EXCESS	BEGINNING	ENDING		
DEPARTMENT	COST CENTER	INCOME	EXPENSES	SERVICE	OTHER	INCOME	BALANCE	BALANCE	
Opp - Guitar Opportunity Fund	31051038	\$939	\$939	\$0	\$0	\$0	\$0	\$0	
Comer Collection Director's Fd	31051039	\$3,595	\$3,595	\$0	\$0	\$0	\$0	\$0	
Comer Collection Lecture Fund	31051040	\$3,578	\$3,578	\$0	\$0	\$0	\$0	\$0	
Comer Collection RA Fund	31051041	\$1,354	\$1,354	\$0	\$0	\$0	\$0	\$0	
Scholar - Elterman	31051602	\$2,061	\$2,061	\$0	\$0	\$0	\$0	\$0	
A&H Scholar in Residence Prgrm	31051604	\$4,389	\$4,389	\$0	\$0	\$0	\$0	\$0	
EEF - A&H Perform Arts	31251002	\$0	\$75,000	\$0	\$75,000	\$0	\$0	\$0	
Opp Fund - Lynn & Tom Mcintire	32051001	\$1,439	\$1,439	\$0	\$0	\$0	\$0	\$0	
Opp Fund - NS&M in Honor	32051005	\$1,599	\$1,599	\$0	\$0	\$0	\$0	\$0	
Scholar - Ray Allum Math & Phy	32051006	\$586	\$586	\$0	\$0	\$0	\$0	\$0	
D Chair - In NS&M 2	32051008	\$61,153	\$61,153	\$0	\$0	\$0	\$0	\$0	
D Chair - In NS&M 1 Operating	32051009	\$61,153	\$61,153	\$0	\$0	\$0	\$0	\$0	
Opp Fund - Anvar & N Zakhidov	32051010	\$659	\$659	\$0	\$0	\$0	\$0	\$0	
Fellow - Mei Lein	32051011	\$5,999	\$5,999	\$0	\$0	\$0	\$0	\$0	
Scholar - Dr John Jagger	32051012	\$8,230	\$8,230	\$0	\$0	\$0	\$0	\$0	
Fellow -W B Hanson for Physics	32051014	\$1,243	\$1,243	\$0	\$0	\$0	\$0	\$0	
Ester & Duck Yang Scholarship	32051016	\$4,908	\$4,908	\$0	\$0	\$0	\$0	\$0	
D U Chair - Johnson	32051017	\$94,657	\$94,657	\$0	\$0	\$0	\$0	\$0	
Chair - Johnson #7	32051018	\$23,378	\$23,378	\$0	\$0	\$0	\$0	\$0	
Chair - Johnson #6	32051019	\$23,378	\$23,378	\$0	\$0	\$0	\$0	\$0	
Chair - Johnson #5	32051020	\$23,378	\$23,378	\$0	\$0	\$0	\$0	\$0	
Chair - Johnson #1	32051021	\$23,378	\$23,378	\$0	\$0	\$0	\$0	\$0	
Chair - Johnson #2	32051022	\$23,378	\$23,378	\$0	\$0	\$0	\$0	\$0	
Chair - Johnson #3	32051023	\$23,378	\$23,378	\$0	\$0	\$0	\$0	\$0	
Chair - Johnson #4	32051024	\$23,378	\$23,378	\$0	\$0	\$0	\$0	\$0	
Prof - Jack P. Mize, PhD	32051025	\$3,763	\$3,763	\$0	\$0	\$0	\$0	\$0	
Braniff Airways for Space Sci	32051029	\$469	\$469	\$0	\$0	\$0	\$0	\$0	
Scholar - Julia Van Nes	32151003	\$2,408	\$2,408	\$0	\$0	\$0	\$0	\$0	
Fellow - Excellence En 2	32151004	\$127,892	\$127,892	\$0	\$0	\$0	\$0	\$0	
Prof - E2 Lundell	32151006	\$39,689	\$39,689	\$0	\$0	\$0	\$0	\$0	
NMSI UTeach Endowment	32151009	\$53,300	\$53,300	\$0	\$0	\$0	\$0	\$0	
Excellence Res End 2	32151010	\$43,135	\$43,135	\$0	\$0	\$0	\$0	\$0	
McMechan Student	32151011	\$4,458	\$4,458	\$0	\$0	\$0	\$0	\$0	
Scholar - Moore Grad Chemistry	32251007	\$548	\$548	\$0	\$0	\$0	\$0	\$0	
D Chair - E2 Welch Chem 2	32251008	\$169,204	\$170,119	\$0	\$0	(\$915)	\$915	\$0	
D Chair - E2 Green Sysbio 1	32251009	\$125,495	\$125,495	\$0	\$0	\$0	\$0	\$0	
Prof - Sherry Chemistry	32251012	\$817	\$817	\$0	\$0	\$0	\$0	\$0	
Scholar - Dallas Gem Min Schol	32351002	\$5,531	\$5,531	\$0	\$0	\$0	\$0	\$0	
Scholar - Scales Schl Geoscien	32351003	\$2,534	\$2,534	\$0	\$0	\$0	\$0	\$0	
Scholar - Wilhelm Mem Fund	32351005	\$19,757	\$19,757	\$0	\$0	\$0	\$0	\$0	
Scholar - Urban	32351007	\$1,342	\$1,342	\$0	\$0	\$0	\$0	\$0	
Fellow - Hales	32351007	\$16,931	\$16,931	\$0	\$0	\$0	\$0	\$0	
Geoscience Program Unres	32351009	\$10,386	\$10,386	\$0	\$0	\$0	\$0	\$0	
Scholar - Oppenheim	32351003	\$1,121	\$1,121	\$0	\$0	\$0	\$0	\$0	
Scholar - Kristian Soegaard	32351012	\$1,124	\$1,124	\$0	\$0	\$0	\$0	\$0	

2022-2023 BUDGET

RESTRICTED FUNDS

DEPARTMENT	COST CENTER	ESTIMATED INCOME	BUDGETED EXPENSES	DEBT SERVICE	OTHER	EXCESS INCOME	BEGINNING BALANCE	ENDING BALANCE	
Opp Fund - Schwartz	32351014	\$2,019	\$2,019	\$0	\$0	\$0	\$0		\$0
Opp Fund - Qingming Yang	32351015	\$558	\$558	\$0	\$0	\$0	\$0		\$0
Opp Fund - Geosci Alum Energy	32351016	\$907	\$907	\$0	\$0	\$0	\$0		\$0
Richard M Mitterer Excellence	32351017	\$888	\$888	\$0	\$0	\$0	\$0		\$0
Scholar/Fellow - Brzostowski	32351018	\$1,178	\$1,178	\$0	\$0	\$0	\$0		\$0
Fac Fellow - Rutford Geo	32351019	\$3,994	\$3,994	\$0	\$0	\$0	\$0		\$0
Scholar - Carter	32351021	\$2,397	\$2,397	\$0	\$0	\$0	\$0		\$0
Fellow - Carter	32351023	\$7,191	\$7,191	\$0	\$0	\$0	\$0		\$0
Petroleum Geo Fund	32351024	\$782	\$782	\$0	\$0	\$0	\$0		\$0
Opp Fund - Gaynor	32351025	\$2,834	\$2,834	\$0	\$0	\$0	\$0		\$0
Opp Fund - Geissman Geoscience	32351026	\$596	\$596	\$0	\$0	\$0	\$0		\$0
Opp Fund - Dist Alum Awd Honor	32351028	\$624	\$624	\$0	\$0	\$0	\$0		\$0
Opp Fund - Geoclub Legacy	32351029	\$564	\$564	\$0	\$0	\$0	\$0		\$0
Opp Fund - Scott Garrick	32351025	\$510	\$510	\$0	\$0	\$0	\$0		\$0
EEF - X2 IDA Green Prof	32351031	\$0	\$29,850	\$0	\$25,000	(\$4,850)	\$4,850		\$0
Fellow - Carter Masters Fund	32351032	\$1,699	\$1,699	\$0	\$25,000	\$0	\$4,650		\$0
Roy Clowes Mem Fund	32551033	\$743	\$743	\$0	\$0				,
Scholar - Harris Memorial Fund	32551013	\$1,972				\$0	\$0		\$0
			\$1,972	\$0	\$0	\$0	\$0		\$0
D Chair - EO Green Sysbio 3	32551015	\$125,495	\$125,495	\$0	\$0	\$0	\$0		\$0
D Chair - E2 Welch Chem 1	32651004	\$164,056	\$164,056	\$0	\$0	\$0	\$0		\$0
Scholar - Macdiarmid	32651005	\$2,811	\$2,811	\$0	\$0	\$0	\$0		\$0
Margie Renfrow Scholarship Fun	32751006	\$2,630	\$2,630	\$0	\$0	\$0	\$0		\$0
Fellow - Min Li and Dora S Lee	32751007	\$2,539	\$2,539	\$0	\$0	\$0	\$0		\$0
Scholar - UTH GR TX Foundation	32851003	\$8,673	\$8,673	\$0	\$0	\$0	\$0		\$0
Hamon Charitable UTeach	32851004	\$19,546	\$19,546	\$0	\$0	\$0	\$0		\$0
TI Foundation UTeach Dallas	32851005	\$8,282	\$8,282	\$0	\$0	\$0	\$0		\$0
6th Tellabs - Endowment	32851006	\$5,108	\$5,108	\$0	\$0	\$0	\$0		\$0
Opp Fund - Drake Science/Math	32851008	\$652	\$652	\$0	\$0	\$0	\$0		\$0
UTeach	32851009	\$15,770	\$15,770	\$0	\$0	\$0	\$0		\$0
William B Hanson Student Suppo	32951007	\$570	\$570	\$0	\$0	\$0	\$0		\$0
Scholar - Shukla Memorial Fund	33051001	\$3,545	\$3,545	\$0	\$0	\$0	\$0		\$0
Scholar - Hoch	33051002	\$1,490	\$1,490	\$0	\$0	\$0	\$0		\$0
Prof - X3 Shukla	33051003	\$7,806	\$7,806	\$0	\$0	\$0	\$0		\$0
Scholar - Kain	33051004	\$1,781	\$1,781	\$0	\$0	\$0	\$0		\$0
Scholar - Charles C Mckinney	33051006	\$12,498	\$12,498	\$0	\$0	\$0	\$0		\$0
Scholar - Parson	33051007	\$1,138	\$1,138	\$0	\$0	\$0	\$0		\$0
Prof - X3 Kain	33051008	\$8,966	\$8,966	\$0	\$0	\$0	\$0		\$0
Scholar - Rita Mae Kelly	33051009	\$1,054	\$1,054	\$0	\$0	\$0	\$0		\$0
Scholar - Terry Leaders	33051010	\$3,146	\$3,146	\$0	\$0	\$0	\$0		\$0
Scholar - Fred Hill Endowment	33051011	\$11,600	\$11,600	\$0	\$0	\$0	\$0		
Fellow - Keith Lankford Taylor	33051011	\$2,741	\$2,741	\$0	\$0	\$0	\$0		\$0
Prof - Robert E Holmes Jr	33051017	\$5,119	\$5,119	\$0	\$0	\$0			\$0
EEF - X3 Berkner Prof	33051017	\$0					\$0		\$0
EEF - X3 Prog Supp			\$25,000	\$0	\$25,000	\$0	\$0		\$0
EEF - X3 A Smith Prof 2	33051019	\$0	\$7,000	\$0	\$7,000	\$0	\$0		\$0
PPE - VO W SHITCH LLOI Z	33051021	\$0	\$25,000	\$0	\$25,000	\$0	\$0		\$0

2022-2023 BUDGET

RESTRICTED FUNDS

		ESTIMATED	BUDGETED	DEBT		EXCESS	BEGINNING	ENDING	
DEPARTMENT	COST CENTER	INCOME	EXPENSES	SERVICE	OTHER	INCOME	BALANCE	BALANCE	
EEF - Ashbel Smith GIS #2	33051022	\$0	\$25,000	\$0	\$25,000	\$0	\$0	\$0	
EEF-Ashbel Smith Economics #1	33051023	\$0	\$25,000	\$0	\$25,000	\$0	\$0	\$0	
EEF - Shukla Prof	33051024	\$0	\$25,000	\$0	\$25,000	\$0	\$0	\$0	
Scholar - McLovin Scholarship	33051027	\$1,228	\$1,228	\$0	\$0	\$0	\$0	\$0	
Opp Fund-Jessica&Bradley Watts	33051028	\$450	\$450	\$0	\$0	\$0	\$0	\$0	
Scott International Experience	33051029	\$469	\$469	\$0	\$0	\$0	\$0	\$0	
Felllow - Douglas J. Watson	33051032	\$1,474	\$1,474	\$0	\$0	\$0	\$0	\$0	
Student Sup - Doug Kiel Fund	33051033	\$476	\$476	\$0	\$0	\$0	\$0	\$0	
Other - Pay It Forward Fund	33051034	\$428	\$428	\$0	\$0	\$0	\$0	\$0	
Opp Fund - School of EPPS	33051036	\$460	\$460	\$0	\$0	\$0	\$0	\$0	
Chair - E4 Caruth	34051001	\$74,424	\$74,424	\$0	\$0	\$0	\$0	\$0	
Chair - E4 E Mcdermott	34051002	\$105,131	\$105,131	\$0	\$0	\$0	\$0	\$0	
Scholar - A L Bass	34051003	\$1,960	\$1,960	\$0	\$0	\$0	\$0	\$0	
Scholar - Business Navigators	34051004	\$4,288	\$4,288	\$0	\$0	\$0	\$0	\$0	
Prof - E4 World Salute	34051005	\$13,944	\$13,944	\$0	\$0	\$0	\$0	\$0	
Scholar - Jefflyn Endowment	34051006	\$1,117	\$1,117	\$0	\$0-	\$0	\$0	\$0	
Scholar - Guisinger Intl	34051007	\$1,348	\$1,348	\$0	\$0	\$0	\$0	\$0	
Scholar - Springate	34051008	\$1,329	\$1,329	\$0	\$0	\$0	\$0	\$0	
Prof - Enthoven	34051009	\$20,862	\$20,862	\$0	\$0	\$0	\$0	\$0	
Chair - Jindal School Advisory	34051010	\$28,661	\$28,661	\$0	\$0	\$0	\$0	\$0	
Chair - Lars Magnus Ericsson	34051011	\$27,417	\$27,417	\$0	\$0	\$0	\$0	\$0	
D Prof - Nash	34051012	\$15,221	\$15,221	\$0	\$0	\$0	\$0	\$0	
Chair - Davidson Inf. System	34051013	\$43,645	\$43,645	\$0	\$0	\$0	\$0	\$0	
Chair - X4 Davidson Oper Mgmt	34051014	\$43,645	\$43,645	\$0	\$0	\$0	\$0	\$0	
Chair - X4 Davidson Accounting	34051015	\$43,645	\$43,645	\$0	\$0	\$0	\$0	\$0	
Chair - X4 Davidson Marketing	34051016	\$43,645	\$43,645	\$0	\$0	\$0	\$0	\$0	
Morris Hite Center	34051017	\$148,207	\$148,207	\$0	\$0	\$0	\$0	\$0	
Chair - E4 Cecil Ethics	34051018	\$57,875	\$57,875	\$0	\$0	\$0	\$0	\$0	
Center for Internal Auditing	34051019	\$65,175	\$65,175	\$0	\$0	\$0	\$0	\$0	
Scholar-Debjyoti & Roshni Gosw	34051020	\$2,072	\$2,072	\$0	\$0	\$0	\$0	\$0	
Opp Fund - Robert & G Hewlett	34051021	\$763	\$763	\$0	\$0	\$0	\$0	\$0	
Scholar - Steven W Lyle	34051022	\$687	\$687	\$0	\$0	\$0	\$0	\$0	
Scholar - EMBA Class of 2011	34051023	\$1,825	\$1,825	\$0	\$0	\$0	\$0	\$0	
Fellow - OP Jindal Graduate	34051024	\$167,885	\$167,885	\$0	\$0	\$0	\$0	\$0	
Chair - OP Jindal 2	34051025	\$54,830	\$54,830	\$0	\$0	\$0	\$0	\$0	
Chair - OP Jindal 1	34051026	\$57,435	\$57,435	\$0	\$0	\$0	\$0	\$0	
Fellow - Davidson Graduate	34051027	\$201,234	\$201,234	\$0	\$0	\$0	\$0	\$0	
Scholar - HilltopSecurities	34051029	\$1,445	\$1,445	\$0	\$0	\$0	\$0	\$0	
Scholar - K & H Al-Tabatabaie	34051031	\$1,823	\$1,823	\$0	\$0	\$0	\$0	\$0	
Chair - OP Jindal 3	34051032	\$55,622	\$55,622	\$0	\$0	\$0	\$0	\$0	
Chair - OP Jindal 4	34051033	\$62,474	\$62,474	\$0	\$0	\$0	\$0	\$0	
Sch/Fellow - David L Holmberg	34051034	\$5,502	\$5,502	\$0	\$0	\$0	\$0	\$0	
Opp Fund - Prof Guttery R. Re	34051035	\$559	\$559	\$0	\$0	\$0	\$0	\$0	
Prof - Constantine Konstance	34051036	\$14,973	\$14,973	\$0	\$0	\$0	\$0	\$0	
Fellow - Lars Magnus Ericsson	34051039	\$10,291	\$10,291	\$0	\$0	\$0	\$0	\$0	

2022-2023 BUDGET

RESTRICTED FUNDS

		ESTIMATED	BUDGETED	DEBT		EXCESS	BEGINNING	ENDING	
DEPARTMENT	COST CENTER	INCOME	EXPENSES	SERVICE	OTHER	INCOME	BALANCE	BALANCE	
Scholar - Lars Magnus Ericsson	34051040	\$3,439	\$3,439	\$0	\$0	\$0	\$0	\$0	
Lars Magnus Ericsson for IIE	34051042	\$2,761	\$2,761	\$0	\$0	\$0	\$0	\$0	
Scholar - Tom James Co	34051043	\$1,239	\$1,239	\$0	\$0	\$0	\$0	\$0	
Opp Fund - Kevin & Cristi Ryan	34051044	\$899	\$899	\$0	\$0	\$0	\$0	\$0	
Opp Fund - Clint & Lacy Miller	34051046	\$1,310	\$1,310	\$0	\$0	\$0	\$0	\$0	
Fellow - Saboowala Graduate	34051047	\$712	\$712	\$0	\$0	\$0	\$0	\$0	
Fellow- Rashmi Malhan Memorial	34051048	\$1,242	\$1,242	\$0	\$0	\$0	\$0	\$0	
Opp Fund - Roy C Snodgrass Iv	34051050	\$1,767	\$1,767	\$0	\$0	\$0	\$0	\$0	
Opp Fund - Lennox	34051051	\$2,807	\$2,807	\$0	\$0	\$0	\$0	\$0	
Scholar - Intel Scholarship	34051052	\$1,231	\$1,231	\$0	\$0	\$0	\$0	\$0	
Fellow - Hicks Faculty	34051053	\$5,569	\$5,569	\$0	\$0	\$0	\$0	\$0	
Opp Fund - Ed Pavese	34051054	\$1,098	\$1,098	\$0	\$0	\$0	\$0	\$0	
Opp Fund - Henry Schein Dental	34051055	\$829	\$829	\$0	\$0	\$0	\$0	\$0	
Scholar - Angelica Barriga	34051056	\$4,250	\$4,250	\$0	\$0	\$0	\$0	\$0	
Naveen Jindal Inst Indo-Americ	34051057	\$80,725	\$80,725	\$0	\$0	\$0	\$0	\$0	
D Prof - Dr Joseph Picken IIE	34051059	\$21,644	\$21,644	\$0	\$0	\$0	\$0	\$0	
Opp Fund - Wyly Family in IEE	34051060	\$13,114	\$13,114	\$0	\$0	\$0	\$0	\$0	
Opp Fund - Edgington Family	34051061	\$544	\$544	\$0	\$0	\$0	\$0	\$0	
Opp Fund - International Mgmt	34051062	\$1,779	\$1,779	\$0	\$0	\$0	\$0	\$0	
Fellow - Mathew & Gracey Jacob	34051063	\$1,226	\$1,226	\$0	\$0	\$0	\$0	\$0	
Scholar - Ebby Halliday Fund	34051064	\$3,425	\$3,425	\$0	\$0	\$0	\$0	\$0	
Opp Fund - Deb & George Carter	34051067	\$1,049	\$1,049	\$0	\$0	\$0	\$0	\$0	
Scholar - Texas Capital Bank	34051068	\$1,825	\$1,825	\$0	\$0	\$0	\$0	\$0	
Naveen Jindal Sustaining Excel	34051069	\$306,282	\$306,282	\$0	\$0	\$0	\$0	\$0	
Opp Fund - Paycom	34051070	\$2,257	\$2,257	\$0	\$0	\$0	\$0	\$0	
Scholar - Gary L Tillett	34051071	\$2,709	\$2,709	\$0	\$0	\$0	\$0	\$0	
Opp Fund - PGC for Acctg	34051072	\$1,147	\$1,147	\$0	\$0	\$0	\$0	\$0	
Fellow - Ansira Marketing Ex	34051073	\$1,308	\$1,308	\$0	\$0	\$0	\$0	\$0	
Scholar - Ryan	34051073	\$2,977	\$2,977	\$0	\$0	\$0	\$0	\$0	
Stu Award Quinn Veterans	34051075	\$2,730	\$2,730	\$0	\$0	\$0	\$0	\$0	
Scholar Brierley Marketing	34051076	\$2,349	\$2,349	\$0	\$0	\$0	\$0	\$0	
Bass Scholarship	34051077	\$1,215	\$1,215	\$0	\$0	\$0	\$0	\$0	
Fellow- Jasper Arnold III EMBA	34051077	\$1,213	\$1,120	\$0	\$0	\$0	\$0	\$0	
Opp Fund - Meade Monger 95	34051078	\$1,632	\$1,632	\$0	\$0	\$0	\$0		
Fellow - MXM Analytics	34051079	\$1,832	\$1,317	\$0	\$0			\$0	
Scholar - CoreNet Global-North	34051080	\$5,433	\$5,433	\$0	\$0	\$0	\$0	\$0	
		•				\$0	\$0	\$0	
EEF - X4 A Smith Prof 1	34051083	\$0	\$25,000	\$0	\$25,000	\$0	\$0	\$0	
EEF - X4 A Smith Prof 3	34051084	\$0	\$25,000	\$0	\$25,000	\$0	\$0	\$0	
EEF - X4 A Smith Prof 2	34051085	\$0	\$25,000	\$0	\$25,000	\$0	\$0	\$0	
EEF - X4 A Smith Prof 4	34051086	\$0	\$25,000	\$0	\$25,000	\$0	\$0	\$0	
EEF - X4 A Smith Prof 5	34051087	\$0	\$25,000	\$0	\$25,000	\$0	\$0	\$0	
EEF - X4 A Smith Prof 6	34051088	\$0	\$25,000	\$0	\$25,000	\$0	\$0	\$0	
EEF - X4 A Smith Prof 7	34051089	\$0	\$25,000	\$0	\$25,000	\$0	\$0	\$0	
EEF - X4 A Smith Prof 8	34051090	\$0	\$25,000	\$0	\$25,000	\$0	\$0	\$0	
Fellow - Salamasick IT Auditor	34051091	\$5,953	\$5 , 953	\$0	\$0	\$0	\$0	\$0	

2022-2023 BUDGET

RESTRICTED FUNDS

		ESTIMATED	BUDGETED	DEBT		EXCESS	BEGINNING	ENDING	
DEPARTMENT	COST CENTER	INCOME	EXPENSES	SERVICE	OTHER	INCOME	BALANCE	BALANCE	
D Prof- Ashok & Monica Mago	34051092	\$16,100	\$16,100	\$0	\$0	\$0	\$0	\$0	
Scholar - Bate Family	34051093	\$1,333	\$1,333	\$0	\$0	\$0	\$0	\$0	
Opp Fund - Enterprise Holdings	34051094	\$1,827	\$1,827	\$0	\$0	\$0	\$0	\$0	
Scholar - Liberty Mutual	34051096	\$1,819	\$1,819	\$0	\$0	\$0	\$0	\$0	
Prof - McCracken	34051097	\$7,772	\$7,772	\$0	\$0	\$0	\$0	\$0	
Fellow - Desai Family	34051098	\$1,365	\$1,365	\$0	\$0	\$0	\$0	\$0	
OPP Fund - GTN Tech Staff	34051099	\$2,503	\$2,503	\$0	\$0	\$0	\$0	\$0	
Opp Fund - Capital One IIE	34051100	\$5,683	\$5,683	\$0	\$0	\$0	\$0	\$0	
Opp Fund - Higginbotham	34051101	\$536	\$536	\$0	\$0	\$0	\$0	\$0	
DProf - M Redeker	34051102	\$13,395	\$13,395	\$0	\$0	\$0	\$0	\$0	
Scholar Mesa EMBA	34051103	\$2,338	\$2,338	\$0	\$0	\$0	\$0	\$0	
Fellow - BPS Murthi Fellowship	34051104	\$1,339	\$1,339	\$0	\$0	\$0	\$0	\$0	
Scholar - Chinese Leadership	34051106	\$1,376	\$1,376	\$0	\$0	\$0	\$0	\$0	
Fellow - Van Wagner Health	34051107	\$13,917	\$13,917	\$0	\$0	\$0	\$0	\$0	
Opp Fund CH Robinson Fund	34051108	\$1,012	\$1,012	\$0	\$0	\$0	\$0	\$0	
Scholar - State Farm Scholar	34051109	\$7,074	\$7,074	\$0	\$0	\$0	\$0	\$0	
Hewlett-Packard Enterprise Opp	34051110	\$4,187	\$4,187	\$0	\$0	\$0	\$0	\$0	
North American Plastics Opp Fd	34051111	\$521	\$521	\$0	\$0	\$0	\$0	\$0	
Gigi Edwards Bryant Scholarshi	34051113	\$1,301	\$1,301	\$0	\$0	\$0	\$0	\$0	
5 Opportunity Fund	34051114	\$517	\$517	\$0	\$0	\$0	\$0	\$0	
MultiView Oppurtunity Fund	34051115	\$521	\$521	\$0	\$0	\$0	\$0	\$0	
Scholar/Fellow-Saadia Sheikh	34051116	\$1,215	\$1,215	\$0	\$0	\$0	\$0	\$0	
Fellow - McGregor Scholarship	34051117	\$2,542	\$2,542	\$0	\$0	\$0	\$0	\$0	
Infinity DAWN Scholarship	34051117	\$1,327	\$1,327	\$0	\$0	\$0	\$0	\$0	
Intuit Opp Fund for Marketing	34051119	\$520	\$520	\$0	\$0	\$0	\$0	\$0	
Texas Mutual Ins Co Opp Fund	34051119	\$1,352	\$1,352	\$0	\$0	\$0	\$0	\$0	
Scholar - freshbenies Scholar	34051120	\$1,453	\$1,453	\$0	\$0	\$0	\$0	\$0	
Scholar - Joseph Scholarship	34051121	\$9,989	\$9,989	\$0	\$0	\$0	\$0		
EY Opportunity Fund	34051122	\$1,651			\$0			\$0	
			\$1,651	\$0		\$0	\$0	\$0	
Fellow - Kieschnick Fellowship	34051124	\$3,993	\$3,993	\$0	\$0	\$0	\$0	\$0	
Fellow - Shawn Alborz Fellow	34051125	\$1,260	\$1,260	\$0	\$0	\$0	\$0	\$0	
Travelers OF for Risk Mgt Ins	34051126	\$500	\$500	\$0	\$0	\$0	\$0	\$0	
Scholar Tera Scholarship Fund	34051128	\$2,078	\$2,078	\$0	\$0	\$0	\$0	\$0	
Fellow - Innov & Entrepreneur	34051129	\$1,875	\$1,875	\$0	\$0	\$0	\$0	\$0	
Scholar Steven Penson Ldrshp	34051130	\$506	\$506	\$0	\$0	\$0	\$0	\$0	
Scholar - CITM Acad Excellence	34051131	\$1,271	\$1,271	\$0	\$0	\$0	\$0	\$0	
DFW RIMS Opp Fund	34051133	\$646	\$646	\$0	\$0	\$0	\$0	\$0	
Prof - George and Fonsa Brody	34051134	\$4,924	\$4,924	\$0	\$0	\$0	\$0	\$0	
Texas Risk & Ins Prof Soc Opp	34051135	\$504	\$504	\$0	\$0	\$0	\$0	\$0	
Vela Wood Opp Fund	34051136	\$849	\$849	\$0	\$0	\$0	\$0	\$0	
Workday Opp Fd for Prof Sales	34051137	\$968	\$968	\$0	\$0	\$0	\$0	\$0	
Rhea Opp Fund for Energy Mgmt	34051138	\$1,042	\$1,042	\$0	\$0	\$0	\$0	\$0	
Scholar-Carter/Pate Accounting	34051139	\$4,843	\$4,843	\$0	\$0	\$0	\$0	\$0	
Scholar - GEICO Achievement	34051140	\$2,451	\$2,451	\$0	\$0	\$0	\$0	\$0	
Fellow - AT&T Global Supply	34051141	\$1,213	\$1,213	\$0	\$0	\$0	\$0	\$0	

2022-2023 BUDGET

RESTRICTED FUNDS

DEPARTMENT	COST CENTER	ESTIMATED INCOME	BUDGETED EXPENSES	DEBT SERVICE	OTHER	EXCESS	BEGINNING BALANCE	ENDING BALANCE
Scholar - Jindal Student Fund	34051142	\$1,464	\$1,464	\$0	\$0	\$0	\$0	\$0
Scholar - State Farm Info Tech	34051143	\$4,183	\$4,183	\$0	\$0	\$0	\$0	\$0
OppFund Palomino IIE	34051144	\$483	\$483	\$0	\$0	\$0	\$0	\$0
Fellow - Jungchan Hsieh	34051145	\$3,613	\$3,613	\$0	\$0	\$0	\$0	\$0
Scholar - Virmani World Health	34051146	\$1,236	\$1,236	\$0	\$0	\$0	\$0	\$0
Pioneer Natural Resources Opp	34051147	\$6,159	\$6,159	\$0	\$0	\$0	\$0	\$0
Joyce Kirk Coleman Opp Fund	34051148	\$1,198	\$1,198	\$0	\$0	\$0	\$0	\$0
Scholar/Fellow-Connie Konstans	34051149	\$6,985	\$6,985	\$0	\$0	\$0	\$0	\$0
Scholar - Chalak Mitra Life	34051150	\$1,233	\$1,233	\$0	\$0	\$0	\$0	\$0
Mike Brodie Family Professor	34051151	\$5,946	\$5,946	\$0	\$0	\$0	\$0	\$0
Fellow - Pandian Fellowship	34051152	\$4,055	\$4,055	\$0	\$0	\$0	\$0	\$0
Manilla Opp Fund for JSOM	34051153	\$797	\$797	\$0	\$0	\$0	\$0	\$0
Capital One Opp Fund - CMC	34051154	\$3,809	\$3,809	\$0	\$0	\$0	\$0	\$0
Elsie B. Curtin Scholarship Fu	34051155	\$1,210	\$1,210	\$0	\$0	\$0	\$0	\$0
Beck Tech Opp for Prof Sales	34051156	\$484	\$484	\$0	\$0	\$0	\$0	\$0
Interlock Partners Op Fund IIE	34051157	\$3,549	\$3,549	\$0	\$0	\$0	\$0	\$0
Gartner Opp for Prof Sales	34051158	\$2,083	\$2,083	\$0	\$0	\$0	\$0	\$0
Fellow - Prof N.N. Biswas	34051160	\$968	\$968	\$0	\$0	\$0	\$0	\$0
Fellow - Reba Biswas Fellow	34051161	\$959	\$959	\$0	\$0	\$0	\$0	\$0
Sales Enablement Society Opp	34051162	\$2,788	\$2,788	\$0	\$0	\$0	\$0	\$0
Sutton Fund for Young Scholars	34051163	\$1,611	\$1,611	\$0	\$0	\$0	\$0	\$0
Fellow - Michel Honhon	34051164	\$1,165	\$1,165	\$0	\$0	\$0	\$0	\$0
Dish Network Opp - Prof Sales	34051168	\$961	\$961	\$0	\$0	\$0	\$0	\$0
Essilor Opp Fd for Prof Sales	34051169	\$959	\$959	\$0	\$0	\$0	\$0	\$0
Altair Global Opp - Global Bus	34051171	\$488	\$488	\$0	\$0	\$0	\$0	
Noelle and Michael Wheeler Sch	34051172	\$1,907	\$1,907	\$0	\$0	\$0	\$0	\$0
Scholar - LeClaire Marketing	34051172	\$2,406	\$2,406	\$0	\$0	\$0	\$0	\$0
Scholar - Deluke Family	34051174	\$919	\$919					\$0
Scholar - Chinese Entrepreneur	34051174	\$2,100	\$2,100	\$0	\$0	\$0	\$0	\$0
Rsch Supp - Jindal Faculty	34051176	\$10,068	\$10,068	\$0	\$0	\$0	\$0	\$0
Cntr for Prof Sales Op (Q-R)	34051177		- N	\$0	\$0	\$0	\$0	\$0
		\$4,125	\$4,125	\$0	\$0	\$0	\$0	\$0
Scholar-Skip Moore Leadership	34051178	\$2,491	\$2,491	\$0	\$0	\$0	\$0	\$0
Scholar - Haworth Family Svc Scholar/Fellow-Weitzman Real E	34051179	\$1,169	\$1,169	\$0	\$0	\$0	\$0	\$0
	34051181	\$12,463	\$12,463	\$0	\$0	\$0	\$0	\$0
Weitzman Fund for Real Estate	34051182	\$24,249	\$24,249	\$0	\$0	\$0	\$0	\$0
Graves Global Business Scholar	34051183	\$33,690	\$33,690	\$0	\$0	\$0	\$0	\$0
Graves Soc of Emerge Econ Dev	34051184	\$38,527	\$38,527	\$0	\$0	\$0	\$0	\$0
AT&T Opp Fund for Prof Sales	34051185	\$1,207	\$1,207	\$0	\$0	\$0	\$0	\$0
Fellow - Kathryn Stecke Fellow	34051186	\$1,208	\$1,208	\$0	\$0	\$0	\$0	\$0
Institute for Exc in Corp Gov	34051187	\$3,822	\$3,822	\$0	\$0	\$0	\$0	\$0
Liebowitz Professorship in M E	34051190	\$9,825	\$9,825	\$0	\$0	\$0	\$0	\$0
Rooke Pipkin Opp - Prof Sales	34051192	\$478	\$478	\$0	\$0	\$0	\$0	\$0
Scholar - Wells Fargo at JSOM	34051194	\$1,902	\$1,902	\$0	\$0	\$0	\$0	\$0
Challenger Opp for Prof Sales	34051195	\$471	\$471	\$0	\$0	\$0	\$0	\$0
Opp - Houston Marine & Energy	34051196	\$1,176	\$1,176	\$0	\$0	\$0	\$0	\$0

2022-2023 BUDGET

RESTRICTED FUNDS

DEPARTMENT	COST CENTER	ESTIMATED INCOME	BUDGETED EXPENSES	DEBT SERVICE	OTHER	EXCESS	BEGINNING BALANCE	ENDING BALANCE
Sch/Fellow - Yes Club Murthy	34051197	\$1,178	\$1,178	\$0	\$0	\$0	\$0	\$0
Scholar - Mitel Exc in Mktq	34051197	\$1,168	\$1,168	\$0	\$0	\$0	\$0	\$0
Fellow - Dr. Takkallapalli	34051201	\$1,162	\$1,162	\$0	\$0	\$0	\$0	\$0
Fellow - Lin Wang MS'18 Endow	34051201	\$1,162	\$1,162	\$0	\$0	\$0	\$0	
Fellow- EMBA-GLEMBA 2018 Class	34051202	\$1,290		\$0	\$0			\$0
Opp Fund-Deloitte Opp for IECG	34051204	\$707	\$1,290 \$707			\$0	\$0	\$0
Opp Fund - IIAD Fund for RMI	34051207	\$927	\$927	\$0 \$0	\$0	\$0	\$0	\$0
Opp Fund - Max Hopper Memorial	34051207	\$932			\$0	\$0	\$0	\$0
			\$932	\$0	\$0	\$0	\$0	\$0
Opp Fund Steve Perkins PhD'87	34051209	\$1,165	\$1,165	\$0	\$0	\$0	\$0	\$0
Opp Fund - Smurfit Kappa N Am.	34051210	\$903	\$903	\$0	\$0	\$0	\$0	\$0
Scholar - Fitzgerald Fund JYSP	34051211	\$1,171	\$1,171	\$0	\$0	\$0	\$0	\$0
Scholar - Rangwala	34051212	\$1,171	\$1,171	\$0	\$0	\$0	\$0	\$0
Fellow - Duggirala Endowed MBA	34051213	\$1,172	\$1,172	\$0	\$0	\$0	\$0	\$0
Scholar - Joseph Fund for JYSP	34051214	\$2,400	\$2,400	\$0	\$0	\$0	\$0	\$0
Opp - Jim Friedberg ProConnect	34051215	\$986	\$986	\$0	\$0	\$0	\$0	\$0
Opp Fund - REMI Opp for Sales	34051216	\$883	\$883	\$0	\$0	\$0	\$0	\$0
Fellow - Menka Hemrajani	34051217	\$1,143	\$1,143	\$0	\$0	\$0	\$0	\$0
Opp Fund - Wingate By Wyndham	34051218	\$699	\$699	\$0	\$0	\$0	\$0	\$0
Opp Fund - Alliance Data ITS	34051219	\$491	\$491	\$0	\$0	\$0	\$0	\$0
Opp Fund- Adobe for Prof Sales	34051221	\$790	\$790	\$0	\$0	\$0	\$0	\$0
Scholar/Fellow - Beck Group	34051223	\$2,113	\$2,113	\$0	\$0	\$0	\$0	\$0
Scholar - Outreach Aspiring	34051224	\$1,071	\$1,071	\$0	\$0	\$0	\$0	\$0
Scholar - Davidson JYSP	34051225	\$7,900	\$7,900	\$0	\$0	\$0	\$0	\$0
Scholar - Navaneethakrishnan	34051226	\$2,160	\$2,160	\$0	\$0	\$0	\$0	\$0
Scholar - Ali & Attarwala	34051230	\$920	\$920	\$0	\$0	\$0	\$0	\$0
Fellow - Manju and Dr. Kumar	34051232	\$904	\$904	\$0	\$0	\$0	\$0	\$0
Opp - Yaeger-Gantt Innovation	34351001	\$624	\$624	\$0	\$0	\$0	\$0	\$0
EEF - X4 Founders Prof	34351003	\$0	\$20,000	\$0	\$20,000	\$0	\$0	\$0
Opp Fund Haynes & Boone	34351004	\$1,468	\$1,468	\$0	\$0	\$0	\$0	\$0
Axxess Opp Fund	34351005	\$1,788	\$1,788	\$0	\$0	\$0	\$0	\$0
Goldman Sachs Opp fd for IIE	34351006	\$1,403	\$1,403	\$0	\$0	\$0	\$0	\$0
Point B Opp Fund for IIE	34351007	\$967	\$967	\$0	\$0	\$0	\$0	\$0
Bioworld Opp Fund for IIE	34351008	\$2,900	\$2,900	\$0	\$0	\$0	\$0	\$0
Opp Fund - Vinson & Elkins IIE	34351009	\$1,864	\$1,864	\$0	\$0	\$0	\$0	\$0
Scholar - WC Jackson Endowment	35051007	\$1,867	\$1,867	\$0	\$0	\$0	\$0	\$0
Chair - E5 Johnston	35051008	\$80,082	\$80,082	\$0	\$0	\$0	\$0	\$0
Scholar - Bio-Behavioral	35051009	\$2,700	\$2,700	\$0	\$0	\$0	\$0	\$0
Prof - Martineau	35051010	\$7,053	\$7,053	\$0	\$0	\$0	\$0	\$0
Prof - Moller	35051011	\$4,865	\$4,865	\$0	\$0	\$0	\$0	\$0
Scholar - Redeker Endowment	35051013	\$7,906	\$7,906	\$0	\$0	\$0	\$0	\$0
Prof - E5 Schepps	35051016	\$18,262	\$18,262	\$0	\$0	\$0	\$0	\$0
D Prof - Moller Dist BBS	35051019	\$16,147	\$16,147	\$0	\$0	\$0	\$0	\$0
Prof - Robinson Family Prof	35051022	\$5,802	\$5,802	\$0	\$0	\$0	\$0	\$0
Moller Teaching Award	35051023	\$1,666	\$1,666	\$0	\$0	\$0	\$0	\$0
Opp Fund - Pagett & M Gosslee	35051024	\$1,238	\$1,238	\$0	\$0	\$0	\$0	\$0

2022-2023 BUDGET

RESTRICTED FUNDS

DEPARTMENT	COST CENTER	ESTIMATED INCOME	BUDGETED EXPENSES	DEBT SERVICE	OTHER	EXCESS INCOME	BEGINNING BALANCE	ENDING BALANCE
Opp Fund - Lougeay Excellence	35051025	\$560	\$560	\$0	\$0	\$0	\$0	\$(
Opp Fund - Dennard P - Pediatr	35051028	\$4,570	\$4,570	\$0	\$0	\$0	\$0	\$(
Scholar - Diane Milot Tucker	35051029	\$1,256	\$1,256	\$0	\$0	\$0	\$0	\$(
Scholar - Helen Small	35051030	\$2,856	\$2,856	\$0	\$0	\$0	\$0	\$(
Dean Moore Endowment	35051031	\$16,789	\$16,789	\$0	\$0	\$0	\$0	\$(
Other - Buhrmester Fund	35051031	\$557	\$557	\$0	\$0	\$0	\$0	\$(
Robert D Stillman Phd Award	35051034	\$2,349	\$2,349	\$0	\$0	\$0	\$0	
EEF - X5 M Jonsson Prof	35051034	\$0	\$25,000	\$0	\$25,000	\$0	\$0	\$(
EEF - X5 Prog Supp	35051035	\$0	\$7,000	\$0	\$7,000	\$0	\$0	\$(
EEF - X5 Founders Prof	35051030	\$0	\$30,000	\$0				\$(
Opp Fund Bert Moore Children	35051037	\$683	\$683		\$30,000	\$0	\$0	\$(
Fellow - James C Bartlett, PhD	35051040			\$0	\$0	\$0	\$0	\$(
		\$7,724	\$7,724	\$0	\$0	\$0	\$0	\$(
Fellow - Weddle in Cog and Neu	35051046	\$1,079	\$1,079	\$0	\$0	\$0	\$0	\$(
Fellow - Perry Cog and Neuro	35051047	\$1,413	\$1,413	\$0	\$0	\$0	\$0	\$(
Chair - Bartlett Chair in BBS	35051048	\$22,153	\$22,153	\$0	\$0	\$0	\$0	\$(
Opp Fund - Bert Moore for BBS	35051049	\$4,876	\$4,876	\$0	\$0	\$0	\$0	\$(
Fellow - O'Neil & Stilwel	35051050	\$1,186	\$1,186	\$0	\$0	\$0	\$0	\$(
Opp Fund - Behavioral & Brain	35051051	\$278	\$278	\$0	\$0	\$0	\$0	\$(
Stone Endw for CCF	35051052	\$807	\$807	\$0	\$0	\$0	\$0	\$(
Rsch - Cauller Neuroscience	35051053	\$546	\$546	\$0	\$0	\$0	\$0	\$(
EEF - A Smith Prof - Price	35051056	\$0	\$25,000	\$0	\$25,000	\$0	\$0	\$(
Bruton Lect Comm Dis	35751001	\$20,639	\$20,639	\$0	\$0	\$0	\$0	\$(
Bruton Trus:	35751002	\$5,556	\$5,556	\$0	\$0	\$0	\$0	\$(
Scotta Obenchain Fund	35751003	\$35,110	\$35,110	\$0	\$0	\$0	\$0	\$(
Callier Business Office	35751005	\$0	\$25,000	\$0	\$25,000	\$0	\$0	\$(
Fund Callier - 2003 CCB	35751012	\$34,148	\$34,148	\$0	\$0	\$0	\$0	\$(
Prof - E5 Wolf	35751013	\$6,321	\$6,321	\$0	\$0	\$0	\$0	\$(
Opp Fund - Cochlear Implnt Pgm	35751015	\$867	\$867	\$0	\$0	\$0	\$0	\$(
Opp Fund - Wolf	35751016	\$781	\$781	\$0	\$0	\$0	\$0	\$(
Behavioral and Brain Sciences	35751017	\$278	\$278	\$0	\$0	\$0		
Fellow - Preferred Therapy Svc	35751017	\$1,637	\$1,637	\$0	\$0		\$0	\$(
Michael Callier Center Directo	35751019	\$24,837		\$0		\$0	\$0	\$(
EEF - Callier Center for Comm	35751019		\$24,837		\$0	\$0	\$0	\$(
Opp Fund - Communication Tech	35751020	\$498,533	\$47,415	(\$88,502)	(\$362,616)	\$0	\$0	\$(
		\$881	\$881	\$0	\$0	\$0	\$0	\$(
Callier Ctr Endow	35751022	\$829,782	\$22,128	\$0	(\$807,654)	\$0	\$0	\$(
Fellow - Jerger Research Aud	35751023	\$2,490	\$2,490	\$0	\$0	\$0	\$0	\$(
EEF - CA Cares Luncheon exp	35751024	\$0	\$112,500	\$0	\$112,500	\$0	\$0	\$0
Durrant Family Endowment	35751026	\$2,278	\$2,278	\$0	\$0	\$0	\$0	\$0
Lee Wilson Endowment Fund	35751027	\$742	\$742	\$0	\$0	\$0	\$0	\$0
Shreena Bhakta Camper Scholars	35751028	\$821	\$821	\$0	\$0	\$0	\$0	\$0
EEF - CA Library	35751030	\$0	\$2,000	\$0	\$2,000	\$0	\$0	\$0
EEF - CA Executive Director	35751031	\$0	\$20,000	\$0	\$20,000	\$0	\$0	\$0
EEF - CA Staff Dev	35751032	\$0	\$40,000	\$0	\$40,000	\$0	\$0	\$0
EEF - CA IT Equip & Software	35751033	\$0	\$75,000	\$0	\$75,000	\$0	\$0	
EEF - CA Renovations	35751034	\$0	\$50,000	\$0	\$50,000	\$0	\$0	\$0 \$0

2022-2023 BUDGET

RESTRICTED FUNDS

DEPARTMENT	COST CENTER	ESTIMATED INCOME	BUDGETED	DEBT SERVICE	OTHER	EXCESS	BEGINNING BALANCE	ENDING BALANCE
EEF - CA Board Relations	35751035	\$0	\$4,200	\$0	\$4,200	\$0	\$0	\$0
EEF - CA Event General	35751036	\$0	\$10,000	\$0	\$10,000	\$0	\$0	\$0
EEF - CA Scholar - BBS AUD SLP	35751037	\$0	\$66,000	\$0	\$66,000	\$0	\$0	\$0
EEF - CA Software Renewal	35751038	\$0	\$1,200	\$0	\$1,200	\$0	\$0	\$0
EEF - CA Dev Communications	35751039	\$0	\$58,566	\$0	\$58,566	\$0	\$0	\$0
EEF - CA Development Office	35751040	\$0	\$13,150	\$0	\$13,150	\$0	\$0	\$0
EEF - CA Post Doc Fellow	35751041	\$0	\$146,654	\$0	\$146,654	\$0	\$0	\$0
EEF - CA PhD Scholar Ec	35751043	\$0	\$50,000	\$0	\$50,000	\$0	\$0	\$0
EEF - CA UTSW ENT Clinic	35751044	\$0	\$10,000	\$0	\$10,000	\$0	\$0	\$0
EEF - CA Audio Supplies	35751046	\$0	\$150,000	\$0	\$150,000	\$0	\$0	\$0
EEF - CA Speech Equip	35751048	\$0	\$25,000	\$0	\$25,000	\$0	\$0	\$0
EEF - CA Clinical Training Supp	35751050	\$0	\$100,000	\$0	\$100,000	\$0	\$0	\$0
EEF - CA Repairs	35751051	\$0	\$10,000	\$0	\$10,000	\$0	\$0	\$0
EEF - CA Signage	35751052	\$0	\$1,000	\$0	\$1,000	\$0	\$0	\$0
Fellow - Rupert for Audiology	35751053	\$1,482	\$1,482	\$0	\$0	\$0	\$0	\$0
Fellow - Ross Roeser Audiology	35751055	\$1,174	\$1,174	\$0	\$0	\$0	\$0	\$0
NWC Callier Cntr Patient Care	35751056	\$17,580	\$17,580	\$0	\$0	\$0	\$0	\$0
EEF Callier Capital Projects	35751057	\$0	\$200,000	\$0	\$200,000	\$0	\$0	\$0
NWC - Caruso & Saldanha	35751059	\$1,474	\$1,474	\$0	\$0	\$0	\$0	\$0
NWC - Gross Patient Care Endw	35751060	\$2,059	\$2,059	\$0	\$0	\$0	\$0	\$0
NWC - Ewton for Patient Care	35751061	\$1,965	\$1,965	\$0	\$0	\$0	\$0	\$0
Scholar - Galerstein Endowment	36051001	\$2,175	\$2,175	\$0	\$0	\$0	\$0	\$0
Scholar - Neila Skinner P & T	36051003	\$1,062	\$1,062	\$0	\$0	\$0	\$0	\$0
Opp Fund - Bridge to our Futur	36051004	\$569	\$569	\$0	\$0	\$0	\$0	\$0
Opp Fund - Academic Bridge Pgm	36051005	\$13,938	\$13,938	\$0	\$0	\$0	\$0	\$0
Scholar - Ram Lal Seekri	36051006	\$1,260	\$1,260	\$0	\$0	\$0	\$0	\$0
Scholar - Frances J Eichorst	36051007	\$1,404	\$1,404	\$0	\$0	\$0	\$0	\$0
EEF - X6 Prog Supp	36051008	\$0	\$5,000	\$0	\$5,000	\$0	\$0	\$0
Scholar - Van Amburgh	36051009	\$5,157	\$5,157	\$0	\$0	\$0	\$0	\$0
Scholar - Defrank	36051023	\$989	\$989	\$0	\$0	\$0	\$0	\$0
Scholar- Phillip Allen Teacher	36051024	\$1,794	\$1,794	\$0	\$0	\$0	\$0	\$0
Clark - Rsch Elec Eng	37051001	\$27,855	\$27,855	\$0	\$0	\$0	\$0	\$0
Chair - E7 Ericcson	37051002	\$67,729	\$67,729	\$0	\$0	\$0	\$0	\$0
Fellow - Excellence En 1	37051005	\$123,258	\$123,258	\$0	\$0	\$0	\$0	\$0
Excellence Res End 1	37051006	\$43,135	\$43,135	\$0	\$0	\$0	\$0	\$0
Opp Fund - Prabhu - Jons	37051009	\$3,046	\$3,046	\$0	\$0	\$0	\$0	\$0
Scholar - Lease Endowed School	37051010	\$5,108	\$5,108	\$0	\$0	\$0	\$0	\$0
Fellow - TI Analog	37051012	\$30,879	\$30,879	\$0	\$0	\$0	\$0	\$0
Chair - E7 Beecherl	37051013	\$51,175	\$51,175	\$0	\$0	\$0	\$0	\$0
Fellow - Beecherl	37051014	\$24,839	\$24,839	\$0	\$0	\$0	\$0	\$0
Fellow - Jonsson Graduate	37051016	\$36,225	\$36,225	\$0	\$0	\$0	\$0	\$0
Scholar - Ritter Endowed	37051018	\$2,220	\$2,220	\$0	\$0	\$0	\$0	\$0
Scholar - Brown	37051019	\$16,185	\$16,185	\$0	\$0	\$0	\$0	\$0
D Prof - Beecherl	37051021	\$15,101	\$15,101	\$0	\$0	\$0	\$0	\$0
D Prof - Beecherl II	37051022	\$15,101	\$15,101	\$0	\$0	\$0	\$0	\$0

2022-2023 BUDGET

RESTRICTED FUNDS

		ESTIMATED	BUDGETED	DEBT		EXCESS	BEGINNING	ENDING
DEPARTMENT	COST CENTER	INCOME	EXPENSES	SERVICE	OTHER	INCOME	BALANCE	BALANCE
Fellow - IAC Graduate	37051023	\$6,126	\$6,126	\$0	\$0	\$0	\$0	\$0
D Chair - TI Nano	37051024	\$96,112	\$96,112	\$0	\$0	\$0	\$0	\$0
D Chair - TI Nano 2	37051025	\$96,110	\$96,110	\$0	\$0	\$0	\$0	\$0
Scholar - Chang	37051026	\$1,560	\$1,560	\$0	\$0	\$0	\$0	\$0
EEF - E7 Chair 1	37051027	\$70,901	\$70,901	\$0	\$0	\$0	\$0	\$0
Opp Fund - Krenik	37051028	\$1,419	\$1,419	\$0	\$0	\$0	\$0	\$0
Scholar - The Andrew & Darwin	37051029	\$547	\$547	\$0	\$0	\$0	\$0	\$0
Scholar - Bruce & L. Gnade Awd	37051030	\$547	\$547	\$0	\$0	\$0	\$0	\$0
D Chair - Jonsson School	37051034	\$55,124	\$55,124	\$0	\$0	\$0	\$0	\$0
D Chair - TI Bioengineering	37051035	\$55,526	\$55,526	\$0	\$0	\$0	\$0	\$0
DU Chair - FI Bioengineering	37051036	\$111,052	\$111,052	\$0	\$0	\$0	\$0	\$0
Chair - Gre∋n Sysbio 1	37051038	\$78,840	\$78,840	\$0	\$0	\$0	\$0	\$0
Scholar - G∋orge Grimmer III	37051039	\$1,419	\$1,419	\$0	\$0	\$0	\$0	\$0
Scholar - L Dillaha MSEE 97	37051040	\$10,816	\$10,816	\$0	\$0	\$0	\$0	\$0
Fellow - Mary & R. Templeton	37051041	\$7,562	\$7,562	\$0	\$0	\$0	\$0	\$0
D Chair - E2 Von Ehr	37051042	\$83,450	\$83,450	\$0	\$0	\$0	\$0	\$0
Prof - E0 Green Sysbio 4	37051043	\$12,044	\$12,044	\$0	\$0	\$0	\$0	\$0
Opp Fund - Satyajit Doctor	37051044	\$516	\$516	\$0	\$0	\$0	\$0	\$0
Stella Kim Endowment	37051045	\$1,336	\$1,336	\$0	\$0	\$0	\$0	\$0
Mustang Tech School	37051046	\$3,487	\$3,487	\$0	\$0	\$0	\$0	\$0
EEF - Jonsson Dist Chair	37051049	\$0	\$80,000	\$0	\$80,000	\$0	\$0	\$0
EEF - Chair - Haas Operating	37051051	\$0	\$40,000	\$0	\$40,000	\$0	\$0	\$0
Fellow - Kim MS '76 EE	37051052	\$7,667	\$7,667	\$0	\$0	\$0	\$0	\$0
Opp Fund - Daniel Olajide	37051053	\$2,775	\$2,775	\$0	\$0	\$0	\$0	\$0
Scholar - E and V Argento	37051056	\$1,243	\$1,243	\$0	\$0	\$0	\$0	\$0
Scholar - TI Electrical Engin	37051057	\$9,753	\$9,753	\$0	\$0	\$0	\$0	\$0
Sartain Opportunity Fund	37051058	\$507	\$507	\$0	\$0	\$0	\$0	\$0
Jonsson School Student Support	37051059	\$999	\$999	\$0	\$0	\$0	\$0	\$0
D Chair - E7 Microelec	37051060	\$125,661	\$125,661	\$0	\$0	\$0	\$0	\$0
Opp Fund - Spong	37051061	\$1,060	\$1,060	\$0	\$0	\$0	\$0	\$0
Semmer Endowment	37051062	\$3,838	\$3,838	\$0	\$0	\$0	\$0	\$0
Chris Bhatt: Opportunity Fund	37051063	\$457	\$457	\$0	\$0	\$0	\$0	\$0
Fellow - Jonsson Grad Scholar	37051065	\$2,247	\$2,247	\$0	\$0	\$0	\$0	\$0
Fellow - Erik Jonsson MS & EN	37051066	\$1,495	\$1,495	\$0	\$0	\$0	\$0	\$0
Veronica Lewis Opportunity Fnd	37051068	\$485	\$485	\$0	\$0	\$0	\$0	\$0
TI Early Cameer Award	37051069	\$230,979	\$230,979	\$0	\$0	\$0	\$0	\$0
Gribble Opportunity Fund	37051071	\$899	\$899	\$0	\$0	\$0	\$0	\$0
Opp Fund-Waddell for UTDesign	37051072	\$557	\$557	\$0	\$0	\$0	\$0	\$0
Jonsson School Alumni Opp Fund	37051073	\$1,062	\$1,062	\$0	\$0	\$0	\$0	\$0
Scholar - Axxess Scholarship	37051074	\$8,700	\$8,700	\$0	\$0	\$0	\$0	\$0
Opp Fund - Annette J Watkins	37051076	\$244	\$244	\$0	\$0	\$0	\$0	\$0
Scholar - STEM Fund Jonsson	37051079	\$1,889	\$1,889	\$0	\$0	\$0	\$0	\$0
Scholar - Mbroh Engineering	37051080	\$2,037	\$2,037	\$0	\$0	\$0		
Fellow - Manju & Dr. Kumar	37051081	\$1,071	\$1,071	\$0	\$0		\$0	\$0
Scholar - Gupta CS by ACM 2020	37051081	\$1,327	\$1,327	\$0		\$0	\$0	\$0
Supra Co by Mor 2020	37031002	71,321	21,321	ŞÜ	\$0	. \$0	\$0	\$0

2022-2023 BUDGET


RESTRICTED FUNDS


DEPARTMENT	COST CENTER	ESTIMATED INCOME	BUDGETED	DEBT SERVICE	OTHER	EXCESS	BEGINNING BALANCE	ENDING BALANCE
Fellow - Gupta in Computer Sci	37051083	\$1,347	\$1,347	\$0	\$0	\$0	\$0	\$0
EEF-A Smith Prof -Kantarcioglu	37051085	\$0	\$25,000	\$0	\$25,000	\$0	\$0	\$0
DU Chair - TI	37151004	\$97,293	\$97,293	\$0	\$0	\$0	\$0	\$0
EEF-Chair-Auciello Prof&Chair	37151008	\$0	\$40,000	\$0	\$40,000	\$0	\$0	\$0
D Chair - E7 Telecomm	37251001	\$141,056	\$141,056	\$0	\$0	\$0	\$0	\$0
Opp Fund - Kurt Holmes	37451019	\$500	\$500	\$0	\$0	\$0	\$0	\$0
Jonsson Engr 2	37451020	\$89,503	\$89,503	\$0	\$0	\$0	\$0	\$0
EEF - X7 A Smith Prof 1	37451022	\$0	\$25,000	\$0	\$25,000	\$0	\$0	\$0
EEF - Desmedt Dist Professor	37451023	\$0	\$10,000	\$0	\$10,000	\$0	\$0	\$0
EEF Founders Chair in ECS	37451025	\$0	\$50,000	\$0	\$50,000	\$0	\$0	\$0
Chair - Beecherl	37551003	\$30,202	\$30,202	\$0	\$0	\$0	\$0	\$0
Scholar - Jonsson Endowment	37651001	\$121,055	\$121,055	\$0	\$0	\$0	\$0	\$0
Scholar - Excellence Education	37651002	\$88,580	\$88,580	\$0	\$0	\$0	\$0	\$0
Scholar - Marple - Cantrell	37651003	\$2,078	\$2,078	\$0	\$0	\$0	\$0	\$0
Scholar - Williams Comm	37651004	\$11,534	\$11,534	\$0	\$0	\$0	\$0	\$0
Scholar - Van Der Ziel-Graduat	37651006	\$8,314	\$8,314	\$0	\$0	\$0	\$0	\$0
Chair - E7 TI	37851001	\$115,705	\$115,705	\$0	\$0	\$0	\$0	\$0
D Chair - ATEC	38051001	\$108,510	\$108,510	\$0	\$0	\$0	\$0	\$0
F Fellow - ATEC 4	38051002	\$15,557	\$15,557	\$0	\$0	\$0	\$0	\$0
Scholar - Tech Titans School	38051004	\$1,919	\$1,919	\$0	\$0	\$0	\$0	\$0
D Chair - El A&H MCD	38051005	\$62,502	\$62,502	\$0	\$0	\$0	\$0	\$0
F Fellow - ATEC 3	38051006	\$15,557	\$15,557	\$0	\$0	\$0	\$0	\$0
F Fellow - ATEC 2	38051007	\$15,557	\$15,557	\$0	\$0	\$0	\$0	\$0
F Fellow - ATEC 1	38051008	\$15,557	\$15,557	\$0	\$0	\$0	\$0	\$0
DU Chair - ATEC 2	38051009	\$124,452	\$124,452	\$0	\$0	\$0	\$0	\$0
DU Chair - ATEC 1	38051010	\$124,452	\$124,452	\$0	\$0	\$0	\$0	\$0
EEF - X1 A Smith Prof 1	38051011	\$0	\$25,000	\$0	\$25,000	\$0	\$0	\$0
Tony Cross Memorial Stu Sup	38051020	\$834	\$834	\$0	\$0	\$0	\$0	\$0
Marjorie Duckworth Endowment	38051021	\$606	\$606	\$0	\$0	\$0	\$0	\$0
Other - ATEC Animation Fund	38051035	\$362	\$362	\$0	\$0	\$0	\$0	\$0
EEF - Top 10% FY22 T&F	40051010	\$0	\$650,000	\$0	\$650,000	\$0	\$0	\$0
EOF - Northside Maintenance	40051011	\$0	\$45,000	\$0	\$45,000	\$0	\$0	\$0
EEF - VP Budget & Finance	40151002	\$0	\$10,000	\$0	\$10,000	\$0	\$0	\$0
EEF - Admin Search Fee	40151003	\$0	\$20,000	\$0	\$20,000	\$0	\$0	\$0
BPM Gifts - Research	43050003	\$6,459,372	\$6,459,372	\$0	\$0	\$0	\$0	\$0
BPM Gifts - Instruction	43050004	\$564,117	\$564,117	\$0	\$0	\$0	\$0	\$0
BPM Gifts - Academic Support	43050005	\$3,436,918	\$3,436,918	\$0	\$0	\$0	\$0	\$0
BPM Gifts - Public Service	43050006	\$2,092,391	\$2,092,391	\$0	\$0	\$0	\$0	\$0
BPM Gifts - Institutional Supp	43050007	\$1,162,572	\$1,162,572	\$0	\$0	\$0	\$0	\$0
BPM Gifts - Student Services	43050008	\$384,076	\$384,076	\$0	\$0	\$0	\$0	\$0
BPM Gifts - Scholar & Fellow	43050010	\$605,554	\$605,554	\$0	\$0	\$0	\$0	\$0
Excellence in Education Fund	43051001	\$161,966	\$159,120	\$0	\$0	\$2,846	\$0	\$2,846
EEF - Allotment Acct	43051004	\$3,170,259	\$0	\$0	(\$3,053,834)	\$116,425	\$0	\$116,425
Northside at UTD	43051005	\$739,000	\$0	\$0	(\$45,000)	\$694,000	\$0	\$694,000
EEF- VPFED Official Functions	50051015	\$0	\$10,000	\$0	\$10,000	\$0	\$0	\$0

2022-2023 BUDGET

RESTRICTED FUNDS

		ESTIMATED	BUDGETED	DEBT		EXCESS	BEGINNING	ENDING
DEPARTMENT	COST CENTER	INCOME	EXPENSES	SERVICE	OTHER	INCOME	BALANCE	BALANCE
EEF-Community Engagement	50051018	\$0	\$25,000	\$0	\$25,000	\$0	\$0	\$0
Other Darrelene Rachavong	60051000	\$1,234	\$1,234	\$0	\$0	\$0	\$0	\$0
EEF - VPSA Offici Func	60051001	\$0	\$15,000	\$0	\$15,000	\$0	\$0	\$0
EEF - Fac Athletic Lias	60051002	\$0	\$8,500	\$0	\$8,500	\$0	\$0	\$0
Dean M Coleman ASAA	61051001	\$543	\$543	\$0	\$0	\$0	\$0	\$0
New Fac-Led Edu Abroad Opp Fnd	61051004	\$574	\$574	\$0	\$0	\$0	\$0	\$0
Scholar - Hicks Memorial Fund	61151000	\$809	\$809	\$0	\$0	\$0	\$0	\$0
Opp Fund - Fitzgerald & Wright	61151001	\$899	\$899	\$0	\$0	\$0	\$0	\$0
Total RESTRICTED FUNDS		\$37,076,757	\$36,120,968	(\$160,089)	\$0	\$795,700	\$17,571	\$813,271







2022-2023 BUDGET

UNEXPENDED PLANT FUNDS

DEPARTMENT	COST CENTER	ESTIMATED INCOME	BUDGETED EXPENSES	DEBT SERVICE	OTHER	EXCESS INCOME	BEGINNING BALANCE	ENDING BALANCE
Facilities Maintenance Holding	40074003	\$0	\$1,000,000	\$0	\$1,000,000	\$0	\$0	\$0
IT Infrastructure Holding	40074004	\$0	\$1,000,000	\$0	\$1,000,000	\$0	\$0	\$0
Total UNEXPENDED PLANT FUNDS		\$0	\$2,000,000	\$0	\$2,000,000	\$0	\$0	\$0





C1C1	Cont Conton Nome		
CostCenter	Cost Center Name		Page
10030002	Pres Office - Designated		G.1
10030011	Presidents Office		G.1
10051001 10051002	D Chair - Eugene Mcdermott Mcdermott Landscape		J.1 J.1
10051002	D Prof - TI Alum Assocication		J.1 J.1
10051009	Presidents Leadership		J.1 J.1
10051010	EEF - Presidents Fund		J.1 J.1
10051012	EEF-Presidential/Univ Mmbrship		J.1
10051019	EEF - President Salary		J.1
10051021	EEF - Outstanding Teacher Bene		J.1
10320001	McDermott Scholars		E.15
10320001	Chess Competition		E.43
10320003	ICET Salary		E.39
10320007	Legal OMP State Salaries		E.47
10330007	McDermott Schol - Designated		G.1
10330007	Chess Competition Designated		G.1
10330003	Scholar - Chess		G.1
10330010	AES - FY19 Stipend		G.1
10330013	ICET Operations M&O		G.1
10330025	Compliance Salary - Designated		G.1
10330028	VP COS Operating		G.1
10330029	Legal Affairs Operating		G.1
10330030	AES - FY20 Stipend		G.1
10330031	Designated Salary		G.1
10330037	Designated General Insurance		G.1
10338001	TRIP - Research on Holocaust		G.1
10339001	Chess Camp		G.1
10351001	EOF-Scholar - Mcdermott Enrich		J.1
10351002	EOF - Scholar - Mcdermott Hous		J.1
10351003	EOF - McDermott Recruitment		J.1
10351004	Scholar - McDermott Income		J.1
10351005	EOF - McDermott Grp Activi		J.1
10351007	Wildenthal-McDermott Schl Fund		J.1
10351008	Fellow - Graduate Fund		J.1
10351009	Wildenthal-McDermott Fellow Fn		J.1
10351010	Research On The Holocaust Fro		J.1
10351011	Mcdermott Scholars and Dallas		J.1
10351012	EEF-VP COS		J.1
10451002	EEF - Staff Council - Operatin		J.1
11020001	VP for Development - State		E.39
11030001	VP for Developmnt - Designated		G.1
11030003	Strength In Numbers		G.1
11030004	Student AMBAssadors		G.1
11030005	Commencement Expense		G.1
11030006	DGAC Operations - Designated		G.1
11030008	DevAR Annual Contracts		G.1
11030009	DevAR Subscriptions		G.1
11030012	DevAR Meals/Conf/Travel		G.1
11030014	DevAR Supplies, Postage, Print		G.1

CostCenter	Cost Center Name	Page
11030015	DevAR Annual Fees	G.1
11035004	Funding Development	G.1
11039007	Campus Enh - Alcorn	G.1
11039009	Davidson-Gundy Alumni Quasi	G.1
11039010	DGAC Revenue - External	G.1
11039011	DGAC Revenue - Internal	F.1
11051005	EEF - VP Development	J.1
11051007	EEF-Ut Fund for Excellence Exp	J.1
11051008	Campus Enh - Booziotis	J.1
11051010	EEF - Official Function	J.1
11051011	EEF - Employee Services Award	J.1
11051012	Davidson-Gundy Alumni Ctr	J.1
11051013	Accor Enhancement	J.1
11051014	Campus Enh - Mitchell	J.1
11051015	Kain Memorial Fund	J.1
11051016	Campus Enh - Ritter	J.1
11051017	Campus Enh - Claudia E Tatum	J.1
11051018	Mcdermott Scholars Alumni Asso	J.1
11051019	Campus Enh - Scherry Johnson	J.1
11051020	Campus Enh - Cantrell	J.1
11051021	Campus Enh - Victor L Worsfold	J.1
11051022	Conley Campus Enhanc	J.1
11051023	Rhodes Campus Enhanc	J.1
11051024	Campus Enhancement 2	J.1
11051026	TI Founders Leadership Program	J.1
11051027	EEF - Alumni Funds	J.1
11051028	EEF - Fresh Convocation	J.1
12031021	Infotech-Acad Support Instrc	G.1
12031026	IT Institutional Support	G.1
12031037	IT for Operations	G.1
12031038	Infotech-Student Services	G.1
12031039	OIT Infrastructure	G.1
12037002	Rsch Enh - Chris Simmons	G.1
12039006	Learn	G.1
12039012	OIT - Texas Schools Project	F.1
12039013	OIT - Federal Reserve Bank	G.1
12039015	Zoom License	F.1
12049001	CometPrint Print Management	H.1
12051000	EEF - VPIR	J.1
13020001	Internal Audit Salaries State	E.39
13030002	Internal Audit	G.1
14020001	VP For Research	E.15
14020005	Salaries Health & Safety	E.47
14020009	Rsch Supp - Cent Res Off	E.15
14020016	Digital MEMS	E.24
14030008	Rsch Supp - Ops	G.1
14030009	Rsch Supp Travel & Memberships	G.1
14030012	Rsch Supp - OTC Operating	G.1
14030014	Rsch Supp - Lab Safety Ops	G.1
		0.1

ContConton	Cook Cowdox Norma	
CostCenter 14030016	Cost Center Name	Page
	Research Core Facilities Ops	G.1
14030017	Other Admin Support Salaries	G.1
14030018	Vice President for Research	G.1
14030021	VPR Operating Support	G.1
14030022	Clean Room Ops	G.1
14030023	Nanocharacter Ops	G.2
14030024	NSERL/BSB Building Ops	G.2
14030028	UTSW/UTD OccHealth Program	G.2
14030029	RCES - Operating	G.2
14030030	RCES - Indoor Air Quality	G.2
14030031	RCES - Asbestos Testing	G.2
14030032	RCES - Fire & Life Safety	G.2
14030034	RCES - Occupational Safety	G.2
14030035 14030036	RCES -Environmental Management	G.2
	Vice President for Research	G.2
14030038 14030039	Research Events and Outreach	G.2
	Vivarium Operations - Main	G.2
14037037 14039004	Research VPR Operations Clean Room Doe	G.2
14039004	Clean Room Service	G.2
14039000		F.1
14039012	VDC - Operating	G.2
14039013	Licensing Revenue	G.2
14039022	Imaging & Histology Core SC	F.1
14039025	SC Capital Reserve Clean Room Genome Center Service Center	F.1
14039025	FACS Core Service Center	F.1 F.1
14039027	SC Capital Reserve Imag & Hist	
14039028	SC Capital Reserve Genome Ctr	F.1 F.1
14039029	MoPAC Service Center	F.1
14039031	Vivarium Service Center	F.1
14039032	SC Capital Reserve Vivarium	
14039032	Imaging & Histology Revenue	F.1 G.2
14039034	Genome Revenue	G.2
14039035	MOPAC External Sales	G.2
14039037	Mass Spectrometry Svc Center	G.2 F.1
14039037		
14039070	Mass Spectrometer Cap Reserve FACS Core Reserve	F.1
14050013	GFT - Blackstone Launchpad	F.1
14051000	EEF - VPRCE Disc	J.1
14051000	Other - L Calkin Research Fund	J.1
14520002	F1 Middle School Brain Years	J.1
14520002	F2 Middle School Brain Years	E.31
14520004	Brain Health Institute	E.31 E.24
14530004	Startup - Filbey	G.2
14536001	Rsch Enh - Chapman S	
14536001	Rsch Enh - Filbey F	G.2
14536002	Rsch Enh - Krawczyk D	G.2
14537006		G.2
14538005	Rsch Enh - Rypma B TRIP - Brainhealth Research	G.2
T4220002	Thir - Drainnealth Researth	G.2

CostCenter	Cost Conton Name	
14538013	Cost Center Name	Page
	TRIP - Neuro BrainHealth Rsch CBH Miscellaneous Sales	G.2
14539006		G.2
14539008	Chair - The Meadow Foundation	G.2
14539009	Adolescent Reasoning Services	G.2
14539010	Corporate Services	G.2
14539011	1725 ENHANCEMENT OF COGNITIVE	G.2
14539014	Chair - Bert Moore	G.2
14539016	Social Cognition Services	G.2
14539018	Fellow - Dianne Cash Graduate	G.2
14539024	BPI Sales Pool	G.2
14539025	BPI Credit Card Fees	G.2
14539029	BrainHealth MRI Service Center	F.1
14539030	BrainHealth SC Capital Reserve	F.1
14550004	GFT - Friends of Brainhealth	J.1
14550046	GFT - Brainhealth Rsch Fund	J.1
14550091	GFT - Tim Initiative Alzheimer	J.1
14550144	GFT - BrainHealth Project Rese	J.1
14550163	GFT - Sammons Imaging Ctr	J.1
14551002	D Chair - E5 DEE Wyly	J.1
14551003	Crystal Charity Ball	J.2
14551004	Berman Lectures	J.2
14551007	D Chair - Pickens	J.2
14551019	DU Chair - B Smith	J.2
14551021	DU Chair - Dee Wyly	J.2
14551022	Opp Fund - Lee Roy Jordan	J.2
14551023	Opp Fund - Daryl Johnston	J.2
14551024	Opp Fund - Buck Horn	J.2
14551025	Chair - Debbie & Jim Francis	J.2
14551027	Opp Fund - Laurie G Glasgow	J.2
14551028	Other Hamon For Veteran Suppor	J.2
14551029	Spieth Family Foundation Opp	J.2
14551030	Weddle Opp Fund for BrainHeath	J.2
15020001	Planning & Analysis	E.39
15030001	SPA - Designated	G.2
15032001	OSPA RS	G.2
16030001	VP Public Affairs Operating	G.2
16051000	EEF - Pubic Affairs DOE	J.2
16051001	EEF - Public Affairs Spons	J.2
16051002	EEF - Leg Activities	J.2
17020002	Galerstein Gender Center	E.39
17020003	Commeng Salaries	E.39
17030002	VP Diversity Comm Engagement	G.2
17030003	VP Diversity - Designated	G.2
17030008	Galerstein Gender Center	G.2
17030009	Scholar - UTD Diversity	G.2
17030012	VP Diversity Salary	G.2
17030013	Community Engagement Salary	G.2
17030015	Multicultural Ctr - Central	G.2
17030021	Diversity Initiatives Salaries	G.2

CostCenter	Cost Center Name	Dogo
17039007	Galerstein Gender Center Fund	Page G.3
17039011	Multicultural Center Licensing	G.3
17040001	SS Fee - Multi-Cultu	H.1
17040001	SS Fee - Galerstein Gender Ctr	H.1
17051003	Montemayor Memorial Fund	J.2
17051004	EEF - VP Diversity	J.2
17051005	EEF - Div Fac Staff Stud Div	J.2
17051009	EEF - Military & Veteran ERG	J.2
17051010	EEF - QuTD ERG	J.2
17051011	EEF - Young Professionals ERG	J.2
17051012	EEF - Black Staff & Fac ERG	J.2
17051012	EEF - Latino Fac & Staff ERG	J.2
17051015	EEF - Women ERG	J.2
17051015	EEF - Advising ERG	J.2
17051015	Douglas Aundre Peterson Fund	J.2
17051017	EEF - Universal Access-ERG	J.2
18021007	Texas Grant	E.54
18021007	Scholar - 5th Year	E.54
18021012	Educational Aide Exemption	E.54
18024004	GEERF-TX Reskiling Support FGP	E.54
18030008	Fin Aid - UTD Promise	G.3
18030011	Fin Aid - EAG UG	G.3
18030011	Fin Aid - EAG GR	G.3
18031002	Adm&Enr Ops M&O - Operating	G.3
18031002	Adm&Enr Ops Salary - Operating	G.3
18031009	Adm Recruiting - Operating	G.3
18031013	Fin Aid Salary - Operating	G.3
18031014	Registrar Salary - Operating	G.3
18031015	Registrar M&O - Operating	G.3
18031016	Fin Aid M&O - Operating	G.3
18031017	Enr Mgmt Postage - Operating	G.3
18031017	Enr Mgmt Shared - Operating	G.3
18032013	Enr Ops M&O - Operating	G.3
18032018	Fin Aid - EAG - GR ECS	G.3
18032019	Fin Aid - EAG - UG ECS	G.3
18032020	Fin Aid - EAG - GR JSOM	G.3
18032021	Fin Aid - EAG - UG JSOM	G.3
18032022	Fin Aid - EAG - UG ATEC	G.3
18032023	Fin Aid - EAG - GR ATEC	G.3
18032024	Fin Aid - EAG - GR PA	G.3
18032025	Fin Aid - EAG - GR SPAU	G.3
18032028	A&E App Fee Salaries Op	G.3
18032029	Adm M&O - Operating	G.3
18039004	Fin Aid - TPEG Resident	G.3
18039005	Fin Aid - TPEG Nesident	
18039006	Financial Aid Administration	G.3
18039007	Scholar - Mathew Sisters	G.3
18039007	Scholar - First Graduates Fund	G.3
18039009	Registrar eDiploma	G.3
10033003	iveRistrat epithiotita	G.3

CostCenter	Cost Center Name	Page
18039010	VA Admin	G.3
18051002	Scholar - Lundell Textbk	J.2
18051003	Scholar - S Leavell	J.2
18051004	Scholar - Richardson Women Clb	J.2
18051005	Scholar - Greater TX Fnd Endo	J.2
18051006	Scholar - Alumni Assoc Fund	J.2
18051007	Scholar - Clark Pres	J.2
18051010	Scholar - Caddell	J.2
18051012	Scholar - Henry Memorial	J.2
18051015	Scholar - Seekri	J.2
18051016	Scholar - Robert W Best Fund	J.2
18051017	Scholar - Steunebrink	J.2
18051023	Scholar - Minnie K. Patton	J.2
18051025	EEF - VP Enrollment Mgmt	J.2
18051026	Scholar - NASIM Foundation	J.2
18051027	Scholar - Soc of Iran-American	J.2
18051028	Scholar - Morgan/Dunlop Schola	J.2
18051029	Scholar - Presidential Achieve	J.2
18051030	Scholar-Hicks Memorial	J.3
18051031	Scholar - Judy and Larry Sall	J.3
18051032	Fellowship - Ivan Sotelo	J.3
18051033	Scholar - Moller Endowed	J.3
18051035	Scholar/Fellow-Habibullah NED	J.3
18051036	Keith-Huckaba Student Support	J.3
18051037	Scholar - Northwood Club	J.3
18051038	White Emergency Program	J.3
18051043	Scholar - HumCap STEM	J.3
18051046	Scholar - Scott Wuensch Mem	J.3
18055075	22-23 Federal Pell Grant	1.1
18055076	22-23 Federal TEACH Grant	1.1
18055077	22-23 Federal SEOG	1.1
19020001	VP Communications State	E.39
19030001	Communications - Designated	G.3
19030002	Operating - Media Relations	G.3
19030003	Operating - Editorial	G.3
19030004	Operating - Marketing	G.3
19030005	Operating - Exec Comm	G.3
19030008	Operating - Web Services	G.3
19030010	VP Communications	G.3
19031002	VP Communications - IT Fee	G.3
19051000	EEF - VP Comm	J.3
21020004	F2 Acad Supp Provost	E.1
21030002	Academic Program Review	G.3
21030004	Provost - SACS	G.3
21030006	Provost Designated - Travel	G.3
21030016	Provost Office M&O	G.3
21030019	Faculty Mentoring	G.3
21030027	Rsch Supp - Inga Musselman	G.3
21030041	Academic Affairs Reserve	G.3

		_
CostCenter	Cost Center Name	Page
21030043	Scholar - HI TECC Support	G.4
21030072	DT Provost Office Salaries	G.4
21030077	Teaching and Learning Center	G.4
21030080	Green Fellows - Des	G.4
21030084	Instructional Improvement	G.4
21030089	ETS Operations	G.4
21030091	QEP - Orbit	G.4
21030099	DT- Academic Governance	G.4
21030146	O'Donnell Auditorium	G.4
21030148	DT- Asian Studies	G.4
21030150	New Faculty Salaries	G.4
21030151	VP Academic Affairs Salary	G.4
21031028	Media Services	G.4
21031032	Media Services - IT Fee	G.4
21031033	Testing Center - IT Fee	G.4
21037005	Rsch Enh - Diehl P	G.4
21039017	Advance Placement Inst	G.4
21039032	F Fellow - McDermott Prof #1	G.4
21039033	F Fellow - McDermott Prof #2	G.4
21039034	F Fellow - McDermott Prof #3	G.4
21039035	F Fellow - McDermott Prof #4	G.4
21039036	F Fellow - McDermott Prof #10	G.4
21039042	Eugene McDermott Prof #11	G.4
21039043	Media Services Revenue Acct	F.1
21039045	Archer Program Fee Income	G.4
21039046	AS - Community Class	G.4
21039048	Archer Scholars & Fellows	G.4
21039049	Archer Instructional Support	G.4
21039050	Archer Fellow Support Services	G.4
21039051	Archer Staff Support	G.4
21039053	UTD General Endowment	G.4
21050061	GFT - Asian Studies	J.3
21051010	D Chair - E0 Green MCD	J.3
21051016	D Chair - E0 Green Sysbio 2	J.3
21051017	Prof - E0 Green Sysbio 2	J.3
21051018	Prof - E2 Green Sysbio 3	J.3
21051020	Prof - E2 Green Sysbio 1	J.3
21051021	Grn Dist Lect Series	J.3
21051022	Scholar - Green Endw Schlar Fd	J.3
21051038	Chair - E5 Green Sysbio 3	J.3
21051040	Chair - E2 Green Sysbio 2	J.3
21051043	EEF - XO AA Prog Supp	J.3
21051044	EEF - Kusch Lectures	J.3
21051048	Scholar - Cecil Green Quasi	J.3
21051049	Fac Fellow - Scholars Prog #5	J.3
21051050	F Fellow - McDermott Prof #6	J.3
21051051	F Fellow - McDermott Prof #7	J.3
21051052	F Fellow - McDermott Prof #8	J.3
21051054	F Fellow - McDermott Prof #9	J.3

CostCenter	Cost Center Name	Page
21051055	F Fellow - McDermott Prof #10	J.3
21051058	Scholar - Archer Alumni	J.3
21051059	Scholar-Carlson Scholarship QR	J.3
21051061	Archer Center Trust Friends	J.3
21051061	Archer Center Quasi Endowment	J.3
21051062	Scholar - Todd M. Hill Alumni	J.3
21051064	Funk Charitable Foundation End	J.3
21051065	Romano Emergency Scholar Fund	J.3
21051068	Elizabeth & James Bayless Endw	J.3 J.3
21051069	Bjornson Endw for Archer Ctr	J.3 J.3
21051009	Scholar - Eisenberg for Archer	J.3
21220001	Undergraduate Education	E.15
21230026	Dean Of Undergrad Education	G.4
21231005		G.4 G.4
21231005	UGAdvFee - Central UG Advising	
	UGAdvFee - HIth Prof Advising	G.4
21231008	UGAdvFee - Legal Prof Advising	G.4
21231016	UGAdvFee - GEMS	G.4
21231020	UGAdvFee - Dean of UG Edu Oper	G.4
21231021	First Year Leader Program	G.4
21231022	UG Education Mentor Program	G.4
21231023	UG Success Scholars Program	G.4
21231024	Cultural Scholars Program	G.4
21231025	Peer Lead Team Learning	G.4
21231026	Peer Tutoring Math & Science	G.4
21231027	Supplemental Instruction	G.4
21231028	Writing Center - Comm Lab	G.4
21231029	Academic Success Coaching PALS	G.4
21231030	SSC-Technical & Media Services	G.4
21231031	Peer Education Program	G.4
21231033	Learning Resources - Adv Fee	G.5
21239007	MCAT Review	G.5
21239008	ALEKS	G.5
21239009	Learning Resources	G.5
21239016	Champagne Undergraduate Rsch	G.5
21240001	SS Fee - Mock Trial	H.1
21240005	SS Fee - Legal Mediation	H.1
21240006	SS Fee - Moot Court	H.1
21251004	D Chair - Undergraduate	J.3
21251005	Scholar - Pinch Undergraduate	J.3
21251012	Opp Fund - Champagne A - PrLaw	J.3
21330001	Eodiah - Designated	G.5
21330004	Translation Center	G.5
21330014	UTD Crow - Operating	G.5
21330016	Rsch Supp - T Miller	G.5
21336001	Rsch Enh - Hanushek E	G.5
21336003	Rsch Enh - Andrews R	G.5
21337001	Rsch Enh - TSP	G.5
21338004	TRIP - Texas Schools Project	G.5
21339005	Other-EODIAH Fund Quasi-Endow	G.5

CostCenter	Cost Center Name	Page
21339007	Texas Schools Project Ext Sale	G.5
21339009	EOF- Naples Center	G.5
21339010	AmonCarter	G.5
21351001	DU Chair - Richard R Brettell	J.3
21351002	D Chair - E. O 'Donnell	J.3
21351003	D Chair - E. O 'Donnell 2	J.3
21351004	D Chair - E. O 'Donnell 3	J.4
21351005	D Chair - E. O 'Donnell 4	J.4
21351006	Fellow - Edith O 'Donnell GR	J.4
21351007	The Edith O 'Donnell Institue	J.4
21351009	Prof - E1 K R Cecil	J.4
21351010	D Chair - E1 M Mcdermott	J.4
21351012	Other R Bretell Lectureship Aw	J.4
21351018	Trish & Richard Kurjan Fund	J.4
21351019	Crow Museum of Asian Art Endw	J.4
21437003	Rsch Enh - Engineer C	G.5
21437004	Rsch Enh - Kildebeck E	G.5
21438000	TRIP RettSyndrome.org Kilgard	G.5
21438001	TRIP RettSyndrome.org Hays	G.5
21451004	Biomedical Devices Fund	J.4
21531002	Library Acquisition - Central	G.5
21531004	Library Salaries	G.5
21531005	Library Des - Operating	G.5
21532001	Library Fine Lost Book	G.5
21535001	GFT - Mcdermott Friends	G.5
21539002	Special Collection - Operating	G.5
21543001	IL Fee - Library Services	H.1
21551001	Mclemore End Fund	J.4
21551002	Air America Holding Fund	J.4
21551003	Aviation Library Fund	J.4
21551004	Jalonick Memorial Fund	J.4
21551005	Friends Library Endw	J.4
21551006	Philatelic Res Fund	J.4
21551007	Doolittle Library	J.4
21551008	Library Enhancements	J.4
21551009	Opp Fund - Hamilton	J.4
21551010	Opp Fund - James & J. Davilla	J.4
21551012	Opp Fund - Jan Collmer	J.4
21551013	Opp Fund - Judy & Larry Sall	J.4
21551014	Opp Fund - Miriam Watson	J.4
21551015	Madeline Safley/Clare Derey	J.4
21551016	Twirly Birds Endowment	J.4
21551018	McDermott Scholars Class 2017	J.4
21620000	Graduate Education	E.15
21630005	DT- Graduate Education Operati	G.5
21630009	Dissertation Research Awards	G.5
21631003	Dean GR Adv Fee-Grad Education	G.5
21637003	Rsch Enh - Gonzalez J	G.5
21651001	Fellow - Daniel	J.4
		3.4

CostContor	Cost Conton Name	Dage
CostCenter	Cost Center Name	Page
21651002	Betty Gifford GR Scholar	J.4
21651003	EEF - X0 GS Program Support	J.4
21651004	EEF Johnson Chair Graduate Edu	J.4
21820013	Rsch Supp - CVL	E.24
21830003	CVL Outreach - Designated	G.5
21836001	Rsch Enh - Park D	G.5
21836003	Rsch Enh - Rugg M	G.5
21836005	Rsch Enh - Kennedy K	G.5
21836006	Rsch Enh - Rodrigue K	G.5
21836007	Rsch Enh - Gagaan Wig	G.5
21836008	Rsch Enh - Basak	G.5
21839006	D Chair - ELL New - BBS	G.5
21850013	GFT - Wig McDonnell	J.4
21851001	DU Chair - CVL BBS	J.4
21851004	Booziotis Fund	J.4
21851005	Opp Fund - Pomberg & Hammer	J.4
21851006	EEF - Unrestricted CVL	J.4
21851007	Other Asche Fund	J.4
21851008	Booziotis Neuroscience Lecture	J.4
21851009	Booziotis Public Lecture Aging	J.4
21920001	Foundation Modern Euro CIV	E.24
21930005	Ackerman Operations- Designate	G.5
21939005	Annual Scholars Conference	G.5
21950002	GFT - Holocaust Programs	J.4
21951000	Holocaust Library Collection	J.4
21951001	Ackerman Ctr For Holocaust	J.4
21951002	Einspruch Lectures	J.4
21951003	D Chair - Hillel A. Feinberg	J.4
21951004	Fellow - Belo	J.4
21951005	Chair - Lewis Holo	J.4
21951007	D Prof - Rabin	J.4
21951009	Fellow - Mala & A. Einspruch	J.4
21951010	Opp Fund - Schuman-Ellman	J.5
21951011	Fellow - Mike Jacobs in Holo	J.5
21951012	Rsch Supp - Ozsvath Research	J.5
21951013	Rsch Supp - Abrams Research	J.5
21951014	Fellow - Ozsvath Post-Doc	J.5
21951015	Ackerman Center Conf and Lec	J.5
21951016	Prof - Wald Prof in Holocaust	J.5
21951017	Schwarz Endowment in Holocaust	J.5
21951018	Gundy Family Endw in Holocaust	J.5
21951019	RFTF2: Researching for future	J.5
21951020	Barnett Scholars' Conf Endowme	J.5
21951021	Max and Florence Wolens Rsch	J.5
21951023	Chair - Miriam Lewis Barnett	J.5
22020001	Honors Programs	E.15
22030001	Archer Housing	G.5
22030002	Honors Advisement	G.5
22030003	NMSP Operations	G.5

CastCastas	Cost Conton Name	Dogo
CostCenter	Cost Center Name Phi Kappa Phi Operations - DT	Page G.5
22030005 22030006	Honors Operations - Designated	G.5
22030007	CV Courses - Designated	G.5
22030007	Terry Scholarship Program - DT	G.6
22030008	National Merit FY19 Stipend	G.6
22030019	Dean Honors Oper - Designated	G.6
22030015	National Merit FY20 Stipend	G.6
22030021	National Merit FY21 Stipend	G.6
22030021	National Merit FY22 Stipend	G.6
22030022	National Merit FY23 Stipend	G.6
22039003	Dean of Honors College	G.6
22040001	SS Fee - Model Un	H.1
22051001	Green Center Library	J.5
22051002	Thomsen Fund Honors College	J.5
22051003	Victor Worsfold Grant Program	J.5
22051004	Chair - McDermott Cook Honors	J.5
22051005	McDermott Undergraduate Resear	J.5
22051006	Clark - Memorial Fund	J.5
22130001	Debate Program Support	G.6
22130002	Scholar - Debate	G.6
22139002	Debate Camp	G.6
22140001	SS Fee - Debate Comp	H.1
31020001	AH FS - Academic	E.2
31020002	A&H Deans Office Salary	E.2
31020006	A&H FS - NTT	E.2
31022008	A&H Central Lab Fees	E.2
31030003	Theater and Dance	G.6
31030007	A&H Deans - Operating	G.6
31030011	A&H - TA	G.6
31030012	A&H - TA Summer	G.6
31030019	Center For Values	G.6
31030020	A&H Program Staff Salaries	G.6
31030021	A&H FS - 3000	G.6
31030035	CUSLAI	G.6
31030037	T/TT Faculty Salary Reserve	G.6
31030038	Center For Translation Studies	G.6
31031001	UGAdvFee - A&H	G.6
31031004	Infra Fee - A&H	G.6
31036004	Rsch Enh - Brown M	G.6
31037011	AH IDC Earnings	G.6
31039004	CV4 Sales Revenue	G.6
31039005	Reunion Journal	G.6
31039007	Raw Grad Student Symposium	G.6
31039011	Athenaeum Review	G.6
31040001	SS Fee - Pep Band	H.1
31040002	SS Fee - Reunion	H.1
31040004	SS Fee - Drumline	H.1
31051001	Scholar - Armstrong R	J.5
31051002	Lord Taylor Art Bn	J.5

C1C1	Cart Carta Name	
CostCenter	Cost Center Name	Page
31051003	Scholar - Jordan Schl Arts	J.5
31051004	Prof - E1 Rockover	J.5
31051005	Prof - E1 Watson	J.5
31051006	Bone Creative Writin	J.5
31051007	Chair - E1 A A MCD	J.5
31051009	Chair - E1 A H MCD	J.5
31051010	Scholar - Nelsen Writing	J.5
31051011	Prof - Cleveland	J.5
31051013	Opp Fund - In Honor Dean Kratz	J.5
31051014	Opp Fund - Betty Bitsy Carter	J.5
31051015	Opp Fund - Robinson S of A&H	J.5
31051016	Frank R Rossiter Book Award	J.5
31051017	Scholar - Gavin R. G. Hambly	J.5
31051019	Opp Fund - Sabine Madriguera	J.5
31051027	Opp Fund - Jelcy & C Romberg	J.5
31051028	EEF - Deans Discretionary	J.5
31051029	EEF - X1 Founders Prof	J.5
31051030	EEF - A&H Ashbel Smith 2	J.5
31051031	Wolfgang Rindler Memorial Fund	J.5
31051032	McClintock Memorial Harp Fund	J.5
31051033	D Prof - Stone	J.5
31051034	Rsch - Dennis Kratz Endw Fund	J.5
31051035	Scholar/Fellow - Stone	J.5
31051036	Scholar & Fellow - Lambert A&H	J.5
31051038	Opp - Guitar Opportunity Fund	J.6
31051039	Comer Collection Director's Fd	J.6
31051040	Comer Collection Lecture Fund	J.6
31051041	Comer Collection RA Fund	J.6
31051602	Scholar - Elterman	J.6
31051604	A&H Scholar in Residence Prgrm	J.6
31230005	A &P Curricular Account	G.6
31230006	A &P Season Budget	G.6
31239003	Arts and Perform Use Fee	G.6
31246001	Performing Arts	H.1
31251002	EEF - A&H Perform Arts	J.6
32020001	Rsch Supp - NSM	E.24
32039001	Rsch Supp R Draper Fund	G.6
32039004	Draper Faculty Award	G.6
32051001	Opp Fund - Lynn & Tom Mcintire	J.6
32051005	Opp Fund - NS&M in Honor	J.6
32051006	Scholar - Ray Allum Math & Phy	J.6
32051008	D Chair - In NS&M 2	J.6
32051009	D Chair - In NS&M 1 Operating	J.6
32051003	Opp Fund - Anvar & N Zakhidov	J.6
32051010	Fellow - Mei Lein	J.6
32051011	Scholar - Dr John Jagger	J.6
32051012	Fellow -W B Hanson for Physics	J.6
32051014	Ester & Duck Yang Scholarship	J.6
32051017	D U Chair - Johnson	J.6
32031017	o chair Johnson	1.0

CostCenter	Cost Center Name	Page
32051018	Chair - Johnson #7	J.6
32051019	Chair - Johnson #6	J.6
32051020	Chair - Johnson #5	J.6
32051021	Chair - Johnson #1	J.6
32051022	Chair - Johnson #2	J.6
32051023	Chair - Johnson #3	J.6
32051024	Chair - Johnson #4	J.6
32051025	Prof - Jack P. Mize, PhD	J.6
32051029	Braniff Airways for Space Sci	J.6
32120001	NS&M FS - Dean Office Academic	E.3
32120003	NS&M Dean Office Salary	E.3
32120006	NS&M Dean Office Spc Ops	E.3
32120013	S.I. Center Applied Biology	E.29
32120016	SI Center Applied Biology 2	E.29
32122004	NSM - Lab Fees	E.3
32130004	NS&M Deans - Operating	G.6
32130028	T/TT Faculty Salary Reserve	G.6
32131004	Infra Fee - NS&M	G.6
32131005	UGAdvFee - NS&M UG Support	G.6
32137004	IDC Earnings	G.6
32137005	ICR - NS&M	G.6
32150003	GFT - NS&M Donations	J.6
32151003	Scholar - Julia Van Nes	J.6
32151004	Fellow - Excellence En 2	J.6
32151006	Prof - E2 Lundell	J.6
32151009	NMSI UTeach Endowment	J.6
32151010	Excellence Res End 2	J.6
32151011	McMechan Student	J.6
32220001	NS&M FS - Chemistry Academic	E.3
32220003	NS&M FS - Chemistry NTT	E.3
32220004	NS&M Chemistry - Adm Salary	E.3
32220021	Startup - Julia Chan	E.24
32230003	NS&M Chemistry - Operating	G.6
32230005	NS&M - TA Chemistry	G.6
32230027	NS&M FS - Chem NTT	G.6
32230028	NS&M FS - Chemistry Summer	G.6
32231001	Infrastructure - Chemistry	G.6
32236002	Rsch Enh - Stefan M	G.6
32236003	Rsch Enh - Balkus K	G.6
32236004	Rsch Enh - Ferraris J	G.7
32236006	Rsch Enh - Musselman I	G.7
32236011	Rsch Enh - Yang D	G.7
32236015	Rsch Enh - Smaldone R	G.7
32236016	Rsch Enh - Gassensmit	G.7
32236017	Rsch Enh - Chan J	G.7
32236019	Rsch Enh - Sheel Dodani	G.7
32236020	Rsch Enh - Sheena Darcy	G.7
32236021	Rsch Enh - Gabriel Meloni	G.7
32237008	Rsch Enh - Zheng	G.7

CostCenter	Cost Center Name	Page
32237012	Rsch Enh - Ahn	G.7
32237037	Rsch Enh - Gevorgyan, Vladimir	G.7
32237041	Rsch Enh - Mengxiao Yu	G.7
32239004	Chemical Storeroom	F.1
32239011	Liquid Nitrogen Service Center	F.1
32239016	2022 BIC - GrapheneTX	G.7
32251007	Scholar - Moore Grad Chemistry	J.6
32251008	D Chair - E2 Welch Chem 2	J.6
32251009	D Chair - E2 Green Sysbio 1	J.6
32251012	Prof - Sherry Chemistry	J.6
32320001	NS&M FS - Geoscience Academic	E.3
32320003	NS&M FS - Geoscience NTT	E.3
32320004	NS&M Geoscience - Admin Salary	E.4
32330002	NS&M Geoscience - Operating	G.7
32330004	NS&M - TA Geoscience	G.7
32330006	NS&M - TA Geoscience Sum	G.7
32330010	Rsh Development DT Geo	G.7
32330014	DES NSM FS GEOSCI NTT	G.7
32331001	Infrastructure - Geoscience	G.7
32332001	FTrip Fee - Geoscience Accts	G.7
32336007	Rsch Enh - David Lumley	G.7
32336008	Rsch Enh - Geissman J	G.7
32336012	Rsch Enh - Henjun Zhu	G.7
32337007	ICR - Lithospheric	G.7
32339005	Geophysical Consortion Fund	G.7
32339006	Rsch - Carter Fund Geo	G.7
32351002	Scholar - Dallas Gem Min Schol	J.6
32351003	Scholar - Scales Schl Geoscien	J.6
32351005	Scholar - Wilhelm Mem Fund	J.6
32351007	Scholar - Urban	J.6
32351008	Fellow - Hales	J.6
32351009	Geoscience Program Unres	J.6
32351011	Scholar - Oppenheim	J.6
32351012	Scholar - Kristian Soegaard	J.6
32351014	Opp Fund - Schwartz	J.7
32351015	Opp Fund - Qingming Yang	J.7
32351016	Opp Fund - Geosci Alum Energy	J.7
32351017	Richard M Mitterer Excellence	J.7
32351018	Scholar/Fellow - Brzostowski	J.7
32351019	Fac Fellow - Rutford Geo	J.7
32351021	Scholar - Carter	J.7
32351023	Fellow - Carter	J.7
32351024	Petroleum Geo Fund	J.7
32351025	Opp Fund - Gaynor	J.7
32351026	Opp Fund - Geissman Geoscience	J.7
32351028	Opp Fund - Dist Alum Awd Honor	J.7
32351029	Opp Fund - Geoclub Legacy	J.7
32351031	Opp Fund - Scott Garrick	J.7
32351032	EEF - X2 IDA Green Prof	J.7

CostCenter	Cost Center Name	Dago
32351033	Fellow - Carter Masters Fund	Page J.7
32420001	NS&M FS - Math Science Acad	E.4
32420001	NS&M FS - Math Science Acad NS&M FS - Math Science NTT	E.4
32420003	NS&M Math Science Admin Salary	E.4
32420004	NS&M Math - Operating	G.7
32430002	NS&M - TA Math Science	G.7
32430004	DES NSM FS MATH NTT	G.7
32430020	Infra Fee - Math S	G.7
32431001	NSM - TA Math Sci - Infra Fee	G.7
32436001	Rsch Enh - Efromovich	G.7
32436001	Rsch Enh - Dragovic V	G.7
32436007	Rsch Enh - Biswas	G.7
32436014	Rsch Enh - Yulia Gel	G.7
32436014	Rsch Enh - Oleg Makarenkov	G.7
32436017	Rsch Enh - Susan Minkoff	G.7
32436017	Rsch Enh - Anh Tran	G.7
32436019	Rsch Enh - Yifei Lou	G.7
32437035	Rsch Enh - Arreche, Carlos	G.7
32437035	Rsch Enh - Ohsawa, Tomoki	G.7
32437039	Rsch Enh - Ronan Conlon	G.7
32437033	Rsch Enh - Coskunuzer	G.7
32437040	Rsch Enh - Sunyoung Shin	G.7
32520001	NS&M FS - Biology Academic	E.4
32520001	NS&M FS - Biology NTT	E.4
32520003	NS&M Biology Admin Salary	E.4
32530004	NS&M Biology - Operating	G.7
32530002	NS&M - TA Biology	G.7
32530004	NS&M - TA Biology NS&M - TA Biology Summer	G.8
32530000	NS&M FS - Biology NTT	G.8
32531001	Infrastructure - Biology	G.8
32536005	Rsch Enh - Reitzern L	G.8
32536003	Rsch Enh - Mcb Dept	G.8
32536013	Rsch Enh - Palmer	G.8
32536015	Rsch Enh - Winkler D	G.8
32536018	Rsch Enh - Campbell Z	G.8
32536019	Rsch Enh - Nikki Delk	G.8
32536021	Rsch Enh - Tae Hoon Kim	G.8
32536023	Rsch Enh - Faruck Morcos	G.8
32536028	Rsch Enh - Zhenyu Xuan	G.8
32537010	Rsch Enh - Zhang L	G.8
32537020	Rsch Enh - Zhang M	G.8
32537025	Rsch Enh - Jyoti Misra	G.8
32537037	Rsch Enh - Lin Jia	G.8
32539004	RKDA Account	G.8
32539005	RKDA De Nisco	G.8
32539003	RKDA Wang	G.8
32539010	D Chair- Draper Biological Sci	G.8 G.8
32539013	Rsch Supp - Purna Joshi	
32539013	Rsch Supp - Nicholas Dillon	G.8
32333317	noon supp - Micholds Dillott	G.8

CostCenter	Cost Center Name	Page
32550010	GFT - Reitzer Research	J.7
32551013	Roy Clowes Mem Fund	J.7
32551014	Scholar - Harris Memorial Fund	J.7
32551015	D Chair - E0 Green Sysbio 3	J.7
32620004	Nano Technology S.I. F2	E.30
32620007	Rsch Dev - Mac Institute	E.24
32630004	Rsh Development DT Mac Insti	G.8
32636002	Rsch Enh - Baughman R	G.8
32636003	Rsch Enh - Aliev A	G.8
32639002	Nanotech Revenue 639452	G.8
32651004	D Chair - E2 Welch Chem 1	J.7
32651005	Scholar - Macdiarmid	J.7
32720001	NS&M FS - Physics Academic	E.4
32720003	NS&M FS - Physics NTT	E.4
32720004	NS&M Physics - Admin Salary	E.4
32730004	NS&M Physics - Operating	G.8
32730006	NS&M - TA Physics	G.8
32730009	NS&M - TA Physics Summer	G.8
32730016	UG Research - Physics	G.8
32730020	NS&M FS - Physics Summer	G.8
32730023	DES NSM FS PHYSICS NTT	G.8
32731002	Infra Fee - Physics	G.8
32736005	Rsch Enh - Izen J	G.8
32736007	Rsch Enh - Gartstein Y	G.8
32736008	Rsch Enh - Zhang C	G.8
32736009	Rsch Enh - King L	G.8
32736010	Rsch Enh - Lumata L	G.8
32736012	Rsch Enh - Lee M	G.8
32736015	Rsch Enh - Bing Lv	G.8
32736017	Rsch Enh - Fan Zhang	G.8
32736018	Rsch Enh - Michael Kesden	G.8
32736019	Rsch Enh - Kalovan Penev	G.8
32737007	Rsch Enh - Ishak-Bous M	G.8
32737007	Rsch Enh - Malko A	G.8
32737011	Rsch Enh - Jason Slinker	G.8
32737027	Rsch Enh - Kolodrubetz	G.8
32751006	Margie Renfrow Scholarship Fun	J.7
32751007	Fellow - Min Li and Dora S Lee	J.7
32820001	NS&M FS - Sci Ed Academic	E.4
32820003	NS&M FS - Sci Ed-NTT	E.5
32820004	NS&M FS - F2 SI Sem	E.5
32820005	NS&M Science Ed - Admin Salary	E.5
32830005	NS&M Science Ed - Admin Salary	G.9
32830007	NS&M - TA Science Education	G.9
32830007	NS&M - TA Science Ed Summer	G.9
32830005	DES NSM FS SCIED NTT	
32831001	Infrastructure - NS&M Sci Ed	G.9 G.9
32831001	AdvFee - Science Education	G.9
32836001		G.9
32030001	Rsch Enh - Urquhart M	6.9

CostCenter	Cost Contor Nama	
32839002	Cost Center Name C-SER General Account	Page
32851003	Scholar - UTH GR TX Foundation	G.9
32851003	Hamon Charitable UTeach	J.7
32851005	TI Foundation UTeach Dallas	J.7 J.7
32851006	6th Tellabs - Endowment	J.7 J.7
32851008	Opp Fund - Drake Science/Math	
32851009	UTeach	J.7 J.7
32930001	Hanson Center	G.9
32936001	Rsch Enh - Anderson P	G.9
32936001	Rsch Enh - Hairston M	G.9 G.9
32936005	Rsch Enh - Heelis R	G.9
32936009	Rsch Enh - Lary	G.9
32936011	Rsch Enh - Rodrigues R	G.9
32936011	Rsch Enh - Chen L	G.9
32936012	Rsch Enh - Stoneback R	G.9
32936013	Rsch Enh - Cesar Valladares	G.9
32937012	Rsch Enh - Yun-Ju Chen	G.9
32951007	William B Hanson Student Suppo	J.7
33020002	EPPS FS - Academic	E.6
33020002	EPPS Dean Office Salary	E.6
33020011	EPPS Admin Salaries	E.6
33020011	EPPS FS - NTT	E.6
33020062	Rsch Supp - EPPS	E.24
33030015	EPPS Deans Office - Operating	G.9
33030018	EPPS - RA	G.9
33030018	EPPS PNM Student Enrichment	G.9
33030047	EPPS - TA Stipend Gis	G.9
33030047	EPPS - TA Stipend Pol Sci	G.9
33030049	EPPS - TA Stipend PNM	G.9
33030050	EPPS - TA Stipend IPE PPPE	G.9
33030058	EPPS Graduate Program Admin Sa	G.9
33030060	EPPS FS - T/TT	G.9
33030061	EPPS FS - NTT	G.9
33030115	T/TT Faculty Salary Reserve	G.9
33031006	Infra Fee - EPPS	G.9
33031007	UGAdvFee - EEPS	G.9
33032005	GR Support DT - EPPS	G.9
33036012	Rsch Enh - Beron K	G.9
33036014	Rsch Enh - Crim	G.9
33036020	Rsch Enh - Brandt P	G.9
33036021	Rsch Enh - Qiu F	G.9
33036046	Rsch Enh - Chun Y	G.9
33036048	Rsch Enh - Sabharwal M	G.9 G.9
33036051	Rsch Enh - Kim D	G.9 G.9
33036054	Rsch Enh - Cummings A	G.9 G.9
33036058	Rsch Enh - Vito D'Orazio	
33036059	Rsch Enh - May Yuan	G.9
33037012	Rsch Enh - Bray	G.9
33037014	EPPS IDC Earnings	G.9
		G.9

CostCenter	Cost Center Name	Dono
33037037	Rsch Enh - Elizabeth Searing	Page
33039016	PNM Conferences	G.9
33039017	Prof - Holmes Jr. Prof Qausi-U	G.9
33039023	Opp Fund- Public and Nonprofit	G.9
33039024	Scholar - Political Science	G.10
	Scholar - Shukla Memorial Fund	G.10
33051001		J.7
33051002	Scholar - Hoch	J.7
33051003	Prof - X3 Shukla	J.7
33051004	Scholar - Kain	J.7
33051006	Scholar - Charles C Mckinney	J.7
33051007	Scholar - Parson	J.7
33051008	Prof - X3 Kain	J.7
33051009	Scholar - Rita Mae Kelly	J.7
33051010	Scholar - Terry Leaders	J.7
33051011	Scholar - Fred Hill Endowment	J.7
33051013	Fellow - Keith Lankford Taylor	J.7
33051017	Prof - Robert E Holmes Jr	J.7
33051018	EEF - X3 Berkner Prof	J.7
33051019	EEF - X3 Prog Supp	J.7
33051021	EEF - X3 A Smith Prof 2	J.7
33051022	EEF - Ashbel Smith GIS #2	J.8
33051023	EEF-Ashbel Smith Economics #1	J.8
33051024	EEF - Shukla Prof	J.8
33051027	Scholar - McLovin Scholarship	J.8
33051028	Opp Fund-Jessica&Bradley Watts	J.8
33051029	Scott International Experience	J.8
33051032	Felllow - Douglas J. Watson	J.8
33051033	Student Sup - Doug Kiel Fund	J.8
33051034	Other - Pay It Forward Fund	J.8
33051036	Opp Fund - School of EPPS	J.8
34020001	MGMT FS - Academic	E.7
34020002	Research Expenditure	E.25
34020006	MGMT FS - Summer	E.7
34020008	JSOM FS - NTT	E.7
34020011	Mgmt Admin Staff Salary	E.7
34020015	DOE Cohort MBA	E.7
34030001	Research Expenditure	G.10
34030008	JSOM Deans Office - Operating	G.10
34030011	JSOM - TA	G.10
34030012	JSOM - Student Worker	G.10
34030013	JSOM - TA Summer	G.10
34030021	JSOM Rsch Stanimir Markov	G.10
34030022	JSOM Rsch Ashiq Ali	G.10
34030023	JSOM Rsch Gil Sadka	G.10
34030024	JSOM Rsch Chris Linsteadt	G.10
34030025	JSOM Rsch Jieying Zhang	G.10
34030029	JSOM Rsch Jennifer Johnson	G.10
34030031	JSOM Rsch Naim Ozel	G.10
34030032	JSOM Rsch Maria Loumioti	G.10

CostCenter	Cost Center Name	Dono
34030033	JSOM Rsch Mary Beth Goodrich	Page
34030033	JSOM Risch Matt Polze	G.10
34030034	JSOM Rsch Matt Polze JSOM Rsch Ramachandran Nataraj	G.10
34030035	JSOM Risch Ramachandran Nataraj	G.10 G.10
34030039	JSOM Risch John Gamino	G.10 G.10
34030035	JSOM Rsch Steven Solcher	G.10 G.10
34030040	JSOM Rsch Suresh Radhakrishnan	G.10 G.10
34030041	JSOM Rsch Surya Janakiraman	G.10 G.10
34030042	JSOM Rsch Tiffany Bortz	G.10 G.10
34030043	JSOM Rsch Joseph Mauriello	G.10 G.10
34030044	JSOM Risch Umit Gurun	G.10 G.10
34030043	JSOM Rsch William Cready	G.10
34030047	JSOM Risch Ying Huang	G.10 G.10
34030049	JSOM Risch Yillig Hadrig	G.10 G.10
34030050	JSOM Rsch Zhonglan Dai	G.10 G.10
34030051	JSOM Rsch Alejandro Zentner	G.10 G.10
34030053	JSOM Rsch Jean-Marie Meier	G.10 G.10
34030054	JSOM Rsch Xiaoxiao Tang	G.10 G.10
34030054	JSOM Rsch Christian VonDrathen	G.10 G.10
34030058	JSOM Risch Feng Zhao	G.10 G.10
34030061	JSOM Rsch Harold Zhang	G.10 G.10
34030063	JSOM Rsch Vikram Nanda	G.10 G.10
34030064	JSOM Rsch Kelsey Wei	G.10 G.10
34030065	JSOM Rsch Michael Rebello	G.10 G.10
34030066	JSOM Rsch Simon Siegenthaler	G.10 G.10
34030067	JSOM Rsch Nina Baranchuk	G.10 G.10
34030067	JSOM Rsch Peter Lewin	G.10 G.10
34030069	JSOM Rsch Robert Kieschnick	G.10 G.10
34030070	JSOM Rsch Stanley Liebowitz	G.10 G.10
34030070	JSOM Risch Yexiao Xu	G.10 G.10
34030075	JSOM Rsch Alain Bensoussan	G.10 G.10
34030075	JSOM Rsch Avanti Sethi	G.10 G.10
34030078	JSOM Rsch Atanu Lahiri	G.10 G.11
34030079	JSOM Rsch Divakar Rajamani	G.11 G.11
34030075	JSOM Rsch Ganesh Janakiraman	G.11 G.11
34030082	JSOM Rsch Harpreet Singh	G.11 G.11
34030082	JSOM Rsch Shaojie Tang	
34030084	JSOM Rsch Huseyin Cavusoglu	G.11 G.11
34030087	JSOM Rsch Judd Bradbury	G.11 G.11
34030087	JSOM Rsch Zhe Zhang	G.11 G.11
34030089	JSOM Risch Kannan Ramanathan	
34030090	JSOM Rsch Kathryn Stecke	G.11
34030091	JSOM Risch Lou Thompson	G.11
34030091	JSOM Risch Lou Thompson JSOM Risch Mark Thouin	G.11
34030093	JSOM Rsch Metin Cakanyildirim	G.11
34030094	JSOM Rsch Athena Alimirzaei	G.11
34030094	JSOM Rsch Milind Dawande	G.11
34030096		G.11
34030098	JSOM Rsch Ozalp Ozer	G.11
34030030	JSOM Rsch Radha Mookerjee	G.11

CostCenter	Cost Center Name	Dage
34030099	JSOM Rsch Shawn Alborz	Page
34030099		G.11
34030101	JSOM Rsch Srinivasan Raghunath	G.11
	JSOM Rsch Sumit Majumdar	G.11
34030103	JSOM Rsch Sumit Sarkar	G.11
34030104	JSOM Rsch Suresh Sethi	G.11
34030105	JSOM Rsch Syam Menon	G.11
34030106	JSOM Rsch Varghese Jacob	G.11
34030107	JSOM Rsch Vijay Mookerjee	G.11
34030109	JSOM Rsch Young Ryu	G.11
34030110	JSOM Rsch Zhiqiang -Eric Zheng	G.11
34030111	JSOM Rsch Abhijit Biswas	G.11
34030112	JSOM Rsch Alexander Edsel	G.11
34030113	JSOM Rsch Parneet Pahwa	G.11
34030115	JSOM Rsch Bps Murthi	G.11
34030116	JSOM Rsch Brian Ratchford	G.11
34030118	JSOM Rsch Fang Wu	G.11
34030119	JSOM Rsch Guido Tirone	G.11
34030120	JSOM Rsch Julie Hayworth	G.11
34030121	JSOM Rsch Nanda Kumar	G.11
34030123	JSOM Rsch Ram Rao	G.11
34030124	JSOM Rsch Upender Subramanian	G.11
34030128	JSOM Rsch Cuili Qian	G.11
34030129	JSOM Rsch David Ford	G.11
34030130	JSOM Rsch Diane Mcnulty	G.11
34030131	JSOM Rsch Eric Tsang	G.11
34030132	JSOM Rsch Hubert Zydorek	G.11
34030134	JSOM Rsch Habte Woldu	G.11
34030135	JSOM Rsch Jack Kimzey	G.11
34030139	JSOM Rsch Kathryn Lookadoo	G.11
34030140	JSOM Rsch Laurie Ziegler	G.11
34030141	JSOM Rsch Livia Markoczy	G.12
34030143	JSOM Rsch Maria Hasenhuttl	G.12
34030145	JSOM Rsch Mcclain Watson	G.12
34030146	JSOM Rsch Mike Peng	G.12
34030147	JSOM Rsch Britt Berrett	G.12
34030150	JSOM Rsch Rajiv Shah	G.12
34030152	JSOM Rsch Victoria Mccrady	G.12
34030153	JSOM Rsch Sheen Levine	G.12
34030154	JSOM Rsch Seung-Hyun Lee	G.12
34030155	JSOM Rsch Tevfik Dalgic	G.12
34030157	JSOM Rsch Zhiang John Lin	G.12
34030159	JSOM Rsch Alejandro Rivera	G.12
34030160	JSOM Rsch Ayfer Gurun	G.12
34030161	JSOM Rsch Steven Xiao	G.12
34030162	JSOM Rsch Han Xia	G.12
34030165	JSOM Rsch Sanjay Jain	G.12
34030167	JSOM Rsch Jiangging Chen	G.12
34030168	JSOM Rsch Emily Choi	G.12
34030169	JSOM Rsch Ahmet Simsek	G.12
		0.12

CostCenter	Cost Center Name	Dago
34030170	JSOM Rsch Sarah Moore	Page G.12
34030171	JSOM Rsch Larry Chasteen	G.12
34030172	Enternal Affairs	G.12
34030175	JSOM FS - NON T/TT	G.12
34030176	JSOM Rsch Jeff Weekley	G.12
34030177	JSOM Rsch Sora Jun	G.12
34030180	JSOM Rsch Ningzhong Li	G.12
34030181	JSOM Rsch Yuan Zhang	G.12
34030182	JSOM Rsch Gary Bolton	G.12
34030183	JSOM Rsch Jun Li	G.12
34030185	JSOM Rsch Randall Guttery	G.12
34030186	JSOM Rsch Robert Molina	G.12
34030187	JSOM Rsch Mehmet Ayvaci	G.12
34030188	JSOM Rsch Elena Katok	G.12
34030189	JSOM Rsch Sonia Leach	G.12
34030190	JSOM Rsch Monica Brussolo	G.12
34030191	JSOM Rsch Howard Dover	G.12
34030192	JSOM Rsch Dmitri Kuksov	G.12
34030193	JSOM Rsch Ying Xie	G.12
34030196	JSOM Rsch Kathy Zolton	G.12
34030197	JSOM Rsch Robert Wright	G.12
34030198	JSOM Rsch Semiramis Amirpour	G.12
34030199	JSOM Rsch Shawn Carraher	G.12
34030200	JSOM Rsch - Dennis Park	G.12
34030201	JSOM Rsch Jun Xia	G.12
34030202	JSOM Rsch Junfeng Wu	G.12
34030203	JSOM Rsch Margaret Smallwood	G.12
34030204 34030205	JSOM Rsch Riki Takeuchi JSOM Rsch Jeff Hicks	G.12
34030205	JSOM Risch Derothee Honhon	G.13
34030200	JSOM Risch Dorothee Hollion JSOM Risch Dawn Owens	G.13
34030207	JSOM Risch Dawn Owens JSOM Risch Kyle Hyndman	G.13 G.13
34030203	JSOM Rsch Moran Bluestein	G.13
34030213	JSOM Rsch Liping Ma	G.13
34030214	JSOM Risch Anyan Qi	G.13
34030222	JSOM Rsch Daniel Rajaratnam	G.13
34030224	JSOM Rsch Caroline Reichert	G.13
34030225	JSOM Rsch Edward Meda	G.13
34030227	JSOM Rsch William Heffley	G.13
34030228	JSOM Rsch Prithi Narasimham	G.13
34030230	JSOM Rsch Amit Mehra	G.13
34030231	JSOM Rsch Jeff Manzi	G.13
34030234	JSOM Rsch Khai Xiang Chiong	G.13
34030235	JOSM Rsch Shougiang Wang	G.13
34030237	JSOM Rsch Revasiddha Khanapure	G.13
34030239	JSOM FS Summer Research	G.13
34030240	JSOM Rsch Ravavir Bose	G.13
34030241	JSOM Rsch Jason Parker	G.13
34030242	JSOM Rsch Mohammad Naseri	G.13

CostCenter	Cost Center Name	D
34030243	JSOM Rsch David Parks	Page
34030245		G.13
	JSOM Dean Office Salary	G.13
34030247	JSOM Rsch Aysegul Bilhan	G.13
34030248	JSOM Rsch Ramesh Subramoniam	G.13
34030249	JSOM Rsch Khatereh Ahadi	G.13
34030250	JSOM Rsch Negin Ahangar	G.13
34030251	JSOM Rsch Bin Hu	G.13
34030252	JSOM Rsch Andrew Frazelle	G.13
34030253	JSOM Rsch Shervin Tehrani	G.13
34030254	JSOM Rsch Joonhwi Joo	G.13
34030256	JSOM Rsch Naser Islam	G.13
34030258	Development	G.13
34030259	JSOM NTT	G.13
34030261	JSOM Rsch - Gaurav Shekhar	G.13
34030262	JSOM Rsch - Rafael Copat	G.13
34030263	JSOM Rsch - Kirti Sinha	G.13
34030264	JSOM Rsch - Michael Hasler	G.13
34030265	JSOM Rsch - Dupinderjeet Kaur	G.13
34030266	JSOM Rsch - Daniel Sibley	G.13
34030267	JSOM Rsch - Hongchang Wang	G.13
34030268	JSOM Rsch - Timothy Stephens	G.13
34030269	JSOM Rsch Ashwin Venkataraman	G.13
34030270	JSOM Rsch - Guihua Wang	G.13
34030271	JSOM Rsch - Scott Janke	G.13
34030272	JSOM Rsch - Christina Betanzos	G.13
34030273	JSOM Rsch - David Widdifield	G.13
34030275	JSOM Rsch - Tom Henderson	G.14
34030276	JSOM Rsch - Daniel Karnuta	G.14
34030277	JSOM Rsch - Praksh Shrivastava	G.14
34030278	JSOM RSCH - Keith Thurgood	G.14
34030279	JSOM Rsch - Julie Lynch	G.14
34030280	MGMT FS Academic T/TT	G.14
34030281	JSOM FS - Summer Supp	G.14
34030282	JSOM Rsch - Jedson Pinto	G.14
34030283	JSOM Rsch - Christopher Mace	G.14
34030284	JSOM Rsch - Pingle Wang	G.14
34030285	JSOM Rsch - Stephen Haynes	G.14
34030286	JSOM Rsch - Shujing Sun	G.14
34030287	JSOM Rsch - Zixuan Meng	G.14
34030288	JSOM Rsch - Tongil Kim	G.14
34030289	JSOM Rsch - Ignacio Rios	G.14
34030290	JSOM Rsch - Jason Kautz	G.14
34030291	JSOM Rsch - Rasoul Ramezani	G.14
34030292	JSOM Rsch - Soraya Fatehi	G.14
34030293	T/TT Faculty Salary Reserve	G.14
34030294	JSOM Rsch - Hirofumi Nishi	G.14
34030295	JSOM Rsch - Charles Haseman	G.14
34030296	JSOM Rsch - Samir Mamdehussene	G.14
34030297	JSOM Rsch - Jennifer Murray	G.14
0.000237	Joon Hour Jennier Wallay	0.14

ContConton	Cost Couton Name	Dogo
CostCenter	Cost Center Name	Page
34030298	JSOM Rsch - Agnieszka Skuza	G.14 G.14
34031002	UGAdvFee - Management Infra Fee - JSOM	G.14 G.14
34031006 34031009	Mgmt Admin Staff - IT Fee	G.14 G.14
34031009	Global MBA	G.14 G.14
34032002	FTrip Fee - JSOM Study Abroad	G.14 G.14
34032004	Chec Fee - Collin County	G.14 G.14
34032003	JSOM - TA Summer	G.14
34032009	JSOM FS Summer Reserve	G.14
34032010	JSOM FS - Acad Term	G.14
34032011	JSOM FS - Acad Term	G.14
34034003	MS Accounting - Cohort	G.14
34034006	ExEd Fee - Hold Corporate	G.14
34034007	ExEd Fee - Hold Degree	G.14
34034011	ExEd Fee - Hold Coach	G.14
34034016	CPA Review Course	G.14
34034018	ExEd Fee - Hold Project Mgmt	G.14
34034019	Exed Fee - Hold Med Mgmt	G.14
34034020	Exed Fee - PMBA Program	G.14
34034024	ExEd Fee - LBOE Science Center	G.14
34034026	ExEd Fee - Supp Chn Ldrship Co	G.14
34034027	MS Finance - Cohort	G.14
34034030	Exed Fee - Finance Activity	G.14
34034041	FERM/FTEC	G.14
34034046	MS BUAN - Cohort	G.15
34034055	JSOM Business Analytics Online	G.15
34034059	Cohort Orientation	G.15
34034060	SEM Program	G.15
34037002	JSOM IDC Earnings	G.15
34037006	JSOM FS Summer Research	G.15
34039014	Scholar - Deans Excel Scholars	G.15
34039025	JSOM External Affairs	G.15
34039027	GMAT Prep Course	G.15
34039029	BASSI4MS Conference	G.15
34039190	Graduate Dean Funding	G.15
34039191	Exed Fees - Info Sys Activity	G.15
34039216	Career Connection	G.15
34039219	Recruiting Expenditures	G.15
34039220	Davidson Mgmt Honors Program	G.15
34039221	Naveen Jindal Student Support	G.15
34039222	Naveen Jindal Scholars Program	G.15
34039244	Sales Operations	G.15
34039251	Scholar Q - Steven W Lyle	G.15
34039253	Scholar - CITM Academic Excell	G.15
34039254	Sales Enable Soc Opp Fund	G.15
34039255	JSOM Development	G.15
34039256	Weitzman Institute RE Support	G.15
34039257	Scholar - Ray Hemmig Leader	G.15
34039258	Mike Brodie Family Prof (Q-U)	G.15

CostCenter	Cost Center Name	Page
34039259	Fellow - McGregor Scholarship	G.15
34039260	Opp Fund - Capital One Quasi-U	G.15
34039263	Fellow - Saboowala Graduate	G.15
34039264	Scholar/Fellow - Beck Grp Q-U	G.15
34039265	Rsch- JSOM Information Systems	G.15
34039345	Chair - Lars Magnus Ericsson Q	G.15
34039351	Rsch Supp - Jindal Faculty	G.15
34039352	Scholar - Moore Leadership	G.15
34039357	Opp Fund Info Tech and Mgmt	G.15
34039358	Opp Fund EMBA '95	G.15
34039359	Opp Fund - Graves Foundation	G.15
34039360	Scholar/Fellow - Peter Buffet	G.15
34039368	Scholar - Angelica Barriga (Q)	G.15
34039369	JSOM Fund for Excellence	G.15
34039370	Scholar - T W Conner Leadershp	G.15
34039371	Steven Penson Leadership Schol	G.15
34039372	ITS Academy	G.15
34039373	Fellow Lars Magnus Ericsson Q	G.15
34039374	Scholar - Lars Mag Ericsson Q	G.15
34039375	D Prof Constantine Konstans Q	G.15
34039380	Center for Internal Auditing Q	G.15
34039381	D Prof - Joseph Picken Quasi-U	G.15
34039383	Capital One Opp IIE Quasi	G.16
34039384	Scholar - Ebby Halliday Quasi	G.16
34039385	Enterprise Holdings Opp Quasi	G.16
34039386	Rsch - Jindal School Fnd Fin	G.16
34039387	Rsch - Jindal School Fnd Acct	G.16
34039388	Rsch - Jindal Schl Fnd Op Mgmt	G.16
34039391	Ins Council of Tx Edu Fnd Opp	G.16
34039395	Scholar - State Farm Qausi	G.16
34039396	Cntr for Professional Sales Op	G.16
34050058	GFT - Sales Program	J.8
34051001	Chair - E4 Caruth	J.8
34051002	Chair - E4 E Mcdermott	J.8
34051003	Scholar - A L Bass	J.8
34051004	Scholar - Business Navigators	J.8
34051005	Prof - E4 World Salute	J.8
34051006	Scholar - Jefflyn Endowment	J.8
34051007	Scholar - Guisinger Intl	J.8
34051008	Scholar - Springate	J.8
34051009	Prof - Enthoven	J.8
34051010	Chair - Jindal School Advisory	J.8
34051011	Chair - Lars Magnus Ericsson	J.8
34051012	D Prof - Nash	J.8
34051013	Chair - Davidson Inf. System	J.8
34051014	Chair - X4 Davidson Oper Mgmt	J.8
34051015	Chair - X4 Davidson Accounting	J.8
34051016	Chair - X4 Davidson Marketing	J.8
34051017	Morris Hite Center	J.8

CostCenter	Cost Center Name	Page
34051018	Chair - E4 Cecil Ethics	J.8
34051019	Center for Internal Auditing	J.8
34051020	Scholar-Debjyoti & Roshni Gosw	J.8
34051021	Opp Fund - Robert & G Hewlett	J.8
34051022	Scholar - Steven W Lyle	J.8
34051023	Scholar - EMBA Class of 2011	J.8
34051024	Fellow - OP Jindal Graduate	J.8
34051025	Chair - OP Jindal 2	J.8
34051026	Chair - OP Jindal 1	J.8
34051027	Fellow - Davidson Graduate	J.8
34051029	Scholar - HilltopSecurities	J.8
34051031	Scholar - K & H Al-Tabatabaie	J.8
34051032	Chair - OP Jindal 3	J.8
34051033	Chair - OP Jindal 4	J.8
34051034	Sch/Fellow - David L Holmberg	J.8
34051035	Opp Fund - Prof Guttery R. Re	J.8
34051036	Prof - Constantine Konstance	J.8
34051039	Fellow - Lars Magnus Ericsson	J.8
34051040	Scholar - Lars Magnus Ericsson	J.9
34051042	Lars Magnus Ericsson for IIE	J.9
34051043	Scholar - Tom James Co	J.9
34051044	Opp Fund - Kevin & Cristi Ryan	J.9
34051046	Opp Fund - Clint & Lacy Miller	J.9
34051047	Fellow - Saboowala Graduate	J.9
34051048	Fellow- Rashmi Malhan Memorial	J.9
34051050	Opp Fund - Roy C Snodgrass Iv	J.9
34051051	Opp Fund - Lennox	J.9
34051052	Scholar - Intel Scholarship	J.9
34051053	Fellow - Hicks Faculty	J.9
34051054	Opp Fund - Ed Pavese	J.9
34051055	Opp Fund - Henry Schein Dental	J.9
34051056	Scholar - Angelica Barriga	J.9
34051057	Naveen Jindal Inst Indo-Americ	J.9
34051059	D Prof - Dr Joseph Picken IIE	J.9
34051060	Opp Fund - Wyly Family in IEE	J.9
34051061	Opp Fund - Edgington Family	J.9
34051062	Opp Fund - International Mgmt	J.9
34051063	Fellow - Mathew & Gracey Jacob	J.9
34051064	Scholar - Ebby Halliday Fund	J.9
34051067	Opp Fund - Deb & George Carter	J.9
34051068	Scholar - Texas Capital Bank	J.9
34051069	Naveen Jindal Sustaining Excel	J.9
34051070	Opp Fund - Paycom	J.9
34051071 34051072	Scholar - Gary L Tillett	J.9
34051072	Opp Fund - PGC for Acctg	J.9
34051073	Fellow - Ansira Marketing Ex Scholar - Ryan	J.9
34051074	Stu Award Quinn Veterans	J.9
34051075	Scholar Brierley Marketing	J.9
3-0310/0	Scholar briefley Marketing	J.9

CantCantan	Coat Contan Name	D
CostCenter	Cost Center Name	Page
34051077	Bass Scholarship	J.9
34051078	Fellow- Jasper Arnold III EMBA	J.9
34051079	Opp Fund - Meade Monger 95	J.9
34051080	Fellow - MXM Analytics	J.9
34051081	Scholar - CoreNet Global-North	J.9
34051083	EEF - X4 A Smith Prof 1	J.9
34051084	EEF - X4 A Smith Prof 3	J.9
34051085	EEF - X4 A Smith Prof 2	J.9
34051086	EEF - X4 A Smith Prof 4	J.9
34051087	EEF - X4 A Smith Prof 5	J.9
34051088	EEF - X4 A Smith Prof 6	J.9
34051089	EEF - X4 A Smith Prof 7	J.9
34051090	EEF - X4 A Smith Prof 8	J.9
34051091	Fellow - Salamasick IT Auditor	J.9
34051092	D Prof- Ashok & Monica Mago	J.10
34051093	Scholar - Bate Family	J.10
34051094	Opp Fund - Enterprise Holdings	J.10
34051096	Scholar - Liberty Mutual	J.10
34051097	Prof - McCracken	J.10
34051097	Fellow - Desai Family	J.10
34051099	OPP Fund - GTN Tech Staff	J.10
34051100	Opp Fund - Capital One IIE	J.10
34051101		J.10 J.10
	Opp Fund - Higginbotham	J.10 J.10
34051102	DProf - M Redeker	
34051103	Scholar Mesa EMBA	J.10
34051104	Fellow - BPS Murthi Fellowship	J.10
34051106	Scholar - Chinese Leadership	J.10
34051107	Fellow - Van Wagner Health	J.10
34051108	Opp Fund CH Robinson Fund	J.10
34051109	Scholar - State Farm Scholar	J.10
34051110	Hewlett-Packard Enterprise Opp	J.10
34051111	North American Plastics Opp Fd	J.10
34051113	Gigi Edwards Bryant Scholarshi	J.10
34051114	5 Opportunity Fund	J.10
34051115	MultiView Oppurtunity Fund	J.10
34051116	Scholar/Fellow-Saadia Sheikh	J.10
34051117	Fellow - McGregor Scholarship	J.10
34051118	Infinity DAWN Scholarship	J.10
34051119	Intuit Opp Fund for Marketing	J.10
34051120	Texas Mutual Ins Co Opp Fund	J.10
34051121	Scholar - freshbenies Scholar	J.10
34051122	Scholar - Joseph Scholarship	J.10
34051123	EY Opportunity Fund	J.10
34051124	Fellow - Kieschnick Fellowship	J.10
34051125	Fellow - Shawn Alborz Fellow	J.10
34051126	Travelers OF for Risk Mgt Ins	J.10
34051128	Scholar Tera Scholarship Fund	J.10
34051129	Fellow - Innov & Entrepreneur	J.10
34051130	Scholar Steven Penson Ldrshp	J.10
	200000000000000000000000000000000000000	3.20

CostCenter	Cost Center Name	Page
34051131	Scholar - CITM Acad Excellence	J.10
34051133	DFW RIMS Opp Fund	J.10
34051134	Prof - George and Fonsa Brody	J.10
34051135	Texas Risk & Ins Prof Soc Opp	J.10
34051136	Vela Wood Opp Fund	J.10
34051137	Workday Opp Fd for Prof Sales	J.10
34051138	Rhea Opp Fund for Energy Mgmt	J.10
34051139	Scholar-Carter/Pate Accounting	J.10
34051140	Scholar - GEICO Achievement	J.10
34051141	Fellow - AT&T Global Supply	J.10
34051142	Scholar - Jindal Student Fund	J.11
34051143	Scholar - State Farm Info Tech	J.11
34051144	OppFund Palomino IIE	J.11
34051145	Fellow - Jungchan Hsieh	J.11
34051146	Scholar - Virmani World Health	J.11
34051147	Pioneer Natural Resources Opp	J.11
34051148	Joyce Kirk Coleman Opp Fund	J.11
34051149	Scholar/Fellow-Connie Konstans	J.11
34051150	Scholar - Chalak Mitra Life	J.11
34051151	Mike Brodie Family Professor	J.11
34051152	Fellow - Pandian Fellowship	J.11
34051153	Manilla Opp Fund for JSOM	J.11
34051154	Capital One Opp Fund - CMC	J.11
34051155	Elsie B. Curtin Scholarship Fu	J.11
34051156	Beck Tech Opp for Prof Sales	J.11
34051157	Interlock Partners Op Fund IIE	J.11
34051158	Gartner Opp for Prof Sales	J.11
34051160	Fellow - Prof N.N. Biswas	J.11
34051161	Fellow - Reba Biswas Fellow	J.11
34051162	Sales Enablement Society Opp	J.11
34051163	Sutton Fund for Young Scholars	J.11
34051164	Fellow - Michel Honhon	J.11
34051168	Dish Network Opp - Prof Sales	J.11
34051169	Essilor Opp Fd for Prof Sales	J.11
34051171	Altair Global Opp - Global Bus	J.11
34051172	Noelle and Michael Wheeler Sch	J.11
34051173	Scholar - LeClaire Marketing	J.11
34051174	Scholar - Deluke Family	J.11
34051175	Scholar - Chinese Entrepreneur	J.11
34051176	Rsch Supp - Jindal Faculty	J.11
34051177	Cntr for Prof Sales Op (Q-R)	J.11
34051178	Scholar-Skip Moore Leadership	J.11
34051179	Scholar - Haworth Family Svc	J.11
34051181	Scholar/Fellow-Weitzman Real E	J.11
34051182	Weitzman Fund for Real Estate	J.11
34051183	Graves Global Business Scholar	J.11
34051184	Graves Soc of Emerge Econ Dev	J.11
34051185	AT&T Opp Fund for Prof Sales	J.11
34051186	Fellow - Kathryn Stecke Fellow	J.11

CostCenter	Cost Center Name	Page
34051187	Institute for Exc in Corp Gov	J.11
34051190	Liebowitz Professorship in M E	J.11
34051192		J.11
34051194	Rooke Pipkin Opp - Prof Sales Scholar - Wells Fargo at JSOM	J.11
34051195		J.11
34051196	Challenger Opp for Prof Sales	
34051196	Opp - Houston Marine & Energy	J.11
34051197	Sch/Fellow - Yes Club Murthy	J.12 J.12
	Scholar - Mitel Exc in Mktg	
34051201	Fellow - Dr. Takkallapalli	J.12
34051202 34051204	Fellow - Lin Wang MS'18 Endow	J.12
34051204	Fellow- EMBA-GLEMBA 2018 Class	J.12
	Opp Fund-Deloitte Opp for IECG	J.12
34051207	Opp Fund - IIAD Fund for RMI	J.12
34051208	Opp Fund - Max Hopper Memorial	J.12
34051209	Opp Fund- Steve Perkins PhD'87	J.12
34051210	Opp Fund - Smurfit Kappa N Am.	J.12
34051211	Scholar - Fitzgerald Fund JYSP	J.12
34051212	Scholar - Rangwala	J.12
34051213	Fellow - Duggirala Endowed MBA	J.12
34051214	Scholar - Joseph Fund for JYSP	J.12
34051215 34051216	Opp - Jim Friedberg ProConnect	J.12 J.12
	Opp Fund - REMI Opp for Sales	
34051217	Fellow - Menka Hemrajani	J.12
34051218	Opp Fund - Wingate By Wyndham	J.12
34051219	Opp Fund - Alliance Data ITS	J.12
34051221	Opp Fund- Adobe for Prof Sales	J.12
34051223	Scholar/Fellow - Beck Group	J.12
34051224 34051225	Scholar - Outreach Aspiring Scholar - Davidson JYSP	J.12
34051225	Scholar - Navaneethakrishnan	J.12
34051230	Scholar - Ali & Attarwala	J.12 J.12
34051230		
34134001	Fellow - Manju and Dr. Kumar	J.12
	ExEd - Corporate Programs	G.16
34134002	ExEd - Executive MBA	G.16
34134004	ExEd - OB Coach&Consult	G.16
34134009	ExEd - Assoc Deans Office	G.16
34134010 34134013	ExEd - Project Management	G.16
34134015	ExEd - GLEMBA	G.16
34134019	ExEd - Alliance Phy Leadership	G.16 G.16
34134019	ExEd - HC Leadership Mgmt	G.16
34234007	Monterrey Tech Grad Acctg Prgm	
34236003	Intell Supply Ntw Center C4iSn Rsch Enh - Bensoussan A	G.16 G.16
34239007	Corporate Governance	G.16
34337001	Innovation	G.16 G.16
34339004		
34339004	Wyly Fam Opp Fnd in IIE (Q-U) Interlock Partners Opp IIE -QU	G.16 G.16
34351001		
34351001	Opp - Yaeger-Gantt Innovation EEF - X4 Founders Prof	J.12
34331003	LLI - A4 FOUIIUEIS PIOI	J.12

		_
CostCenter	Cost Center Name	Page
34351004	Opp Fund Haynes & Boone	J.12
34351005	Axxess Opp Fund	J.12
34351006	Goldman Sachs Opp fd for IIE	J.12
34351007	Point B Opp Fund for IIE	J.12
34351008	Bioworld Opp Fund for IIE	J.12
34351009	Opp Fund - Vinson & Elkins IIE	J.12
35020002	BBS FS - Academic	E.8
35020006	BBS CCF Staff Salary	E.8
35020007	BBS Staff Salary	E.8
35020087	Rsch Supp - BBS	E.25
35021091	AY20-21 Autism Grant Program	E.25
35022002	BBS Lab Fee	E.8
35030010	BBS - Operating	G.16
35030014	BBS - TA	G.16
35030016	BBS - TA Summer	G.16
35030038	BBS Marketing	G.16
35030039	BBS Development	G.16
35030041	BBS Staff Salary	G.16
35030042	BBS FS Admin Supplements	G.16
35030074	BBS FS - Summer Instruction	G.16
35030071	BBS Recruitment	G.16
35030073	BBS Colloquium	G.16
35030077	Research Support-Sasson	G.16 G.16
35030082	Research Support - Pinkham	G.16
35030085	Startup - Swanson	G.16 G.16
35030089	BBS Dean's Discretionary	
		G.16
35030091	BBS Dean Salary	G.16
35030093	T/TT Faculty Salary Reserve	G.16
35031011	Infra Fee - BBS	G.16
35031013	AdvFee - BBS Salaries	G.16
35031017	UGAdvFee - BBS Operating	G.16
35032001	Supplemental Fee Reserves	G.16
35036005	Rsch Enh - Otoole A	G.16
35036007	Rsch Enh - Owen M	G.16
35036009	Rsch Enh - Thibodeau L	G.16
35036013	Rsch Enh - Golden R	G.17
35036017	Rsch Enh - Kilgard M	G.17
35036022	Rsch Enh - BBS	G.17
35036026	Rsch Enh - Rennaker R	G.17
35036027	Rsch Enh - Kroener S	G.17
35036029	Rsch Enh - Mills C	G.17
35036039	Rsch Enh - Dussor G	G.17
35036040	Rsch Enh - Price T	G.17
35036045	Rsch Enh - Amy Pinkham	G.17
35036046	Rsch Enh - Mcintyre	G.17
35036050	Rsch Enh - Michael Burton	G.17
35036051	Rsch Enh - Edward Lobarinas	G.17 G.17
35036052	Rsch Enh - Raul Rojas	G.17 G.17
35036053	Rsch Enh-Thorn	G.17 G.17
		6.17

		_
CostCenter	Cost Center Name	Page
35036056	Rsch Enh - Goffman	G.17
35036057	Rsch Enh - Le Prell	G.17
35037038	Res Enh - Hart	G.17
35037051	Rsch Enh - Swanson	G.17
35037057	Rsch Enh - Campbell	G.17
35037061	IDC Earnings BBS	G.17
35039012	CCF External Sales	G.17
35039013	D Chair - In Neuroscience	G.17
35039015	CAPS supplement for SCI	G.17
35050013	GFT - Center for Child Fam	J.12
35050047	GFT - Boot Campaign	J.12
35051007	Scholar - WC Jackson Endowment	J.12
35051008	Chair - E5 Johnston	J.12
35051009	Scholar - Bio-Behavioral	J.12
35051003	Prof - Martineau	J.12
35051010	Prof - Moller	J.12
35051011	Scholar - Redeker Endowment	J.12
35051016	Prof - E5 Schepps	J.12
35051010	D Prof - Moller Dist BBS	J.12
35051013	Prof - Robinson Family Prof	J.12
35051022	Moller Teaching Award	J.12
35051023	Opp Fund - Pagett & M Gosslee	J.12
35051025	Opp Fund - Lougeay Excellence	J.12 J.13
35051023		
March Street Str	Opp Fund - Dennard P - Pediatr Scholar - Diane Milot Tucker	J.13
35051029	Scholar - Helen Small	J.13
35051030	Dean Moore Endowment	J.13
35051031	Other - Buhrmester Fund	J.13
35051033	Robert D Stillman Phd Award	J.13
35051034		J.13
35051035	EEF - X5 M Jonsson Prof	J.13
35051036	EEF - X5 Prog Supp	J.13
35051037	EEF - X5 Founders Prof	J.13
35051040	Opp Fund Bert Moore Children	J.13
35051044	Fellow - James C Bartlett, PhD	J.13
35051046	Fellow - Weddle in Cog and Neu	J.13
35051047	Fellow - Perry Cog and Neuro	J.13
35051048	Chair - Bartlett Chair in BBS	J.13
35051049	Opp Fund - Bert Moore for BBS	J.13
35051050	Fellow - O'Neil & Stilwel	J.13
35051051	Opp Fund - Behavioral & Brain Stone Endw for CCF	J.13
35051052		J.13
35051053	Rsch - Cauller Neuroscience	J.13
35051056	EEF - A Smith Prof - Price	J.13
35120001	NSC FS - Academic	E.8
35120002	BBS FS - NSC NTT	E.8
35120003	BBS NSC Staff Salary	E.8
35130002	NSC Staff Salary	G.17
35130003	NSC FS Admin Supplements	G.17
35130005	NSC Faculty Salary Designated	G.17

C+C+	Cont Courter Name	D
CostCenter	Cost Center Name	Page
35130006	NSC - Operating	G.17
35131001	NSC Infrastructure	G.17
35137001	Rsch Enh - Kolber B	G.17
35220001	PSY FS - Academic	E.8
35220002	PSY Faculty Leadership Salary	E.8
35220003	PSY Rsch Supp - BBS	E.25
35220004	BBS FS - PSY NTT	E.9
35220005	BBS PSY Staff Salary	E.9
35230002	PSY Staff Salary	G.17
35230003	PSY FS Admin Supplements	G.17
35230005	PSY Faculty Salary Designated	G.17
35230006	PSY - Operating	G.17
35231001	PSY Infrastructure	G.17
35320001	SLH FS - Academic	E.9
35320002	SLH Faculty Leadership Salary	E.9
35320003	BBS FS - SLH NTT	E.9
35320004	BBS SLH Staff Salary	E.9
35330002	SLH Staff Salary	G.17
35330003	SLH FS Admin Supplements	G.17
35330005	SLH Faculty Salary Designated	G.17
35330006	SLH - Operating	G.17
35331001	SLH Infrastructure	G.17
35337001	Rsch Enh - Lee Y	G.17
35729000	Callier - Organized Activity	E.34
35729001	Callier - Contingency	E.18
35729002	Callier - Administration	E.18
35729003	Callier - Speech Language Path	E.18
35729005	Cochlear Implant Service	E.34
35729006	DISD Speech	E.34
35729008	Callier - Hearing Aid Disp	E.34
35729012	Callier - Educ Programs	E.18
35729013	Callier - DayCallier - re	E.34
35729014	Callier - Audiology	E.18
35729016	Callier - Technical Service	E.18
35729017	Callier - Business Office	E.18
35729020	Callier - Clinical Support	E.19
35729024	Callier Child Food Service	E.35
35729025	Callier Adult Lunch Program	E.35
35730003	Callier Benefits - Designated	G.17
35739002	Callier Copy Service	F.1
35739003	Preverbal Program	G.17
35739005	Group Activity Fee	G.17
35739007	Callier UTSW Parking	G.17
35739010	COMD Practicum	G.17
35739013	SIARC	G.17
35739014	Callier Azusa Scale	G.17
35739014	Student liability insurance	G.17 G.18
35739019	Callier Events and Registratio	
35739020	Callier Events External Sales	G.18
	Same Trans External Suits	G.18

CostCenter	Cost Center Name	Page
35740001	SS Fee - CA EXT Lib	H.1
35750067	Social Communication Mentoring	J.13
35750076	INFANT INTERVENTION	J.13
35750083	GFT-CA Special Connections Pro	J.13
35751001	Bruton Lect Comm Dis	J.13
35751002	Bruton Trust	J.13
35751003	Scotta Obenchain Fund	J.13
35751005	Callier Business Office	J.13
35751012	Fund Callier - 2003 CCB	J.13
35751013	Prof - E5 Wolf	J.13
35751015	Opp Fund - Cochlear Impint Pgm	J.13
35751016	Opp Fund - Wolf	J.13
35751017	Behavioral and Brain Sciences	J.13
35751018	Fellow - Preferred Therapy Svc	J.13
35751019	Michael Callier Center Directo	J.13
35751020	EEF - Callier Center for Comm	J.13
35751021	Opp Fund - Communication Tech	J.13
35751022	Callier Ctr Endow	J.13
35751023	Fellow - Jerger Research Aud	J.13
35751024	EEF - CA Cares Luncheon exp	J.13
35751026	Durrant Family Endowment	J.13
35751027	Lee Wilson Endowment Fund	J.13
35751028	Shreena Bhakta Camper Scholars	J.13
35751030	EEF - CA Library	J.13
35751031	EEF - CA Executive Director	J.13
35751032	EEF - CA Staff Dev	J.13
35751033	EEF - CA IT Equip & Software	J.13
35751034	EEF - CA Renovations	J.13
35751035	EEF - CA Board Relations	J.14
35751036	EEF - CA Event General	J.14
35751037	EEF - CA Scholar - BBS AUD SLP	J.14
35751038 35751039	EEF - CA Software Renewal EEF - CA Dev Communications	J.14
35751039		J.14
35751040	EEF - CA Development Office EEF - CA Post Doc Fellow	J.14 J.14
35751041	EEF - CA PhD Scholar Ec	J.14 J.14
35751043	EEF - CA UTSW ENT Clinic	J.14 J.14
35751044	EEF - CA Audio Supplies	J.14 J.14
35751048	EEF - CA Speech Equip	J.14 J.14
35751050	EEF - CA Clinical Training Supp	J.14 J.14
35751051	EEF - CA Repairs	J.14
35751052	EEF - CA Signage	J.14
35751053	Fellow - Rupert for Audiology	J.14
35751055	Fellow - Ross Roeser Audiology	J.14
35751056	NWC Callier Cntr Patient Care	J.14
35751057	EEF Callier Capital Projects	J.14
35751059	NWC - Caruso & Saldanha	J.14
35751060	NWC - Gross Patient Care Endw	J.14
35751061	NWC - Ewton for Patient Care	J.14

CostCenter	Cost Center Name		Dogo
36020001	IS FS - Academic		Page
36020001	IS FS - Teach Ed Academic		E.10 E.10
36020003	IS Dean Office Salary		
36020006	IS FS - NTT		E.10 E.10
36020000	IS Admin Staff Salary		E.10
36020010	IS Teach Ed Admin Salary		E.10
36020012	Academic Bridge Program		E.37
36020017	Academic Bridge Program Op Exp		E.22
36030002	Acad Bridge Program - DT		G.18
36030002	IS Deans Office - Operating		G.18
36030005	IS Teach Ed - Operating		G.18
36030013	Scholar - ABP Leadrshp Housing		G.18
36030015	IS Teach Ed Fac Salary - NTT		G.18
36030015	IS FS - NTT		G.18
36031005	Infra Fee - GS		G.18
36031005	UGAdvFee - GS		G.18
36032001	Student Teaching Fee		G.18
36032003	Physical Instructure Fee		G.18
36032005	SGS Distance Education Fee		G.18
36050023	GFT - Toyota Teaching Scholars		J.14
36051001	Scholar - Galerstein Endowment		J.14
36051003	Scholar - Neila Skinner P & T		J.14
36051004	Opp Fund - Bridge to our Futur		J.14
36051005	Opp Fund - Academic Bridge Pgm		J.14
36051006	Scholar - Ram Lal Seekri		J.14
36051007	Scholar - Frances J Eichorst		J.14
36051008	EEF - X6 Prog Supp		J.14
36051009	Scholar - Van Amburgh		J.14
36051023	Scholar - Defrank		J.14
36051024	Scholar- Phillip Allen Teacher		J.14
37020002	ECS Dean Office Adm Salary		E.11
37020005	ECS Dean Office Salary		E.11
37020009	Rsch Supp - ECS		E.25
37022008	ECS Lab Fee		E.11
37030004	ECS - Deans - Operating		G.18
37030020	ECS Dean Off Adm Sal 37022002		G.18
37030021	ECS FS - Summer 37022001		G.18
37030022	Assessment 37022004		G.18
37030030	Distinguished Lecture Series		G.18
37030031	ECS School Events		G.18
37030036	ECS GR Recruitment		G.18
37030037	T/TT Faculty Salary Reserve		G.18
37030038	ECS Faculty Recruitment		G.18
37030039	ECS Staff Advisory Group		G.18
37030077	Dean Adams Research		G.18
37031006	Infra Fee - ECS DOE		G.18
37031014	ECS IT Fee Infrastructure		G.18
37032002	ECS UG DT Resv		G.18
37032004	ECS GR DT Resv		G.18

CostCenter	Cost Center Name	Dage
37032005	ECS Dean Off Admin Sal GR DT	Page
		G.18
37032006	ECS Dean Off Salary GR DT	G.18
37032007	ECS Dean Operating SDT	G.18
37032008	ECS Assoc Dean Rsch Ops SDT	G.18
37032009	ECS Communications Ops SDT	G.18
37032010	ECS Development Ops SDT	G.18
37032011	ECS IT Operating SDT	G.18
37034002	EIPP Fee - Indust Practice Pgm	G.18
37036005	Rsch Enh - Tran B	G.18
37036008	Rsch Enh - ECS	G.18
37037006	ICR - ECS	G.18
37037022	Rsch Enh - Wetterskog	G.18
37037023	Rsch Enh - Stephanie Adams	G.18
37037024	ECS IDC Earnings	G.18
37039012	Chair - Bioengineering Fund	G.18
37039014	ECS UTDesign	G.18
37039015	ECS Machine Shop Service CC	F.1
37039016	E-Plan Service	G.18
37039020	SC Capital Reserve MachineShop	F.1
37039021	D Chair - In Engineering	G.18
37039022	Chair - Jonsson School 1	G.19
37039023	Chair - Jonsson School 2	G.19
37039024	D Prof - Engineering	G.19
37039025	D Prof - Jonsson School 1	G.19
37039026	D Prof - Jonsson School 2	G.19
37051001	Clark - Rsch Elec Eng	J.14
37051002	Chair - E7 Ericcson	J.14
37051005	Fellow - Excellence En 1	J.14
37051006	Excellence Res End 1	J.14
37051009	Opp Fund - Prabhu - Jons	J.14
37051010	Scholar - Lease Endowed School	J.14
37051012	Fellow - TI Analog	J.14
37051013	Chair - E7 Beecherl	J.14
37051014	Fellow - Beecherl	J.14
37051016	Fellow - Jonsson Graduate	J.14
37051018	Scholar - Ritter Endowed	J.14
37051019	Scholar - Brown	J.14
37051021	D Prof - Beecherl	J.14
37051022	D Prof - Beecherl II Fellow - IAC Graduate	J.14
37051023 37051024	D Chair - TI Nano	J.15 J.15
37051024	D Chair - TI Nano 2	J.15 J.15
37051025	Scholar - Chang	J.15 J.15
37051020	EEF - E7 Chair 1	
37051027	Opp Fund - Krenik	J.15
37051028	Scholar - The Andrew & Darwin	J.15
37051029	Scholar - The Andrew & Darwin Scholar - Bruce & L. Gnade Awd	J.15
37051030	D Chair - Jonsson School	J.15
37051034		J.15
3/031033	D Chair - TI Bioengineering	J.15

CostConton	Cost Contor Name	Dogo	
CostCenter 37051036	Cost Center Name	Page	
	DU Chair - TI Bioengineering	J.15	
37051038	Chair - Green Sysbio 1	J.15	
37051039	Scholar - George Grimmer III Scholar - L Dillaha MSEE 97	J.15 J.15	
37051040 37051041		J.15 J.15	
	Fellow - Mary & R.Templeton		
37051042 37051043	D Chair - E2 Von Ehr	J.15 J.15	
	Prof - E0 Green Sysbio 4	J.15 J.15	
37051044	Opp Fund - Satyajit Doctor	J.15 J.15	
37051045	Stella Kim Endowment	J.15 J.15	
37051046	Mustang Tech School		
37051049	EEF - Jonsson Dist Chair	J.15 J.15	
37051051	EEF - Chair - Haas Operating	J.15 J.15	
37051052	Fellow - Kim MS '76 EE	J.15 J.15	
37051053	Opp Fund - Daniel Olajide	J.15 J.15	
37051056	Scholar - E and V Argento	J.15 J.15	
37051057	Scholar - TI Electrical Engin		
37051058	Sartain Opportunity Fund	J.15	
37051059	Jonsson School Student Support	J.15	
37051060	D Chair - E7 Microelec	J.15	
37051061	Opp Fund - Spong	J.15	
37051062	Semmer Endowment	J.15	
37051063	Chris Bhatti Opportunity Fund	J.15	
37051065	Fellow - Jonsson Grad Scholar	J.15	
37051066	Fellow - Erik Jonsson MS & EN	J.15	
37051068	Veronica Lewis Opportunity Fnd	J.15	
37051069	TI Early Career Award	J.15	
37051071	Gribble Opportunity Fund	J.15	
37051072	Opp Fund-Waddell for UTDesign	J.15	
37051073	Jonsson School Alumni Opp Fund	J.15	
37051074	Scholar - Axxess Scholarship	J.15	
37051076	Opp Fund - Annette J Watkins	J.15	
37051079	Scholar - STEM Fund Jonsson	J.15	
37051080	Scholar - Mbroh Engineering	J.15	
37051081	Fellow - Manju & Dr. Kumar	J.15	
37051082	Scholar - Gupta CS by ACM 2020	J.15	
37051083	Fellow - Gupta in Computer Sci	J.16	
37051085	EEF-A Smith Prof -Kantarcioglu	J.16	
37120001	ECS FS - MSE Academic	E.11	
37120003	ECS MSE Adm Staff Salary	E.11	
37120009	ECS FS - MSE Academic	E.25	
37130010	ECS FS - MSE Academic	G.19	
37130013	ECS FS - MSE NTT	G.19	
37131003	MSE Graduate Advising	G.19	
37132001	TA - MSE UG DT	G.19	
37132003	ECS MSE Operating SDT	G.19	
37136002	Rsch Enh - Kim J	G.19	
37136004	Rsch Enh - Cho K	G.19	
37136006	Rsch Enh - Kim M	G.19	
37136007	Rsch Enh - Wallace R	G.19	

CostCenter	Cost Center Name	Page
37136008	Rsch Enh - Fischetti	G.19
37136009	Rsch Enh - Hsu	G.19
37136010	Rsch Enh - Gelb	G.19
37136011	Rsch Enh - Young C	G.19
37136021	Rsch Enh - Vandenberghe	G.19
37137006	Rsch Enh - Quevedeo-Lopez	G.19
37137022	Rsch Enh - Voit W	G.19
37137025	Rsch Enh - Walker	G.19
37137026	Material Science Research	G.19
37137051	Rsch Enh - Kui Tan	G.19
37137056	Rsch Enh - Jean-Francois Veyan	G.19
37139002	EM Facility	F.1
37139017	SC Capital Reserve EM Facility	F.1
37139018	SC Capital Reserve Surf & Mate	F.1
37139023	Mat and Surface Tech Resource	F.1
37139026	MSE Facility	F.1
37150088	GFT - TI Rsch - Moon Kim	J.16
37151004	DU Chair - TI	J.16
37151008	EEF-Chair-Auciello Prof&Chair	J.16
37220001	ECS FS - EE Academic	E.11
37220003	ECS FS - EE NTT	E.11
37220004	ECS EE Adm Staff Salary	E.11
37230017	ECS FS - EE Academic	G.19
37231002	Infra Fee - ECS Lab	G.19
37231004	ECE-Grad Advising	G.19
37232001	TA - ECE UG DT	G.19
37232003	ECS ECE Operating SDT	G.19
37232004	ECE Teaching Lab SDT	G.19
37236003	Rsch Enh - Aldhahir N	G.19
37236008	Rsch Enh - Sechen C	G.19
37236011	Rsch Enh - Lee JB	G.19
37236013	Rsch Enh - Henderson R	G.19
37236016	Rsch Enh - Hansen J	G.19
37236018	Rsch Enh - Fumagalli A	G.19
37236019	Rsch Enh - Pourkamali A	G.19
37236024	Rsch Enh - Torlak M	G.19
37236025	Rsch Enh - Nosratinia A	G.19
37236031	Rsch Enh - Babak	G.19
37236032	Rsch Enh - Panahi I	G.19
37236044	Rsch Enh - Bilal A	G.19
37237011	Rsch Enh - Minn	G.19
37237042	Rsch Enh - Carlos Busso	G.19
37237049	Rsch Enh - Makris	G.19
37237068	Rsch Enh - Swartz	G.19
37237070	Rsch Enh - Friedman J	G.20
37237071	Rsch Enh - Qing Gu	G.20
37237072	Rsch Enh - Yang Hu	G.20
37237073	Rsch Enh - Carrion Schaefer	G.20
37237076	Rsch Enh - Kanad Basu	G.20
		0.20

CostCenter	Cost Center Name		Done
37237077	Rsch Enh - Matthew Gardner		Page
37251001	D Chair - E7 Telecomm		G.20 J.16
37320001	ECS FS - Biomed Academic		E.12
37320001	ECS Biomedical Adm Staff		E.12
37320002	ECS FS - BE Academic		E.25
37320004	ECS FS - Biomed NTT		E.12
37331001	BE GR Advising		G.20
37332001	TA - BE UG DT		G.20
37332001	BE Buyout Rsch GR SDT		G.20
37332003	ECS BE Operating SDT		G.20
37332005	BE Wet Lab Consumables SDT		G.20
37336001	Rsch Enh - Levene S		G.20
37336002	Rsch Enh - Prasad S		G.20
37336004	Rsch Enh - Rodrigues D		G.20
37336005	Rsch Enh - Hayenga H		G.20
37336007	Rsch Enh - Hays S		G.20
37336009	Rsch Enh - David Schmidtke		G.20
37336010	Rsch Enh - Stuart Cogan		G.20
37336012	Rsch Enh - Kenneth Hoyt		G.20
37336014	Rsch Enh - Joseph Pancrazio		G.20
37336016	Rsch Enh - Sirsi		G.20
37336020	Rsch Enh - Baowei Fei		G.20
37337002	Rsch Enh - Bleris		G.20
37337007	Rsch Enh - Mario Romero-Ortega		G.20
37337010	Rsch Enh - Victor Varner		G.20
37337013	Rsch Enh - Girgis Obaid		G.20
37337018	Rsch Enh - Yichen Ding		G.20
37337019	Rsch Enh - Caroline Jones		G.20
37420001	ECS FS - CS Academic		E.12
37420002	ECS FS - CS NTT		E.12
37420003	ECS CS Adm Staff Salary		E.12
37430006	ECS FS - CS Academic 37422001		G.20
37431003	CS Graduate Advising		G.20
37432001	TA - CS UG DT		G.20
37432003	ECS CS Operating SDT		G.20
37434001	ExEd Fee - Computer Science		G.20
37436004	Rsch Enh - Wong W		G.20
37436006	Rsch Enh - Bastani F		G.20
37436007	Rsch Enh - Ng Y		G.20
37436011	Rsch Enh - Thuraisingham B		G.20
37436012	Rsch Enh - Jue J		G.20
37436014	Rsch Enh - Daescu O		G.20
37436015	Rsch Enh - Berg S		G.20
37436026	Rsch Enh - Gupta G		G.20
37436027	Rsch Enh - Prabhakaran B		G.20
37436029	Rsch Enh - Wu W		G.20
37436034	Rsch Enh - Du		G.20
37436035	Rsch Enh - Mittal		G.20
37436041	Rsch Enh - Zygmunt Haas		G.20
			3.20

CostCenter	Cost Center Name	Page
37436042	Rsch Enh - Andrian Marcus	G.20
37436043	Rsch Enh - Cong Liu	G.21
37436046	Rsch Enh - Nicholas Ruozzi	G.21
37436047	Rsch Enh - Natarajan	G.21
37437010	Rsch Enh - Kantarcio	G.21
37437012	Rsch Enh - Sarac	G.21
37437013	Rsch Enh - Guo	G.21
37437017	Rsch Enh - Hamlen	G.21
37437018	Rsch Enh - Khan	G.21
37437038	Rsch Enh - Gogate	G.21
37437051	Rsch Enh - Tien Nguyen	G.21
37437052	Rsch Enh - Benjamin Raichel	G.21
37437055	Rsch Enh - Shiyi Wei	G.21
37437057	Rsch Enh - Shuang Hao	G.21
37437058	Rsch Enh - Feng Chen	G.21
37437061	Rsch Enh - Serdar Erbatur	G.21
37437062	Rsch Enh - Kyle Fox	G.21
37439010	K-12 Classes & Camp Fee	G.21
37451019	Opp Fund - Kurt Holmes	J.16
37451020	Jonsson Engr 2	J.16
37451022	EEF - X7 A Smith Prof 1	J.16
37451023	EEF - Desmedt Dist Professor	J.16
37451025	EEF Founders Chair in ECS	J.16
37520002	ECS FS - ME NTT	E.12
37520003	ECS ME Admin Staff	E.12
37520011	ECS FS - ME Academic	E.12
37530009	ECS FS - ME Academic 37522001	G.21
37531000	ME GR Advising	G.21
37532001	TA - ME UG DT	G.21
37532004	ECS ME Operating SDT	G.21
37532005	ME Machine Shop Consum SDT	G.21
37532006	ME Teaching Lab SDT	G.21
37536002	Rsch Enh - Hassanipour F	G.21
37536003	Rsch Enh - Hongbing	G.21
37536004	Rsch Enh - Rotea	G.21
37536005	Rsch Enh - Tadesse Y	G.21
37536006	Rsch Enh - Minary M	G.21
37536009	Rsch Enh - Leonardi S	G.21
37536010	Rsch Enh - You S	G.21
37536011	Rsch Enh - Qian D	G.21
37536013	Rsch Enh-Giacomo Valerio Iungo	G.21
37536017	Rsch Enh - Anderson W	G.21
37536020	Rsch Enh - Tyler Summers	G.21
37536021	Rsch Enh - Jie Zhang	G.21
37536022	Rsch Enh - Zhenpeng Qin	G.21
37536023	Rsch Enh - Arif Malik	G.21
37536025	Rsch Enh - Griffith	G.21
37536026	Rsch Enh - Bernal	G.21
37537022	Rsch Enh - Xianming Dai	G.21

		_
CostCenter	Cost Center Name	Page
37537023	Rsch Enh - Justin Koeln	G.21
37537024	Rsch Enh - Golden Kumar	G.21
37537029	Rsch Enh - Zhengpeng Qin	G.21
37537030	Rsch Enh - Guoping Xiong	G.21
37550018	GFT - GrapheneTX - Research	J.16
37551003	Chair - Beecherl	J.16
37620005	Industrical Practice Program	E.13
37631001	UGAdvFee - ECS	G.21
37632001	ECS UG Operating SDT	G.21
37639001	Employer Spotlight	G.21
37639002	Scholar - Marple Cantrel Quasi	G.22
37651001	Scholar - Jonsson Endowment	J.16
37651002	Scholar - Excellence Education	J.16
37651003	Scholar - Marple - Cantrell	J.16
37651004	Scholar - Williams Comm	J.16
37651006	Scholar - Van Der Ziel-Graduat	J.16
37720001	ECS FS - SE Academic	E.13
37720001	System Engineering	E.13
37730003	System Engineering - 37722002	G.22
37731001	SE GR Advising	G.22
37732001	TA - SYSE UG DT	G.22
37732001	ECS SYSE Operating SDT	G.22
37736003	Rsch Enh - Reza Moheimani	G.22
37836000		G.22
	Rsch Enh - Dongsheng Ma	G.22
37836001	Rsch Enh - Shichijo S Rsch Enh - Andrew Marshall	G.22
37836003		G.22
37837001	Rsch Enh - O Kenneth	
37837005	TxAce Operations	G.22
37838007	TRIP Match - Analog Center	G.22
37838008	TRIP Match - Shichijo	G.22
37850052	GFT - TI Rsch - Sam Shichijo	J.16
37850065	GFT-Lou Hutter Rsch-A Marshall	J.16
37850087	GFT-LBC Competitive Electrical	J.16
37851001	Chair - E7 TI	J.16
38020001	ATEC FS - Academic Salaries	E.14
38020003	ATEC - Admin Salaries	E.14
38022005	ATEC - Lab Fees	E.14
38030001	ATEC FS - Academic	G.22
38030002	ATEC FS - Summer	G.22
38030003	ATEC Administrative Salaries	G.22
38030004	ATEC - Operating	G.22
38030008	ATEC Events	G.22
38030012	ATEC Facilities	G.22
38030015	AREA-Animation and Games	G.22
38030016	AREA-Critical Media Studies	G.22
38030017	AREA-Design, Production, Creat	G.22
38030018	ATEC Comms Operating	G.22
38030074	Rsch Supp - Wu, Hong-An	G.22
38030075	Rsch Supp- Llamas Rodriguez, J	G.22

CostCenter	Cost Center Name	Page
38030084	ATEC Rsch, Creative Tech	G.22
38030086	T/TT Faculty Salary Reserve	G.22
38031001	Infrastructure - ATEC	G.22
38031002	UGAdvFee - ATEC	G.22
38031004	Grad Adv Fee - ATEC	G.22
38032001	GR Support DT - ATEC Reserve	G.22
38032002	GR Support DT - ATEC	G.22
38032004	UG Support DT - ATEC	G.22
38051001	D Chair - ATEC	J.16
38051002	F Fellow - ATEC 4	J.16
38051004	Scholar - Tech Titans School	J.16
38051005	D Chair - E1 A&H MCD	J.16
38051006	F Fellow - ATEC 3	J.16
38051007	F Fellow - ATEC 2	J.16
38051008	F Fellow - ATEC 1	J.16
38051009	DU Chair - ATEC 2	J.16
38051010	DU Chair - ATEC 1	J.16
38051011	EEF - X1 A Smith Prof 1	J.16
38051020	Tony Cross Memorial Stu Sup	J.16
38051021	Marjorie Duckworth Endowment	J.16
38051035	Other - ATEC Animation Fund	J.16
40020010	African American Museum	E.37
40024001	A&H RA T&F	E.25
40024002	ATEC RA T&F	E.25
40024003	BBS RA T&F	E.26
40024004	ECS RA T&F	E.26
40024005	EPPS RA T&F	E.26
40024006	JSOM RA T&F	E.26
40024007	NSM RA T&F	E.26
40024009	Administrative RA T&F	E.26
40030024	Investment Earnings	G.22
40030024	ADA Employee Request	G.22
40030032	Criminal Background Checks	G.22
40030034	Misc Building Leases - DT	G.22
40030035	Synergy Park North Center - DT	G.22
40030036	LTF Investments	G.22
40030206	AES FY20 T&F	G.22
40030208	AES FY21 T&F	G.22
40030209	AES FY22 T&F	G.22
40030210	AES FY23 T&F	G.22
40030236	National Merit FY20 T&F	G.22
40030237	National Merit FY21 T&F	G.22
40030237	National Merit FY22 T&F	G.22
40030238	National Merit FY23 T&F	G.22
40030253	ECS TA T&F	G.23
40030256	NS&M TA T&F	G.23
40030230	PTK T&F	G.23
40030270	Comet Transfer T&F	G.23
40030271	Startup - ECS R. Moheimani	G.23
T0030403	Startup - LCS N. Monennam	0.23

CostCenter	Cost Center Name		Page
40030420	Startup - NSM F. Morcos		G.23
40030467	Startup - ECS X. Dai		G.23
40030482	Strategic Reserves		G.23
40030496	Startup - NSM S. Chiou		G.23
40030512	AES FY19 T&F		G.23
40030600	NRUF Central Holding-VPR		G.23
40030601	NRUF Central Holding-Provost		G.23
40031004	A&H TA T&F		G.23
40031005	ATEC TA T&F		G.23
40031006	BBS TA T&F		G.23
40031008	EPPS TA T&F		G.23
40031009	JSOM TA T&F		G.23
40037008	Faculty Startup Holding		G.23
40037010	Startup -NSM V. Gevorgyan		G.23
40037016	Startup - BBS K. Seaman		G.23
40037023	Startup - NSM J. Misra		G.23
40037026	Startup - NSM S. McKeown		G.23
40037032	Startup BBS B. Kolber		G.23
40037033	Startup BBS Y. Lee		G.23
40037034	Startup BBS B. Park		G.23
40037035	Startup BBS a. Shembel		G.23
40037036	Startup ME S. Cui		G.23
40037038	Startup BE J. Ferruzzi		G.23
40037040	Startup - ME J. Summers		G.23
40037049	Startup BE C. Jones		G.23
40037054	Startup NSM R. Conlon		G.23
40037055	Startup NSM S. Du		G.23
40037057	Startup NSM L. Jia		G.23
40037059	Startup NSM H. Torabifard		G.23
40037243	ECS RA T&F		G.23
40037249	Startup - BBS J. Kelly		G.23
40037250	Startup - BBS J. Kent		G.23
40037251	Startup - BBS M. Rincon-Cortes		G.23
40037258	Startup - NSM P. Joshi		G.23
40037261	Startup NSM G. Cisneros		G.23
40043003	Dining Hall Debt Service CC		H.1
40046005	Bookstore Debt Service CC		H.1
40046006	UTD Bookstore		H.1
40046007	Food Service		H.1
40046008	Vending		H.1
40046009	Catering Events		H.1
40049001	Technology Store		H.1
40051010	EEF - Top 10% FY22 T&F		J.16
40051011	EOF - Northside Maintenance		J.16
40074003	Facilities Maintenance Holding		K.1
40074004	IT Infrastructure Holding		K.1
40120002	HUB State Salaries		E.40
40120003	VP State Salaries		E.40
40130021	VP Bud & Finance - Operating		G.23

CostCenter	Cost Center Name	Page
40130025	External Audit Fee	G.23
40130026	Designated Salaries	G.23
40131001	VP B&F-SBS Reserve	G.23
40139001	VP Rebates	G.23
40151002	EEF - VP Budget & Finance	J.16
40151003	EEF - Admin Search Fee	J.16
40220001	CBO State Salaries	E.40
40230002	Designated Salaries	G.23
41021026	Hazlewood - TVC-997 SCO&FELLO	E.54
41024003	Hazlewood-Mitry Vets Exempt997	E.54
41030002	Debt Service - DT	G.23
41032001	Conv Fee - Bursar Credit Card	G.24
41120001	Finance - State Operating	E.40
41120003	AFR - State Operating	E.40
41130003	Finance - Banking	G.24
41131001	FMS Finance Salary - IT Fee	G.24
41131003	SBS Fee - Bursar	G.24
41131005	Bursar BPA - Operating	G.24
41132001	Bursar Fee - Collection	G.24
41132003	FMS Finance-Salary	G.24
41132005	FMS AVP Reserve Funds	G.24
41135002	AFR Endowment Fee	G.24
43020016	Longevity Pay	E.45
43020028	Salary Savings Reserve	E.40
43020029	Benefit Pool Fund 1 & 0238	E.45
43020030	Merit Pool-101	E.15
43020032	Merit Pool-605	E.43
43020034	E&G Budget Reporting	E.54
43020040	Merit Pool-201	E.26
43020040	Merit Pool-201 Merit Pool-305	E.33
43020041	Merit Pool-303	E.33 E.16
43020042	Merit Pool-401 Merit Pool-713	E.40
43020043	Merit Pool-713	E.47
43021046	Autism Grant Program	E.26
43030001	Designated Tuition	G.24
43030006	Staff Edu Benefit Scholar	G.24
43030020	Merit Pool DT-101	G.24
43030023	Merit Pool DT-305	G.24 G.24
43030024	Merit Pool DT-303	G.24 G.24
43030024	DT - Reserve	G.24 G.24
43030030	Benefits Designated	G.24 G.24
43030031	Merit Pool DT-713	G.24
43030031	Debt Service Setaside	G.24 G.24
43030039	Fin Aid - DT Setaside UG	G.24 G.24
43030047	DT Set Aside Graduate	
43030049	Salary Savings Reserve Fund DT	G.24
43030057	Merit Pool DT-201	G.24
43030057	Merit Pool DT-201 Merit Pool DT-811	G.24
43030058	Designated Contingency Funds	G.24
+3030033	Designated Contingency Funds	G.24

CostCenter	Cost Center Name		Page
43030060	Pending Allocations		G.24
43030061	Desig Budget Reporting		G.24
43030062	Merit Pool DT-615		G.24
43031001	Records Processing Fee		G.24
43031009	Advising Fee		G.24
43031011	Merit Pool UGAdvFee-401		G.24
43031013	Merit Pool UGAdvFee-101		G.24
43031017	Library Acquisition Fee		G.24
43031018	Merit Pool StBusSrvcsFee-615		G.24
43031025	InfoTech Fee - Revenue		G.24
43031027	Merit Pool InfoTechFee-713		G.24
43031033	Infra Fee - University		G.24
43031046	SBS Fee - Revenue		G.24
43031049	Merit Pool StBusSrvcsFee-713		G.24
43031063	Merit Pool LibSrvcs-518		G.24
43031065	Merit Pool InfoTechFee-401		G.24
43031067	Merit Pool InstrInfFee-401		G.24
43031070	Merit Pool InfoTechFee-811		G.24
43032011	LT GR Fee - Rec Late Reinstate		G.24
43032014	UG Support DT - ATEC		G.24
43032015	GR Support DT - BBS		G.24
43032016	UG Support DT - ECS		G.24
43032017	GR Support DT - EPPS		G.24
43032018	UG Support DT - JSOM		G.25
43032019	GR Support DT - ATEC		G.25
43032020	GR Support DT - JSOM		G.25
43032021	GR Support DT - ECS		G.25
43032024	Bursar Fee - Late		G.25
43032029	DT Set Aside - UG - ATEC REV		G.25
43032032	DT Set Aside - UG - ECS Rev		G.25
43032033	DT Set Aside - UG - JSOM Rev		G.25
43032034	DT Set Aside - Grad - ECS Rev		G.25
43032035	DT Set Aside - Grad - JSOM Rev		G.25
43032036	DT Set Aside - Grad - ATEC Rev		G.25
43032037	DT Set Aside - Grad - PA Rev		G.25
43032038	DT Set Aside - Grad - SPAU Rev		G.25
43032039	Merit Pool ApplFee-615		G.25
43032040	Application Fee		G.25
43032041	Merit Pool BursarFee-615		G.25
43037004	General Activities		G.25
43037005	IDC Revenue		G.25
43038013 43039003	TRIP Match - FY23 Holding Scholar - Waterview Park		G.25
43039005	Leave Benefit Revolving Fund		G.25
43039010	o o		F.1
43039010	Academic Excellence Quasi SIS Revenue		G.25
43039013	Retiree Premium Sharing		G.25
43049001	Auxiliary Assessment Main		F.1
43049002	Aux Budget Reporting		H.1
.5015002	Hay panger neporting		H.1

ContCont	Cost Contar Name	D
CostCent		Page
43050003	BPM Gifts - Research	J.16
43050004	BPM Gifts - Instruction	J.16
43050005	BPM Gifts - Academic Support	J.16
43050006	BPM Gifts - Public Service	J.16
43050007	BPM Gifts - Institutional Supp	J.16
43050008	BPM Gifts - Student Services	J.16
43050010	BPM Gifts - Scholar & Fellow	J.16
43051001	Excellence in Education Fund	J.16
43051004	EEF - Allotment Acct	J.16
43051005	Northside at UTD	J.16
43055002	BPM Federal Sponsored Rsrch	1.1
43055003	BPM Federal Sponsored Pub Svc	1.1
43056002	BPM State Sponsored Rsrch	1.1
43056003	BPM State Sponsored Pub Svc	1.1
43056004	BPM State Sponsored Acad Supp	1.1
43058002	BPM Loc/Priv Sponsored Rsrch	1.1
43058003	BPM Loc/Priv Sponsored Pub Svc	1.1
43058004	BPM Loc/Priv Sponsored Acad Sp	1.1
43120001	Budget Office	E.40
43130005	Designated - Budget	G.25
44120001	Procurement - State Operating	E.41
44130004	Campus Monthly Travel Fee	G.25
44130006	Designated Salaries	G.25
46120001	Contracts - State Operating	E.41
46137001	IDC Univ Contract Fees	G.25
47120001	Payroll - State Operating	E.41
47130001	Designated Salaries	G.25
47131001	SBS Salaries	G.25
48120001	Info Security- State Operating	E.47
48130001	Info Security - Operating	G.25
48131002	Info Security - IT Fee	G.25
48131003	Infra Fee - Info Sec	G.25
50020000	VPFED Salaries	E.41
50030013	VPFED Operations	G.25
50030024	Designated Swept Funds	G.25
50039006	Annual Golf Tournament	G.25
50043004	Parking Revenue - Salaries	H.1
50051015	EEF- VPFED Official Functions	J.16
50051018	EEF-Community Engagement	J.17
52020001	FM Support Svcs	E.47
52020003	FM Bldg Maintenance	E.49
52020004	FM Bldg Maintenance - CA	E.49
52020005	FM Key Access	E.49
52020006	FM Bldg Maintenance - CBH	E.49
52020007	FM Custodial Services	E.50
52020010	FM Grounds Maintenance	E.51
52020012	FM Garage	E.51
52020013	FM EMS	E.52
52020015	FM Research Facilities Ops	E.47
		2.47

C1C1	Cont Contact Name	
CostCenter	Cost Center Name	Page
52020016	FM Building Maintenance - BPI	E.49
52020017	FM Sustainability	E.47
52020102	FM Engineering	E.47
52030001	FM Bldg Maint - Callier	G.25
52030002	FM Custodial Svc - Callier	G.25
52030003	FM Bldg Maint - CBH	G.25
52030004	FM Custodial Svc - CBH	G.25
52030005	Facilities Management	G.25
52030006	FM Support Svcs	G.25
52030007	FM Engineering	G.25
52030008	FM Bldg Maint	G.25
52030009	FM Grounds Maintenance - CA	G.25
52030010	FM Key Access	G.25
52030011	FM Custodial Svc	G.25
52030012	FM Grounds Mainitenance - CBH	G.25
52030014	FM Grounds Maint	G.25
52030015	FM Garage	G.26
52030016	FM EMS	G.26
52030018	FM Energy - Sustainability	G.26
52030020	FM BSB Building Operations	G.26
52030021	FM DGAC Building Operations	G.26
52030022	FM Secured Shred Services	G.26
52030100	Purchase Utilities	G.26
52030101	Purchase Utility - Callier	G.26
52030102	Purchas Utility - CBH	G.26
52030103	FM Grounds Maintenance - BPI	G.26
52030104	FM Purchased Utilities - BPI	G.26
52030105	FM Building Maintenance - BPI	G.26
52030106	FM Custodial Services - BPI	G.26
52030107	FM NSERL Building Operations	G.26
52031003	Infra Fee - Maintenance	G.26
52039002	FM Morale Recognition	G.26
52039004	FM Purchase Service Center	F.1
52039006	FM Garage Service Center	F.1
52039008	FM Maintenance Svc Center	F.1
52039009	FM Parts Inventory	F.1
52039013	FM Maint Svc Center Equipment	F.1
55020022	HR - State Salaries	E.41
55030001	HR - Operating	G.26
56020003	University Police	E.48
56020004	Police - CA South CB	E.48
56030001	Police - Designated	G.26
56030002	Security Technology	G.26
56030006	EMC Operating	G.26
56039000	University Events	F.1
57020001	Logistics & Dist Serv Salaries	E.48
57030001	Logistics M &O	G.26
57139002	University Shipping/Receiving	F.1
57239001	Surplus Sales Expense	G.26
	•	0.20

CostCenter	Cost Center Name	Page
57339002	Copy Center Internal	F.1
57339004	Copy Center External	G.26
58043001	Meal Plan	H.1
58049002	Auxiliary Services General	H.1
58049004	Auxiliary Marketing & Events	H.1
58140000	Transp Fee - Transp Service	H.1
58140001	Transp Fee - Revenue	H.1
58143001	P &T Lot Maintenance	H.1
58143002	Park Fee - Park Service	H.1
58143003	Park Fee - Park & Traffic Rev.	H.1
58143004	P &T Debt Service Cost Center	H.1
60030003	Program for Minors	G.26
60030006	Student Affairs Inst Support	G.26
60031001	VPSA Main	G.26
60039004	Registration Fee Minors	G.26
60040001	Ath Fee - Athletic Program	H.1
60040003	Student Services Building Fee	H.1
60040004	SSB Fee - Building Operations	H.1
60040005	Student Services Fee	H.1
60040006	SS Fee - VPSA Office	H.1
60040008	Medical Services Fee	H.1
60040010	Recreation Facility Fee	H.1
60040011	Rec F Fee - AC Operations	H.1
60040014	Student Union Fee	H.1
60040014	SU Fee - Stu Union Bldg Oper.	H.1
60040015	SS Fee - Assessment	H.1
60040030	SSB Fee - Debt Service	H.1
60046004	Student Union Rental	H.1
60051000	Other Darrelene Rachavong	J.17
60051001	EEF - VPSA Offici Func	J.17
60051002	EEF - Fac Athletic Lias	J.17
61021000	Fin Aid - TX College Wk Study	E.54
61030011	International Education	G.26
61030013	Wellness - Operating	G.26
61031003	Scholar - Study Abroad	G.26
61031004	Student AccessAbility	G.26
61031005	Intern Program	G.26
61031006	Comet Card Office Main	G.26
61032003	Practical Training	G.26
61032004	International Student Spec Fee	G.26
61032007	International Travel Ins Fee	G.26
61032008	SA Fee - Application	G.26
61032009	International Student Spec Fee	G.26
61037001	FWS Admin Cost Allowance	G.26
61039001	Employer Services	G.26
61039002	Men & Women Tennis Camp	G.26
61039003	Mens Basketball Camp	G.26
61039004	Mens Soccer Camp	G.26
61039005	Womens Basketball Cam	G.26
		0.20

CostCenter	Cost Center Name	Page
61039006	Field Maintenance	G.26
61039007	Softball Camp	G.26
61039008	Baseball Camp	G.26
61039009	Volleyball Camp	G.27
61039012	Womens Soccer Camp	G.27
61039013	Bystander Intervention Program	G.27
61039014	After Hours Crisis Line	G.27
61039018	BASICS Program	G.27
61040002	SU Fee - Administration	H.1
61040004	SS Fee - Career Service	H.2
61040006	Med Fee - Student Council	H.2
61040008	Ath Fee - Atlhletic Operations	H.2
61040009	Ath Fee - Baseball	H.2
61040010	Ath Fee - BBL MNS	H.2
61040011	Ath Fee - BBL WN	H.2
61040012	Ath Fee - C Country	H.2
61040013	Ath Fee - Golf	H.2
61040014	Ath Fee - Men Soccer	H.2
61040015	Ath Fee - Women Soccer	H.2
61040016	Ath Fee - Softball	H.2
61040017	Ath Fee - Tennis	H.2
61040018	Ath Fee - Volleyball	H.2
61040020	SS Fee - Athletics Supplement	H.2
61040031	Rec F Fee - Field Main	H.2
61040032	SS Fee - Sports	H.2
61040033	Rec F Fee - Activity Center	H.2
61040035	SS Fee - Student Wellness Ctr	H.2
61040037	SS Fee - Student Government	H.2
61040038	SS Fee - Dean of Student	H.2
61040039	SS Fee - Student Leadership	H.2
61040042	SS Fee - Campus Events	H.2
61040043	SS Fee - Meteor Thea	H.2
61040044	SS Fee - Spirit Program	H.2
61040045	SS Fee - SUAAB	H.2
61040046	SS Fee - Fraternity Sorority L	H.2
61040047	SS Fee - Organization - SOF	H.2
61040049	SS Fee - Mercury	H.2
61040051	SS Fee - Modest Prop	H.2
61040052	SS Fee - Radio UTD	H.2
61040053	SS Fee - Student Media - Admin	H.2
61040054	SS Fee - Student Media-UTD TV	H.2
61040055	SS Fee - Disability Service	H.2
61040056	SSB Fee - Maintenance	H.2
61040057	SS Fee - Stdt Health Insurance	H.2
61040060	SS Fee - Child Care	H.2
61040063	SS Fee - Ctr for Stu Recovery	H.2
61040064	Athletic Fee- Marketing	H.2
61040065	Ath Fee-Strength & Condtioning	H.2
61040066	Athletic Fee - Ath Training	H.2

CostCenter	Cost Center Name	Page
61040067	SS Fee- eSports	H.2
61040068	Graduate Student Assembly	H.2
61040069	Ath Fee - Track & Field	H.2
61046001	Housing Administration	H.2
61046004	Advanced Ticket Sales	H.2
61046005	Lab Med Revenue	H.2
61046006	Athletic Concession Sale	H.2
61046007	Athletic Ticket Sales	H.3
61046010	Housing Debt & Operations	H.3
61046012	Activity Center Revenue	H.3
61046019	Athletic Sponsorships	H.3
61046031	University Village	H.3
61046041	University Commons	H.3
61046051	Canyon Creek Heights	H.3
61049001	Mercury Revenue	H.3
61049002	Spirit Program Revenue	H.3
61049004	Student Government Revenue	H.3
61051001	Dean M Coleman ASAA	J.17
61051004	New Fac-Led Edu Abroad Opp Fnd	J.17
61055047	Fin Aid - FY23 Fed Wk Study CS	1.1
61055048	Fin Aid - FY23 Fed Wk Study Pr	1.1
61122002	MVC Lab Fees	E.16
61132001	Transfer Student Orientation	G.27
61132002	New Student Orientation	G.27
61132003	Intl Student Orientation	G.27
61135001	GFT - Alt Spring Break	G.27
61139001	Comet Camp	G.27
61139002	Family Day	G.27
61140001	SS Fee - Student Pgm - Admin	H.3
61140002	SS Fee - New Student Program	H.3
61140004	SS Fee - Student Volunteer	H.3
61140009	SS Fee - Veteran	H.3
61140010	SS Fee - Junior Yr Experience	H.3
61140011	SS Fee - Student Aff Marketing	H.3
61140012	SS Fee - ISS Program	H.3
61143001	Conference Services	H.3
61146002	Resident Life Program	H.3
61146005	LLC - Living Learning Communit	H.3
61149001	Tau Sigma	H.3
61151000	Scholar - Hicks Memorial Fund	J.17
61151001	Opp Fund - Fitzgerald & Wright	J.17



