Texas Department of Criminal Justice Quarterly Report – January 2014

State Agency Energy Savings Program

Electricity

Natural Gas

Gasoline

Executive Order RP-49

January 2014

TABLE OF CONTENTS

SECTION	TITLE	PAGE No.
l.	Goals	3
II.	Consumption Update	4-7
III.	New Ideas	8
IV.	Plan Implementation Responsibility	9

I. Goals

Electricity and Natural Gas:

The TDCJ has continued with implementation of Executive Order RP-49. Utility and energy consumption reduction remains a high priority of the agency and the TDCJ is committed to the goal of a 2.5% reduction for electricity and natural gas. All the TDCJ regions and individual units have been provided quarterly information to track their electricity and natural gas consumption, compared to their individual targets, and the relationship to the overall agency goal shown on page 4. The current agency consumption updates are provided on pages 5 and 6.

Additionally, an employee awareness pamphlet has been developed to stress importance to create a mind set that energy consumption reduction is a responsibility of all agency employees and that everyone can make a difference. To further emphasize utility and energy reduction awareness, an Energy Management Utility Consumption Reduction Awareness Presentation is given monthly to Sergeants, Lieutenants and Captains (approximately 7,005 since September 2007). During the months of June, July and August, the presentation is included in all Regional Wardens and Majors training. Energy awareness videos are included in energy management presentations and during in service and pre-service training. Regional Directors receive monthly consumption and cost reports for each unit within their region.

The TDCJ performed Preliminary Energy Audits (PEA's) for all of its facilities. The TDCJ engineering staff continues to closely scrutinize all facility repair and renovation projects to ensure they meet mandated energy design certification requirements. The most energy efficient products are incorporated into each design.

Gasoline:

The TDCJ is committed to achieving the target goal established by the Executive Order RP-49 of an annual 2.5% decrease in gasoline consumption. The TDCJ has compiled a consumption comparison report using the data collected in the TDCJ Fleet Management System (VEH). The information is presented in two formats, by division and by type of vehicle. This comparison report is then forwarded to the TDCJ's executive staff to be used as a monitoring tool.

All the TDCJ divisions and employees should adhere to the TDCJ Administrative Directive 02.50 Vehicle Policy. Strict enforcement of the proper uses of state vehicles, bulk fueling stations, and car-pooling could result in additional savings.

The TDCJ will continue to review current policies and procedures on vehicle usage for perimeter patrol, offender transport, escape recovery, and emergency evacuation for potential energy conservation. Any additional areas identified as a potential energy savings will be included in future quarterly reports.

Consumption Update

Texas Department of Criminal Justice

Agency Consumption Targets

Electricity and Natural Gas

	Metered kWh	Metered MCF	EL \$/kWh	NG \$/MCF
	VAAII	WICF	φ/KVVII	φ/IVICF
FY13	696,828,875	3,464,355	\$0.063	\$4.657
FY12	712,597,170	3,423,366	\$0.065	\$4.154
FY11	727,193,244	3,556,872	\$0.071	\$5.132
	712,206,430	3,481,531	3-Year Averages	
	17,805,161	87,038	2.5% of Averages	
	679,023,714	3,377,317	Target Consumption	

Targets = FY14 Totals less 2.5% of averages

Gasoline

	Gallons	Average \$/Gallon
FY13	2,111,416	\$3.122
FY12	2,055,745	\$3.158
FY11	2,034,625	\$2.922
	2,067,262	3-Year Average
	52,785	2.5% of FY13
	2,058,631	Target Consumption

The above price per gallon does not include Federal Tax, but it does include State Tax of \$0.20 per gallon

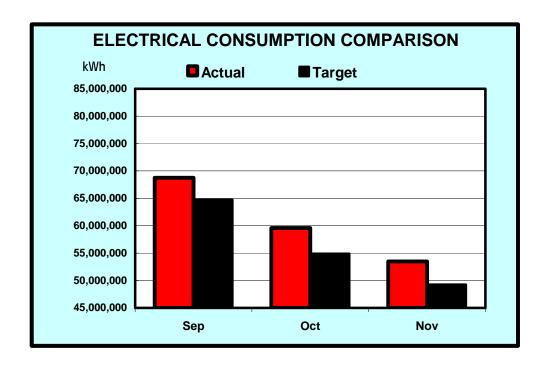
Texas Department of Criminal Justice

Electricity Consumption Update

Reporting Period: September 1, 2013 to November 30, 2013

ELECTRICITY			
	EL kWh	Targets kWh	Over (Under) Target
Sep	68,745,203	64,710,960	4,034,243
Oct	59,591,023	54,865,116	4,725,907
Nov	53,473,936	49,229,219	4,244,717
1st Qtr	181,810,162	168,805,295	13,004,867

1st Qtr = 7.70% Above Target



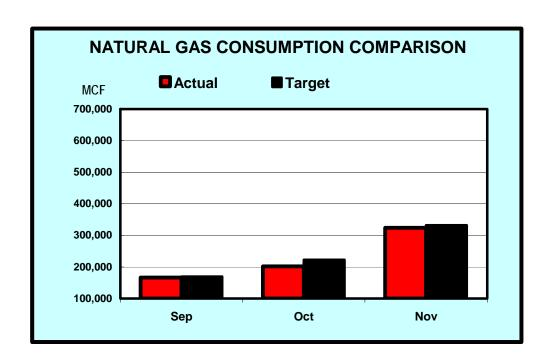
Texas Department of Criminal Justice

Natural Gas Consumption Update

Reporting Period: September 1, 2013 to November 30, 2013

NATURAL GAS			
	NG MCF	Targets MCF	Over (Under) Target
Sep	166,291	169,556	(3,265)
Oct	201,934	222,585	(20,651)
Nov	323,782	332,019	(8,237)
1st Qtr	692,007	724,160	(32,153)

1st Qtr = -4.44% Below Target



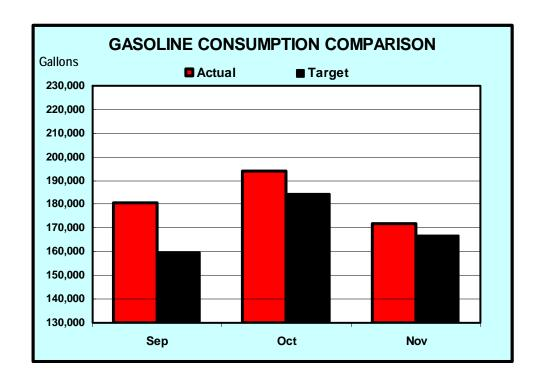
Texas Department of Criminal Justice

Gasoline Consumption Update

Reporting Period: September 1, 2013 to November 30, 2013

GASOLINE			
			Over (Under)
	Gallons	Targets	Target
Sep	180,431	159,838	20,593
Oct	193,881	184,571	9,310
Nov	172,005	166,620	5,385
1st Qtr	546,317	511,029	35,288

FY14 Actual vs. FY13 Actual: 1st Qtr Increase = 4 %



Electricity and Natural Gas:

The TDCJ has entered into a Memorandum of Understanding with CLEAResult and participating utility providers entering the TDCJ into the Texas City Smart Program. This is a voluntary program offered at no cost to participants. CLEAResult provides third party consulting on best practices in areas of energy usage and energy efficiency. This program offers monetary incentives available for qualifying measures in new construction and retrofit projects. This program is designed to reduce government's energy costs, reduce operating budgets freeing additional dollars for other taxpayers needs and provide improved working environments for employees. We will continue to utilize the energy benchmarking support provided by CLEAResult to identify those facilities with the greatest opportunities for energy and cost savings. In our ongoing effort to evaluate potential energy curtailment programs and energy efficient products, we have met with various utility providers and vendors.

Gasoline:

The TDCJ will continue to prepare a monthly e-mail to the TDCJ departments making them aware of the recommendations of Executive Order RP-49. As an agency, our goal is to reduce consumption, which can be reached if we make the employee using the vehicle or equipment aware of the goal.

The TDCJ began purchasing Ford Focus vehicles in FY08 to replace intermediate automobiles in our motor pool. The average for the motor pool intermediate automobiles is 26 miles per gallon and the published miles per gallon on the Ford Focus are 24 City and 34 Highway.

The TDCJ has purchased vehicles that have the Flex Fuel capabilities, which would allow us to run the 85% Ethanol blend of gasoline. E85 Ethanol burns at a higher rate and would increase the gallon usage by 22% to 30%, but this fuel would reduce the carbon emissions by 17%. Currently E85 is only available at a limited number of retail fuel stations in major metropolitan area.

State Agency Energy Savings Program Quarterly Report

Date: January 1, 2014

Agency: Texas Department of Criminal Justice

Plan contact: Jerry McGinty, Chief Financial Officer

Contact telephone number: (936) 437-2107

Contact e-mail address: jerry.mcginty@tdcj.state.tx.us

The electricity, natural gas, and gasoline quarterly report for The Texas Department of Criminal Justice has been completed per Executive Order RP-49. The recommendations contained in the current 2013/2014 Resource Efficiency Plan and the RP-49 supplement will continue to be implemented with specific responsibility for compliance charged to the agency Facilities Review Board. This report will be placed in a conspicuous place on the TDCJ WEB page per RP-49 instructions.

Name: Jerry McGinty

Title: Chief Financial Officer, Texas Department of Criminal Justice

Signature:

Phone Number: (936) 437-2107

E-mail address: jerry.mcginty@tdcj.state.tx.us