# THE UNIVERSITY OF TEXAS HEALTH SCIENCE CENTER AT SAN ANTONIO



OPERATING BUDGET FISCAL YEAR ENDING AUGUST 31, 2014

Adopted by the U. T. System Board of Regents August 21, 2013



# THE UNIVERSITY OF TEXAS HEALTH SCIENCE CENTER AT SAN ANTONIO



# OPERATING BUDGET FISCAL YEAR ENDING AUGUST 31, 2014

Adopted by the U. T. System Board of Regents August 21, 2013

	5	
		ì

## THE UNIVERSITY OF TEXAS HEALTH SCIENCE CENTER AT SAN ANTONIO 2013 - 2014 OPERATING BUDGET TABLE OF CONTENTS

	PAGE
Budget Rules And Regulations	A-1
All Funds Operating Budget Summary	B-1
All Funds Operating Budget by NACUBO Function	B-2
Summary of Educational and General Budget	C-1
Summary of Educational and General Budget - Method of Finance Distribution	C-5
Summary of Faculty Salaries, Departmental Operating Expenses, and Instructional Administration	D-1
Educational And General Funds	E-1
Instruction and Academic Support	E-1
Medical School	E-1
Dental School	E-13
Basic Sciences	
Graduate School	E-23
School of Health Professions	
Nursing School	E-30
Library	E-34
Organized Activities Related to Instruction	E-35
Special Items - Instructional Support	E-40
Research	E-44
Research Enhancement	E-44
Special Items - Research	E-46
Hospitals and Clinics	E-49
Dental Out-Patient Care Clinic	E-49
Anesthesiology Dental Clinic Service	
Institutional Support	E-50
General Administration	E-50
General Institutional Expense	E-57
Student Services	E-61
Staff Benefits	E-62
Operations & Maintenance of Plant	E-63
General Institutional Expense	
Facilities Management Services	E-65
Purchased Utilities	
Special Items - Tuition Revenue Bonds	
Scholarships and Fellowships	
Total Educational and General Budget	
Service Departments	
Designated Funds	
Medical Services, Research and Development Plan (MSRDP)	
Dental Services, Research and Development Plan (DSRDP)	
Allied Health Services, Research and Development Plan (AHSRDP)	
Nursing Clincial Enterprise Services, Research and Development Plan	
Summary of Designated Tuition	
Auxiliary Enterprises Funds	
Restricted Funds - Contracts and Grants Funds	
Restricted Funds - Gifts	
Unexpended Plant Funds - Current Operations	
Alphabatical Index By Denartment	

•				
	•			
			·	
		,		



### THE UNIVERSITY OF TEXAS SYSTEM BUDGET RULES AND PROCEDURES

For Fiscal Year Ending August 31, 2014

### A. INITIAL BUDGET

- 1. Any transfers subsequent to the approval of the initial budget shall be made only after careful consideration of the allocations, transfer limitations, and general provisions of the current general appropriations act. (See B: Budget Amendments)
- 2. All appointments are subject to the provisions of the U. T. System Board of Regents' *Rules and Regulations ("Regents' Rules")* for the governance of The University of Texas System.
- 3. The established merit policy will be observed in determining salary rates.
- 4. All academic salary rates in the instructional departments of the academic institutions are nine-month rates (September 1 May 31) unless otherwise specified. In the health-related institutions, all salary rates are twelve-month rates unless otherwise specified.
- 5. All appointments of classified personnel are based on twelve-month rates and are made within appropriate salary ranges as defined by the classified personnel Pay Plan approved by the president or Chancellor. All appointments of administrative and professional personnel are based on twelve-month rates.
- 6. Compensation for continuing personnel services (for a period longer than one month), though paid for on an hourly basis, is not to be paid out of maintenance and equipment, or like appropriations, except upon specific approval of the president of the institution or the Chancellor.
- 7. All maintenance and operation, equipment, and travel appropriations are for twelve months (September 1 August 31) and should be budgeted and expended accordingly.

### B. BUDGET AMENDMENTS

- 1. Items requiring approval of the U. T. System Administration and subsequent approval by the U. T. System Board of Regents through the Consent Agenda
  - a. Transfers from unappropriated Educational and General Fund Balance.
  - b. New appointments of tenured faculty (Regents' Rule 31007).
  - c. Award of tenure to any faculty member (Regents' Rule 31007).
  - d. New appointments as Regental Professor, Dean Emeritus, Chair Emeritus, or Professor Emeritus (Regents' *Rule* 31001). Titles set forth in Regents' *Rule* 20301 including Chancellor Emeritus, President Emeritus and similar honorary designations are conferred by the U. T. System Board of Regents through the full agenda.
  - e. Appointments, promotions, and salary increases involving the president (Regents' Rules 20201, 20202, 20203).
  - f. New contracts or contract changes involving athletic directors or head coaches whose total annual compensation equals or exceeds the amount specified by Regents' *Rule* 10501 Section 2.1.12.
  - g. Compensation changes for employees whose total annual compensation is \$1,000,000 or above (Regents' Rule 20204).
  - h. Compensation changes for Key Executives as defined by Regents' Rule 20203.
  - i. Increases in budgeted amounts of \$500,000 or more from income for Educational and General, Auxiliary Enterprises, Designated Funds, Service Departments, Revolving Funds, and Plant Funds.
  - j. Increases to Plant Funds of \$500,000 or more, which result from transfers from Educational and General Funds, Auxiliary Enterprises, Designated Funds, Service Departments, and Revolving Funds.
- 2. Items requiring approval of U. T. System Administration (no Consent Agenda approval required)
  - a. Reappropriation of prior year Educational and General Fund balances of \$100,000 or more.
  - b. Increases in budgeted amounts of \$100,000-\$499,999 from income for Educational and General, Auxiliary Enterprises, Designated Funds, Service Departments, Revolving Funds, and Plant Funds.

- c. Increases to Plant Funds of \$100,000-\$499,999 which result from transfers from Educational and General Funds, Auxiliary Enterprises, Designated Funds, Service Departments, and Revolving Funds.
- d. Compensation changes for employees whose total annual compensation is \$500,000 or more but less than \$1,000,000 (Regents' *Rule* 20204).
- e. Salary increases involving tenured faculty of \$10,000 or more at academic institutions and \$25,000 or more at health-related institutions. This includes one-time merit payments.
- f. Appointments and promotions involving administrative and professional personnel reporting directly to the president, a vice president, or the equivalent.
- g. Salary increases of \$10,000 or more involving administrative and professional personnel reporting directly to the president, a vice president, or the equivalent. This includes one-time merit payments.
- h. All appointments and salary increases of \$10,000 or more involving employees serving under written employment contracts. This includes one-time merit payments.

### 3. Items requiring approval of the president only

- a. All interdepartmental transfers.
- b. All budget transfers between line-item appropriations within a department.
- c. Increases of less than \$100,000 in budgeted amounts from income for Auxiliary Enterprises, Designated Funds, Service Departments, and Revolving Funds.
- d. Reallocation of unallocated Faculty Salaries. All unfilled and uncommitted line-item faculty salary positions will lapse to the institutional "Unallocated Faculty Salaries" account.
- e. Reappropriation of Prior Year Educational and General Fund Balances less than \$100,000.
- f. Promotions involving tenured faculty.

- g. Transactions involving all other personnel except those specified in B.1b, B.1c, B.1d, B.1e, B.1f, B.1g, B.1h, B.2d, B.2e, B.2f, B.2g and B.2h as defined above.
- h. Changes in sources of funds, changes in time assignments, and other changes in status for personnel categorized in Item B.1, provided no change in the individual's salary rate is involved. In the case of Medical Faculty, this provision applies to "Total Compensation."
- i. Summer Session Budgets.
- j. Clinical faculty appointments or changes, including medical or hospital staff, without salary.
- 4. Effective date of appointments and salary increases
  - a. Any increase in an approved salary rate for the current fiscal year without a change in classification or position is not to be effective prior to the first day of the month in which the required final approval of the rate change is obtained.
  - b. A salary rate increase resulting from an appointment to another classification or to a position involving new and different duties may be made effective to the time of the first performance of duties under the new appointment.
  - c. The effective date of an appointment is the date on which the individual is first to perform service for the institution under that appointment.
  - d. The original appointment during a fiscal year of a person not in a budget for that year or not under an existing appointment for that year may relate back to the first performance of duties during the fiscal year although such person may have been employed in a previous fiscal year and although an increased salary rate for the same classification or position is involved.

### C. OTHER CONSIDERATIONS

- 1. All appropriations not actually expended or encumbered by August 31 will automatically lapse to the Unappropriated Balance Account except for those reallocated pursuant to Item B.2a and Item B.3e.
- 2. Compensation indicated as "MSRDP Funds," "DSRDP Funds," "PRS Funds", "Allied Health Faculty Services Plan" or "Nursing Clinical Enterprise Health Services, Research and Development Plan" is contingent upon its being earned or available in accordance with the regulations applicable to the Medical Service Research and Development Plan, Dental Service Research and Development Plan, Physicians Referral Service Plan, Allied Health Faculty Services Plan or Nursing Clinical Enterprise Health Services, Research and Development Plan.
- 3. Budgeted expenditures authorized from sources of funds other than Educational and General Funds are contingent upon receipt of such funds. Appointments from such fund sources will not become an obligation of the institution in the event the supplemental or grant funds are not realized.
- 4. Leaves of Absence may be granted only in accordance with provisions contained in Regents' Rule 30201.
- 5. In these Rules, Compensation means total annual compensation as defined by Regents' Rule 20204.

#### THE UNIVERSITY OF TEXAS SYSTEM

# MEDICAL, DENTAL, NURSING, AND ALLIED HEALTH SERVICES, RESEARCH AND DEVELOPMENT PLANS AND PHYSICIANS REFERRAL SERVICE BUDGET RULES AND PROCEDURES

### For Fiscal Year Ending August 31, 2014

- 1. These Rules and Procedures are to be used for the Medical, Dental, Nursing, and Allied Health Services, Research and Development Plans and Physicians Referral Service Budgets in conjunction with the Rules and Procedures for the General Operating Budget.
- 2. Budgeted expenditures authorized from Medical, Dental, Nursing, and Allied Health Services Research, and Development Plans and Physicians Referral Service are contingent upon receipt of such funds. Appointments and other budget transactions from such fund sources shall not become an obligation of any institution in the event the funds are not realized.
- 3. All income for professional services earned by members of the plans, except royalties, payments for editing scientific publications, and consultation fees as a regional or national consultant to any branch of the U.S. Government as approved by the U.T. System Board of Regents shall be deposited in the appropriate institution's institutional Trust Fund Account.
- 4. Administration, operation, and disbursement of funds shall be in accordance with each institutional plan approved by U. T. System Administration and the U. T. System Board of Regents.
- 5. At the U. T. M. D. Anderson Cancer Center, associate members' earnings will be contingent upon the earned income of the member in accordance with the services rendered to the patient assigned to the member's specialty by the chief of the major service. All payments will be approved by the Executive Council of the Physicians Referral Service.
- Budgeted funds can be used for staff retirement and insurance benefits, for actual travel or supplemental travel expenses for attending meetings for the benefit of any institution, for memberships and dues in medical organizations, for official entertainment, and for such other disbursements as may be authorized by the president consistent with the policies approved by the U. T. System Board of Regents and the U. T. System Administration. These expenditures must be in the best interests of the research, educational and patient care activities of any institution and in the best interest of maintaining a distinguished scientific staff for such purposes and activities.

All Funds Budget Summary



### THE UNIVERSITY OF TEXAS HEALTH SCIENCE CENTER AT SAN ANTONIO

### 2013 - 2014 EXPENDITURES BUDGET

### ALL FUNDS OPERATING BUDGET SUMMARY

Fund Group	2012-2013 Recommended	% of Budget	2013-2014 Recommended	% of Budget	Increase (Decrease)	% Increase (% Decrease)
Educational And General Funds	\$198,303,568	26.01%	\$205,957,974	26.97%	\$7,654,406	3.86%
Designated Funds	\$336,237,741	44.10%	\$353,265,727	46.25%	\$17,027,986	5.06%
Auxiliary Enterprises Funds	\$8,600,006	1.13%	\$8,072,903	1.06%	(\$527,103)	-6.13%
Restricted Current Funds - Contracts And Grants	\$157,699,941	20.69%	\$135,181,176	17.70%	(\$22,518,765)	-14.28%
Restricted Current Funds - Gifts	\$40,104,803	5.26%	\$35,054,803	4.59%	(\$5,050,000)	-12.59%
Unexpended Plant Funds - Current Operations	\$2,000,000	0.26%	\$1,800,000	0.24%	(\$200,000)	-10.00%
Sub-Totals	\$742,946,059	97.45%	\$739,332,583	96.81%	(\$3,613,476)	-0.49%
Adjustments:						
Tuition Discounting	(\$4,500,000)	-0.58%	(\$4,500,000)	-0.58%	\$0	0.00%
Capital Outlay	(\$12,500,000)	-1.64%	(\$9,500,000)	-1.24%	\$3,000,000	-24.00%
Debt Principal Transfers	(\$11,082,000)	-1.45%	(\$11,597,000)	-1.52%	(\$515,000)	4.65%
Depreciation Expense	\$47,500,000	6.22%	\$50,000,000	6.54%	\$2,500,000	5.26%
TOTAL	\$762,364,059	100.00%	\$763,735,583	100.01%	\$1,371,524	0.18%

#### The University of Texas Health Science Center at San Antonio Operating Budget Fiscal Year Ending August 31, 2014


	Adjusted FY 2013 Budget		Educational and General	Designated	Auxiliary	Restricted	Available University Fund	Unexpended Plant Funds	Subtotal	Adjustments	FY 2014 Total Operating Budget
		Operating Revenues:									
\$	32,979,823		11,623,861	22,468,845	4,698,833				38,791,539	(4,500,000)	34,291,539
	136,572,920			30,983,386		84,316,230		1,800,000	117,099,616		117,099,616
	3,886,418					4,710,507			4,710,507		4,710,507
		Local and Private Sponsored Programs		117,951,733		52,194,258			170,145,991		170,145,991
		Net Sales and Services of Educational Activities	2,200,000	19,300,000		4,500,000			26,000,000		26,000,000
		Net Sales and Services of Hospital and Clinics							-		-
		Net Professional Fees		163,802,814					163,802,814		163,802,814
		Net Auxiliary Enterprises			5,300,000				5,300,000		5,300,000
_	9,500,000		100,000	16,586,841					16,686,841		16,686,841
_	540,860,617	Total Operating Revenues	13,923,861	371,093,619	9,998,833	145,720,995	-	1,800,000	542,537,308	(4,500,000)	538,037,308
		Operating Expenses:									
	331,421,135		109,802,250	194,711,421		04 670 000					
	34,414,510		30,282,976			31,679,262			336,192,933	(2,350,000)	333,842,933
	151,283,942		6,153,134	4,872,560 28,142,374		693,258			35,848,794	(450,000)	35,398,794
		Public Service	0,155,154	28,142,374		96,935,724			131,231,232	(4,100,000)	127,131,232
		Hospitals and Clinics	3,920,884	70 740 004		35,132,342			35,132,342		35,132,342
		Institutional Support	28,939,933	72,749,094		139,444			76,809,422	(1,000,000)	75,809,422
		Student Services	26,939,933 1,221,987	9,916,449		1,855,391			40,711,773	(400,000)	40,311,773
		Operation and Maintenance of Plant		3,432,365		0.004		4 000 000	4,654,352		4,654,352
		Scholarships and Fellowships	15,801,400	25,319,064		2,224		1,800,000	42,922,688	(1,200,000)	41,722,688
		Auxiliary Enterprises	125,000	3,915,798	7 000 007	3,798,334			7,839,132	(4,500,000)	3,339,132
		Depreciation and Amortization			7,033,297				7,033,297		7,033,297
_		• '	400.047.504	040.050.405	7.000.007	170 005 070				50,000,000	50,000,000
_		Total Operating Expenses Operating Surplus/Deficit	196,247,564	343,059,125	7,033,297	170,235,979	<del>-</del>	1,800,000	718,375,965	36,000,000	754,375,965
	(211,462,930)	Operating Surplus/Deficit	(182,323,703)	28,034,494	2,965,536	(24,514,984)	<del></del>	<del>-</del>	(175,838,657)	(40,500,000)	(216,338,657)
		Budgeted Nonoperating Revenues (Expenses):									
	160,246,176	State Appropriations & HEAF	174,224,422						174,224,422	_	174,224,422
		Federal Sponsored Programs - Nonoperating	,			1,650,000			1,650,000		1,650,000
		State Sponsored Programs - Nonoperating				7,000,000			1,000,000		1,000,000
		Gifts in Support of Operations		1,900,000		15,600,000			17,500,000	* * * * * * * * * * * * * * * * * * * *	17,500,000
		Net Investment Income	175,000	22,575,000		11,000,000			33,750,000		33,750,000
		Other Non-Operating Revenue		,-,-,-,-							-
	-	Other Non-Operating (Expenses)									
_	211,396,176	Net Budgeted Non-Operating Revenue/(Expenses)	174,399,422	24,475,000	-	28,250,000	-	-	227,124,422	-	227,124,422
								*		,	· · · · · · · · · · · · · · · · · · ·
		Transfers and Other:								ú.	
	-	AUF Transfers Received							•		-
	-	AUF Transfers (Made)							-		-
	(10,040,492)		(3,953,410)	(5,066,602)	(339,606)				(9,359,618)		(9,359,618)
	(11,082,000)	•	(5,757,000)	(5,140,000)	(700,000)		•		(11,597,000)		(11,597,000)
	723,000	Budget Transfers	17,474,806	(31,739,806)	(297,429)				(14,562,429)		(14,562,429)
	(20,399,492)	Total Transfers and Other	7,764,396	(41,946,408)	(1,337,035)	-	-		(35,519,047)		(35,519,047)
\$	(20,466,266)	Budget Surplus (Deficit)	(159,885)	10,563,086	1,628,501	3,735,016		_	15,766,718	(40,500,000)	(24,733,282)
\$	752,256,793	Total Revenues and AUF Transfers	188,323,283	395,568,619	9,998,833	173,970,995	_	1,800,000	769,661,730	(4,500,000)	765.161.730
. Ψ	(762,364,059)		(200,200,974)	(348,125,727)	(7,372,903)	(170,235,979)	-	(1,800,000)	(727,735,583)	(36,000,000)	(763,735,583)
s	<del></del>	Excess (Deficiency) of Revenue over Expenses	(11,877,691)	47,442,892	2,625,930	3,735,016		(1,000,000)	41,926,147	(40,500,000)	1,426,147
<b>*</b> ==	(.07.07.200)	======= (= ===========================	(11,517,501)	,	-,020,000	0,700,010	·····		71,020,177	(10,000,000)	1,720,177

#### The University of Texas Health Science Center at San Antonio Explanations of Adjustments to Operating Budget Fiscal Year Ending August 31, 2014

1) Tuition Discounting	FY 2013	FY 2014
Reduction of Tuition and Fee Income of:	4,500,000	4,500,000
Reduction of Scholarship Expense of:	4,500,000	4,500,000
2) Capital Outlay Included in Budgeted Fund Totals		
Instruction	3,450,000	2,350,000
Academic Support	750,000	450,000
Research	5,100,000	4,100,000
Public Service	-	
Hospitals and Clinics	1,000,000	1,000,000
Institutional Support	1,000,000	400,000
Student Services	-	
Operation and Maintenance of Plant	1,200,000	1,200,000
Scholarships and Fellowships	-	
Auxiliary Enterprises	<u>-</u> _	
Total	12,500,000	9,500,000
3) Depreciation Expense	47,500,000	50,000,000
4) Capitalized HEAF Revenue	<u>-</u>	
4) Transfers for Debt Service - Principal	11,082,000	11,597,000
Recap of Impact on Revenues and Expenditures:		
Net Increase (Decrease) in Revenue:	(4,500,000)	(4,500,000)
Net (Increase) Decrease in Expenditures	(30,500,000)	(36,000,000)
Net Increase (Decrease) in Budget Surplus	(35,000,000)	(40,500,000)

	,		

**Educational and General Funds** 



		Adjusted				Increase or (Decrease)		
Item	Item 2013 2014		_	Amount	Percent			
METHOD OF FINANCING								
GENERAL REVENUE								
General Appropriations Act	\$	121,918,354	\$	142,341,388	\$	20,423,034	16.8%	
HB 4 Supplemental, 82nd Leg., R. S.		7,409,118		0		(7,409,118)	(100.0%)	
Transfer from Higher Education Group Insurance		15,742,647		16,398,900		656,253	4.2%	
Benefits Paid By the State		15,176,057		15,484,134		308,077	2.0%	
Subtotal - General Revenue		160,246,176		174,224,422		13,978,246	8.7%	
ESTIMATED EDUCATIONAL & GENERAL INCOME								
Tuition		11,541,438		11,577,861		36,423	0.3%	
Student Fees		63,000		46,000		(17,000)	(27.0%)	
Interest on Time Deposits		175,000		175,000		0	0.0%	
Other Income		100,000		100,000		0	0.0%	
Income from Patients		2,200,000		2,200,000		0	0.0%	
Transfers of E&G Income		(1,779,438)		(1,798,861)		(19,423)	1.1%	
Transfer for Texas Public Education Grants		(1,604,195)		(1,622,827)		(18,632)	1.2%	
Transfer for Medical/Dental School Loans		(175,243)		(176,034)		(791)	0.5%	
Subtotal - Estimated Educational & General Income		12,300,000		12,300,000		0	0.0%	
OTHER SOURCES								
Transfers from/to Other Funds		24,177,110		19,273,667		(4,903,443)	(20.3%)	
Transfer from Other Funds		5,902,465		999,022		(4,903,443)	(83.1%)	
Trsfr from Des Funds- Overhead on Spons Projects		18,274,645		18,274,645		0	0.0%	
State/Federal Grants & Contracts		0		0		0		
THECB - TARP & TATP		0		0		0		
THECB - Graduate Medical Education		0		0		0		
Subtotal - Other Sources		24,177,110		19,273,667		(4,903,443)	(20.3%)	
TOTAL RESOURCES	\$	196,723,286	<u>s</u>	205,798,089	<u>s</u>	9,074,803	4.6%	

	A				Increase or (Decrease)		
Item		2013		2014		Amount	Percent
BUDGETED EXPENDITURES							
INSTRUCTION AND ACADEMIC SUPPORT							
Medical School	S	45,258,411	S	43,134,403	S	(2,124,008)	(4.7%)
Faculty Salaries		25,923,449		22,294,334		(3,629,115)	(14.0%)
Departmental Operating Expense		14,092,272		16,329,714		2,237,442	15.9%
Instructional Administration		4,585,909		3,853,536		(732,373)	(16.0%)
Podiatry Residency Training Program		155,082		155,121		39	0.0%
Family Practice Residency Training		501,699		501,698		(1)	0.0%
Dental School/School of Dentistry		22,496,971		21,565,476		(931,495)	(4.1%)
Faculty Salaries		15,371,943		15,899,396		527,453	3.4%
Departmental Operating Expense		5,502,258		4,555,589		(946,669)	(17.2%)
Instructional Administration		1,622,770		1,110,491		(512,279)	(31.6%)
Graduate School of Biomedical Sciences		2,857,113		2,810,657		(46,456)	(1.6%)
Faculty Salaries		1,651,722		1,484,584		(167,138)	(10.1%)
Departmental Operating Expense		208,763		292,744		83,981	40.2%
Instructional Administration		996,628		1,033,329		36,701	3.7%
Allied Health Sciences School		3,787,945		3,618,501		(169,444)	(4.5%)
Faculty Salaries		2,687,917		2,521,497		(166,420)	(6.2%)
Departmental Operating Expense		555,735		554,286		(1,449)	(0.3%)
Instructional Administration		544,293		542,718		(1,575)	(0.3%)
School of Nursing		6,350,391		6,250,160		(100,231)	(1.6%)
Faculty Salaries		4,068,630		4,020,278		(48,352)	(1.2%)
Departmental Operating Expense		508,185		524,560		16,375	3.2%
Instructional Administration		1,773,576		1,705,322		(68,254)	(3.8%)
Library		2,210,939		1,842,839		(368,100)	(16.6%)
Organized Activities		8,984,980		8,879,349		(105,631)	(1.2%)
Special Items - Instructional Support		14,519,550		19,519,550		5,000,000	34.4%
Regional Academic Health Center		9,547,757		15,296,261		5,748,504	60.2%
RAHC - Lower Rio Grande		642,281		0		(642,281)	(100.0%)
RAHC - Corpus Christi/Coastal Bend		106,223		0		(106,223)	(100.0%)
Laredo - Middle Rio Grande		728,386		0		(728,386)	(100.0%)
Laredo - Winter Garden Region		88,021		0		(88,021)	(100.0%)
Laredo - South Central Texas Region		0		0		0	_
Laredo Campus Extension		3,406,882		4,223,289		816,407	24.0%
Subtotal - Instruction and Academic Support		06,466,300		107,620,935		1,154,635	1.1%

	Adjusted		Increase or (Decrease)	
Item	2013	2014	Amount	Percent
RESEARCH				
Research Enhancement	2,719,156	2,910,793	191,637	7.0%
Special Items - Research	176,262	2,167,448	1,991,186	1,129.7%
San Antonio Life Sciences Institute	0	0	0	
Mycobacterial-Mycology Research	176,262	167,448	(8,814)	(5.0%
Barshop Institute for Aging Studies	0	2,000,000	2,000,000	
Texas Advanced Research/Advanced Tech. Programs	0	0	0	
Subtotal - Research	2,895,418	5,078,241	2,182,823	75.4%
HEALTH CARE				
Patient Care Activities	3,405,697	3,242,972	(162,725)	(4.8%
Dental Outpatient Clinic Operation	3,405,697	3,242,972	(162,725)	(4.8%
Subtotal - Health Care	3,405,697	3,242,972	(162,725)	(4.8%
INSTITUTIONAL SUPPORT				
Institutional Support	18,389,524	22,516,986	4,127,462	22.4%
Subtotal - Institutional Support	18,389,524	22,516,986	4,127,462	22.4%
STUDENT SERVICES				
Student Services	1,071,583	911,599	(159,984)	(14.9%
Subtotal - Student Services	1,071,583	911,599	(159,984)	(14.9%
STAFF BENEFITS				
Staff Benefits	43,800,000	44,608,077	808,077	1.8%
Old Age and Survivors Insurance	9,500,000	9,351,416	(148,584)	(1.6%
Staff Group Insurance Premiums	21,000,000	21,700,000	700,000	3.3%
Longevity Pay	2,000,000	2,000,000	0	0:0%
Workers Compensation Insurance	325,000	325,000	0	0.0%
Retirement Contributions	10,750,000	11,006,661	256,661	2.4%
Unemployment Compensation Insurance	225,000	225,000	0	0.0%
Subtotal - Staff Benefits	43,800,000	44,608,077	808,077	1.8%
OPERATION & MAINTENANCE OF PLANT				
Operation and Maintenance of Plant	12,441,407	12,143,754	(297,653)	(2.4%
All Other Physical Plant Operations	12,441,407	12,143,754	(297,653)	(2.4%
Utilities	0	0	0	
Special Items - O&M of Plant	9,708,639	9,710,410	1,771	0.0%
Other Debt Service	0	0	0	
Tuition Revenue Bond Retirement	9,708,639	9,710,410	1,771	0.0%
Subtotal - Operation & Maintenance of Plant	22,150,046	21,854,164	(295,882)	(1.3%)

		Adjusted			Increase or (1	Decrease)
Item		2013		2014	Amount	Percent
SCHOLARSHIPS & FELLOWSHIPS						
Scholarships and Fellowships		125,000		125,000	0	0.0%
Scholarships		125,000		125,000	0	0.0%
Subtotal - Scholarships & Fellowships		125,000		125,000	0	0.0%
TOTAL BUDGETED EXPENDITURES	\$	198,303,568	s -	205,957,974	\$ 7,654,406	3.9%
E & G Capital Projects		0		0	0	
GRAND TOTAL	<u> </u>	198,303,568		205,957,974	7,654,406	3.9%
<b>Excess of Resources Over Estimated Expenditures</b>		(1,580,282)		(159,885)		
Estimated Unappropriated Balance, September 1:						
E&G Capital Projects		0		0		
Operating Budget		1,580,282		159,885		
Estimated Unappropriated Balance, August 31:	\$	0	s	0		

### THE UNIVERSITY OF TEXAS HEALTH SCIENCE CENTER AT SAN ANTONIO SUMMARY - EDUCATIONAL AND GENERAL BUDGET Method of Finance Allocation

	BUDGET		Method of Finance				
Item	2013-2014	General Revenue	Other E & G Income	Other Sources			
BUDGETED EXPENDITURES:							
INSTRUCTION							
Medical School	\$43,134,403	\$37,375,260	\$454,532	\$5,304,611			
Faculty Salaries	\$22,294,334	\$19,338,739	\$171,473	\$2,784,122			
Departmental Operating Expense	\$16,329,714	\$14,164,858	\$125,597	\$2,039,259			
Medical Instructional Administration	\$3,853,536	\$3,342,667	\$29,639	\$481,230			
Family Practice Residency Training	\$501,698	\$402,689	\$99,009	\$0			
Podiatry Residency Training	\$155,121	\$126,307	\$28,814	\$0			
Dental School	\$21,565,476	\$18,706,506	\$165,867	\$2,693,103			
Faculty Salaries	\$15,899,396	\$13,791,588	\$122,287	\$1,985,521			
Departmental Operating Expense	\$4,555,589	\$3,951,647	\$35,039	\$568,903			
Dental Instructional Administration	\$1,110,491	\$963,271	\$8,541	\$138,679			
Graduate School of Biomedical Sciences	\$2,810,657	\$2,438,043	\$21.618	\$350,996			
Faculty Salaries	\$1,484,584	\$1,287,770	\$11,418	\$185,396			
Departmental Operating Expense	\$292,744	\$253,934	\$2,252	\$36,558			
Graduate Instructional Administration	\$1,033,329	\$896,339	\$7,948	\$129,042			
School of Allied Health Sciences	\$3,618,501	\$3,138,790	\$27.831	\$451,880			
Faculty Salaries	\$2,521,497	\$2,187,218	\$19,394	\$314,885			
Departmental Operating Expense	\$554,286	\$480,803	\$4,263	\$69,220			
Allied Health Instructional Administration	\$542,718	\$470,769	\$4,174	\$67,775			
School of Nursing	\$6,250,160	\$5,282,878	\$46,843	\$920,439			
Faculty Salaries	\$4,020,278	\$3,348,615	\$29,692	\$641,971			
Departmental Operating Expense	\$524,560	\$455,018	\$4,035	\$65,507			
Nursing Instructional Administration	\$1,705,322	\$1,479,245	\$13,116	\$212,961			
Library	\$1,842,839	\$1,598,531	\$14,174	\$230,134			

### THE UNIVERSITY OF TEXAS HEALTH SCIENCE CENTER AT SAN ANTONIO SUMMARY - EDUCATIONAL AND GENERAL BUDGET Method of Finance Allocation

	BUDGET	Method of Finance					
Item	2013-2014	General Revenue	Other E & G Income	Other Sources			
Organized Activities Related to Instruction	\$8,879,349	\$7,702,200	\$68,294	\$1,108,855			
Special Items - Instructional Support	\$19,519,550	\$19,519,550	\$0	\$0			
Regional Academic Health Center	\$15,296,261	\$15,296,261	\$0	\$0			
RAHC STBI - Lower Rio Grande	\$0	\$0	\$0	\$0			
RAHC STBI - Corpus Christi / Costal Bend	\$0	\$0	\$0	\$0			
Laredo STBI - Middle Rio Grande	\$0	\$0	\$0	\$0			
Laredo STBI - Wintergarden Region	\$0	\$0	\$0	\$0			
Laredo STBI - South Central Texas Region	\$0	\$0	\$0	\$0			
Laredo Campus Extension	\$4,223,289	\$4,223,289	\$0	\$0			
Subtotal - Instruction	\$107,620,935	\$95,761,758	\$799,159	\$11,060,018			
RESEARCH							
Research Enhancement	\$2,910,793	\$2,524,905	\$22,388	\$363,500			
Institute of Biotechnology	\$1,190,002	\$1,032,242	\$9,153	\$148,607			
Research Imaging Center	\$807,420	\$700,379	\$6,210	\$100,831			
Cancer Therapy Research Center	\$243,223	\$210,979	\$1,871	\$30,373			
Institute for Health Promotion Research	\$297,098	\$257,711	\$2,285	\$37,102			
Barshop Institute for Longevity and Aging Studies	\$373,050	\$323,594	\$2,869	\$46,587			
Special Items - Research	\$2,167,448	\$2,136,805	\$30,643	\$0			
Mycobacterial-Mycology Research	\$167,448	\$136,805	\$30,643	\$0			
Barshop Institue for Aging Studies	\$2,000,000	\$2,000,000	\$0	\$0			
San Antonio Life Sciences Institute (SALSI)	\$0	\$0	\$0	\$0			
Subtotal - Research	\$5,078,241	\$4,661,710	\$53,031	\$363,500			
HEALTH CARE							
Outpatient Clinic Operation	\$3,242,972	\$1,042,972	\$2,200,000	\$0			
INSTITUTIONAL SUPPORT	\$22,516,986	\$19,531,872	\$173,185	\$2,811,929			
General Administration	\$16,673,438	\$14,463,013	\$128,240	\$2,082,185			

## THE UNIVERSITY OF TEXAS HEALTH SCIENCE CENTER AT SAN ANTONIO SUMMARY - EDUCATIONAL AND GENERAL BUDGET Method of Finance Allocation

	BUDGET	Method of Finance					
Item	2013-2014	General Revenue	Other E & G Income	Other Sources			
General Institutional Expense	\$5,843,548	\$5,068,859	\$44,945	\$729,744			
STUDENT SERVICES	\$911,599	\$790,747	\$7,011	\$113,841			
STAFF BENEFITS	\$44,608,077	\$32,191,116	\$8,849,213	\$3,567,748			
Old Age and Survivors Insurance (OASI)	\$9,351,416	\$7,670,656	\$1,421,792	\$258,968			
Staff Group Insurance Premiums	\$21,700,000	\$16,398,900	\$4,484,318	\$816,782			
Longevity Pay	\$2,000,000	\$0	\$0	\$2,000,000			
Worker's Compensation Insurance	\$325,000	\$216,371	\$108,629	\$0			
Retirement Contributions	\$11,006,661	\$7,813,478	\$2,701,184	\$491,999			
Unemployment Compensation Ins	\$225,000	\$91,711	\$133,289	\$0			
Accrued Vacation and Sick Leave	\$0	\$0	\$0	\$0			
OPERATION AND MAINTENANCE OF PLANT	\$21,854,164	\$20,244,247	\$93,401	\$1,516,516			
General Institutional Expense	\$4,191,768	\$3,636,058	\$32,240	\$523,470			
Facilities Management Services	\$7,951,986	\$6,897,779	\$61,161	\$993,046			
Purchased Utilities	\$0	\$0	\$0	\$0			
Special Items - Operation & Maint. of Plant							
Tuition Revenue Bond Debt Service	\$9,710,410	\$9,710,410	\$0	\$0			
Other Debt	\$0	\$0	\$0	\$0			
SCHOLARSHIPS AND FELLOWSHIPS	\$125,000	<u>\$0</u>	\$125,000	\$0			
TOTAL OPERATING BUDGET	\$205,957,974	\$174,224,422	\$12,300,000	\$19,433,552			

This Schedule Complies with Article III, Section 6 of The General Appropriations Act.



#### 2013-2014 BUDGET

### SUMMARY OF FACULTY SALARIES, DEPARTMENTAL OPERATING EXPENSES, AND INSTRUCTIONAL ADMINISTRATION

	2012-2013				2013-2014			
	Total	Faculty Salaries	DOE	Instructional Administration	Total	Faculty Salaries	DOE	Instructional Administration
INSTRUCTION & ACADEMIC SUPPORT								
Medical School	\$45,258,411	\$26,444,998	\$14,227,504	\$4.585.909	\$43,134,403	\$22,829,377	\$16,451,490	\$3,853,536
Medical Clinical Including Basic Science Funding	\$44,601,630	\$25,923,449	\$14,092,272	\$4,585,909	\$42,477,584	\$22,294,334	\$16,329,714	\$3,853,536
Family Practice Residency Training Program	\$501,699	\$494,450	\$7,249		\$501,698	\$478,000	\$23,698	
Podiatry Residency Training Program	\$155,082	\$27,099	\$127,983		\$155,121	\$57,043	\$98,078	
Graduate Medical Education	\$0	\$0	\$0	\$0	\$0	\$0	\$0	\$0
Dental School Including Basic Science Funding	\$22,496,971	\$15,371,943	\$5,527,374	\$1,597,654	\$21,565,476	\$15,899,396	\$4,555,589	\$1,110,491
Graduate School of Biomedical Sciences	\$2,857,113	\$1,651,722	\$208,763	\$996,628	\$2,810,657	\$1,484,584	\$292,744	\$1,033,329
School of Health Professions	\$3,787,945	\$2,687,917	\$555,735	\$544,293	\$3,618,501	\$2,521,497	\$554,286	\$542,718
Nursing School	\$6,350,391	\$4,068,630	\$508,185	\$1,773,576	\$6,250,160	\$4,020,278	\$524,560	\$1,705,322
Library	\$2,210,939	\$0	\$2,210,939		\$1,842,839	\$0	\$1,842,839	
Organized Activities Related to Instruction	\$8,984,980	\$26,572	\$8,958,408		\$8,879,349	\$7,936	\$8,871,413	
Special Items - Instructional Support								
Regional Academic Health Center (RAHC)	\$9,547,757	\$1,934,374	\$7,613,383		\$15,296,261	\$2,087,834	\$13,208,427	
RAHC - STBI - Lower Rio Grande	\$642,281	\$0	\$642,281		\$0	\$0	\$0	
RAHC - STBI - Corpus Christi / Costal Bend	\$106,223	\$16,624	\$89,599		\$0	\$0	\$0	
Laredo - STBI - Middle Rio Grande	\$728,386	\$183,877	\$544,509		\$0	\$0	\$0	
Laredo - STBI - Winter Garden Region	\$88,021	\$0	\$88,021		\$0	\$0	\$0	
Laredo - STBI - South Central Texas Region	\$0	\$0	\$0		\$0	\$0	\$0	
Laredo Campus Extension	\$3,406,882	\$778,585	\$2,628,297		\$4,223,289	\$1,197,904	\$3,025,385	
TOTAL INSTRUCTION & ACADEMIC SUPPORT	\$ 106,466,300	\$ 53,165,242	\$ 43,802,998	\$ 9,498,060	\$ 107,620,935	\$ 50,048,806	\$ 49,326,733	\$ 8,245,396
RESEARCH								
Research Enhancement	\$2,719,156	\$1,177,751	\$1,541,405		\$2,910,793	\$1,322,124	\$1,588,669	
Institute of Biotechnology	\$1,155,240	\$943,649	\$211,591		\$1,190,002	\$978,410	\$211,592	
Research Imaging Center	\$816,000	\$186,591	\$629,409		\$807,420	\$315,395	\$492,025	
Cancer Therapy Research Center	\$278,813	\$24,384	\$254,429		\$243,223	\$24,383	\$218,840	
Institute for Health Promotion Research	\$76,418	\$23,127	\$53,291		\$297,098	\$3,936	\$293,162	
South Texas Research Center	\$0	\$0	\$0		\$0	\$0	\$0	
Barshop Institute for Longevity and Aging Studies	\$392,685	\$0	\$392,685		\$373,050	\$0	\$373,050	

### 2013-2014 BUDGET

### SUMMARY OF FACULTY SALARIES, DEPARTMENTAL OPERATING EXPENSES, AND INSTRUCTIONAL ADMINISTRATION

	2012-2013				2013-2014				
		Faculty Instruc				Faculty		Instructional	
	Total	Salaries	DOE	Administration	Total	Salaries	DOE	Administration	
Special Items - Research									
Mycobacterial-Mycology Research	\$176,262	\$143,707	\$32,555		\$167,448	\$138,759	\$28,689		
Barshop Institute for Aging Studies	\$0	\$0	\$0		\$2,000,000	\$136,759	\$2,000,000		
San Antonio Life Sciences Institute (SALSI)	\$0	\$0	\$0		\$0	\$0			
TOTAL - RESEARCH	\$ 2,895,418	\$ 1,321,458	\$ 1,573,960	\$0	\$ 5,078,241	\$ 1,460,883	\$0 \$3,617,358	\$0	
HOSPITALS & CLINICS	\$3,405,697	\$0	\$3,405,697		\$3,242,972	\$0	\$3,242,972		
INSTITUTIONAL SUPPORT									
General Administration	\$13,822,537		\$13,822,537		\$16,673,438		040,070,400		
General Institutional Expense	\$4,566,987		\$4,566,987				\$16,673,438		
	ψ4,300,387		\$4,500,967		\$5,843,548		\$5,843,548		
TOTAL - INSTITUTIONAL SUPPORT	\$18,389,524	\$0	\$18,389,524	\$0	\$22,516,986	\$0	\$22,516,986	\$0	
STUDENT SERVICES	\$1,071,583		\$1,071,583		\$911,599		\$911,599		
STAFF BENEFITS									
OASI	\$9,500,000		\$9.500,000		\$9,351,416		\$9,351,416		
Accrued Vacation and Sick Leave	\$0		\$0		\$0		\$0		
Staff Group Insurance Premiums	\$21,000,000		\$21,000,000		\$21,700,000		\$21,700,000		
Unemployment Compensation Insurance	\$225,000		\$225,000		\$225,000		\$225,000		
Workers Compensation Insurance	\$325,000		\$325,000		\$325,000		\$325,000		
Longevity Pay	\$2,000,000		\$2,000,000		\$2,000,000		\$2,000,000		
Retirement Contributions	\$10,750,000		\$10,750,000		\$11,006,661		\$11,006,661		
TOTAL STAFF BENEFITS	\$43,800,000	\$0	\$43,800,000	\$0	\$44,608,077	\$0	\$44,608,077	\$0	
OPERATION & MAINTENANCE OF PLANT									
General Institutional Expense	\$4,209,987		\$4,209,987		\$4,191,768		\$4,191,768		
Facilities Management Services	\$8,231,420		\$8,231,420		\$7,951,986		\$7,951,986		
Purchased Utilities	\$0		\$0		\$0		\$0		
Special Items - Operation and Maintenance Of Plant									
Tuition Revenue Bonds	\$9,708,639		\$9,708,639		\$9,710,410		\$9,710,410		
Other Debt	\$0		\$0		\$0		\$0		
TOTAL - OPERATION & MAINT. OF PLANT	\$22,150,046	\$0	\$22,150,046	\$0	\$21,854,164	\$0	\$21,854,164	\$0	
SCHOLARSHIPS AND FELLOWSHIPS	\$125,000		\$125,000		\$125,000		\$125,000		
TOTAL OF FACULTY SALARIES, DOE,	4.400.000.500	0.54400.700	. 101010						
AND INSTRUCTIONAL ADMINISTRATION	\$ 198,303,568	\$ 54,486,700	\$ 134,318,808	\$ 9,498,060	\$ 205,957,974	\$ 51,509,689	\$ 146,202,889	\$ 8,245,396	

INSTRUCTION AND ACADEMIC SUPPORT MEDICAL SCHOOL		2012-2013				2013-2014			
Appropriation Items	FTE	Salaries	Other	T-1-1	CTC.	Salaries	Other		
Appropriation items	<u> </u>	& Wages	Expenses	Total	FTE	& Wages	Expenses	Total	
Office of the Dean of the Medical School 14001-M10XX									
Administrative and Professional	15.4200	\$2,564,817		\$2,564,817	18.8600	\$2,403,396		\$2,403,396	
Faculty Salaries	2.4500	\$284,654		\$284,654	1.2055	\$156,406		\$156,406	
Teaching Assistants		<del></del>		\$0	1.2000	Ψ100,400		\$0 \$0	
Teaching Associates				\$0				\$0 \$0	
Classified Salaries	27.7000	\$1,063,399		\$1,063,399	34.1960	\$1,373,326		\$1,373,326	
Wages		<b>4</b> ., <b>0</b> 00,000		\$0	51.1000	\$6,000		\$6,000	
Maintenance and Operation			\$957,693	\$957,693		Ψ0,000	\$70,814	\$70,814	
Equipment			\$0	\$0			Ψ. Ο,Ο	\$0	
Travel			\$0	\$0				\$0	
Computer Services			\$0	\$0				\$0	
•	45.5700	\$3,912,870	\$957,693	\$4,870,563	54.2615	\$3,939,128	\$70,814	\$4,009,942	
Center for Med Humanities & Ethics		<del>+-,,</del>	*	<b>*</b> ',*' *,- **		<b>4</b> 5,555,125	4.0,0	<b>4</b> 1,000,0 12	
M1005-151737-14001		*							
Administrative and Professional	0.0000	\$0		\$0				\$0	
Faculty Salaries	0.7100	\$124,527		\$124,527	0.4820	\$68,316		\$68,316	
Teaching Assistants		+,		\$0		<del></del>		\$0	
Teaching Associates				\$0				\$0	
Classified Salaries	1.0900	\$40,572		\$40,572	1.1400	\$42,681		\$42,681	
Wages		,		\$0		, .—, ·		\$0	
Maintenance and Operation			\$0	\$0			***	\$0	
Equipment				\$0			· 7	\$0	
Travel				\$0				\$0	
Computer Services				\$0				\$0	
·	1.8000	\$165,099	\$0	\$165,099	1.6220	\$110,997	\$0	\$110,997	
Department of Anesthesiology									
M1100-105977-14001									
Administrative and Professional	2.0000	\$187,600		\$187,600	1.0000	\$126,000		\$126,000	
Faculty Salaries	2.9900	\$724,401		\$724,401	1.8200	\$454,376		\$454,376	
Teaching Assistants				\$0				\$0	
Teaching Associates				\$0				\$0	
Classified Salaries	13.0000	\$548,449		\$548,449	15.0000	\$650,993		\$650,993	
Wages				\$0		\$7,675		\$7,675	
Maintenance and Operation			\$2,559	\$2,559			. \$1,023	\$1,023	
Equipment				\$0				\$0	
Travel				\$0				\$0	
Computer Services				\$0				\$0	
	17.9900	\$1,460,450	\$2,559	\$1,463,009	17.8200	\$1,239,044	\$1,023	\$1,240,067	

INSTRUCTION AND ACADEMIC SUPPORT MEDICAL SCHOOL	2012-2013				2013-2014			
Appropriation Items	FTE	Salaries & Wages	Other Expenses	Total	FTE	Salaries & Wages	Other Expenses	Total
Interdisciplinary Instruction								
M1200-105978-14001	•							
Administrative and Professional	1.0000	\$85,680		\$85,680	1.0000	\$85,680		\$85,680
Faculty Salaries	1.3000	\$150,858	•	\$150,858				\$0
Teaching Assistants				\$0				\$0
Teaching Associates				\$0				\$0
Classified Salaries	1.3600	\$58,901		\$58,901				\$0
Wages				\$0				\$0
Maintenance and Operation			\$420	\$420				\$0
Equipment				\$0				\$0
Travel		•		\$0				\$0
Computer Services				\$0				\$0
•	3.6600	\$295,439	\$420	\$295,859	1.0000	\$85,680	\$0	\$85,680
Family Practice Clerkships •		,,	*	<b>,</b> ,		<del>+,</del>	**	400,000
M1301-105981-14001								
Administrative and Professional				\$0				\$0
Faculty Salaries	1.2200	\$223,454		\$223,454				\$0
Teaching Assistants				\$0				\$0
Teaching Associates				\$0				\$0
Classified Salaries	2,1000	\$83,225		\$83,225				\$0
Wages		•		\$0				\$0
Maintenance and Operation				\$0				\$0
Equipment				\$0				\$0
Travel	•		\$0	\$0				\$0
Computer Services				\$0				\$0
•	3.3200	\$306,679	\$0	\$306,679	0.0000	\$0	\$0	\$0
Department of Family and Community Medicine M1300-105982-14001								
Administrative and Professional				\$0	1.0000	\$105,000		\$105,000
Faculty Salaries	8.5200	\$1,303,569		\$1,303,569	10.5762	\$1,688,055		\$1,688,055
Teaching Assistants				\$0				\$0
Teaching Associates			•	\$0				\$0
Classified Salaries	13.6900	\$601,756		\$601,756	15.0420	\$663,793		\$663,793
Wages				\$0		* *		\$0
Maintenance and Operation			\$12,458	\$12,458			\$9,872	\$9,872
Equipment			. ,	\$0				\$0
Travel			\$0	\$0			\$10,000	\$10,000
Computer Services				\$0				\$0
•	22.2100	\$1,905,325	\$12,458	\$1,917,783	26.6182	\$2,456,848	\$19,872	\$2,476,720

INSTRUCTION AND ACADEMIC SUPPORT MEDICAL SCHOOL	2012-2013				2013-2014			
Appropriation Items	FTE	Salaries & Wages	Other Expenses	Total	FTE	Salaries & Wages	Other Expenses	Total
Department of Radiation Oncology								
M1400-106001-14001								
Administrative and Professional				\$0				\$0
Faculty Salaries	0.5600	\$222,435		\$222,435	0.4908	\$197,172		\$197,172
Teaching Assistants				\$0				\$0
Teaching Associates				\$0				\$0
Classified Salaries	4.0000	\$147,155		\$147,155	4.5000	\$191,246		\$191,246
Wages				\$0				\$0
Maintenance and Operation				\$0				\$0
Equipment				\$0				\$0
Travel				\$0	•			\$0
Computer Services				\$0				\$0
5	4.5600	\$369,590	\$0	\$369,590	4.9908	\$388,418	\$0	\$388,418
Department of Medicine								
M1500-106002-14001	5 0000	****				****		
Administrative and Professional	5.0300	\$418,669		\$418,669	0.4970	\$101,498		\$101,498
Faculty Salaries	32.0500	\$4,726,841		\$4,726,841	20.8928	\$3,038,517		\$3,038,517
Teaching Assistants	0.3900	\$3,432		\$3,432				\$0
Teaching Associates	10 = 100	<b>0.1 70.1 0.10</b>		\$0	40.0400	40.070.040		\$0
Classified Salaries	42.5400	\$1,701,340		\$1,701,340	49.2400	\$2,070,843		\$2,070,843
Wages			<b>*</b> 500.054	\$0			0044004	\$0
Maintenance and Operation			\$566,954	\$566,954			\$814,991	\$814,991
Equipment				\$0				\$0
Travel				\$0				\$0
Computer Services				\$0				\$0
5	80.0100	\$6,850,282	\$566,954	\$7,417,236	70.6298	\$5,210,858	\$814,991	\$6,025,849
Department of Neurology								
M1510-125785-14001	1.0000	<b>#00.400</b>		\$00.400	1 0000	<b>\$00.400</b>		<b>#00.400</b>
Administrative and Professional	1.0000	\$90,402		\$90,402	1.0000	\$90,402		\$90,402
Faculty Salaries	3.2300	\$583,277		\$583,277	3.8280	\$685,589		\$685,589 \$0
Teaching Assistants				` \$0 \$0				\$0 \$0
Teaching Associates Classified Salaries	8.5000	\$319,539		\$319,539	8,5000	\$325,251		\$325,251
Wages	0.5000	φ319,339	•	\$0	8.3000	φ323,231		\$025,251
•			\$63,169	\$63,169			\$8,695	\$8,695
Maintenance and Operation Equipment			φυ3, 109	\$63,169 \$0			φο,υθο	\$6,095 \$0
Equipment Travel				\$0 \$0				\$0 \$0
Computer Services				\$0 \$0				\$0 \$0
Computer Services	12.7300	\$993,218	\$63,169	\$1,056,387	13.3280	\$1,101,242	\$8,695	\$1,109,937
	12.7300	<b>ტშშ</b> პ,∠1 <b>0</b>	कुठ्ठ, १०५	φ1,000,00 <i>1</i>	13.3200	φ1,101,242	φο,υσυ	φ1,100,007

INSTRUCTION AND ACADEMIC SUPPORT MEDICAL SCHOOL	2012-2013				2013-2014			
Appropriation Items	FTE	Salaries & Wages	Other Expenses	Total	FTE	Salaries & Wages	Other Expenses	Total
Educational Programs				•				
M1519-106018-14001								
Administrative and Professional				\$0				\$0
Faculty Salaries	3.9500	\$592,582		\$592,582	2.2000	\$363,899		\$363,899
Teaching Assistants		•		\$0				\$0
Teaching Associates				\$0				\$0
Classified Salaries	7.6300	\$262,550		\$262,550	7.5790	\$280,317		\$280,317
Wages				\$0				, \$0
Maintenance and Operation				. \$0			\$215,782	\$215,782
Equipment				\$0				\$0
Travel				\$0				\$0
Computer Services				\$0		·		\$0
	11.5800	\$855,132	\$0	\$855,132	9.7790	\$644,216	\$215,782	\$859,998
Department of Obstetrics and Gynecology M1600-106019-14001								
Administrative and Professional	0.9000	\$96,863		\$96,863	0.9000	\$96,862		\$96,862
Faculty Salaries	5.9900	\$1,562,973		\$1,562,973	5.3295	\$1,467,888		\$1,467,888
Teaching Assistants		, , , ,		\$0		. , ,		\$0
Teaching Associates				\$0				\$0
Classified Salaries	13.4800	\$466,251		\$466,251	14.4750	\$474,536		\$474,536
Wages		¥ 100,201		\$0		¥,ooo		\$0
Maintenance and Operation			\$5	\$5	1		\$9	\$9
Equipment			**	\$0			**	\$0
Travel				\$0				\$0
Computer Services				\$0				\$0
	20.3700	\$2,126,087	\$5	\$2,126,092	20.7045	\$2,039,286	\$9	\$2,039,295
Department of Otolaryngology - Head and Neck M1700-106025-14001/M1700-150885-14001		<b>42,</b> 120,000	<del></del>	<del>4</del> 2,:20,002	20	+=,+==,===	7-	, , , , , , , , , , , , , , , , , , ,
Administrative and Professional	1.0000	\$91,791		\$91,791	1.0000	\$95,000		\$95,000
Faculty Salaries	2.2300	\$373,414		\$373,414	2.3900	\$446,332		\$446,332
Teaching Assistants	2.2000	φονο, τι τ		\$0	2.0000	Ψ 1 10,00 <u>2</u>		\$0
Teaching Associates				\$0 \$0				\$0
Classified Salaries	5.0000	\$180,875		\$180,875	3.4300	\$122,352		\$122,352
Wages	5.0000	φιουμοίο		\$0	0.4000	Ψ122,002		\$0
Maintenance and Operation			\$8,212	\$8,212			\$4	\$4
•			ΨΟ, Σ 1 Ζ	\$0,212			ΨΨ	\$0
Equipment Travel				\$0 \$0				\$0 \$0
				\$0 \$0				\$0 \$0
Computer Services	0.0000				6 9200	\$662.604	* <del>************************************</del>	\$663,688
	8.2300	\$646,080	\$8,212	\$654,292	6.8200	\$663,684	<b>P4</b>	\$60,c00¢

INSTRUCTION AND ACADEMIC SUPPORT MEDICAL SCHOOL		2012	2-2013			2010		
Appropriation Items	FTE	Salaries & Wages	Other Expenses	Total	FTE	Salaries & Wages	Other Expenses	Total
Department of Ophthalmology								
M1800-106026-14001								
Administrative and Professional	0.5000	\$49,915		\$49,915	1.0000	\$98,000		\$98,000
Faculty Salaries	1.9400	\$399,381		\$399,381	0.9620	\$192,976		\$192,976
Teaching Assistants				\$0				\$0
Teaching Associates				\$0				\$0
Classified Salaries	4.2500	\$160,106		\$160,106	6.0000	\$227,597		\$227,597
Wages				\$0				\$0
Maintenance and Operation			\$4	\$4			\$35	\$35
Equipment				\$0				\$0
Travel				\$0				\$0
Computer Services		,		\$0				\$0
	6.6900	\$609,402	\$4	\$609,406	7.9620	\$518,573	\$35	\$518,608
Department of Pediatrics								
M1900-106028-14001								
Administrative and Professional	2.0000	\$223,160		\$223,160	2.0000	\$220,599		\$220,599
Faculty Salaries	11.5200	\$1,946,769		\$1,946,769	8.0915	\$1,510,278		\$1,510,278
Teaching Assistants				\$0				\$0
Teaching Associates				\$0				\$0
Classified Salaries	34.9500	\$1,306,925		\$1,306,925	27.4820	\$1,039,587		\$1,039,587
Wages				\$0				\$0
Maintenance and Operation				\$0				\$0
Equipment				\$0				\$0
Travel				\$0				\$0
Computer Services			*******	\$0				\$0
	48.4700	\$3,476,854	\$0	\$3,476,854	37.5735	\$2,770,464	\$0	\$2,770,464
Department of Rehabilitation Medicine M2100-106062-14001								
Administrative and Professional	0.7000	\$77,690		\$77,690	0.7000	\$77,689		\$77,689
Faculty Salaries	3.7600	\$514,642		\$514,642	2.7600	\$385,234		\$385,234
Teaching Assistants				\$0				\$0
Teaching Associates				\$0				\$0
Classified Salaries	3.4000	\$127,960		\$127,960	3.7885	\$167,742		\$167,742
Wages				\$0				\$0
Maintenance and Operation				\$0			\$2	\$2
Equipment				\$0				\$0
Travel				\$0				\$0
Computer Services				\$0				\$0_
·	7.8600	\$720,292	\$0	\$720,292	7.2485	\$630,665	\$2	\$630,667

INSTRUCTION AND ACADEMIC SUPPORT MEDICAL SCHOOL		2012	2-2013		• • • • • • • • • • • • • • • • • • • •	2013	3-2014	
Appropriation Items	FTE	Salaries & Wages	Other Expenses	Total	FTE	Salaries & Wages	Other Expenses	Total
Department of Orthopaedics					•			
M2200-106063-14001								
Administrative and Professional	2.0000	\$159,639		\$159,639	1.0000	\$105,000		\$105,000
Faculty Salaries	3.9500	\$402,500		\$402,500	2.5830	\$241,677		\$241,677
Teaching Assistants				\$0		, ,		\$0
Teaching Associates				\$0				\$0
Classified Salaries	11.3800	\$371,923		\$371,923	13.8000	\$457,259		\$457,259
Wages		•		\$0				\$0
Maintenance and Operation				\$0		•		\$0
Equipment				\$0				\$0
Travel				\$0				\$0
Computer Services				\$0				\$0
	17.3300	\$934,062	\$0	\$934,062	17.3830	\$803,936	\$0	\$803,936
Department of Psychiatry								
M2300-106071-14001								
Administrative and Professional	0.9800	\$113,947		\$113,947	0.9750	\$121,875		\$121,875
Faculty Salaries	10.5900	\$1,858,468	· · ·	\$1,858,468	13.4284	\$2,101,120		\$2,101,120
Teaching Assistants				\$0				\$0
Teaching Associates				\$0				\$0
Classified Salaries	23.0600	\$857,987		\$857,987	22.7240	\$876,927		\$876,927
Wages				\$0				\$0
Maintenance and Operation			\$6	\$6				\$0
Equipment				\$0				\$0
Travel				\$0				\$0
Computer Services				\$0				\$0
·	34.6300	\$2,830,402	\$6	\$2,830,408	37.1274	\$3,099,922	\$0	\$3,099,922
Department of Radiology		,				, , ,		• • •
M2400-106081-14001						*		
Administrative and Professional	0.2500	\$36,438		\$36,438	0.5500	\$85,250		\$85,250
Faculty Salaries	4.8900	\$1,301,975		\$1,301,975	0.6120	\$179,779		\$179,779
Teaching Assistants				\$0				<b>\$0</b> .
Teaching Associates				\$0				\$0
Classified Salaries	1.3000	\$44,524		\$44,524	20.7460	\$800,798		\$800,798
Wages				\$0				\$0
Maintenance and Operation				\$0				\$0
Equipment				\$0				\$0
Travel				\$0				\$0
Computer Services				\$0				\$0
•	6.4400	\$1,382,937	\$0	\$1,382,937	21.9080	\$1,065,827	\$0	\$1,065,827

INSTRUCTION AND ACADEMIC SUPPORT	2012-2013		2013-2014					
MEDICAL SCHOOL  Appropriation Items	FTE	Salaries & Wages	Other Expenses	Total	FTE	Salaries & Wages	Other Expenses	Total
Department of Surgery								
M2500-106084-14001								
Administrative and Professional	0.8100	\$115,249		\$115,249	0.9500	\$150,931		\$150,931
Faculty Salaries	8.5600	\$1,236,555		\$1,236,555	10.5777	\$1,309,178		\$1,309,178
Teaching Assistants				\$0	1.0000	\$32,835		\$32,835
Teaching Associates		****		\$0				\$0
Classified Salaries	14.6300	\$633,269		\$633,269	14.7050	\$617,872		\$617,872
Wages			*	\$0				\$0
Maintenance and Operation			\$150,790	\$150,790			\$2	\$2
Equipment				\$0				\$0
Travel				\$0				\$0
Computer Services				\$0			****	\$0
	24.0000	\$1,985,073	\$150,790	\$2,135,863	27.2327	\$2,110,816	\$2	\$2,110,818
Department of Cardiothoracic Surgery M2501-106086-14001					•			
Administrative and Professional	0.5000	\$53,000		\$53,000	1.0000	\$155,999		\$155,999
Faculty Salaries	0.7200	\$331,575		\$331,575	0.2250	\$118,125		\$118,125
Teaching Assistants				\$0				\$0
Teaching Associates				\$0				\$0
Classified Salaries	1.0000	\$45,395		\$45,395	6.0000	\$228,219		\$228,219
Wages				\$0				\$0
Maintenance and Operation			\$521	\$521			\$2,110	\$2,110
Equipment				\$0				\$0
Travel				\$0				\$0
Computer Services				\$0				\$0
·	2.2200	\$429,970	\$521	\$430,491	7.2250	\$502,343	\$2,110	\$504,453
Department of Emergency Medicine M2502-152378-14001								
Administrative and Professional	0.0000	\$0		-\$0				\$0
Faculty Salaries	2,1700	\$368,928		\$368,928	3.6936	\$758,049		\$758,049
Teaching Assistants		+,		\$0				\$0
Teaching Associates				\$0				\$0
Classified Salaries	0.0000	\$0		\$0	0.7235	\$48,684		\$48,684
Wages		,,,		\$0		\$9,600		\$9,600
Maintenance and Operation			\$63,201	\$63,201				\$0
Equipment			* <b>*</b>	\$0				\$0
Travel				\$0				\$0
Computer Services				\$0				\$0
Computer Convices	2.1700	\$368,928	\$63,201	\$432,129	4.4171	\$816,333	\$0	\$816,333

INSTRUCTION AND ACADEMIC SUPPORT MEDICAL SCHOOL		2012	-2013			2010	3-2014	
Appropriation Items	FTE	Salaries & Wages	Other Expenses	Total	FTE	Salaries & Wages	Other Expenses	Total
Department of Neurosurgery								
M2506-106092-14001								
Administrative and Professional	1.0000	\$53,000		\$53,000	1.0000	\$130,698		\$130,698
Faculty Salaries				\$0	0.3750	\$225,000		\$225,000
Teaching Assistants				\$0				\$0
Teaching Associates				\$0				\$0
Classified Salaries	9.7500	\$383,255		\$383,255	2.9170	\$126,564		\$126,564
Wages				\$0				\$0
Maintenance and Operation			\$4,148	\$4,148			\$73	\$73
Equipment				\$0				\$0
Travel				\$0				\$0
Computer Services				\$0				\$0
	10.7500	\$436,255	\$4,148	\$440,403	4.2920	\$482,262	\$73	\$482,335
Transplant Center								
M2509-119571-14001								
Administrative and Professional	0.2400	\$120,033		\$120,033	0.2200	\$110,030		\$110,030
Faculty Salaries	1.7300	\$235,444		\$235,444	3.0000	\$376,893		\$376,893
Teaching Assistants				\$0		•		\$0
Teaching Associates				\$0				\$0
Classified Salaries	1.0000	\$34,301		\$34,301	1.0000	\$34,301		\$34,301
Wages				\$0				\$0
Maintenance and Operation				\$0			\$1,027	\$1,027
Equipment				\$0				\$0
Travel				\$0				\$0
Computer Services				\$0				\$0
	2.9700	\$389,778	\$0	\$389,778	4.2200	\$521,224	\$1,027	\$522,251
Department of Urology								
M2511-106095-14001								
Administrative and Professional				\$0	1.0000	\$99,999		\$99,999
Faculty Salaries	0.3700	\$112,387		\$112,387	0.7225	\$264,977		\$264,977
Teaching Assistants				\$0				\$0
Teaching Associates				\$0				\$0
Classified Salaries	8.0000	\$356,865		\$356,865	6.9500	\$293,119		\$293,119
Wages				\$0				\$0
Maintenance and Operation			\$83,194	\$83,194			\$134	\$134
Equipment				\$0				\$0
Travel				\$0				\$0
Computer Services				\$0				\$0
	8.3700	\$469,252	\$83,194	\$552,446	8.6725	\$658,095	\$134	\$658,229

INSTRUCTION AND ACADEMIC SUPPORT MEDICAL SCHOOL		201:	2-2013			2013-2014			
		Salaries	Other			Salaries	Other		
Appropriation Items	FTE	& Wages	Expenses	Total	FTE	& Wages	Expenses	Total	
Department of Epidemiology & Biostatistics M4608-121495-14001									
Administrative and Professional	1.0000	\$82,740		\$82,740	0.9000	\$72,000		\$72,000	
Faculty Salaries	0.7800	\$98,379		\$98,379		, ,		\$0	
Teaching Assistants				\$0				\$0	
Teaching Associates				\$0				\$0	
Classified Salaries	8.2800	\$352,939		\$352,939	9.7322	\$450,253		\$450,253	
Wages				\$0				\$0	
Maintenance and Operation			\$8	\$8				\$0	
Equipment				\$0				\$0	
Travel				\$0				\$0	
Computer Services				\$0				\$0	
	10.0600	\$534,058	\$8	\$534,066	10.6322	\$522,253	\$0	\$522,253	
Medical School Unallocated 14001-M1001-106096/M1000-106098									
Administrative and Professional				\$0				\$0	
Faculty Salaries				\$0				\$0	
Classified Salaries				\$0				\$0	
Wages ⊲				\$0		\$1,212,313		\$1,212,313	
Maintenance and Operation			\$422,130	\$422,130				\$0	
	0.0000	\$0	\$422,130	\$422,130	0.0000	\$1,212,313	\$0	\$1,212,313	
Unallocated									
M1002-106099-14001									
Administrative and Professional				\$0				\$0	
Faculty Salaries		\$0		\$0		\$0		\$0	
Classified Salaries		\$0		\$0		\$347,180		\$347,180	
Wages				\$0		\$0	•	\$0	
Maintenance and Operation			\$0	\$0			\$0	\$0 \$347,180	
·	0.0000	\$0	\$0	\$0	0.0000	\$347,180	\$0	\$347,180	
Unallocated - Merit Reserve M1000-106098-14001									
Administrative and Professional		\$0		\$0		\$0		\$0	
Faculty Salaries	0.0000	\$0		\$0	0.0000	\$0		. \$0	
Classified Salaries	0.0000	\$0		\$0	0.0000	\$0		\$0	
Wages		\$0	\$0	\$0		\$0	\$0_	\$0	
J	0.0000	\$0	\$0	\$0	0.0000	\$0	\$0	\$0	

INSTRUCTION AND ACADEMIC SUPPORT MEDICAL SCHOOL		2012	2-2013			2013	3-2014	· · · · · · · · · · · · · · · · · · ·
Appropriation Items	FTE	Salaries & Wages	Other Expenses	Total	FTE	Salaries & Wages	Other Expenses	Total
Subtotal Medical Clinical Departments								
Administrative and Professional	36.3300	\$4,620,633	\$0	\$4.620.633	36.5520	\$4,531,908	\$0	\$4,531,908
Faculty Salaries	116.1800	\$19,679,988	\$0	\$19,679,988	96.2455	\$16,229,836	\$0	\$16,229,836
Teaching Assistants	0.3900	\$3,432	\$0	\$3,432	1.0000	\$32,835	\$0	\$32,835
Teaching Associates		\$0	\$0	\$0	•	\$0	\$0	\$0
Classified Salaries	261.0900	\$10,149,461	\$0	\$10,149,461	289.6702	\$11,911,440	\$0	\$11,911,440
Wages, Hazardous Duty Pay, and Longevity	-	\$0	\$0	\$0		\$1,235,588	\$0	\$1,235,588
Maintenance and Operation	-	\$0	\$2,335,472	\$2,335,472		\$0	\$1,124,573	\$1,124,573
Equipment	-	\$0	\$0	\$0	-	\$0	\$0	\$0
Travel	-	\$0	\$0	\$0	=	\$0	\$10,000	\$10,000
Computer Services	•	\$0	\$0	\$0		\$0	\$0	\$0
Subtotal Medical Clinical Departments	413.9900	34,453,514	2,335,472	\$36,788,986	423.4677	33,941,607	1,134,573	\$35,076,180
Funding Allocation for Basic Sciences								
Administrative and Professional	4.5420	\$323,684	\$0	\$323,684	4.8000	\$353,404	\$0	\$353,404
Faculty Salaries	47.1360	\$6,146,691	\$0	\$6,146,691	45.2371	\$6,026,379	\$0	\$6,026,379
Teaching Assistants	2.3160	\$93,338	\$0	\$93,338	0.1016	\$5,284	\$0	\$5,284
Teaching Associates	0.0000	\$0	\$0	\$0	0.0000	\$0	\$0	\$0
Classified Salaries	33.5580	\$1,221,227	\$0	\$1,221,227	25.1777	\$1,014,797	\$0	\$1,014,797
Wages, Hazardous Duty Pay, and Longevity	0.0000	\$27,688	\$0	\$27,688	0.0000	\$0	\$0	\$0
Maintenance and Operation	0.0000	\$0	\$16	\$16	0.0000	\$0	\$1,540	\$1,540
Equipment	0.0000	\$0	\$0	\$0	0.0000	\$0	\$0	\$0
Travel	0.0000	\$0	\$0	\$0	0.0000	\$0	\$0	\$0
Computer Services	0.0000	\$0	\$0	\$0	0.0000	\$0	\$0	\$0
Funding Allocation for Basic Sciences	87.5520	\$7,812,628	\$16	\$7,812,644	75.3164	\$7,399,864	\$1,540	\$7,401,404

INSTRUCTION AND ACADEMIC SUPPORT MEDICAL SCHOOL		2012	2-2013	· · · · · · · · · · · · · · · · · · ·		201:	3-2014	
Appropriation Items	FTE	Salaries & Wages	Other Expenses	Total	FTE	Salaries & Wages	Other Expenses	Total
Subtotal - Medical Clinical, Instructional Admin & Basic	c Science Funding							
Administrative and Professional	40.8720	\$4,944,317	, \$0	\$4,944,317	41.3520	\$4,885,312	\$0	\$4,885,312
Faculty Salaries	163.3160	\$25,826,679	\$0	\$25,826,679	141.4826	\$22,256,215	\$0	\$22,256,215
Teaching Assistants	2.7060	\$96,770	\$0	\$96,770	1.1016	\$38,119	\$0	\$38,119
Teaching Associates	0.0000	\$0	\$0	\$0	0.0000	\$0	\$0	\$0
Classified Salaries	294.6480	\$11,370,688	\$0	\$11,370,688	314.8479	\$12,926,237	\$0	\$12,926,237
Wages, Hazardous Duty Pay, and Longevity	0.0000	\$27,688	\$0	\$27,688	0.0000	\$1,235,588	\$0	\$1,235,588
Maintenance and Operation	0.0000	\$0	\$2,335,488	\$2,335,488	0.0000	\$0	\$1,126,113	\$1,126,113
Equipment	0.0000	\$0	\$0	\$0	0.0000	\$0	\$0	\$0
Travel	0.0000	\$0	\$0	\$0	0.0000	\$0	\$10,000	\$10,000
Computer Services	0.0000	\$0	\$0	\$0	0.0000	\$0	\$0	\$0
Subtotal	501.5420	\$42,266,142	\$2,335,488	\$44,601,630	498.7841	\$41,341,471	\$1,136,113	\$42,477,584
Family Practice Residency Training M1302-106101-14001								
Administrative and Professional				\$0				\$0
Faculty Salaries	2.2100	\$494,450		\$494,450	7.0000	\$478,000		\$478,000
Teaching Assistants				\$0				\$0
Teaching Associates				\$0				\$0
Classified Salaries	0.1500	\$7,248		\$7,248	0.0100	\$515		\$515
Wages				\$0				\$0
Maintenance and Operation			\$1	\$1			\$23,183	\$23,183
Equipment			\$0	\$0				\$0
Travel			\$0	\$0				\$0
Computer Services				\$0				\$0
·	2.3600	\$501,698	\$1	\$501,699	7.0100	\$478,515	\$23,183	\$501,698
Podiatry Residency Training M2203-106100-14001								
Administrative and Professional	0.5800	\$29,905		\$29,905				\$0
Faculty Salaries	0.1800	\$27,099		\$27,099	0.4160	\$57,043		\$57,043
Teaching Assistants				\$0				\$0
Teaching Associates				\$0				\$0
Classified Salaries	3.0000	\$98,078		\$98,078	3.0000	\$98,078		\$98,078
Wages				\$0				\$0
Maintenance and Operation				\$0				\$0
Equipment				\$0				\$0
Travel			\$0	\$0				\$0
Computer Services				\$0				\$0
	3.7600	\$155,082	\$0	\$155,082	3.4160	\$155,121	\$0	\$155,121

INSTRUCTION AND ACADEMIC SUPPORT		201	2-2013		<u></u>	201	3-2014	
MEDICAL SCHOOL  Appropriation Items	FTE	Salaries & Wages	Other Expenses	Total	FTE	Salaries & Wages	Other Expenses	Total
Graduate Medical Education								
M2800-106102-14001/15004								
Faculty Salaries			.*	<b>\$0</b>				\$0
Maintenance and Operation				\$0				\$0
(x,y) = (x,y) + (y,y) = (x,y)	0.0000	\$0	\$0	\$0	0.0000	\$0	\$0	\$0
TOTAL MEDICAL SCHOOL								
General Accounts		\$0	\$0	\$O		\$0	\$0	\$0
Administrative and Professional	41.4520	\$4,974,222	\$0	\$4,974,222	41.3520	\$4,885,312	\$0	\$4,885,312
Faculty Salaries	165.7060	\$26,348,228	\$0	\$26,348,228	148.8986	\$22,791,258	\$0	\$22,791,258
Teaching Assistants	2.7060	\$96,770	\$0	\$96,770	1.1016	\$38,119	\$0	\$38,119
Teaching Associates	•	\$0	<b>\$0</b> ·	\$0	. •	\$0	\$0	\$0
Classified Salaries	297.7980	\$11,476,014	\$0	\$11,476,014	317.8579	\$13,024,830	\$0	\$13,024,830
Wages, Hazardous Duty Pay, and Longevity		\$27,688	\$0	\$27,688		\$1,235,588	\$0	\$1,235,588
Maintenance and Operation		\$0	\$2,335,489	\$2,335,489		\$0	\$1,149,296	\$1,149,296
Equipment		\$0	\$0	\$0		\$0	. \$0	\$0
Travel		\$0	\$0	\$0		\$0	\$10,000	\$10,000
Computer Services		\$0	\$0	\$0		\$0	\$0	\$0
TOTAL MEDICAL SCHOOL	507.6620	\$42,922,922	\$2,335,489	\$45,258,411	509.2101	\$41,975,107	\$1,159,296	\$43,134,403

INSTRUCTION AND ACADEMIC SUPPORT		2012	2013 2013-2014					
DENTAL SCHOOL  Appropriation Items	FTE	Salaries & Wages	Other Expenses	Total	FTE	Salaries & Wages	Other Expenses	Total
Office of the Dean of the Dental School								
D1000-106132-14001								
Administrative and Professional	7.1500	\$940,859		\$940,859	5.5197	\$802,054		\$802,054
Faculty Salaries	0.3000	\$25,116		\$25,116		\$105,494		\$105,494
Teaching Assistants				\$0				\$0
Teaching Associates				\$0				\$0
Classified Salaries	7.5100	\$356,276		\$356,276	5.6555	\$273,988		\$273,988
Wages				\$0				\$0
Maintenance and Operation			\$300,519	\$300,519			\$20,449	\$20,449
Equipment				\$0				\$0
Travel				\$0			\$14,000	\$14,000
Computer Services				\$0				\$0_
	14.9600	\$1,322,251	\$300,519	\$1,622,770	11.1752	\$1,181,536	\$34,449	\$1,215,985
International Dentistry Education Program (IDEP) D1000-125495-14001								
Administrative and Professional				\$0	0.3000	\$61,290		\$61,290
Faculty Salaries				\$0	0.7000	\$86,060		\$86,060
Teaching Assistants				\$0				\$0
Teaching Associates				\$0				\$0
Classified Salaries				\$0	1.0000	\$39,500		\$39,500
Wages				\$0				\$0
Maintenance and Operation				\$0				\$0
Equipment				\$0				\$0
Travel				\$0				\$0
Computer Services				\$0				\$0
	0.0000	\$0	\$0	\$0	2.0000	\$186,850	\$0	\$186,850
Dental Laboratory Sciences A1800-106235-14001								
Administrative and Professional				\$0				\$0
Faculty Salaries	1.0800			\$0	1.0800	\$83,522		\$83,522
Teaching Assistants				\$0				\$0
Teaching Associates				\$0				\$0
Classified Salaries				\$0				\$0
Wages				\$0				\$0
Maintenance and Operation			\$83,522	\$83,522				\$0
Equipment				\$0				\$0
Travel				\$0				\$0
Computer Services				\$0				\$0
•	1.0800	\$0	\$83,522	\$83,522	1.0800	\$83,522	\$0	\$83,522

INSTRUCTION AND ACADEMIC SUPPORT DENTAL SCHOOL		2012	2-2013			201:	3-2014		
Appropriation Items	FTE	Salaries & Wages	Other Expenses	Total	FTE	Salaries & Wages	Other Expenses	Total	
Dental Hygiene									
A1900-106236-14001									
Administrative and Professional	0.5000	\$26,340		\$26,340	0.5000	\$26,340		\$26,340	
Faculty Salaries	10.5900	\$601,883		\$601,883	10.0618	\$572,588		\$572,588	
Teaching Assistants		•		\$0		<b>4-1-2,000</b>		\$0	
Teaching Associates				\$0				\$0	
Classified Salaries	4.0000	\$114,365		\$114,365	3.0000	\$114,368		\$114,368	
Wages .				\$0		, ,		\$0	
Maintenance and Operation			\$8,251	\$8,251				\$0	
Equipment			\$0	\$0				\$0	
Travel			\$0	<b>\$</b> O				\$0	
Computer Services			\$0	\$0				\$0	
	15.0900	\$742,588	\$8,251	\$750,839	13.5618	\$713,296	\$0	\$713,296	
Dental Clinic Support							• -	**,	
A2000-106239-14001									
Administrative and Professional	0.0000	\$0		\$0				\$0	
Faculty Salaries	0.0000	\$0		\$0				\$0	
Teaching Assistants				\$0				\$0	
Teaching Associates				\$0				\$0	
Classified Salaries	2.0000	\$42,500		\$42,500	2.0000	\$43,800		\$43,800	
Wages				\$0				\$0	
Maintenance and Operation			\$35,528	\$35,528			\$34,228	\$34,228	
Equipment				\$0				\$0	
Travel				\$0				\$0	
Computer Services				\$0				\$0	
	2.0000	\$42,500	\$35,528	\$78,028	2.0000	\$43,800	\$34,228	\$78,028	
Endodontics						·			
D1300-106148-14001									
Administrative and Professional	2.0000	\$64,500		\$64,500	0.9151	\$59,023		\$59,023	
Faculty Salaries	6.1500	\$760,917		\$760,917	6.2513	\$767,917		\$767,917	
Teaching Assistants				\$0				\$0	
Teaching Associates				\$0				\$0	
Classified Salaries	2.4400	\$75,269		\$75,269	0.6501	\$19,635		\$19,635	
Wages		•		\$0				\$0	
Maintenance and Operation				\$0				\$0	
Equipment				\$0		•		\$0	
Travel				\$0				\$0	
Computer Services				\$0				\$0	
	10.5900	\$900,686	\$0	\$900,686	7.8165	\$846,575	\$0	\$846,575	

INSTRUCTION AND ACADEMIC SUPPORT	<u>,,</u>	2012	2-2013			20	2013-2014		
DENTAL SCHOOL  Appropriation Items	FTE	Salaries & Wages	Other Expenses	Total	FTE	Salaries & Wages	Other Expenses	Total	
Dental Laboratory Services									
D1500-106151-14001									
Administrative and Professional	0.0000	\$0		\$0				\$0	
Faculty Salaries	0.0000	\$0		\$0				\$0	
Teaching Assistants				\$0				\$0	
Teaching Associates				\$0				\$0	
Classified Salaries	8.8700	\$274,087		\$274,087	8.8690	\$271,624		\$271,624	
Wages				\$0				\$0	
Maintenance and Operation			\$128,530	\$128,530			\$94,131	\$94,131	
Equipment				\$0				\$0	
Travel				\$0				\$0	
Computer Services				\$0				\$0	
	8.8700	\$274,087	\$128,530	\$402,617	8.8690	\$271,624	\$94,131	\$365,755	
Periodontics									
D1800-106156-14001									
Administrative and Professional	1.0000	\$87,838		\$87,838	1.0000	\$87,837		\$87,837	
Faculty Salaries	8.6000	\$985,204		\$985,204	7.9399	\$918,859		\$918,859	
Teaching Assistants	2.0000	\$58,191		\$58,191	1.9997	\$58,191		\$58,191	
Teaching Associates				\$0				\$0	
Classified Salaries	4.8800	\$195,681		\$195,681	4.8797	\$195,680		\$195,680	
Wages				\$0			64.	\$0	
Maintenance and Operation				\$0			· :	\$0	
Equipment			\$0	\$0				\$0	
Travel			\$0	\$0				\$0	
Computer Services			\$0	\$0				\$0_	
	16.4800	\$1,326,914	\$0	\$1,326,914	15.8193	\$1,260,567	\$0	\$1,260,567	
Oral and Maxillofacial Surgery D2100-106169-14001									
Administrative and Professional	0.7500	\$45,000		\$45,000	0.9200	\$59,799		\$59,799	
Faculty Salaries	4.9700	\$898,779		\$898,779	4.3014	\$815,468		\$815,468	
Teaching Assistants				\$0				\$0	
Teaching Associates				\$0				\$0	
Classified Salaries	15.0400	\$490,083		\$490,083	15.5370	\$486,793		\$486,793	
Wages		• •		\$0				\$0	
Maintenance and Operation			\$143	\$143			\$253	\$253	
Equipment			\$0	\$0				\$0	
Travel			\$0	\$0				\$0	
Computer Services			\$0	\$0				\$0	
	20.7600	\$1,433,862	\$143	\$1,434,005	20.7584	\$1,362,060	\$253	\$1,362,313	

INSTRUCTION AND ACADEMIC SUPPORT DENTAL SCHOOL		2012	2-2013			2013-2014		
Appropriation Items	FTE	Salaries & Wages	Other Expenses	Total	FTE	Salaries & Wages	Other Expenses	Total
Comprehensive Dentistry								
D5100-130993-14001								
Administrative and Professional	3.0000	\$210,483		\$210,483	1.0000	\$94,115		\$94,115
Faculty Salaries	71.6100	\$6,504,896		\$6,504,896	69.8810	\$6,428,829		\$6,428,829
Teaching Assistants	3.5800	\$73,920		\$73,920		, ,		\$0
Teaching Associates				\$0				\$0
Classified Salaries	20.1000	\$693,314		\$693,314	18.7147	\$735,525		\$735,525
Wages				\$0		,		\$0
Maintenance and Operation			\$355,291	\$355,291			\$175,339	\$175,339
Equipment			\$0	\$0				\$0
Travel			\$0	\$0			\$12,200	\$12,200
Computer Services			\$0	· \$0				\$0
	98.2900	\$7,482,613	\$355,291	\$7,837,904	89.5957	\$7,258,469	\$187,539	\$7,446,008
Developmental Dentistry								*-,,
D5200-130994-14001								
Administrative and Professional	1.0000	\$61,320		\$61,320	1.0000	\$64,920		\$64,920
Faculty Salaries	12.7500	\$1,303,018		\$1,303,018	10.4061	\$1,138,400		\$1,138,400
Teaching Assistants				\$0				\$0
Teaching Associates				\$0				\$0
Classified Salaries	11,0000	\$329,297		\$329,297	13.0000	\$405,626		\$405,626
Wages		· . ·		\$0		*,		\$0
Maintenance and Operation			\$0	\$0			\$7	\$7
Equipment			\$0	\$0				\$0
Travel			\$0	\$0				\$0
Computer Services			\$0	\$0				\$0
- · · · · · · · · · · · · · · · · · · ·	24.7500	\$1,693,635	\$0	\$1,693,635	24.4061	\$1,608,946	\$7	\$1,608,953
Dental Auxiliary Utilization and Expanded Auxiliar			•	, ,, , , , , , , , , , , , , , , , , , ,		, ,,	*	, ,, ,
D2200-106171-14001	0.0000	<b>#</b> 0		40				•
Administrative and Professional	0.0000	\$0 *0		\$0 \$0				\$0 \$0
Faculty Salaries	0.0000	\$0		\$0 \$0				\$0 \$0
Teaching Assistants				\$0 \$0				\$0 \$0
Teaching Associates	44.0500	£404.004		\$0 \$431.804	12.4533	\$401,804		\$401,804
Classified Salaries	14.9500	\$421,804		\$421,804	12.4555	φ <del>4</del> υ1,ου4		• •
Wages				\$0 \$0				\$0 \$0
Maintenance and Operation				· ·				
Equipment				\$0 \$0				\$0 \$0
Travel			Φ-	\$0 \$0				\$0 \$0
Computer Services			\$0	\$0		<del></del>		\$0
	14.9500	\$421,804	\$0	\$421,804	12.4533	\$401,804	\$0	\$401,804

INSTRUCTION AND ACADEMIC SUPPORT DENTAL SCHOOL		2013-2014						
Appropriation Items	FTE	Salaries & Wages	Other Expenses	Total	FTE	Salaries & Wages	Other Expenses	Total
Dental School Unallocated								
D1001-106172-14001								
Administrative and Professional				\$0				\$0
Faculty Salaries				\$0		\$902,959		\$902,959
Classified Salaries				\$0		777-,777		\$0
Maintenance and Operation			\$735,819	\$735,819				\$0
	0.0000	\$0	\$735,819	\$735,819	0.0000	\$902,959	\$0	\$902,959
Unallocated - Merit Reserve						, ,	**	*****
D1000-106173-14001								
Administrative and Professional	0.0000	\$0		\$0	0.0000	\$0		\$0
Faculty Salaries	0.0000	\$0		\$0	0.0000	\$0		\$0
Classified Salaries	0.0000	\$0		\$0	0.0000	\$0		\$0
Maintenance and Operation			\$0	\$0		·	\$0	\$0
	0.0000	\$0	\$0	\$0	0.0000	\$0	\$0	\$0
Dental School Merit Increase							, -	*-
D1001-106174-14001								
Administrative and Professional				\$0				\$0
Faculty Salaries				\$0				\$0
Classified Salaries		\$0		\$0		\$158,591		\$158,591
Wages		\$0	\$0	\$0		\$0	\$0	\$0
	0.0000	\$0	\$0 \$0	\$0 \$0	0.0000	\$158,591	\$0	\$158,591
Subtotal Dental School Departments								
Administrative and Professional	15.4000	\$1,436,340	\$0	\$1,436,340	11.1548	\$1,255,378	\$0	\$1,255,378
Faculty Salaries	116.0500	\$11,079,813	\$0	\$11,079,813	110.6215	\$11,820,096	\$0	\$11,820,096
Teaching Assistants	5.5800	\$132,111	\$0	\$132,111	1.9997	\$58,191	\$0	\$58,191
Teaching Associates	0.0000	\$0	\$0	\$0	0.0000	\$0	\$0	\$0
Classified Salaries	90.7900	\$2,992,676	\$0	\$2,992,676	85.7593	\$3,146,934	\$0	\$3,146,934
Wages, Hazardous Duty Pay, and Longevity	0.0000	\$0	\$0	\$0	0.0000	\$0	\$0	\$0
Maintenance and Operation		\$0	\$1,647,603	\$1,647,603		\$0	\$324,407	\$324,407
Equipment		\$0	\$0	\$0		\$0	\$0	\$0
Travel		\$0	\$0	<b>\$0</b>		\$0	\$26,200	\$26,200
Computer Services		\$0	\$0	\$0		\$0	\$0	\$0
	227.8200	\$15,640,940	\$1,647,603	\$17,288,543	209.5353	\$16,280,599	\$350,607	\$16,631,206

INSTRUCTION AND ACADEMIC SUPPORT DENTAL SCHOOL		201	2-2013		2013-2014				
Appropriation Items	FTE	Salaries & Wages	Other Expenses	Total	FTE	Salaries & Wages	Other Expenses	Total	
Funding Allocation for Basic Science									
Administrative and Professional	3.0280	\$215,790	\$0	\$215,790	3.2000	\$235.603	\$0	\$235,603	
Faculty Salaries	31.4240	\$4,097,794	\$0	\$4,097,794	30.1581	\$4,017,586	\$0	\$4,017,586	
Teaching Assistants	1.5440	\$62,225	\$0	\$62,225	0.0678	\$3,523	\$0	\$3,523	
Teaching Associates	-	\$0	\$0	\$0	-	\$0	\$0	\$0	
Classified Salaries	22.3720	\$814,151	\$0	\$814,151	16.7852	\$676,532	\$0	\$676,532	
Wages, Hazardous Duty Pay, and Longevity	-	\$18,458	\$0	\$18,458	-	\$0	\$0	\$0	
Maintenance and Operation	0.0000	\$0	\$10	\$10	0.0000	. \$0	\$1,026	\$1,026	
Equipment	0.0000	\$0	\$0	\$0	0.0000	\$0	\$0	\$0	
Travel	0.0000	\$0	\$0	\$0	0.0000	\$0	\$0	\$0	
Computer Services	0.0000	\$0	\$0	\$0	0.0000	\$0	\$0	\$0	
	58.3680	\$5,208,418	\$10	\$5,208,428	50.2111	\$4,933,244	\$1,026	\$4,934,270	
TOTAL DENTAL SCHOOL									
Administrative and Professional	18.4280	\$1,652,130	\$0	\$1,652,130	14.3548	\$1,490,981	\$0	\$1,490,981	
Faculty Salaries	147.4740	\$15,177,607	\$0	\$15,177,607	140.7796	\$15,837,682	\$0	\$15,837,682	
Teaching Assistants	7.1240	\$194,336	\$0	\$194,336	2.0675	\$61,714	\$0	\$61,714	
Teaching Associates	•	\$0	\$0	\$0	-	\$0	\$0	\$0	
Classified Salaries	113.1620	\$3,806,827	\$0	\$3,806,827	102.5445	\$3,823,466	\$0	\$3,823,466	
Wages, Hazardous Duty Pay, and Longevity		\$18,458	\$0	\$18,458		\$0	\$0	\$0	
Maintenance and Operation		\$0	\$1,647,613	\$1,647,613		\$0	\$325,433	\$325,433	
Equipment		\$0	\$0	\$0		\$0	\$0	\$0	
Travel	4	\$0	\$0	\$0		\$0	\$26,200	\$26,200	
Computer Services		\$0	\$0	\$0		\$0	\$0_	\$0	
	286.1880	\$20,849,358	\$1,647,613	\$22,496,971	259.7464	\$21,213,843	\$351,633	\$21,565,476	

INSTRUCTION AND ACADEMIC SUPPORT		201:	2-2013		2013-2014			
BASIC SCIENCES  Appropriation Items	FTE	Salaries & Wages	Other Expenses	Total	FTE	Salaries & Wages	Other Expenses	Total
Department of Cellular and Structural Biology								
G1100-106103-14001								
Administrative and Professional	2.0000	\$136,092		\$136,092	2.0000	\$136,092		\$136,092
Faculty Salaries	21.7700	\$2,548,103		\$2,548,103	24.0662	\$2,609,017		\$2,609,017
Teaching Assistants	1.8400	\$72,763		\$72,763	0.1600	\$8,319		\$8,319
Teaching Associates				\$0				\$0
Classified Salaries	8.5600	\$334,009		\$334,009	7.3629	\$303,540		\$303,540
Wages				\$0				\$0
Maintenance and Operation				\$0				\$0
Equipment				\$0				\$0
Travel				\$0				\$0
Computer Services				\$0				\$0
	34.1700	\$3,090,967	\$0	\$3,090,967	33.5891	\$3,056,968	\$0	\$3,056,968
Department of Biochemistry								
G1200-106105-14001								
Administrative and Professional	1.0000	\$81,198		\$81,198	1.0000	\$81,198		\$81,198
Faculty Salaries	12.3800	\$1,634,158		\$1,634,158	12.5000	\$1,553,105		\$1,553,105
Teaching Assistants				\$0				\$0
Teaching Associates			•	\$0				\$0
Classified Salaries	5.5600	\$215,734		\$215,734	4.0000	\$171,069		\$171,069
Wages				\$0				\$0
Maintenance and Operation				\$0				\$0
Equipment				\$0				\$0
Travel				\$0				\$0
Computer Services				\$0				\$0
•	18.9400	\$1,931,090	\$0	\$1,931,090	17.5000	\$1,805,372	\$0	\$1,805,372
Department of Microbiology G1300-106108-14001								
Administrative and Professional	1.0000	\$66,884		\$66,884	1.0000	\$70,899		\$70,899
Faculty Salaries	7.3400	\$1,037,587		\$1,037,587	7.4144	\$1,036,458		\$1,036,458
Teaching Assistants	0.5000	\$26,000		\$26,000		, , ,		\$0
Teaching Associates		4		\$0				\$0
Classified Salaries	6.0500	\$274,470		\$274,470	4.1000	\$194,984		\$194,984
Wages	2.2230	\$46,146		\$46,146		* - *		\$0
Maintenance and Operation		¥ .=,		\$0				\$0
Equipment				\$0				\$0
Travel				\$0				\$0
Computer Services			\$0	\$0				\$0
Compaidi Corridoo	14.8900	\$1,451,087	\$0 \$0	\$1,451,087	12.5144	\$1,302,341	\$0	\$1,302,341
		<b>→·,·→·,</b> •	7-	, ,				

INSTRUCTION AND ACADEMIC SUPPORT BASIC SCIENCES	<del></del>	2013-2014						
Appropriation Items	FTE	Salaries & Wages	Other Expenses	Total	FTE	Salaries & Wages	Other Expenses	Total
Department of Molecular Medicine								
G1400-106116-14001						*		
Administrative and Professional				\$0				\$0
Faculty Salaries	0.5000	\$65,294		\$65,294				\$0
Teaching Assistants				\$0				\$0
Teaching Associates				\$0				\$0
Classified Salaries				\$0				\$0
Wages				\$0				\$0
Maintenance and Operation			\$6	\$6				\$0
Equipment				\$0				\$0
Travel				\$0				\$0
Computer Services				\$0				.\$0
	0.5000	\$65,294	\$6	\$65,300	0.0000	\$0	\$0	\$0
Department of Pathology								
G1500-106117-14001								
Administrative and Professional	1.5700	\$100,722		\$100,722	2.0000	\$146,241		\$146,241
Faculty Salaries	15.3700	\$2,264,884		\$2,264,884	13.4268	\$2,123,864		\$2,123,864
Teaching Assistants				\$0				\$0
Teaching Associates				\$0				\$0
Classified Salaries	19.5000	\$671,194		\$671,194	16.5000	\$534,796		\$534,796
Wages				\$0				\$0
Maintenance and Operation			\$20	\$20			\$2,566	\$2,566
Equipment				\$0				\$0
Travel			\$0	\$0				\$0
Computer Services			\$0	\$0				\$0
	36.4400	\$3,036,800	\$20	\$3,036,820	31.9268	\$2,804,901	\$2,566	\$2,807,467
Department of Pharmacology								
G1600-106119-14001								
Administrative and Professional	1.0000	\$66,884		\$66,884	1.0000	\$66,884		\$66,884
Faculty Salaries	8.6700	\$1,194,340		\$1,194,340	8.5365	\$1,291,747		\$1,291,747
Teaching Assistants	1.0200	\$30,800		\$30,800	0.0094	\$488		\$488
Teaching Associates				\$0		<b>*</b>		\$0
Classified Salaries	7.7700	\$290,720		\$290,720	6.0000	\$257,217		\$257,217
Wages				\$0				\$0
Maintenance and Operation				\$0				\$0
Equipment				\$0				\$0
Travel				\$0				\$0
Computer Services				\$0		44 64 6 66 6		\$0
	18.4600	\$1,582,744	\$0	\$1,582,744	15.5459	\$1,616,336	\$0	\$1,616,336

Salaries   Salaries   Other   Expenses   Total   FTE   Salaries   Other   Expenses   Expenses   Total   FTE   Salaries   Other   Expenses   E		-2014	2013-			-2013	2012		INSTRUCTION AND ACADEMIC SUPPORT BASIC SCIENCES	
G1700-106126-14001   Administrative and Professional   1.0000 \$87,694   \$87,694   \$1.0000 \$87,693   Faculty Salaries   12.5300 \$1,500,119 \$1,500,119 9,4513 \$1,429,774   Facching Assistants   0.5000 \$26,000 \$26,000 \$26,000   \$26,000	Total			FTE	Total			FTE		
Administrative and Professional 1.0000 \$87,694 \$87,694 \$1.0000 \$87,693 Faculty Salaries 12.5300 \$1.500,119 \$1.500,119 9.4513 \$1,429,774 Facaching Assistants 0.5000 \$26,000 \$2									Department of Physiology	
Faculty Salaries 12.5300 \$1,500,119 \$1,500,119 9.4513 \$1,429,774   Teaching Assistants 0.5000 \$26,000 \$26,000 \$26,000   Teaching Associates									G1700-106126-14001	
Faculty Salaries 12,5300 \$1,500,119 \$1,500,119 9,4513 \$1,429,774	\$87.693		\$87,693	1.0000	\$87,694		\$87,694	1.0000	Administrative and Professional	
Teaching Assistants 0.5000 \$26,000 \$26,000 \$26,000 Teaching Assistants 0.5000 \$26,000 \$0 \$0 \$0 \$0 \$0 \$0 \$0 \$0 \$0 \$0 \$0 \$0	\$1,429,774						\$1,500,119	12.5300	Faculty Salaries	
Teaching Associates Classified Salaries Wages Maintenance and Operation Equipment Travel Computer Services  Basic Sciences - Unallocated G1001-106131-14001 Administrative and Professional Faculty Salaries Maintenance and Operation  \$0  Classified Salaries  \$0  \$0  \$0  \$0  \$0  \$0  \$0  \$0  \$1,863,064 \$0 \$0 \$0 \$0 \$0 \$0 \$0 \$0 \$0 \$0 \$0 \$0 \$0	\$0		<i>47,</i> 1.2., 1.1				\$26,000	0.5000	Teaching Assistants	
Wages Maintenance and Operation Equipment       \$0       \$0         Equipment Travel       \$0       \$0         Computer Services       \$0       \$0         Basic Sciences - Unallocated G1001-106131-14001       \$0       \$1,863,064       \$1,44513       \$1,695,196       \$0         Administrative and Professional Faculty Salaries       \$0       \$0       \$51,994       \$0       \$51,994       \$0         Wages Wages Maintenance and Operation       \$0	\$0								Teaching Associates	
Wages Maintenance and Operation Equipment       \$0         Equipment Travel       \$0         Computer Services       \$0         Basic Sciences - Unallocated G1001-106131-14001       \$0         Administrative and Professional Faculty Salaries       \$0         Classified Salaries       \$0         Wages Maintenance and Operation       \$0         \$0       \$0	\$177,729		\$177.729	4.0000	•		\$249,251	8.4900	Classified Salaries	
Maintenance and Operation         \$0           Equipment         \$0           Travel         \$0           Computer Services         \$0           Basic Sciences - Unallocated         \$0           G1001-106131-14001         \$0           Administrative and Professional         \$0           Faculty Salaries         \$0           Classified Salaries         \$0           Wages         \$0           Maintenance and Operation         \$0           TOTAL BASIC SCIENCES           ***           Administrative and Professional         7.5700         \$539,474         \$0         \$539,474         8.0000         \$589,007         \$0           Teaching Assistants         3.8600         \$155,563         \$0         \$10,244,485         75.3952         \$10,043,965         \$0           Teaching Assistants         3.8600         \$155,563         \$0         \$155,563         \$0,1694         \$8,807         \$0           Teaching Assistants         3.8600         \$155,563         \$0         \$0,0000         \$0         \$0           Wages, Hazardous Duty Pay, and Longevity         \$46,146         \$0         \$46,146         \$0         \$0         \$0         \$0         \$0         <	\$0		4 ,				, .		Wages	
Equipment Travel \$0	\$0								Maintenance and Operation	
Travel Computer Services \$0	\$0								Equipment .	
Computer Services	\$0								Travel	
Basic Sciences - Unallocated G1001-106131-14001 Administrative and Professional Faculty Salaries Classified Salaries Wages Maintenance and Operation   TOTAL BASIC SCIENCES  Administrative and Professional  7.5700 \$539,474 \$0 \$539,474 8.0000 \$589,007 \$0 Faculty Salaries  78.5600 \$10,244,485 \$0 \$10,244,485 75,3952 \$10,043,965 \$0 Teaching Assistants 3.8600 \$155,563 \$0 \$10,244,485 75,3952 \$10,043,965 \$0 Teaching Assistants 3.8600 \$155,563 \$0 \$10,244,485 75,3952 \$10,043,965 \$0 Teaching Assistants 3.8600 \$155,563 \$0 \$155,563 0.1694 \$8,807 \$0 Teaching Associates 0.0000 \$0 \$0 \$0 \$0 \$0 0.0000 \$0 \$0 Teaching Associates 0.0000 \$0 \$0 \$0 \$0 \$0 0.0000 \$0 \$0 Teaching Associates 0.0000 \$0 \$0 \$0 \$0 0.0000 \$0 \$0 Teaching Associates 0.0000 \$0 \$0 \$0 \$0 0.0000 \$0 \$0 Teaching Associates 0.0000 \$0 \$0 \$0 \$0 0.0000 \$0 \$0 Teaching Associates 0.0000 \$0 \$0 \$0 \$0 \$0 0.0000 \$0 \$0 Teaching Associates 0.0000 \$0 \$0 \$0 \$0 \$0 0.0000 \$0 \$0 Teaching Associates 0.0000 \$0 \$0 \$0 \$0 \$0 0.0000 \$0 \$0 Teaching Associates 0.0000 \$0 \$0 \$0 \$0 \$0 0.0000 \$0 \$0 Teaching Associates 0.0000 \$0 \$0 \$0 \$0 \$0 0.0000 \$0 \$0 Teaching Associates 0.0000 \$0 \$0 \$0 \$0 \$0 0.0000 \$0 \$0 Teaching Associates 0.0000 \$0 \$0 \$0 \$0 \$0 \$0 0.0000 \$0 \$0 Teaching Associates 0.0000 \$0 \$0 \$0 \$0 \$0 \$0 \$0 \$0 \$0 \$0 \$0 Teaching Associates 0.0000 \$0 \$0 \$0 \$0 \$0 \$0 \$0 \$0 \$0 \$0 \$0 \$0	\$0								Computer Services	
Basic Sciences - Unallocated G1001-106131-14001 Administrative and Professional Faculty Salaries Classified Salaries Wages Maintenance and Operation   TOTAL BASIC SCIENCES  **  Administrative and Professional 7.5700 \$539,474 \$0 \$539,474 8.0000 \$589,007 \$0 Faculty Salaries 78.5600 \$10,244,485 75.3952 \$10,043,965 \$0 Teaching Assistants 3.8600 \$155,563 \$0 \$10,244,485 75.3952 \$10,043,965 \$0 Teaching Assistants 3.8600 \$155,563 \$0 \$10,244,485 75.3952 \$10,043,965 \$0 Teaching Assistants 3.8600 \$155,563 \$0 \$155,563 0.1694 \$8,807 \$0 Teaching Associates 0.0000 \$0 \$0 \$0 \$0 \$0 0.0000 \$0 \$0 Teaching Associates 0.0000 \$0 \$0 \$0 \$0 \$0 0.0000 \$0 \$0 Teaching Associates 0.0000 \$0 \$0 \$0 \$0 \$0 0.0000 \$0 \$0 Teaching Associates 0.0000 \$0 \$0 \$0 \$0 0.0000 \$0 \$0 Teaching Associates 0.0000 \$0 \$0 \$0 \$0 0.0000 \$0 \$0 Teaching Associates 0.0000 \$0 \$0 \$0 \$0 \$0 0.0000 \$0 \$0 Teaching Associates 0.0000 \$0 \$0 \$0 \$0 \$0 0.0000 \$0 \$0 Teaching Associates 0.0000 \$0 \$0 \$0 \$0 \$0 0.0000 \$0 \$0 Teaching Associates 0.0000 \$0 \$0 \$0 \$0 \$0 0.0000 \$0 \$0 Teaching Associates 0.0000 \$0 \$0 \$0 \$0 \$0 0.0000 \$0 \$0 Teaching Associates 0.0000 \$0 \$0 \$0 \$0 \$0 0.0000 \$0 \$0 Teaching Associates 0.0000 \$0 \$0 \$0 \$0 \$0 \$0 0.0000 \$0 \$0 Teaching Associates 0.0000 \$0 \$0 \$0 \$0 \$0 \$0 \$0 \$0 \$0 \$0 Teaching Associates 0.0000 \$0 \$0 \$0 \$0 \$0 \$0 \$0 \$0 \$0 \$0 \$0 \$0	\$1,695,196	\$0	\$1.695.196	14,4513	\$1,863,064	\$0	\$1,863,064	22.5200		
Administrative and Professional \$0 Faculty Salaries \$0 Classified Salaries \$0 \$0 \$51,994 \$0 \$0 \$51,994 \$0 \$0 \$0 \$0 \$0 \$0 \$0 \$0 \$0 \$0 \$0 \$0 \$0	4.,,	**	* - , ,		, , ,	,			Basic Sciences - Unallocated	
Faculty Salaries \$0 \$0 \$51,994 \$0 \$0 \$0 \$0 \$0 \$0 \$0 \$0 \$0 \$0 \$0 \$0 \$0									G1001-106131-14001	
Faculty Salaries \$0 \$0 \$51,994 \$0 \$0 \$0 \$0 \$0 \$0 \$0 \$0 \$0 \$0 \$0 \$0 \$0	\$0				\$0				Administrative and Professional	
Wages         \$0         \$0         \$0           Maintenance and Operation         \$0 <t< td=""><td>\$0</td><td></td><td></td><td></td><td>\$0</td><td></td><td></td><td></td><td>Faculty Salaries</td></t<>	\$0				\$0				Faculty Salaries	
Maintenance and Operation   S0	\$51.994		\$51,994		\$0				Classified Salaries	
0.0000 \$0 \$0 \$0 0.0000 \$51,994 \$0  TOTAL BASIC SCIENCES  ***  Administrative and Professional 7.5700 \$539,474 \$0 \$539,474 8.0000 \$589,007 \$0  Faculty Salaries 78.5600 \$10,244,485 \$0 \$10,244,485 75.3952 \$10,043,965 \$0  Teaching Assistants 3.8600 \$155,563 \$0 \$155,563 0.1694 \$8,807 \$0  Teaching Associates 0.0000 \$0 \$0 \$0 0.0000 \$0 \$0  Classified Salaries 55.9300 \$2,035,378 \$0 \$2,035,378 41.9629 \$1,691,329 \$0  Wages, Hazardous Duty Pay, and Longevity \$46,146 \$0 \$46,146 \$0 \$46,146	\$0				\$0				Wages	
0.0000 \$0 \$0 \$0 0.0000 \$51,994 \$0  TOTAL BASIC SCIENCES  **  Administrative and Professional 7.5700 \$539,474 \$0 \$539,474 8.0000 \$589,007 \$0  Faculty Salaries 78.5600 \$10,244,485 \$0 \$10,244,485 75.3952 \$10,043,965 \$0  Teaching Assistants 3.8600 \$155,563 \$0 \$105,563 0.1694 \$8,807 \$0  Teaching Associates 0.0000 \$0 \$0 \$0 0.0000 \$0 \$0  Classified Salaries 55.9300 \$2,035,378 \$0 \$2,035,378 41.9629 \$1,691,329 \$0  Wages, Hazardous Duty Pay, and Longevity \$46,146 \$0 \$46,146 \$0 \$46,146	\$0	\$0			\$0	\$0			Maintenance and Operation	
Administrative and Professional 7.5700 \$539,474 \$0 \$539,474 8.0000 \$589,007 \$0 Faculty Salaries 78.5600 \$10,244,485 \$0 \$10,244,485 75.3952 \$10,043,965 \$0 Teaching Assistants 3.8600 \$155,563 \$0 \$155,563 0.1694 \$8,807 \$0 Teaching Associates 0.0000 \$0 \$0 \$0 \$0 0.0000 \$0 \$0 \$0 \$0 \$0 \$0 \$0 \$0 \$0 \$0 \$0 \$0	\$51,994	\$0	\$51,994	0.0000		\$0	\$0	0.0000		
Faculty Salaries       78.5600       \$10,244,485       \$0       \$11,244,485       75.3952       \$10,043,965       \$0         Teaching Assistants       3.8600       \$155,563       \$0       \$155,563       0.1694       \$8,807       \$0         Teaching Associates       0.0000       \$0       \$0       \$0       0.0000       \$0       \$0         Classified Salaries       55.9300       \$2,035,378       \$0       \$2,035,378       41.9629       \$1,691,329       \$0         Wages, Hazardous Duty Pay, and Longevity       \$46,146       \$0       \$46,146       \$0       \$0									TOTAL BASIC SCIENCES	
Teaching Assistants       3.8600       \$155,563       \$0       \$155,563       0.1694       \$8,807       \$0         Teaching Associates       0.0000       \$0       \$0       \$0       0.0000       \$0       \$0         Classified Salaries       55.9300       \$2,035,378       \$0       \$2,035,378       41.9629       \$1,691,329       \$0         Wages, Hazardous Duty Pay, and Longevity       \$46,146       \$0       \$46,146       \$0       \$0       \$0	\$589,007	\$0	\$589,007	8.0000	\$539,474	\$0	\$539,474	7.5700	Administrative and Professional	
Teaching Associates       0.0000       \$0       \$0       \$0       0.0000       \$0       \$0         Classified Salaries       55.9300       \$2,035,378       \$0       \$2,035,378       \$1.9629       \$1,691,329       \$0         Wages, Hazardous Duty Pay, and Longevity       \$46,146       \$0       \$46,146       \$0       \$0	\$10,043,965	\$0	\$10,043,965	75.3952	\$10,244,485	\$0	\$10,244,485	78.5600	Faculty Salaries	
Classified Salaries       55.9300       \$2,035,378       \$0       \$2,035,378       41.9629       \$1,691,329       \$0         Wages, Hazardous Duty Pay, and Longevity       \$46,146       \$0       \$46,146       \$0       \$0       \$0	\$8,807	\$0	\$8,807	0.1694	\$155,563	\$0	\$155,563	3.8600	Teaching Assistants	
Classified Salaries       55.9300       \$2,035,378       \$0       \$2,035,378       \$1,691,329       \$0         Wages, Hazardous Duty Pay, and Longevity       \$46,146       \$0       \$46,146       \$0       \$0       \$0	\$0	\$0	\$0	0.0000	\$0	\$0		0.0000		
Wages, Hazardous Duty Pay, and Longevity \$46,146 \$0 \$46,146 \$0 \$0	\$1,691,329	\$0	\$1,691,329	41.9629	\$2,035,378		\$2,035,378	55.9300		
	\$0	\$0								
Maintenance and Operation \$0 \$26 \$26 \$0 \$0 \$2,566	\$2,566	\$2,566	\$0		\$26	\$26	\$0		Maintenance and Operation	
Equipment \$0 \$0 \$0 \$0	\$0	\$0							·	
Travel \$0 \$0 \$0 \$0 \$0	\$0	\$0			· ·					
Computer Services \$0 \$0 \$0 \$0 \$0	\$0	\$0			\$0		•			
	\$12,335,674	\$2,566	\$12,333,108	125.5275	\$13,021,072	\$26	\$13,021,046	145.9200	,	

INSTRUCTION AND ACADEMIC SUPPORT BASIC SCIENCES		201	2-2013	2013-2014				
Appropriation Items	FTE	Salaries & Wages	Other Expenses	Total	FTE	Salaries & Wages	Other Expenses	Total
Funding to Medical School							•	
Administrative and Professional	4.5420	\$323,684	\$0	\$323,684	4.8000	\$353,404	\$0	\$353,404
Faculty Salaries	47.1360	\$6,146,691	\$0	\$6,146,691	45,2371	\$6,026,379	\$0	\$6,026,379
Teaching Assistants	2.3160	\$93,338	\$0	\$93,338	0.1016	\$5,284	\$0	\$5,284
Teaching Associates	0.0000	\$0	\$0	\$0	0.0000	\$0	\$0	\$0
Classified Salaries	33.5580	\$1,221,227	\$0	\$1,221,227	25.1777	\$1,014,797	\$0	\$1,014,797
Wages, Hazardous Duty Pay, and Longevity		\$27,688	\$0	\$27,688		\$0	\$0	\$0
Maintenance and Operation		\$0	\$16	\$16		\$0	\$1,540	\$1,540
Equipment		\$0	\$0	\$0		\$0	\$0	\$0
Travel		\$0	\$0	\$0		\$0	\$0	\$0
Computer Services		\$0	\$0	\$0		\$0	\$0	\$0
	87.5520	\$7,812,628	\$16	\$7,812,644	75.3164	\$7,399,864	\$1,540	\$7,401,404
Funding to Dental School				:				
Administrative and Professional	3.0280	\$215,790	\$0	\$215,790	3.2000	\$235,603	\$0	\$235,603
Faculty Salaries	31.4240	\$4,097,794	\$0	\$4,097,794	30.1581	\$4,017,586	\$0	\$4,017,586
Teaching Assistants	1.5440	\$62,225	\$0	\$62,225	0.0678	\$3,523	\$0	\$3,523
Teaching Associates	0.0000	\$0	\$0	\$0	0.0000	\$0	\$0	\$0
Classified Salaries	22.3720	\$814,151	\$0	\$814,151	16.7852	\$676,532	\$0	\$676,532
Wages, Hazardous Duty Pay, and Longevity		\$18,458	\$0	\$18,458		\$0	\$0	\$0
Maintenance and Operation		\$0	\$10	\$10		\$0	\$1,026	\$1,026
Equipment		\$0	\$0	\$0		\$0	\$0	\$0
Travel		\$0	\$0	\$0		\$0	\$0	\$0
Computer Services		\$0	\$0	\$0		\$0	\$0	\$0
	58.3680	\$5,208,418	\$10	\$5,208,428	50.2111	\$4,933,244	\$1,026	\$4,934,270

INSTRUCTION AND ACADEMIC SUPPORT GRADUATE SCHOOL		2013-2014						
Appropriation Items	FTE	Salaries & Wages	Other Expenses	Total	FTE	Salaries & Wages	Other Expenses	Total
Office of the Dean of the Graduate School G1000-106175-14001								
Administrative and Professional	5.0900	\$709,464		\$709,464	5.6910	\$749,519		\$749,519
Faculty Salaries	0.1400	\$61,426		\$61,426	0.1550	\$73,082		\$73,082
Teaching Assistants	18.2900	\$915,353		\$915,353	12.5000	\$788,331		\$788,331
Teaching Associates		,		\$0		*,		\$0
Classified Salaries	3.8000	\$170,102		\$170,102	3.8000	\$173,810		\$173,810
Wages				\$0		, -,		\$0
Maintenance and Operation			\$117,062	\$117,062			\$90,000	\$90,000
Equipment				\$0			400,000	\$0
Travel				\$0			\$20,000	\$20,000
Computer Services				\$0			420,000	\$0
<b>'</b>	27.3200	\$1,856,345	\$117,062	\$1,973,407	22.1460	\$1,784,742	\$110,000	\$1,894,742
Biomedical Engineering		* ',,- '-	* ,	<b>4</b> ,, <b>2</b> , <b>2</b> , , <b>2</b> ,		¥1,1.0.1,1.1 <u>-</u>	4.12,000	Ţ.,oō.,r <u>_</u>
G1000-151970-14001				**				
Administrative and Professional				\$0				\$0
Faculty Salaries				\$0				\$0
Teaching Assistants				\$0	1.5000	\$42,000		\$42,000
Teaching Associates				\$0				\$0
Classified Salaries				\$0				\$0
Wages				\$0				\$0
Maintenance and Operation				\$0 \$0				\$0
Equipment				\$0				\$0
Travel				\$0		*		\$0
Computer Services				\$0				\$0
Graduate Cellular & Structural Biology G1701-106184-14001	0.0000	\$0	\$0	\$0	1.5000	\$42,000	\$0	\$42,000
Administrative and Professional				\$0				\$0
Faculty Salaries	0.0700	\$37,372		\$37,372	0.0496	\$26,864		\$26,864
Teaching Assistants	0.1600	\$8,237		\$8,237	0.3400	\$17,682		\$17,682
Teaching Associates		***		\$0		* · · · <b>,</b> <del>-</del>		\$0
Classified Salaries	2.0000	\$71,333		\$71,333	2.0000	\$66,543		\$66,543
Wages	2.2200	Ţ,== <b>G</b>		\$0		+ <b>,</b>		\$0
Maintenance and Operation				\$0				\$0
Equipment				\$0				\$0
Travel			\$0	\$0 \$0				\$0
Computer Services			ΨΟ	\$0				\$0
Computer dervices	2.2300	\$116,942	\$0	\$116,942	2.3896	\$111,089	\$0	\$111,089

INSTRUCTION AND ACADEMIC SUPPORT GRADUATE SCHOOL		201:	2-2013		2013-2014			
Appropriation Items	FTE	Salaries & Wages	Other Expenses	Total	FTE	Salaries & Wages	Other Expenses	Total
Graduate Biochemistry				× .				
G1800-106185-14001							*.	
Administrative and Professional				\$0				\$0
Faculty Salaries	0.7200	\$83,489		\$83,489	0.1950	\$49,301		\$49,301
Teaching Assistants				\$0	1.5000	\$28,322		\$28,322
Teaching Associates				\$0		, ,		\$0
Classified Salaries	1.0000	\$34,484		\$34,484	1.0000	\$34,484		\$34,484
Wages				\$0		<b>40.,10</b>		\$0
Maintenance and Operation				\$0				\$0
Equipment				\$0		•		\$0
Travel				\$0				\$0
Computer Services				\$0				\$0
	1.7200	\$117,973	\$0	\$117,973	2.6950	\$112,107	\$0	\$112,107
Graduate Microbiology		•		, ,-		, ,	**	<b>*</b> · · <b>-</b> , · · · ·
G1801-106186-14001								
Administrative and Professional				\$0		\$0		\$0
Faculty Salaries	1.2700	\$194,220		\$194,220	0.3000	\$60,833		\$60,833
Teaching Assistants	2.0000	\$37,904		\$37,904	4.0000	\$113,372		\$113,372
Teaching Associates				\$0			•	\$0
Classified Salaries				\$0				\$0
Wages				\$0		\$46,313		\$46,313
Maintenance and Operation				\$0				\$0
Equipment				. \$0				\$0
Travel		•		\$0				\$0
Computer Services				\$0				\$0
	3.2700	\$232,124	\$0	\$232,124	4.3000	\$220,518	\$0	\$220,518
Graduate Molecular Medicine								
G1900-106187-14001								
Administrative and Professional				\$0				\$0
Faculty Salaries	1.0300	\$170,564		\$170,564	0.3000	\$55,922		\$55,922
Teaching Assistants	1.0000	\$6,968		\$6,968	0.5000	\$106,166		\$106,166
Teaching Associates				\$0		, , , , , , ,		\$0
Classified Salaries	1.0000	\$38,000		\$38,000	1.0000	\$38,000		\$38,000
Wages		• •		\$0			•	\$0
Maintenance and Operation			\$10	\$10			\$1,881	\$1,881
Equipment			•	\$0			. ,	\$0
Travel				\$0				\$0
Computer Services				\$0				\$0
•	3.0300	\$215,532	\$10	\$215,542	1.8000	\$200,088	\$1,881	\$201,969

INSTRUCTION AND ACADEMIC SUPPORT GRADUATE SCHOOL		2013-2014						
Appropriation Items	FTE	Salaries & Wages	Other Expenses	Total	FTE	Salaries & Wages	Other Expenses	Total
Graduate Pharmacology			•					
G1901-160188-14001								
Administrative and Professional				\$0				\$0
Faculty Salaries	0.7000	\$102,621		\$102,621	0.4800	\$77,499		\$77,499
Teaching Assistants				\$0	1.1976	\$18,210		\$18,210
Teaching Associates				\$0				\$0
Classified Salaries	0.6400	\$27,136		\$27,136	0.6500	\$27,560		\$27,560
Wages				\$0				\$0
Maintenance and Operation		2		\$0				\$0
Equipment				<sup>4</sup> \$0				\$0
Travel				\$0				\$0
Computer Services			·	\$0	·			\$0
	1.3400	\$129,757	\$0	\$129,757	2.3276	\$123,269	\$0	\$123,269
Graduate Physiology								
G2000-106189-14001								
Administrative and Professional				\$0				\$0
Faculty Salaries	0.1000	\$24,000		\$24,000	0.1000	\$27,000		\$27,000
Teaching Assistants	0.1800	\$9,568		\$9,568				\$0
Teaching Associates				<b>\$</b> 0				\$0
Classified Salaries	1.0000	\$37,800		\$37,800	1.0000	\$39,500		\$39,500
Wages				\$0				\$0
Maintenance and Operation				\$0			\$1,336	\$1,336
Equipment				\$0				\$0
Travel				\$0				\$0
Computer Services				\$0	i.			\$0
•	1.2800	\$71,368	\$0	\$71,368	1.1000	\$66,500	\$1,336	\$67,836
Unallocated - Merit Reserve G1000-106193/106194								
Administrative and Professional	0.0000	\$0		\$0	0.0000	\$0		\$0
Faculty Salaries	0.0000	\$0		\$0	0.0000	\$0		\$0
Classified Salaries	0.0000	\$0		\$0	0.0000	\$37,127		\$37,127
Wages	5.5550	40	\$0	\$0			\$0	\$0
	0.0000	\$0	\$0	\$0	0.0000	\$37,127	\$0	\$37,127

INSTRUCTION AND ACADEMIC SUPPORT GRADUATE SCHOOL	· · · · · · · · · · · · · · · · · · ·	2012	2-2013		<del></del>	2013	3-2014	
Appropriation Items	FTE	Salaries & Wages	Other Expenses	Total	FTE	Salaries & Wages	Other Expenses	Total
Graduate School Unallocated								
G1002-106194-14001								
Administrative and Professional				\$0			•	\$0
Faculty Salaries	0.0000			\$0	0.0000			\$0
Teaching Assistants	0.0000			\$0	0.0000			\$0
Teaching Associates				\$0				\$0
Classified Salaries				\$0				\$0
Wages				\$0				\$0
Maintenance and Operation			\$0	\$0			\$0	\$0
Equipment				\$0				\$0
Travel				\$0				\$0
Computer Services				\$0				\$0
	0.0000	\$0	\$0	\$0	0.0000	\$0	\$0	\$0
TOTAL GRADUATE SCHOOL								
Administrative and Professional	5.0900	\$709,464	\$0	\$709,464	5.6910	\$749,519	\$0	\$749,519
Faculty Salaries	4.0300	\$673,692	\$0	\$673,692	1.5796	\$370,501	\$0	\$370,501
Teaching Assistants	21.6300	\$978,030	\$0	\$978,030	21.5376	\$1,114,083	\$0	\$1,114,083
Teaching Associates	0.0000	\$0	\$0	\$0	0.0000	\$0	\$0	\$0
Classified Salaries	9.4400	\$378,855	\$0	\$378,855	9.4500	\$417,024	\$0	\$417,024
Wages, Hazardous Duty Pay, and Longevity		\$0	, \$0	\$0		\$46,313	\$0	\$46,313
Maintenance and Operation		\$0	\$117,072	\$117,072		\$0	\$93,217	\$93,217
Equipment		\$0	\$0	\$0		\$0	\$0	\$0
Travel		\$0	\$0	\$0		\$0	\$20,000	\$20,000
Computer Services		\$0	\$0	\$0		\$0	\$0	\$0
•	40.1900	\$2,740,041	\$117,072	\$2,857,113	38.2582	\$2,697,440	\$113,217	\$2,810,657

INSTRUCTION AND ACADEMIC SUPPORT SCHOOL OF HEALTH PROFESSIONS		2012-2013					2013-2014			
Appropriation Items	FTE	Salaries & Wages	Other Expenses	Total	FTE	Salaries & Wages	Other Expenses	Total		
Office of the Dean of Health Professions										
A1000-106195-14001										
Administrative and Professional	4.1400	\$380,511		\$380,511	2.5100	\$370,897		\$370,897		
Faculty Salaries				\$0	0.0345	\$3,987		\$3,987		
Teaching Assistants				\$0				\$0		
Teaching Associates				\$0				\$0		
Classified Salaries	3.3200	\$145,571		\$145,571	2.9657	\$146,188		\$146,188		
Wages		\$18,211		\$18,211			•	\$0		
Maintenance and Operation				\$0			\$25,633	\$25,633		
Equipment			\$0	\$0				\$0		
Travel			\$0	\$0				\$0		
Computer Services				\$0				\$0		
	7.4600	\$544,293	\$0	\$544,293	5.5102	\$521,072	\$25,633	\$546,705		
Clinical Laboratory Science										
A1100-106205-14001										
Administrative and Professional	0.3300	\$18,365		\$18,365	0.5000	\$27,825		\$27,825		
Faculty Salaries	6.5200	\$539,130		\$539,130	5.8800	\$474,287		\$474,287		
Teaching Assistants				\$0				\$0		
Teaching Associates				\$0				\$0		
Classified Salaries	2.0000	\$74,803		\$74,803	2.0000	\$74,802		\$74,802		
Wages				\$0				\$0		
Maintenance and Operation				\$0			\$23,767	\$23,767		
Equipment				\$0				\$0		
Travel			\$0	\$0			\$0	\$0		
Computer Services			\$0	\$0			\$0	\$0_		
	8.8500	\$632,298	\$0	\$632,298	8.3800	\$576,914	\$23,767	\$600,681		
Emergency Health Sciences										
A1200-106211-14001										
Administrative and Professional	0.4100	\$22,052		\$22,052	0.3585	\$22,047		\$22,047		
Faculty Salaries	4.8500	\$306,411		\$306,411	4.6510	\$277,657		\$277,657		
Teaching Assistants		•		\$0				\$0		
Teaching Associates				\$0				\$0		
Classified Salaries	1.0000	\$30,000		\$30,000	1.4610	\$40,833		\$40,833		
Wages				\$0				\$0		
Maintenance and Operation				\$0				\$0		
Equipment				\$0				\$0		
Travel				\$0				\$0		
Computer Services				\$0				\$0		
	6.2600	\$358,463	\$0	\$358,463	6.4705	\$340,537	\$0	\$340,537		

INSTRUCTION AND ACADEMIC SUPPORT SCHOOL OF HEALTH PROFESSIONS		2-2013	2013-2014					
Appropriation Items	FTE	Salaries & Wages	Other Expenses	Total	FTE	Salaries & Wages	Other Expenses	Total
Occupational Therapy								
A1300-106215-14001								
Administrative and Professional	0.5000	\$22,421		\$22,421	0.5000	\$22,420		\$22,420
Faculty Salaries	6.0000	\$481,342		\$481,342	5.4500	\$437,358		\$437,358
Teaching Assistants				\$0		* ,		\$0
Teaching Associates				\$0				\$0
Classified Salaries	1.0000	\$25,750		\$25,750	1.0000	\$25,749		\$25,749
Wages		,		\$0		425,1.15		\$0
Maintenance and Operation				\$0			\$17,508	\$17,508
Equipment	ű.			\$0			ψ,σσσ	\$0
Travel			\$0	\$0				\$0
Computer Services			**	\$0				\$0
	7.5000	\$529,513	\$0	\$529,513	6.9500	\$485,527	\$17,508	\$503,035
Physical Therapy			·	, ,		,,	***,	***************************************
A1400-106222-14001								
Administrative and Professional	0.5000	\$22,421		\$22,421	0.5000	\$22,420		\$22,420
Faculty Salaries	8.6500	\$692,191		\$692,191	7.1826	\$651,004		\$651,004
Teaching Assistants				\$0		++,		\$0
Teaching Associates				\$0				\$0
Classified Salaries	2.0000	\$53,035		\$53,035	2.0000	\$55,839		\$55,839
Wages				\$0		• •		\$0
Maintenance and Operation				\$0				\$0
Equipment			\$0	\$0				\$0
Travel			\$0	\$0				\$0
Computer Services				\$0				\$0
·	11.1500	\$767,647	\$0	\$767,647	9.6826	\$729,263	\$0	\$729,263
Respiratory Care				,		•		
A1500-106227-14001								
Administrative and Professional	0.3300	\$18,365		\$18,365	1.0000	\$46,944		\$46,944
Faculty Salaries	4.9200	\$381,312		\$381,312	4.6609	\$373,149		\$373,149
Teaching Assistants				\$0				\$0
Teaching Associates				\$0				\$0
Classified Salaries	1.0000	\$42,676		\$42,676		\$136		\$136
Wages		• •		\$0		• -		\$0
Maintenance and Operation				\$0				\$0
Equipment			\$0	\$0				\$0
Travel			\$0	\$0				\$0
Computer Services			, -	\$0				\$0
	6.2500	\$442,353	\$0	\$442,353	5.6609	\$420,229	\$0	\$420,229

INSTRUCTION AND ACADEMIC SUPPORT SCHOOL OF HEALTH PROFESSIONS		2012	2-2013	2013-2014				
Appropriation Items	FTE	Salaries & Wages	Other Expenses	Total	FTE	Salaries & Wages	Other Expenses	Total
Physician Assistant Studies								
A1700-106233-14001	0.0400	440.004		***		**		
Administrative and Professional	0.3400	\$18,921		\$18,921	0.5000	\$27,825		\$27,825
Faculty Salaries	4.3000	\$275,449		\$275,449	2.6734	\$229,035		\$229,035
Teaching Assistants				\$0				\$0
Teaching Associates Classified Salaries	1 0000	<b>#04 500</b>		\$0	4 2000	050 540		\$0
	1.0000	\$31,500		\$31,500	1.8000	\$52,719		\$52,719
Travel			\$0	\$0				\$0
Computer Services				\$0				\$0
	5.6400	\$325,870	\$0	\$325,870	4.9734	\$309,579	\$0	\$309,579
Unallocated - Merit Reserve								
A1000-106241-14001								
Administrative and Professional				\$0				\$0
Faculty Salaries	0.0000	\$0		\$0	0.0000	\$0		\$0
Classified Salaries	0.0000	\$0		\$0	0.0000	\$19,952		\$19,952
Maintenance and Operation			\$0	\$0			\$0	\$0
	0.0000	\$0	\$0	\$0	0.0000	\$19,952	\$0	\$19,952
School of Health Professions Unallocated A1001-106240-14001								
Administrative and Professional	0.5300	\$99,994		\$99,994	0.4900	\$73,500	, <b>*</b>	\$73,500
Faculty Salaries	0.7900	\$12,082		\$12,082	0.6820	\$75,020	( 3)	\$75,020
Classified Salaries				\$0				\$0
Maintenance and Operation			\$75,432	\$75,432				\$0
·	1.3200	\$112,076	\$75,432	\$187,508	1.1720	\$148,520	\$0	\$148,520
TOTAL SCHOOL OF HEALTH PROFESSIONS								
Administrative and Professional	7.0800	\$603,050	\$0	\$603,050	6.3585	\$613,878	\$0	\$613,878
Faculty Salaries	36.0300	\$2,687,917	\$0	\$2,687,917	31.2144	\$2,521,497	\$0	\$2,521,497
Teaching Assistants	0.0000	\$0	\$0	\$0	0.0000	\$0	\$0	\$0
Teaching Associates	0.0000	\$0	\$0	\$0	0.0000	\$0	\$0	\$0
Classified Salaries	11.3200	\$403,335	\$0	\$403,335	11.2267	\$416,218	\$0	\$416,218
Wages, Hazardous Duty Pay, and Longevity		\$18,211	\$0	\$18,211		\$0	\$0	\$0
Maintenance and Operation		\$0	\$75,432	\$75,432		\$0	\$66,908	\$66,908
Equipment		\$0	\$0	\$0		\$0	\$0	\$0
Travel		\$0	\$0	\$0		\$0	\$0	\$0
Computer Services		\$0	\$0	\$0		\$0	\$0	\$0
•	54.4300	\$3,712,513	\$75,432	\$3,787,945	48.7996	\$3,551,593	\$66,908	\$3,618,501

INSTRUCTION AND ACADEMIC SUPPORT NURSING SCHOOL		201:	2-2013		2013-2014				
Appropriation Items	FTE	Salaries & Wages	Other Expenses	Total	FTE	Salaries & Wages	Other Expenses	Total	
Office of the Dean of the Nursing School						•			
N1000-106243-14001/N1000-150006-14211/15439	94-15004								
Administrative and Professional	6.0000	\$836,548		\$836,548	6.0848	\$936.011		\$936,011	
Faculty Salaries				\$0		\$159,885		\$159,885	
Teaching Salaries / Summer Session				\$0				\$0	
Teaching Associates				\$0				\$0	
Classified Salaries	13.1600	\$526,123		\$526,123	14.9700	\$644,559		\$644,559	
Wages		\$102,000		\$102,000		. ,		\$0	
Maintenance and Operation			\$297,105	\$297,105			\$115,752	\$115,752	
Equipment				\$0			, ,	\$0	
Travel			\$11,800	\$11,800			\$9,000	\$9.000	
Computer Services				\$0		*	, ,	\$0	
	19.1600	\$1,464,671	\$308,905	\$1,773,576	21.0548	\$1,740,455	\$124,752	\$1,865,207	
Offices of the Associate Deans of the Nursing School N1002/N1003/N1010-14001			,			,	• • • • • • • • • • • • • • • • • • •	* * * * - * - * - * - * - * - * - * - *	
Administrative and Professional				\$0				\$0	
Faculty Salaries				\$0				\$0	
Teaching Salaries / Summer Session				\$0				\$0	
Teaching Associates				\$0				\$0	
Classified Salaries				\$0				\$0	
Wages				\$0				\$0	
Maintenance and Operation				\$0			\$41,888	\$41,888	
Equipment				\$0				\$0	
Travel				\$0			\$30,500	\$30,500	
Computer Services				\$0				\$0	
•	0.0000	\$0	\$0	\$0	0.0000	\$0	\$72,388	\$72,388	
Simulation and Clinical Skills N1007-14001									
Administrative and Professional				\$0				\$0	
Faculty Salaries				\$0				\$0	
Teaching Salaries / Summer Session			•	\$0				\$0	
Teaching Associates				\$0				\$0	
Classified Salaries				\$0				\$0	
Wages				\$0	•			\$0	
Maintenance and Operation				\$0			\$5,650	\$5,650	
Equipment				\$0 \$0	•		ψο,σσο	\$0	
Equipment Travel				\$0		•	\$1,000	\$1,000	
Computer Services				\$0			Ψ1,000	\$0	
Computer Services	0.0000	\$0	\$0	\$0	0.0000	\$0	\$6,650	\$6,650	

Appropriation items	INSTRUCTION AND ACADEMIC SUPPORT NURSING SCHOOL		201	2-2013	2013-2014				
N1008-14001		FTE			Total	FTE			Total
Administrative and Professional         \$0         \$0           Faculty Salaries         \$0         \$0           Teaching Associates         \$0         \$0           Classified Salaries         \$0         \$0           Wages         \$0         \$0           Maintenance and Operation         \$0         \$0           Equipment         \$0         \$0           Travel         \$0         \$3,000           Computer Services         \$0         \$0           Nursing School Research         \$0         \$0           N1009-14001         \$0         \$0         \$0           Administrative and Professional         \$0         \$0           Faculty Salaries         \$0         \$0         \$0           Teaching Salaries / Summer Session         \$0         \$0         \$0           Wages         \$0         \$0         \$0         \$0           Maintenance and Operation         \$0         \$0         \$0									
Faculty Salaries   \$0									
Teaching Salaries / Summer Session   \$0									
Teaching Associates         \$0         \$0           Classified Salaries         \$0         \$0           Wages         \$0         \$20,845         \$20,845           Maintenance and Operation         \$0         \$20,845         \$20,845           Equipment         \$0         \$3,000         \$3,000           Travel         \$0         \$3,000         \$3,000           Computer Services         \$0         \$0         \$3,000         \$0           Nursing School Research         \$0         \$0.0000         \$0         \$23,845         \$23,845           Nursing School Research         \$0         \$0.0000         \$0         \$23,845         \$23,845           Nursing School Research         \$0         \$0         \$23,845         \$23,845           Nursing School Research         \$0         \$0         \$0         \$0           Administrative and Professional         \$0									
Classified Salaries									
Wages         \$0         \$20,845         \$20,8					•				
Maintenance and Operation         \$0         \$20,845         \$20,845           Equipment         \$0         \$3,000         \$3,000           Travel         \$0         \$3,000         \$3,000           Computer Services         \$0         \$0         \$0           Nursing School Research         \$0         \$0.0000         \$0         \$23,845         \$23,845           Nursing School Research         N1009-14001         \$0         \$0         \$23,845         \$23,845           Administrative and Professional         \$0         \$0         \$0         \$0           Faculty Salaries         \$0         \$0         \$0         \$0           Teaching Salaries / Summer Session         \$0 <td></td> <td></td> <td></td> <td></td> <td></td> <td></td> <td></td> <td></td> <td>\$0</td>									\$0
Equipment Travel         \$0         \$3,000         \$3,000         \$3,000         \$3,000         \$3,000         \$3,000         \$3,000         \$3,000         \$3,000         \$3,000         \$0         \$0         \$0         \$0         \$0         \$0         \$23,845 </td <td></td> <td></td> <td></td> <td></td> <td></td> <td></td> <td></td> <td></td> <td>\$0</td>									\$0
Travel Computer Services         \$0         \$3,000 \$3,000 \$0         \$0         \$0         \$0         \$0         \$0         \$0         \$0         \$0         \$0         \$0         \$0         \$0         \$0         \$0         \$23,845 \$23,84					<b>\$</b> 0			\$20,845	\$20,845
Computer Services         \$0         \$0         \$0         \$0         \$0         \$0         \$0         \$0         \$0         \$23,845<									\$0
Nursing School Research   N1009-14001   S0   \$0   \$0   \$0   \$0   \$0   \$23,845   \$23,845   \$1009-14001   S0   S0   S0   S0   S0   S0   S0								\$3,000	\$3,000
Nursing School Research   N1009-14001   S0   \$0   \$0   \$0   \$0   \$0   \$23,845   \$23,845   \$23,845   \$1009-14001   S0   S0   S0   S0   S0   S0   S0	Computer Services				\$0				\$0
N1009-14001       \$0       \$0         Administrative and Professional       \$0       \$0         Faculty Salaries       \$0       \$0         Teaching Salaries / Summer Session       \$0       \$0         Teaching Associates       \$0       \$0         Classified Salaries       \$0       \$0         Wages       \$0       \$0         Maintenance and Operation       \$0       \$4,750       \$4,750         Equipment       \$0       \$0       \$0         Travel       \$0       \$0       \$0         Computer Services       \$0       \$0       \$0         Nursing School Development       \$0       \$0,0000       \$0,4,750       \$4,750         Nursing School Development       \$0       \$0,0000       \$0,4,750       \$4,750         Administrative and Professional       \$0       \$0       \$0       \$0         Faculty Salaries       \$0       \$0       \$0       \$0         Faculty Salaries / Summer Session       \$0       \$0       \$0		0.0000	\$0	\$0	\$0	0.0000	\$0	\$23,845	\$23,845
Administrative and Professional       \$0       \$0         Faculty Salaries       \$0       \$0         Teaching Salaries / Summer Session       \$0       \$0         Teaching Associates       \$0       \$0         Classified Salaries       \$0       \$0         Wages       \$0       \$0         Maintenance and Operation       \$0       \$4,750       \$4,750         Equipment       \$0       \$0       \$0       \$0         Travel       \$0       \$0       \$0         Computer Services       \$0       \$0       \$0         Nursing School Development       \$0       \$0       \$0,750       \$4,750       \$4,750         Administrative and Professional       \$0       \$0       \$0       \$0       \$0       \$0         Faculty Salaries       \$0       \$0       \$0       \$0       \$0       \$0       \$0         Teaching Salaries / Summer Session       \$0       \$0       \$0       \$0       \$0       \$0									
Faculty Salaries   \$0									
Teaching Salaries / Summer Session         \$0         \$0           Teaching Associates         \$0         \$0           Classified Salaries         \$0         \$0           Wages         \$0         \$0           Maintenance and Operation         \$0         \$4,750         \$4,750           Equipment         \$0         \$0         \$0           Travel         \$0         \$0         \$0           Computer Services         \$0         \$0         \$0           Nursing School Development         \$0         \$0         \$4,750         \$4,750           Nursing School Development         \$0         \$0         \$0,750         \$4,750         \$4,750           Administrative and Professional         \$0	Administrative and Professional				\$0				\$0
Teaching Associates         \$0         \$0           Classified Salaries         \$0         \$0           Wages         \$0         \$0           Maintenance and Operation         \$0         \$4,750         \$4,750           Equipment         \$0         \$0         \$0           Travel         \$0         \$0         \$0           Computer Services         \$0         \$0         \$0           Nursing School Development N1011-14001         \$0         \$0         \$0         \$4,750         \$4,750           Administrative and Professional         \$0         \$0         \$0         \$0         \$0           Faculty Salaries         \$0	Faculty Salaries				\$0				\$0
Classified Salaries         \$0         \$0           Wages         \$0         \$0           Maintenance and Operation         \$0         \$4,750         \$4,750           Equipment         \$0         \$0         \$0           Travel         \$0         \$0         \$0           Computer Services         \$0         \$0         \$0           Nursing School Development         \$0         \$0         \$4,750           Nursing School Development N1011-14001         \$0         \$0         \$4,750           Administrative and Professional         \$0         \$0         \$0           Faculty Salaries         \$0         \$0         \$0           Teaching Salaries / Summer Session         \$0         \$0         \$0	Teaching Salaries / Summer Session		*		\$0				\$0
Wages         \$0         \$0           Maintenance and Operation         \$0         \$4,750         \$4,750           Equipment         \$0         \$0           Travel         \$0         \$0           Computer Services         \$0         \$0           Nursing School Development         \$0         \$0         \$0,0000         \$0         \$4,750         \$4,750           Nursing School Development         N1011-14001         \$0 <td< td=""><td>Teaching Associates</td><td></td><td></td><td></td><td>\$0</td><td></td><td></td><td></td><td>\$0</td></td<>	Teaching Associates				\$0				\$0
Maintenance and Operation       \$0       \$4,750       \$4,750         Equipment       \$0       \$0         Travel       \$0       \$0         Computer Services       \$0       \$0       \$0         Nursing School Development       \$0       \$0       \$0       \$0,750         Nursing School Development N1011-14001       \$0        \$0 <t< td=""><td>Classified Salaries</td><td></td><td></td><td></td><td>\$0</td><td></td><td></td><td></td><td>\$0</td></t<>	Classified Salaries				\$0				\$0
Equipment         \$0         \$0           Travel         \$0         \$0           Computer Services         \$0         \$0           0.0000         \$0         \$0         \$0         \$0         \$4,750           Nursing School Development N1011-14001         \$0         \$0         \$4,75	Wages				\$0	1			\$0
Equipment         \$0         \$0           Travel         \$0         \$0           Computer Services         \$0         \$0           0.0000         \$0         \$0         \$0         \$0         \$4,750           Nursing School Development N1011-14001         \$0         \$0         \$4,75	Maintenance and Operation				\$0			\$4,750	\$4,750
Computer Services         \$0         \$0         \$0         \$0         \$0         \$4,750					\$0				\$0
Nursing School Development N1011-14001  Administrative and Professional Faculty Salaries / Summer Session  Teaching Salaries / Summer Session  \$0 \$0 \$0 \$0 \$0	Travel				\$0				\$0
Nursing School Development N1011-14001  Administrative and Professional Faculty Salaries / Summer Session  Teaching Salaries / Summer Session  \$0 \$0 \$0 \$0 \$0	Computer Services				\$0				\$0
Nursing School Development N1011-14001 Administrative and Professional Faculty Salaries / Summer Session  N1011-14001 S0 S0 S0 S0 S0 S0 S0 S0 S0		0.0000	\$0	\$0	\$0	0.0000	\$0	\$4,750	\$4,750
N1011-14001 Administrative and Professional \$0 \$0 Faculty Salaries \$0 \$0 Teaching Salaries / Summer Session \$0 \$0	Nursing School Development								
Faculty Salaries \$0 \$0 Teaching Salaries / Summer Session \$0 \$0									
Teaching Salaries / Summer Session \$0	Administrative and Professional				\$0				\$0
Teaching Salaries / Summer Session \$0	Faculty Salaries				\$0				\$0
					\$0				\$0
	Teaching Associates				\$0		,		\$0
Classified Salaries \$0									\$0
Wages \$0									\$0
Maintenance and Operation \$0 \$17,000								\$17,000	\$17,000
Equipment \$0									
Travel \$0 \$2,000 \$2,000	• •				•			\$2,000	\$2,000
Computer Services \$0 \$0									
0.0000 \$0 \$0 0.0000 \$0 \$19,000 \$19,000	<del></del>	0.0000	\$0	\$0	\$0	0.0000	\$0	\$19,000	\$19,000

INSTRUCTION AND ACADEMIC SUPPORT NURSING SCHOOL		2012	2-2013	2013-2014				
Appropriation Items	FTE	Salaries & Wages	Other Expenses	Total	FTE	Salaries & Wages	Other Expenses	Total
Nursing School Clinical Enterprises								
N1012-14001								
Administrative and Professional				\$0				\$0
Faculty Salaries				\$0				\$0
Teaching Salaries / Summer Session				\$0				\$0
Teaching Associates				\$0				\$0
Classified Salaries				\$0				\$0
Wages				\$0				\$0
Maintenance and Operation				\$0			\$2,850	\$2,850
Equipment				\$0				\$0
Travel				\$0				\$0
Computer Services				\$0				\$0
	0.0000	\$0	\$0	\$0	0.0000	\$0	\$2,850	\$2,850
HRCSM - Hith Rest & Care Sys Mgmt N1200-106261-14001								
Administrative and Professional	1.0000	\$55,576		\$55,576	1.0000	\$60,999		\$60,999
Faculty Salaries	18.2300	\$1,343,413		\$1,343,413	18.9342	\$1,262,613		\$1,262,613
Teaching Salaries / Summer Session				\$0			:	\$0
Teaching Associates		`		\$0				\$0
Classified Salaries	3.2500	\$114,201		\$114,201	3.3500	\$126,315		\$126,315
Wages				\$0				\$0
Maintenance and Operation			\$5	\$5				\$0
Equipment				\$0				\$0
Travel				· \$0	•			\$0
Computer Services				\$0				\$0
·	22.4800	\$1,513,190	\$5	\$1,513,195	23.2842	\$1,449,927	\$0	\$1,449,927
FCHS - Family & Community HS N1300-106267-14001								
Administrative and Professional	1.0000	\$48,927		\$48,927	1.0000	\$59,199		\$59,199
Faculty Salaries	36.5800	\$2,725,217		\$2,725,217	33.4300	\$2,597,780		\$2,597,780
Teaching Salaries / Summer Session		. , ,		\$0		, , ,		\$0
Teaching Associates				\$0				\$0
Classified Salaries	3.0000	\$91,911		\$91,911	3.0000	\$91,911		\$91,911
Wages		\$187,277		\$187,277		, ,		\$0
Maintenance and Operation		. ,	\$10,288	\$10,288			\$23,510	\$23,510
Equipment			, ,	\$0			• •	\$0
Travel				\$0				\$0
Computer Services				\$0				\$0
,	40.5800	\$3,053,332	\$10,288	\$3,063,620	37.4300	\$2,748,890	\$23,510	\$2,772,400

INSTRUCTION AND ACADEMIC SUPPORT NURSING SCHOOL	· 	201	2-2013	<del></del>	2013-2014			
NUNSING SCHOOL		Salaries	Other			Salaries	Other	
Appropriation Items	FTE	& Wages	Expenses	Total	FTE	& Wages	Expenses	Total
Unallocated - Merit Reserve		,						
N1013-106280-14001								
Administrative and Professional	0.0000	\$0		\$0	0.0000	\$0		\$0
Faculty Salaries	0.0000	\$0		. \$0	0.0000	\$0		\$0
Teaching Salaries / Summer Session	0.0000	\$0		\$0	0.0000	\$0		\$0
Classified Salaries	0.0000	\$0		\$0	0.0000	\$0		\$0
Maintenance and Operation		, -	\$0			**	\$0	
·	0.0000	\$0	\$0	\$0 \$0	0.0000	\$0	\$0	\$0 \$0
Unallocated				,		* -	**	**
N1013-106282-14001				•				
Administrative and Professional	0.0000	\$0		\$0	0.0000	\$0		\$0
Faculty Salaries	0.0000	\$0		\$0	0.0000	\$0		\$0
Classified Salaries	0.0000	\$0		\$0	0.0000	\$33,143	\$0	\$33,143
Maintenance and Operation		,	\$0	\$0			\$0	\$0
	0.0000	\$0	\$0	\$0	0.0000	\$33,143	\$0	\$33,143
Nursing School Merit Increase		*-	• -				•	, ,
N1013-106281-14001								
Administrative and Professional				\$0				\$0
Faculty Salaries				\$0				\$0
Classified Salaries		\$0		\$0		\$0		\$0
Wages		\$0	\$0	\$0		\$0	\$0	\$0
	0.0000	\$0	\$0	\$0	0.0000	\$0	\$0	\$0
TOTAL NURSING SCHOOL								
Administrative and Professional	8.0000	\$ 941,051	\$ -	\$941,051	8.0848	\$ 1,056,209	\$ -	\$1,056,209
Faculty Salaries	54.8100	\$ 4,068,630	\$ -	\$4,068,630	52.3642	\$ 4,020,278	\$ -	\$4,020,278
Teaching Salaries / Summer Session	-	\$0	\$0	\$0	-	\$0	\$0	\$0
Teaching Associates	-	\$0	\$0	\$0	-	\$0	\$0	\$0
Classified Salaries	19.4100	\$732,235	\$0	\$732,235	21.3200	\$895,928	\$0	\$895,928
Wages, Hazardous Duty Pay, and Longevity	-	\$289,277	\$0	\$289,277	-	\$0	\$0	\$0
Maintenance and Operation		\$0	\$307,398	\$307,398		\$0	\$232,245	\$232,245
Equipment		\$0	\$0	\$0		\$0	\$0	\$0
Travel		\$0	\$11,800	\$11,800		\$0	\$45,500	\$45,500
Computer Services		\$0	\$0	\$0_		\$0	\$0	\$0
·	82.2200	\$6,031,193	\$319,198	\$6,350,391	81.7690	\$5,972,415	\$277,745	\$6,250,160

## EDUCATIONAL AND GENERAL FUNDS

INSTRUCTION AND ACADEMIC SUPPORT LIBRARY		20	12-2013		2013-2014			
Appropriation Items	FTE	Salaries & Wages	Other Expenses	Total	FTE	Salaries & Wages	Other Expenses	Total
Library								
T6100-106332-14001								
Administrative and Professional	12.8300	\$827,380		\$827.380	10,6580	\$675,154		\$675,154
Classified Salaries	19.0100	\$590,645		\$590,645	15.8700	\$449,588		\$449,588
Maintenance and Operation			\$42,021	\$42,021			\$718,097	\$718,097
Books, Serials and Bindings			\$750,893	\$750,893				\$0
	31.8400	\$1,418,025	\$792,914	\$2,210,939	26.5280	\$1,124,742	\$718,097	\$1,842,839

TOTAL LIBRARY

INSTRUCTION AND ACADEMIC SUPPORT ORGANIZED ACTIVITIES RELATED TO INSTRUCTION		201:	2-2013		2013-2014			
Appropriation Items	FTE	Salaries & Wages	Other Expenses	Total	FTE	Salaries & Wages	Other Expenses	Total
Academic Center for Excellence in Teaching								
H1002-125464-14001								
Administrative and Professional	4.5800	\$360,896		\$360,896				\$0
Classified Salaries	1.7000	\$57,400		\$57,400				\$0
Wages				\$0				\$0
Maintenance and Operation				\$0				\$0
Equipment			\$0	\$0				\$0
Travel			\$0	\$0				\$0
Computer Services				\$0				
· •	6.2800	\$418,296	\$0	\$418,296	0.0000	\$0	\$0	\$0 \$0
MD/PhD Program		, ,		*,		**	<b>4</b> 5	44
G1000-120804-14001/G1003-154462-14001								
Administrative and Professional	0.0000	\$0		\$0	0.1500	\$33,579		\$33,579
Faculty Salaries	0.1000	\$18,636		\$18,636	0.1000	ψ00,575		\$0
Teaching Assistants	1.0000	\$7,936		\$7,936	1.0000	\$7,936		\$7,936
Classified Salaries	1.0000	\$39,500		\$39,500	1.0000	\$35,775		\$35,775
Wages	1.0000	φ39,300		\$09,500 \$0	1.0000	φου,775		\$05,775
Maintenance and Operation			\$68,977	•			\$41,698	· · · · · · · · · · · · · · · · · · ·
•				\$68,977			\$41,090	\$41,698
Equipment			\$0	\$0			440.000	\$0
Travel			\$0	\$0			\$10,000	\$10,000
Computer Services				\$0				\$0
	2.1000	\$66,072	\$68,977	\$135,049	2.1500	\$77,290	\$51,698	\$128,988
Laboratory Animal Resources								
B6400-106288-14001								
Administrative and Professional	1.3900	\$167,004		\$167,004	1.0000	\$110,000		\$110,000
Classified Salaries	2.4600	\$97,518		\$97,518	2.6273	\$141,295		\$141,295
Wages		\$0		\$0				\$0
Maintenance and Operation			\$0	\$0				\$0
Equipment			\$0	\$0				\$0
Travel			\$0	\$0				\$0
Computer Services			7.0	\$0				\$0
	3.8500	\$264,522	\$0	\$264,522	3.6273	\$251,295	\$0	\$251,295

INSTRUCTION AND ACADEMIC SUPPORT ORGANIZED ACTIVITIES RELATED TO INSTRUCTION		2012	2-2013		2013-2014			
Appropriation Items	FTE	Salaries & Wages	Other Expenses	Total	FTE	Salaries & Wages	Other Expenses	Total
Integrated Management Information Systems T5700-106310-14001/129927							,	
Administrative and Professional	1.0000	\$116,007		\$116,007	1.0000	\$116,007		\$116,007
Classified Salaries	24.9200	\$1,846,569		\$1,846,569	24.0000	\$1,800,023		\$1,800,023
Wages				\$0				\$0
Maintenance and Operation			\$840,000	\$840,000			\$799,999	\$799,999
Equipment				\$0				\$0
Travel				\$0			\$26,000	\$26,000
Computer Services				\$0				\$0
	25.9200	\$1,962,576	\$840,000	\$2,802,576	25.0000	\$1,916,030	\$825,999	\$2,742,029
Computing Resources T5800-106312-14001								
Administrative and Professional	0.0000	\$0		\$0	0.0000	\$0		\$0
Classified Salaries	0.0000	\$0		\$0	0.0000	\$0		\$0
Wages				\$0				\$0
Maintenance and Operation		\$0	\$0	\$0		\$O·	\$0	\$0
Equipment				\$0				\$0
Travel				\$0				\$0
Computer Services				\$0				\$0
<del>-</del>	0.0000	\$0	\$0	\$0	0.0000	\$0	\$0	\$0
Information Security & Assurance T6400-125137-14001								
Administrative and Professional	1.0000	\$97,902		\$97,902				\$0
Classified Salaries	5.5000	\$344,816		\$344,816	7.5450	\$385,791		\$385,791
Wages				\$0				\$0
Maintenance and Operation			\$48,000	\$48,000			\$40,200	\$40,200
Equipment				\$0				\$0
Travel				\$0			\$2,000	\$2,000
Computer Services				\$0				\$0
	6.5000	\$442,718	\$48,000	\$490,718	7.5450	\$385,791	\$42,200	\$427,991
Academic Technology Services T6500-125139-14001								
Administrative and Professional	5.2500	\$498,297		\$498,297				\$0
Classified Salaries	21.6800	\$950,671		\$950,671				\$0
Wages				\$0				\$0
Maintenance and Operation			\$195,162	\$195,162				\$0
Equipment				\$0				\$0
Travel				\$0			•	\$0
Computer Services				\$0				\$0
	26.9300	\$1,448,968	\$195,162	\$1,644,130	0.0000	\$0	\$0	\$0

INSTRUCTION AND ACADEMIC SUPPORT ORGANIZED ACTIVITIES RELATED TO INSTRUCTION		201	2-2013		2013-2014				
Appropriation Items	FTE	Salaries & Wages	Other Expenses	Total	FTE	Salaries & Wages	Other Expenses	Total	
IMS Billing Office									
T6501-151390-14001									
Administrative and Professional	0.0000	\$0		\$0				\$0	
Classified Salaries	5.0000	\$188,520		\$188,520				\$0	
Wages		\$0		\$0				\$0	
Maintenance and Operation			\$8,500	\$8,500				\$0	
Equipment				\$0				\$0	
Travel				\$0			•	\$0	
Computer Services			\$0	\$0				\$0	
	5.0000	\$188,520	\$8,500	\$197,020	0.0000	\$0	\$0	\$0 \$0	
Systems & Network Operations T6600-125135-14001									
Administrative and Professional	3.0000	\$325,499		\$325,499	1.0000	\$115,703		\$115,703	
Classified Salaries	24.0000	\$1,301,781		\$1,301,781	26.0570	\$1,521,772		\$1,521,772	
Wages				\$0				\$0	
Maintenance and Operation			\$43,000	\$43,000			\$29,346	\$29,346	
Equipment .				\$0				\$0	
Travel			\$10,000	\$10,000			\$14,000	\$14,000	
Computer Services			. ,	\$0				\$0	
•	27.0000	\$1,627,280	\$53,000	\$1,680,280	27.0570	\$1,637,475	\$43,346	\$1,680,821	
Information Management Client Support Services T6700-125138-14001									
Administrative and Professional	0.5000	\$79,511		\$79,511				\$0	
Classified Salaries	12.9600	\$523,096		\$523,096	7.6500	\$340,965		\$340,965	
Wages				\$0				\$0	
Maintenance and Operation			\$40,500	\$40,500				\$0	
Equipment				\$0				\$0	
Travel				\$0				\$0	
Computer Services				\$0				\$0	
•	13.4600	\$602,607	\$40,500	\$643,107	7.6500	\$340,965	\$0	\$340,965	
IMS Project Management Office T6800-151388-14001									
Administrative and Professional	0.0000	\$0		\$0				\$0	
Classified Salaries	5.2800	\$463,806		\$463,806	7.0000	\$630,744		\$630,744	
Wages		\$0		\$0				\$0	
Maintenance and Operation		,	\$28,000	\$28,000			\$18,700	\$18,700	
Equipment			• •	\$0				\$0	
Travel				\$0			\$6,500	\$6,500	
Computer Services			\$0	\$0				\$0	
, , , , , , , , , , , , , , , , , , ,	5.2800	\$463,806	\$28,000	\$491,806	7.0000	\$630,744	\$25,200	\$655,944	

INSTRUCTION AND ACADEMIC SUPPORT		201	2-2013	· Marie	2013-2014			
ORGANIZED ACTIVITIES RELATED TO INSTRUCTION  Appropriation Items	FTE	Salaries & Wages	Other Expenses	Total	FTE	Salaries & Wages	Other Expenses	Total
Office of Sponsored Programs								
B5430-113708-14001								
Administrative and Professional	0.0000	\$0		\$0				\$0
Classified Salaries	5.0000	\$217,476		\$217,476	5.0000	\$231,163		\$231,163
Wages				\$0				\$0
Maintenance and Operation			\$0	\$0				\$0
Equipment				\$0		•		\$0
Travel				\$0				\$0
Computer Services				<b>\$</b> 0				\$0
	5.0000	\$217,476	\$0	\$217,476	5.0000	\$231,163	\$0	\$231,163
Creative Media Services								
T5500-154424-14001								
Administrative and Professional				\$0	1.0000	\$95,013		\$95,013
Classified Salaries				\$0	4.1250	\$235,618		\$235,618
Wages				\$0				\$0
Maintenance and Operation				\$0			\$25,291	\$25,291
Equipment				\$0				\$0
Travel				\$0			\$8,000	\$8,000
Computer Services								\$0
	0.0000	\$0	\$0	<u>\$0</u> \$0	5.1250	\$330,631	\$33,291	\$363,922
Academic & Business Technology Solutions			•					
T6000-154426-14001								
Administrative and Professional				\$0	1.0000	\$183,999		\$183,999
Classified Salaries				\$0	2.0000	\$140,083		\$140,083
Wages				\$0				\$0
Maintenance and Operation				\$0			\$234,672	\$234,672
Equipment				\$0				\$0
Travel				\$0			\$10,000	\$10,000
Computer Services				\$0				\$0
·	0.0000	\$0	\$0	<u>\$0</u> \$0	3.0000	\$324,082	\$244,672	\$568,754
Web Initiatives								
T5800-154427-14001								
Administrative and Professional				\$0.	3.0000	\$192,948		\$192,948
Classified Salaries				\$0	5.1204	\$209,454		\$209,454
Wages				\$0		\$24,571		\$24,571
Maintenance and Operation				\$0			\$22,822	\$22,822
Equipment				\$0				\$0
Travel				\$0			\$3,817	\$3,817
Computer Services				\$0				\$0
	0.0000	\$0	\$0	\$0	8.1204	\$426,973	\$26,639	\$453,612

INSTRUCTION AND ACADEMIC SUPPORT	2012-2013				2013-2014			
ORGANIZED ACTIVITIES RELATED TO INSTRUCTION  Appropriation Items	FTE	Salaries & Wages	Other Expenses	Total	FTE	Salaries & Wages	Other Expenses	Total
Technology Solutions Group								
T7000-154430-14001								
Administrative and Professional				\$0	1.0000	\$189,999		\$189,999
Classified Salaries				\$0	2.0000	\$57,411		\$57,411
Wages				\$0				\$0
Maintenance and Operation				\$0			\$11,100	\$11,100
Travel				\$0				\$0
Computer Services	0.0000		**************************************	\$0		#0.47.446		\$0
Online & Blended Learning	0.0000	\$0	\$0	\$0	3.0000	\$247,410	\$11,100	\$258,510
T5400-114054-14001								
Administrative and Professional				\$0	4.0000	\$270,505		\$270,505
Classified Salaries				\$0 \$0	4.0000	\$202,016		\$202,016
Wages				\$0 \$0	4.0000	φ202,010		\$202,016
Maintenance and Operation				\$0 \$0			\$16,000	\$16,000
Equipment				\$0			Ψ10,000	\$0
Travel				\$0				\$O
Computer Services				\$0				\$0
	0.0000	\$0	\$0	\$0	8.0000	\$472,521	\$16,000	\$488,521
Campus Technology & Innovations T5600-106309-14001		***	,	**	2,,,,,	<b>*</b> // <b>-</b> , <b>-</b> -	<b>\$15,555</b>	<b>4</b> 133,521
Administrative and Professional				\$0	0.0000	\$0		\$0
Classified Salaries				\$0	6.5000	\$256,834		\$256,834
Wages				\$0				\$0
Maintenance and Operation				\$0			\$29,000	\$29,000
Equipment				\$0				\$0
Travel				\$0			\$1,000	\$1,000
Computer Services				\$0 \$0				<u>\$0</u>
	0.0000	\$0	\$0	\$0	6.5000	\$256,834	\$30,000	\$286,834
TOTAL ORGANIZED ACTIVITIES  **								
Administrative and Professional	16.7200	\$1,645,116	\$0	\$1,645,116	13.1500	\$1,307,753	\$0	\$1,307,753
Faculty Salaries	0.1000	\$18,636	\$0	\$18,636	0.0000	\$0	\$0	\$0
Teaching Assistants	1.0000	\$7,936	\$0	\$7,936	1.0000	\$7,936	\$0	\$7,936
	109.5000	\$6,031,153	\$0	\$6,031,153	104.6247	\$6,188,944	\$0	\$6,188,944
Wages, Hazardous Duty Pay, and Longevity		\$0	\$0	\$0		\$24,571	\$0	\$24,571
Maintenance and Operation		\$0	\$1,272,139	\$1,272,139		\$0	\$1,268,828	\$1,268,828
Equipment		\$0	\$0	\$0		\$0	\$0	\$0
Travel		\$0	\$10,000	\$10,000		\$0	\$81,317	\$81,317
Computer Services		\$0	\$0	\$0		\$0	\$0	\$0
	127.3200	\$7,702,841	\$1,282,139	\$8,984,980	118.7747	\$7,529,204	\$1,350,145	\$8,879,349

INSTRUCTION AND ACADEMIC SUPPORT SPECIAL ITEMS - INSTRUCTIONAL SUPPORT		201:	2-2013			201	3-2014	
Appropriation Items	FTE	Salaries & Wages	Other Expenses	Total	FTE	Salaries & Wages	Other Expenses	Total
RAHC STBI - Lower Rio Grande Valley								
14102								
Administrative and Professional	1.0300	\$59,294		\$59,294				\$0
Faculty Salaries	0.0000	\$0		\$0				\$0
Teaching Assistants				\$0				\$0
Classified Salaries	5.4800	\$219,887		\$219,887				\$0
Wages		\$0	4 a	\$0				\$0
Maintenance and Operation			\$363,100	\$363,100				\$0
Equipment				\$0				\$0
Travel		\$0		\$0				\$0
Computer Services				\$0				\$0
	6.5100	\$279,181	\$363,100	\$642,281	0.0000	\$0	\$0	\$0 \$0
RAHC STBI - Corpus Christi/Costal Bend Area 14105								
Administrative and Professional	0.5400	\$55,002		\$55,002				\$0
Faculty Salaries	0.1500	\$16,624		\$16,624				\$0
Classified Salaries	0.1000	\$2,973		\$2,973				\$0
Wages				\$0				\$0
Maintenance and Operation			\$31,624	\$31,624				\$0
Equipment				\$0				\$0
Travel				\$0				\$0
Computer Services				\$0				\$0
·	0.7900	\$74,599	\$31,624	\$106,223	0.0000	\$0	\$0	\$0
Regional Academic Health Center (RAHC) 14108 / 14208/14308								
General Account				\$0				\$0
Administrative and Professional	8.3700	\$1,287,613		\$1,287,613	11.3470	\$1,483,784		\$1,483,784
Faculty Salaries	16.1800	\$1,790,729		\$1,790,729	14.5137	\$1,976,834		\$1,976,834
Teaching Assistants	4.0000	\$143,645		\$143,645	3,0000	\$111,000		\$111,000
Classified Salaries	56.4300	\$1,928,196		\$1,928,196	57.9586	\$2,138,241		\$2,138,241
Wages		\$62,684		\$62,684		\$217,384		\$217,384
Maintenance and Operation		40-,-0	\$3,332,390	\$3,332,390		<del>+-</del> ,	\$8,258,015	\$8,258,015
Purchased Utilities			\$1,000,000	\$1,000,000			\$1,000,000	\$1,000,000
Equipment			Ţ.,000,000	\$0			\$7,499	\$7,499
Travel			\$2,500	\$2,500			\$103,504	\$103,504
Computer Services			42,000	\$0			, 4.55,531	\$0
Comparer Corrido	84.9800	\$5,212,867	\$4,334,890	\$9,547,757	86.8193	\$5,927,243	\$9,369,018	\$15,296,261
	5	<b>40,,00</b> ,	\$ .,cc .,cc	~~,~ · · · · · ·		, -, · , - · •	,,	, ,

INSTRUCTION AND ACADEMIC SUPPORT		201	2-2013		2013-2014				
SPECIAL ITEMS - INSTRUCTIONAL SUPPORT		Salaries	Other			Salaries	Other		
Appropriation Items	FTE	& Wages	Expenses	Total	FTE	& Wages	Expenses	Total	
Laredo STBI - Middle Rio Grande Valley									
14103									
Administrative and Professional	0.9800	\$98,577		\$98,577				\$0	
Faculty Salaries	2.2000	\$183,877		\$183,877				\$0	
Teaching Assistants				\$0				\$0	
Classified Salaries	3.4400	\$108,975		\$108,975				\$0	
Wages		\$85		\$85				\$0	
Maintenance and Operation		*	\$334,872	\$334,872				\$0	
Equipment				\$0				\$0	
Travel			\$2,000	\$2,000				\$0	
Computer Services			<del>+-</del> ,	\$0				\$0	
· · · <b>-</b> · · · · · · · · · · · · · · · · · · ·	6.6200	\$391,514	\$336,872	\$728,386	0.0000	\$0	\$0	\$0	
Laredo STBI - Winter Garden Region		4-5-1,	<b>4200,0. 2</b>	<b>4</b> . <b>2</b> 0,000	0.000	**	40	Ψ.	
14104									
Administrative and Professional	0.9800	\$61,961		\$61,961				\$0	
Faculty Salaries	0.0000	Ψ01,001		\$0				\$0	
Classified Salaries				\$0				\$0	
Wages				ΨΟ				ΨΟ	
Maintenance and Operation			\$26,060	\$26,060				\$0	
Equipment			φ20,000	Ψ20,000				ΨΟ	
Travel									
Computer Services									
Computer Services	0.9800	\$61,961	\$26,060	\$88,021	0.0000	\$0	\$0	\$0	
Laredo STBI - South Central Texas Region	0.9600	φ01,901	\$20,000	\$00,021	, 0.0000	φυ	ΨΟ	ΨΟ	
14110									
Administrative and Professional	0.0000	\$0		\$0	0.0000	\$0		\$0	
Faculty Salaries	0.0000	\$0		\$0	0.0000	\$0		\$0	
Classified Salaries	0.0000	\$0		\$0	0.0000	\$0		\$0	
Wages									
Maintenance and Operation			\$0	\$0			\$0	\$0	
Equipment									
Travel									
Computer Services									
<del></del>	0.0000	\$0	\$0	\$0	0.0000	\$0	\$0	\$0	

INSTRUCTION AND ACADEMIC SUPPORT		201	2-2013		2013-2014				
SPECIAL ITEMS - INSTRUCTIONAL SUPPORT  Appropriation Items	FTE	Salaries & Wages	Other Expenses	Total	FTE	Salaries & Wages	Other Expenses	Total	
Laredo Extension Campus (LEC)									
14107			,						
General Account				\$0		· ·	9	\$0	
Administrative and Professional	1.4600	\$193,461		\$193,461	4,1108	\$501,059		\$501.059	
Faculty Salaries	6.5700	\$648,078		\$648,078	9.1248	\$1,097,405		\$1,097,405	
Teaching Assistants	4.3900	\$130,507		\$130,507	3.2373	\$100,499		\$100,499	
Classified Salaries	25.4700	\$927,820		\$927,820	36.0538	\$1,337,523		\$1,337,523	
Wages		. , -		\$0		\$33,365		\$33,365	
Maintenance and Operation			\$1,006,092	\$1,006,092		,,,,,,,,,,,,,,,,,,,,,,,,,,,,,,,,,,,,,,,	\$563,750	\$563,750	
Purchased Utilities			\$500,000	\$500,000			\$500,000	\$500,000	
Equipment			\$324	\$324			\$4,913	\$4,913	
Travel			\$600	\$600			\$84,775	\$84,775	
Computer Services			\$0	\$0			ψο 1,7.7 ο	\$0	
	37.8900	\$1,899,866	\$1,507,016	\$3,406,882	52.5267	\$3,069,851	\$1,153,438	\$4,223,289	
TOTAL SPECIAL ITEMS - INSTRUCTIONAL SUPPORT									
** General Account/Sub-Grant Direct		\$0	\$0	\$0		\$0	\$0	\$0	
Administrative and Professional	13.360 <sup>-</sup>	\$1,755,908	\$0	\$1,755,908	15.458	\$1,984,843	\$0 \$0	\$1,984,843	
Faculty Salaries	25.100	\$2,639,308	\$0	\$2,639,308	23.639	\$3,074,239	\$0	\$3,074,239	
Teaching Assistants	8.390	\$274,152	\$0	\$274,152	6.237	\$211,499	\$0	\$211,499	
Classified Salaries	90.920	\$3,187,851	\$0	\$3,187,851	94.012	\$3,475,764	\$0	\$3,475,764	
Wages, Hazardous Duty Pay, and Longevity	-	\$62,769	\$0	\$62,769	-	\$250,749	\$0	\$250,749	
Maintenance and Operation		\$0	\$5,094,138	\$5,094,138		\$0	\$8.821.765	\$8,821,765	
Purchased Utilities		\$0	\$1,500,000	\$1,500,000		\$0	\$1,500,000	\$1,500,000	
Equipment		\$0	\$324	\$324		\$0	\$12,412	\$12,412	
Travel		\$0	\$5,100	\$5,100		\$0 \$0	\$188,279	\$188,279	
Computer Services		\$0	\$0	\$0		\$0	\$0	\$0	
	137,7700	\$7,919,988	\$6.599.562	\$14,519,550	139.3460	\$8,997,094	\$10,522,456	\$19,519,550	

INSTRUCTION AND ACADEMIC SUPPORT SPECIAL ITEMS - INSTRUCTIONAL SUPPORT		2012	2-2013		2013-2014					
Appropriation Items	FTE	Salaries & Wages	Other Expenses	Total	FTE	Salaries & Wages	Other Expenses	Total		
TOTAL - INSTRUCTION & ACADEMIC SUPPORT										
General Account/Sub-Grant Direct	-	\$0	\$0	\$0	-	\$0	\$0	\$0		
Special Projects	•	\$0	\$0	\$0	-	\$0	\$0	\$0		
Administrative and Professional	122.9600	\$13,108,321	\$0	\$13,108,321	115.1069	\$12,763,649	\$0	\$12,763,649		
Faculty Salaries	433.2500	\$51,614,018	\$0	\$51,614,018	398.4749	\$48,615,455	\$0	\$48,615,455		
Teaching Salaries Summer Session	-	\$0	\$0	\$0	-	\$0	\$0	\$0		
Teaching Assistants	40.8500	\$1,551,224	\$0	\$1,551,224	31.9440	\$1,433,351	\$0	\$1,433,351		
Teaching Associates	-	\$0	\$0	\$0	-	\$0	\$0	\$0		
Classified Salaries	670.5600	\$26,606,915	\$0	\$26,606,915	676.9062	\$28,691,762	\$0	\$28,691,762		
Wages, Hazardous Duty Pay, and Longevity	-	\$416,403	\$0	\$416,403	-	\$1,557,221	\$0	\$1,557,221		
Maintenance and Operation	-	\$0	\$10,891,302	\$10,891,302	-	\$0	\$12,675,789	\$12,675,789		
Purchased Utilities	-	\$0	\$1,500,000	\$1,500,000	-	\$0	\$1,500,000	\$1,500,000		
Equipment	-	\$0	\$324	\$324	-	\$0	\$12,412	\$12,412		
Travel	- *	\$0	\$26,900	\$26,900	-	\$0	\$371,296	\$371,296		
Computer Services	-	\$0	\$0	\$0	-	\$0	\$0	\$0		
Books, Serials and Bindings	-	\$0	\$750,893	\$750,893	•	\$0	\$0	\$0		
TOTAL INSTRUCTION & ACADEMIC SUPPORT	1267.620	\$93,296,881	\$13,169,419	\$106,466,300	1222.4320	\$93,061,438	\$14,559,497	\$107,620,935		
							· 3			

RESEARCH RESEARCH ENHANCEMENT		201	2-2013			201	3-2014	
Appropriation Items	FTE	Salaries & Wages	Other Expenses	Total	FTE	Salaries & Wages	Other Expenses	Total
Institute of Biotechnology								
G2200-106369-14001		•						
Special Projects				\$0				\$0
Administrative and Professional	1.0000	\$60,804		\$60,804	1.0000	\$60,804		\$60,804
Faculty Salaries	6.2800	\$917,649		\$917,649	6.5830	\$978,410		\$978,410
Teaching Assistants	0.5000	\$26,000		\$26,000				\$0
Classified Salaries	3.7000	\$150,787		\$150,787	3.7000	\$150,788		\$150,788
Wages				\$0				\$0
Maintenance and Operation				\$0				\$0
Equipment				\$0				\$0
Travel			\$0	\$0				\$0
Computer Services				\$0				\$0
	11.4800	\$1,155,240	\$0	\$1,155,240	11.2830	\$1,190,002	\$0	\$1,190,002
Research Imaging Institute M4602-106373-14001						,		
Special Projects			\$0	\$0				\$0
Administrative and Professional	0.9200	\$158,962		\$158,962	0.3500	\$80,175		\$80,175
Faculty Salaries	1.7800	\$186,591		\$186,591	3.5998	\$315,395		\$315,395
Professional Faculty				\$0				\$0
Teaching Assistants				\$0				\$0
Classified Salaries	12.3600	\$470,420		\$470,420	8.6250	\$411,848		\$411,848
Wages		•		\$0				\$0
Maintenance and Operation			\$27	\$27			\$2	\$2
Equipment			\$0	\$0				\$0
Travel			\$0	\$0				\$0
Computer Services				\$0			-	\$0
·	15.0600	\$815,973	\$27	\$816,000	12.5748	\$807,418	\$2	\$807,420
Barshop Institute for Longevity and Aging Studies G2300-117646-14001		. ,		. ,			.*	, , , , , , , , , , , , , , , , , , , ,
Administrative and Professional	0.6200	\$55,005		\$55.005	0.9430	\$88,170		\$88,170
Faculty Salaries	_			\$0	- · · · <del>-</del>	• •		\$0
Classified Salaries	7.8900	\$337,680		\$337,680	6.8700	\$284,880		\$284,880
Wages		•		\$0		•		\$0
Maintenance and Operation			\$0	\$0				\$0
Equipment			•	\$0				\$0
Travel				\$0				\$0
Computer Services				\$0				\$0
·	8.5100	\$392,685	\$0	\$392,685	7.8130	\$373,050	\$0	\$373,050

RESEARCH		2012	-2013			2013	3-2014	
RESEARCH ENHANCEMENT  Appropriation Items	FTE	Salaries & Wages	Other Expenses	Total	FTE	Salaries & Wages	Other Expenses	Total
Cancer Therapy Research Center								•
H4100-123875-14001								
Administrative and Professional				\$0				\$0
Faculty Salaries	0.1000	\$24,384		\$24,384	0.1000	\$24,383		\$24,383
Classified Salaries	5.0100	\$254,429		\$254,429	3.9980	\$218,840		\$218,840
Wages Maintenance and Operation			Φ0	\$0 ***				. \$0
•			\$0	\$0 \$0				\$0 \$0
Equipment Travel				\$0 \$0				\$0 \$0
Computer Services				\$0 \$0				\$0 \$0
Computer Services	5.1100	\$278,813	\$0	\$278,813	4.0980	\$243,223	\$0	\$243,223
Institute for Health Promotion and Research	5.1100	Ψ270,013	ΨΟ	φ270,013	4.0300	Ψ240,220	φυ	Ψ243,223
M4612-125496-14001						/		
Administrative and Professional				\$0	0.1000	\$8,000		\$8,000
Faculty Salaries	0.2500	\$23,127		\$23,127	0.0700	\$3,936		\$3,936
Classified Salaries	0.2000	7-0,1-1		\$0	5.0000	\$265,317		\$265,317
Wages				\$0		<del>+</del> ,		\$0
Maintenance and Operation			\$53,291	\$53,291			\$19,845	\$19,845
Equipment			*	\$0			• .,.	\$0
Travel				\$0				\$0
Computer Services				\$0				\$0
·	0.2500	\$23,127	\$53,291	\$76,418	5.1700	\$277,253	\$19,845	\$297,098
TOTAL RESEARCH ENHANCEMENT								
Special Projects		\$0	\$0	\$0		\$0	\$0	\$0
Administrative and Professional	2.5400	\$274,771	\$0	\$274,771	2.3930	\$237,149	\$0	\$237,149
Professional Faculty	0.0000	\$0	\$0	\$0	0.0000	\$0	\$0	\$0
Faculty Salaries	8.4100	\$1,151,751	\$0	\$1,151,751	10.3528	\$1,322,124	\$0	\$1,322,124
Teaching Assistants	0.5000	\$26,000	\$0	\$26,000	0.0000	\$0	\$0	\$0
Classified Salaries	28.9600	\$1,213,316	\$0	\$1,213,316	28.1930	\$1,331,673	\$0	\$1,331,673
Wages, Hazardous Duty Pay, and Longevity		\$0	\$0	\$0		\$0	\$0	\$0
Maintenance and Operation		\$0	\$53,318	\$53,318		\$0	\$19,847	\$19,847
Equipment		\$0	\$0	\$0		\$0	\$0	\$0
Travel		\$0	\$0	\$0		\$0	\$0	\$0
Computer Services		\$0	\$0	\$0		\$0	\$0 \$0	\$0 \$0
Unallocated		\$0	\$0	\$0		\$0	\$0	\$0
	40.4100	\$2,665,838	\$53,318	\$2,719,156	40.9388	\$2,890,946	\$19,847	\$2,910,793

RESEARCH SPECIAL ITEMS - RESEARCH		201:	2-2013			201	3-2014	
Appropriation Items	FTE	Salaries & Wages	Other Expenses	Total	FTE	Salaries & Wages	Other Expenses	Total
Mycobacterial-Mycology Research								
14212								
Special Projects				<b>\$</b> 0				\$0
Administrative and Professional				\$0				\$0
Faculty Salaries	1.0700	\$139,307	4	\$139,307	1.0400	\$138,759		\$138,759
Teaching Assistants	0.5000	\$4,400		\$4,400				\$0
Classified Salaries				\$0				\$0
Wages		\$11,558		\$11,558				\$0
Maintenance and Operation			\$20,997	\$20,997			\$28,689	\$28,689
Equipment				\$0				\$0
Travel				\$0				\$0
Computer Services				\$0				\$0
	1.5700	\$155,265	\$20,997	\$176,262	1.0400	\$138,759	\$28,689	\$167,448
Texas Advanced Research and Technology Z9001-106376-14001								· · · ·
General Account			\$0	<b>\$</b> 0			\$0	\$0
Administrative and Professional				\$0				\$0
Classified Salaries				\$0				\$0
Wages				\$0				\$0
Maintenance and Operation				\$0				\$0
Equipment				\$0				\$0
Travel				\$0				\$0
Computer Services				\$0				\$0
·	0.0000	\$0	\$0	\$0	0.0000	\$0	\$0	\$0

RESEARCH SPECIAL ITEMS - RESEARCH	***	201	2-2013		**********	201	3-2014	
Appropriation Items	FTE	Salaries & Wages	Other Expenses	Total	FTE	Salaries & Wages	Other Expenses	Total
San Antonio Life Sciences Institute (SALSI) 14214								
Administrative and Professional	0.0000	. \$0		\$0	0.0000	\$0		\$0
Faculty Salaries	0.0000	\$0		\$0	0.0000	\$0		\$0
Teaching Assistants	0.0000	\$0		\$0	0.0000	\$0		\$0
Classified Salaries	0.0000	\$0		\$0	0.0000	\$0		\$0
Wages		·		\$0		**		\$0
Maintenance and Operation			\$0	\$0			\$0	\$0
Equipment				\$0				\$0
Travel				\$0				\$0
Computer Services				\$0				\$0
	0.0000	\$0	\$0	\$0	0.0000	\$0	\$0	\$0
Barshop Institute for Aging Studies								
14215								
Administrative and Professional	0.0000	\$0		\$0	0.0000	\$0		\$0
Faculty Salaries	0.0000	\$0		\$0	0.0000	\$0		\$0
Teaching Assistants	0.0000	\$0		\$0	0.0000	\$0		\$0
Classified Salaries	0.0000	\$0		\$0	0.0000	\$0		\$0
Wages				\$0				\$0
Maintenance and Operation			\$0	\$0			\$2,000,000	\$2,000,000
Equipment				\$0				\$0
Travel				\$0				\$0
Computer Services				\$0				\$0
	0.0000	\$0	\$0	\$0	0.0000	\$0	\$2,000,000	\$2,000,000

RESEARCH		2012	2-2013			201	13-2014	
SPECIAL ITEMS - RESEARCH  Appropriation Items	FTE	Salaries & Wages	Other Expenses	Total	FTE	Salaries & Wages	Other Expenses	Total
TOTAL SPECIAL ITEMS - RESEARCH								
General Accounts	0.0000	\$0	. \$0	\$0	0.0000	\$0	\$0	\$0
Special Projects	0.0000	. \$0	\$0	\$0	0.0000	\$0	\$0	\$0
Administrative and Professional	0.0000	\$0	\$0	\$0	0.0000	\$0	\$0	\$0
Professional Faculty	0.0000	\$0	\$0	\$0	0.0000	\$0	\$0	\$0
Faculty Salaries	1.0700	\$139,307	\$0	\$139,307	1.0400	\$138,759	\$0	\$138,759
Teaching Assistants	0.5000	\$4,400	\$0	\$4,400	0.0000	\$0	\$0	\$0
Classified Salaries	0.0000	\$0	\$0	\$0	0,0000	\$0	\$0	\$0
Wages, Hazardous Duty Pay, and Longevity		\$11,558	\$0	\$11,558	5,555	\$0	\$0	\$0
Maintenance and Operation		\$0	\$20,997	\$20,997		\$0	\$2,028,689	\$2,028,689
Equipment		\$0	\$0	\$0		\$0	\$0	\$0
Travel		\$0	\$0	\$0		\$0	\$0	\$0
Computer Services		\$0	\$0	\$0		\$0	\$0	\$0
Unallocated		\$0	\$0	\$0		\$0	\$0	\$0
	1.5700	\$155,265	\$20,997	\$176,262	1.0400	\$138,759	\$2,028,689	\$2,167,448
TOTAL - RESEARCH								
General Accounts	0.0000	\$0	\$0	\$0	0.0000	\$0	\$0	\$0
Special Projects	0.0000	\$0	\$0	\$0	0.0000	\$0 \$0	\$0 \$0	\$0 \$0
Administrative and Professional	2.5400	\$274,771	. \$0	\$274,771	2.3930	\$237,149	\$0	\$237,149
Professional Faculty	0.0000	\$0	\$0	\$0	0.0000	\$0	\$0	\$0
Faculty Salaries	9.4800	\$1,291,058	\$0	\$1,291,058	11.3928	\$1,460,883	\$0	\$1,460,883
Teaching Assistants	1.0000	\$30,400	\$0	\$30,400	0.0000	\$0	\$0	\$0
Classified Salaries	28.9600	\$1,213,316	\$0	\$1,213,316	28.1930	\$1,331,673	\$0	\$1,331,673
Wages, Hazardous Duty Pay, and Longevity	0.0000	\$11,558	\$0	\$11,558	0.0000	\$0	\$0	\$0
Maintenance and Operation	0.0000	\$0	\$74,315	\$74,315	0.0000	\$0	\$2,048,536	\$2,048,536
Equipment	0.0000	\$0	\$0	\$0	0.0000	\$0	\$0	\$0
Travel	0.0000	- \$0	\$0	\$0	0.0000	\$0	\$0	\$0
Computer Services	0.0000	\$0	\$0	\$0	0.0000	\$0	\$0	\$0
Unallocated	0.0000	\$0	\$0	\$0	0.0000	\$0	\$0	\$0
TOTAL RESEARCH	41.9800	\$ 2,821,103	\$ 74,315	\$2,895,418	41.9788	\$ 3,029,705	\$ 2,048,536	\$5,078,241

HOSPITALS AND CLINICS HEALTH CARE		201	2-2013		2013-2014				
		Salaries	Other			Salaries	Other		
Appropriation Items	FTE	& Wages	Expenses	Total	FTE	& Wages	Expenses	Total	
Dental Out-Patient Care Clinic D2300-106328-14001									
Administrative and Professional	1.7500	\$199,728		\$199,728	2.6564	\$254,640		\$254,640	
Faculty Salaries				\$0				\$0	
Classified Salaries	68.3000	\$1,873,768		\$1,873,768	58.4848	\$1,656,131		\$1,656,131	
Wages		\$25,000		\$25,000				\$0	
Maintenance and Operation			\$1,117,302	\$1,117,302			\$1,278,302	\$1,278,302	
Equipment			\$66,000	\$66,000				\$0	
Travel			\$9,000	\$9,000				\$0	
Computer Services			\$61,000	\$61,000				\$0	
	70.0500	\$2,098,496	\$1,253,302	\$3,351,798	61.1412	\$1,910,771	\$1,278,302	\$3,189,073	
Anesthesiology Dental Clinic Service D2400-106330-14001									
Administrative and Professional				\$0				\$0	
Faculty Salaries				\$0				\$0	
Classified Salaries				\$0				\$0	
Wages				\$0				\$0	
Maintenance and Operation			\$53,899	\$53,899			\$53,899	\$53,899	
Equipment				\$0				\$0	
Travel				\$0				\$0	
Computer Services				\$0				\$0	
	0.0000	\$0	\$53,899	\$53,899	0.0000	\$0	\$53,899	\$53,899	
TOTAL HOSPITALS AND CLINICS									
Administrative and Professional	1.7500	\$199,728	\$0	\$199,728	2.6564	\$254,640	\$0	\$254,640	
Faculty Salaries	0.0000	\$0	\$0	\$0	0.0000	\$0	\$0	\$0	
Classified Salaries	68.3000	\$1,873,768	\$0	\$1,873,768	58.4848	\$1,656,131	\$0	\$1,656,131	
Wages, Hazardous Duty Pay, and Longevity		\$25,000	\$0	\$25,000		\$0	\$0	\$0	
Maintenance and Operation		\$0	\$1,171,201	\$1,171,201		\$0	\$1,332,201	\$1,332,201	
Equipment		\$0	\$66,000	\$66,000		\$0	\$0	\$0	
Travel		\$0	\$9,000	\$9,000		\$0	\$0	\$0	
Computer Services		\$0	\$61,000	\$61,000	. •	\$0	\$0	\$0	
•	70.0500	\$2,098,496	\$1,307,201	\$3,405,697	61.1412	\$1,910,771	\$1,332,201	\$3,242,972	

Office of the President P5000-105700-14001 Administrative and Professional 6.1300 \$900,625 \$900,625 5.6606 \$785,257 \$785 Classified Salaries 5.0300 \$239,351 \$239,351 6.8817 \$349,821 \$349 Wages \$0 Maintenance and Operation \$47,837 \$47,837 Equipment \$1,500 \$1,500 Travel \$20,000 \$20,000 Computer Services \$1,000 \$1,000  11.1600 \$1,139,976 \$70,337 \$1,210,313 12.5423 \$1,135,078 \$0 \$1,133  Internal Audit Office P5100-105738-14001 Administrative and Professional \$1,000 \$125,000 \$125,000 \$125,000 \$125,000 Classified Salaries 7.0000 \$368,161 \$368,161 6.5000 \$403,161 \$400 Wages \$35,000 \$35,000 Maintenance and Operation \$22,209 \$22,209 \$38,209 \$31,200 \$120,000 Equipment \$30,000 \$30,000 \$12	INSTITUTIONAL SUPPORT		2012	2-2013	2013-2014				
P5000-105700-14001 Administrative and Professional 6.1300 \$900,625 \$900,625 5.6606 \$785,257 \$78 Classified Salaries 5.0300 \$239,351 \$239,351 6.8817 \$349,821 \$349 Wages Maintenance and Operation Equipment \$1,500 \$1,500 \$1,500 Travel \$20,000 \$20,000 Computer Services \$11.1600 \$1,139,976 \$70,337 \$1,210,313 \$12.5423 \$1,135,078 \$0 \$1,13\$  Internal Audit Office P5100-105738-14001 Administrative and Professional \$1,000 \$125,000 \$125,000 \$125,000 \$125,000 \$125,000 \$125,000 Maintenance and Operation \$22,209 \$22,209 Maintenance and Operation \$22,209 \$38,209 \$31,200 Equipment \$3,000 \$3,000 Figure 10,000 \$10,000 \$10,000 Figure 11,000 \$10,000 \$120,000 Figure 11,000 \$10,000 \$120,000 Figure 11,000 \$120,000 \$120,000 Figure 11,000 \$120,000 Figure 12,000 \$120,000 Figure 11,000 Figure 11,0		FTE			Total	FTE			Total
P5000-105700-14001 Administrative and Professional 6.1300 \$900,625 \$900,625 5.6606 \$785,257 \$78 Classified Salaries 5.0300 \$239,351 \$239,351 6.8817 \$349,821 \$344 Wages Maintenance and Operation \$47,837 \$47,837 Equipment \$1,500 \$1,500 Travel \$20,000 \$20,000 Computer Services \$1,000 \$1,000  11.1600 \$1,139,976 \$70,337 \$1,210,313 12.5423 \$1,135,078 \$0 \$1,13  Internal Audit Office P5100-105738-14001 Administrative and Professional 1.000 \$125,000 \$125,000 \$125,000 \$125,000 \$125,000 Classified Salaries 7.0000 \$368,161 \$368,161 6.5000 \$403,161 \$400 Wages Maintenance and Operation \$22,209 \$38,209 \$38,209 Equipment \$3,000 \$3,000 Fravel \$3,000 \$10,000	Office of the President								
Administrative and Professional 6.1300 \$900,625 \$900,625 5.6606 \$785,257 \$78 Classified Salaries 5.0300 \$239,351 \$239,351 6.8817 \$349,821 \$34 Wages \$0 \$0 \$0 \$0 \$0 \$0 \$0 \$0 \$0 \$0 \$0 \$0 \$0									
Classified Salaries 5.0300 \$239,351 \$239,351 6.8817 \$349,821 \$34 Wages \$5.0300 \$239,351 \$47,837 \$50 Wages \$50 Waintenance and Operation \$47,837 \$47,83		6 1300	\$900 625		\$000 625	5 6606	\$705 OS7		\$785,257
Wages       \$0         Maintenance and Operation       \$47,837       \$47,837         Equipment       \$1,500       \$1,500         Travel       \$20,000       \$20,000         Computer Services       \$1,000       \$1,000         11.1600       \$1,139,976       \$70,337       \$1,210,313       12.5423       \$1,135,078       \$0       \$1,13         Internal Audit Office       P5100-105738-14001         Administrative and Professional       1.0000       \$125,000       \$125					•				
Maintenance and Operation       \$47,837       \$47,837         Equipment       \$1,500       \$1,500         Travel       \$20,000       \$20,000         Computer Services       \$1,000       \$1,000         Internal Audit Office       \$1,100       \$1,210,313       \$1,2423       \$1,135,078       \$0       \$1,13         P5100-105738-14001       Administrative and Professional       \$1,000       \$125,000       \$125,000       \$1,000       \$125,000       \$		3.0300	Ψ209,001			0.0017	<b>क</b> 349,621		\$349,821
Equipment Travel       \$1,500       \$1,500       \$1,500       \$1,500       \$20,000 </td <td></td> <td></td> <td></td> <td>\$47 <b>92</b>7</td> <td></td> <td></td> <td></td> <td></td> <td>\$0 \$0</td>				\$47 <b>92</b> 7					\$0 \$0
Travel Computer Services         \$20,000 \$1,000 \$1,000           Internal Audit Office P5100-105738-14001         1.0000 \$125,000 \$368,161         \$368,161 \$368,161 \$368,161 \$35,000         \$1,000 \$403,161 \$400           Wages         \$35,000 \$33,000 \$120,000         \$33,000 \$33,000         \$33,000 \$30,000         \$30,000 \$10,000         \$38,209 \$300           Travel         \$10,000 \$10,000         \$10,000 \$10,000         \$30,000 \$30,000									
Computer Services         \$1,000         \$1,000         \$1,000         \$1,000         \$1,000         \$1,135,078         \$0         \$1,200	, ,								\$0 \$0
Internal Audit Office P5100-105738-14001 Administrative and Professional Classified Salaries Majes Maintenance and Operation Equipment Travel  11.1600 \$1,139,976 \$70,337 \$1,210,313 12.5423 \$1,135,078 \$0 \$1,135,078 \$0 \$1,135,078 \$0 \$1,135,078 \$0 \$1,135,078 \$1,210,313 12.5423 \$1,135,078 \$1,210,313 12.5423 \$1,135,078 \$1,135,078 \$1,210,313 12.5423 \$1,135,078 \$1,210,200									\$0 \$0
Internal Audit Office P5100-105738-14001  Administrative and Professional 1.0000 \$125,000 \$12	Compater Cervices	11 1600	\$1 130 076			10.5402	¢1 125 070		\$1,135,078
P5100-105738-14001 Administrative and Professional 1.0000 \$125,000	Internal Audit Office	11.1000	Ψ1,139,970	φ/ 0,33/	\$1,210,313	12.0423	φ1,135,076	\$0	\$1,135,076
Administrative and Professional       1.0000       \$125,000       \$100,000       \$100,000       \$100,000       \$100,000       \$125,000       \$125,000       \$125,000       \$125,000       \$100,000       \$1		,							
Classified Salaries       7.0000       \$368,161       \$368,161       6.5000       \$403,161       \$403,161         Wages       \$35,000       \$35,000         Maintenance and Operation       \$22,209       \$22,209       \$38,209       \$368,209       \$368,161       \$368,161       \$368,161       \$403,161		1 0000	\$125,000		\$125,000	1.0000	\$125,000		\$125,000
Wages       \$35,000       \$35,000         Maintenance and Operation       \$22,209       \$22,209       \$38,209       \$3         Equipment       \$3,000       \$3,000         Travel       \$10,000       \$10,000					, ,				\$403,161
Maintenance and Operation       \$22,209       \$38,209       \$3         Equipment       \$3,000       \$3,000         Travel       \$10,000       \$10,000		7.0000				0.5000	ψ+05,101		\$03,181
Equipment \$3,000 \$3,000 Travel \$10,000 \$10,000			ψ00,000	\$22.200				¢28 200	\$38,209
Travel \$10,000 \$10,000								φ36,209	\$38,209
**************************************				. ,					\$0 \$0
Computer Services \$3,000 \$3,000	Computer Services			\$3,000	\$3,000				\$0 \$0
	Compator Corvidos	8 0000	\$528 161			7 5000	\$528 161	\$38 209	\$566,370
Regulatory Affairs and Compliance	Regulatory Affairs and Compliance	0.0000	ΨΟΣΟ, 101	Ψ00,200	Ψοσο,στο	7.0000	Ψ020,101	Ψ00,200	φυσυ,στο
B5600-105706-14001	<del>-</del>								
		1 2900	\$167 579		\$167 579	1 2900	\$170.499		\$170,499
									\$141,469
Wages \$0		2.7 400	Ψ140,000			2.7000	ψ. 11, 100		\$0
	•			\$19.119			,	\$32,619	\$32,619
Equipment \$0	•			ψ10,110				ψο2,010	\$0
Travel \$7,500 \$7,500				\$7.500	•				\$0 \$0
Computer Services \$6,000 \$6,000									\$0
	Computer Services	4 0300	\$316.460			4.0400	\$311 968	\$32,619	\$344,587
Office of Legal Affairs	Office of Legal Affairs	4.0000	ΨΟ 10, 400	Ψ02,010	ψ040,000	4.0400	ψο 11,500	Ψ02,010	ΨΟ-1-,507
P5200-105734-14001									
		2 0000	\$321 569		\$321 560	2 0000	\$321 568		\$321,568
									\$65,000
Wages \$0		1.0000	ψου,ουσ			1.0000	Ψου,σου		\$0
· · · · · · · · · · · · · · · · · · ·				\$16,000	• *			\$21,000	\$21,000
Equipment \$0	·			ψ10,000				Ψ21,000	\$0
Travel \$4,000 \$4,000	• •			\$4,000	·				\$0
Computer Services \$1,000 \$1,000					' '				\$0
	Comparer Corvious	3,0000	\$386,569			3,0000	\$386.568	\$21,000	\$407,568

INSTITUTIONAL SUPPORT GENERAL ADMINISTRATION		201:	2-2013	7.10		201	3-2014	
Appropriation Items	FTE	Salaries & Wages	Other Expenses	Total	FTE	Salaries & Wages	Other Expenses	Total
Equal Employment Opportunity / Affirmative Action P5300-105739-14001								
Administrative and Professional	0.8000	\$106,161		\$106,161	0.8000	\$108,000		\$108,000
Classified Salaries	2.0000	\$68,965		\$68,965	2.0000	\$68,965		\$68,965
Wages				\$0				\$0
Maintenance and Operation			\$10,100	\$10,100			\$12,100	\$12,100
Equipment				\$0				\$0
Travel			\$3,000	\$3,000			\$4,000	\$4,000
Computer Services			\$3,000	\$3,000				\$0
	2.8000	\$175,126	\$16,100	\$191,226	2.8000	\$176,965	\$16,100	\$193,065
Office of the Vice President of Governmental Relations L5000-113805-14001								
Administrative and Professional	3.0000	\$374,164		\$374,164	3.9200	\$504,163		\$504,163
Classified Salaries				\$0	0.2277	\$7,483		\$7,483
Wages				\$0				\$0
Maintenance and Operation			\$35,141	\$35,141			\$30,965	\$30,965
Equipment				\$0				\$0
Travel				\$0			\$4,176	\$4,176
Computer Services				\$0				\$0
	3.0000	, \$374,164	\$35,141	\$409,305	4.1477	\$511,646	\$35,141	\$546,787
Office of the Vice President of Academic, Faculty and Student H1000-105762-14001	Affairs							
Administrative and Professional	4.0300	\$388,894		\$388,894	5.9100	\$692,544		\$692,544
Classified Salaries	2.7500	\$102,449		\$102,449	1.8800	\$136,277		\$136,277
Wages				\$0				\$0
Maintenance and Operation			\$69,412	\$69,412			\$146,162	\$146,162
Equipment			\$0	\$0			\$0	\$0
Travel			\$0	\$0			\$6,000	\$6,000
Computer Services			\$0	\$0			\$0	\$0
	6.7800	\$491,343	\$69,412	\$560,755	7.7900	\$828,821	\$152,162	\$980,983
South Texas Program Administration M4603-105931-14001								
Administrative and Professional	0.7300	\$69,979		\$69,979	0.7400	\$73,403		\$73,403
Classified Salaries	1.0200	\$30,353		\$30,353	0.8500	\$27,646		\$27,646
Wages				\$0				\$0
Maintenance and Operation			\$24,265	\$24,265			\$16,000	\$16,000
Equipment			\$0	\$0			\$0	\$0
Travel			\$0	\$0			\$1,071	\$1,071
Computer Services				\$0				\$0
	1.7500	\$100,332	\$24,265	\$124,597	1.5900	\$101,049	\$17,071	\$118,120

INSTITUTIONAL SUPPORT GENERAL ADMINISTRATION		201	2-2013			201	3-2014	
Appropriation Items	FTE	Salaries & Wages	Other Expenses	Total	FTE	Salaries & Wages	Other Expenses	Total
Office of the Vice President for Research							÷	
R1000-119591-14001								
Administrative and Professional	1.4000	\$151,967		\$151,967	0.8380	\$191,223		\$191,223
Classified Salaries	2.7100	\$116,146		\$116,146	1.5000	\$100,008		\$100,008
Maintenance and Operation			\$17	\$17				\$0
Equipment				\$0				\$0
Travel			\$0	\$0			\$0	\$0
Computer Services			\$0	\$0			\$0	\$0
	4.1100	\$268,113	\$17	\$268,130	2.3380	\$291,231	\$0	\$291,231
Office of Sponsored Programs								
B5430-105708-14001		` <u>-</u>						
Administrative and Professional	1.8900	\$221,232		\$221,232	1.1263	\$165,632		\$165,632
Classified Salaries	11.0000	\$495,424		\$495,424	11.0000	\$537,339		\$537,339
Wages				\$0				\$0
Maintenance and Operation			\$0	\$0			\$0	\$0
Equipment				\$0				\$0
Travel			\$0	\$0			\$0	\$0
Computer Services			\$0	\$0			\$0	\$0
Office of the Forestive Vice Beerideet for Feelings Blooding A	12.8900	\$716,656	\$0	\$716,656	12.1263	\$702,971	\$0	\$702,971
Office of the Executive Vice President for Facilities Planning & I5000-105743-14001	Operations							
Administrative and Professional	3.0000	\$436,169		\$436,169	3.0000	\$454,973		\$454,973
Classified Salaries	1.0000	\$64,089		\$64,089	1.0000	\$282,960		\$282,960
Wages				\$0		\$2,800		\$2,800
Maintenance and Operation			\$107,693	\$107,693			\$40,865	\$40,865
Equipment			•	\$0				\$0
Travel			\$10,000	\$10,000				\$0
Computer Services				\$0				\$0
	4.0000	\$500,258	\$117,693	\$617,951	4.0000	\$740,733	\$40,865	\$781,598
Office of the Vice President and Chief Information Officer T5000-105715-14001								
Administrative and Professional	1.0000	\$224,608		\$224,608	1.0000	\$285,000		\$285,000
Classified Salaries	1.0000	\$38,244		\$38,244	1.0000	\$189,497		\$189,497
Wages				\$0				\$0
Maintenance and Operation			\$292,354	\$292,354			\$9,802	\$9,802
Equipment			\$0	\$0			\$0	\$0
Travel	•		\$0	\$0			\$2,000	\$2,000
Computer Services			\$0	\$0			\$0	\$0
·	2.0000	\$262,852	\$292,354	\$555,206	2.0000	\$474,497	\$11,802	\$486,299

INSTITUTIONAL SUPPORT GENERAL ADMINISTRATION		2012	-2013			201	3-2014				
Appropriation Items	FTE	Salaries & Wages	Other Expenses	Total	FTE	Salaries & Wages	Other Expenses	Total			
Information Management Systems (IMS) Business Office T5001-105717-14001											
Administrative and Professional	0.0000	\$0		\$0				\$0			
Classified Salaries	5.0000	\$210,408		\$210,408	8.0000	\$301,699		\$301,699			
Wages		*		\$0		<b>4</b> ,		\$0			
Maintenance and Operation			\$8,000	\$8,000			\$22,462	\$22,462			
Equipment			\$0	\$0			\$0	\$0			
Travel			• -	\$0			*-	\$0			
Computer Services				\$0				\$0			
	5.0000	\$210,408	\$8,000	\$218,408	8.0000	\$301,699	\$22,462	\$324,161			
Office of the Vice President and CFO B5000-105754-14001	0.000	<b>4270,100</b>	45,555	<b>42</b> (0, 100	0.000	4001,000	<b>4-2,</b> 1-9-2	<u>,,,,,,,,,,,,,,,,,,,,,,,,,,,,,,,,,,,,,</u>			
Administrative and Professional	1.0000	\$252,000		\$252,000	2.0000	\$328,700		\$328,700			
Classified Salaries	2.0000	\$122,903		\$122,903	2.0000	\$283,695		\$283,695			
Wages		*		\$0		, ,		\$0			
Maintenance and Operation			\$25,086	\$25,086			\$44,086	\$44,086			
Equipment			\$5,000	\$5,000			* ,	\$0			
Travel			\$6,000	\$6,000				\$0			
Computer Services			\$8,000	\$8,000				\$0			
Compator Convictor	3.0000	\$374,903	\$44,086	\$418,989	4.0000	\$612,395	\$44,086	\$656,481			
Office of Budget and Financial Planning B5200-105710-14001	0.000	<b>4</b> 01 1,000	<b>*</b> · · · · · · · · · · · · · · · · · · ·			<b>*</b>	•	<b>,</b> ,			
Administrative and Professional	3.0000	\$264,417		\$264,417	1.0000	\$183,000		\$183,000 <sup>3</sup>			
Classified Salaries	10.0000	\$428,806		\$428,806	10.0000	\$508,526		\$508,526			
Wages				\$0				\$0			
Maintenance and Operation			\$19,296	\$19,296			\$61,896	\$61,896			
Equipment				\$0				\$0			
Travel			\$25,000	\$25,000				\$0			
Computer Services			\$17,600	\$17,600				\$0			
•	13.0000	\$693,223	\$61,896	\$755,119	11.0000	\$691,526	\$61,896	\$753,422			
Business Systems & Technology B5300-127939-14001		, ,									
Administrative and Professional	1.0000	\$124,700		\$124,700	1.0000	\$124,700		\$124,700			
Classified Salaries				\$0				\$0			
Wages				\$0				\$0			
Maintenance and Operation			\$3,000	\$3,000			\$3,000	\$3,000			
Equipment			, ,	\$0				\$0			
Travel			\$0	\$0			\$0	\$0			
Computer Services			\$0	\$0			\$0	\$0			
	1.0000	\$124,700	\$3,000	\$127,700	1.0000	\$124,700	\$3,000	\$127,700			

INSTITUTIONAL SUPPORT GENERAL ADMINISTRATION		201:	2-2013			201	3-2014	
GENERAL ADMINISTRATION		Salaries	Other			Colomos		
Appropriation Items	FTE	& Wages	Expenses	Total	FTE	Salaries & Wages	Other Expenses	Total
Office of the Assistant Vice President for Business Affairs								
B5400-113680-14001								
Administrative and Professional	1.0000	\$166,260		\$166,260	1.0000	\$166,260		\$166,260
Classified Salaries	3.0000	\$141,749		\$141,749	2.0000	\$76,691	•	\$76,691
Wages				\$0		*****		\$0
Maintenance and Operation			\$9,688	\$9,688			\$4.958	\$4,958
Equipment			\$0	\$0			\$0	\$0
Travel			\$0	\$0			\$0	\$0
Computer Services			\$0	\$0			\$0	\$0
	4.0000	\$308,009	\$9,688	\$317,697	3.0000	\$242,951	\$4,958	\$247,909
Office of the Accounting Director			, ,,,,,,,,	4		<del>+-</del> ,	. 41,000	Ψ2 11,000
B5410-105719-14001								
Administrative and Professional	3.0000	\$341,164		\$341,164	3.0000	\$341,164		\$341,164
Classified Salaries	41.5600	\$1,568,336		\$1,568,336	41.6034	\$1,606,329		\$1,606,329
Wages		\$64,610	\$0	\$64,610		* - 1 1		\$0
Maintenance and Operation		•	\$91,120	\$91,120			\$35,489	\$35,489
Equipment			\$2,220	\$2,220			400, 100	\$0
Travel			\$5,000	\$5,000				\$0
Computer Services			\$0	\$0			\$0	\$0
•	44.5600	\$1,974,110	\$98,340	\$2,072,450	44.6034	\$1,947,493	\$35,489	\$1,982,982
Office of the Bursar						.,.,,	<b>4,</b>	· · · · · · · · · · · · · · · · · · ·
B5411-105736-14001						15		
Administrative and Professional	1.0000	\$92,050		\$92,050	1.0000	\$92,049		\$92,049
Classified Salaries	10.4500	\$435,610		\$435,610	10.5000	\$446,224		\$446,224
Wages				\$0	; -1	* ,		\$0
Maintenance and Operation			\$6,050	\$6,050			\$6,050	\$6.050
Equipment			+-,	\$0			ψ0,000	\$0
Travel				\$0				\$0
Computer Services				\$0				\$0
	11,4500	\$527,660	\$6,050	\$533,710	11.5000	\$538,273	\$6,050	\$544,323
Payroll Services		<b>+</b> , 1000	40,000	Ψυσυ,,, το		4000,210	Ψ0,000	Ψυ,υ
B5412-105713-14001								
Administrative and Professional	2.0000	\$205,989		\$205,989	2.0000	\$205,989		\$205,989
Classified Salaries	8.0000	\$357,441		\$357,441	8.0000	\$381,241		\$381,241
Wages	5.5555	Ψοσι, ι ι ι		\$0 \$0	0.0000	ψου 1,2 11		\$0
Maintenance and Operation			\$22,478	\$22,478		•	\$30,357	\$30,357
Equipment			\$2,576	\$2,576			ψου,σο <i>ι</i>	\$0
Travel			\$2,500	\$2,500				\$0 \$0
Computer Services			\$0	\$0			\$0	\$0

INSTITUTIONAL SUPPORT		2012	2-2013			201	3-2014	
GENERAL ADMINISTRATION  Appropriation Items	FTE	Salaries & Wages	Other Expenses	Total	FTE	Salaries & Wages	Other Expenses	Total
Office of the Director of Purchasing								
B5420-105740-14001								
Administrative and Professional	2.0000	\$192,746		\$192,746	2.0000	\$214,969		\$214,969
Classified Salaries	18.0400	\$751,024		\$751,024	18.0000	\$745,512		\$745,512
Wages				\$0.				\$0
Maintenance and Operation			\$11,251	\$11,251			\$16,619	\$16,619
Equipment				\$0				\$0
Travel			\$5,368	\$5,368			•	\$0
Computer Services			\$0	\$0			\$0	\$0
	20.0400	\$943,770	\$16,619	\$960,389	20.0000	\$960,481	\$16,619	\$977,100
Office of Historically Underutilized Businesses B5440-105742-14001								
Administrative and Professional	0.0000	\$0		\$0				\$0
Classified Salaries	0.0200	\$502		\$502	0.0150	\$517		\$517
Wages				\$0				\$0
Maintenance and Operation			\$8,756	\$8,756			\$10,982	\$10,982
Equipment			\$1,000	\$1,000				\$0
Travel			\$1,226	\$1,226				\$0
Computer Services			. ,	\$0				\$0
·	0.0200	\$502	\$10,982	\$11,484	0.0150	\$517	\$10,982	\$11,499
Office of the Vice President for Human Resources B6000-105746-14001							. ,	
Administrative and Professional	1.0000	\$222,000		\$222,000	3.0000	\$505,000		\$505,000
Classified Salaries	28,4800	\$1,365,959		\$1,365,959	25.4750	\$1,185,070		\$1,185,070
Wages				\$0				\$0
Maintenance and Operation			\$192,142	\$192,142			\$75,425	\$75,425
Equipment				\$0			. ,	\$0
Travel				\$0			\$3,000	\$3,000
Computer Services			\$0	\$0			\$0	\$0
•	29.4800	\$1,587,959	\$192,142	\$1,780,101	28.4750	\$1,690,070	\$78,425	\$1,768,495
Business Affairs Unallocated B5001-105764-14001		. , ,	, ,				,	
				\$0				\$0
Administrative and Professional Classified Salaries				\$0 \$0				\$0 \$0
								\$0 \$0
Wages				\$0				\$0 \$0
Maintenance and Operation				\$0 \$0				\$0 \$0
Equipment				\$0 \$0				\$0 \$0
Travel				\$0 \$0				
Computer Services				<u>\$0</u>		<del></del>		\$0 \$0
	0.0000	\$0	\$0	\$0	0.0000	\$0	\$0	\$0

INSTITUTIONAL SUPPORT		201	2-2013			201	3-2014	
GENERAL ADMINISTRATION								
Appropriation Items	FTE	Salaries & Wages	Other Expenses	Total	FTE	Salaries & Wages	Other Expenses	Total
Institutional Support Costs / Merit Reserve for Admin								
B5001-118670-14001 / 105772								
Administrative and Professional				\$0				\$0
Classified Salaries				\$0				\$0
Wages			4	\$0				\$0
Maintenance and Operation			\$58,340	\$58,340			\$2,107,122	\$2,107,122
Equipment				\$0		*		\$0
Travel				\$0				\$0
Computer Services				\$0				\$0
•	0.0000	\$0	\$58,340	\$58,340	0.0000	\$0	\$2,107,122	\$2,107,122
Administrative Merit Increase							. , .	. , . ,
B5001-105772-14001								
Administrative and Professional				\$0				\$0
Faculty Salaries				\$0				\$0
Classified Salaries		\$0		\$0		\$0		\$0
Wages		\$0	\$0	\$0		\$0	\$0	\$0
	0.0000	\$0	\$0	\$0	0.0000	\$0	\$0	\$0
TOTAL - GENERAL ADMINISTRATION								
Administrative and Professional	41,2700	\$5,349,273	\$0	\$5.349,273	43.2849	\$6,039,093	\$0	\$6,039,093
Classified Salaries	163.8000	\$7,119,810	\$0	\$7,119,810	162.1828	\$7,845,130	\$0	\$7,845,130
Wages, Hazardous Duty Pay, and Longevity		\$99,610	\$0	\$99,610		\$2,800	\$0	\$2,800
Maintenance and Operation		+,-	\$1,099,354	\$1,099,354	•	<del>+-,</del>	\$2,766,168	\$2,766,168
Equipment			\$15,296	\$15,296			\$0	\$0
Travel			\$99,594	\$99,594			\$20,247	\$20,247
Computer Services			\$39,600	\$39,600			\$0	\$0
•	205.0700	\$12,568,693	\$1,253,844	\$13,822,537	205.4677	\$13,887,023	\$2,786,415	\$16,673,438

INSTITUTIONAL SUPPORT		2012	2-2013			201:	3-2014	
GENERAL INSTITUTIONAL EXPENSE  Appropriated Items	FTE	Salaries & Wages	Other Expenses	Total	FTE	Salaries & Wages	Other Expenses	Total
Materials Management								
B5450-105775-14001								
Administrative and Professional	1,0000	\$89,682		\$89,682				\$0
Classified Salaries	7.0000	\$250,365		\$250,365	7.0000	\$257,964		\$257,964
Wages		4-00,000		\$0	7.0000	Ψ207,001		\$0
Maintenance and Operation			\$14,264	\$14,264			\$14,264	\$14,264
Equipment .			* · · · · · · · ·	\$0			Ų , <u> </u>	\$0
Travel				\$0				\$0
Computer Services			\$0	\$0			\$0	\$0
	8.0000	\$340,047	\$14,264	\$354,311	7.0000	\$257,964	\$14,264	\$272,228
Mail Service		+,	<b>*</b> · · ·,== ·	+,		<b>4</b> _0.,00.	¥1.1, <u>-</u> 5.	<b>4</b> -7-1,
B5458-105782-14001								
Administrative and Professional				\$0				\$0
Classified Salaries	10.0000	\$232,744		\$232,744	10.0000	\$255,996		\$255,996
Wages		<b>,</b>		\$0		7,		\$0
Maintenance and Operation				\$0				\$0
Equipment				\$0				\$0
Travel				\$0			. 4	\$0
Computer Services				\$0			. 44	\$0
•	10.0000	\$232,744	\$0	\$232,744	10.0000	\$255,996	\$0	\$255,996
Office of Institutional Review Board				•				
P5400-105799-14001								
Administrative and Professional	2.0000	\$249,932		\$249,932	1.4231	\$176,424		\$176,424
Classified Salaries	5.8500	\$283,366		\$283,366	7.0000	\$330,207		\$330,207
Wages				\$0				\$0
Maintenance and Operation				\$0				\$0
Equipment				\$0				\$0
Travel			\$0	\$0			\$0	\$0
Computer Services			\$0	\$0			\$0	\$0
	7.8500	\$533,298	\$0	\$533,298	8.4231	\$506,631	\$0	\$506,631
Affirmative Action Expense		*,	• •	• • •				
P5301-105807-14001								
Administrative and Professional				\$0				\$0
Classified Salaries				\$0	ŕ			\$0
Wages				\$0				\$0
Maintenance and Operation			\$30,000	\$30,000			\$16,662	\$16,662
Equipment				\$0				\$0
Travel				\$0				. \$0
Computer Services				\$0				\$0
•	0.0000	\$0	\$30,000	\$30,000	0.0000	\$0	\$16,662	\$16,662

INSTITUTIONAL SUPPORT GENERAL INSTITUTIONAL EXPENSE		201	2-2013			201	3-2014	
Appropriated Items	FTE	Salaries & Wages	Other Expenses	Total	FTE	Salaries & Wages	Other Expenses	Total
EEO Expense								•
B5640-105809-14001								
Administrative and Professional				\$0				\$0
Classified Salaries				\$0				\$0
Wages				\$0				\$0
Maintenance and Operation			\$15,000	\$15,000				\$0
Equipment				\$0				\$0
Travel				\$0				\$0
Computer Services				\$0				\$0
	0.0000	\$0	\$15,000	\$15,000	0.0000	\$0	\$0	\$0
South Texas Technology Management H1100-113681-14001						٠.		
Administrative and Professional	0.7500	\$44,274		\$44,274	0.3218	\$32,180		\$32,180
Classified Salaries	2.0000	\$105,920		\$105,920	2.0000	\$109,797		\$109,797
Wages				\$0		*		\$0
Maintenance and Operation				\$0			•	\$0
Equipment				\$0			•	\$0
Travel				\$0				\$0
Computer Services				\$0				\$0
	2.7500	\$150,194	\$0	\$150,194	2.3218	\$141,977	\$0	\$141,977
Institutional Animal Care Program E5600-105823-14001								
Administrative and Professional	0.7000	\$39,772		\$39,772	0.9221	\$54,128		\$54,128
Classified Salaries	2.9200	\$100,155		\$100,155	1.9180	\$78,802		\$78,802
Wages				\$0				\$0
Maintenance and Operation			\$0	\$0				\$0
Equipment			\$0	\$0				\$0
Travel			\$0	\$0				\$0
Computer Services			\$0	\$0			\$0	\$0
	3.6200	\$139,927	\$0	\$139,927	2.8401	\$132,930	\$0	\$132,930
Office of the Vice President for Institutional Advancement U5000-105805-14001							•	
Administrative and Professional	11.5700	\$1,054,740		\$1,054,740	10.5653	\$1,029,894		\$1,029,894
Classified Salaries	12.3300	\$538,926		\$538,926	11.8519	\$515,559		\$515,559
Wages				\$0		F		\$0
Maintenance and Operation			\$9,248	\$9,248			\$28,241	\$28,241
Equipment				\$0				\$0
Travel			\$0	\$0			\$0	\$0
Computer Services				\$0				\$0
	23.9000	\$1,593,666	\$9,248	\$1,602,914	22.4172	\$1,545,453	\$28,241	`\$1,573,694

INSTITUTIONAL SUPPORT		2012	2-2013			201	3-2014	
GENERAL INSTITUTIONAL EXPENSE  Appropriated Items	FTE	Salaries & Wages	Other Expenses	Total	FTE	Salaries & Wages	Other Expenses	Total
***************************************								
Office of Communications								
U5100-105793-14001	4.0400			****		*		
Administrative and Professional	4.6400	\$430,765		\$430,765	4.5889	\$427,209		\$427,209
Classified Salaries	8.7700	\$466,463		\$466,463	8.0362	\$450,737		\$450,737
Wages			***	\$0				\$0
Maintenance and Operation			\$8,650	\$8,650				\$0
Equipment				\$0				\$0
Travel				\$0				\$0
Computer Services				\$0				\$0
	13.4100	\$897,228	\$8,650	\$905,878	12.6251	\$877,946	\$0	\$877,946
International Services								
E5400-105796-14001								
Administrative and Professional	1.0000	\$85,500		\$85,500	1.0000	\$85,500		\$85,500
Classified Salaries	2.7900	\$97,476		\$97,476	3.2850	\$103,124		\$103,124
Wages				\$0				\$0
Maintenance and Operation				\$0				\$0
Equipment				\$0				\$0
Travel			\$0	\$0			\$0	\$0
Computer Services			\$0	\$0		~~~~	\$0	\$0
	3.7900	\$182,976	\$0	\$182,976	4.2850	\$188,624	\$0	\$188,624
Facility Space Plan & Real Est								
E5500-105810-14001								
Administrative and Professional	2.0000	\$199,200		\$199,200	1.0000	\$117,200		\$117,200
Classified Salaries	5.0000	\$177,578		\$177,578	5.0000	\$194,850		\$194,850
Wages				\$0				\$0
Maintenance and Operation			\$35,967	\$35,967			\$33,587	\$33,587
Equipment				\$0				\$0
Travel			. \$0	\$0			\$3,000	\$3,000
Computer Services			\$0	\$0			\$0	\$0
	7.0000	\$376,778	\$35,967	\$412,745	6.0000	\$312,050	\$36,587	\$348,637
Miscellaneous General Expense								
14001								
Administrative Travel - P5000-120825				<b>\$</b> 0				\$0
Consultants and Surveys - P5000-120826				\$0				\$0
Institutional Unallocated - B6610-105815				\$0			\$1,346,703	\$1,346,703
Institutional Membership Dues - P5000-120827				\$0				<b>,</b> \$0
Official Publications				\$0				\$0
Student Catalogs and Brochures - E5100-120828			\$7,000	\$7,000				\$0
Maintenance and Operation - B6610-105819			\$0	\$0			\$181,520	\$181,520
·	0.0000	\$0	\$7,000	\$7,000	0.0000	\$0	\$1,528,223	\$1,528,223

INSTITUTIONAL SUPPORT GENERAL INSTITUTIONAL EXPENSE	-	201.	2-2013			201	3-2014	
Appropriated Items	FTE	Salaries & Wages	Other Expenses	Total	FTE	Salaries & Wages	Other Expenses	Total
TOTAL - GENERAL INSTITUTIONAL EXPENSE **								
Administrative and Professional	23.6600	\$2,193,865	.\$0	\$2,193,865	19.8212	\$1,922,535	\$0	\$1,922,535
Classified Salaries	56.6600	\$2,252,993	\$0	\$2,252,993	56.0911	\$2,297,036	\$0	\$2,297,036
Wages, Hazardous Duty Pay, and Longevity		\$0	\$0	\$0		\$0	\$0	\$0
Maintenance and Operation		\$0	\$120,129	\$120,129		\$0	\$1,620,977	\$1,620,977
Equipment		\$0	\$0	\$0		\$0	\$0	\$0
Travel		\$0	. \$0	\$0		\$0	\$3,000	\$3,000
Computer Services		\$0	\$0	\$0	•	\$0	\$0	\$0
	80.3200	\$4,446,858	\$120,129	\$4,566,987	75.9123	\$4,219,571	\$1,623,977	\$5,843,548
TOTAL - INSTITUTIONAL SUPPORT								
General Accounts		\$0	\$0	\$0		\$0	\$0	\$0
Administrative and Professional	64.9300	\$7,543,138	\$0	\$7,543,138	63.1061	\$7,961,628	\$0	\$7,961,628
Classified Salaries	220.4600	\$9,372,803	\$0	\$9,372,803-	218.2739	\$10,142,166	\$0	\$10,142,166
Wages, Hazardous Duty Pay, and Longevity		\$99,610	\$0	\$99,610		\$2,800	\$0	\$2,800
Maintenance and Operation		\$0	\$1,219,483	\$1,219,483		\$0	\$4,387,145	\$4,387,145
Equipment		\$0	\$15,296	\$15,296		\$0	\$0	\$0
Travel		\$0	\$99,594	\$99,594	-	\$0	\$23,247	\$23,247
Computer Services		\$0	\$39,600	\$39,600		\$0	\$0	\$0
TOTAL INSTITUTIONAL SUPPORT	285.3900	\$ 17,015,551	\$ 1,373,973	\$18,389,524	281.3800	\$ 18,106,594	\$ 4,410,392	\$22,516,986

STUDENT SERVICES STUDENT SERVICES	was the same of th	20	12-2013			2013	3-2014	The Wilderson
Appropriated Items	FTE	Salaries & Wages	Other Expenses	Total	FTE	Salaries & Wages	Other Expenses	Total
Student Services								
E5100-105748-14001/E5104-153232/E5101-1532	233							
Administrative and Professional	7.0000	\$412,148		\$412,148	6.0000	\$313,550		\$313,550
Classified Salaries	18.0000	\$589,401		\$589,401	20.2200	\$561,314		\$561,314
Wages, Hazardous Duty Pay, and Longevity				\$0				\$0
Maintenance and Operation			\$70,034	\$70,034			\$31,735	\$31,735
Equipment				\$0			\$0	\$0
Travel				\$0			\$5,000	\$5,000
Computer Services				\$0	•			\$0
TOTAL STUDENT SERVICES	25.0000	\$1,001,549	\$70,034	\$1,071,583	26.2200	\$874,864	\$36,735	\$911,599

STAFF BENEFITS STAFF BENEFITS	<del></del>	20	12-2013			201	3-2014	
Appropriated Items	FTE	Salaries & Wages	Other Expenses	Total	FTE	Salaries & Wages	Other Expenses	Total
Staff Benefits B5210-14001/15001								
Old Age and Survivors Insurance (OASI) Accrued Vacation and Sick Leave			\$9,500,000	\$9,500,000 \$0			\$9,351,416	\$9,351,416 \$0
Premium Sharing			\$21,000,000	\$21,000,000			\$21,700,000	\$21,700,000
Unemployment Compensation			\$225,000	\$225,000			\$225,000	\$225,000
Workers Compensation Insurance			\$325,000	\$325,000			\$325,000	\$325,000
Longevity Pay		\$2,000,000		\$2,000,000		\$2,000,000		\$2,000,000
Retirement Contributions			\$10,750,000	\$10,750,000			\$11,006,661	\$11,006,661
TOTAL STAFF BENEFITS		\$2,000,000	\$41,800,000	\$43,800,000		\$2,000,000	\$42,608,077	\$44,608,077

OPERATION & MAINTENANCE OF PLANT GENERAL INSTITUTIONAL EXPENSE		201:	2-2013			201:	3-2014	
Appropriated Items	FTE	Salaries & Wages	Other Expenses	Total	FTE	Salaries & Wages	Other Expenses	Total
Occupational Health								
B5620-105798-14001								
Administrative and Professional				\$0				\$0
Classified Salaries				\$0				\$0
Wages				\$0				\$0
Maintenance and Operation			\$22,800	\$22,800			\$21,660	\$21,660
Equipment				\$0				\$0
Travel				\$0				\$0
Computer Services				\$0				\$0
	0.0000	\$0	\$22,800	\$22,800	0.0000	\$0	\$21,660	\$21,660
Environmental Health and Safety Office								
B5630-105800-14001/151678/B5810-106345-1400	1							
Administrative and Professional	1.8300	\$208,525		\$208,525	1.8311	\$208,529		\$208,529
Classified Salaries	12.4500	\$638,830	,	\$638,830	13.2148	\$675,094		\$675,094
Wages		\$0		\$0				\$0
Maintenance and Operation			\$158,510	\$158,510			\$150,587	\$150,587
Equipment			\$0	\$0				\$0
Travel			\$0	\$0			\$0	\$0
Computer Services			\$0	\$0			\$0	\$0
·	14.2800	\$847,355	\$158,510	\$1,005,865	15.0459	\$883,623	\$150,587	\$1,034,210
University Police								
B6200-105802-14001/151554								
Administrative and Professional	2.0000	\$206,300		\$206,300	1.8500	\$205,499		\$205,499
Classified Salaries	61.5000	\$2,002,932		\$2,002,932	59.0000	\$2,116,084		\$2,116,084
Wages		\$104,491		\$104,491		\$120,000		\$120,000
Hazardous Duty Pay				\$0				\$0
Maintenance and Operation			\$454,129	\$454,129			\$124,886	\$124,886
Equipment				\$0			\$110,000	\$110,000
Travel				\$0			\$10,002	\$10,002
Computer Services				\$0				\$0
	63,5000	\$2,313,723	\$454,129	\$2,767,852	60.8500	\$2,441,583	\$244,888	\$2,686,471

OPERATION & MAINTENANCE OF PLANT GENERAL INSTITUTIONAL EXPENSE		2012	2-2013			2013	3-2014	
Appropriated Items	FTE	Salaries & Wages	Other Expenses	Total	FTE	Salaries & Wages	Other Expenses	Total
Central Receiving								
B5454-105774-14001								
Administrative and Professional	0.0000	- \$0		\$0				\$0
Classified Salaries	17.0000	\$413,470		\$413,470	17.0952	\$449,427		\$449,427
Wages				\$0		, ,		\$0
Maintenance and Operation			\$0	\$0				\$0
Equipment				\$0				\$0
Travel				\$0				\$0
Computer Services				\$0				\$0
	17.0000	\$413,470	\$0	\$413,470	17.0952	\$449,427	\$0	\$449,427
TOTAL - GENERAL INSTITUTIONAL EXPENSE								
Administrative and Professional	3.8300	\$414,825	\$0	\$414,825	3.6811	\$414,028	\$0	\$414,028
Classified Salaries	90.9500	\$3,055,232	\$0	\$3,055,232	89.3100	\$3,240,605	\$0	\$3,240,605
Wages, Hazardous Duty Pay, and Longevity		\$104,491	\$0	\$104,491		\$120,000	\$0	\$120,000
Maintenance and Operation		\$0	\$635,439	\$635,439		\$0	\$297,133	\$297,133
Equipment		\$0	\$0	\$0		\$0	\$110,000	\$110,000
Travel		\$0	\$0	\$0		\$0	\$10,002	\$10,002
Computer Services		\$0	\$0	\$0		\$0	\$0	\$0
	94.7800	\$3,574,548	\$635,439	\$4,209,987	92.9911	\$3,774,633	\$417,135	\$4,191,768

OPERATION & MAINTENANCE OF PLANT FACILITIES MANAGEMENT SERVICES		201	2-2013		2013-2014			
Appropriated Items	FTE	Salaries & Wages	Other Expenses	Total	FTE	Salaries & Wages	Other Expenses	Total
						a wages	rybenses	IOlai
Facilities Management								
B5800-106343-14001/151556-151560								
Administrative and Professional	2.0000	\$222,779		\$222,779	2.0000	\$215,133		\$215,133
Classified Salaries	23.0000	\$782,426		\$782,426	20.0000	\$709,560		\$709,560
Wages		\$500		\$500		7. 33,333		\$0
Maintenance and Operation			\$666,706	\$666,706			\$683,396	\$683,396
Equipment			\$1,000	\$1,000			4000,000	\$0
Travel			\$1,000	\$1,000			\$5,999	\$5,999
Computer Services			\$1,000	\$1,000			Ψο,οοο	\$0
	25.0000	\$1,005,705	\$669,706	\$1,675,411	22.0000	\$924,693	\$689,395	\$1,614,088
Office of Strategic Initiatives		, ,,	,	+ · / = · <del>*</del> / · · · ·		Ţ- <b>_</b> ,,000	<b>#</b> 000,000	Ψ1,017,000
B5870-116775-14001								
Administrative and Professional	1.0000	\$82,109		\$82,109	1.0000	\$82,109		\$82,109
Classified Salaries	2.0000	\$68,118		\$68,118	2.0000	\$68,118		\$68,118
Wages रें	4.0000	Ψ00,110		\$0	2.0000	Ψου, 110		\$00,110
Maintenance and Operation			\$7,239	\$7,239			\$7,239	\$7,239
Equipment			ψη,233 \$0	ψ7,289 \$0			\$0 \$0	\$7,239 \$0
Travel			\$0 \$0	\$0 \$0			\$0 \$0	\$0 \$0
Computer Services			\$0 \$0	\$0 \$0			\$0 \$0	\$0 \$0
Computer Corvices	3.0000	\$150,227	\$7,239	\$157,466	3.0000	\$150,227		
Building Maintenance	3.0000	\$150,227	φ <i>1</i> ,239	φ137,400	3.0000	\$150,227	\$7,239	\$157,466
14001-B5820-106346 / B5821-106348								
Administrative and Professional	6.0000	\$445,075		\$445.075	6.0000	\$444,251		\$444,251
Classified Salaries	39.0000	\$1,506,497		\$1,506,497	43.0000	\$1,629,610		\$1,629,610
Wages	39.0000				43.0000	\$1,029,010		
Maintenance and Operation		\$4,700	<b>#067 500</b>	\$4,700			<b>#</b> 450,000	\$0
•			\$267,500	\$267,500			\$152,308	\$152,308
Equipment Travel			\$100 \$100	\$100 \$100			¢10.400	\$0 610.400
			\$100	\$100 \$100			\$10,499	\$10,499
Computer Services	45.0000	**************************************	\$100	\$100			***************************************	\$0
0	45.0000	\$1,956,272	\$267,800	\$2,224,072	49.0000	\$2,073,861	\$162,807	\$2,236,668
Grounds Maintenance								
B5830-106350-14001				****				***
Administrative and Professional	1.0000	\$66,307		\$66,307	1.0000	\$66,306	•	\$66,306
Classified Salaries	11.0000	\$293,699		\$293,699	10.0000	\$267,539		\$267,539
Wages		\$5,000		\$5,000				. \$0
Maintenance and Operation			\$17,650	\$17,650			\$33,771	\$33,771
Equipment			\$1,000	\$1,000				\$0
Travel			\$350	\$350			\$1,000	\$1,000
Computer Services			\$1,000	\$1,000				\$0
	12.0000	\$365,006	\$20,000	\$385,006	11.0000	\$333,845	\$34,771	\$368,616

OPERATION & MAINTENANCE OF PLANT FACILITIES MANAGEMENT SERVICES	-	201	2-2013			201		
Appropriated Items	FTE	Salaries & Wages	Other Expenses	Total	FTE	Salaries & Wages	Other Expenses	Total
Custodial Services								
B5840-106352-14001								
Administrative and Professional	1.0000	\$70,000		\$70,000	1.0000	\$69,999		\$69,999
Classified Salaries	87.0000	\$1,882,924		\$1,882,924	81.0000	\$1,769,575		\$1,769,575
Wages		\$15,150		\$15,150				\$0
Maintenance and Operation			\$267,279	\$267,279			\$260,254	\$260,254
Equipment			\$1,000	\$1,000				\$0
Travel		• •	\$750	\$750				\$0
Computer Services			\$1,000	\$1,000				\$0
	88.0000	\$1,968,074	\$270,029	\$2,238,103	82.0000	\$1,839,574	\$260,254	\$2,099,828
Utilities								
B5850-106354-14001								
Administrative and Professional	1.0000	\$81,000		\$81,000	1.0000	\$80,000		\$80,000
Classified Salaries	35.0000	\$1,251,777		\$1,251,777	35.0000	\$1,252,651		\$1,252,651
Wages		\$15,500		\$15,500				\$0
Maintenance and Operation			\$200,085	\$200,085			\$142,669	\$142,669
Equipment			\$1,000	\$1,000	•			\$0
Travel			\$1,000	\$1,000				\$0
Computer Services			\$1,000	\$1,000				\$0
	36.0000	\$1,348,277	\$203,085	\$1,551,362	36.0000	\$1,332,651	\$142,669	\$1,475,320
TOTAL FACILITIES MANAGEMENT SERVICES								
Administrative and Professional	12.0000	\$967,270	\$0	\$967,270	12.0000	\$957,798	\$0	\$957,798
Classified Salaries	197.0000	\$5,785,441	\$0	\$5,785,441	191.0000	\$5,697,053	\$0	\$5,697,053
Wages, Hazardous Duty Pay, and Longevity		\$40,850	\$0	\$40,850		\$0	\$0	\$0
Maintenance and Operation		\$0	\$1,426,459	\$1,426,459		\$0	\$1,279,637	\$1,279,637
Equipment		\$0	\$4,100	\$4,100		\$0	\$0	\$0
Travel		\$0	\$3,200	\$3,200		\$0	\$17,498	\$17,498
Computer Services		\$0	\$4,100	\$4,100		\$0	\$0	\$0
	209.0000	\$6,793,561	\$1,437,859	\$8,231,420	203.0000	\$6,654,851	\$1,297,135	\$7,951,986

OPERATION & MAINTENANCE OF PLANT PURCHASED UTILITIES		2012-2013				201		
Appropriated Items	FTE	Salaries & Wages	Other Expenses	Total	FTE	Salaries & Wages	Other Expenses	Total
Purchased Utilities								
B5880-106356-14001								
Administrative and Professional				\$0				\$0
Classified Salaries				\$0				\$0
Wages				\$0				\$0
Maintenance and Operation				\$0				\$0
Equipment				\$0				\$0
Travel				\$0				\$0
Computer Services				\$0				\$0
Purchased Utilities			\$0	\$0			\$0	\$0
TOTAL PURCHASED UTILITIES	0.0000	\$0	\$0	\$0	0.0000	\$0	\$0	\$0

PPERATION & MAINTENANCE OF PLANT SPECIAL ITEMS - TUITION REVENUE BONDS		201:	2-2013			201	3-2014	
Appropriated Items	FTE	Salaries & Wages	Other Expenses	Total	FTE	Salaries & Wages	Other Expenses	Total
Tuition Revenue Bonds Z9001-106378-14001 Other Debt			\$9,708,639	\$9,708,639			\$9,710,410	\$9,710,410
Z9001-106378-14001			\$0	\$0			\$0	\$0
	0.0000	\$0	\$9,708,639	\$9,708,639	0.0000	\$0	\$9,710,410	\$9,710,410
** General Account	0.0000	\$0	\$9,708,639	\$9,708,639	0.0000	\$0	\$9,710,410	\$9,710,410
General Account Administrative and Professional						* -		
Classified Salaries	15.8300 287.9500	\$1,382,095 \$8,840,673	\$0 \$0	\$1,382,095 \$8,840,673	15.6811 280.3100	\$1,371,826 \$8,937,658	\$0 \$0	\$1,371,826 \$8,937,658
Wages, Hazardous Duty Pay, and Longevity	0.0000	\$145,341	\$0	\$145,341	0.0000	\$120,000	\$0 \$0	\$120,000
Maintenance and Operation	0.0000	\$0	\$2,061,898	\$2,061,898	0.0000	\$0	\$1,576,770	\$1,576,770
Equipment	0.0000	\$0	\$4,100	\$4,100	0.0000	\$0	\$110,000	\$110,000
Travel	0.0000	\$0	\$3,200	\$3,200	0.0000	\$0	\$27,500	\$27,500
Computer Services	0.0000	\$0	\$4,100	\$4,100	0.0000	\$0	\$0	\$0
Purchased Utilities	0.0000	\$0	\$0	\$0	0.0000	\$0	· \$0	
TOTAL OPERATION & MAINTENANCE OF PLANT	303.7800		****		***********	~~~~~~~~~~~~~~~~~~~~~~~~~~~~~~~~~~~~~~~	· · · · · · · · · · · · · · · · · · ·	\$0

SCHOLARSHIPS & FELLOWSHIPS SCHOLARSHIPS		201	2-2013		2013-2014				
Appropriated Items	FTE	Salaries & Wages	Other Expenses	Total	FTE	Salaries & Wages	Other Expenses	Total	
Scholarships									
Z9050-106363-14001									
Administrative and Professional									
Classified Salaries									
Wages									
Maintenance and Operation									
Equipment									
Travel									
Computer Services									
Scholarships			\$125,000	\$125,000			\$125,000	\$125,000	
	-	\$0	\$125,000	\$125,000		\$0	\$125,000	\$125,000	

		2012	2-2013					
Appropriated Items	FTE	Salaries & Wages	Other Expenses	Total	FTE	Salaries & Wages	Other Expenses	Total
TOTAL EDUCATIONAL & GENERAL BUDGETED EXPEN	DITURES							
Faculty Salaries	442.730	\$52,905,076	\$0	\$52,905,076	409.868	\$50,076,338	\$0	\$50,076,338
Teaching Assistants	41.850	\$1,581,624	\$0	\$1,581,624	31.944	\$1,433,351	\$0	\$1,433,351
Administrative and Professional	215.010	\$22,920,201	\$0	\$22,920,201	204.944	\$22,902,442	\$0	\$22,902,442
Classified Salaries	1,294.230	\$48,496,876	\$0	\$48,496,876	1,282.388	\$51,320,704	\$0	\$51,320,704
Wages, Hazardous Duty Pay, and Longevity	-	\$2,697,912	\$0	\$2,697,912	-	\$3,680,021	\$0	\$3,680,021
Staff Benefits (excluding Longevity)	-	\$0	\$41,800,000	\$41,800,000	-	\$0	\$42,608,077	\$42,608,077
Maintenance and Operation	-	\$0	\$15,488,233	\$15,488,233	-	\$0	\$22,052,176	\$22,052,176
Equipment	-	\$0	\$85,720	\$85,720	-	\$0	\$122,412	\$122,412
Computer Services	-	\$0	\$104,700	\$104,700	-	\$0	\$0	\$0
Unallocated	-	\$0	\$0	\$0	-	\$0	\$0	\$0
Special Projects	-	\$0	\$0	\$0	-	\$0	\$0	\$0
Travel	•	\$0	\$138,694	\$138,694	-	\$0	\$427,043	\$427,043
Purchased Utilities	-	\$0	\$1,500,000	\$1,500,000	•	\$0	\$1,500,000	\$1,500,000
Scholarships	-	\$0	\$125,000	\$125,000	-	\$0	\$125,000	\$125,000
Library Books, Serials and Bindings	-	\$0	\$750,893	\$750,893	-	\$0	\$0	\$0
General Account/Sub-Grants/TRB's/Other Debt	<u>-</u>	\$0	\$9,708,639	\$9,708,639	· •	\$0	\$9,710,410	\$9,710,410
•	1,993.820	\$128,601,689	\$69,701,879	\$198,303,568	1,929.143	\$129,412,856	\$76,545,118	\$205,957,974

Service Department Funds



#### THE UNIVERSITY OF TEXAS HEALTH SCIENCE CENTER AT SAN ANTONIO SERVICE DEPARTMENTS BUDGET SUMMARY FISCAL YEAR 2013-2014

				Transfers	In (out)		•	
	Fund 21001	Estimated	Budgeted	Debt		Excess	Beginning	Ending
Department	Project ID	Income	Expenses	Service	Other	Income	Balance	Balance
Radiology - Image Acquisition Facility	M2400-118861	\$5,000	\$5,000			\$0	\$226	\$226
General Surgery	M2507-121381	\$92,200	\$84,469			\$7,731	\$2,494	\$10,225
Greehey CCRI	M2600	\$305,140	\$316,002			(\$10,862)	\$355,166	\$344,304
Research Imaging Center	M4602-106625	\$823,950	\$803,840			\$20,110	\$0	\$20,110
Electron Microscopy Facility	D1801-106600	\$0	\$0			\$0	\$7,020	\$7,020
Dental Outpatient Clinic	D2300-106613	\$750,000	\$680,315			\$69,685	\$375,366	\$445,051
Dental Implant - Revolving	D2301-106614	\$296,429	\$300,000			(\$3,571)	\$264,175	\$260,604
Dental Clinical Research Facility	D2302-106615	\$0	\$910			(\$910)	\$27,120	\$26,210
Dental Instrument Leasing	D2303-106616	\$885,000	\$849,200			\$35,800	\$303,895	\$339,695
Infection Control Program	D2304-106617	\$416,917	\$350,000			\$66,917	\$333,416	\$400,333
Biochemistry	G1200-154039	\$60,000	\$22,795			\$37,205	\$61,570	\$98,775
Histology & Core Electron Micro.	G1501-106593	\$150,000	\$100,209			\$49,791	\$95,771	\$145,562
SACI Pathology Shared Resources	G1502-106594	\$75,000	\$54,793			\$20,207	\$71,996	\$92,203
Department of Pathology	G1503-106595	\$50,000	\$19,569			\$30,431	\$60,665	\$91,096
Molecular Lab	G1505-106597	\$0	\$15,000			(\$15,000)	\$15,139	\$139
Department of Pathology	G1506-106598	\$40,112	\$54,664		•	(\$14,552)	\$50,000	\$35,448
Molecular Medicine	G2200-106624	\$0	\$3,823			(\$3,823)	\$3,823	\$0
Department of Dental Laboratory Technology	A1800-106601	\$0	\$0			\$0	\$15,488	\$15,488
Department of Dental Hygiene	A1900-116928	\$64,493	\$44,333	*		\$20,160	\$17,992	\$38,152
Laboratory Animal Services	B6400-106602	\$4,868,548	\$5,067,159			(\$198,611)	\$999,688	\$801,077
Optical Imaging Facility	R1201-131526	\$80,000	\$61,737			\$18,263	\$30,811	\$49,074
Mass Spectrometry	R1202-127486	\$124,000	\$123,265			\$735	\$19,616	\$20,351
Flow Cytometry Core Facility	R1203-127487	\$120,000	\$168,582			(\$48,582)	\$66,673	\$18,091
Macromolecular Interactions	R1204-127488	\$75,000	\$64,657			\$10,343	\$29,180	\$39,523
Genomics Research Core	R1205-131527	\$170,000	\$169,768			\$232	\$5,594	\$5,826
NMR Core Facility	R1206-131529	\$35,000	\$26,750			\$8,250	\$0	\$8,250
Microarray	R1207-152726	\$85,000	\$82,405			\$2,595	\$7,893	\$10,488
X-Ray Crystallographic Core	R1208-131528	\$33,000	\$36,207			(\$3,207)	\$43,244	\$40,037
Advanced DNA Technologies	R1209-127489	\$181,000	\$203,059			(\$22,059)	\$25,321	\$3,262
MicroCT Core Laboratory	R1211-131530	\$30,000	\$16,464			\$13,536	\$0	\$13,536
Library	T6100-106618	\$65,000	\$78,300			(\$13,300)	\$82,809	\$69,509
Circuit Library Health Information Network	T6100-106619	\$30,500	\$32,700			(\$2,200)	\$86,902	\$84,702
Instrumentation Services	T5200-106603	\$0	\$21,237			(\$21,237)	\$29,511	\$8,274

#### THE UNIVERSITY OF TEXAS HEALTH SCIENCE CENTER AT SAN ANTONIO SERVICE DEPARTMENTS BUDGET SUMMARY FISCAL YEAR 2013-2014

				Transfers	In (out)			
	Fund 21001	Estimated	Budgeted	Debt	-	Excess	Beginning	Ending
Department	Project ID	Income	Expenses	Service	Other	Income	Balance	Balance
Educational Media Resources	T5500-106607	\$334,000	\$310,640			\$23,360	\$140,042	\$163,402
Print Shop Services	T5501	\$1,750,000	\$1,672,062			\$77,938	\$752,981	\$830,919
Teaching Facilities Support Services	T5600	\$150,000	\$270,303			(\$120,303)	\$124,277	\$3,974
Student Microscope Rental	T5601-106610	\$0	\$11,812			(\$11,812)	\$15,000	\$3,188
Department of Integrated Mgt Info Systems	T5700-118726	\$104,000	\$111,000			(\$7,000)	\$210,883	\$203,883
Web Initiatives	T5800-154460	\$95,000	\$106,245			(\$11,245)	\$15,000	\$3,755
Systems and Network Operations	T6600-125160	\$2,678,320	\$2,627,820			\$50,500	\$394,488	\$444,988
Information Management Client Support	T6700-125161	\$2,825,000	\$2,821,051			\$3,949	\$111,513	\$115,462
Project Management Office	T6800-151447	\$0	\$50,464			(\$50,464)	\$50,464	\$0
General Stores - Linen Services	B5450-119881	\$120,000	\$121,587			(\$1,587)	\$35,939	\$34,352
General Stores	B5451-106568	\$1,470,000	\$1,470,000			\$0	\$552,353	\$552,353
Mail Room Services	B5459-106570	\$560,000	\$544,816			\$15,184	\$33,776	\$48,960
Physical Plant Services	B5801	\$20,511,000	\$20,500,000			\$11,000	\$6,100,537	\$6,111,537
Fire and Life Safety	B5810-150729	\$107,833	\$97,829			\$10,004	\$0	\$10,004
Department of Central Energy	B5860-117913	\$650,000	\$620,982			\$29,018	\$1,120,420	\$1,149,438
Central Energy Plant	B5860-106622	\$6,000,000	\$6,000,000			\$0	\$0	\$0
SERVICE DEPARTMENTS AND REVOLVING	FUNDS	•	•					•
TOTAL		\$47,266,442	\$47,193,823	\$0	\$0	\$72,619	\$13,146,237	\$13,218,856



### THE UNIVERSITY OF TEXAS HEALTH SCIENCE CENTER AT SAN ANTONIO DESIGNATED FUNDS BUDGET SUMMARY FISCAL YEAR 2013-2014

				Transfe	rs In (out)			
	23xxx	Estimated	Budgeted	Debt		Excess	Beginning	Ending
Department	Dept ID	Income	Expenses	Service	Other	Income	Balance	Balance
Other Designated Funds								
Medical School								
Office of the Dean	M100x	\$307,900	\$612,925		\$2,936,373	\$2,631,348	\$1,758,900	\$4,390,248
Basic Sciences Departments		<b>4</b> ,1	+5.2,020		Ψ2,000,010	Ψ2,001,040	ψ1,730,300	ψ+,000,2+0
Cellular and Structural Biology	G1100	\$685,200	\$510,500		\$1,140,155	\$1,314,855	\$1,276,411	\$2,591,266
Biochemistry	G1200	\$79,540	\$314,810		\$158,443	(\$76,827)	\$824,816	\$747,989
Microbiology	G1300	\$0	\$116,520		\$81,010	(\$35,510)	\$443,575	\$408,065
Pathology	G1500	\$0	\$123,750		\$27,669	(\$96,081)	\$416,157	\$320,076
Pharmacology	G1600	\$8,840	\$172,700		\$423,507	\$259,647	\$96,300	\$355,947
Physiology	G1700	\$4,300	\$159,880		\$106,866	(\$48,714)	\$1,288,641	\$1,239,927
Molecular Medicine	G2200	\$58,400	\$124,730		\$65,589	(\$741)	\$268,403	\$267,662
Clinical Departments		, ,	*		<b>4-1,0-1</b>	(4,,	Ψ200,100	ΨΕσ.,σσΕ
Anesthesiology	M1100	\$0	\$520		\$1,709	\$1,189	\$2,000	\$3,189
Family and Community Medicine	M1300	\$17,140	\$44,800		\$10,940	(\$16,720)	\$121,726	\$105,006
Radiation Oncology	M1400	\$85,600	\$63,100		\$14,075	\$36,575	\$252,006	\$288,581
Medicine	M15xx	\$82,850	\$474,303		\$535,189	\$143,736	\$1,021,462	\$1,165,198
Neurology	M1510	\$0	\$109,050		\$12,908	(\$96,142)	\$239,153	\$143,011
Obstetrics and Gynecology	M1600	\$17,000	\$97,200		\$169,325	\$89,125	\$142,984	\$232,109
Otolaryngology	M1700	\$19,100	\$20,965		\$44,943	\$43,078	\$87,083	\$130,161
Ophthalmology	M1800	\$0	\$7,900		\$9,002	\$1,102	\$14,612	\$15,714
Pediatrics	M1900	\$111,500	\$696,170		\$792.884	\$208,214	\$516,257	\$724,471
Rehabilitation Medicine	M2100	\$0	\$4,100		**,	(\$4,100)	\$37,550	\$33,450
Orthopaedics	M2200	\$0	\$12,900		\$563	(\$12,337)	\$92,338	\$80,001
Psychiatry	M23xx	\$136,100	\$367,650		\$282,753	\$51,203	\$682,437	\$733,640
Radiology	M2400	\$0	\$28,100		\$3,621	(\$24,479)	\$168,431	\$143,952
Surgery	M25xx	\$0	\$85,150		\$66,663	(\$18,487)	\$216,064	\$197,577
Transplant Center	M2509	\$8,600	\$5,500		\$33,577	\$36,677	\$9,200	\$45,877
Neurosurgery	M2506	\$0	\$0		\$1,142	\$1,142	\$1,750	\$2,892
Urology	M2511	\$5,800	\$156,850		\$198,648	\$47,598	\$245,409	\$293,007
Center for Patient Safety and Health Policy	M4100	\$243,750	\$187,900		\$52,803	\$108,653	\$174,911	\$283,564
Epidemiology & Biostatistics	M4608	\$0	\$47,400		\$2,947	(\$44,453)	\$76,454	\$32,001
Clinical Skills Center	M4609	\$690,000	\$318,650		, ,	\$371,350	\$213,168	\$584,518
Institute for Health Promotion & Research	M4612	\$0	\$126,000		\$243,471	\$117,471	\$259,206	\$376,677
Regional Academic Health Center (RAHC)	M4700	\$114,060	\$46,000		(\$95,826)	(\$27,766)	\$1,617,402	\$1,589,636
Graduate School for Biomedical Sciences								
Office of the Dean	G1000	\$0	\$465,300		\$860,055	\$394,755	\$392,131	\$786,886

### THE UNIVERSITY OF TEXAS HEALTH SCIENCE CENTER AT SAN ANTONIO DESIGNATED FUNDS BUDGET SUMMARY FISCAL YEAR 2013-2014

		Estimated		Transfe	rs In (out)			
Department	23xxx Dept ID		Budgeted	Debt		Excess	Beginning	Ending
Department	Бери іб	Income	Expenses	Service	Other	Income	Balance	Balance
Other Designated Funds								
Dental School								
Office of the Dean	D1000	\$43,300	\$395,150		\$1,141,413	\$789,563	\$801,200	\$1,590,763
Dental Laboratory Technology	A1800	\$0	\$130		. , ., -	(\$130)	\$5,000	\$4,870
Dental Hygiene	A1900	\$43,200	\$107,800			(\$64,600)	\$120,700	\$56,100
Oral and Maxillofacial Surgery	D2100	\$0	\$5,700			(\$5,700)	\$18,100	\$12,400
Dental Outpatient Clinic	D2300	\$949,800	\$612,000			\$337,800	\$759,200	\$1,097,000
Comprehensive Dentistry	D5100	\$64,650	\$82,300			(\$17,650)	\$534,600	\$516,950
Development Dentistry	D5200	\$6,800	\$100			\$6,700	\$21,500	\$28,200
School of Health Professions								
Office of the Dean	A1000	\$189,800	\$213,600		\$21,970	(\$1,830)	\$322,700	\$320,870
Clinical Laboratory Sciences	A1100	\$125,620	\$63,900		<b>+,</b>	\$61,720	\$183,400	\$245,120
Emergency Medical Technology	A1200	\$1,021,800	\$634,750			\$387,050	\$265,000	\$652,050
Occupational Therapy	A1300	\$106,900	\$55,350			\$51,550	\$51,300	\$102,850
Physical Therapy	A1400	\$158,200	\$94,500		\$4,000	\$67,700	\$117,600	\$185,300
Respiratory Care	A1500	\$63,220	\$66,750			(\$3,530)	\$20,600	\$17,070
Physician Assistant Studies	A1700	\$195,250	\$139,250			\$56,000	\$46,600	\$102,600
Nursing School								
Office of the Dean	N1000	\$964,487	\$638,800		\$44,448	\$370,135	\$608,100	\$978,235
HRCSM-Hith Rest & Care Sys Mgt	N1200	\$58,350	\$79,150		\$20,000	(\$800)	\$145,100	\$144,300
FCHS-Family & Community HS	N1300	\$9,360	\$38,000		\$20,000	(\$8,640)	\$79,300	\$70,660
Organized Activities						\$0		\$0
Library	T6100	\$941,800	\$498,150			\$443,650	\$50,000	\$493,650
Continuing Education	23003							
Medical	M2900/M4825	\$6,726,131	\$5,272,650			\$1,453,481	\$234,900	\$1,688,381
Dental	D2500	\$1,763,100	\$836,400			\$926,700	\$1,456,500	\$2,383,200
Nursing	N1600	\$631,500	\$404,300			\$227,200	\$293,700	\$520,900
Allied Health	A21xx	\$36,280	\$33,800			\$2,480	\$39,300	\$41,780
Teleconference	T6200	\$102,900	\$125,883			(\$22,983)	\$27,500	\$4,517
		+·,	+ ,			. (+,0)	<del></del>	¥ .,= .,

#### THE UNIVERSITY OF TEXAS HEALTH SCIENCE CENTER AT SAN ANTONIO DESIGNATED FUNDS BUDGET SUMMARY FISCAL YEAR 2013-2014

		Transfers In (out)									
	23xxx	Estimated	Budgeted	Debt		Excess	Beginning	Ending			
Department  Other Designated Funds  Special Items Instruction Permanent Health Fund Regional Academic Health Center (RAHC) Tobacco RAHC Graduate Medical Education (Valley Baptist) Laredo Extension Campus  Special Items Research Greehey Children's Cancer Research Institute (CCR San Antonio Life Sciences Institute (SALSI) Barshop Institute for Longevity and Aging Studies Research Imaging Institute (RII) Cancer Therapy Research Center (CTRC)  General Administration Office of the President Indirect Cost Recoveries Executive Vice President for Business Affairs Office Of Budget and Financial Planning Assistant Vice President for Business Affairs Accounting Bursar Purchasing	Dept ID	Income	Expenses	Service	Other	Income	Balance	Balance			
Other Designated Funds											
Special Items Instruction											
Permanent Health Fund	23055	\$1,908,093	\$1,294,350			\$613,743	\$1,085,500	\$1,699,243			
Regional Academic Health Center (RAHC) Tobacco	23070	\$0	\$209,550		\$585,000	\$375,450	\$2,062,900	\$2,438,350			
RAHC Graduate Medical Education (Valley Baptist)	23071	\$513,560	\$453,550		, , , , , , , ,	\$60,010	\$0	\$60,010			
	23100	\$0	\$0			\$0	\$0	\$0			
Special Items Besearch											
•	23065-M2600	\$11,700,000	\$7,028,350	(\$3,690,188)	\$23,144	\$1,004,606	\$11,247,700	\$12,252,306			
, ,	23090 / 23091	\$0	\$0	(40,000,100)	Ψ20,144	\$0	\$21,900	\$21,900			
, ,	G2300	\$111,170	\$360,750		\$1,580,700	\$1,331,120	\$337,900	\$1,669,020			
, , , , , , , , , , , , , , , , , , , ,	M4602	\$0	\$51,400		\$115,175	\$63,775	\$0	\$63,775			
- · · · · · · · · · · · · · · · · · · ·	H41xx/M48xx	\$5,881,000	\$5,197,700		\$2,531,222	\$3,214,522	\$2,109,600	\$5,324,122			
Constal Administration											
	DECCO/DECC4	044 450 500	40.050.050		(00.000.000)	(0005.040)		004 000 450			
	P5000/B5004	\$11,152,500	\$3,056,053	(DD4.4.000)	(\$9,062,089)	(\$965,642)	\$25,288,100	\$24,322,458			
	B5004	\$30,983,386	\$1,021,050	(\$814,200)	(\$30,871,851)	(\$1,723,715)	\$4,505,005	\$2,781,290			
	B5000	\$0	\$0			\$0	\$0	\$0			
5	B5200	. \$30,300	\$11,400		445.000	\$18,900	\$190,300	\$209,200			
	B5400	\$10	\$3,950		\$45,000	\$41,060	\$44,000	\$85,060			
•	B5410	\$2,200	\$3,150			(\$950)	\$40,900	\$39,950			
	B5411	\$6,100	\$74,600			(\$68,500)	\$85,200	\$16,700			
Purchasing	B5420	\$0	\$53,800		\$9,000	(\$44,800)	\$45,500	\$700			
Exec Vice President for Facilities Planning & Admin	15000	\$0	\$0			\$0	0	\$0			
Vice President and Chief Information Officer	T5000	\$131,700	\$383,000			(\$251,300)	\$1,219,700	\$968,400			
Vice President for Research / Research Enhancement	Rxxxx	\$52,900	\$2,300,200		\$3,692,267	\$1,444,967	\$674,850	\$2,119,817			
Vice President for Human Resources	B6000	\$62,600	\$169,250		\$48,500	(\$58,150)	\$116,200	\$58,050			
Designated Tuition	B5000	\$17,435,944	\$2,116,937		(\$15,319,007)	\$0	\$0	\$0			
Vice President for Academic Administration	H1000	\$9,900	\$1,000			\$8,900	\$133,750	\$142,650			
Student Services	E51xx	\$3,061,350	\$2,380,250			\$681,100	\$3,169,400	\$3,850,500			
General Institutional Expense											
Vacation Lump Sum	Z9001	\$0	\$2,500,000		\$2,500,000	\$0	\$6,183,400	\$6,183,400			
Technology Ventures	23002-H1100	\$1,375,550	\$1,095,850			\$279,700	(\$1,605,350)	(\$1,325,650)			
Institutional Advancement	U5000	\$420,100	\$578,500		\$159,000	\$600	\$138,100	\$138,700			
Communications	U5100	\$0	\$191,000		\$182,400	(\$8,600)	\$26,950	\$18,350			

#### THE UNIVERSITY OF TEXAS HEALTH SCIENCE CENTER AT SAN ANTONIO DESIGNATED FUNDS BUDGET SUMMARY FISCAL YEAR 2013-2014

		31	•	Transfe	ers In (out)	•		
_	23xxx	Estimated	Budgeted	Debt		Excess	Beginning	Ending
Department	Dept ID	Income	Expenses	Service	Other	Income	Balance	Balance
Other Designated Funds								
Operation & Maintenance of Plant								
Purchased Utilities	B5880-122204	\$0	\$16,238,035		16,238,035	\$0	\$0	\$0
Environmental Health and Safety Office	B5630	\$45,900	\$54,200		\$150,000	\$141,700	\$61,700	\$203,400
Scholarships and Fellowships								
Texas Public Education Grants	E5100	\$0	\$1,798,861		\$1,798,861	\$0	\$0	\$0
Subtotal - Other Designated Funds		\$101,762,391	\$64,526,472	(\$4,504,388)	(\$16,161,808)	\$16,569,723	\$76,342,042	\$92,911,765
M.S.R.D.P.	22100	\$276,833,804	\$265,577,123	(\$5,694,714)	(\$373,039)	\$5,188,928	\$81,788.381	\$86,977,309
D.S.R.D.P.	22200	\$15,070,685	\$11,445,091	(\$7,500)	(\$15,304,959)	(\$11,686,865)	\$26,062,720	\$14,375,855
AH.S.R.D.P	22400	\$185,000	\$159,440	<b>\$0</b>	\$0	\$25,560	\$165,000	\$190,560
N.S.R.D.P	22500	\$1,716,739	\$1,350,999	\$0	\$100,000	\$465,740	\$10,500	\$476,240
Subtotal-Designated		\$395,568,619	\$343,059,125	(\$10,206,602)	(\$31,739,806)	\$10,563,086	\$184,368,643	\$194,931,729
Less Required Reserves (UTS155)								
Salary Reserve								\$46,735,838
Fringe Benefits Reserve								\$9,542,034
Other Operating Reserves								\$12,515,102
TOTAL DESIGNATED FUNDS		\$395,568,619	\$343,059,125	(\$10,206,602)	(\$31,739,806)	\$10,563,086	\$184,368,643	\$126,138,755
Transfers Made Up Of:								
To UT System for RFS Debt Service				(\$9,918,784)	\$0			
From UT System for RAHC-Tobacco				\$0	\$585,000			
From UT System for RAP (WCI) Program				\$0	\$150,000			
From E&G Funds - Texas Public Education Grants & L	oans			\$0	\$1,798,861			
To Plant Funds for COHR Debt Financing				\$0	(\$15,000,000)			
To E&G Funds - Designated Tuition for Current Operat		urriculum		\$0	(\$218,567)			
To E&G Funds - For Current Operations from HB4 Res		, 		\$0 ***	\$0°			
To E&G Funds - Investment Income and Other Source		ations/Budget incre	ases	\$0 \$0	(780,455)			
To E&G Funds - F&A's for Current Operations/Budget Total Transfers	mcreases			(\$10,206,602)	(18,274,645) (\$31,739,806)			
Total Hallsters				(\$10,200,002)	(431,739,600)			

# THE UNIVERSITY OF TEXAS HEALTH SCIENCE CENTER AT SAN ANTONIO MEDICAL SERVICES, RESEARCH AND DEVELOPMENT PLAN INCOME AND EXPENSES BUDGET 2013 - 2014

	2012 - 2013 BUDGET	2013 - 2014 BUDGET
Operating Revenues:		
Gross Patient Charges		
Gross Patient Charges Related to Uncompensated Care (Note 2)	\$ 350,835,597	\$ 359,698,925
Other Gross Patient Charges	\$ 100,140,810	\$ 109,293,855
Total Gross Patient Charges	\$ 450,976,407	\$ 468,992,780
Less: Discounts and Allowances	Ψ 100,070,107	Ψ 100,002,700
Contractual Allowances - Medicaid	\$ 157,375,801	\$ 162,480,160
Contractual Allowances - Medicare	\$ 68,399,154	\$ 71,782,060
Contractual Allowances - Managed Care and Other Insurance	\$ 60,113,019	\$ 66,962,293
Other Unreimbursed Medical Charges	\$ 21,000,922	\$ 16,087,033
Bad Debt Expense	\$ 4,306,281	\$ 4,597,584
Total Discounts and Allowances	\$ 311,195,177	\$ 321,909,130
Net Patient Revenues	\$ 139,781,230	\$ 147,083,651
Contractual Revenues	\$ 104,333,395	\$ 114,731,733
Other Operating Revenues	\$ 8,891,886	\$ 14,899,820
Total Operating Revenues	\$ 253,006,511	\$ 276,715,204
Operating Expenses:		
Faculty Salaries	\$ 114,203,768	\$ 127,054,641
Staff Salaries	\$ 48,386,714	\$ 52,918,269
Resident Salaries	\$ -	\$ -
Fringe Benefits	\$ 32,457,699	\$ 36,829,066
Maintenance and Operations	\$ 46,686,478	\$ 42,352,280
Professional Liability Insurance	\$ 1,072,491	\$ 1,037,453
Travel	\$ 1,405,100	\$ 1,108,872
Official Functions	\$ 541,500	\$ 917,785
Other Operating Expenses	\$ -	\$ -
Total Operating Expenses	\$ 244,753,749	\$ 262,218,366
Operating Income (Loss)	\$ 8,252,762	\$ 14,496,838
Non-operating Revenues (Expenses):		
Investment Income	\$ -	\$ 25,000
Net Increase (Decrease) of Fair Value of Investments		\$ 93,600
Other Non-operating Revenues (Expenses)		\$ -
Net Non-operating Revenues (Expenses)	\$ -	
Income (Loss) Before Other Revenues, Expenses, Gains or Losses	\$ 8,252,762	\$ 14,615,438
Transfers In	\$ 800,000	\$ 376,961
Transfers Out	\$ (660,905)	\$ (750,000)
Debt Service-Interest	\$ (5,716,234)	\$ (3,214,714)
Debt Service-Principal	(0), (0),20 ()	\$ (2,480,000)
Capital Outlay	\$ (964,645)	\$ (3,358,757)
Change in MSRDP/PRS Net Assets	\$ 1,710,978	\$ 5,188,928
		Section 1988
Net Assets - Beginning of Year - As Previously Reported	\$ 80,077,403	\$ 81,788,381
Net Assets - Beginning of Year - As Restated	\$ 80,077,403	\$ 81,788,381
Net Assets - End of Year	\$ 81,788,381	\$ 86,977,309

# THE UNIVERSITY OF TEXAS HEALTH SCIENCE CENTER AT SAN ANTONIO DENTAL SERVICES, RESEARCH AND DEVELOPMENT PLAN INCOME AND EXPENSES BUDGET 2013 - 2014

	2012 - 2013 BUDGET	2013 - 2014 BUDGET
Operating Personner	DODGET	DODGET
Operating Revenues: Gross Patient Charges	A 40.070.070	A 45 050 005
Gross Patient Charges Related to Uncompensated Care (Note 2)	\$ 13,279,076	\$ 15,070,685
Other Gross Patient Charges  Total Gross Patient Charges	A 10 000 000	
Less: Discounts and Allowances	\$ 13,279,076	\$ 15,070,685
Contractual Allowances - Medicaid		
Contractual Allowances - Medicare		
Contractual Allowances - Managed Care and Other Insurance		AND RESTRICTION
Other Unreimbursed Medical Charges  Bad Debt Expense		
Total Discounts and Allowances  Net Patient Revenues	\$ -	\$ -
[20일본 10일	\$ 13,279,076	\$ 15,070,685
Contractual Revenues		
Other Operating Revenues	A 10.070.070	
Total Operating Revenues	\$ 13,279,076	\$ 15,070,685
Operating Expenses:		
Faculty Salaries	\$ 2,619,102	\$ 3,162,784
Staff Salaries	2,294,971	2,249,955
Resident Salaries	96,080	517.952
Fringe Benefits	1,222,496	1,078,352
Maintenance and Operations	4,634,654	4,064,960
Professional Liability Insurance	35,792	31,042
Travel	218,401	204,966
Official Functions	122,085	133,080
Other Operating Expenses		
Total Operating Expenses	\$ 11,243,581	\$ 11,443,091
Operating Income (Loss)	\$ 2,035,495	\$ 3,627,594
Non-operating Revenues (Expenses):		
Investment Income	\$ -	\$ -
Net Increase (Decrease) of Fair Value of Investments		
Other Non-operating Revenues (Expenses)		
Net Non-operating Revenues (Expenses)	\$ -	\$ -
Income (Loss) Before Other Revenues, Expenses, Gains or Losses	\$ 2,035,495	\$ 3,627,594
Transfers in	\$ 796,685	\$ -
Transfers Out	(314,787)	(15,304,959)
Debt Service-Interest	(150,000)	(7,500)
Debt Service-Principal		
Capital Outlay	(40,688)	(2,000)
Change in MSRDP/PRS Net Assets	\$ 2,326,705	\$ (11,686,865)
Net Assets - Beginning of Year - As Previously Reported Restatements	\$ 22,500,000	\$ 26,062,720
Net Assets - Beginning of Year - As Restated	\$ 22,500,000	\$ 26,062,720
Net Assets - End of Year	\$ 24,826,705	\$ 14,375,855

# THE UNIVERSITY OF TEXAS HEALTH SCIENCE CENTER AT SAN ANTONIO ALLIED HEALTH SERVICES, RESEARCH AND DEVELOPMENT PLAN INCOME AND EXPENSES BUDGET 2013 - 2014

		12 - 2013 BUDGET	2013 - 2014 BUDGET		
Operating Revenues:					
Gross Patient Charges	\$	138,000	\$	185,000	
Gross Patient Charges Related to Uncompensated Care (Note 2)					
Other Gross Patient Charges					
Total Gross Patient Charges	\$	138,000	\$	185,000	
Less: Discounts and Allowances Contractual Allowances - Medicaid					
Contractual Allowances - Medicare					
Contractual Allowances - Managed Care and Other Insurance					
Other Unreimbursed Medical Charges					
Bad Debt Expense					
Total Discounts and Allowances	\$		\$		
Net Patient Revenues	\$	138,000	\$	185,000	
Contractual Revenues	Ψ	-	Ψ	100,000	
Other Operating Revenues					
Total Operating Revenues	\$	138,000	\$	185,000	
Operating Expenses:					
Faculty Salaries	\$	88,000	\$	102,000	
Staff Salaries		10,000		12,000	
Resident Salaries					
Fringe Benefits		8,250		11,440	
Maintenance and Operations		26,000		34,000	
Professional Liability Insurance Travel					
Official Functions					
Other Operating Expenses					
Total Operating Expenses	\$	132,250	\$	159,440	
Total Operating Expenses		102,200		100,110	
Operating Income (Loss)	\$	5,750	\$	25,560	
Non-operating Revenues (Expenses):					
Investment Income	\$		\$		
Net Increase (Decrease) of Fair Value of Investments					
Other Non-operating Revenues (Expenses)	_		_	-	
Net Non-operating Revenues (Expenses)	\$		\$		
Income (Loss) Before Other Revenues, Expenses, Gains or Losses	\$	5,750	\$	25,560	
Transfers In	\$		\$		
Transfers Out					
Debt Service-Interest					
Debt Service-Principal					
Capital Outlay	-	F 750	•	05 500	
Change in MSRDP/PRS Net Assets	\$	5,750	\$	25,560	
Net Assets - Beginning of Year - As Previously Reported	\$	175,000	\$	165,000	
Restatements Net Assets - Beginning of Year - As Restated	\$	175,000	\$	165,000	
Net Assets - End of Year	\$	180,750	\$	190,560	
Het Assets - Life of Teal	=	100,700	-	.00,000	

# THE UNIVERSITY OF TEXAS HEALTH SCIENCE CENTER AT SAN ANTONIO NURSING CLINICAL ENTERPRISE HEALTH SERVICES, RESEARCH AND DEVELOPMENT PLAN INCOME AND EXPENSES BUDGET 2013 - 2014

		12 - 2013 BUDGET		013 - 2014 BUDGET
Operating Revenues:				
Gross Patient Charges	\$	300,300	\$	400 500
Gross Patient Charges Related to Uncompensated Care (Note 2)	Φ	300,300	Ф	466,560
Other Gross Patient Charges (DSRIP Revenue)			•	1 020 170
Total Gross Patient Charges	\$	300,300		1,030,179
Less: Discounts and Allowances	Ψ	300,300	Ψ	1,490,739
Contractual Allowances - Medicaid				
Contractual Allowances - Medicare				
Contractual Allowances - Managed Care and Other Insurance				
Other Unreimbursed Medical Charges				
Bad Debt Expense				
Total Discounts and Allowances	\$			Tarrest High
Net Patient Revenues	\$	300,300	\$	1,496,739
Contractual Revenues		145,684		220,000
Other Operating Revenues				
Total Operating Revenues	\$	445,984	\$	1,716,739
Operating Expenses:				
Faculty Salaries	\$	121,650	\$	444,704
Staff Salaries		111,411		481,048
Resident Salaries				
Fringe Benefits		60,596		249,278
Maintenance and Operations		123,643		127,389
Professional Liability Insurance		-		THE ACT
Travel		4,950		13,900
Official Functions		1,000		
Other Operating Expenses		8,000		34,680
Total Operating Expenses	\$	431,250	\$	1,350,999
Operating Income (Loss)	\$	14,734	\$	365,740
Non-operating Revenues (Expenses):				
Investment Income	\$		\$	-
Net Increase (Decrease) of Fair Value of Investments				
Other Non-operating Revenues (Expenses)				
Net Non-operating Revenues (Expenses)	\$		\$	
Income (Loss) Before Other Revenues, Expenses, Gains or Losses	\$	14,734	\$	365,740
Transfers In	\$	99,600	\$	100,000
Transfers Out				
Debt Service-Interest				
Debt Service-Principal		Company of the Compan		
Capital Outlay				
Change in MSRDP/PRS Net Assets	\$	114,334	\$	465,740
Net Assets - Beginning of Year - As Previously Reported	\$	10,500	\$	10,500
Net Assets - Beginning of Year - As Restated	\$	10,500	\$	10,500
Net Assets - End of Year	\$	124,834	\$	476,240

### THE UNIVERSITY OF TEXAS HEALTH SCIENCE CENTER AT SAN ANTONIO Summary of Designated Tuition Budget 2013 - 2014

Estimated Income Pre-HB3015 Designated Tuition		Old d	ata	
Medical/Dental Students	1,200 students @ \$1,725 per student	\$	2,070,000	
All Other	Approx. 34,400 SCH @ \$40 per SCH	\$	1,582,000	
Post-HB3015 Designated Tuition			\$	3,652,000
Health Professions (formerly Allied Health)	\$50 per SCH - Clinical Lab Science \$70 per SCH - Dental Hygiene \$65 per SCH - Respiratory Care \$75 per SCH - Occupational Therapy \$95 per SCH - Physical Therapy \$89 per SCH - Physician Assistant Studies \$78 per SCH - Deaf Sciences \$30 per SCH - Emergency Medical Technology, Emergency Health Sciences	\$	1,473,625	
Nursing School	\$154 per SCH - graduate (\$234 per SCH non-resident) \$111 per SCH - undergraduate (\$184 per SCH non- resident)	\$	2,353,460	
Graduate School	\$57 per SCH - graduate & undergraduate (\$116 per SCH non-resident)	\$	489,384	
Medical School	\$6,225 per resident, \$7,532 per non-resident	\$	5,055,685	
Dental School	\$8,800 per student  Dental Endodontics - \$74 per SCH for 1st years, \$86 per SCH for 2nd years  Dental Diagnostics - \$30.30 per SCH  Dental International - \$40,000 per student	\$	4,411,790 	6 13,783,944_
Total - Estimated Income			_\$	17,435,944
Estimated Uses				
Mandatory 15-20% Set-Aside (Financia Transfer to E&G Funds -	I Aid), including Mandatory 5% Set-Aside for the Be On Time Program	\$	2,116,937	
Blackboard Assessment		\$	218,567	
Transfer within Designated Funds - Purchased Utilities Expenses		\$	15,100,440	
Total - Estimated Uses			_\$	17,435,944
FY 2013-2014 Ending Balance			\$	



Auxiliary Enterprises Funds



### THE UNIVERSITY OF TEXAS HEALTH SCIENCE CENTER AT SAN ANTONIO AUXILIARY BUDGET SUMMARY FISCAL YEAR 2013-2014

	Transfers In (out)										
Department	35001 Project ID	Estimated Income	Budgeted Expenses	Debt Service	Other	Excess Income	Beginning Balance	Ending Balance			
Bookstore	B5470-108767	\$65,229	\$46,766			\$18,463	\$986,458	\$1,004,921			
Cafeteria	B5471-108779	\$109,674	\$109,674			\$0	\$69,479	\$69,479			
Student Services	E5100-E5104	\$10,500	\$537,910		\$582,836	\$55,426	\$74,040	\$129,466			
Spectrum Wellness Center	E5103	\$1,907,492	\$1,400,000	(\$438,431)		\$69,061	\$403,396	\$472,457			
VP Academic Fac & Studt Afs	H1000	\$1,059,625	\$0		(\$873,836)	\$185,789	\$155,253	\$341,042			
Student Health Clinic	N1012-131689	\$0	\$189,189		\$326,000	\$136,811	\$27,033	\$163,844			
Concession Income	B5452-108797	\$76,013	\$41,808		(\$35,000)	(\$795)	\$784,830	\$784,035			
University Police	B6200	\$4,320,300	\$2,515,776	(\$601,175)	(\$297,429)	\$905,920	\$791,052	\$1,696,972			
Computer Store	T6700-125162	\$2,450,000	\$2,192,174			\$257,826	\$126,859	\$384,685			
AUXILIARY ENTERPRISES FUNDS TOTAL		\$9,998,833	\$7,033,297	(\$1,039,606)	(\$297,429)	\$1,628,501	\$3,418,400	5,046,901			

					·	
			·			

**Contracts and Grants Funds** 



# THE UNIVERSITY OF TEXAS HEALTH SCIENCE CENTER AT SAN ANTONIO RESTRICTED FUNDS - CONTRACTS AND GRANTS FUNDS BUDGET SUMMARY FISCAL YEAR 2013-2014

					Transfers	In (out)			
	40000-44999	Estimated		Budgeted	Debt	· · · · · · · · · · · · · · · · · · ·	Excess	Beginning	Ending
Department	Dept ID	 Income		Expenses	Service	Other	Income	Balance	Balance
School of Medicine									
Office of the Dean	M1000	\$ 561,270	\$	561,270					
Cellular & Structural Biology	G1100	\$ 3,924,487	\$	3,924,487					
Biochemistry	G1200	\$ 5,085,318	\$ .	5,085,318					
Microbiology	G1300	\$ 4,910,073	\$	4,910,073					
Pathology	G1500	\$ 1,182,200	\$	1,182,200					
Pharmacology	G1600	\$ 6,938,708	\$	6,938,708					
Physiology	G1700	\$ 5,037,120	\$	5,037,120					
Molecular Medicine	G2200	\$ 4,602,997	\$	4,602,997					
CTRC	H4100	\$ 1,839,508	\$	1,839,508					
Center for Medical Humanities & Ethics	M1005	\$ 229,512	\$	229,512					
Anesthesiology	M1100	\$ 67,007	\$	67,007	•				
Family & Community Medicine	M1300	\$ 1,176,778	\$	1,176,778					
Medicine	M1500	\$ 18,383,924	\$	18,383,924					
Neurology	M1510	\$ 386,713	\$	386,713					
Obstetrics and Gynecology	M1600	\$ 5,401,306	\$	5,401,306					
Otolaryngology	M1700	\$ 552,493	\$	552,493					
Ophthalmology	M1800	\$ 419,970	\$	419,970					
Pediatrics	M1900	\$ 5,969,717	\$	5,969,717					
Rehabilitation Medicine	M2100	\$ 127,214	\$	127,214					
Orthopaedics	M2200	\$ 62,617	\$	62,617					
Psychiatry	M2300	\$ 17,364,908	\$	17,364,908					
Radiology	M2400	\$ 270,582	\$	270,582					
Surgery	M2500	\$ 3,138,723	\$	3,138,723					
Cardiothoracic Surgery	M2501	\$ 1,162,438	\$	1,162,438					
Neurosurgery	M2506	\$ 7,148	\$	7,148					
Transplant Center	M2509	\$ 777,901	\$	777,901					
Urology	M2511	\$ 6,446,270	\$	6,446,270					
Epidemiology & Biostatics	M4608	\$ 816,465	\$	816,465					
Dental School									
Office of the Dean	D1000	\$ 1,098,555	\$	1,098,555					
Endodontics	D1300	\$ 994,065	\$	994,065					
Orthodontics	D1600	\$ 17,652	\$	17,652					

# THE UNIVERSITY OF TEXAS HEALTH SCIENCE CENTER AT SAN ANTONIO RESTRICTED FUNDS - CONTRACTS AND GRANTS FUNDS BUDGET SUMMARY FISCAL YEAR 2013-2014

Department	40000-44999 Dept ID	 Estimated Income	 Budgeted Expenses	Transfers Debt Service	Other	Excess Income	Beginning Balance	Ending Balance
Pediatric Dentistry	D1700	\$ 207,563	\$ 207,563					
Periodontics	D1800	\$ 1,295,200	\$ 1,295,200					
Oral & Maxillofacial Surgery	D2100	\$ 208,247	\$ 208,247				•	
Salinas Outreach Clinic	D3200	\$ 29,534	\$ 29,534					
Comprehensive Dentistry	D5100	\$ 2,927,854	\$ 2,927,854					
Developmental Dentistry	D5200	\$ 303,289	\$ 303,289					÷
School of Health Professions				•				
Office of the Dean	A1000	\$ 163,147	\$ 163,147					•
Clinical Laboratory Sciences	A1100	\$ 545,031	\$ 545,031					•
Emergency Medical Technology	A1200	\$ 2,291,043	\$ 2,291,043					
Occupational Therapy	A1300	\$ 62,964	\$ 62,964					
Physician Assistant Studies	A1700	\$ 153,500	\$ 153,500					
Graduate School of Biomedical Sciences								
Office of the Dean	G1000	\$ 283,091	\$ 283,091					
School of Nursing								
Office of the Dean	N1000	\$ 401,038	\$ 401,038			•		
Nursing Research	N1009	\$ 216,097	\$ 216,097					
HRCSM-Hith Rest & Care Sys Mgt	N1200	\$ 1,439,425	\$ 1,439,425					
FCHS-Family & Community HS	N1300	\$ 822,014	\$ 822,014					
Family Nursing	N1400	\$ 320,794	\$ 320,794					
Special Items								
President's Office	P5000	\$ 45,600	\$ 45,600					
School of Public Health	P5700	\$ 83,518	\$ 83,518					
Barshop Institute for Longevity and Aging Studies	G2300	\$ 7,089,269	\$ 7,089,269					
Research Imaging Institute	M4602	\$ 4,036,716	\$ 4,036,716					
Greehey Children's Cancer Research Institute	M2600	\$ 2,629,292	\$ 2,629,292					
Center for Healthy Aging	M2730	\$ 65,181	\$ 65,181					
Pharmacotherapy Education & Research Center	M4611	\$ 53,606	\$ 53,606					
Institute for Health Promotion Research	M4612	\$ 3,909,875	\$ 3,909,875					
ERAHC Research	M4725	\$ 234,363	\$ 234,363					

## THE UNIVERSITY OF TEXAS HEALTH SCIENCE CENTER AT SAN ANTONIO RESTRICTED FUNDS - CONTRACTS AND GRANTS FUNDS BUDGET SUMMARY FISCAL YEAR 2013-2014

Department	40000-44999 Dept ID	***	Estimated Income		Budgeted Expenses	Transfers  Debt  Service	In (out) Other	Excess	Beginning Balance	Ending Balance
Institute for Integration of Medicine & Science	R4700	\$	4,393,672	\$	4,393,672					
REACH Center	R4800	\$	220,916	\$	220,916					
Institutional Support & Operation & Maintenance of Plant										
Environmental Health & Safety	B5630	\$	90,556	\$	90,556					
Library	T6100	\$	43,708	\$	43,708			*		
South Texas Program Administration	M4603	\$	544,621	\$	544,621					
Student Services	E5100	\$	1,070,065	\$	1,070,065					
Institutional Review Board	P5400	\$	46,748	\$	46,748					
RESTRICTED CURRENT FUNDS - CONTRACTS AND GRANTS TOTAL		_\$	135,181,176	\$	135,181,176					
Recapitulation:			•							
Federal		\$	85,966,230	\$	85,966,229.78					
State		\$	4,710,507	\$	4,710,507					
Local		\$	11,040,939	\$	11,040,939					
Private			33,463,500		33,463,500.29					<del></del>
TOTAL		\$_	135,181,176	\$	135,181,176				417.	

		÷	



## THE UNIVERSITY OF TEXAS HEALTH SCIENCE CENTER AT SAN ANTONIO RESTRICTED FUNDS - GIFTS BUDGET SUMMARY FISCAL YEAR 2013-2014

				Transfers	In (out)			
	48xxx	Estimated	Budgeted	Debt		Excess	Beginning	Ending
Department	Dept ID	 Income	Expenses	Service	Other	Income	Balance	Balance
School of Medicine								
Office of the Dean	M1000	\$ 583,913	\$ 452,992			\$ 130,921		
Center for Medical Humanities & Ethics	M1005	\$ 489,382	477,573	•		\$ 11,808		
Cellular and Structural Biology	G1100	\$ 189,462	131,639			\$ 57,823		
Biochemistry	G1200	\$ 356,227	182,892			\$ 173,335		
Microbiology	G1300	\$ 268,437	182,941			\$ 85,496		
Pathology	G1500	\$ 867,470	646,702			\$ 220,768		
Pharmacology	G1600	\$ 478,934	445,965			\$ 32,969		
Physiology	G1700	\$ 128,633	116,641			\$ 11,992		
Molecular Medicine	G2200	\$ 750,387	643,100			\$ 107,287		
Anesthesiology	M1100	\$ 67,351	4,320			\$ 63,032		
Family and Community Medicine	M1300	\$ 408,648	289,930			\$ 118,718		
Radiation Oncology	M1400	\$ 398,253	342,050			\$ 56,203		
Medicine	M1500	\$ 3,678,663	3,613,408			\$ 65,255		
Neurology	M1510	\$ 849,663	845,834			\$ 3,829		
Obstetrics and Gynecology	M1600	\$ 498,791	461,953			\$ 36,838		
Otolaryngology	M1700	\$ 116,623	115,000			\$ 1,623		
Ophthalmology	M1800	\$ 869,716	762,179			\$ 107,537		
Pediatrics	M1900	\$ 5,825,623	5,730,823			\$ 94,799		
Rehab Medicine	M2100	\$ 208,674	206,280			\$ 2,394		
Orthopaedics	M2200	\$ 449,955	\$ 359,154			\$ 90,801		
Psychiatry	M2300	\$ 1,666,569	\$ 1,556,196			\$ 110,373		
Radiology	M2400	\$ 412,299	254,786			\$ 157,514	•	
Surgery	M2500	\$ 807,942	636,561			\$ 171,381		
Cardiothoracic Surgery	M2501	\$ 887,667	\$ 741,827			\$ 145,840		
Neurosurgery	M2506	\$ 111,966	\$ 77,941			\$ 34,025		
Transplant Center	M2509	\$ 395,424	\$ 317,885			\$ 77,539		•
Urology	M2511	\$ 445,260	\$ 441,877			\$ 3,384		
Congenital Heart Inst of Texas	M4200	\$ 327,892	\$ 323,359			\$ 4,532		
Epidemiology & Biostatics	M4608	\$ 180,688	\$ 164,656			\$ 16,033		

# THE UNIVERSITY OF TEXAS HEALTH SCIENCE CENTER AT SAN ANTONIO RESTRICTED FUNDS - GIFTS BUDGET SUMMARY FISCAL YEAR 2013-2014


						Transfers I	n (out).		'			
	48xxx		Estimated		Budgeted	Debt	· · · · · · · · · · · · · · · · · · ·		Excess	Beginning	 Ending	
Department	Dept ID		Income		Expenses	Service	Other	:	Income	Balance	Balance	
Dental School Office of the Dean	D.1000			_								
	D1000	\$	555,257		407,823			\$	147,434			
Endodontics Pariodontics	D1300	\$	196,371		174,928			\$	21,443			
Periodontics	D1800	\$	325,850		305,341			\$	20,509			
Oral and Maxillofacial Surgery	D2100	\$	87,592		59,691			\$	27,901			
Comprehensive Dentistry	D1200	\$	1,309,396		1,031,143			\$	278,252			
Developmental Dentistry	D5200	\$	149,342	\$	130,613			\$	18,729			
School of Health Professions			•		ü							
Office of the Dean	A1000	\$	161,578	\$	137,154			\$	24,425			
Clinical Laboratory Sciences	A1100	\$	9,611	\$	6,234			\$	3,376			
Emergency Medical Technology	A1200	\$	81,867		66,434			\$	15,434			
Occupational Therapy	A1300	\$	31,785	\$	13,994			\$	17,790			
Physical Therapy	A1400	\$	34,451	\$	32,444			\$	2,007		 F	
Respiratory Care	A1500	\$	25,960	\$	16,307			\$	9,653	<u>6</u> ,		
Physician Assist Studies	A1700	\$	7,729	\$	6,073			\$	1,656	* ,		
Graduate School of Biomedical Sciences												
Office of the Graduate Dean	G1000	, \$	617,725	\$	528,167			\$	89,558			
School of Nursing												
Office of the Dean	N1000	\$	256,625	\$	249,182			\$	7,443			
HRCSM-Hith Rest & Care Sys Mgt	N1200	\$	177,425	\$	137,306			\$	40,119			
FCHS-Family & Community HS	N1300	\$	60,617	\$	58,348			\$	2,269			
Special Items												
Barshop Institute for Longevity and Aging Studies	G2300	\$	646,289	\$	616,015			\$	30,274			
Greehey Children's Cancer Research Institute	M2600	\$	130,130	\$	128,192	,		\$	1,938			
Research Imaging Center	M4602	\$	56,152		52,820			\$	3,332			
Pharmacotherapy Education and Research Center	M4611	\$	96,512	\$	80,403			\$	16,109		,*	
Institute for Health Promotion Research	M4612	\$	176,535		174,291			\$	2,244	*		
Regional Academic Health Center	M4700	\$	4,094		2,385			\$	1,709			
Cancer Therapy Research Center	H4100	\$	6,253,820	\$	6,110,562			\$	143,257			
Center for Healthy Aging	M2700	\$	19,948	-	18,253			\$	1,695			
, 5 5		*	- ,	•	•			•	•			

## THE UNIVERSITY OF TEXAS HEALTH SCIENCE CENTER AT SAN ANTONIO RESTRICTED FUNDS - GIFTS BUDGET SUMMARY FISCAL YEAR 2013-2014

						Transfers	In (out)				
	48xxx		Estimated		Budgeted	Debt			Excess	Beginning	Ending
Department	Dept ID		Income		Expenses	Service	Other	_	Income	Balance	Balance
Institutional Support & Operation & Maintenance of Plant											
Office of the President	P5000	\$	1,175,187	\$	1,081,057			\$	94,129		
Communications	U5100	\$	6,736	\$	5,033			\$	1,703		
Institutional Advancement	U5000	\$	1,065,740	\$	866,347		-	\$	199,393		
VP Chief Information Officer	T5400	\$	25,350	\$	8,134			\$	17,216		
Institutional Review Board	P5400	\$	278,706	\$	277,004			\$	1,702		
Environmental Health &Safety	B5630	\$	31,265	. \$	10,932			\$	20,333		
Lab Animal Resources	B6400	\$	6,000	\$	5,160			\$	840		
Library	T6100	\$	79,217	\$	58,350			\$	20,867		
Student Services	E5100	\$	937,447	\$	702,625			\$	234,822		
Vice President for Research	R1000	\$	707,271	\$	689,489			\$	17,782		
Institution for Integration of Medicine and Science	R4700	\$	271,728	\$	270,946			\$	781		
Institutional Animal Care Program	E5600	\$	12,000	\$	9,161			\$	2,839		
RESTRICTED CURRENT FUNDS - GIFTS											
TOTAL		_\$	38,789,819	\$	35,054,803	:		\$	3,735,016		

	·		
•			
		•	


Unexpended Plant Funds



### THE UNIVERSITY OF TEXAS HEALTH SCIENCE CENTER AT SAN ANTONIO UNEXPENDED PLANT FUNDS - CURRENT OPERATIONS FISCAL YEAR 2013-2014

				Transfer	s In (out)			
Department	Account	Estimated Income	Budgeted Expenses	Debt Service	Other	Excess Income	Beginning Balance	Ending Balance
Renewals and Replacements	63001	\$1,800,000			(\$1,800,000)	\$0	\$0	\$0
Furniture and Equipment			\$0		\$0	\$0		\$0
Computer Equipment and Services			\$0		\$0	\$0		\$0
Repairs and Maintenance			\$1,800,000		\$1,800,000	\$0		\$0
Other			\$0		\$0	\$0		\$0
UNEXPENDED PLANT FUNDS - CURRENT OPERATIONS TOTAL								
		\$1,800,000	\$1,800,000	\$0	\$0	\$0	\$0	\$0
Transfers Made Up Of: Total Transfers				\$0	\$0			

	•				
			₹		
				•	
,					



#### THE UNIVERSITY OF TEXAS HEALTH SCIENCE CENTER AT SAN ANTONIO 2013 - 2014 OPERATING BUDGET ALPHABETICAL INDEX

	PAGE
	E-38
Academic Center for Excellence in Teaching	
Academic Technology Services	
Affirmative Action Expense	E-57
All Funds Operating Budget by NACUBO Function	. B-2
All Funds Operating Budget Summary	B-1
Allied Health Practice Plan (AHRDP) - Designated	. G-7
Anesthesiology Dental Clinic Service	E-49
Auxiliary Enterprise Funds	H-1
Barshop Institute for Aging Studies	E-47
Barshop Institute for Longevity and Aging Studies	E-44
Basic Sciences - Designated Funds	.G-1
Basic Sciences - Restricted - Contracts and Grants Funds	1-1
Basic Sciences - Restricted - Gifts	
Basic Sciences	E-19
Basic Sciences Unallocated	E-21
Biomedical Engineering	E-23
Bookstore - Auxiliary Funds	. H-1
Budget Rules And Regulations	.A-1
Building Maintenance	
Business Affairs Unallocated	
Business Systems & Technology	E-53
Cafeteria - Auxiliary Funds	. H-1
Campus Technology & Innovations.	E-39
Cancer Therapy Research Center	E-45
Center for Med Humanities & Ethics	.E-1
Central Receiving	E-64
Clinical Laboratory Science	
Comprehensive Dentistry	
Computer Store - Auxiliary Funds	
Concession Income - Auxiliary Funds	
Continuing Education - Designated Funds	
Creative Media Services.	
Custodial Services	
Dental Auxiliary Utilization and Expanded Auxiliary Management	
Dental Clinic Support	
Dental Hygiene	
Dental Laboratory Sciences.	
Dental Laboratory Services.	
Dental Out-Patient Care Clinic	
Dental Practice Plan (DSRDP) - Designated	
Dental School - Designated Funds	
Dental School - Restricted - Contracts and Grants Funds	
Dental School - Restricted - Gifts	
Dental School - Hestinoted - Clinis.	
Dental School Merit Increase	
Dental School Unallocated - Merit Reserve.	
Dental School Unallocated	
Department of Anesthesiology	
Department of Biochemistry	
Department of Cardiothoracic Surgery	
Department of Cardiotholagic Surgery	i=-/

#### THE UNIVERSITY OF TEXAS HEALTH SCIENCE CENTER AT SAN ANTONIO 2013 - 2014 OPERATING BUDGET ALPHABETICAL INDEX

	PAG
Department of Cellular and Structural Biology	.E-19
Department of Emergency Medicine	E-7
Department of Epidemiology & Biostatistics	E-9
Department of Family and Community Medicine	E-2
Department of Medicine	F-3
Department of Microbiology	. E-19
Department of Molecular Medicine	.E-20
Department of Neurology	. E-3
Department of Neurosurgery	. E-8
Department of Obstetrics and Gynecology	E-4
Department of Ophthalmology	E-5
Department of Orthopaedics	.F-6
Department of Otolaryngology - Head and Neck	E-4
Department of Pathology	F-20
Department of Pediatrics	.F-5
Department of Pharmacology	F-20
Department of Physiology	
Department of Psychiatry	F-6
Department of Radiation Oncology	F-3
Department of Radiology	F-6
Department of Rehabilitation Medicine	
Department of Surgery	E-7
Department of Urology	
Designated Funds	
Developmental Dentistry	
Educational And General Funds	
Educational Programs	
Emergency Health Sciences	
Endodontics	
Environmental Health & Safety Office	
Equal Employment Opportunity (EEO) Expense	
Equal Employment Opportunity (EEO) Expense	
Facilities Management	E-01
Facility Space Plan & Real Est.	
Family & Community HS (FCHS)	
Family Practice Clerkships	
Family Practice Generality Family Practice Residency Training	
General Administration	
General Administration - Designated Funds	
General Institutional Expense - Designated Funds	
Graduate Biochemistry	
Graduate Cellular & Structural Biology	
Graduate Medical Education	
Graduate Microbiology	
Graduate Molecular Medicine	
Graduate Pharmacology	
Graduate Physiology	
Graduate School - Restricted - Contracts and Grants Funds	
Graduate School - Restricted - Gifts	
Graduate School	
Graduate School Unallocated - Merit reserve	F-25

#### THE UNIVERSITY OF TEXAS HEALTH SCIENCE CENTER AT SAN ANTONIO 2013 - 2014 OPERATING BUDGET ALPHABETICAL INDEX

	PAGE
Graduate School Unallocated	E-26
Grounds Maintenance	E-65
Health Care	E-49
Hith Rest & Care Syst Mgmt (HRCSM)	
Hospitals and Clinics	E-49
MS Billing Office	
MS Project Management Office	E-37
Information Management Systems (IMS) Business Office	E-53
Information Management Systems (IMS) Client Support Services	
Information Security & Assurance	E-36
Institue for Health Promotion and Research	
Institute of Biotechnology	E-44
Institutional Animal Care Program	E-58
Institutional Support - Restricted - Contracts and Grants Funds	
Institutional Support - Restricted - Gifts	J-3
Institutional Support	E-50
Institutional Support Costs	E-56
Instruction and Academic Support - Educational and General Funds	E-1
Integrated Management Information Systems	E-36
nterdisciplinary Instruction	
internal Audit Office	E-50
international Dentistry Education Program (IDEP)	E-13
nternational Services	E-59
Laboratory Animal Resources	E-35
Laredo Extension Campus (LEC)	E-42
_aredo STBI - Middle Rio Grande Valley	E-41
_aredo STBI - South Central Texas Region	E-41
Laredo STBI - Winter Garden Region	E-41
ibrary - Designated Funds	G-2
ibrary	E-34
Mail Service	E-57
Materials Management	E-57
MD/PhD Program	E-35
Vedical Practice Plan (MSRDP) - Designated	G-5
Medical School - Designated Funds	G-1
Medical School - Educational and General Funds	E-1
Medical School Unallocated - Merit Reserve	E-9
Medical School Unallocated	E-9
Medical School Unallocated	
Viscellaneous General Expense	E-59
Vycobacterial-Mycology Research	E-46
Nursing Practice Plan (NSRDP)- Designated	G-8
Nursing School	E-30
Nursing School Business Office	E-31
	E-32
Nursing School - Designated Funds	G-2
Nursing School Development.	
Nursing School Research	
Nursing School Unallocated - Merit Reserve	
Nursing School Unallocated	
Occupational Health	

#### THE UNIVERSITY OF TEXAS HEALTH SCIENCE CENTER AT SAN ANTONIO 2013 - 2014 OPERATING BUDGET ALPHABETICAL INDEX

	PAGE
Occupational Therapy	
Office of Budget and Financial Planning	
Office of Communications	
Office of Historically Underutilized Busineses	E-55
Office of Institutional Review Board	E-57
Office of Legal Affairs	E-50
Office of Sponsored Programs	
Office of Sponsored Programs	E-38
Office of Strategic Initiatives	E-65
Office of the Accounting Director	E-54
Office of the Assistant Vice President for Business Affairs	E-54
Office of the Bursar	E-54
Office of the Dean of Health Professions	E-27
Office of the Dean of the Dental School	E-13
Office of the Dean of the Graduate School	E-23
Office of the Dean of the Medical School	E-1
Office of the Dean of the Nursing School	E-30
Office of the Director of Purchasing	E-55
Office of the Executive Vice President for Facilities Planning & Operations	E-52
Office of the President	
Office of the Vice President and Chief Financial Officer	E-53
Office of the Vice President and Chief Information Officer	E-52
Office of the Vice President for Human Resources	E-55
Office of the Vice President for Institutional Advancement	E-58
Office of the Vice President for Research	E-52
Office of the Vice President of Academic, Faculty, and Student Affairs	E-51
Office of the Vice President of Academic, Faculty, and Student Affairs - Auxiliary Funds	H-1
Office of the Vice President of Governmental Relations	E-51
Offices of the Associate Deans of the Nursing School	E-30
Online & Blended Learning	E-39
Operation & Maintenance of Plant - Designated Funds	G-4
Operation & Maintenance of Plant - Restricted - Contracts and Grants Funds	.I-3
Operation & Maintenance of Plant - Restricted - Gifts	J-3
Operation and Maintenance of Plant	E-63
Oral and Maxillofacial Surgery	E-15
Organized Activities - Designated Funds	G-2
Organized Activities Related to Instruction	E-35
Payroll Services	E-54
Periodontics	E-15
Physical Therapy	E-28
Physician Assistant Studies	E-29
Podiatry Residency Training	E-11
Purchased Utilities	E-67
RAHC STBI - Corpus Christi/Coastal Bend Area	E-40
RAHC STBI - Lower Rio Grande Valley	E-40
Regional Academic Health Center (RAHC)	
Regulatory Affairs and Compliance	E-50
Research	
Research Enhancement	
Research Imaging Institute	E-44
	F-28

#### THE UNIVERSITY OF TEXAS HEALTH SCIENCE CENTER AT SAN ANTONIO 2013 - 2014 OPERATING BUDGET ALPHABETICAL INDEX

	PAGE
Restricted Funds - Contracts and Grants Funds	
Restricted Funds - Gifts	. J-1
San Antonio Life Sciences Institute (SALSI)	
Scholarships	
Scholarships and Fellowships - Designated Funds	G-4
School of Health Professions - Designated Funds	. G-2
School of Health Professions - Restricted - Contracts and Grants Funds	.1-2
School of Health Professions - Restricted - Gifts	. J-2
School of Health Professions Unallocated - Merit Reserve	.E-29
School of Health Professions Unallocated	. E-29
School of Health Professions	E-27
School of Medicine - Restricted - Contracts and Grants Funds	. I-1
School of Medicine - Restricted - Gifts	. J-1
School of Nursing - Restricted - Contracts and Grants Funds	. 1-2
School of Nursing- Restricted - Gifts	. J-2
Service Departments	
Simulation and Clinical Skills.	E-30
South Texas Program Administration	. E-51
South Texas Technology Management	
Special Items - Designated Funds - Instruction Funds	
Special Items - Designated Funds - Research	
Special Items - Instructional Support	
Special Items - Research	
Special Items - Restricted - Contracts and Grants Funds	
Special Items - Restricted - Gifts	
Special Items - Tuition Revenue Bonds	
Spectrum Wellness Center - Auxiliary Funds	
Staff Benefits	
Student Health Clinic - Auxiliary Funds	
Student Services - Auxiliary Funds	
Student Services Administry 1 and 3	
Summary of Designated Tuition	
Summary of Educational and General Budget - Method of Finance Allocation	C-5
Summary of Educational and General Budget	
Summary of Educational and General Budget	
Systems & Network OperationsSystems & Network Operations	E-37
Fechnology Solutions Group.	E-30
Texas Advanced Research and Technology	E-40
Tuition Revenue Bonds	
Jnexpended Plant Funds - Current Operations	
Jniversity Police - Auxiliary Funds	
University Police	
Jtilities	
Web Initiatives	E-38

	·		



