
THE UNIVERSITY OF TEXAS HEALTH SCIENCE CENTER AT SAN ANTONIO



OPERATING BUDGET FISCAL YEAR ENDING AUGUST 31, 2016

Adopted by the U. T. System Board of Regents August 20, 2015



THE UNIVERSITY OF TEXAS HEALTH SCIENCE CENTER AT SAN ANTONIO



OPERATING BUDGET FISCAL YEAR ENDING AUGUST 31, 2016

Adopted by the U. T. System Board of Regents August 20, 2015

•				

THE UNIVERSITY OF TEXAS HEALTH SCIENCE CENTER AT SAN ANTONIO 2015 - 2016 OPERATING BUDGET TABLE OF CONTENTS

		PAGE
Budget Rules A	And Regulations	Ã-1
	rating Budget Summary	
	rating Budget by NACUBO Function	
	ducational and General Budget	
	ducational and General Budget - Method of Finance Distribution	
	aculty Salaries, Departmental Operating Expenses, and Instructional Administration	
Educational An	nd General Funds	E-1
Ir	nstruction and Academic Support	E-1
	Medical School	E-1
	Dental School	E-14
	Basic Sciences	E-19
	Graduate School	E-23
	School of Health Professions	E-27
	Nursing School	E-30
	Library	E-34
	Organized Activities Related to Instruction	
	Special Items - Instructional Support	
R	desearch	
	Research Enhancement	
	Special Items - Research	
н	lospitals and Clinics	
• • • • • • • • • • • • • • • • • • • •	Dental Out-Patient Care Clinic	
	Anesthesiology Dental Clinic Service	
In	nstitutional Support	
•	General Administration	
	General Institutional Expense	
S	tudent Services	
	taff Benefits	
	perations & Maintenance of Plant	
•	General Institutional Expense	
	Facilities Management Services	
	Purchased Utilities	
	Special Items - Tuition Revenue Bonds	
6		
	cholarships and Fellowshipsotal Educational and General Budget	E-/ I
	ments	
	nds	
	ledical Services, Research and Development Plan (MSRDP)	
	ental Services, Research and Development Plan (DSRDP)	
	llied Health Services, Research and Development Plan (AHSRDP)	
N	ursing Clincial Enterprise Services, Research and Development Plan	G-8
	ummary of Designated Tuition	
	prises Funds	
	ds - Contracts and Grants Funds	
	ds - Gifts	
•	lant Funds - Current Operations	K-1
Alphabetical Inc	dex By Department	L-1

	-		



THE UNIVERSITY OF TEXAS SYSTEM BUDGET RULES AND PROCEDURES

For Fiscal Year Ending August 31, 2016

A. INITIAL BUDGET

- 1. Any transfers subsequent to the approval of the initial budget shall be made only after careful consideration of the allocations, transfer limitations, and general provisions of the current general appropriations act. (See B: Budget Amendments)
- 2. All appointments are subject to the provisions of the U. T. System Board of Regents' *Rules and Regulations ("Regents' Rules")* for the governance of The University of Texas System.
- 3. The established merit policy will be observed in determining salary rates.
- 4. All academic salary rates in the instructional departments of the academic institutions are nine-month rates (September 1 May 31) unless otherwise specified. In the health-related institutions, all salary rates are twelve-month rates unless otherwise specified.
- 5. All appointments of classified personnel are based on twelve-month rates and are made within appropriate salary ranges as defined by the classified personnel Pay Plan approved by the president or Chancellor. All appointments of administrative and professional personnel are based on twelve-month rates.
- 6. Compensation for continuing personnel services (for a period longer than one month), though paid for on an hourly basis, is not to be paid out of maintenance and equipment, or like appropriations, except upon specific approval of the president of the institution or the Chancellor.
- 7. All maintenance and operation, equipment, and travel appropriations are for twelve months (September 1 August 31) and should be budgeted and expended accordingly.

B. BUDGET AMENDMENTS

- 1. Items requiring approval of the U. T. System Administration and subsequent approval by the U. T. System Board of Regents through the Consent Agenda
 - a. Transfers from unappropriated Educational and General Fund Balance.
 - b. New appointments of tenured faculty (Regents' Rule 31007).
 - c. Award of tenure to any faculty member (Regents' Rule 31007).
 - d. New appointments as Regental Professor, Dean Emeritus, Chair Emeritus, or Professor Emeritus (Regents' *Rule* 31001). Titles set forth in Regents' *Rule* 20301 including Chancellor Emeritus, President Emeritus and similar honorary designations are conferred by the U. T. System Board of Regents through the full agenda.
 - e. Appointments, promotions, and salary increases involving the president (Regents' Rules 20201, 20202, 20203).
 - f. New contracts or contract changes involving athletic directors or head coaches whose total annual compensation equals or exceeds the amount specified by Regents' *Rule* 10501 Section 2.2.12.
 - g. Compensation changes for employees whose total annual compensation is \$1,000,000 or above (Regents' Rule 20204).
 - h. Compensation changes for Key Executives as defined by Regents' Rule 20203.
 - i. Increases in budgeted amounts from income for Educational and General, Auxiliary Enterprises, Designated Funds, Service Departments, Revolving Funds, and Plant Funds, subject to the thresholds established in B.5 below.
 - j. Increases to Plant Funds which result from transfers from Educational and General Funds, Auxiliary Enterprises, Designated Funds, Service Departments, and Revolving Funds, subject to the thresholds established in B.5 below.
- 2. Items requiring approval of U. T. System Administration (no Consent Agenda approval required)
 - a. Reappropriation of prior year Educational and General Fund balances, subject to the thresholds established in B.5 below.
 - b. Increases in budgeted amounts from income for Educational and General, Auxiliary Enterprises, Designated Funds, Service Departments, Revolving Funds, and Plant Funds, subject to the thresholds established in B.5 below.

- c. Increases to Plant Funds which result from transfers from Educational and General Funds, Auxiliary Enterprises, Designated Funds, Service Departments, and Revolving Funds, subject to the thresholds established in B.5 below.
- d. Compensation changes for employees whose total annual compensation is \$500,000 or more but less than \$1,000,000 (Regents' *Rule* 20204).
- e. Compensation increases involving tenured faculty of \$10,000 or more at academic institutions and \$25,000 or more at health-related institutions. This includes one-time merit payments.
- f. Appointments and promotions involving administrative and professional personnel reporting directly to the president, a vice president, or the equivalent.
- g. Compensation increases of \$10,000 or more involving administrative and professional personnel reporting directly to the president, a vice president, or the equivalent. This includes one-time merit payments.
- h. All appointments and compensation increases of \$10,000 or more involving employees serving under written employment contracts. This includes one-time merit payments.

3. Items requiring approval of the president only

- a. All interdepartmental transfers.
- b. All budget transfers between line-item appropriations within a department.
- c. Increases in budgeted amounts from income for Auxiliary Enterprises, Designated Funds, Service Departments, and Revolving Funds, subject to the thresholds established in B.5 below.
- d. Reallocation of unallocated Faculty Salaries. All unfilled and uncommitted line-item faculty salary positions will lapse to the institutional "Unallocated Faculty Salaries" account.
- e. Reappropriation of Prior Year Educational and General Fund Balances, subject to the thresholds established in B.5 below.
- f. Promotions involving tenured faculty.
- g. Transactions involving all other personnel except those specified in B.1b, B.1c, B.1d, B.1e, B.1f, B.1g, B.1h, B.2d, B.2e, B.2f, B.2g and B.2h as defined above.

- h. Changes in sources of funds, changes in time assignments, and other changes in status for personnel categorized in Item B.1, provided no change in the individual's salary rate is involved. In the case of Medical Faculty, this provision applies to "Total Compensation."
- i. Summer Session Budgets.
- j. Clinical faculty appointments or changes, including medical or hospital staff, without salary.

4. Effective date of appointments and compensation increases

- a. Any increase in approved compensation for the current fiscal year without a change in classification or position is not to be effective prior to the first day of the month in which the required final approval of the rate change is obtained.
- b. A compensation increase resulting from an appointment to another classification or to a position involving new and different duties may be made effective to the time of the first performance of duties under the new appointment.
- c. The effective date of an appointment is the date on which the individual is first to perform service for the institution under that appointment.
- d. The original appointment during a fiscal year of a person not in a budget for that year or not under an existing appointment for that year may relate back to the first performance of duties during the fiscal year although such person may have been employed in a previous fiscal year and although increased compensation for the same classification or position is involved.

5. Budget amendment criteria

- a. Institutions with budgeted revenue, including transfers from the Available University Fund, of \$1 billion or more will have a threshold of:
 - i. For B.1i and B.1j Equal to or greater than \$2,000,000
 - ii. For B.2a Equal to or greater than \$1,000,000
 - iii. For B.2b and B.2c Equal to or greater than \$1,000,000 and less than \$2,000,000
 - iv. For B.3c and B.3e Less than \$1,000,000
- b. Institutions with budgeted revenue, including transfers from the Available University Fund, between \$250 million and \$1 billion will have a threshold of:
 - i. For B.1i and B.1j Equal to or greater than \$1,000,000
 - ii. For B.2a Equal to or greater than \$500,000
 - ii. For B.2b and B.2c Equal to or greater than \$500,000 and less than \$1,000,000
 - iv. For B.3c and B.3e Less than \$500,000

- c. Institutions with budgeted revenue, including transfers from the Available University Fund, less than \$250 million will have a threshold of:
 - i. For B.1i and B.1j Equal to or greater than \$500,000
 - ii. For B.2a Equal to or greater than \$100,000
 - iii. For B.2b and B.2c Equal to or greater than \$100,000 and less than \$500,000
 - iv. For B.3c and B.3e Less than \$100,000

C. OTHER CONSIDERATIONS


- 1. All appropriations not actually expended or encumbered by August 31 will automatically lapse to the Unappropriated Balance Account except for those reallocated pursuant to Item B.2a and Item B.3e.
- 2. Compensation indicated as "MSRDP Funds," "DSRDP Funds," "PRS Funds", "Allied Health Faculty Services Plan" or "Nursing Clinical Enterprise Health Services, Research and Development Plan" is contingent upon its being earned or available in accordance with the regulations applicable to the Medical Service Research and Development Plan, Dental Service Research and Development Plan, Physicians Referral Service Plan, Allied Health Faculty Services Plan or Nursing Clinical Enterprise Health Services, Research and Development Plan.
- 3. Budgeted expenditures authorized from sources of funds other than Educational and General Funds are contingent upon receipt of such funds. Appointments from such fund sources will not become an obligation of the institution in the event the supplemental or grant funds are not realized.
- 4. Leaves of Absence may be granted only in accordance with provisions contained in Regents' Rule 30201.
- 5. In these Rules, Compensation means total annual compensation as defined by Regents' Rule 20204.

THE UNIVERSITY OF TEXAS SYSTEM

MEDICAL, DENTAL, NURSING, AND ALLIED HEALTH SERVICES, RESEARCH AND DEVELOPMENT PLANS AND PHYSICIANS REFERRAL SERVICE BUDGET RULES AND PROCEDURES

For Fiscal Year Ending August 31, 2016

- 1. These *Rules and Procedures* are to be used for the Medical, Dental, Nursing, and Allied Health Services, Research and Development Plans and Physicians Referral Service Budgets in conjunction with the Rules and Procedures for the General Operating Budget.
- 2. Budgeted expenditures authorized from Medical, Dental, Nursing, and Allied Health Services Research, and Development Plans and Physicians Referral Service are contingent upon receipt of such funds. Appointments and other budget transactions from such fund sources shall not become an obligation of any institution in the event the funds are not realized.
- 3. All income for professional services earned by members of the plans, except royalties, payments for editing scientific publications, and consultation fees as a regional or national consultant to any branch of the U.S. Government as approved by the U.T. System Board of Regents shall be deposited in the appropriate institution's institutional Trust Fund Account.
- 4. Administration, operation, and disbursement of funds shall be in accordance with each institutional plan approved by U. T. System Administration and the U. T. System Board of Regents.
- 5. At U. T. M. D. Anderson Cancer Center, associate members' earnings will be contingent upon the earned income of the member in accordance with the services rendered to the patient assigned to the member's specialty by the chief of the major service. All payments will be approved by the Executive Council of the Physicians Referral Service.
- 6. Budgeted funds can be used for staff retirement and insurance benefits, for actual travel or supplemental travel expenses for attending meetings for the benefit of any institution, for memberships and dues in medical organizations, for official entertainment, and for such other disbursements as may be authorized by the president consistent with the policies approved by the U. T. System Board of Regents and the U. T. System Administration. These expenditures must be in the best interests of the research, educational and patient care activities of any institution and in the best interest of maintaining a distinguished scientific staff for such purposes and activities.



THE UNIVERSITY OF TEXAS HEALTH SCIENCE CENTER AT SAN ANTONIO

2015 - 2016 EXPENDITURES BUDGET

ALL FUNDS OPERATING BUDGET SUMMARY

Fund Group	2014-2015 Recommended	% of Budget	2015-2016 Recommended	% of Budget	Increase (Decrease)	% Increase (% Decrease)
Educational And General Funds	\$210,474,437	26.92%	\$205,593,392.00	25.87%	(\$4,881,045)	-2.32%
Designated Funds	\$377,034,242	48.22%	\$396,250,379.00	49.86%	\$19,216,137	5.10%
Auxiliary Enterprises Funds	\$8,206,373	1.05%	\$9,803,026.00	1.23%	\$1,596,653	19.46%
Restricted Current Funds - Contracts And Grants	\$122,695,651	15.69%	\$121,825,479.00	15.33%	(\$870,172)	-0.71%
Restricted Current Funds - Gifts	\$35,866,129	4.59%	\$34,779,942.00	4.38%	(\$1,086,187)	-3.03%
Unexpended Plant Funds - Current Operations	\$1,800,000	0.23%	\$1,800,000.00	0.23%	\$0	0.00%
Sub-Totals	\$756,076,832	96.70%	\$770,052,218.00	96.90%	\$13,975,386	1.85%
Adjustments:						
Tuition Discounting	(\$5,000,000)	-0.64%	(\$5,000,000.00)	-0.63%	\$0	0.00%
Capital Outlay	(\$9,000,000)	-1.15%	(\$10,200,000.00)	-1.28%	(\$1,200,000)	13.33%
Debt Principal Transfers	(\$12,672,000)	-1.62%	(\$13,091,947.00)	-1.65%	(\$419,947)	3.31%
Depreciation Expense	\$52,500,000	6.71%	\$53,000,000.00	6.66%	\$500,000	0.95%
TOTAL	\$781,904,832	100.00%	\$794,760,271.00	100.00%	\$12,855,439	1.64%

The University of Texas Health Science Center at San Antonio Operating Budget Fiscal Year Ending August 31, 2016

	Adjusted FY 2015		Educational				Available University	Unexpended			FY 2016 Total Operating
	Budget		and General	Designated	Auxiliary	Restricted	Fund	Plant Funds	Subtotal	Adjustments	Budget
	25 524 552	Operating Revenues:	12 425 422	22 222 244	2 507 000				42 766 777	(5 000 000)	27.755.777
\$	35,604,467		13,126,133	27,032,744	2,607,900	70.350.170		1,800,000	42,766,777	(5,000,000)	37,766,777
		Federal Sponsored Programs	1 000 037	26,585,745		79,359,139		1,800,000	107,744,884		107,744,884
		State Sponsored Programs	1,808,927	454540604		5,672,950			7,481,877		7,481,877
	188,138,638	· · · · · · · · · · · · · · · · · · ·	2 500 000	151,548,634		48,154,163			199,702,797		199,702,797
		Net Sales and Services of Educational Activities	2,500,000	11,696,432		4,400,818			18,597,250		18,597,250
		Net Sales and Services of Hospital and Clinics		470 202 255					470 707 005		
		Net Professional Fees		170,282,865					170,282,865	*	170,282,865
		Net Auxiliary Enterprises			6,861,804	4 04 0 000			6,861,804		6,861,804
		Other Operating Revenues	100,000	25,548,771		1,819,833	····		27,468,604	(5	27,468,604
_	554.199,373	Total Operating Revenues	17,535,060	412,695,191	9,469,704	139,406,903		1,800,000	580,906,858	(5,000,000)	575,906,858
		Operating Expenses:									
	335,246,690	Instruction	101,450,824	203,283,522		35,623,725			340,358,071	(2,900,000)	337,458,071
		Academic Support	30,299,691	7,764,179		1,179,098			39,242,968	(350,000)	38,892,968
	115,576,200		8,343,707	26,565,934		84,274,106			119,183,747	(3,600,000)	115,583,747
		Public Service	-,,	+-,,		30,418,007			30,418,007	(=,===,===,	30,418,007
		Hospitals and Clinics	4.846.109	104,054,003		,,			108,900,112	(1,700,000)	107,200,112
		Institutional Support	29,779,628	10,316,787		1,314,711			41,411,126	(800,000)	40,611,126
	4,431,698		1,323,059	3,475,522		15,405			4,813,986	(000,000,	4,813,986
		Operation and Maintenance of Plant	18,721,254	26,368,752		23,403		1,800,000	46,890,006	(850,000)	46,040,006
		Scholarships and Fellowships	1,125,000	3,588,377		3,780,369		1,000,000	8,493,746	(5,000,000)	3,493,746
	7,162,867	·	1,125,000	3,300,377	8,448,749	3,700,303			8,448,749	(3,000,000)	8,448,749
		Depreciation and Amortization			0,770,743				0,440,743	53,000,000	53,000,000
_		Total Operating Expenses	195,889,272	385,417,076	8,448,749	156,605,421		1,800,000	748,160,518	37,800,000	785,960,518
_		Operating Surplus/Deficit	(178,354,212)	27,278,115	1,020,955	(17,198,518)		- 1,000,000	(167,253,660)	(42,800,000)	(210,053,660)
_	(220,132,330,		(1.0,000,000)	2,,2,0,220		(17)150,510,			(207)230)0007	(42,000,000)	(210,033,000)
		Budgeted Nonoperating Revenues (Expenses):									
	176,235,047	State Appropriations & HEAF	168,619,138						168,619,138	· -	168,619,138
	1,250,000	Federal Sponsored Programs - Nonoperating				1,250,000			1,250,000		1,250,000
		State Sponsored Programs - Nonoperating							•		-
	20,354,269	Gifts in Support of Operations		4,131,080		13,723,470			17,854,550		17,854,550
	35,683,485	Net Investment Income	50,000	28,178,914		9,947,906			38,176,820		38,176,820
	-	Other Non-Operating Revenue							-		
	-	Other Non-Operating (Expenses)							<u> </u>		-
_	233,522,801	Net Budgeted Non-Operating Revenue/(Expenses)	168,669,138	32,309,994		24,921,376			225,900,508		225,900,508
		Transfers and Other:									
		AUF Transfers Received							_		_
		AUF Transfers (Made)							_		
	(8.973.103)	Transfers for Debt Service - Interest	(3,369,120)	(4,929,743)	(500,890)				(8,799,753)		(8,799,753)
		Transfers for Debt Service - Principal	(6,335,000)	(5,903,560)	(853,387)				(13,091,947)		(13,091,947)
	622,421	Budget Transfers	19,389,194	(19,239,194)	(223,331)				150,000		150,000
_	(21,022,682)	-	9,685,074	(30,072,497)	(1,354,277)	-	-	-	(21,741,700)	-	(21,741,700)
·	(6,232,237)	- Budget Surplus (Deficit)	_	29,515,612	(333,322)	7,722,858	-	-	36,905,148	(42,800,000)	(5,894,852)
_=	707 733 131	Tabul Barrances and AUT Transfers	196 204 100	445 005 105	0.450.751	154 330 330		1 000 000	006 007 755		
ş		Total Revenues and AUF Transfers Total Expenses and Transfers for Interest	186,204,198 (199,258,392)	445,005,185 (390,346,819)	9,469,704 (8,949,639)	164,328,279 (156,605,421)	•	1,800,000 (1,800,000)	806,807,366 (756,960,271)	(5,000,000)	801,807,366
ė		Excess (Deficiency) of Revenue over Expenses	(13,054,194)	54,658,366	520,065	7,722,858		(1,000,000)	49,847,095	(37,800,000)	(794,760,271)
۰۰۰۰	3,017,344	evess freumanch) of wassing oast exhauses	(13,034,194)	34,030,300	320,065	1,144,008		<u>-</u>	49,047,095	(42,800,000)	7,047,095

The University of Texas Health Science Center at San Antonio Explanations of Adjustments to Operating Budget Fiscal Year Ending August 31, 2016

	FY 2015	FY 2016
1) Tuition Discounting		
Reduction of Tuition and Fee Income of:	5,000,000	5,000,000
Reduction of Scholarship Expense of:	5,000,000	5,000,000
2) Capital Outlay Included in Budgeted Fund Totals		
Instruction	2,500,000	2,900,000
Academic Support	300,000	350,000
Research	3,200,000	3,600,000
Public Service	-	
Hospitals and Clinics	1,500,000	1,700,000
Institutional Support	750,000	800,000
Student Services	-	
Operation and Maintenance of Plant	750,000	850,000
Scholarships and Fellowships	-	
Auxiliary Enterprises	-	
Total	9,000,000	10,200,000
3) Depreciation Expense	52,500,000	53,000,000
4) Capitalized HEAF Revenue	_	-
4) Transfers for Debt Service - Principal	12,672,000	13,091,947
Recap of Impact on Revenues and Expenditures:		
Net Increase (Decrease) in Revenue:	(5,000,000)	(5,000,000)
Net (Increase) Decrease in Expenditures	(38,500,000)	(37,800,000)
Net Increase (Decrease) in Budget Surplus	(43,500,000)	(42,800,000)



	A	djusted			Increase or (I	Decrease)
Item		2015	2016		Amount	Percent
METHOD OF FINANCING						
GENERAL REVENUE						
General Appropriations Act	\$ 1	12,448,592	\$ 131,422,	83 5	(11,026,409)	(7.7%)
Transfer from Higher Education Group Insurance		17,600,940	19,129,	538	1,528,698	8.7%
Transfer of RAHC HEGI Appropriation		0	(793,	(07)	(793,807)	
Transfer for RAHC - UTRGV to UTHSCSA		0	2,500,	000	2,500,000	
Benefits Paid By the State		16,185,515	16,361,	24	175,609	1.1%
Subtotal - General Revenue	1	76,235,047	168,619,	138	(7,615,909)	(4.3%)
ESTIMATED EDUCATIONAL & GENERAL INCOME						
Tuition		12,711,000	13,091,	33	380,133	3.0%
Student Fees		35,000	35,	000	0	0.0%
Interest on Time Deposits		50,000	50,	000	0	0.0%
Other Income		100,000	100,	000	0	0.0%
Income from Patients		2,500,000	2,500,	000	0	0.0%
Transfers of E&G Income		(1,800,000)	(1,672,	(00)	127,500	(7.1%)
Transfer for Texas Public Education Grants		1,625,000)	(1,625,0	00)	0	0.0%
Trsfr for Medical (2015 Only)/Dental School Loans		(175,000)	(47,5	00)	127,500	(72.9%)
Subtotal - Estimated Educational & General Income		13,596,000	14,103,0	33	507,633	3.7%
OTHER SOURCES						
Transfers from/to Other Funds		20,233,390	21,061,0	94	828,304	4.1%
Transfer from Other Funds		1,958,745	2,787,0	49	828,304	42.3%
Trsfr from Des Funds- Overhead on Spons Projects		8,274,645	18,274,6	45	0	0.0%
State/Federal Grants & Contracts		0	1,808,9	27	1,808,927	_
Miscellaneous State Awards		0	1,808,9	27	1,808,927	
Subtotal - Other Sources		20,233,390	22,870,0	21	2,637,231	13.0%
TOTAL RESOURCES	s 2	10,064,437	s 205,593,3	92 \$	(4,471,045)	(2.1%)

	Adjusted		Increase of	crease or (Decrease)	
Item	2015	2016	Amount	Percent	
BUDGETED EXPENDITURES					
INSTRUCTION AND ACADEMIC SUPPORT					
Medical School	s 43,169,79	98 s 42,121,148	s (1,048,650)	(2.4%)	
Faculty Salaries	23,061,98	20,587,491	(2,474,495)	(10.7%)	
Departmental Operating Expense	15,572,67	16,872,305	1,299,627	8.3%	
Instructional Administration	3,877,84	4,535,045	657,203	16.9%	
Podiatry Residency Training Program	155,09	126,307	(28,785)	(18.6%)	
Family Practice Residency Training	502,20	00	(502,200)	(100.0%)	
Dental School/School of Dentistry	21,989,07	77 22,100,312	111,235	0.5%	
Faculty Salaries	15,477,30	15,735,145	257,844	1.7%	
Departmental Operating Expense	5.286,46	5,037,600	(248,862)	(4.7%)	
Instructional Administration	1,225,31	4 1,327,567	102,253	8.3%	
Graduate School of Biomedical Sciences	3,017,63	3,201,633	184,003	6.1%	
Faculty Salaries	1,330,64	1,573,583	242,938	18.3%	
Departmental Operating Expense	477,78	424,489	(53,295)	(11.2%)	
Instructional Administration	1,209,20	1,203,561	(5,640)	(0.5%)	
School of Health Professions	3,877,38	4,240,516	363,131	9.4%	
Faculty Salaries	2,612,05	6 3,079,669	467,613	17.9%	
Departmental Operating Expense	553,47	6 484,421	(69,055)	(12.5%)	
Instructional Administration	711,85	3 676,426	(35,427)	(5.0%)	
School of Nursing	6,615,65	7,041,434	425,781	6.4%	
Faculty Salaries	4,212,94	4 4,778,693	565,749	13.4%	
Departmental Operating Expense	657,80	3 1,915,461	1,257,658	191.2%	
Instructional Administration	1,744,90	6 347,280	(1,397,626)	(80.1%)	
Library	1,866,03	0 1,893,035	27,005	1.4%	
Organized Activities	9,384,77	0 9,784,326	399,556	4.3%	
Special Items - Instructional Support	19,519,55	0 8,532,216	(10,987,334)	(56.3%)	
Regional Academic Health Center	15,296.26	1 4,308,927	(10,987,334)	(71.8%)	
Laredo Campus Extension	4,223,28	9 4,223,289	0	0.0%	
Subtotal - Instruction and Academic Support	109,439,89	3 98,914,620	(10,525,273)	(9.6%)	

	Adjusted		Increase or (Decrease)	
ltem (1997)	2015	2016	Amount	Percent
RESEARCH				
Research Enhancement	2,455,400	2,638,946	183,546	7.5%
Special Items - Research	2,167,450	4,183,419	2,015,969	93.0%
San Antonio Life Sciences Institute	0	2,000,000	2,000,000	-
Mycobacterial-Mycology Research	167,450	162,426	(5,024)	(3.0%)
Barshop Institute for Aging Studies	2,000,000	2,020,993	20,993	1.0%
Subtotal - Research	4,622,850	6,822,365	2,199,515	47.6%
HEALTH CARE				
Patient Care Activities	3,570,768	3,559,862	(10,906)	(0.3%)
Dental Outpatient Clinic Operation	3,570,768	3,559,862	(10,906)	(0.3%)
Subtotal - Health Care	3,570,768	3,559,862	(10,906)	(0.3%)
INSTITUTIONAL SUPPORT				
Institutional Support	22,135,484	22,193,341	57,857	0.3%
Subtotal - Institutional Support	22,135,484	22,193,341	57,857	0.3%
STUDENT SERVICES				
Student Services	898,222	974,919	76,697	8.5%
Subtotal - Student Services	898,222	974,919	76,697	8.5%
STAFF BENEFITS				
Staff Benefits	46,161,498	48,045,144	1,883,646	4.1%
Old Age and Survivors Insurance	9,000,000	9,294,825	294.825	3.3%
Staff Group Insurance Premiums	24,030,445	25,738,482	1,708,037	7.1%
Longevity Pay	2,000,000	2,000,000	0	0.0%
Workers Compensation Insurance	300,000	300,000	0	0.0%
Retirement Contributions	10,656,053	10,536,837	(119,216)	(1.1%)
Unemployment Compensation Insurance	175,000	175,000	0	0.0%
Subtotal - Staff Benefits	46,161,498	48,045,144	1,883,646	4.1%
OPERATION & MAINTENANCE OF PLANT				
Operation and Maintenance of Plant	12,813,667	14,254,021	1,440,354	11.2%
All Other Physical Plant Operations	12,798,855	14,254,021	1,455.166	11.4%
Utilities	14,812	0	(14,812)	(100.0%)
Special Items - O&M of Plant	9,707,055	9,704,120	(2,935)	0.0%
Tuition Revenue Bond Retirement	9,707,055	9,704,120	(2,935)	0.0%
Subtotal - Operation & Maintenance of Plant	22,520,722	23,958,141	1,437,419	6.4%

		Adjusted				Increase or (I	Decrease)
Item		2015		2016		Amount	Percent
SCHOLARSHIPS & FELLOWSHIPS							
Scholarships and Fellowships		1,125,000		1,125,000		0	0.0%
Scholarships		1,125,000		1,125,000		0	0.0%
Subtotal - Scholarships & Fellowships		1,125,000	***************************************	1,125,000		0	0.0%
TOTAL BUDGETED EXPENDITURES	s	210,474,437	s -	205,593,392	s	(4,881,045)	(2.3%)
E & G Capital Projects		0		0		0	
GRAND TOTAL		210,474,437	***************************************	205,593,392	,,,,,,,,,,,	(4,881,045)	(2.3%)
Excess of Resources Over Estimated Expenditures		(410,000)		0			
Estimated Unappropriated Balance, September 1:							
E&G Capital Projects		0		0			
Operating Budget		410,000		0			
Estimated Unappropriated Balance, August 31:	5	0	S	0			

THE UNIVERSITY OF TEXAS HEALTH SCIENCE CENTER AT SAN ANTONIO SUMMARY - EDUCATIONAL AND GENERAL BUDGET Method of Finance Allocation

	BUDGET		Method of Finance		
Item	2015-2016	General Revenue	Other E & G Income	Other Sources	
UDGETED EXPENDITURES:					
ISTRUCTION					
Medical School	\$42,121,148	\$35,412,127	\$1,241,339	\$5,467,682	
Faculty Salaries	\$20,587,491	\$17,298,470	\$608,552	\$2,680,469	
Departmental Operating Expense	\$16,872,305	\$14,176,816	\$498,734	\$2,196,755	
Medical Instructional Administration	\$4,535,045	\$3,810,534	\$134,053	\$590,458	
Podiatry Residency Training	\$126,307	\$126,307	\$0	\$0	
Family Practice Residency Training	\$0	\$0	\$0	\$0	
Dental School	\$22,100,312	\$18,569,605	\$653,270	\$2,877,437	
Faculty Salaries	\$15,735,145	\$13,221,326	\$465,120	\$2,048,699	
Departmental Operating Expense	\$5,037,600	\$4,232,802	\$148.908	\$655.890	
Dental Instructional Administration	\$1,327,567	\$1,115,477	\$39,242	\$172,848	
Graduate School of Biomedical Sciences	\$3,201,633	\$2,690,145	\$94,638	\$416,850	
Faculty Salaries	\$1,573,583	\$1,322,190	\$46.514	\$204,879	
Departmental Operating Expense	\$424,489	\$356.673	\$12,548	\$55,268	
Graduate Instructional Administration	\$1,203,561	\$1,011,282	\$35,576	\$156,703	
School of Allied Health Sciences	\$4,240,516	\$3,563,059	\$125,347	\$552,110	
Faculty Salaries	\$3,079,669	\$2,587,667	\$91,033	\$400,969	
Departmental Operating Expense	\$484,421	\$407,031	\$14,319	\$63,071	
Allied Health Instructional Administration	\$676,426	\$568,361	\$19,995	\$88,070	
School of Nursing	\$7,041,434	\$5,782,164	\$203,414	\$1,055,856	
Faculty Salaries	\$4,778,693	\$3,880,915	\$136,529	\$761,249	
Departmental Operating Expense	\$1,915,461	\$1,609,450	\$56,620	\$249,391	
Nursing Instructional Administration	\$347,280	\$291,799	\$10,265	\$45,216	
Library	\$1,893,035	\$1,590,607	\$55,957	\$246,471	

THE UNIVERSITY OF TEXAS HEALTH SCIENCE CENTER AT SAN ANTONIO SUMMARY - EDUCATIONAL AND GENERAL BUDGET Method of Finance Allocation

	BUDGET	Method of Finance					
Item	2015-2016	General Revenue	Other E & G Income	Other Sources			
Organized Activities Related to Instruction	\$9,784,326	\$8,221,199	\$289,218	\$1,273,909			
Special Items - Instructional Support	\$8,532,216	\$6,723,289	\$0	\$1,808,927			
Regional Academic Health Center	\$4,308,927	\$2,500,000	\$0	\$1,808,927			
RAHC STBI - Lower Rio Grande	\$0	\$0	\$0	\$0			
RAHC STBI - Corpus Christi / Costal Bend	\$0	\$0	\$0	\$0			
Laredo STBI - Middle Rio Grande	\$0	\$0	\$0	SO			
Laredo STBI - Wintergarden Region	\$0	\$0	\$0	\$0			
Laredo STBI - South Central Texas Region	\$0	\$0	\$0	\$0			
Laredo Campus Extension	\$4,223,289	\$4,223,289	\$0	\$0			
Subtotal - Instruction	\$98,914,620	\$82,552,195	\$2,663,183	\$13,699,242			
RESEARCH							
Research Enhancement	\$2,638,946	\$2,217,353	\$78,005	\$343,588			
Institute of Biotechnology	\$1,493,631	\$1,255,011	\$44,151	\$194,469			
Research Imaging Center	\$602,291	\$506,070	\$17,803	\$78,418			
Cancer Therapy Research Center	\$92,499	\$77,722	\$2,734	\$12,043			
Institute for Health Promotion Research	\$185,025	\$155,466	\$5,469	\$24,090			
Military Health Institute	\$265,500	\$223,084	\$7,848	\$34,568			
Special Items - Research	\$4,183,419	\$4,136,805	\$46,614	\$0			
Mycobacterial-Mycology Research	\$162,426	\$136,805	\$25,621	\$0			
Barshop Institue for Aging Studies	\$2,020,993	\$2,000,000	\$20,993	\$0			
San Antonio Life Sciences Institute (SALSI)	\$2,000,000	\$2,000,000	\$0	\$0			
Subtotal - Research	\$6,822,365	\$6,354,158	\$124,619	\$343,588			
HEALTH CARE							
Outpatient Clinic Operation	\$3,559,862	\$3,559,862	\$0	\$0			
INSTITUTIONAL SUPPORT	\$22,193,341	\$18,647,773	\$656,019	\$2,889,549			
General Administration	\$17,182,036	\$14,437,065	\$507,888	\$2,237,083			

THE UNIVERSITY OF TEXAS HEALTH SCIENCE CENTER AT SAN ANTONIO SUMMARY - EDUCATIONAL AND GENERAL BUDGET Method of Finance Allocation

	BUDGET	Method of Finance					
Item	2015-2016	General Revenue	Other E & G Income	Other Sources			
General Institutional Expense	\$5,011,305	\$4,210,708	\$148,131	\$652,466			
STUDENT SERVICES	\$974,919	\$819,168	\$28,818	\$126,933			
STAFF BENEFITS	\$48,045,144	\$35,005,037	\$9,084,655	\$3,955,452			
Old Age and Survivors Insurance (OASI)	\$9,294,825	\$8,118,894	\$964,450	\$211,481			
Staff Group Insurance Premiums	\$25,738,482	\$18,335,831	\$6,071,346	\$1,331,305			
Longevity Pay	\$2,000,000	\$0	\$0	\$2,000,000			
Worker's Compensation Insurance	\$300,000	\$216,371	\$83,629	\$0			
Retirement Contributions	\$10,536,837	\$8,242,230	\$1,881,941	\$412,666			
Unemployment Compensation Ins	\$175,000	\$91,711	\$83,289	\$0			
Accrued Vacation and Sick Leave	\$0	\$0	\$0	\$0			
OPERATION AND MAINTENANCE OF PLANT	\$23,958,141	\$21,680,945	\$421,339	\$1,855,857			
General Institutional Expense	\$5,283,153	\$4,439,126	\$156,165	\$687,862			
Facilities Management Services	\$8,970,868	\$7,537,699	\$265,174	\$1,167,995			
Purchased Utilities	\$0	\$0	\$0	\$0			
Special Items - Operation & Maint. of Plant							
Tuition Revenue Bond Debt Service	\$9,704,120	\$9,704,120	\$O	\$0			
Other Debt	\$0	\$0	\$0	\$0			
SCHOLARSHIPS AND FELLOWSHIPS	\$1,125,000		\$1,125,000	\$0			
TOTAL OPERATING BUDGET	\$205,593,392	\$168,619,138	\$14,103,633	\$22,870,621			

This Schedule Complies with Article III, Section 6 of The General Appropriations Act.



2015-2016 BUDGET

SUMMARY OF FACULTY SALARIES, DEPARTMENTAL OPERATING EXPENSES, AND INSTRUCTIONAL ADMINISTRATION

	2014-2015				2015-2016			
	Faculty		Instructional		***************************************	Faculty		Instructional
	Total	Salaries	DOE	Administration	Total	Salaries	DOE	Administration
INSTRUCTION & ACADEMIC SUPPORT								
Medical School	\$43,169,798	\$23,619,241	\$15,672,715	\$3,877,842	\$42,121,148	\$20,610,404	\$16,975,699	\$4,535,045
Medical Clinical Including Basic Science Funding	\$42,512,506	\$23,061,986	\$15,572,678	\$3.877.842	\$41,994,841	\$20,587,491	\$16.872.305	\$4,535,045
Family Practice Residency Training Program	\$502,200	\$502,200	\$0		\$0	\$0	\$0	\$ 1,000,0 TO
Podiatry Residency Training Program	\$155,092	\$55,055	\$100,037		\$126,307	\$22,913	\$103,394	
Dental School Including Basic Science Funding	\$21,989,077	\$15,477,301	\$5,286,462	\$1,225,314	\$22,100,312	\$15,735,145	\$5,037,600	\$1,327,567
Graduate School of Biomedical Sciences	\$3,017,630	\$1,330,645	\$477,784	\$1,209,201	\$3,201,633	\$1,573,583	\$424,489	\$1,203,561
School of Health Professions	\$3,877,385	\$2,612,056	\$553,476	\$711,853	\$4,240,516	\$3,079,669	\$484,421	\$676,426
Nursing School	\$6,615,653	\$4,212,944	\$657,803	\$1,744,906	\$7,041,434	\$4,778,693	\$1,915,461	\$347,280
Library	\$1,866,030	\$0	\$1,866,030		\$1,893,035	\$0	\$1,893,035	
Organized Activities Related to Instruction	\$9,384,770	\$0	\$9,384,770		\$9,784,326	\$0	\$9,784,326	
Special Items - Instructional Support								
Regional Academic Health Center (RAHC)	\$15,296,261	\$1,873,337	\$13,422,924		\$4,308,927	\$1,513,929	\$2,794,998	
Laredo Campus Extension	\$4,223,289	\$875,093	\$3,348,196		\$4,223,289	\$872,830	\$3,350,459	
TOTAL INSTRUCTION & ACADEMIC SUPPORT	\$ 109,439,893	\$ 50,000,617	\$ 50,670,160	\$ 8,769,116	\$ 98,914,620	\$ 48,164,253	\$ 42,660,488	\$ 8.089,879
RESEARCH								
Research Enhancement	\$2,455,400	\$1,242,744	\$1,212,656		\$2,638,946	\$1,219,100	\$1,419.846	
Institute of Biotechnology	\$1,278,945	\$1,018,072	\$260,873		\$1,493,631	\$1,073,858	\$419,773	
Research Imaging Center	\$714,483	\$192,172	\$522,311		\$602,291	\$131,742	\$470,549	
Cancer Therapy Research Center	\$169,162	\$32,500	\$136.662		\$92,499	\$13,500	\$78,999	
Institute for Health Promotion Research	\$292.810	\$0	\$292.810		\$185.025	\$0	\$185.025	
Military Health Institute	\$0	\$0	\$0		\$265,500	\$0	\$265,500	
Special Items - Research	\$2,167,450	\$984,746	\$1,182,704		\$4,183,419	\$857,351	\$3,326,068	
Mycobacterial-Mycology Research	\$167,450	\$155,461	\$11,989		\$162,426	\$157.821	\$4,605	
Barshop Institute for Aging Studies	\$2,000,000	\$829,285	\$1,170,715		\$2.020.993	\$533,945	\$1,487,048	
San Antonio Life Sciences Institute (SALSI)	\$0	so	\$0		\$2,000,000	\$165,585	\$1,834,415	
TOTAL - RESEARCH	\$ 4,622,850	\$ 2,227,490	\$ 2,395,360	\$ -	\$ 6,822,365	\$ 2,076,451	\$ 4,745,914	\$
HOSPITALS & CLINICS	\$3,570,768	30	\$3,570,768		\$3,559,862	\$720,000	\$2,839,862	
INSTITUTIONAL SUPPORT								
General Administration	\$16,872,939		\$16,872.939		\$17,182,036		\$17.182.036	
General Institutional Expense	\$5,262,545		\$5,262,545		\$5,011,305		\$5,011,305	
TOTAL - INSTITUTIONAL SUPPORT	\$22,135,484	\$0	\$22,135,484	\$0	\$22,193,341	\$0	\$22,193,341	\$0
			m 4					

2015-2016 BUDGET

SUMMARY OF FACULTY SALARIES, DEPARTMENTAL OPERATING EXPENSES, AND INSTRUCTIONAL ADMINISTRATION

	2014-2015				2015-2016			
		Faculty		Instructional		Faculty		Instructional
	Total	Salaries	DOE	Administration	Total	Salaries	DOE	Administration
STUDENT SERVICES	\$898,222		\$898,222		\$974,919		\$974,919	
STAFF BENEFITS								
OASI	\$9,000,000		\$9,000,000		\$9,294,825		\$9,294,825	
Accrued Vacation and Sick Leave	\$0		\$0		\$0		\$0	
Staff Group Insurance Premiums	\$24,030,445		\$24,030,445		\$25,738,482		\$25,738,482	
Unemployment Compensation Insurance	\$175,000		\$175,000		\$175,000		\$175,000	
Workers Compensation Insurance	\$300,000		\$300,000		\$300,000		\$300,000	
Longevity Pay	\$2,000,000		\$2,000,000		\$2,000,000		\$2,000,000	
Retirement Contributions	\$10,656,053		\$10,656,053		\$10,536,837		\$10,536,837	
TOTAL STAFF BENEFITS	\$46,161,498	\$0	\$46,161,498	\$0	\$48,045,144	\$0	\$48,045,144	\$0
OPERATION & MAINTENANCE OF PLANT								
General Institutional Expense	\$4,273,826		\$4,273,826		\$5,283,153		\$5,283,153	
Facilities Management Services	\$8,525,029		\$8,525,029		\$8.970.868		\$8,970,868	
Purchased Utilities	\$14,812		\$14,812		\$0		\$0	
Special Items - Operation and Maintenance Of Plant								
Tuition Revenue Bonds	\$9,707,055		\$9,707,055		\$9,704,120		\$9,704,120	
Other Debt	\$0		\$0		\$0		\$0	
TOTAL - OPERATION & MAINT. OF PLANT	\$22,520,722	\$0	\$22,520,722	\$0	\$23,958,141	\$0	\$23,958,141	\$0
SCHOLARSHIPS AND FELLOWSHIPS	\$1,125,000		\$1,125,000		\$1,125,000		\$1,125,000	
TOTAL OF FACULTY SALARIES, DOE,	************	Not 400, 300 this late wall not the find and care and also say you c	The state date from two days also may recover any may not now use that have	yes der tele net nes ant tele der tele op see op een de de der see de	the least time spec time days time spec spec time time spec spec spec spec spec spec	the NAV 604 400 400 400 400 404 404 404 604 606 606	1 mile distribution and and and another the side (see the see that and see the see that a	4 766 das labo labo labo labo labo labo labo labo
AND INSTRUCTIONAL ADMINISTRATION	\$ 210,474,437	\$ 52,228,107	\$ 149,477,214	\$ 8,769,116	\$ 205,593,392	\$ 50,960,704	\$ 146,542,809	\$ 8,089,879

INSTRUCTION AND ACADEMIC SUPPORT	2014-2015				2015-2016			
MEDICAL SCHOOL		Salaries	Other			Salaries	Other	
Appropriation Items	FTE	& Wages	Expenses	Total	FTE	& Wages	Expenses	Total
Office of the Dean of the Medical School 14001-M10XX								
Administrative and Professional	14.6638	\$2,561,828		\$2,561,828	14.9350	\$2,795,657		\$2,795,657
Faculty Salaries	2.0529	\$181,673		\$181,673	0.2390	\$36,045		\$36,045
Teaching Assistants				\$0				\$0
Teaching Associates				\$0				\$0
Classified Salaries	29.7500	\$1,296,294		\$1,296,294	31.1500	\$1,739,388		\$1,739,388
Wages		\$5,989		\$5,989				\$0
Maintenance and Operation			\$13,731	\$13,731			\$0	\$ 0
Equipment				\$0				\$0
Travel				\$0				\$0
Computer Services				\$0				\$0
	46.4667	\$4,045,784	\$13,731	\$4,059,515	46.3240	\$4,571,090	\$0	\$4,571,090
Center for Med Humanities & Ethics M1005-151737-14001								
Administrative and Professional	1.2300	\$85,184		\$85,184	0.6912	\$47,941		\$47,941
Faculty Salaries	0.6605	\$128,225		\$128,225	0.3798	\$74,326		\$74,326
Teaching Assistants				\$0				\$0
Teaching Associates				\$0				\$0
Classified Salaries	1.8154	\$65,170		\$65,170	3.8615	\$154,384		\$154,384
Wages				\$0				\$0
Maintenance and Operation				\$0				\$0
Equipment				\$0				\$0
Travel				\$0				\$0
Computer Services				\$0				\$0
	3.7059	\$278,579	\$0	\$278,579	4.9325	\$276,651	\$0	\$276,651
Department of Anesthesiology M1100-105977-14001								
Administrative and Professional	0.8000	\$94,184		\$94,184	1.0000	\$121,851		\$121,851
Faculty Salaries	1.2500	\$508,315		\$508,315	1.6537	\$371,758		\$371,758
Teaching Assistants		• • -		\$0		,		\$0
Teaching Associates				\$0				\$0
Classified Salaries	14.0000	\$587,184		\$587,184	16.0000	\$650,871		\$650,871
Wages		•,		\$0		· , - · ·		\$0
Maintenance and Operation				\$0			\$23	\$23

INSTRUCTION AND ACADEMIC SUPPORT	2014-2015				2015-2016			
MEDICAL SCHOOL		Salaries	Other			Salaries	Other	
Appropriation Items	FTE	& Wages	Expenses	Total	FTE	& Wages	Expenses	Total
Equipment			•	\$0				\$0
Travel				\$0				\$0
Computer Services				\$0				\$0
: 00.11	16.0500	\$1,189,683	\$0	\$1,189,683	18.6537	\$1,144,480	\$23	\$1,144,503
Interdisciplinary Instruction		. , ,	•					
M1200-105978-14001								
Administrative and Professional	1.0000	\$87,394		\$87,394	1.0000	\$88,250		\$88,250
Faculty Salaries				\$0				\$0
Teaching Assistants				\$0				\$0
Teaching Associates				\$0				\$0
Classified Salaries				\$0				\$0
Wages				\$0	,			\$0
Maintenance and Operation				\$0				\$0
Equipment .				\$0				\$0
Travel				\$0				\$0
Computer Services				\$0				\$0
·	1.0000	\$87,394	\$0	\$87,394	1.0000	\$88,250	\$0	\$88,250
Family Practice Clerkships								
M1301-105981-14001								
Administrative and Professional				\$0				\$0
Faculty Salaries				\$0	1.8150	\$279,158		\$279,158
Teaching Assistants				\$0				\$0
Teaching Associates			•	\$0				\$0
Classified Salaries				\$0	2.2500	\$94,078		\$94,078
Wages				\$0				\$0
Maintenance and Operation				\$0			\$13,767	\$13,767
Equipment				\$0			\$251	\$251
Travel				\$0			\$6,000	\$6,000
Computer Services				\$0				\$0
	0.0000	\$0	\$0	\$0	4.0650	\$373,236	\$20,018	\$393,254
Department of Family and Community Medicine M1300-105982-14001								
Administrative and Professional	0.4000	\$42,000		\$42,000	0.5000	\$61,215		\$61,215
Faculty Salaries	11.4710	\$1,869,821		\$1,869,821	7.2183	\$1,320,691		\$1,320,691
Teaching Assistants				\$0				\$0

INSTRUCTION AND ACADEMIC SUPPORT	2014-2015				2015-2016			
MEDICAL SCHOOL		Salaries	Other			Colonias	O45 11	
Appropriation Items	FTE	& Wages	Expenses	Total	FTE	Salaries & Wages	Other Expenses	Tota!
Teaching Associates				\$0				\$0
Classified Salaries	10.9750	\$505,292		\$505,292	11.3500	\$551,917		\$551,917
Wages				\$0		422 (, 2)		\$0
Maintenance and Operation			\$68,889	\$68,889				\$0
Equipment			, ,	\$0				\$0
Travel				\$0				\$0
Computer Services				\$0				. \$0
·	22.8460	\$2,417,113	\$68,889	\$2,486,002	19.0683	\$1,933,823	\$0	\$1,933,823
Department of Radiation Oncology M1400-106001-14001		, ,	****	4 =,,	•	41,000,010		ψ1,000,0 <u>2</u> 0
Administrative and Professional				\$0				\$0
Faculty Salaries	0.2000	\$79,274		\$79,274	0.7800	\$50,700		\$50,700
Teaching Assistants	3.2333	4.0,		\$0	0.7000	Ψου,7 σο		\$0
Teaching Associates				\$0				\$0
Classified Salaries	7.9631	\$319,356		\$319,356	9.4024	\$358,102		\$358,102
Wages		40.0,000		\$0	0.1021	Ψ000,102		\$0
Maintenance and Operation				\$0				\$0
Equipment				\$0				\$0
Travel				\$0				\$0
Computer Services				\$0				\$0
·	8.1631	\$398,630	\$0	\$398,630	10.1824	\$408,802	\$0	\$408,802
Department of Medicine		****,***	•	4555,555	10.1021	Ψ100,002	ΨΟ	Ψ+00,002
M15XX-14001								
Administrative and Professional	0.8100	\$171,901		\$171,901	1.0188	\$228,966		\$228,966
Faculty Salaries	17.1546	\$2,972,642		\$2,972,642	16.2369	\$2,826,647		\$2,826,647
Teaching Assistants		4-,-,-,-		\$0	10.2000	ΨΕ,0Ε0,017		\$0
Teaching Associates				\$0				\$0
Classified Salaries	43.0830	\$1,893,335		\$1,893,335	46.1983	\$2,218,894		\$2,218,894
Wages		4 1,000,000		\$0	40.1000	Ψ2,210,034		\$0
Maintenance and Operation			\$350,037	\$350,037				\$0
Equipment			4,	\$0				\$0
Travel				\$0				\$0
Computer Services				\$0				\$0 \$0
•	61.0476	\$5,037,878	\$350,037	\$5,387,915	63.4540	\$5,274,507	\$0	\$5,274,507
Department of Neurology	5	10,00. 10. 0	Ψοσο,σο,	ψο,σον,στο	00.7070	Ψυ,ει π,υυί	Ψ	φυ, <i>Σ1</i> 4 ,υ01

M1510-125785-14001 Administrative and Professional 0.5000 \$47,009 \$47,009 \$1,0000 \$98,718 \$98 Faculty Salaries 4,0655 \$731,519 \$373,519 4,3280 \$774,216 \$777 Teaching Assistants \$0 \$0 \$0 \$0 \$26,032 \$326 Classified Salaries 7,4000 \$314,745 \$,800 \$326,032 \$326 Wages \$0 \$314,745 \$475 \$475 \$475 \$475 Educational Programs \$0 \$0 \$0 \$1724 \$0 \$1,198,966 \$0 \$1,198,966 \$0 \$1,198,966 \$0 \$1,198,966 \$0 \$1,198,966 \$0 \$1,198,966 \$0 \$1,198,966 \$0 \$1,198,966 \$0 \$1,198,966 \$0 \$1,198,966 \$0 \$1,198,966 \$0 \$1,198,966 \$0 \$1,198,966 \$0 \$1,198,966 \$0 \$1,198,966 \$0 \$1,198,966 \$0 \$1,198,966 \$0 \$1,198,966 \$0 \$1,198,966 \$0 </th <th>INSTRUCTION AND ACADEMIC SUPPORT</th> <th colspan="4">2014-2015</th> <th colspan="4">2015-2016</th>	INSTRUCTION AND ACADEMIC SUPPORT	2014-2015				2015-2016			
M1510-125785-14001	MEDICAL SCHOOL		Colorina	Other			Salarios	Othor	
Administrative and Professional 0,5000 \$47,009 \$47,009 \$47,009 \$98,718 \$98 Faculty Salaries 4,0655 \$731,519 \$73	Appropriation Items	FTE			Total	FTE			Total
Administrative and Professional 0.5000 \$47,009 \$47,009 \$74,000 \$88,718 \$98 Faculty Salaries 4.0655 \$731,519 \$731,519 \$.3731,519 \$.3731,519 \$.374,000 \$774,216 \$.3774,2174,2174,2174,2174,2174,2174,2174,2	M1510-125785-14001			•					
Faculty Salaries		0.5000	\$47,009		\$47,009	1.0000	\$98,718		\$98,718
Teaching Assistants Teaching Assistants Teaching Associates Classified Salaries 7,4000 \$314,745 \$514,745 7,8000 \$326,032 \$326 Wages Wages Maintenance and Operation Equipment Travel Computer Services 11,9655 \$1,093,273 \$475 \$1,093,748 13.1280 \$1,198,966 \$0 \$1,198 Educational Programs M1519-106018-14001 Administrative and Professional Faculty Salaries 12,6500 \$437,700 \$3272 \$394,895 \$394 Teaching Associates Teaching Associates Classified Salaries 6,3290 \$252,530 \$325,530 \$453,50 \$190,056 \$190 Wages Maintenance and Operation Equipment Travel Computer Services 8,979 \$690,230 \$0 \$690,230 \$680,230 \$584,951 \$0 \$584 Department of Obstetrics and Gynecology M1600-106019-14001 Administrative and Professional Travel Travel Travel Travel Town Services 8,979 \$690,230 \$0 \$690,230 \$680,230 \$324,255 Teaching Associates Teaching Associates Teaching Associates Town Services						4.3280	•		\$774,216
Teaching Associates	·		, ,						\$0
Classified Salaries									\$0
Mages S0 Maintenance and Operation \$475 \$		7.4000	\$314,745			7.8000	\$326,032		\$326,032
Maintenance and Operation \$475 \$475 Equipment \$0 \$0 Travel \$0 \$0 Computer Services \$0 \$0 Educational Programs \$1,1965* \$1,093,273* \$475* \$1,093,748* \$1,1280* \$1,198,966* \$0 \$1,198 M1519-106018-14001 Washingth and Professional \$0 \$437,700 \$2,2722* \$394,895* \$394 Feacity Salaries \$2,6500 \$437,700 \$437,700 \$2,2722* \$394,895* \$394 Teaching Assistants \$0 \$437,700 \$2,2722* \$394,895* \$394 Teaching Associates \$0 \$252,530 \$252,530 \$190,056* \$190,056* \$190 Wages \$0 \$0 \$0 \$0 \$190,056* \$190 \$190 Maintenance and Operation \$0 \$0 \$0 \$0 \$100,000* \$100,000* \$0 \$0 \$100,000* \$100,000* \$0 \$100,000* \$100,000* \$100,000* \$100,000*			,						\$0
Equipment Travel Solution Programs 11,9655 \$1,093,273 \$475 \$1,093,748 \$1.31280 \$1,198,966 \$0 \$1,198,749 \$1,198,966 \$0 \$1,198,966				\$475					\$0
Travel Computer Services \$0 Computer Services \$0 Educational Programs \$1,995.5 \$1,093,273 \$475 \$1,093,748 \$13,1280 \$1,198,966 \$0 \$1,198,966 Mif519-106018-14001 Administrative and Professional \$0									\$0
Educational Programs M1519-106018-14001 Administrative and Professional Faculty Salaries Classified Salaries Classified Salaries Computer Services 8.8790 \$80,230 \$437,700 \$44,6335 \$45,6335 \$45,9335 \$45,9335 \$45,9335 \$45,9335 \$45,9335 \$45,9335 \$45,9335 \$45,934,935 \$437,900 \$437,700 \$437,700 \$437,700 \$44,6305 \$44,6305 \$44,6305 \$44,6305 \$44,6305 \$44,6305 \$44,6305 \$44,6305 \$44,6405 \$44,6405 \$44,6405 \$44,6405 \$44,6405 \$44,6405 \$44,64	• •				\$0				\$0
Educational Programs M1519-106018-14001 Administrative and Professional Faculty Salaries Classified Salaries Classified Salaries Computer Services 8.8790 \$80,230 \$437,700 \$44,6335 \$45,6335 \$45,9335 \$45,9335 \$45,9335 \$45,9335 \$45,9335 \$45,9335 \$45,9335 \$45,934,935 \$437,900 \$437,700 \$437,700 \$437,700 \$44,6305 \$44,6305 \$44,6305 \$44,6305 \$44,6305 \$44,6305 \$44,6305 \$44,6305 \$44,6405 \$44,6405 \$44,6405 \$44,6405 \$44,6405 \$44,6405 \$44,64	Computer Services				\$0				\$0
Educational Programs M1519-106018-14001 Substitute and Professional \$0 \$0 \$0 \$0 \$0 \$0 \$0 \$		11.9655	\$1,093,273	\$475		13.1280	\$1,198,966	\$0	\$1,198,966
M1519-106018-14001 Administrative and Professional \$0 Faculty Salaries 2.6500 \$437,700 \$437,700 2.2722 \$394,895 \$394 Teaching Assistants \$0 <td>Educational Programs</td> <td></td> <td></td> <td></td> <td></td> <td></td> <td></td> <td></td> <td></td>	Educational Programs								
Faculty Salaries 2.6500 \$437,700 \$437,700 2.2722 \$394,895 \$394 Teaching Assistants \$0 Teaching Associates \$0 Classified Salaries 6.3290 \$252,530 \$252,530 4.5335 \$190,056 \$190 Wages Maintenance and Operation \$0 Equipment \$0 Computer Services 8.9790 \$690,230 \$0 \$690,230 6.8057 \$584,951 \$0 \$584 Department of Obstetrics and Gynecology M1600-106019-14001 Administrative and Professional 0.9000 \$100,776 \$100,776 0.6500 \$92,400 \$92 Faculty Salaries 4.6697 \$1,258,942 \$1,258,942 4.2213 \$1,172,823 \$1,172 Teaching Assistants Teaching Associates \$0 Classified Salaries 14.500 \$496,049 \$496,049 14.8300 \$549,370 \$548									
Teaching Assistants Teaching Associates Classified Salaries 6.3290 \$252,530 \$252,530 \$252,530 \$4.5335 \$190,056	Administrative and Professional				\$0				\$0
Teaching Assistants \$0 Teaching Associates \$0 Classified Salaries 6.3290 \$252,530 \$252,530 \$4.5335 \$190,056	Faculty Salaries	2.6500	\$437,700		\$437,700	2.2722	\$394,895		\$394,895
Teaching Associates \$0 Classified Salaries \$6.3290 \$252,530 \$252,530 \$4.5335 \$190,056 \$190,05	· · · · · · · · · · · · · · · · · · ·				\$0				\$0
Classified Salaries 6.3290 \$252,530 \$252,530 4.5335 \$190,056 \$190 Wages Wages Maintenance and Operation Equipment Travel Computer Services 8.9790 \$690,230 \$0 \$690,230 6.8057 \$584,951 \$0 \$584 \$600 \$600 \$600 \$600 \$600 \$600 \$600 \$60									\$0
Wages \$0 Maintenance and Operation \$0 Equipment \$0 Travel \$0 Computer Services \$0 Bepartment of Obstetrics and Gynecology \$0 M1600-106019-14001 \$0 Administrative and Professional 0.9000 \$100,776 \$100,776 0.6500 \$92,400 \$92 Faculty Salaries 4.6697 \$1,258,942 \$1,258,942 4.2213 \$1,172,823 \$1,172 Teaching Assistants \$0 Teaching Associates \$0 Classified Salaries \$14.5000 \$496,049 \$496,049 \$14.8300 \$549,370 \$549		6.3290	\$252,530		\$252,530	4.5335	\$190,056		\$190,056
Maintenance and Operation \$0 Equipment \$0 Travel \$0 Computer Services \$0 8.9790 \$690,230 \$0 \$690,230 \$6.8057 \$584,951 \$0 \$584 Department of Obstetrics and Gynecology M1600-106019-14001 M1600-106019-14001 \$0 \$100,776 \$100,776 \$0.6500 \$92,400 \$92 Faculty Salaries 4.6697 \$1,258,942 \$1,258,942 4.2213 \$1,172,823 \$1,172 Teaching Associates \$0 \$0 \$0 \$0 \$0 \$0 \$0 Classified Salaries 14.5000 \$496,049 \$496,049 \$14.8300 \$549,370 \$549	Wages								\$0
Equipment Travel \$0 \$0 \$0 \$0 \$0 \$0 \$0 \$0 \$0 \$0 \$0 \$0 \$0					\$0				\$0
Travel \$0 Computer Services \$0 8.9790 \$690,230 \$0 \$690,230 6.8057 \$584,951 \$0 \$584 Department of Obstetrics and Gynecology M1600-106019-14001 Administrative and Professional 0.9000 \$100,776 \$100,776 0.6500 \$92,400 \$92 Faculty Salaries 4.6697 \$1,258,942 \$1,258,942 4.2213 \$1,172,823 \$1,172 Teaching Assistants \$0 \$0 \$0 \$0 \$0 \$0 Teaching Associates \$0 \$496,049 \$496,049 \$486,049 \$549,370 \$549					\$0				\$0
8.9790 \$690,230 \$0 \$690,230 6.8057 \$584,951 \$0 \$584,000 \$0 \$584,000 \$0 \$584,000 \$0 \$0 \$0 \$0 \$0 \$0 \$0 \$0 \$0 \$0 \$0 \$0	• •				\$0				\$0
8.9790 \$690,230 \$0 \$690,230 6.8057 \$584,951 \$0 \$584,000 \$0 \$584,000 \$0 \$584,000 \$0 \$0 \$0 \$0 \$0 \$0 \$0 \$0 \$0 \$0 \$0 \$0	Computer Services				\$0				\$0
Department of Obstetrics and Gynecology M1600-106019-14001 Administrative and Professional 0.9000 \$100,776 \$100,776 0.6500 \$92,400 \$92 Faculty Salaries 4.6697 \$1,258,942 \$1,258,942 4.2213 \$1,172,823 \$1,172 Teaching Associates \$0 \$0 \$0 \$0 \$0 \$1,258,942	·	8.9790	\$690,230	\$0	\$690,230	6.8057	\$584,951	\$0	\$584,951
Administrative and Professional 0.9000 \$100,776 \$100,776 0.6500 \$92,400 \$92 Faculty Salaries 4.6697 \$1,258,942 \$1,258,942 4.2213 \$1,172,823 \$1,172 Teaching Assistants \$0 Classified Salaries \$0 \$496,049 \$496,049 \$480,049 \$549,370 \$549						•			
Faculty Salaries 4.6697 \$1,258,942 \$1,258,942 4.2213 \$1,172,823 \$1,172 Teaching Associates \$0 Classified Salaries \$496,049<		0.9000	\$100 776		\$100.776	0.6500	\$92 400		\$92,400
Teaching Assistants \$0 Teaching Associates \$0 Classified Salaries \$14.5000 \$496,049 \$496,049 \$48300 \$549,370 \$549			•		• • • •		• -•		\$1,172,823
Teaching Associates \$0 Classified Salaries 14.5000 \$496,049 \$496,049 14.8300 \$549,370 \$549	· · · · · · · · · · · · · · · · · · ·	1.0007	Ţ., <u></u> ,				Ţ., L ,020		\$0
Classified Salaries 14.5000 \$496,049 \$496,049 14.8300 \$549,370 \$549									\$0
		14.5000	\$496,049		•	14.8300	\$549.370		\$549,370
	Wages		\$15,131		\$15,131		\$30,676		\$30,676
Maintenance and Operation \$3 \$3 \$25	-		Ţ.O,.O.	\$3			400,0.0	\$25	\$25
Equipment \$0	•			40				420	\$0

INSTRUCTION AND ACADEMIC SUPPORT	 	2014	4-2015		2015-2016			
MEDICAL SCHOOL		Salaries	Other			Calarias	O4h - "	
Appropriation Items	FTE	& Wages	Expenses	Total	FTE	Salaries & Wages	Other Expenses	Total
Travel				\$0			T.	\$0
Computer Services				\$0				\$0
	20.0697	\$1,870,898	\$3	\$1,870,901	19.7013	\$1,845,269	\$25	\$1,845,294
Department of Otolaryngology - Head and Neck M1700-106025-14001/M1700-150885-14001								
Administrative and Professional	0.2000	\$23,546		\$23,546	1.0000	\$80,550		\$80,550
Faculty Salaries	2.5370	\$487,701		\$487,701	2.7613	\$450,023		\$450,023
Teaching Assistants				\$0		•		\$0
Teaching Associates				\$0				\$0
Classified Salaries	4.9000	\$186,423		\$186,423	2.3657	\$83,412		\$83,412
Wages		\$13,727		\$13,727		\$18,303		\$18,303
Maintenance and Operation				\$0		•		\$0
Equipment				\$0				\$0
Travel				\$0				\$0
Computer Services				\$0				\$0
	7.6370	\$711,397	\$0	\$711,397	6.1270	\$632,288	\$0	\$632,288
Department of Ophthalmology M1800-106026-14001								
Administrative and Professional	0.5400	\$52,650		\$52,650	0.6100	\$68,039		\$68,039
Faculty Salaries	0.7516	\$143,614		\$143,614	1.3085	\$138,792		\$138,792
Teaching Assistants				\$0				\$0
Teaching Associates				\$0				\$0
Classified Salaries	7.0000	\$268,945		\$268,945	6.4600	\$270,119		\$270,119
Wages				\$0				\$0
Maintenance and Operation				\$0				\$0
Equipment				\$0				\$0
Travel				\$0				\$0
Computer Services				\$0				\$0
	8.2916	\$465,209	\$0	\$465,209	8.3785	\$476,950	\$0	\$476,950
Department of Pediatrics M1900-106028-14001								
Administrative and Professional	1.9523	\$220,588		\$220,588	1.9523	\$226,454	*	\$226,454
Faculty Salaries	7.0715	\$1,343,597		\$1,343,597	6.7170	\$1,290,546		\$1,290,546
Teaching Assistants				\$0		,,_		\$0
Teaching Associates				\$0				\$0

EDUCATIONAL AND GENERAL FUNDS

INSTRUCTION AND ACADEMIC SUPPORT		201	4-2015		2015-2016			
MEDICAL SCHOOL		Salaries	Other			Salaries	Other	
Appropriation Items	FTE	& Wages	Expenses	Total	FTE	& Wages	Expenses	Total
Classified Salaries	28.8257	\$1,206,239		\$1,206,239	24.8250	\$1,103,281		\$1,103,281
Wages				\$0			•	\$0
Maintenance and Operation				\$0				\$0
Equipment				\$0				\$0
Travel				\$0				\$0
Computer Services				\$0				\$0
	37.8495	\$2,770,424	\$0	\$2,770,424	33.4943	\$2,620,281	\$0	\$2,620,281
Department of Rehabilitation Medicine M2100-106062-14001								
Administrative and Professional	0.9549	\$108,180		\$108,180	0.9000	\$81,000		\$81,000
Faculty Salaries	2.7600	\$406,803		\$406,803	1.7598	\$359,571		\$359,571
Teaching Assistants				\$0				\$0
Teaching Associates				\$0				\$0
Classified Salaries	1.8271	\$103,004		\$103,004	0.9000	\$59,969		\$59,969
Wages				\$0				\$0
Maintenance and Operation				\$0				\$0
Equipment				\$0				\$0
Travel				\$0				\$0
Computer Services				\$0				\$0
•	5.5420	\$617,987	\$0	\$617,987	3.5598	\$500,540	\$0	\$500,540
Department of Orthopaedics M2200-106063-14001								
Administrative and Professional	1.0000	\$105,000		\$105,000	0.5500	\$62,439		\$62,439
Faculty Salaries	1.7521	\$368,436		\$368,436	1.6600	\$368,000		\$368,000
Teaching Assistants				\$0				\$0
Teaching Associates				\$0				\$0
Classified Salaries	7.0000	\$292,791		\$292,791	8.0000	\$337,174		\$337,174
Wages		, ,		\$0		. ,		\$0
Maintenance and Operation				\$0				\$0
Equipment				\$0				\$0
Travel				\$0				\$0
Computer Services				\$0				\$0
•	9.7521	\$766,227	\$0	\$766,227	10.2100	\$767,613	\$0	\$767,613
			* -	• •		• •	, -	. ,

Department of Psychiatry M23XX-14001

Appropriation hems	INSTRUCTION AND ACADEMIC SUPPORT MEDICAL SCHOOL		201	4-2015			2019	5-2016	
Administrative and Professional 12,8276 \$2,062,302 \$2,002,302 \$1,8430 \$1,980,248 \$1,980,248 Faculty Salaries 12,8276 \$2,062,302 \$2,002,302 \$1,6430 \$1,980,248 \$1,980,248 Teaching Assistants 0,6400 \$25,131 \$25,131 \$1,2500 \$44,656 \$44,656 Teaching Assistants 21,3470 \$906,680 \$90,680 \$16,2520 \$733,334 \$733,354 \$36,507 Maintenance and Operation \$2,393 \$123 \$123 \$96,507 \$34,117 \$	WESTONE CONTOCE		Salaries	Other			Salaries	Other	
Faculty Salariaes 12.8276 \$2.062.302 \$2.062.302 \$1.6430 \$1.980.248 \$1.980.248 \$1.980.248 \$1.980.248 \$1.980.248 \$1.980.248 \$1.980.248 \$1.980.248 \$1.980.248 \$1.6450 \$1.05	Appropriation Items	FTE	& Wages	Expenses	Total	FTE	& Wages	Expenses	Total
Teaching Assistants	Administrative and Professional				\$0	2.0000	\$212,852		\$212,852
Teaching Associates	Faculty Salaries	12.8276	\$2,062,302		\$2,062,302	11.6430	\$1,980,248		\$1,980,248
Classified Salaries	Teaching Assistants	0.6400	\$25,131		\$25,131	1.2500	\$44,656		\$44,656
Wages \$2,993 \$2,393 \$2,393 \$96,507 Maintenance and Operation \$123 \$123 \$123 \$34,117,117 \$34,117 \$34,117,117 \$34,117 \$34,117,117 \$34,117 \$34,117,117 \$34,117 \$34,117,117 \$34,117 \$34,117,117 \$34,117,117 \$34,117,117 \$34,117,117 \$34,117,117 \$34,117,117 \$34,117,117 \$34,117,117 \$34,117,117 \$34,117,117 \$34,117,117 \$34,117,117 \$34,117,117 \$34,117,117 \$34,117,117 \$34,117,117 \$34,117,117 \$34,117,117<	Teaching Associates				\$0				\$0
Maintenance and Operation	Classified Salaries	21.3470	\$906,680		\$906,680	16.2520	\$733,334		\$733,334
Capulment S0 S0 S0 S0 S0 S0 S0 S	Wages		\$2,393		\$2,393		\$96,507		\$96,507
Capulment S0 S0 S0 S0 S0 S0 S0 S	Maintenance and Operation			\$123	\$123			\$34,117	\$34,117
Travel Computer Services \$0 \$113,750 \$0 \$0 \$0 \$113,750 \$0	•				\$0			•	
Computer Services \$0 \$10 \$0									\$0
Department of Radiology M2400-106081-14001 W2400-106081-14001 W2	Computer Services				\$0				\$0
Department of Radiology M2400-106081-14001 M2	,	34.8146	\$2,996,506	\$123		31.1450	\$3.067.597	\$34.117	
Administrative and Professional 0.6000 \$94,860 \$94,860 0.7000 \$113,750 \$113,750 Faculty Salaries 0.7790 \$233,675 \$233,675 0.2500 \$93,890 \$93,890 Teaching Assistants \$0 \$0 \$0 \$0 Teaching Associates \$0 \$0 \$60,2773 \$62,773 Wages \$18.3990 \$780,111 \$780,111 17.8500 \$762,773 \$762,773 Wages \$0 \$0 \$0 \$0 \$0 \$0 Equipment \$0 \$0 \$0 \$0 \$0 \$0 Travel \$0	·		42, 012,111	*:	4-,		42, 22.,22.	44. ,	42, 121, 121
Faculty Salaries 0.7790 \$233,675 \$233,675 \$233,675 \$233,675 \$233,675 \$233,890 \$93,890 \$93,890 Teaching Assistants \$0<		0.6000	\$94.860		\$94.860	0.7000	\$113 750		\$113,750
Teaching Assistants									
Teaching Associates \$0 <td>•</td> <td>0</td> <td>\$255,0.0</td> <td></td> <td></td> <td>0.2000</td> <td>400,000</td> <td></td> <td></td>	•	0	\$255,0.0			0.2000	400,000		
Classified Salaries 18.3990 \$780,111 \$780,111 17.8500 \$762,773 \$762,773 Wages \$0	-								
Wages \$0 \$0 Maintenance and Operation \$0 \$0 Equipment \$0 \$0 Travel \$0 \$0 Computer Services \$0 \$0 Pepartment of Surgery \$0 \$1,108,646 \$0 \$1,108,646 \$1,108,646 \$0 \$1,108,646 \$0 <td>_</td> <td>18 3990</td> <td>\$780 111</td> <td></td> <td>• •</td> <td>17 8500</td> <td>\$762 773</td> <td>•</td> <td>,</td>	_	18 3990	\$780 111		• •	17 8500	\$762 773	•	,
Maintenance and Operation \$0 \$0 Equipment \$0 \$0 Travel \$0 \$0 Computer Services \$0 \$0 Department of Surgery M2500-106084-14001 Administrative and Professional 0.6500 \$106,883 \$106,883 0.6500 \$111,309 \$111,309 Faculty Salaries \$11.944 \$1,512,511 \$1,512,511 9.0111 \$1,226,706 \$1,226,706 Teaching Assistants \$1.0000 \$35,000 \$35,000 \$35,000 \$0 \$0 Classified Salaries \$17.4050 \$751,655 \$751,655 \$14.6400 \$671,878 \$671,878 Wages \$0 \$5,989 \$5,989 Maintenance and Operation \$0 \$0 \$0 \$0 Equipment \$0 \$0 \$0 \$0 \$0		10.0000	4 , 20,			17.5000	Ψ, σ2,, , σ		
Equipment \$0 \$0 Travel \$0 \$0 Computer Services \$0 \$1,108,646 \$0 \$1,108,646 \$1,8000 \$970,413 \$0 \$970,413 Department of Surgery M2500-106084-14001 Administrative and Professional 0.6500 \$106,883 \$106,883 0.6500 \$111,309 \$111,309 Faculty Salaries \$1,1944 \$1,512,511 \$1,512,511 9.0111 \$1,226,706 \$1,226,706 Teaching Assistants \$1,000 \$35,000 \$35,000 \$35,000 \$0 Teaching Associates \$0 \$5,989 \$671,878 \$671,878 Wages \$0 \$5,989 \$5,989 \$5,989 Maintenance and Operation \$0 \$0 \$0 Equipment \$0 \$0 \$0 \$0	-								
Travel \$0 \$0 Computer Services \$0 \$1,108,646 \$0 \$1,108,646	·								
Computer Services \$0 \$1,108,646 \$0 \$1,108,646 \$0 \$1,108,646 \$1,8000 \$970,413 \$0 \$970,413 Department of Surgery M2500-106084-14001 W500-106084-14001 \$1,108,646 \$1,111,609 \$1,111,609 \$1,111,609 \$1,111,609 \$1,111,609 \$1,111,309 \$1,111,209 \$1,111,209 \$1,1226,706 \$1,226,706 \$1,226,706 \$1,226,706 \$1,226,706 \$1,226,706 \$1,226,706	• •								
19.7780 \$1,108,646 \$0 \$1,108,646 18.8000 \$970,413 \$0 \$970,413 \$0 \$970,413 \$0 \$970,413 \$0 \$970,413 \$0 \$970,413 \$0 \$970,413 \$0 \$970,413 \$0 \$970,413 \$0 \$970,413 \$0 \$970,413 \$0 \$970,413 \$0 \$970,413 \$0 \$970,413 \$0 \$0 \$0 \$0 \$0 \$0 \$0 \$									
Department of Surgery M2500-106084-14001 Administrative and Professional 0.6500 \$106,883 \$106,883 0.6500 \$111,309 \$111,309 Faculty Salaries 11.1944 \$1,512,511 \$1,512,511 9.0111 \$1,226,706 \$1,226,706 Teaching Assistants 1.0000 \$35,000 \$35,000 \$0 \$0 \$0 Classified Salaries 17.4050 \$751,655 \$751,655 14.6400 \$671,878 \$671,878 Wages \$0 \$5,989 \$5,989 Maintenance and Operation \$0 \$0 \$0 Equipment \$0 \$0 \$0	Compain Convictor	19 7780	\$1 108 646	\$0	**	18 8000	\$970.413	\$0	
Administrative and Professional 0.6500 \$106,883 \$106,883 0.6500 \$111,309 \$111,309 Faculty Salaries 11.1944 \$1,512,511 \$1,512,511 9.0111 \$1,226,706 \$1,226,706 Teaching Assistants 1.0000 \$35,000 \$35,000 \$35,000 \$0 Teaching Associates \$0 \$0 \$0 \$0 Classified Salaries 17.4050 \$751,655 \$751,655 \$14.6400 \$671,878 \$671,878 Wages \$0 \$5,989 \$5,989 \$5,989 \$0 Maintenance and Operation \$0 \$0 \$0 \$0 Equipment \$0 \$0 \$0 \$0	· · · · · · · · · · · · · · · · · · ·	10.7700	ψ1,100,010	•	ψ1,100,040	10.0000	ψο/ο,410	Ψ	ψ5/ 0, 410
Faculty Salaries 11.1944 \$1,512,511 \$1,512,511 9.0111 \$1,226,706 \$1,226,706 Teaching Assistants 1.0000 \$35,000 \$35,000 \$0 Teaching Associates \$0 \$0 \$0 Classified Salaries 17.4050 \$751,655 \$751,655 \$14.6400 \$671,878 \$671,878 Wages \$0 \$5,989 \$5,989 \$5,989 Maintenance and Operation \$0 \$0 \$0 Equipment \$0 \$0 \$0		0.6500	\$106 883		\$106.883	0.6500	\$111.309		\$111 309
Teaching Assistants 1.0000 \$35,000 \$35,000 \$0 Teaching Associates \$0									
Teaching Associates \$0 \$0 Classified Salaries 17.4050 \$751,655 14.6400 \$671,878 \$671,878 Wages \$0 \$5,989 \$5,989 Maintenance and Operation \$0 \$0 \$0 Equipment \$0 \$0 \$0	-					3.5111	Ψ1,220,700		
Classified Salaries 17.4050 \$751,655 \$751,655 14.6400 \$671,878 \$671,878 Wages \$0 \$5,989 \$5,989 Maintenance and Operation \$0 \$0 Equipment \$0 \$0		1.0000	Ψου,ουσ						*
Wages \$0 \$5,989 \$5,989 Maintenance and Operation \$0 \$0 Equipment \$0 \$0		17 4050	\$751 655			14 6400	\$671.979		
Maintenance and Operation\$0\$0Equipment\$0\$0		17.7000	Ψ131,033		•	17.0700			
Equipment \$0	<u> </u>						φυ,συσ		
\cdot	•								
	Travel				\$0 \$0				\$0 \$0

INSTRUCTION AND ACADEMIC SUPPORT		2014	1-2015		2015-2016			
MEDICAL SCHOOL		Salaries	Other			Salaries	Other	
Appropriation Items	FTE	& Wages	Expenses	Total	FTE	& Wages	Expenses	Total
Computer Services				\$0				\$0
	30.2494	\$2,406,049	\$0	\$2,406,049	24.3011	\$2,015,882	\$0	\$2,015,882
Department of Cardiothoracic Surgery M2501-106086-14001								
Administrative and Professional				\$0				\$0
Faculty Salaries	0.8975	\$471,188		\$471,188	1.3035	\$594,260		\$594,260
Teaching Assistants				\$0				\$0
Teaching Associates				\$0				\$0
Classified Salaries				\$0				\$0
Wages				\$0				\$0
Maintenance and Operation				\$0				\$0
Equipment				\$0				\$0
Travel				\$0				\$0
Computer Services				\$0	,			\$0
	0.8975	\$471,188	\$0	\$471,188	1.3035	\$594,260	\$0	\$594,260
Department of Emergency Medicine M2502-152378-14001								
Administrative and Professional	0.5000	\$62,500		\$62,500	0.5000	\$66,300		\$66,300
Faculty Salaries	5.3128	\$1,209,516		\$1,209,516	5.5741	\$1,221,983		\$1,221,983
Teaching Assistants				\$0				\$0
Teaching Associates				\$0				\$0
Classified Salaries	2.2500	\$106,866		\$106,866	8.8500	\$356,219		\$356,219
Wages				\$0				\$0
Maintenance and Operation			\$85	\$85			\$10,000	\$10,000
Equipment				\$0				\$0
Travel				\$0			\$8,243	\$8,243
Computer Services				\$0				\$0
•	8.0628	\$1,378,882	\$85	\$1,378,967	14.9241	\$1,644,502	\$18,243	\$1,662,745
Department of Neurosurgery M2506-106092-14001								
Administrative and Professional	0.9575	\$131,534		\$131,534				\$0
Faculty Salaries	1.5000	\$380,000		\$380,000	0.3870	\$204,999		\$204,999
Teaching Assistants		•		\$0				\$0
Teaching Associates				\$0				\$0
Classified Salaries				\$0	4.0000	\$270,930		\$270,930
				•				

INSTRUCTION AND ACADEMIC SUPPORT		2014	4-2015	2015-2016				
MEDICAL SCHOOL Appropriation Items	FTE	Salaries & Wages	Other Expenses	Total	FTE	Salaries & Wages	Other Expenses	Total
Wages				\$0				\$0
Maintenance and Operation				\$0				\$0
Equipment				\$0				\$0
Travel				\$0				\$0
Computer Services				\$0				\$0
	2.4575	\$511,534	\$0	\$511,534	4.3870	\$475,929	\$0	\$475,929
Transplant Center M2509-119571-14001								
Administrative and Professional	0.2200	\$110,030		\$110,030	0.2200	\$110,030		\$110,030
Faculty Salaries	3.0000	\$376,893		\$376,893	1.7900	\$232,943		\$232,943
Teaching Assistants		, ,		\$0		,,		\$0
Teaching Associates				\$0				\$0
Classified Salaries	0.1600	\$9,273		\$9,273	0.2800	\$16,755		\$16,755
Wages				\$0				\$0
Maintenance and Operation			\$703	\$703				\$0
Equipment				\$0				\$0
Travel				\$0				\$0
Computer Services				\$0				\$0
	3.3800	\$496,196	\$703	\$496,899	2.2900	\$359,728	\$0	\$359,728
Department of Urology M2511-106095-14001								
Administrative and Professional	1.0000	\$108,160		\$108,160	1.0000	\$119,550		\$119,550
Faculty Salaries	0.4875	\$179,238		\$179,238	0.1714	\$65,988		\$65,988
Teaching Assistants				\$0				\$0
Teaching Associates				\$0				\$0
Classified Salaries	7.7500	\$344,931		\$344,931	8.2500	\$373,723		\$373,723
Wages				\$ O				\$0
Maintenance and Operation			\$2,196	\$2,196				\$0
Equipment				\$0				\$0
Travel				\$0				\$0
Computer Services				\$0				\$0
Department of Epidemiology & Biostatistics	9.2375	\$632,329	\$2,196	\$634,525	9.4214	\$559,261	\$0	\$559,261
M4608-121495-14001 Administrative and Professional	0.9000	\$76,320		\$76,320	0.9000	\$76,320		\$76,320

INSTRUCTION AND ACADEMIC SUPPORT MEDICAL SCHOOL		201	4-2015		2015-2016			
	F.T.F.	Salaries	Other	T-A-1	FTF	Salaries	Other	* -4-1
Appropriation Items	FTE	& Wages	Expenses	Total	FTE	& Wages	Expenses	Total
Faculty Salaries	0.5200	\$45,915		\$45,915	1.0300	\$118,364		\$118,364
Teaching Assistants				\$0				\$0
Teaching Associates				\$0				\$0
Classified Salaries	6.4370	\$336,667		\$336,667	7.1700	\$373,591		\$373,591
Wages				\$0				\$0
Maintenance and Operation				\$0				\$0
Equipment				\$0				\$0
Travel				\$0				\$0
Computer Services				\$0				\$0
·	7.8570	\$458,902	\$0	\$458,902	9.1000	\$568,275	\$0	\$568,275
Medical School Unallocated								
14001-M1001-106096/M1000-106098								
Administrative and Professional		\$45,000		\$45,000				\$0
Faculty Salaries				\$0				\$0
Classified Salaries				\$0				\$ 0
Wages				\$0				\$0
Maintenance and Operation			\$1,771,792	\$1,771,792			\$2,119,201	\$2,119,201
	0.0000	\$45,000	\$1,771,792	\$1,816,792	0.0000	\$0	\$2,119,201	\$2,119,201
Unallocated								
M1002-106099-14001								
Administrative and Professional				\$0				\$0
Faculty Salaries				\$0				\$0
Classified Salaries				\$0				\$0
Wages				\$0				\$0
Maintenance and Operation				\$0_				\$0
	0.0000	\$0	\$0	\$0	0.0000	\$0	\$0	\$0

INSTRUCTION AND ACADEMIC SUPPORT MEDICAL SCHOOL		2014	1-2015		2015-2016				
WESIGNE GONGGE		Salaries	Other			Salaries	Other		
Appropriation Items	FTE	& Wages	Expenses	Total	FTE	& Wages	Expenses	Total	
Subtotal Medical Clinical Departments									
Administrative and Professional	29.7785	\$4,435,527	\$0	\$4,435,527	31.7773	\$4,863,591	\$0	\$4,863,591	
Faculty Salaries	95.5652	\$17,389,500	\$0	\$17,389,500	84.5109	\$15,647,572	\$0	\$15,647,572	
Teaching Assistants	1.6400	\$60,131	\$0	\$60,131	1.2500	\$44,656	\$0	\$44,656	
Teaching Associates	-	\$0	\$0	\$0	-	\$0	\$0	\$0	
Classified Salaries	259.1163	\$11,023,540	\$0	\$11,023,540	267.2184	\$12,246,250	\$0	\$12,246,250	
Wages, Hazardous Duty Pay, and Longevity	-	\$37,240	\$0	\$37,240	-	\$151,475	\$0	\$151,475	
Maintenance and Operation	-	\$0	\$2,208,034	\$2,208,034	-	\$0	\$2,177,133	\$2,177,133	
Equipment	=	\$0	\$0	\$0	-	\$0	\$251	\$251	
Travel	-	\$0	\$0	\$0	-	\$0	\$14,243	\$14,243	
Computer Services	-	\$0	\$0	\$0	<u>-</u>	\$0	\$0	\$0	
Subtotal Medical Clinical Departments	386.1000	32,945,938	2,208,034	\$35,153,972	384.7566	32,953,544	2,191,627	\$35,145,171	
Funding Allocation for Basic Sciences									
Administrative and Professional	4.6500	\$360,497	\$0	\$360,497	3.9000	\$322,216	\$0	\$322,216	
Faculty Salaries	42.8362	\$5,567,149	\$0	\$5,567,149	37.9742	\$4,849,663	\$0	\$4,849,663	
Teaching Assistants	1.3778	\$45,206	\$0	\$45,206	0.9000	\$45,600	\$0	\$45,600	
Teaching Associates	0.0000	\$0	\$0	\$0	0.0000	\$0	\$0	\$0	
Classified Salaries	25.3992	\$1,067,644	\$0	\$1,067,644	29.1900	\$1,223,021	\$0	\$1,223,021	
Wages, Hazardous Duty Pay, and Longevity	0.0000	\$11,488	\$0	\$11,488	0.0000	\$31,603	\$0	\$31,603	
Maintenance and Operation	0.0000	\$0	\$298,673	\$298,673	0.0000	\$0	\$375,767	\$375,767	
Equipment	0.0000	\$0	\$6,000	\$6,000	0.0000	\$0	\$0	\$0	
Travel	0.0000	\$0	\$1,877	\$1,877	0.0000	\$0	\$1,800	\$1,800	
Computer Services	0.0000	\$0	\$0	\$0	0.0000	\$0	\$0	\$0	
Funding Allocation for Basic Sciences	74.2632	\$7,051,984	\$306,550	\$7,358,534	71.9642	\$6,472,103	\$377,567	\$6,849,670	

INSTRUCTION AND ACADEMIC SUPPORT		201	4-2015		•	2015-2016			
MEDICAL SCHOOL		Salaries	Other			Salaries	Other		
Appropriation Items	FTE	& Wages	Expenses	Total	FTE	& Wages	Expenses	Total	
Subtotal - Medical Clinical, Instructional Admin & Basic	c Science Funding								
**	J								
Administrative and Professional	34.4285	\$4,796,024	\$0	\$4,796,024	35.6773	\$5,185,807	\$0	\$5,185,807	
Faculty Salaries	138.4014	\$22,956,649	\$0	\$22,956,649	122.4851	\$20,497,235	\$0	\$20,497,235	
Teaching Assistants	3.0178	\$105,337	\$0	\$105,337	2.1500	\$90,256	\$0	\$90,256	
Teaching Associates	0.0000	\$0	\$0	\$0	0.0000	\$0	\$0	\$0	
Classified Salaries	284.5155	\$12,091,184	\$O	\$12,091,184	296.4084	\$13,469,271	\$0	\$13,469,271	
Wages, Hazardous Duty Pay, and Longevity	0.0000	\$48,728	\$0	\$48,728	0.0000	\$183,078	\$0	\$183,078	
Maintenance and Operation	0.0000	\$0	\$2,506,707	\$2,506,707	0.0000	\$0	\$2,552,900	\$2,552,900	
Equipment	0.0000	\$0	\$6,000	\$6,000	0.0000	\$0	\$251	\$251	
Travel	0.0000	\$0	\$1,877	\$1,877	0.0000	\$0	\$16,043	\$16,043	
Computer Services	0.0000	\$0	\$0	\$0	0.0000	\$0	\$0	\$0	
Subtotal	460.3632	\$39,997,922	\$2,514,584	\$42,512,506	456.7208	\$39,425,647	\$2,569,194	\$41,994,841	
Family Practice Residency Training									
M1302-106101-14001									
Administrative and Professional				\$0				\$0	
Faculty Salaries	2.3800	\$502,200		\$502,200				\$0	
Teaching Assistants				\$0				\$0	
Teaching Associates				\$0				\$0	
Classified Salaries				\$0				\$0	
Wages				\$0				\$0	
Maintenance and Operation				\$0				\$0	
Equipment				\$0				\$0	
Travel				\$0				\$0	
Computer Services				\$0				\$0	
	2.3800	\$502,200	\$0	\$502,200	0.0000	\$0	\$0	\$0	

INSTRUCTION AND ACADEMIC SUPPORT MEDICAL SCHOOL		201	4-2015		कार्यस्य संस्थानः स्थानिक विकास सम्बद्धाः ५	201	5-2016	
WED.0, 12 001 1002		Salaries	Other			Salaries	Other	
Appropriation Items	FTE	& Wages	Expenses	Total	FTE	& Wages	Expenses	Total
Podiatry Residency Training								
M2203-106100-14001								
Administrative and Professional				\$0				\$0
Faculty Salaries	0.4015	\$55,055		\$55,055	0.1671	\$22,913		\$22,913
Teaching Assistants				\$0				\$0
Teaching Associates				\$0				\$0
Classified Salaries	3.0000	\$100,037		\$100,037	3.0000	\$103,394		\$103,394
Wages				\$0				\$0
Maintenance and Operation				\$0				\$0
Equipment				\$0				\$0
Travel				\$0				\$0
Computer Services				\$0				\$0
	3.4015	\$155,092	\$0	\$155,092	3.1671	\$126,307	\$0	\$126,307
TOTAL MEDICAL SCHOOL								
General Accounts		\$0	\$0	\$0		\$0	\$0	\$0
Administrative and Professional	34.4285	\$4,796,024	\$0	\$4,796,024	35.6773	\$5,185,807	\$0	\$5,185,807
Faculty Salaries	141.1829	\$23,513,904	\$0	\$23,513,904	122.6522	\$20,520,148	\$0	\$20,520,148
Teaching Assistants	3.0178	\$105,337	\$0	\$105,337	2.1500	\$90,256	\$0	\$90,256
Teaching Associates		\$0	\$0	\$0	-	\$0	\$0	\$0
Classified Salaries	287.5155	\$12,191,221	\$0	\$12,191,221	299.4084	\$13,572,665	\$0	\$13,572,665
Wages, Hazardous Duty Pay, and Longevity		\$48,728	\$0	\$48,728		\$183,078	\$0	\$183,078
Maintenance and Operation		\$0	\$2,506,707	\$2,506,707		\$0	\$2,552,900	\$2,552,900
Equipment		\$0	\$6,000	\$6,000		\$0	\$251	\$251
Travel		\$0	\$1,877	\$1,877		\$0	\$16,043	\$16,043
Computer Services		\$0	\$0	\$0		\$ 0	\$0	\$0
TOTAL MEDICAL SCHOOL	466.1447	\$40,655,214	\$2,514,584	\$43,169,798	459.8879	\$39,551,954	\$2,569,194	\$42,121,148

INSTRUCTION AND ACADEMIC SUPPORT		2014	1-2015		2015-2016			
DENTAL SCHOOL		Salaries	Other			Salaries	Other	
Appropriation Items	FTE	& Wages	Expenses	Total	FTE	& Wages	Expenses	Total
Office of the Dean of the Dental School								
D1000-106132-14001								
Administrative and Professional	5.9115	\$848,191		\$848,191	5.6604	\$880,385		\$880,385
Faculty Salaries	0.2980	\$25,048		\$25,048	0.3604	\$83,045		\$83,045
Teaching Assistants				\$0				\$0
Teaching Associates				\$0				\$0
Classified Salaries	4.9062	\$251,847		\$251,847	5.1188	\$360,035		\$360,035
Wages		\$42,459		\$42,459		\$23,400		\$23,400
Maintenance and Operation			\$68,818	\$68,818			\$53,866	\$53,866
Equipment				\$0				\$0
Travel			\$13,999	\$13,999			\$9,881	\$9,881
Computer Services				\$0				\$0
	11.1157	\$1,167,545	\$82,817	\$1,250,362	11.1396	\$1,346,865	\$63,747	\$1,410,612
International Dentistry Education Program (IDEP) D1000-125495-14001			·					
Administrative and Professional	0.7000	\$90,737		\$90,737	0.7000	\$90,736		\$90,736
Faculty Salaries	0.3000	\$24,265		\$24,265	0.3000	\$322,826		\$322,826
Teaching Assistants				\$0				\$0
Teaching Associates				\$0				\$0
Classified Salaries	1.0000	\$40,685		\$40,685	1.0000	\$42,719		\$42,719
Wages				\$0				\$0
Maintenance and Operation			\$33,182	\$33,182				\$0
Equipment				\$0				\$0
Travel				\$0				\$0
Computer Services				\$0				\$0
•	2.0000	\$155,687	\$33,182	\$188,869	2.0000	\$456,281	\$0	\$456,281
Dental Clinic Support								,—-
A2000-106239-14001								
Administrative and Professional				\$0				\$0
Faculty Salaries				\$0				\$0
Teaching Assistants				\$0				\$0
Teaching Associates				\$0				\$0
Classified Salaries	2.0000	\$44,424		\$44,424	2.0000	\$45,781		\$45,781
Wages		•		\$0		•		\$0
Maintenance and Operation			\$34,480	\$34,480			\$34,217	\$34,217
Equipment				\$0				\$0
Travel				\$0				\$0
Computer Services				\$0				\$0
·	2.0000	\$44,424	\$34,480	\$78,904	2.0000	\$45,781	\$34,217	\$79,998
		•	-	•		•	•	,

INSTRUCTION AND ACADEMIC SUPPORT		2014	4-2015			2015-2016			
DENTAL SCHOOL Appropriation Items	FTE	Salaries & Wages	Other Expenses	Total	FTE	Salaries & Wages	Other Expenses	Total	
Endodontics									
D1300-106148-14001									
Administrative and Professional	0.9166	\$60,221		\$60,221	0.9182	\$61,510		\$61,510	
Faculty Salaries	5.9422	\$767,917		\$767,917	6.5647	\$868,462		\$868,462	
Teaching Assistants				\$0				\$0	
Teaching Associates				\$0				\$0	
Classified Salaries	0.7191	\$21,055		\$21,055	0.6868	\$13,253		\$13,253	
Wages				\$0				\$0	
Maintenance and Operation				\$0				\$0	
Equipment				\$0				\$0	
Travel				\$0				\$0	
Computer Services				\$0				\$0	
·	7.5779	\$849,193	\$0	\$849,193	8.1697	\$943,225	\$0	\$943,225	
Dental Laboratory Services		45.0,.00	•	40.0,.00	0.1007	Ψ0-+0, LL 0	Ψ	Ψ0-10,220	
D1500-106151-14001									
Administrative and Professional				\$0				\$0	
Faculty Salaries				\$0			•	\$0 \$0	
Teaching Assistants				\$0				\$0 \$0	
Teaching Associates				\$0				\$0 \$0	
Classified Salaries	8.8690	\$277,641		\$277,641	8.7790	\$287,146		\$287,146	
Wages	0.0000	Ψ277,041		\$0	6.7790	φ207,14 0		\$207,140	
Maintenance and Operation			\$94,132	\$94,132			\$92,894	•	
Equipment			Ψ34,102	\$0			Ф92,09 4	\$92,894	
Travel				\$0 \$0				\$0 \$0	
Computer Services				\$0 \$0				•	
Computer Corvices	8.8690	\$277,641	\$94,132	\$371,773	8.7790		**************************************	\$0	
Periodontics	0.0030	Ψ277,041	ψ 34 , 132	φ3/1,//3	6.7790	\$287,146	\$92,894	\$380,040	
D1800-106156-14001									
Administrative and Professional	1,8000	\$133,003		\$133,003	1.8000	\$128,144		£400 144	
Faculty Salaries	17.8990	\$1,490,736		\$1,490,736	17.8640			\$128,144	
Teaching Assistants	1.9997					\$1,469,239		\$1,469,239	
Teaching Associates	1.3337	\$58,191		\$58,191 \$0	1.9997	\$58,191		\$58,191	
Classified Salaries	8.1865	\$301,953		\$301,953	9.3071	\$205.440		\$0	
Wages	0.1003	φου1, 3 33		\$301,953 \$0	9.30/1	\$385,442		\$385,442	
Maintenance and Operation				\$0 \$0				\$0	
Equipment								\$0	
Travel				\$0 \$0				\$0	
Computer Services								\$0	
Computer Services	00 0050	¢4 000 000		\$0		***************************************		\$0	
	29.8852	\$1,983,883	\$0	\$1,983,883	30.9708	\$2,041,016	\$0	\$2,041,016	

INSTRUCTION AND ACADEMIC SUPPORT		201	4-2015	2015-2016				
DENTAL SCHOOL Appropriation Items	FTE	Salaries & Wages	Other Expenses	Total	FTE	Salaries & Wages	Other Expenses	Total
Oral and Maxillofacial Surgery	,							
D2100-106169-14001								
Administrative and Professional	0.6923	\$45,000		\$45,000	1.0000	\$65,000		\$65,000
Faculty Salaries	4.8277	\$845,316		\$845,316	4.2378	\$824,408		\$824,408
Teaching Assistants	4.0211	Ψ040,010		\$0	4.2070	Ψ024,400		\$0
Teaching Associates				\$0				\$0 \$0
Classified Salaries	15.0571	\$482,785		\$482,785	16.5900	\$536,826		\$536,826
Wages	10.0071	Ψ+02,100		\$0	10.5500	Ψ000,020		\$0
Maintenance and Operation				\$0			\$6	\$6
Equipment				\$0			ΨΟ	\$0
Travel				\$O				\$0 \$0
Computer Services				\$0 \$0				\$0
Computer Services	20.5771	\$1,373,101	\$0	\$1,373,101	21.8278	\$1,426,234	\$6	\$1,426,240
Comprehensive Dentistry	20.3771	Ψ1,070,101	ΨΟ	ψ1,070,101	21.0270	Ψ1,420,204	φυ	\$1,420,240
D5100-130993-14001								
Administrative and Professional	1.0000	\$94,115		\$94,115	1,0000	\$98,397		\$98,397
Faculty Salaries	70.0440	\$6,427,229		\$6,427,229	68.5546	\$6,476,587		\$6,476,587
Teaching Assistants	70.0110	Ψυ,τει,εευ		\$0	1.0000	\$95,000	•	\$95,000
Teaching Associates				\$0	1.0000	Ψ33,000		\$93,000
Classified Salaries	19.0567	\$759,205		\$759,205	18.8567	\$800,579		\$800,579
Wages	13.0307	Ψ/ 05,205		\$0	10.0007	Ψ000,373		\$000,379
Maintenance and Operation			\$171,763	\$171,763			\$153,472	\$153,472
Equipment			Ψ171,700	\$0			Ψ150,472	\$0
Travel			\$14,036	\$14.036			\$2,780	\$2,780
Computer Services			Ψ14,000	\$0			Ψ2,700	Ψ2,760 \$0
Compater Corvices	90.1007	\$7,280,549	\$185,799	\$7,466,348	89.4113	\$7,470,563	\$156,252	\$7,626,815
Developmental Dentistry	3311337	4 7,200,010	Ψ100,700	ψ,, 100,0 10	33.11.13	Ψ, , o,ooo	Ψ100,202	Ψ7,020,010
D5200-130994-14001								
Administrative and Professional	1.0000	\$64,920		\$64,920	1.0000	\$70,191		\$70,191
Faculty Salaries	10.2000	\$1,120,594		\$1,120,594	10,1458	\$1,216,188		\$1,216,188
Teaching Assistants		, ,,		\$0		4 · , = · 0, · 0 · 0		\$0
Teaching Associates				\$0				\$0
Classified Salaries	13.4039	\$439,321		\$439,321	11,7476	\$400,179	,	\$400,179
Wages		• •		\$0	_	• •		\$0
Maintenance and Operation			\$2	\$2			\$1	\$1
Equipment			+	\$0			. •	\$0
Travel				\$0				\$0
Computer Services				\$0				\$0
•	24.6039	\$1,624,835	\$2	\$1,624,837	22.8934	\$1,686,558	\$1	\$1,686,559

INSTRUCTION AND ACADEMIC SUPPORT DENTAL SCHOOL		2014	4-2015		2015-2016				
Appropriation Items	FTE	Salaries & Wages	Other Expenses	Total	FTE	Salaries & Wages	Other Expenses	Total	
Dental Auxiliary Utilization and Expanded Auxiliary Ma D2200-106171-14001	anagement								
Administrative and Professional				\$0				\$0	
Faculty Salaries				\$0				\$0	
Teaching Assistants				\$0				\$0	
Teaching Associates				\$0				\$0	
Classified Salaries	12.7843	\$409,683		\$409,683	13.5946	\$425,388		\$425,388	
Wages		V .00,000		\$0	10.0010	Ψ-120,000		\$0	
Maintenance and Operation				\$0				\$0	
Equipment				\$0				\$0	
Travel				\$0				- \$0	
Computer Services				\$0			*	\$0	
	12.7843	\$409,683	\$0	\$409,683	13.5946	\$425,388	\$0	\$425,388	
Dental School Unallocated				•		• • • •	•	*,	
D1001-106172-14001									
Administrative and Professional				\$0				\$0	
Faculty Salaries		\$976,436		\$976,436		\$1,057,690		\$1,057,690	
Classified Salaries				\$0				\$0	
Maintenance and Operation			\$510,000	\$510,000				\$0	
	0.0000	\$976,436	\$510,000	\$1,486,436	0.0000	\$1,057,690	\$0	\$1,057,690	
Dental School Merit Increase									
D1001-106174-14001									
Administrative and Professional				\$0				\$0	
Faculty Salaries				\$0				\$0	
Classified Salaries				\$0				\$0	
Wages				\$0		\$0	\$0	\$0	
	0.0000	\$0	\$0	\$0	0.0000	\$0	\$0	\$0	

INSTRUCTION AND ACADEMIC SUPPORT		201	4-2015		2015-2016				
DENTAL SCHOOL Appropriation Items	FTE	Salaries & Wages	Other Expenses	Total	FTE	Salaries & Wages	Other Expenses	Total	
Subtotal Dental School Departments					***************************************				
Administrative and Professional	12.0204	\$1,336,187	\$0	\$1,336,187	12.0786	\$1,394,363	\$0	\$1,394,363	
Faculty Salaries	109.5109	\$11,677,541	\$0	\$11,677,541	108.0273	\$12,318,445	\$0	\$12,318,445	
Teaching Assistants	1.9997	\$58,191	\$0	\$58,191	2.9997	\$153,191	\$0	\$153,191	
Teaching Associates	0.0000	\$0	\$0	\$0	0.0000	\$0	\$0	\$0	
Classified Salaries	85.9828	\$3,028,599	\$0	\$3,028,599	87.6806	\$3,297,348	\$0	\$3,297,348	
Wages, Hazardous Duty Pay, and Longevity	0.0000	\$42,459	\$0	\$42,459	0.0000	\$23,400	\$0	\$23,400	
Maintenance and Operation		\$0	\$912,377	\$912,377		\$0	\$334,456	\$334,456	
Equipment		\$0	\$0	\$0		\$0	\$0	\$0	
Travel		\$0	\$28,035	\$28,035		\$0	\$12,661	\$12,661	
Computer Services		\$0	\$0	\$0		\$0	\$0	\$0	
·	209.5138	\$16,142,977	\$940,412	\$17,083,389	210.7862	\$17,186,747	\$347,117	\$17,533,864	
Funding Allocation for Basic Science									
Administrative and Professional	3.1000	\$240,332	\$0	\$240,332	2.6000	\$214,811	\$0	\$214,811	
Faculty Salaries	28.5575	\$3,711,432	\$0	\$3,711,432	25.3161	\$3,233,109	\$0	\$3,233,109	
Teaching Assistants	0.9185	\$30,137	\$0	\$30,137	0.6000	\$30,400	\$0	\$30,400	
Teaching Associates	-	\$0	\$0	\$0	-	\$0	\$0	\$0	
Classified Salaries	16.9328	\$711,763	\$0	\$711,763	19.4600	\$815,347	\$0	\$815,347	
Wages, Hazardous Duty Pay, and Longevity	-	\$7,658	\$0	\$7,658	-	\$21,069	\$0	\$21,069	
Maintenance and Operation	0.0000	\$0	\$199,115	\$199,115	0.0000	\$0	\$250,512	\$250,512	
Equipment	0.0000	\$0	\$4,000	\$4,000	0.0000	\$0	\$0	\$0	
Travel	0.0000	\$0	\$1,251	\$1,251	0.0000	\$0	\$1,200	\$1,200	
Computer Services	0.0000	\$0	\$0	\$0	0.0000	\$0	\$0	\$0	
·	49.5088	\$4,701,322	\$204,366	\$4,905,688	47.9761	\$4,314,736	\$251,712	\$4,566,448	
TOTAL DENTAL SCHOOL									
Administrative and Professional	15.1204	\$1,576,519	\$0	\$1,576,519	14.6786	\$1,609,174	\$0	\$1,609,174	
Faculty Salaries	138.0684	\$15,388,973	\$0	\$15,388,973	133.3434	\$15,551,554	\$0	\$15,551,554	
Teaching Assistants	2.9182	\$88,328	\$0	\$88,328	3.5997	\$183,591	\$0	\$183,591	
Teaching Associates	-	\$0	\$0	\$0	-	\$0	\$0	\$0	
Classified Salaries	102.9156	\$3,740,362	\$0	\$3,740,362	107.1406	\$4,112,695	\$0	\$4,112,695	
Wages, Hazardous Duty Pay, and Longevity		\$50,117	\$0	\$50,117		\$44,469	\$0	\$44,469	
Maintenance and Operation		\$0	\$1,111,492	\$1,111,492		\$0	\$584,968	\$584,968	
Equipment		\$0	\$4,000	\$4,000		\$0	\$0	\$0	
Travel		\$0	\$29,286	\$29,286		\$0	\$13,861	\$13,861	
Computer Services		\$0	\$0	\$0		\$0	\$0	\$0	
·	259.0226	\$20,844,299	\$1,144,778	\$21,989,077	258.7623	\$21,501,483	\$598,829	\$22,100,312	

INSTRUCTION AND ACADEMIC SUPPORT BASIC SCIENCES		2014	4-2015	2015-2016				
		Salaries	Other			Salaries	Other	
Appropriation Items	FTE	& Wages	Expenses	Total	FTE	& Wages	Expenses	Total
Department of Cellular and Structural Biology G1100-106103-14001								
Administrative and Professional	2.0000	\$139,115		\$139,115	1.0000	\$91,545		\$91,545
Faculty Salaries	24.8362	\$2,645,743		\$2,645,743	21.9440	\$2,300,132		\$2,300,132
Teaching Assistants	1.5000	\$33,936		\$33,936	0.5000	\$26,000		\$26,000
Teaching Associates				\$0				\$0
Classified Salaries	6.8320	\$298,833		\$298,833	8.6500	\$410,467		\$410,467
Wages				\$0				\$0
Maintenance and Operation			\$56,675	\$56,675				\$0
Equipment				\$0				\$0
Travel				\$0				\$0
Computer Services				\$0				\$0
	35.1682	\$3,117,627	\$56,675	\$3,174,302	32.0940	\$2,828,144	\$0	\$2,828,144
Department of Biochemistry G1200-106105-14001		, , , , , ,	, ,	, , ,		•		
Administrative and Professional	0.7500	\$70,649		\$70,649	0.5000	\$49,944		\$49,944
Faculty Salaries	10.2978	\$1,343,615		\$1,343,615	11.4485	\$1,399,502		\$1,399,502
Teaching Assistants		,		\$0		, , , , , , , , , , , , , , , , , , , ,		\$0
Teaching Associates				\$0				\$0
Classified Salaries	4.0000	\$193,905		\$193,905	5.0000	\$223,349		\$223,349
Wages		* · · · · · · · · · · · · · · · · · · ·		\$0		• -•		\$0
Maintenance and Operation			\$101,508	\$101,508			\$30,229	\$30,229
Equipment			***************************************	\$0			,	\$0
Travel				\$0			\$3,000	\$3,000
Computer Services				\$0				\$0
	15.0478	\$1,608,169	\$101,508	\$1,709,677	16.9485	\$1,672,795	\$33,229	\$1,706,024
Department of Microbiology G1300-106108-14001	, , , , ,	4 1,000,100	4.0.,000	4 1,125,211	, 5.5	¥ 1,51 = 1,155	, , , , , , , , , , , , , , , , , , , 	
Administrative and Professional	1.0000	\$73,736		\$73,736	1.0000	\$78,159		\$78,159
Faculty Salaries	6.5524	\$969,821		\$969,821	4.6749	\$785,735		\$785,735
Teaching Assistants	3.332	4000,0		\$0	1.0000	\$50,000		\$50,000
Teaching Associates				\$0				\$0
Classified Salaries	5.0000	\$241,479		\$241,479	5.5000	\$255,385		\$255,385
Wages	2.2290	\$3,466		\$3,466		\$24,762		\$24,762
Maintenance and Operation		4 -, .	\$136,644	\$136,644			\$147,950	\$147,950
Equipment			Ţ.J J,U.	\$0			4,000	\$0
Travel				\$0				\$0
Computer Services				\$0				\$0
	12.5524	\$1,288,502	\$136,644	\$1,425,146	12.1749	\$1,194,041	\$147,950	\$1,341,991
	12.0027	Ψ1,200,002	Ψ.00,044	Ψ1,720,170	12.1140	Ψ1,107,071	Ψ1-71,000	Ψ1,0-1,0

INSTRUCTION AND ACADEMIC SUPPORT	2014-2015				2015-2016			
BASIC SCIENCES		Salaries	Other			Salaries	Other	-
Appropriation Items	FTE	& Wages	Expenses	Total	FTE	& Wages	Expenses	Total
Department of Pathology								
G1500-106117-14001								
Administrative and Professional	2.0000	\$150,564		\$150,564	2.0000	\$150,564		\$150,564
Faculty Salaries	10.9875	\$1,770,270		\$1,770,270	8.8250	\$1,379,225		\$1,379,225
Teaching Assistants				\$0				\$0
Teaching Associates				\$0				\$0
Classified Salaries	16.5000	\$593,706		\$593,706	17.0000	\$617,437		\$617,437
Wages				\$0				\$0
Maintenance and Operation			\$181	\$181				\$0
Equipment				\$0				\$0
Travel				\$0				\$0
Computer Services				\$0_				\$0
	29.4875	\$2,514,540	\$181	\$2,514,721	27.8250	\$2,147,226	\$0	\$2,147,226
Department of Pharmacology								
G1600-106119-14001		.						
Administrative and Professional	1.0000	\$71,507		\$71,507	1.0000	\$72,598		\$72,598
Faculty Salaries	8.4570	\$1,195,882		\$1,195,882	7.5736	\$1,112,824		\$1,112,824
Teaching Assistants	0.7963	\$41,407		\$41,407		•		\$0
Teaching Associates				\$0		*		\$0
Classified Salaries	6.0000	\$266,207		\$266,207	7.0000	\$273,532		\$273,532
Wages		\$15,680		\$15,680		\$15,680	.	\$15,680
Maintenance and Operation			\$37,500	\$37,500			\$15,466	\$15,466
Equipment				\$0				\$0
Travel				\$0				\$0
Computer Services				\$0				\$0
	16.2533	\$1,590,683	\$37,500	\$1,628,183	15.5736	\$1,474,634	\$15,466	\$1,490,100
Department of Physiology G1700-106126-14001								
Administrative and Professional	1.0000	\$95,258		\$95,258	1.0000	\$94,217		\$94,217
	10.2628	\$1,353,250		\$1,353,250	8,8243	\$1,105,354		\$1,105,354
Faculty Salaries Teaching Assistants	10.2020	Ψ1,000,200		\$0	0.0240	Ψ1,100,004		\$0
				\$0				\$0
Teaching Associates Classified Salaries	4.0000	\$185,277		\$185,277	5.5000	\$258,198		\$258,198
Wages	4.0000	φ103,277		\$165,277	5.5000	\$12,230		\$12,230
Maintenance and Operation			\$34,050	\$34.050		Ψ12,200	\$104,177	\$104,177
<u>-</u>			\$10,000	\$10,000			Ψ107,177	\$104,177
Equipment Travel			\$3,128	\$3,128				\$0 \$0
Computer Services			φυ, 120	\$0,128				\$0 \$0
Computer Services	15.2628	\$1,633,785	\$47,178	\$1,680,963	15.3243	\$1,469,999	\$104,177	\$1,574,176
	13.2020	φ1,000,700	ψ+1,170	ψ1,000,300	10.02-10	ψ1, 7 03,333	φιο ν , 177	φ1,5/4,1/6

Appropriation Items	INSTRUCTION AND ACADEMIC SUPPORT BASIC SCIENCES		201	4-2015		2015-2016				
G1001-106131-14001/G1001-151969-14001		FTE			Total	FTE			Total	
Administrative and Professional Faculty Salaries S0 S0 S131,230 S131,230 S328,457 S3. Maintenance and Operation S131,230 S131,230 S328,457 S3. **TOTAL BASIC SCIENCES*** **Administrative and Professional 7,7500 \$600,829 S0 \$600,829 6.5000 \$537,027 \$0 \$53. **Faculty Salaries 71,3937 \$9,278,581 S0 \$9,278,581 63,2903 \$8,082,772 \$0 \$8,0000 \$0 \$0 \$0 \$0 \$0 \$0 \$0 \$0 \$0 \$0 \$0 \$0										
Faculty Salaries Classified Salaries Wages Maintenance and Operation S131,230 S131,										
Classified Salaries									\$0	
Wages Maintenance and Operation \$131,230 \$131,230 \$131,230 \$0,0000 \$0 \$328,457 \$33 TOTAL BASIC SCIENCES Administrative and Professional 7.7500 \$600,829 \$0 \$600,829 \$6,5000 \$537,027 \$0 \$5.55 Faculty Salaries 71.3937 \$9,278,581 \$0 \$9,278,581 63.2903 \$6,082,772 \$0 \$8,00 Teaching Assistants 2.2963 \$75,343 \$0 \$75,343 1.5000 \$76,000 \$0	•								\$0	
Maintenance and Operation \$131,230 \$131,230 \$131,230 \$0,0000 \$0 \$328,457 \$33 TOTAL BASIC SCIENCES ***********************************					•				\$0	
TOTAL BASIC SCIENCES *** Administrative and Professional 7.7500 \$600,829 \$0 \$600,829 63.000 \$537,027 \$0 \$55. Faculty Salaries 71.3937 \$9,278,581 \$0 \$9,276,581 63.2903 \$8,082,772 \$0 \$8,000 \$50. Teaching Assistants 2.2963 \$75,343 \$0 \$75,343 1.5000 \$76,000 \$0 \$0 \$0 \$0 \$0 \$0 \$0 \$0 \$0 \$0 \$0 \$0	-			#404.000	, .			#000 4F7	\$0	
TOTAL BASIC SCIENCES Administrative and Professional 7.7500 \$600,829 \$0 \$600,829 6.5000 \$537,027 \$0 \$55. Faculty Salaries 71.3937 \$9,278,581 \$0 \$9,278,581 63.2903 \$8,082,772 \$0 \$8,01 Teaching Assistants 2.2963 \$75,343 \$0 \$75,343 1.5000 \$76,000 \$0 \$0 Teaching Associates 0.0000 \$0 \$0 \$0 \$0 Classified Salaries 42.3320 \$1,779,407 \$0 \$1,779,407 48,6500 \$2,038,368 \$0 \$2,03 Wages, Hazardous Duty Pay, and Longevity \$19,146 \$0 \$19,146 \$52,672 \$0 \$3. Maintenance and Operation \$0 \$497,788 \$497,788 \$0 \$626,279 \$6. Equipment \$0 \$10,000 \$10,000 \$0 \$0 Travel \$0 \$11,753,306 \$10,000 \$10,000 \$0 \$0 Computer Services \$0 \$0 \$3,000 \$5 Taxil \$0 \$0 \$1,779,407 \$0 \$1,79	Maintenance and Operation	0.0000	•••						\$328,457	
Administrative and Professional 7.7500 \$600,829 \$0 \$600,829 6.5000 \$537,027 \$0 \$55.55 Faculty Salaries 71.3937 \$9,278,581 \$0 \$9,278,581 63.2903 \$8,082,772 \$0 \$8,01 Teaching Assistants 2.2963 \$75,343 \$0 \$75,343 1.5000 \$76,000 \$0 \$0 \$0 \$0 \$0 \$0 \$0 \$0 \$0 \$0 \$0 \$0		0.0000	\$ U .	\$131,230	\$131,230	0.0000	\$0	\$328,457	\$328,457	
Administrative and Professional 7.7500 \$600,829 \$0 \$600,829 6.5000 \$537,027 \$0 \$55 Faculty Salaries 71.3937 \$9,278,581 \$0 \$9,278,581 63.2903 \$8,082,772 \$0 \$8,00 \$10,000 \$0 \$10,000 \$0 \$10,000 \$0 \$10,000 \$10,										
Faculty Salaries 71.3937 \$9,278,581 \$0 \$9,278,581 63.2903 \$8,082,772 \$0 \$3,000		7.7500	\$600,829	\$0	\$600.829	6.5000	\$537.027	\$0	\$537,027	
Teaching Assistants 2.2963 \$75,343 \$0 \$75,343 1.5000 \$76,000 \$0 \$0 Teaching Associates 0.0000 \$0 \$0 \$0 0.0000 \$0 <td< td=""><td>Faculty Salaries</td><td>71.3937</td><td>\$9,278,581</td><td></td><td></td><td></td><td></td><td></td><td>\$8,082,772</td></td<>	Faculty Salaries	71.3937	\$9,278,581						\$8,082,772	
Teaching Associates 0.0000 \$0 \$0 \$0 0.0000 \$0 \$0 \$0 \$0 \$0 \$0 \$0 \$0 \$0 \$0 \$0 \$0	Teaching Assistants	2.2963			\$75,343	1.5000	\$76,000	\$0	\$76,000	
Wages, Hazardous Duty Pay, and Longevity \$19,146 \$0 \$19,146 \$52,672 \$0 \$5 Maintenance and Operation \$0 \$497,788 \$497,788 \$497,788 \$0 \$626,279 \$67 Equipment \$0 \$10,000 \$10,000 \$0	Teaching Associates	0.0000	\$0		\$0	0.0000			\$0	
Maintenance and Operation \$0 \$497,788 \$497,000 \$10,000 \$0 \$0 \$30,000 \$30	Classified Salaries	42.3320	\$1,779,407	\$0	\$1,779,407	48.6500	\$2,038,368	\$0	\$2,038,368	
Equipment \$ \$0 \$10,000 \$10,000 \$0 \$0 \$0 \$0 \$0 \$0 \$0 \$0 \$0 \$0 \$0 \$0	Wages, Hazardous Duty Pay, and Longevity		\$19,146	\$0	\$19,146		\$52,672	\$0	\$52,672	
Equipment Travel S0 \$10,000 \$10,000 Travel S0 \$3,128 \$3,128 \$0 \$3,000 \$0 Computer Services S0 \$0 \$0 \$0 \$0 123.7720 \$11,753,306 \$510,916 \$12,264,222 \$119.9403 \$10,786,839 \$629,279 \$11,41 Funding to Medical School Administrative and Professional 4.6500 \$360,497 \$0 \$360,497 \$0.900 \$322,216 \$0 \$	Maintenance and Operation		\$0	\$497,788	\$497,788		\$0	\$626,279	\$626,279	
Computer Services \$0 \$0 \$0 \$0 \$0 \$0 \$0 \$0 \$0 \$0 \$0 \$0 \$0	Equipment		\$0	\$10,000	\$10,000		\$0	\$0	\$0	
123.7720 \$11,753,306 \$510,916 \$12,264,222 119.9403 \$10,786,839 \$629,279 \$11,41 Funding to Medical School Administrative and Professional 4.6500 \$360,497 \$0 \$360,497 3.9000 \$322,216 \$0 \$322,216 Faculty Salaries 42.8362 \$5,567,149 \$0 \$5,567,149 37.9742 \$4,849,663 \$0 \$4,847 Teaching Assistants 1.3778 \$45,206 \$0 \$45,206 0.9000 \$45,600 \$0 \$2	Travel		\$0	\$3,128	\$3,128		\$0	\$3,000	\$3,000	
Funding to Medical School Administrative and Professional 4.6500 \$360,497 \$0 \$360,497 3.9000 \$322,216 \$0 \$322,216 Faculty Salaries 42.8362 \$5,567,149 \$0 \$5,567,149 37.9742 \$4,849,663 \$0 \$4,845,206 Teaching Assistants 1.3778 \$45,206 \$0 \$45,206 0.9000 \$45,600 \$0 \$45,600	Computer Services			\$0	\$0		\$0	\$0	\$0	
Administrative and Professional 4.6500 \$360,497 \$0 \$360,497 3.9000 \$322,216 \$0 \$32 Faculty Salaries 42.8362 \$5,567,149 \$0 \$5,567,149 37.9742 \$4,849,663 \$0 \$4,84 Teaching Assistants 1.3778 \$45,206 \$0 \$45,206 0.9000 \$45,600 \$0 \$4		123.7720	\$11,753,306	\$510,916	\$12,264,222	119.9403	\$10,786,839	\$629,279	\$11,416,118	
Faculty Salaries 42.8362 \$5,567,149 \$0 \$5,567,149 37.9742 \$4,849,663 \$0 \$4,849,663 Teaching Assistants 1.3778 \$45,206 \$0 \$45,206 0.9000 \$45,600 \$0 \$4	Funding to Medical School					,				
Faculty Salaries 42.8362 \$5,567,149 \$0 \$5,567,149 37.9742 \$4,849,663 \$0 \$4,82 Teaching Assistants 1.3778 \$45,206 \$0 \$45,206 0.9000 \$45,600 \$0 \$2	Administrative and Professional	4.6500	\$360,497	\$0	\$360.497	3.9000	\$322.216	\$0	\$322,216	
Teaching Assistants 1.3778 \$45,206 \$0 \$45,206 0.9000 \$45,600 \$0 \$2	Faculty Salaries	42.8362	\$5,567,149	\$0	\$5,567,149	37.9742			\$4,849,663	
	Teaching Assistants	1.3778	\$45,206			0.9000		•	\$45,600	
Teaching Associates 0.0000 \$0 \$0 \$0 0.0000 \$0 \$0	Teaching Associates	0.0000	\$0	\$0	\$0	0.0000			\$0	
Classified Salaries 25.3992 \$1,067,644 \$0 \$1,067,644 29.1900 \$1,223,021 \$0 \$1,22	Classified Salaries	25.3992	\$1,067,644	\$0	\$1,067,644	29.1900	\$1,223,021	\$0	\$1,223,021	
	Wages, Hazardous Duty Pay, and Longevity		\$11,488	\$0				•	\$31,603	
	Maintenance and Operation		\$0	\$298,673	\$298,673			\$375,767	\$375,767	
Equipment \$0 \$6,000 \$6,000 \$0 \$0	Equipment		\$0	\$6,000					\$0	
	Travel		\$0	\$1,877				·	\$1,800	
Computer Services \$0 \$0 \$0 \$0	Computer Services			\$0			\$0	\$0	\$0	
74.2632 \$7,051,984 \$306,550 \$7,358,534 71.9642 \$6,472,103 \$377,567 \$6,84		74.2632	\$7,051,984	\$306,550	\$7,358,534	71.9642	\$6,472,103	\$377,567	\$6,849,670	

INSTRUCTION AND ACADEMIC SUPPORT BASIC SCIENCES		20	14-2015		2015-2016				
Appropriation Items	FTE	Salaries & Wages	Other Expenses	Total	FTE	Salaries & Wages	Other Expenses	Total	
Funding to Dental School									
Administrative and Professional	3.1000	\$240,332	\$0	\$240,332	2.6000	\$214,811	\$0	\$214,811	
Faculty Salaries	28.5575	\$3,711,432	\$0	\$3,711,432	25.3161	\$3,233,109	\$0	\$3,233,109	
Teaching Assistants	0.9185	\$30,137	\$0	\$30,137	0.6000	\$30,400	\$0	\$30,400	
Teaching Associates	0.0000	\$0	\$0	\$0	0.0000	\$0	\$0	\$0	
Classified Salaries	16.9328	\$711,763	\$0	\$711,763	19.4600	\$815,347	\$0	\$815,347	
Wages, Hazardous Duty Pay, and Longevity		\$7,658	\$0	\$7,658		\$21,069	\$0	\$21,069	
Maintenance and Operation		\$0	\$199,115	\$199,115		\$0	\$250,512	\$250,512	
Equipment		\$0	\$4,000	\$4,000		\$0	\$0	\$0	
Travel		\$0	\$1,251	\$1,251		\$0	\$1,200	\$1,200	
Computer Services		\$0	\$0_	\$0		\$0	\$0	\$0	
	49.5088	\$4,701,322	\$204,366	\$4,905,688	47.9761	\$4,314,736	\$251,712	\$4,566,448	

INSTRUCTION AND ACADEMIC SUPPORT GRADUATE SCHOOL Appropriation Items		2014	2015-2016					
	FTE	Salaries & Wages	Other Expenses	Total	FTE	Salaries & Wages	Other Expenses	Total
Office of the Dean of the Graduate School G1000-106175-14001								
Administrative and Professional	5.1836	\$654,048		\$654,048	5.1014	\$778,701		\$778,701
Faculty Salaries	0.1421	\$49,031		\$49,031	0.1354	\$47,746		\$47,746
Teaching Assistants	15.0000	\$709,761		\$709,761	18.2230	\$879,067		\$879,067
Teaching Associates				\$0		,		\$0
Classified Salaries	6.7500	\$331,223		\$331,223	5.8500	\$424,860		\$424,860
Wages				\$0				\$0
Maintenance and Operation			\$181,930	\$181,930				\$0
Equipment			•	\$0				\$0
Travel			\$42,000	\$42,000				\$0
Computer Services			• •	\$0				\$0
	27.0757	\$1,744,063	\$223,930	\$1,967,993	29.3098	\$2,130,374	\$0	\$2,130,374
DMP - Doctorate in Medical Physics G1000-156274-14001			,	, , , , , , , , , , , , , , , , , , , ,			*-	4-,,
Administrative and Professional	0.2000	\$20,000		\$20,000				\$0
Faculty Salaries				\$0	0.1150	\$29,624		\$29,624
Teaching Assistants				\$0		• • •		\$0
Teaching Associates				\$0				\$0
Classified Salaries	1.0000	\$48,000		\$48,000	1.0000	\$45,999		\$45,999
Wages				\$0		, -,		\$0
Maintenance and Operation			\$10,000	\$10,000		•	\$36	\$36
Equipment				\$0			• •	\$0
Travel				\$0				\$0
Computer Services				\$0				\$0
·	1.2000	\$68,000	\$10,000	\$78,000	1.1150	\$75,623	\$36	\$75,659
Graduate Cellular & Structural Biology G1701-106184-14001				• •		* - 2,-=-	***	* . 0,000
Administrative and Professional				\$0				\$0
Faculty Salaries	0.0488	\$26,430		\$26,430	0.5435	\$116,012		\$116,012
Teaching Assistants	0.2244	\$11,668		\$11,668	1.0000	\$7,048		\$7,048
Teaching Associates				\$0		• •		\$0
Classified Salaries	2.0000	\$74,502		\$74,502	2.0000	\$78,387		\$78,387
Wages				\$0		, .		\$0
Maintenance and Operation				\$0				\$0
Equipment				\$0				\$0
Travel				\$0				\$0
Computer Services				\$0				\$0
	2.2732	\$112,600	\$0	\$112,600	3.5435	\$201,447	\$0	\$201,447

INSTRUCTION AND ACADEMIC SUPPORT GRADUATE SCHOOL		201	4-2015		2015-2016			
Appropriation Items	FTE	Salaries & Wages	Other Expenses	Total	FTE	Salaries & Wages	Other Expenses	Total
Graduate Biochemistry								
G1800-106185-14001				•				
Administrative and Professional				\$0				\$0
Faculty Salaries	0.3340	\$45,015		\$45,015	0.5000	\$69,097		\$69,097
Teaching Assistants	1.0000	\$29,968		\$29,968	1.0000	\$7,024		\$7,024
Teaching Associates		·,		\$0		***		\$0
Classified Salaries	1.0000	\$38,126		\$38,126				\$0
Wages		, ,		\$0				\$0
Maintenance and Operation				\$0			\$21,482	\$21,482
Equipment				\$0				\$0
Travel				\$0				\$0
Computer Services				\$0				\$0
	2.3340	\$113,109	\$0	\$113,109	1.5000	\$76,121	\$21,482	\$97,603
Graduate Microbiology		,	• •	,		• • • •	·,	****
G1801-106186-14001								
Administrative and Professional				\$0				\$0
Faculty Salaries	0.6813	\$104,133		\$104,133	0.8500	\$122,573		\$122,573
Teaching Assistants	1.5000	\$67,714		\$67,714		\$1,026		\$1,026
Teaching Associates	***************************************	42.,		\$0		¥1,525		\$0
Classified Salaries		\$975		\$975		\$2,568		\$2,568
Wages		\$48,453		\$48,453		\$40,843		\$40,843
Maintenance and Operation		*,		\$0		¥ ,	\$22	\$22
Equipment				\$0				\$0
Travel				\$0				\$0
Computer Services				\$0				\$0
Compater Correct	2.1813	\$221,275	\$0	\$221,275	0.8500	\$167,010	\$22	\$167,032
Graduate Molecular Medicine		4-2 -1,	~~			4.1.,0.0		4.0. ,002
G1900-106187-14001								
Administrative and Professional				\$0				\$0
Faculty Salaries	0.5440	\$82,199		\$82,199	0.3480	\$35,490		\$35,490
Teaching Assistants	1.5000	\$79,801		\$79,801	0.2500	\$12,999		\$12,999
Teaching Associates		,		\$0		,		\$0
Classified Salaries	1.0000	\$39,535		\$39,535	0.6153	\$24,325		\$24,325
Wages				\$0				\$0
Maintenance and Operation			\$1,195	\$1,195				\$0
Equipment			,	\$0				\$0
Travel				\$0				\$0
Computer Services				\$0				\$0
,	3.0440	\$201,535	\$1,195	\$202,730	1.2133	\$72,814	\$0	\$72,814

INSTRUCTION AND ACADEMIC SUPPORT		2014	4-2015	2015-2016				
GRADUATE SCHOOL Appropriation Items	FTE	Salaries & Wages	Other Expenses	Total	FTE	Salaries & Wages	Other Expenses	Total
Grāduatė Pharmacology								
G1901-160188-14001								
Administrative and Professional				\$0				\$0
Faculty Salaries	0.4000	\$67,859		\$67,859	1.2732	\$179,851		\$179,851
Teaching Assistants	0.5019	\$26,098		\$26,098	1.0000	\$7,048		\$7,048
Teaching Associates				\$0				\$0
Classified Salaries	0.6500	\$29,522		\$29,522	0.3250	\$15,860		\$15,860
Wages				\$0				\$0
Maintenance and Operation				\$0				\$0
Equipment Travel				\$0				\$0
Travel				\$0				\$0
Computer Services				\$0				\$0
	1.5519	\$123,479	\$0	\$123,479	2.5982	\$202,759	\$0	\$202,759
Graduate Physiology G2000-106189-14001								
Administrative and Professional				\$0				\$0
Faculty Salaries	0.1000	\$27,000		\$27,000	0.3300	\$58,978		\$58,978
Teaching Assistants				\$0				\$0
Teaching Associates				\$0				\$0
Classified Salaries	1.0000	\$41,625		\$41,625	0.3250	\$15,860		\$15,860
Wages				\$0				\$0
Maintenance and Operation				\$0			\$71	\$71
Equipment				\$0				\$0
Travel				\$0				\$0
Computer Services				\$0				\$0
	1.1000	\$68,625	\$0	\$68,625	0.6550	\$74,838	\$71	\$74,909
MD/PhD Program G1000-120804-14001/G1003-154462-14001								
Administrative and Professional	0.1500	\$35,594		\$35,594	0.1500	\$36,875		\$36,875
Faculty Salaries				\$ 0				\$0
Teaching Assistants	0.5000	\$3,968		\$3,968				\$0
Classified Salaries	2.0000	\$72,562		\$72,562	1.0000	\$36,999		\$36,999
Wages				\$0				\$0
Maintenance and Operation			\$10,294	\$10,294			\$37,049	\$37,049
Equipment				\$0			•	\$0
Travel			\$7,401	\$7,401			\$14,999	\$14,999
Computer Services				\$0			-	\$0
	2.6500	\$112,124	\$17,695	\$129,819	1.1500	\$73,874	\$52,048	\$125,922

INSTRUCTION AND ACADEMIC SUPPORT GRADUATE SCHOOL		2014	1-2015	2015-2016				
		Salaries	Other			Salaries	Other	
Appropriation Items	FTE	& Wages	Expenses	Total	FTE	& Wages	Expenses	Total
Unallocated - Merit Reserve								
G1000-106193/106194								
Administrative and Professional				\$0	0.0000	\$40,786		\$40,786
Faculty Salaries				\$0	0.0000	\$0		\$0
Classified Salaries				\$0	0.0000	\$12,328		\$12,328
Wages				\$0			\$0	\$0
	0.0000	\$0	\$0	\$0	0.0000	\$53,114	\$0	\$53,114
TOTAL GRADUATE SCHOOL			1					
Administrative and Professional	5.5336	\$709,642	\$0	\$709,642	5.2514	\$856,362	\$0	\$856,362
Faculty Salaries	2.2502	\$401,667	\$0	\$401,667	4.0951	\$659,371	\$0	\$659,371
Teaching Assistants	20.2263	\$928,978	\$0	\$928,978	21.4730	\$914,212	\$0	\$914,212
Teaching Associates	0.0000	\$0	\$0	\$0	0.0000	\$0	\$0	\$0
Classified Salaries	15.4000	\$676,070	\$0	\$676,070	11.1153	\$657,186	\$0	\$657,186
Wages, Hazardous Duty Pay, and Longevity		\$48,453	\$0	\$48,453		\$40,843	\$0	\$40,843
Maintenance and Operation		\$0	\$203,419	\$203,419		\$0	\$58,660	\$58,660
Equipment		\$0	\$0	\$0		\$0	\$0	\$0
Travel		\$0	\$49,401	\$49,401		\$0	\$14,999	\$14,999
Computer Services		\$0	\$0	\$0		\$0	\$0	\$0
	43.4101	\$2,764,810	\$252,820	\$3,017,630	41.9348	\$3,127,974	\$73,659	\$3,201,633

INSTRUCTION AND ACADEMIC SUPPORT SCHOOL OF HEALTH PROFESSIONS		201	4-2015	2015-2016				
Appropriation Items	FTE	Salaries & Wages	Other Expenses	Total	FTE	Salaries & Wages	Other Expenses	Total
Office of the Dean of Health Professions A1000-106195-14001								•
Administrative and Professional	5.0000	\$667,585		\$667,585	3.8630	\$595,926		\$595,926
Faculty Salaries	0.0345	\$3,985		\$3,985	0.0000	\$346,314		\$346,314
Teaching Assistants		, , , , , , ,		\$0		40.0,0		\$0
Teaching Associates				\$0				\$0
Classified Salaries	1.0000	\$44,268		\$44,268	2.0000	\$78,481		\$78,481
Wages		4 · · · · - · · ·		\$0	2.0000	Ψ/0,401		\$0
Maintenance and Operation				\$0			\$2,019	\$2,019
Equipment				\$0			Ψ2,010	\$0
Travel				\$0				\$0
Computer Services				\$0				\$0
	6.0345	\$715,838	\$0	\$715,838	5.8630	\$1,020,721	\$2,019	\$1,022,740
Clinical Laboratory Science A1100-106205-14001	0.00.0	Ψ7 10,000	••	ψ7 10,000	3.0000	Ψ1,020,721	Ψ2,013	\$1,022,740
Administrative and Professional	0.5000	\$28,425		\$28,425	0.5000	\$00,000		\$00,000
Faculty Salaries	4.7500	\$404,544		\$404,544	5.6000	\$28,993		\$28,993
Teaching Assistants	4.7300	φ + 0+,5++		\$404,5 44 \$0	5.6000	\$387,218		\$387,218
Teaching Associates				\$0 \$0				\$0
Classified Salaries	2.0000	\$76,256		* -	2.0000	670.004		\$0
Wages	2.0000	\$70,200		\$76,256 \$0	2.0000	\$78,084		\$78,084
Maintenance and Operation				\$0 \$0				\$0
Equipment				\$0 \$0				\$0
Travel				\$0 \$0				\$0
Travel Computer Services				* -				\$0
Computer Services	7.2500	\$509,225		\$0		***************************************		\$0
Emergency Health Sciences A1200-106211-14001	7.2500	\$509,225	\$0	\$509,225	8.1000	\$494,295	\$0	\$494,295
Administrative and Professional	0.3585	\$22,489		\$22,489	0.3585	\$25,812		COE 010
Faculty Salaries	4.2569	\$267,929		\$267,929	4.3318			\$25,812
Teaching Assistants	4.2000	Ψ207,323		\$07,329	4.3316	\$272,812		\$272,812
Teaching Associates				\$0 \$0				\$0 \$0
Classified Salaries	1.8143	\$50,119		\$50,119	2.0000	\$56,099		
Wages	1.0170	ψ50,113		\$30,119 \$0	2.0000	\$50,0 5 9		\$56,099 \$0
Maintenance and Operation				\$0 \$0				\$0 \$0
Equipment				\$0 \$0				T
Travel				\$0 \$0				\$0 \$0
Computer Services				\$0 \$0				\$0 \$0
Comparer Corridos	6.4297	\$340,537	\$0	\$340,537	6.6903	**************************************		\$0
	0.423/	φ 34 0,337	ΦU	₱ Ა4 ∪,ᲔᲐ/	6.0 9 03	\$354,723	\$0	\$354,723

INSTRUCTION AND ACADEMIC SUPPORT		201	4-2015	2015-2016				
SCHOOL OF HEALTH PROFESSIONS		Salaries	Other	Takat	FTE	Salaries	Other	T -4-1
Appropriation Items	FTE	& Wages	Expenses	Total	F1E	& Wages	Expenses	Total
Occupational Therapy								
A1300-106215-14001			•					
Administrative and Professional	0.5000	\$22,884		\$22,884	0.5000	\$23,570		\$23,570
Faculty Salaries	5.3950	\$446,141		\$446,141	5.3041	\$44 6,500		\$446,500
Teaching Assistants				\$ 0				\$0
Teaching Associates				\$ 0				\$0
Classified Salaries	1.0000	\$26,250		\$26,250	1.0000	\$26,775		\$26,775
Wages				\$0				\$0
Maintenance and Operation				\$0				\$0
Equipment				\$0				\$0
Travel				\$0				\$0
Computer Services				\$0				\$0
	6.8950	\$495,275	\$0	\$495,275	6.8041	\$496,845	\$0	\$496,845
Physical Therapy								
A1400-106222-14001								
Administrative and Professional	0.5000	\$22,884		\$22,884	0.5000	\$23,570		\$23,570
Faculty Salaries	7.1530	\$654,114		\$654,114	7.4080	\$674,463		\$674,463
Teaching Assistants				\$0				\$0
Teaching Associates				\$0				\$0
Classified Salaries	2.0000	\$56,941		\$56,941	2.0000	\$57,727		\$57,727
Wages		,		\$0		•		\$0
Maintenance and Operation				\$0				\$0
Equipment				\$0				\$0
Travel				\$0				\$0
Computer Services				\$0				\$0
	9.6530	\$733,939	\$0	\$733,939	9.9080	\$755,760	\$0	\$755,760
Respiratory Care	5.5555	4: 33,233	**	4. 44,444		V. 00,1.00	•	4,00,.00
A1500-106227-14001								
Administrative and Professional	1.0000	\$56,500		\$56,500	1.0000	\$56,499		\$56,499
Faculty Salaries	4,4895	\$373,313		\$373,313	4.6975	\$392,563		\$392,563
Teaching Assistants		45.5,5.6		\$0		4002,000		\$0
Teaching Associates				\$0				\$0
Classified Salaries				\$0				\$0 \$0
Wages				\$ 0				\$0 \$0
Maintenance and Operation				\$0 \$0				\$0 \$0
Equipment				\$0 \$0				\$0 \$0
Travel			:	\$0 \$0				\$0 \$0
Computer Services								\$0 \$0
Computer Services	5.4895	\$429,813	\$0	\$0 \$429,813	5.6975	\$449,062	****	\$449,062
	3.7033	Ψτ23,013	Ψ	Ψ 1 23,010	3.0313	Ψ 11 3,002	ΨΟ	₽ 449 ,∪02

Administrative and Professional 8.3585 \$849,192 \$0 \$849,192 7.7215 \$832,363 \$0 \$832,363 Faculty Salaries 31.4644 \$2,612,056 \$0 \$2,612,056 32.5914 \$3,079,669 \$0 \$3,079,669 Teaching Assistants 0.0000 \$0 \$0 \$0 \$0 \$0 \$0 \$0 \$0 \$0 \$0 \$0 \$0	INSTRUCTION AND ACADEMIC SUPPORT		2014	4-2015			201	5-2016	
A1700-106223-14001 Administrative and Professional Solution (106240-14001) Administrative and Professional Anisolaries Solution (106240-14001) Administrative and Professional Faculty Salaries Solution (106240-14001) Admin		FTE			Total	FTE			Total
Administrative and Professional 0.5000 \$28,425 \$28,425 \$1,000 \$77,993 \$579,7993 \$559,799 \$620,100 \$1,000 \$1									
Faculty Salaries 5.0900 \$427,900 \$427,900 \$.2500 \$559,799 \$.559,					_				
Teaching Assistants			•						
Teaching Associates		5.0900	\$427,900			5.2500	\$559,799		
Classified Salaries 1,800 \$53,529 \$53,529 0,800 \$29,299 \$29,209 \$20,20									
Travel					•				
Computer Services S0 S00,854 S0 S509,854 T,0500 S667,091 S0 S667,091		1.8000	\$53,529			0.8000	\$29,299		•
Duallocated - Merit Reserve									
Unallocated - Merit Reserve	Computer Services			***********					
Administrative and Professional Faculty Salaries		7.3900	\$509,854	\$0	\$509,854	7.0500	\$667,091	\$0	\$667,091
Administrative and Professional Faculty Salaries									
Faculty Salaries									
Classified Salaries \$0 \$0 \$0 \$0 \$0 \$0 \$0 \$									
Maintenance and Operation \$0									
School of Health Professions Unallocated A1001-106240-14001 Administrative and Professional \$0 \$25 \$34,130 \$34,130 \$34,130 \$34,130 \$50 \$0 \$0 \$0 \$0 \$0 \$0 \$0 \$0 \$0 \$0 \$0 \$0 \$0									
School of Health Professions Unallocated A1001-106240-14001	Maintenance and Operation		*						
Administrative and Professional \$0.295 \$34,130 \$34,130 \$0.295 \$34,130 \$30.295 \$34,130 \$30.295 \$34,130		0.0000	\$0	\$0	\$0	0.0000	\$0	\$0	\$0
Faculty Salaries 0.2955 \$34,130 \$34,130 \$0 \$0 \$0 \$0 \$0 \$0 \$0 \$0 \$0 \$0 \$0 \$0 \$0									4
Faculty Salaries 0.2955 \$34,130 \$34,130 \$0.2955 \$0.295	Administrative and Professional				\$0				* \$ 0
Classified Salaries \$0 \$108,774 \$108,774 \$108,774 \$10,000 \$0 \$0 \$0 \$0 \$0 \$0 \$0	Faculty Salaries	0.2955	\$34,130						
Maintenance and Operation \$108,774 \$108,774 \$108,774 \$108,774 \$0 \$0 \$0 \$0 \$0 TOTAL SCHOOL OF HEALTH PROFESSIONS *** Administrative and Professional 8.3585 \$849,192 \$0 \$849,192 7.7215 \$832,363 \$0 \$832,363 Faculty Salaries 31.4644 \$2,612,056 \$0 \$2,612,056 32.5914 \$3,079,669 \$0 \$3,079,669 Teaching Assistants 0.0000 \$0			¥= :,.==		• •				
TOTAL SCHOOL OF HEALTH PROFESSIONS S34,130 \$108,774 \$142,904 0.0000 \$0 \$0 \$0 \$0 \$0 \$0	Maintenance and Operation			\$108.774					
Administrative and Professional 8.3585 \$849,192 \$0 \$849,192 7.7215 \$832,363 \$0 \$832,363 Faculty Salaries 31.4644 \$2,612,056 \$0 \$2,612,056 32.5914 \$3,079,669 \$0 \$3,079,669 Teaching Assistants 0.0000 \$0 \$0 \$0 \$0 \$0 \$0 \$0 \$0 \$0 \$0 \$0 \$0	·	0.2955	\$34,130			0.0000	\$0	\$0	
Faculty Salaries 31.4644 \$2,612,056 \$0 \$2,612,056 \$2,612,056 \$2,512,056 \$2,512,056 \$32.5914 \$3,079,669 \$0 \$3,079,669 Teaching Assistants 0.0000 \$0 \$0 \$0 0.0000 \$0 <t< td=""><td>TOTAL SCHOOL OF HEALTH PROFESSIONS</td><td></td><td></td><td></td><td></td><td></td><td></td><td></td><td></td></t<>	TOTAL SCHOOL OF HEALTH PROFESSIONS								
Teaching Assistants 0.0000 \$0 \$0 \$0 0.0000 \$0 <t< td=""><td>Administrative and Professional</td><td>8.3585</td><td>\$849,192</td><td>\$0</td><td>\$849,192</td><td>7.7215</td><td>\$832,363</td><td>\$0</td><td>\$832,363</td></t<>	Administrative and Professional	8.3585	\$849,192	\$0	\$849,192	7.7215	\$832,363	\$0	\$832,363
Teaching Assistants 0.0000 \$0 \$0 \$0 0.0000 \$0 <t< td=""><td>Faculty Salaries</td><td>31.4644</td><td>\$2,612,056</td><td>\$0</td><td>\$2,612,056</td><td>32.5914</td><td>\$3,079,669</td><td>\$0</td><td>\$3,079,669</td></t<>	Faculty Salaries	31.4644	\$2,612,056	\$0	\$2,612,056	32.5914	\$3,079,669	\$0	\$3,079,669
Teaching Associates 0.0000 \$0 \$0 \$0 0.0000 \$0 \$0 Classified Salaries 9.6143 \$307,363 \$0 \$307,363 9.8000 \$326,465 \$0 \$326,465 Wages, Hazardous Duty Pay, and Longevity \$0 \$0 \$0 \$0 \$0 \$0 \$0 \$0 Maintenance and Operation \$0 \$108,774 \$108,774 \$0 \$2,019 <td< td=""><td>Teaching Assistants</td><td>0.0000</td><td>\$0</td><td>\$0</td><td>\$0</td><td>0.0000</td><td>\$0</td><td>\$0</td><td></td></td<>	Teaching Assistants	0.0000	\$0	\$0	\$0	0.0000	\$0	\$0	
Wages, Hazardous Duty Pay, and Longevity \$0 <		0.0000	\$0	\$0	\$ 0	0.0000	\$0		\$0
Wages, Hazardous Duty Pay, and Longevity \$0 \$0 \$0 \$0 \$0 \$0 \$0 \$0 \$0 \$0 \$0 \$0 \$0 \$0 \$0 \$0 \$2,019 <th< td=""><td></td><td>9.6143</td><td>\$307,363</td><td>\$0</td><td>\$307,363</td><td>9.8000</td><td>\$326,465</td><td>\$0</td><td>\$326,465</td></th<>		9.6143	\$307,363	\$0	\$307,363	9.8000	\$326,465	\$0	\$326,465
Maintenance and Operation \$0 \$108,774 \$108,774 \$0 \$2,019 \$2,019 Equipment \$0 \$0 \$0 \$0 \$0 \$0 \$0 Travel \$0 \$0 \$0 \$0 \$0 \$0 \$0 Computer Services \$0 \$0 \$0 \$0 \$0 \$0 \$0	Wages, Hazardous Duty Pay, and Longevity		\$0	\$0	\$0		\$0		\$0
Equipment \$0			\$0	\$108,774	\$108,774				•
Travel \$0 \$0 \$0 \$0 \$0 \$0 Computer Services \$0 <td>Equipment</td> <td></td> <td>\$0</td> <td>\$0</td> <td></td> <td></td> <td></td> <td></td> <td></td>	Equipment		\$0	\$0					
Computer Services \$0 \$0 \$0 \$0 \$0	Travel				\$0				•
	Computer Services			\$0	. \$0		·	· ·	\$0
		49.4372	\$3,768,611	\$108,774	\$3,877,385	50.1129	\$4,238,497	\$2,019	\$4,240,516

INSTRUCTION AND ACADEMIC SUPPORT		2014	-2015			201	5-2016	
NURSING SCHOOL Appropriation Items	FTE	Salaries & Wages	Other Expenses	Total	FTE	Salaries & Wages	Other Expenses	Total
Office of the Dean of the Nursing School								
N1000-106243/106246-14001/154394-15004								
Administrative and Professional	5.9933	\$863,515		\$863,515	1.9765	\$129,785		\$129,785
Faculty Salaries	13.0100	\$410,000		\$410,000	0.0000	\$156,170		\$156,170
Teaching Salaries / Summer Session				\$0				\$0
Teaching Associates				\$ 0				\$0
Classified Salaries	17.8700	\$803,403		\$803,403	3.2933	\$187,485		\$187,485
Wages			•	\$0				\$0
Maintenance and Operation			\$50,530	\$50,530			\$30,010	\$30,010
Equipment				\$ 0				\$0
Travel			\$27,458	\$27,458				\$0
Computer Services				\$0				\$0
	36.8733	\$2,076,918	\$77,988	\$2,154,906	5.2698	\$473,440	\$30,010	\$503,450
Offices of the Associate Deans of the Nursing School N1002/N1003/N1010-14001								
Administrative and Professional				\$0	1.0000	\$75,843		\$75,843
Faculty Salaries	ř.			\$0				\$0
Teaching Salaries / Summer Session	•			\$0				\$0
Teaching Associates				\$0				\$0
Classified Salaries				\$0	11.0000	\$528,665		\$528,665
Wages				\$0				\$0
Maintenance and Operation			\$57,564	\$57,564			\$124,000	\$124,000
Equipment				\$0				\$0
Travel			\$13,404	\$13,404				\$0
Computer Services				\$0				\$0
•	0.0000	\$0	\$70,968	\$70,968	12.0000	\$604,508	\$124,000	\$728,508
Simulation and Clinical Skills								
N1007-14001								
Administrative and Professional				\$0				\$0
Faculty Salaries			,	\$0				\$0
Teaching Salaries / Summer Session				\$0				\$0
Teaching Associates				\$0				\$0
Classified Salaries				\$0				\$0
Wages				\$0				\$0
Maintenance and Operation			\$6,520	\$6,520			\$6,499	\$6,499
Equipment			•	. \$0				\$0
Travel				\$0				\$0
Computer Services				\$0				\$0
	0.0000	\$0	\$6,520	\$6,520	0.0000	\$0	\$6,499	\$6,499

INSTRUCTION AND ACADEMIC SUPPORT NURSING SCHOOL		201	4-2015			201	5-2016			
Appropriation Items	FTE	Salaries & Wages	Other Expenses	Total	FTE	Salaries & Wages	Other Expenses	Total		
Nursing School Business Office										
N1008-14001										
Administrative and Professional				\$0				\$0		
Faculty Salaries				\$0				\$0		
Teaching Salaries / Summer Session				\$0				\$0		
Teaching Associates				\$0				\$0		
Classified Salaries				\$0				\$0		
Wages			4	\$0				\$0		
Maintenance and Operation			\$18,515	\$18,515			\$143,547	\$143,547		
Equipment				\$0				\$0		
Travel			\$4,862	\$4,862				\$0		
Computer Services				\$0	*			\$0		
N. other Coher I Co	0.0000	\$0	\$23,377	\$23,377	0.0000	\$0	\$143,547	\$143,547		
Nursing School Research										
N1009-14001	1									
Administrative and Professional				\$0	0.7300	\$115,531		\$115,531		
Faculty Salaries				\$0				\$0		
Teaching Salaries / Summer Session				\$0				\$0		
Teaching Associates				\$0				\$ 0		
Classified Salaries				\$0	3.4800	\$126,849		\$126,849		
Wages				\$0				\$0		
Maintenance and Operation			\$4,657	\$4,657			\$4,999	\$4,999		
Equipment				\$0	•			\$0		
Travel				\$0				\$0		
Computer Services				\$0				\$0		
	0.0000	\$0	\$4,657	\$4,657	4.2100	\$242,380	\$4,999	\$247,379		
Nursing School Development										
N1011-106256-14001										
Administrative and Professional				\$ 0				\$0		
Faculty Salaries				\$0				\$0		
Teaching Salaries / Summer Session				\$0				\$0		
Teaching Associates				\$0				\$0		
Classified Salaries				\$0				\$0		
Wages				\$0				\$0		
Maintenance and Operation			\$17,627	\$17,627			\$40,000	\$40,000		
Equipment				\$0			• •	\$0		
Travel			\$1,000	\$1,000				\$0		
Computer Services				\$0				\$0		
	0.0000	\$0	\$18,627	\$18,627	0.0000	\$0	\$40,000	\$40,000		

INSTRUCTION AND ACADEMIC SUPPORT		2014	1-2015			201	5-2016	
NURSING SCHOOL Appropriation Items	FTE	Salaries & Wages	Other Expenses	Total	FTE	Salaries & Wages	Other Expenses	Total
Nursing School Clinical Enterprises								
N1012-14001								
Administrative and Professional				\$ 0				\$0
Faculty Salaries				\$ 0				\$0
Teaching Salaries / Summer Session				\$ 0				\$0
Teaching Associates				\$0 \$0				\$0
Classified Salaries				\$0 \$0				\$0
Wages			#0.70 4	\$0 \$0.734				\$0
Maintenance and Operation			\$2,794	\$2,794				\$0
Equipment				\$0 \$0				\$0
Travel				\$0 \$0				\$0
Computer Services			**************************************	\$0				\$0 \$0
HRCSM - Hith Rest & Care Sys Mgmt N1200-106261-14001	0.0000	\$0	\$2,794	\$2,794	0.0000	\$0	\$0	\$0
Administrative and Professional	1.0000	\$62,830		\$62,830	1.7500	\$138,684		\$138.684
Faculty Salaries	15.5498	\$1,268,301		\$1,268,301	23.0422	\$1,972,768		\$1,972,768
Teaching Salaries / Summer Session	10.0.00	41,200,001		\$0		V ., C . L, . C C		\$0
Teaching Associates				\$0				\$0
Classified Salaries	3.0000	\$111,684		\$111,684	2.0000	\$41,662		\$41,662
Wages		• • • • • • • • • • • • • • • • • • • •		\$0		\$145,122		\$145,122
Maintenance and Operation			\$176	\$176		V. 10,122	\$34,999	\$34,999
Equipment			4	\$0			40.,000	\$0
Travel				\$0				\$0
Computer Services				\$0				\$0
	19.5498	\$1,442,815	\$176	\$1,442,991	26.7922	\$2,298,236	\$34,999	\$2,333,235
FCHS - Family & Community HS N1300-106267-14001		¥ 1, 1 12,2 12	•			7-,200,200	40 1,000	4 2,000,200
Administrative and Professional	1.0000	\$60,130	1	\$60,130	1.5000	\$141,101		\$141,101
Faculty Salaries	31.1340	\$2,534,643		\$2,534,643	31.4745	\$2,649,755		\$2,649,755
Teaching Salaries / Summer Session				\$0				\$0
Teaching Associates				\$0				\$0
Classified Salaries	3.0000	\$94,003		\$94,003	4.0000	\$131,557		\$131,557
Wages		\$77,532		\$77,532		\$86,403		\$86,403
Maintenance and Operation			\$7,616	\$7,616			\$30,000	\$30,000
Equipment				\$0				\$0
Travel			\$1,500	\$1,500				\$0
Computer Services				\$0				\$0
	35.1340	\$2,766,308	\$9,116	\$2,775,424	36.9745	\$3,008,816	\$30,000	\$3,038,816

INSTRUCTION AND ACADEMIC SUPPORT NURSING SCHOOL	<u> </u>	20	14-2015			20	15-2016	<u> </u>
Appropriation Items	FTE	Salaries & Wages	Other Expenses	Total	FTE	Salaries & Wages	Other Expenses	Total
Nursing School Unallocated								
N1013-106280/106282-14001								
Administrative and Professional	0.0000	\$0		\$0	0.0000	\$0		\$0
Faculty Salaries	0.0000	\$0		\$0	0.0000	\$0		\$0
Teaching Salaries / Summer Session	0.0000	\$0		\$0	0.0000	\$0		\$0
Classified Salaries	0.0000	\$0		\$0	0.0000	\$0		\$0
Maintenance and Operation			\$115,389	\$115,389				\$0
	0.0000	\$0	\$115,389	\$115,389	0.0000	\$0	\$0	\$0
Unallocated				•			• -	•
N1013-106282-14001			· ·					
Administrative and Professional	0.0000	\$0		\$0				\$0
Faculty Salaries	0.0000	\$0		\$0				\$0
Classified Salaries	0.0000	\$0	\$0	\$0				\$0
Maintenance and Operation			\$0	\$0				
·	0.0000	\$0	\$0	\$0	0.0000	\$0	\$0	\$0 \$0
Nursing School Merit Increase N1013-106281-14001				••		**	**	**
Administrative and Professional				\$0				\$0
Faculty Salaries				\$0				\$0
Classified Salaries		\$0		\$0		\$0		\$0
Wages		\$0	\$0	\$0		\$0	\$0	
•	0.0000	\$0	\$0	\$0	0.0000	\$0	\$0 \$0	\$0 \$0
TOTAL NURSING SCHOOL								
Administrative and Professional	7.9933	\$ 986,475	\$ -	\$986,475	6.9565	\$ 600,944	\$ -	\$600,944
Faculty Salaries	59.6938	\$ 4,212,944	\$ -	\$4,212,944	54.5167	\$ 4,778,693	\$ -	\$4,778,693
Teaching Salaries / Summer Session	-	\$0	\$0	\$0	-	\$0	\$0	\$0
Teaching Associates	-	\$0	\$0	\$0	-	\$0	\$0	\$0
Classified Salaries	23.8700	\$1,009,090	\$0	\$1,009,090	23.7733	\$1,016,218	\$0	\$1,016,218
Wages, Hazardous Duty Pay, and Longevity	-	\$77,532	\$0	\$77,532	-	\$231,525	\$0	\$231,525
Maintenance and Operation		\$0	\$281,388	\$281,388		\$0	\$414,054	\$414,054
Equipment		\$0	\$0	\$0		\$0	\$0	\$0
Travel		\$0	\$48,224	\$48,224		\$0	\$0	\$0
Computer Services		\$0	\$0	\$0		\$0	\$0	\$0
	91.5571	\$6,286,041	\$329,612	\$6,615,653	85.2465	\$6,627,380	\$414,054	\$7,041,434

EDUCATIONAL AND GENERAL FUNDS

INSTRUCTION AND ACADEMIC SUPPORT LIBRARY		201	4-2015	· · · · · · · · · · · · · · · · · · ·		201	5-2016	
Appropriation Items	FTE	Salaries & Wages	Other Expenses	Total	FTE	Salaries & Wages	Other Expenses	Total
Library								
T6100-106332-14001								
Administrative and Professional	10.0000	\$664,493		\$664,493	10.0100	\$682,330		\$682,330
Classified Salaries	14.6000	\$449,489		\$449,489	14.6190	\$465,948		\$465,948
Maintenance and Operation			\$752,048	\$752,048			\$744,757	\$744,757
Books, Serials and Bindings				\$0				\$0
•	24.6000	\$1,113,982	\$752,048	\$1,866,030	24.6290	\$1,148,278	\$744,757	\$1,893,035

TOTAL LIBRARY

INSTRUCTION AND ACADEMIC SUPPORT		201	4-2015			201	5-2016	······
ORGANIZED ACTIVITIES RELATED TO INSTRUCTION Appropriation Items	FTE	Salaries & Wages	Other Expenses	Total	FTE	Salaries & Wages	Other Expenses	Total
Laboratory Animal Resources								
B6400-106288-14001								
Administrative and Professional	1.0000	\$112,398		\$112,398	0.5422	\$63,557		\$63,557
Classified Salaries	2.5798	\$143,454		\$143,454	4.2134	\$191,750		\$191,750
Wages				\$0				\$0
Maintenance and Operation				\$0				\$0
Equipment				\$0				\$0
Travel				\$0				\$0
Computer Services				\$0				\$0
·	3.5798	\$255,852	\$0	\$255,852	4.7556	\$255,307	\$0	\$255,307
Integrated Management Information Systems T5700-106310-14001/129927						, ,	·	, ,
Administrative and Professional	1.0000	\$118,037		\$118,037	1.0000	\$119,217		\$119,217
Classified Salaries	26.6000	\$1,995,377		\$1,995,377	18.6000	\$1,376,085		\$1,376,085
Wages				\$0				\$0
Maintenance and Operation			\$1,100,152	\$1,100,152			\$1,055,137	\$1,055,137
Equipment			\$99	\$99			\$100	\$100
Travel			\$30,200	\$30,200			\$17,933	\$17,933
Computer Services				\$0			• • • •	\$0
	27.6000	\$2,113,414	\$1,130,451	\$3,243,865	19.6000	\$1,495,302	\$1,073,170	\$2,568,472
IT Security Engineering T6400-125137-14001						. , ,		. , ,
Administrative and Professional				\$0				\$0
Classified Salaries	4.5450	\$315,675		\$315,675	4.4375	\$307,011		\$307,011
Wages		4,		\$0		Ψοσι,στι		\$0
Maintenance and Operation			\$38,248	\$38,248			\$102,964	\$102,964
Equipment			↓ = , ·	\$0			Ţ.JE,001	\$0
Travel			\$3,951	\$3.951			\$4,280	\$4,280
Computer Services			40,001	\$0			Ψ1,200	\$0
•	4.5450	\$315,675	\$42,199	\$357,874	4.4375	\$307,011	\$107,244	\$414,255
		·	Ţ ·=, · · · ·	+ , 		400.,0.,	♥ . ∪ . j= . · ·	Ψ,200

INSTRUCTION AND ACADEMIC SUPPORT		201	4-2015			201	5-2016	
ORGANIZED ACTIVITIES RELATED TO INSTRUCTION		Salaries	Other		•	Salaries	Other	
Appropriation Items	FTE	& Wages	Expenses	Total	FTE	& Wages	Expenses	Total
Systems & Network Operations								
T6600-125135-14001								
Administrative and Professional	1.0000	\$73,379		\$73,379				\$0
Classified Salaries	11.0000	\$776,422		\$776,422	8.0000	\$521,929		\$521,929
Wages				\$0	*			\$0
Maintenance and Operation			\$4,173	\$4,173			\$31,500	\$31,500
Equipment				\$0			\$500	\$500
Travel				\$0			\$4,556	\$4,556
Computer Services				\$0				\$0
·	12.0000	\$849,801	\$4,173	\$853,974	8.0000	\$521,929	\$36,556	\$558,485
Information Management Client Support Services								
T6700-125138-14001	4 0000	#70.000		670.000				••
Administrative and Professional	1.0000	\$72,009		\$72,009				\$0
Classified Salaries	10.7130	\$429,733		\$429,733				\$0
Wages				\$0				\$0
Maintenance and Operation				\$0				\$0
Equipment				\$0				\$0
Travel				\$0				\$0
Computer Services				\$0	************			\$0
	11.7130	\$501,742	\$0	\$501,742	0.0000	\$0	\$0	\$0
Project Portfolio Mgmt & Delivery T6800-151388-14001								
Administrative and Professional				\$0				\$0
Classified Salaries	8.0000	\$674,754		\$674,754	23.0000	\$1,803,861		\$1,803,861
Wages		, ,		\$0				\$0
Maintenance and Operation			\$76,979	\$76,979			\$83,564	\$83,564
Equipment			\$720	\$720			\$1,265	\$1,265
Travel			\$7,500	\$7,500			\$15,750	\$15,750
Computer Services			* 1 7 7 7 2	\$0			+·-,·-•	\$0
	8.0000	\$674,754	\$85,199	\$759,953	23.0000	\$1,803,861	\$100,579	\$1,904,440

INSTRUCTION AND ACADEMIC SUPPORT		201	4-2015			201	5-2016	
ORGANIZED ACTIVITIES RELATED TO INSTRUCTION Appropriation Items	FTE	Salaries & Wages	Other Expenses	Total	FTE	Salaries & Wages	Other Expenses	Total
Office of Sponsored Programs								
B5430-113708-14001								
Administrative and Professional				\$0				\$0
Classified Salaries	5.0000	\$236,092		\$236,092	5.0000	\$229,149		\$229,149
Wages				\$0				\$0
Maintenance and Operation				\$0				\$0
Equipment				\$0				\$0
Travel				\$0				\$0
Computer Services				\$0				\$ 0
·	5.0000	\$236,092	\$0	\$236,092	5.0000	\$229,149	\$0	\$229,149
Creative Media Services								
T5500-154424-14001								
Administrative and Professional	1.0000	\$96,914		\$96,914	1.0000	\$98,852		\$98,852
Classified Salaries	4.1250	\$240,809		\$240,809	3.1000	\$181,737		\$181,737
Wages		\$16,520		\$16,520				\$0
Maintenance and Operation		,	\$31,291	\$31,291			\$31,109	\$31,109
Equipment			*,	\$0			4 2.,	\$0
Travel			\$2,000	\$2,000			\$2,283	\$2,283
Computer Services			42,000	\$0			V -,	\$0
	5.1250	\$354,243	\$33,291	\$387,534	4.1000	\$280,589	\$33,392	\$313,981
Academic & Business Technology Solutions T6000-154426-14001								
Administrative and Professional	1.0000	\$190,440		\$190,440	1.0000	\$195,240		\$195,240
Classified Salaries	5.0000	\$278,110		\$278,110	3.0000	\$223,199		\$223,199
Wages				\$0	2.223	\$27,638		\$27,638
Maintenance and Operation			\$118,986	\$118,986		42.,000	\$50,439	\$50,439
Equipment			Ψ,	\$0			\$500	\$500
Travel			\$6,400	\$6,400			\$6,999	\$6,999
Computer Services			Ψ0, 400	\$0, 400			ψ0,000	φυ,399 \$0
	6.0000	\$468,550	\$125,386	\$593,936	4.0000	\$446,077	\$57,938	\$504,015
	0.000	4 .00,000	Ψ,	4000,000	1.0000	Ψ ι ιω,σ ι /	Ψ0.,000	ΨΟΟ 1,Ο 1Ο

INSTRUCTION AND ACADEMIC SUPPORT		201	4-2015			201	5-2016			
ORGANIZED ACTIVITIES RELATED TO INSTRUCTION Appropriation Items	FTE	Salaries & Wages	Other Expenses	Total	FTE	Salaries & Wages	Other Expenses	Total		
Web Initiatives										
T5800-154427-14001										
Administrative and Professional	3.0000	\$204,228		\$204,228	3.0000	\$206,454		\$206,454		
Classified Salaries	7.7440	\$309,810		\$309,810	8.5098	\$422,137		\$422,137		
Wages				\$0				\$0		
Maintenance and Operation			\$22,651	\$22,651			\$21,079	\$21,079		
Equipment				\$0			\$90	\$90		
Travel				\$0			\$4,563	\$4,563		
Computer Services				\$0			V 1,000	\$0		
Company Common	10.7440	\$514,038	\$22,651	\$536,689	11.5098	\$628,591	\$25,732	\$654,323		
Technology Solutions Group T7000-154430-14001										
Administrative and Professional	1.0000	\$190,000		\$190,000	1.0000	\$194,790		\$194,790		
Classified Salaries	3.0000	\$154,133		\$154,133	2.0000	\$60,907	•	\$60,907		
Wages	0.000	4.0.,.00		\$0	2.0000	400,00 .		\$0		
Maintenance and Operation			\$10,181	\$10,181			\$11,912	\$11,912		
Equipment			Ψ10,101	\$0			Ψ11,312	\$17,512		
Travel			\$921	\$921			\$8,000	\$8,000		
Computer Services			φ92 I	\$921			\$6,000	\$8,000 \$0		
Computer Services	4.0000	\$344,133	\$11,102	\$355,235	3.0000	\$255,697	\$19,912			
Infrastructure Solutions	4.0000	φ υ44 ,1υυ	φ11,102		3.0000	φ 2 55,697	\$19,912	\$275,609		
T7100-155655-14001										
Administrative and Professional	1.0000	\$145,000		£445.000	1.0000	¢1.47.000		£1.47.000		
Classified Salaries				\$145,000		\$147,900 \$445,000		\$147,900		
*····	6.0610	\$474,931		\$474,931	5.3038	\$415,202		\$415,202		
Wages			640.070	\$0 \$10.070			# 04.004	\$0		
Maintenance and Operation			\$19,672	\$19,672			\$34,261	\$34,261		
Equipment			40.005	\$0			A	\$0		
Travel			\$2,000	\$2,000			\$1,500	\$1,500		
Computer Services				\$0				\$0		
	7.0610	\$619,931	\$21,672	\$641,603	6.3038	\$563,102	\$35,761	\$598,863		

INSTRUCTION AND ACADEMIC SUPPORT		201	4-2015			201	5-2016	
ORGANIZED ACTIVITIES RELATED TO INSTRUCTION Appropriation Items	FTE	Salaries & Wages	Other Expenses	Total	FTE	Salaries & Wages	Other Expenses	Total
Online & Blended Learning T5400-114054-14001								
Administrative and Professional	5.0000	\$346,639		\$346,639	5.0000	\$356,661		\$356,661
Classified Salaries	0.0000	ΨΟ-10,000		\$0	3.0000	Ψ330,001		\$0
Wages				\$0				\$0
Maintenance and Operation			\$12,000	\$12,000			\$10,500	\$10,500
Equipment			4 . – ,	\$0			V.0,000	\$0
Travel				\$0			\$1,500	\$1,500
Computer Services				\$0			. ,	\$0
	5.0000	\$346,639	\$12,000	\$358,639	5.0000	\$356,661	\$12,000	\$368,661
Info Tech Svc Mgmt								
T5600-106309-14001								
Administrative and Professional	0.0000	\$0		\$0	2.0000	\$160,059		\$160,059
Classified Salaries	6.5000	\$271,782		\$271,782	9.5000	\$456,207		\$456,207
Wages				\$0				\$0
Maintenance and Operation			\$22,500	\$22,500			\$50,590	\$50,590
Equipment				\$0				\$0
Travel			\$7,500	\$7,500			\$2,000	\$2,000
Computer Services				\$0				\$0
	6.5000	\$271,782	\$30,000	\$301,782	11.5000	\$616,266	\$52,590	\$668,856
Information Security T6300-157336-14001								
Administrative and Professional				\$0				\$0
Classified Salaries				\$0	1.0000	\$74,784		\$74,784
Wages				\$0				\$0
Maintenance and Operation				\$0			\$479	\$479
Equipment				\$0				\$0
Travel				\$0			\$1,500	\$1,500
Computer Services				\$0				\$0
	0.0000	\$0	\$0	\$0	1.0000	\$74,784	\$1,979	\$76,763

INSTRUCTION AND ACADEMIC SUPPORT		2014	4-2015			2015-2016			
ORGANIZED ACTIVITIES RELATED TO INSTRUCTION Appropriation Items	FTE	Salaries & Wages	Other Expenses	Total	FTE	Salaries & Wages	Other Expenses	Total	
Systems Integration			į.						
T5900-157338-14001									
Administrative and Professional				\$0				\$0	
Classified Salaries			•	\$0	3.0000	\$239,486		\$239,486	
Wages				\$ 0				\$0	
Maintenance and Operation				\$0			\$5,399	\$5,399	
Equipment			•	\$0				\$0	
Travel				\$0				\$0	
Computer Services				\$0				\$0	
	0.0000	\$0	\$0	\$0	3.0000	\$239,486	\$5,399	\$244,885	
Systems Planning			•						
T7200-157337-14001									
Administrative and Professional				\$0				\$0	
Classified Salaries				\$0	2.0000	\$143,672		\$143,672	
Wages				\$0				\$0	
Maintenance and Operation				\$0			\$4,590	\$4,590	
Equipment				\$0				\$0	
Travel				\$0				\$0	
Computer Services				\$0				\$0	
·	0.0000	\$0	\$0	\$0	2.0000	\$143,672	\$4,590	\$148,262	
TOTAL ORGANIZED ACTIVITIES									
**									
Administrative and Professional	16.0000	\$1,549,044	\$0	\$1,549,044	15.5422	\$1,542,730	\$0	\$1,542,730	
Faculty Salaries		\$0	\$0	\$0		\$0	\$0	\$0	
Teaching Assistants		\$0	\$0	\$0		\$0	\$0	\$0	
Classified Salaries	100.8678	\$6,301,082	\$0	\$6,301,082	100.6645	\$6,647,116	\$0	\$6,647,116	
Wages, Hazardous Duty Pay, and Longevity		\$16,520	\$0	\$16,520		\$27,638	\$0	\$27,638	
Maintenance and Operation		\$0	\$1,456,833	\$1,456,833		\$0	\$1,493,523	\$1,493,523	
Equipment		\$0	\$819	\$819		\$0	\$2,455	\$2,455	
Travel		\$0	\$60,472	\$60,472		\$0	\$70,864	\$70,864	
Computer Services		\$0	\$0	\$0		\$0	\$0	\$0	
·	116.8678	\$7,866,646	\$1,518,124	\$9,384,770	116.2067	\$8,217,484	\$1,566,842	\$9,784,326	

INSTRUCTION AND ACADEMIC SUPPORT	<u> </u>	201	4-2015		2015-2016			
SPECIAL ITEMS - INSTRUCTIONAL SUPPORT		Salaries	Other			Salaries	Other	
Appropriation Items	FTE	& Wages	Expenses	Total	FTE	& Wages	Expenses	Total
Regional Academic Health Center (RAHC)								
14108 / 14208/14308								
General Account				\$0				\$0
Administrative and Professional	18.1248	\$3,434,315		\$3,434,315	4.2450	\$799,118		\$799,118
Faculty Salaries	13.4642	\$1,837,337		\$1,837,337	11.7218	\$1,513,929		\$1,513,929
Teaching Assistants	1.0000	\$36,000		\$36,000				\$0
Classified Salaries	61.3362	\$2,505,488		\$2,505,488	16.1500	\$727,840	•	\$727,840
Wages		\$118,902		\$118,902		\$26,901		\$26,901
Maintenance and Operation			\$6,306,850	\$6,306,850			\$1,138,729	\$1,138,729
Purchased Utilities			\$721,595	\$721,595				\$0
Equipment			\$46,913	\$46,913			\$6,499	\$6,499
Travel			\$288,861	\$288,861			\$95,911	\$95,911
Computer Services				\$0				\$0
	93.9252	\$7,932,042	\$7,364,219	\$15,296,261	32.1168	\$3,067,788	\$1,241,139	\$4,308,927
Laredo Extension Campus (LEC) 14107								
General Account				\$0				\$0
Administrative and Professional	3.8244	\$419,835		\$419,835	2.6241	\$349,448		\$349,448
Faculty Salaries	5.0600	\$764,088		\$764,088	5.3700	\$712,320		\$712,320
Teaching Assistants	3.7373	\$111,005		\$111,005	5.3921	\$160,510		\$160,510
Classified Salaries	31.4545	\$1,260,659		\$1,260,659	29.6774	\$1,357,739		\$1,357,739
Wages		\$63,939		\$63,939		\$63,255		\$63,255
Maintenance and Operation			\$1,294,287	\$1,294,287			\$1,329,666	\$1,329,666
Purchased Utilities			\$180,240	\$180,240			\$180,240	\$180,240
Equipment				\$0			•	\$0
Travel			\$129,236	\$129,236			\$70,111	\$70,111
Computer Services				\$0				\$0
	44.0762	\$2,619,526	\$1,603,763	\$4,223,289	43.0636	\$2,643,272	\$1,580,017	\$4,223,289

INSTRUCTION AND ACADEMIC SUPPORT	 	201	4-2015		·	2015-2016			
SPECIAL ITEMS - INSTRUCTIONAL SUPPORT Appropriation Items	FTE	Salaries & Wages	Other Expenses	Total	FTE	Salaries & Wages	Other Expenses	Total	
TOTAL SPECIAL ITEMS - INSTRUCTIONAL SUPPORT									
**									
General Account/Sub-Grant Direct		\$0	\$0	\$0		\$0	\$0	\$0	
Administrative and Professional	21.9492	\$3,854,150	\$0	\$3,854,150	6.869	\$1,148,566	\$0	\$1,148,566	
Faculty Salaries	18.5242	\$2,601,425	\$0	\$2,601,425	17.092	\$2,226,249	\$0	\$2,226,249	
Teaching Assistants	4.7373	\$147,005	\$0	\$147,005	5.392	\$160,510	\$0	\$160.510	
Classified Salaries	92.7907	\$3,766,147	\$0	\$3,766,147	45.827	\$2,085,579	\$0	\$2,085,579	
Wages, Hazardous Duty Pay, and Longevity	-	\$182,841	\$0	\$182,841	-	\$90,156	\$0	\$90,156	
Maintenance and Operation		\$0	\$7,601,137	\$7,601,137		\$0	\$2,468,395	\$2,468,395	
Purchased Utilities		\$0	\$901,835	\$901,835		\$0	\$180,240	\$180,240	
Equipment		\$0	\$46,913	\$46,913		\$0	\$6,499	\$6,499	
Travel		\$0	\$418,097	\$418,097		\$0	\$166,022	\$166,022	
Computer Services		\$0	\$0	\$0		\$0	\$0	\$0	
Computer Services	138.0014	\$10,551,568	\$8,967,982	\$19,519,550	75.1804	\$5,711,060	\$2,821,156	\$8,532,216	
TOTAL - INSTRUCTION & ACADEMIC SUPPORT									
General Account/Sub-Grant Direct	-	\$0	\$0	\$0	-	\$0	\$0	\$0	
Special Projects	•	\$0	\$0	\$0	-	\$0	\$0	\$0	
Administrative and Professional	119.3835	\$14,985,539	\$0	\$14,985,539	102.7066	\$12,458,276	\$0	\$12,458,276	
Faculty Salaries	391.1839	\$48,730,969	\$0	\$48,730,969	364.2906	\$46,815,684	\$0	\$46,815,684	
Teaching Salaries Summer Session	-	\$0	\$0	\$0	-	\$0	\$0	\$0	
Teaching Assistants	30.8996	\$1,269,648	\$0	\$1,269,648	32.6148	\$1,348,569	\$0	\$1,348,569	
Teaching Associates	-	\$0	\$0	\$0	-	\$0	\$0	\$0	
Classified Salaries	647.5739	\$28,440,824	\$0	\$28,440,824	612.3485	\$28,883,872	\$0	\$28,883,872	
Wages, Hazardous Duty Pay, and Longevity	•	\$424,191	\$0	\$424,191	•	\$617,709	\$0	\$617,709	
Maintenance and Operation	•	\$0	\$14,021,798	\$14,021,798	-	\$0	\$8,319,276	\$8,319,276	
Purchased Utilities	-	\$0	\$901,835	\$901,835	•	\$0	\$180,240	\$180,240	
Equipment	-	\$0	\$57,732	\$57,732	•	\$0	\$9,205	\$9,205	
Travel	-	\$0	\$607,357	\$607,357		\$0	\$281,789	\$281,789	
Computer Services	-	\$0	\$0	\$0	•	\$0	\$0	\$0	
Books, Serials and Bindings	-	\$0	\$0	\$0	-	\$0	\$0	\$0	
TOTAL INSTRUCTION & ACADEMIC SUPPORT	1189.0409	\$93,851,171	\$15,588,722	\$109,439,893	1111.9605	\$90,124,110	\$8,790,510	\$98,914,620	

RESEARCH		201	4-2015			201	2015-2016			
RESEARCH ENHANCEMENT		Calarias	Other			Outsides	04			
Appropriation Items	FTE	Salaries & Wages	Other Expenses	Total	FTE	Salaries	Other	Total		
Appropriation terms		a wages	Expenses	Total	FIE	& Wages	Expenses	lotai		
Institute of Biotechnology										
G2200-106369-14001										
Special Projects				\$0				\$0		
Administrative and Professional	1.0000	\$65,120		\$65,120	1.0000	\$71,634		\$71,634		
Faculty Salaries	7.2676	\$1,018,072		\$1,018,072	7.6196	\$1,073,858		\$1,073,858		
Teaching Assistants				\$0				\$0		
Classified Salaries	4.0000	\$181,471		\$181,471	5.0952	\$238,942	•	\$238,942		
Wages				\$0		\$2,899		\$2,899		
Maintenance and Operation			\$14,282	\$14,282		*-,	\$106.298	\$106,298		
Equipment .			• • • • • • • • • • • • • • • • • • • •	\$0			V.00,=00	\$0		
Travel				\$0				\$0		
Computer Services				\$0				\$0		
•	12.2676	\$1,264,663	\$14,282	\$1,278,945	13.7148	\$1,387,333	\$106,298	\$1,493,631		
Research Imaging Institute		* *,== *,===	* · · ·,—	V 1,= 1 0,0 10	70.7 1 10	4 1,007,000	4.00,200	Ψ1,100,001		
M4602-106373-14001										
Special Projects			\$0	\$0				\$0		
Administrative and Professional	0.3000	\$72,736	Ψ	\$72.736	0.2800	\$75.078		\$75,078		
Faculty Salaries	2.1850	\$192,172		\$192,172	1.3590	\$131,742		\$131,742		
Professional Faculty	2555	ψ10 2 ,172		\$0	1.0000	Ψ101,772		\$0		
Teaching Assistants				\$0 \$0				\$0 \$0		
Classified Salaries	9.5076	\$449,573		\$449,573	8.4500	\$395,471		\$395,471		
Wages	3.3070	Ψ113,570		\$0	0.4300	φ393,47 I		\$395,471 \$0		
Maintenance and Operation			\$2	\$2				\$0 \$0		
Equipment			ΨΖ	\$2 \$0				\$0 \$0		
Travel				\$0 \$0				\$0 \$0		
Computer Services				\$0 \$0				\$0 \$0		
Computer Services	11.9926	\$714,481	\$2		10.0000	\$000,004	•·			
Cancer Therapy Research Center	11.9920	φ/ 1 4,4 01	\$ 2	\$714,483	10.0890	\$602,291	\$0	\$602,291		
M4800-157067-14001										
Administrative and Professional				¢ο				••		
Faculty Salaries	0.1000	600 500		\$0	0.0500	440.500		\$0		
Classified Salaries	4.9282	\$32,500		\$32,500	0.0500	\$13,500		\$13,500		
Vages	4.9282	\$136,662		\$136,662	1.1774	\$78,999		\$78,999		
Maintenance and Operation				\$0				\$0		
				\$0				\$0		
Equipment Travel				\$0				\$0		
				\$0				\$0		
Computer Services		4100 10		\$0				\$0		
	5.0282	\$169,162	\$0	\$169,162	1.2274	\$92,499	\$0	\$92,499		

RESEARCH		2014	-2015			2015	-2016	
RESEARCH ENHANCEMENT Appropriation Items	FTE	Salaries & Wages	Other Expenses	Total	FTE	Salaries & Wages	Other Expenses	Total
Institute for Health Promotion and Research								
M4612-125496-14001								
Administrative and Professional	0.1500	\$12,613		\$12,613	0.1000	\$18,223		\$18,223
Faculty Salaries	0.1000	. Ψ12,010		\$0	0.1000	Ψ10,220		\$0
Classified Salaries	5.4600	\$280,183		\$280,183	3,7500	\$166,802		\$166,802
Wages	0.4000	Ψ200,100		\$0	0.7000	\$100,002		\$0
Maintenance and Operation			\$14	\$14				\$0
Equipment			Ψιτ	\$0				\$0
Travel				\$0				\$0
Computer Services				\$0				\$0 \$0
Computer Cervices	5.6100	\$292,796	\$14	\$292,810	3.8500	\$185,025	\$0	\$185,025
Military Health Institute	3.0100	Ψ232,730	Ψ1-7	Ψ232,010	0.0000	Ψ105,025	ΨΟ	\$100,020
P5900-157238-14001								
Administrative and Professional				\$0	0.8965	\$265,500		\$265,500
Faculty Salaries				\$0	0.0303	Ψ205,500		\$205,500 \$0
Classified Salaries				\$0 \$0				\$0 \$0
Wages				\$0 \$0				\$0 \$0
Maintenance and Operation				\$0 \$0				\$0 \$0
Equipment	,			\$0 \$0				\$0 \$0
Travel				\$0 \$0				\$0 \$0
Computer Services				\$0 \$0				\$0 \$0
Computer Services	0.0000	\$0	\$0	\$0 \$0	0.8965	\$265,500	\$0	\$265,500
TOTAL DECEADOR ENHANCEMENT	0.0000	ΦU	ΦΟ	Φ0	0.0903	\$205,500	φU	\$205,500
TOTAL RESEARCH ENHANCEMENT								
Special Projects		\$0	\$0	\$0		\$0	\$0	\$0
Administrative and Professional	1.4500	\$150,469	\$0	\$150,469	2.2765	\$430,435	\$0	\$430,435
Professional Faculty	0.0000	\$0	\$0	\$0	0.0000	\$0	\$0	\$0
Faculty Salaries	9.5526	\$1,242,744	\$0	\$1,242,744	9.0286	\$1,219,100	\$0	\$1,219,100
Teaching Assistants	0.0000	\$0	\$0	\$0	0.0000	\$0	\$0	\$0
Classified Salaries	23.8958	\$1,047,889	\$0	\$1,047,889	18.4726	\$880,214	\$0	\$880,214
Wages, Hazardous Duty Pay, and Longevity		\$0	\$0	\$0		\$2,899	\$0	\$2,899
Maintenance and Operation		\$0	\$14,298	\$14,298		\$0	\$106,298	\$106,298
Equipment		\$0	\$0	\$0		\$0	\$0	\$0
Travel		\$0	\$0	\$0		\$0	\$0	\$0
Computer Services		\$0	\$0	\$0		\$0	\$0	\$0
Unallocated		\$0	\$0	\$0		\$0	\$0	\$0
	34.8984	\$2,441,102	\$14,298	\$2,455,400	29.7777	\$2,532,648	\$106,298	\$2,638,946

RESEARCH SPECIAL ITEMS - RESEARCH		201	4-2015		0.00.00	201	5-2016	
SPECIAL HEMS - NESEARCH		Salaries	Other			Salaries	Other	
Appropriation Items	FTE	& Wages	Expenses	Total	FTE	& Wages	Expenses	Total
Mycobacterial-Mycology Hesearch								
14212								
Special Projects				\$0				\$0
Administrative and Professional			•	\$0				\$0
Faculty Salaries	1.0800	\$155,461		\$155,461	1.0677	\$157,821		\$157,821
Teaching Assistants		•		\$0				\$0
Classified Salaries				\$0				\$0
Wages				\$0				\$0
Maintenance and Operation			\$11,989	\$11,989			\$4,605	\$4,605
Equipment				\$0				\$0
Travel				\$0				\$0
Computer Services				\$0				\$0
	1.0800	\$155,461	\$11,989	\$167,450	1.0677	\$157,821	\$4,605	\$162,426
San Antonio Life Sciences Institute (SALSI) 14214							* .,	, , .
Administrative and Professional	0.0000	\$0		\$0	0.0000	\$0		\$0
Faculty Salaries	0.0000	\$0		\$0	0.0000	\$0		\$0
Teaching Assistants	0.0000	\$0		\$0	2.0000	\$165,585		\$165,585
Classified Salaries	0.0000	\$0		\$0	1.3000	\$199,999		\$199,999
Wages				\$0		V ,		\$0
Maintenance and Operation			\$0	\$0			\$1,634,416	\$1,634,416
Equipment			•	\$0			V 1,001,110	\$0
Travel				\$0				\$0
Computer Services								\$0
	0.0000	\$0	\$0	\$0 \$0	3.3000	\$365,584	\$1,634,416	\$2,000,000
Barshop Institute for Aging Studies G2300-155221-14215/G2331-155992								
Administrative and Professional	2.0000	\$98,794		\$98,794	1.0000	\$101,999		\$101,999
Faculty Salaries	5.8075	\$764,260		\$764,260	4.2133	\$481,943		\$481,943
Teaching Assistants	1.7530	\$65,025		\$65,025	1.1530	\$52,002		\$52,002
Classified Salaries	19.0000	\$396,751		\$396,751	10.3000	\$457,881		\$457,881
Wages		\$12,249		\$12,249		\$55,666		\$55,666
Maintenance and Operation		• · - • - · -	\$662,921	\$662,921		400,000	\$601,502	\$601,502
Equipment				\$0			\$250,000	\$250,000
Travel				\$0			\$20,000	\$20,000
Computer Services				\$0			Ψ20,000	\$0
	28.5605	\$1,337,079	\$662,921	\$2,000,000	16.6663	\$1,149,491	\$871,502	\$2,020,993
						, ,	· · · · · · · · ·	+- , -- , -

RESEARCH		201	4-2015			201	5-2016	
SPECIAL ITEMS - RESEARCH								
		Salaries	Other			Salaries	Other	
Appropriation Items	FTE	& Wages	Expenses	Total	FTE	& Wages	Expenses	Total
TOTAL SPECIAL ITEMS - RESEARCH								
General Accounts	0.0000	\$0	\$0	\$0	0.0000	\$0	\$0	\$0
Special Projects	0.0000	\$0	\$0	\$0	0.0000	\$0	\$0	\$0
Administrative and Professional	2.0000	\$98,794	\$0	\$98,794	1.0000	\$101,999	\$0	\$101,999
Professional Faculty	0.0000	\$0	\$0	\$0	0.0000	\$0	\$0	\$0
Faculty Salaries	6.8875	\$919,721	\$0	\$919.721	5.2810	\$639.764	\$0	\$639,764
Teaching Assistants	1.7530	\$65,025	\$0	\$65,025	3.1530	\$217,587	\$0	\$217,587
Classified Salaries	19.0000	\$396,751	\$0	\$396,751	11.6000	\$657,880	\$0	\$657,880
Wages, Hazardous Duty Pay, and Longevity		\$12,249	\$0	\$12,249		\$55,666	\$0	\$55,666
Maintenance and Operation		\$0	\$674,910	\$674,910		\$0	\$2,240,523	\$2,240,523
Equipment		\$0	\$0	\$0		\$0	\$250,000	\$250,000
Travel		\$0	\$0	\$0		\$0	\$20,000	\$20,000
Computer Services		\$0	\$0	\$0		\$0	\$0	\$0
Unallocated		\$0	\$0	\$0		\$0	\$0	\$0
	29.6405	\$1,492,540	\$674,910	\$2,167,450	21.0340	\$1,672,896	\$2,510,523	\$4,183,419
TOTAL - RESEARCH								
General Accounts	0.0000	\$0	\$0	\$0	0.0000	\$0	\$0	\$0
Special Projects	0.0000	\$0	\$0	\$0	0.0000	\$0	\$0	\$0
Administrative and Professional	3.4500	\$249,263	\$0	\$249,263	3.2765	\$532,434	\$0 \$0	\$532,434
Professional Faculty	0.0000	\$0	\$0	\$0	0.0000	\$0	\$0	\$0
Faculty Salaries	16.4401	\$2,162,465	\$0	\$2,162,465	14.3096	\$1,858,864	\$0	\$1,858,864
Teaching Assistants	1.7530	\$65,025	\$0	\$65,025	3.1530	\$217,587	\$0	\$217,587
Classified Salaries	42.8958	\$1,444,640	\$0	\$1,444,640	30.0726	\$1,538,094	\$0	\$1,538,094
Wages, Hazardous Duty Pay, and Longevity	0.0000	\$12,249	\$0	\$12,249	0.0000	\$58,565	\$0	\$58,565
Maintenance and Operation	0.0000	\$0	\$689,208	\$689,208	0.0000	\$0	\$2,346,821	\$2,346,821
Equipment	0.0000	\$0	\$0	\$0	0.0000	\$0	\$250,000	\$250,000
Travel	0.0000	\$0	\$0	\$0	0.0000	\$0	\$20,000	\$20,000
Computer Services	0.0000	\$0	\$0	\$0	0.0000	\$0	\$0	\$0
Unallocated	0.0000	\$0	\$0	\$0	0.0000	\$0	\$0	\$0
TOTAL RESEARCH								

HOSPITALS AND CLINICS HEALTH CARE		201	4-2015			201	5-2016	
		Salaries	Other			Salaries	Other	
Appropriation Items	FTE	& Wages	Expenses	Total	FTE	& Wages	Expenses	Total
Dental Out-Patient Care Clinic								
D2300-106328-14001								
Administrative and Professional	1.8000	\$212,248		\$212,248	1.0571	\$121,010		\$121,010
Faculty Salaries				\$0	3.0000	\$720,000		\$720,000
Classified Salaries	59.5607	\$1,756,319		\$1,756,319	56.6802	\$2,665,132		\$2,665,132
Wages				\$0				\$0
Maintenance and Operation			\$1,548,302	\$1,548,302				\$0
Equipment				\$0				\$0
Travel				\$0				\$0
Computer Services				\$0				\$0
	61.3607	\$1,968,567	\$1,548,302	\$3,516,869	60.7373	\$3,506,142	\$0	\$3,506,142
Anesthesiology Dental Clinic Service								
D2400-106330-14001								
Administrative and Professional				\$0				\$0
Faculty Salaries				\$0				\$0
Classified Salaries				\$0				\$0
Wages				\$0				\$0
Maintenance and Operation			\$53,899	\$53,899			\$53,720	\$53,720
Equipment				\$0			44-1	\$0
Travel				\$0				\$0
Computer Services				\$0				\$0
	0.0000	\$0	\$53,899	\$53,899	0.0000	\$0	\$53,720	\$53,720
TOTAL HOSPITALS AND CLINICS								
Administrative and Professional	1.8000	\$212,248	\$0	\$212,248	1.0571	\$121,010	\$0	\$121,010
Faculty Salaries	0.0000	\$0	\$0	\$0	3.0000	\$720,000	\$0	\$720,000
Classified Salaries	59.5607	\$1,756,319	\$0	\$1,756,319	56.6802	\$2,665,132	\$0	\$2,665,132
Wages, Hazardous Duty Pay, and Longevity		\$0	\$0	\$0	J.J.J.L	\$0	\$0	\$0
Maintenance and Operation		\$0	\$1,602,201	\$1,602,201		\$0	\$53.720	\$53,720
Equipment		\$0	\$0	\$0		\$0	\$0	\$0
Travel		\$0	\$0	\$0		\$0	\$0	\$0
Computer Services		\$0	\$0	\$0		\$0	\$0	\$0
•	61,3607	\$1,968,567	\$1,602,201	\$3,570,768	60.7373	\$3,506,142	\$53,720	\$3,559,862

INSTITUTIONAL SUPPORT		201	4-2015			201	5-2016	
GENERAL ADMINISTRATION Appropriation Items	FTE	Salaries & Wages	Other Expenses	Total	FTE	Salaries & Wages	Other Expenses	Total
Office of the President								
P5000-105700-14001/105766								
Administrative and Professional	6.5880	\$896.893		\$896,893	6.0560	\$938,655		\$938,655
Classified Salaries	4.8817	\$234,609		\$234,609	4.8817	\$341,632		\$341,632
Wages		* == .,===		\$0		, ,		\$0
Maintenance and Operation			\$1,904	\$1,904				\$0
Equipment			• .,	\$0				\$0
Travel				\$0				\$0
Computer Services				\$0				\$0
Compater Correcto	11.4697	\$1,131,502	\$1,904	\$1,133,406	10.9377	\$1,280,287	\$0	\$1,280,287
Internal Audit Office	,	4.,.6.,662	4 1,001	41,100,100	, 5.55.	4. ,200,20.	40	4 1,200,201
P5100-105738-14001								
Administrative and Professional	1.0000	\$127,500		\$127,500	1.0000	\$180,000		\$180,000
Classified Salaries	7.0000	\$465,694		\$465,694	6.0000	\$432,866		\$432,866
Wages	7.0000	\$ 100,001		\$0	0.0000	\$ 102,000		\$0
Maintenance and Operation			\$42,937	\$42,937			\$56,045	\$56,045
Equipment			Ψ+2,507	\$0			ψου,υ-σ	\$0
Travel			\$2,000	\$2,000			\$3,999	\$3,999
Computer Services			Ψ2,000	\$0			φυ,533	\$3,999 \$0
Computer Services	8.0000	\$593,194	\$44,937	\$638,131	7.0000	\$612,866	\$60,044	\$672,910
Regulatory Affairs and Compliance	8.0000	φυσυ, 154	Ψ++,507	ψοσο, το τ	7.0000	Ψ012,000	Ψ00,044	ψ0/2,910
B5600-105706-14001								
Administrative and Professional	1,4426	\$202,166		\$202,166	1.0500	\$155.086		\$155,086
Classified Salaries	1.7500	\$116,610		\$116,610	2.0100	\$143,069		
	1.7500	φιιο,σιο		\$110,010	2.0100	ψ143,009		\$143,069
Wages			\$20.047	· ·			#24 E20	\$0 \$21.530
Maintenance and Operation			\$32,947	\$32,947 \$0			\$31,539	\$31,539
Equipment				\$0 \$0				\$0
Travel				\$0 \$0				\$0
Computer Services	3.1926	Φ040 77C	#20 047		2.0600	\$200 155	**************************************	\$0
	3.1926	\$318,776	\$32,947	\$351,723	3.0600	\$298,155	\$31,539	\$329,694

INSTITUTIONAL SUPPORT		201	4-2015			2019	5-2016	
GENERAL ADMINISTRATION					-			
		Salaries	Other			Salaries	Other	
Appropriation Items	FTE	& Wages	Expenses	Total	FTE	& Wages	Expenses	Total
Office of Legal Affairs								
P5200-105734-14001								
Administrative and Professional	2.0000	\$354,922		\$354,922	2.0000	\$365,124		\$365,124
Classified Salaries	1.0490	\$69,749		\$69,749	1.0490	\$79,374		\$79,374
Wages				\$0				\$0
Maintenance and Operation			\$20,326	\$20,326			\$14,714	\$14,714
Equipment				\$0			·	\$0
Travel			\$656	\$656				\$0
Computer Services				\$0				\$0
·	3.0490	\$424,671	\$20,982	\$445,653	3.0490	\$444,498	\$14,714	\$459,212
Equal Employment Opportunity / Affirmative Action P5300-105739-14001			V==,-==	, ,		• • • • • • • • • • • • • • • • • • • •	¥,	,,
Administrative and Professional	0.8000	\$111,240		\$111,240	0.8000	\$113,464		\$113,464
Classified Salaries	2.0000	\$70,383		\$70,383	2.0000	\$72,547		\$72,547
Wages				\$0				\$0
Maintenance and Operation			\$12,261	\$12,261			\$8,874	\$8,874
Equipment				\$0				\$0
Travel			\$2,000	\$2,000			\$4,800	\$4,800
Computer Services				\$0				\$0
·	2.8000	\$181,623	\$14,261	\$195,884	2.8000	\$186,011	\$13,674	\$199,685
Office of the Vice President of Governmental Relations L5000-113805-14001				,		. ,	. ,	
Administrative and Professional	2.9400	\$506,371		\$506,371	3.9400	\$568,639		\$568,639
Classified Salaries		\$3,027		\$3,027				\$0
Wages				\$0				\$0
Maintenance and Operation			\$25,999	\$25,999			\$27,216	\$27,216
Equipment				\$0				\$0
Travel			\$14,416	\$14,416			\$15,000	\$15,000
Computer Services				\$0				\$0
	2.9400	\$509,398	\$40,415	\$549,813	3.9400	\$568,639	\$42,216	\$610,855

INSTITUTIONAL SUPPORT		201	4-2015			201	5-2016	
GENERAL ADMINISTRATION Appropriation Items	FTE	Salaries & Wages	Other Expenses	Total	FTE	Salaries & Wages	Other Expenses	Total
Appropriation terms			LAPONISCS .	10(0)				10(a)
Office of the Vice President of Academic, Faculty and Stude	nt Affairs							
H1000-105762-14001/158372								
Administrative and Professional	5.1300	\$684,170		\$684,170	5.0000	\$811,580		\$811,580
Classified Salaries	2.4000	\$186,476		\$186,476	4.3810	\$254,366		\$254,366
Wages				\$0				\$0
Maintenance and Operation			\$51,782	\$51,782			\$128,757	\$128,757
Equipment				\$0				\$0
Travel			\$1,874	\$1,874			\$9,223	\$9,223
Computer Services			\$0	\$0				\$0
·	7.5300	\$870,646	\$53,656	\$924,302	9.3810	\$1,065,946	\$137,980	\$1,203,926
South Texas Program Administration M4603-105931-14001		,		, ,			, - ,	
Administrative and Professional	0.6500	\$64,449		\$64,449	1.4900	\$74,696		\$74,696
Classified Salaries	0.8400	\$28,123		\$28,123	1.0000	\$39,220		\$39,220
Wages				\$0				\$0
Maintenance and Operation			\$30,191	\$30,191			\$9,200	\$9,200
Equipment			****	\$0				\$0
Travel			\$496	\$496			\$1,000	\$1,000
Computer Services	1.4900	\$92,572	#00 co7	\$0 \$123,259	2.4900	0440.046	# 40.000	\$0
Office of the Vice President for Research	1.4900	Φ92,572	\$30,687	\$123,239	2.4900	\$113,916	\$10,200	\$124,116
R1000-119591-14001								
Administrative and Professional	1.0577	\$244,826		\$244,826	1.4475	\$236,369		\$236,369
Classified Salaries	1.0000	\$244,826 \$29,925		\$29,925	2.0000	\$639,037		
	1.0000	φ 29,92 3		\$29,925 \$0	2.0000	\$639,037		\$639,037
Maintenance and Operation								\$0
Equipment				\$0				\$0
Travel				\$0				\$0
Computer Services	0.0577	**************************************	***************************************	\$0				\$0
Office of Occasional December	2.0577	\$274,751	\$0	\$274,751	3.4475	\$875,406	\$0	\$875,406
Office of Sponsored Programs								
B5430-105708-14001	4 0000	* 440.545		4. 10.515	4 0000	•.•.		.
Administrative and Professional	1.0000	\$119,515		\$119,515	1.0000	\$131,514		\$131,514
Classified Salaries	13.0000	\$634,090		\$634,090	14.0000	\$704,277		\$704,277
Wages			0405 445	\$0				\$0
Maintenance and Operation			\$195,118	\$195,118			\$200,491	\$200,491
Equipment				\$0				\$0

INSTITUTIONAL SUPPORT		2014	4-2015			201	5-2016	
GENERAL ADMINISTRATION								
A constant of		Salaries	Other	-		Salaries	Other	
Appropriation Items	FTE	& Wages	Expenses	Total	FTE	& Wages	Expenses	Total
Travel			\$10,700	\$10,700			\$9,970	\$9,970
Computer Services			\$0	\$0				\$0
	14.0000	\$753,605	\$205,818	\$959,423	15.0000	\$835,791	\$210,461	\$1,046,252
Office of the Executive Vice President for Facilities Plan I5000-105743-14001	nning & Operations							
Administrative and Professional	3.0000	\$478,207		\$478,207	4.0000	\$673,970		\$673,970
Classified Salaries	1.0000	\$142,577		\$142,577	1.0000	\$95,550		\$95,550
Wages		\$32,895		\$32,895		\$3,357		\$3,357
Maintenance and Operation			\$13,183	\$13,183			\$62,742	\$62,742
Equipment				\$ 0				\$0
Travel			\$1,000	\$1,000			\$3,000	\$3,000
Computer Services				\$0				\$0
	4.0000	\$653,679	\$14,183	\$667,862	5.0000	\$772,877	\$65,742	\$838,619
Office of the Vice President and Chief Information Office T5000-105715-14001	er							
Administrative and Professional	1.0000	\$285,000		\$285,000	1.0000	\$310,405		\$310,405
Classified Salaries		\$100,000		\$100,000		•		\$0
Wages				\$0				\$0
Maintenance and Operation			\$28,778	\$28,778			\$29,147	\$29,147
Equipment			•	\$0				\$0
Travel			\$4,000	\$4,000			\$3,630	\$3,630
Computer Services				\$0				\$0
·	1.0000	\$385,000	\$32,778	\$417,778	1.0000	\$310,405	\$32,777	\$343,182
Information Management Systems (IMS) Business Office T5001-105717-14001	ce	, ,	. ,	, ,		, , ,	•,	,
Administrative and Professional				\$0				\$0
Classified Salaries	6.0000	\$229,566		\$229,566	8.0000	\$340,644		\$340,644
Wages				\$0				\$0
Maintenance and Operation			\$29,467	\$29,467			\$10,896	\$10,896
Equipment				\$0				\$0
Travel			\$5,000	\$5,000			\$4,093	\$4,093
Computer Services				\$0			. , –	\$0
	6.0000	\$229,566	\$34,467	\$264,033	8.0000	\$340,644	\$14,989	\$355,633

INSTITUTIONAL SUPPORT		201	4-2015			201	5-2016	
GENERAL ADMINISTRATION	· · · · · · · · · · · · · · · · · · ·							
		Salaries	Other			Salaries	Other	
Appropriation Items	FTE	& Wages	Expenses	Total	FTE	& Wages	Expenses	Total
Office of the Vice President and CFO								
B5000-105754-14001								
Administrative and Professional	2.0000	\$353,700		\$353,700	3.0000	\$407,338		\$407,338
Classified Salaries	2.0000	\$255,759		\$255,759	2.0000	\$148,123		\$148,123
Wages				\$0				\$0
Maintenance and Operation			\$36,268	\$36,268				\$0
Equipment				\$0				\$0
Travel			\$7,817	\$7,817				\$0
Computer Services				\$0				\$0
	4.0000	\$609,459	\$44,085	\$653,544	5.0000	\$555,461	\$0	\$555,461
Office of Budget and Financial Planning B5200-105710-14001								
Administrative and Professional	1.0000	\$195,000		\$195,000	2.0000	\$195,000		\$195,000
Classified Salaries	7.0000	\$513,366		\$513,366	7.0000	\$502,770		\$502,770
Wages				\$0				\$0
Maintenance and Operation			\$61,896	\$61,896			\$106,056	\$106,056
Equipment				\$0				\$0
Travel				\$0			\$3,203	\$3,203
Computer Services				\$0				⁹ \$0
	8.0000	\$708,366	\$61,896	\$770,262	9.0000	\$697,770	\$109,259	\$807,029
Business Systems & Technology B5300-127939-14001								
Administrative and Professional	1.0000	\$130,935		\$130,935	1.0000	\$140,000		\$140,000
Classified Salaries		4.00,000		\$0		Ψ. 10,000		\$0
Wages				\$0		(\$1,018)		(\$1,018)
Maintenance and Operation			\$3,000	\$3,000		(\$1,010)	\$4,018	\$4,018
Equipment			4 2,000	\$0			Ψ,,σ.σ	\$0
Travel				\$0				\$0
Computer Services				\$0				\$0
•	1.0000	\$130,935	\$3,000	\$133,935	1.0000	\$138,982	\$4,018	\$143,000

INSTITUTIONAL SUPPORT		2014	4-2015			201	5-2016	2016	
GENERAL ADMINISTRATION				····					
		Salaries	Other			Salaries	Other		
Appropriation Items	FTE	& Wages	Expenses	Total	FTE	& Wages	Expenses	Total	
Office of the Assistant Vice President for Business Affairs									
B5400-113680-14001/155356									
Administrative and Professional	1.0000	\$174,573		\$174,573	1.0000	\$185,046		\$185,046	
Classified Salaries	4.8490	\$174,836		\$174,836	4.8490	\$183,318		\$183,318	
Wages		, ,		\$0		4 1.23,010		\$0	
Maintenance and Operation			\$2,117	\$2,117			\$72,720	\$72,720	
Equipment				\$0			4 ,	\$0	
Travel			\$493	\$493				\$0	
Computer Services			*	\$0				\$0	
·	5.8490	\$349,409	\$2,610	\$352,019	5.8490	\$368,364	\$72,720	\$441,084	
Office of the Accounting Director				, ,		4,	V: -1: -1	******	
B5410-105719-14001									
Administrative and Professional	3.0000	\$361,214		\$361,214	2.0000	\$254,490		\$254,490	
Classified Salaries	39.6034	\$1,617,186		\$1,617,186	41.6034	\$1,769,354		\$1,769,354	
Wages				\$0		+ · , · , · - ·		\$0	
Maintenance and Operation			\$31,092	\$31,092			\$27,248	\$27,248	
Equipment				\$0			4 ,	\$0	
Travel			\$3,154	\$3,154				\$0	
Computer Services			\$0	\$0				\$0	
·	42.6034	\$1,978,400	\$34,246	\$2,012,646	43.6034	\$2,023,844	\$27,248	\$2,051,092	
Office of the Bursar		* .,	*	4 =,0 1=,0 10		4 2,020,011	4 2., 2 .0	Ψ2,001,002	
B5411-105736-14001									
Administrative and Professional	1.0000	\$95,500		\$95,500	1.0000	\$95,499		\$95,499	
Classified Salaries	11.0000	\$496,410		\$496,410	11.0000	\$500,175		\$500,175	
Wages		*		\$0		4000,		\$0	
Maintenance and Operation			\$9,762	\$9,762			\$17,835	\$17,835	
Equipment			+-,-=	\$0			Ψ17,000	\$0	
Travel				\$0				\$0	
Computer Services				\$0				. \$0	
	12.0000	\$591,910	\$9,762	\$601,672	12.0000	\$595,674	\$17,835	\$613,509	

INSTITUTIONAL SUPPORT		201	4-2015			201	5-2016	
GENERAL ADMINISTRATION						.		
Appropriation Items	FTE	Salaries & Wages	Other Expenses	Total	FTE	Salaries & Wages	Other Expenses	Total
Payroll Services								
B5412-105713-14001								
Administrative and Professional	1.0000	\$115,130		\$115,130	1.0000	\$120,887		\$120,887
Classified Salaries	8.0000	\$480,644		\$480,644	9.0000	\$482,576		\$482,576
Wages				\$0				\$0
Maintenance and Operation			\$32,078	\$32,078			\$34,969	\$34,969
Equipment				\$0				\$0
Travel			\$1,480	\$1,480			\$1,000	\$1,000
Computer Services			\$0	\$0				\$0
•	9.0000	\$595,774	\$33,558	\$629,332	10.0000	\$603,463	\$35,969	\$639,432
Office of the Director of Purchasing B5420-105740-14001			:					
Administrative and Professional	2.0000	\$220,802		\$220,802	2.0000	\$231,189		\$231,189
Classified Salaries	17.0000	\$765,611		\$765,611	16.0441	\$751,384		\$751,384
Wages			•	\$0				\$0
Maintenance and Operation			\$10,709	\$10,709			\$22,091	\$22,091
Equipment				\$0				\$0
Travel			\$1,302	\$1,302			\$900	\$900
Computer Services			\$0	\$0				\$0
53pa.io. 5355	19.0000	\$986,413	\$12,011	\$998,424	18.0441	\$982,573	\$22,991	\$1,005,564
Office of Historically Underutilized Businesses B5440-105742-14001		,		,			. ,	
Administrative and Professional				\$0				\$0
Classified Salaries	0.0150	\$527		\$527	0.0865	\$3,022		\$3,022
Wages				\$0				\$0
Maintenance and Operation			\$8,679	\$8,679			\$7,022	\$7,022
Equipment			• •	\$0				\$0
Travel			\$2,294	\$2,294			\$1,461	\$1,461
Computer Services			• • •	\$0				\$0
-	0.0150	\$527	\$10,973	\$11,500	0.0865	\$3,022	\$8,483	\$11,505

INSTITUTIONAL SUPPORT GENERAL ADMINISTRATION		201	4-2015			2015-2016		
Appropriation Items	FTE	Salaries & Wages	Other Expenses	Total	FTE	Salaries & Wages	Other Expenses	Total
Office of the Vice President for Human Resources								
B6000-105746-14001								
Administrative and Professional	3.0000	\$532,000		\$532,000	3.0000	\$580,000		\$580,000
Classified Salaries	25.0000	\$1,261,601		\$1,261,601	27.0000	\$1,442,711		\$1,442,711
Wages		\$14,706		\$14,706		\$25,191		\$25,191
Maintenance and Operation			\$10,255	\$10,255			\$24,047	\$24,047
Equipment				\$0				\$0
Travel			\$2,000	\$2,000			\$2,348	\$2,348
Computer Services			\$0	\$0				\$0
	28.0000	\$1,808,307	\$12,255	\$1,820,562	30.0000	\$2,047,902	\$26,395	\$2,074,297
Business Affairs Unallocated								
B5001-105764-14001								
Administrative and Professional				\$0				\$0
Classified Salaries		\$194,786		\$194,786		\$170,698		\$170,698
Wages				\$0				\$0
Maintenance and Operation				\$0				\$0
Equipment				\$0				\$0
Travel				\$0				\$0
Computer Services				\$0				\$0
	0.0000	\$194,786	\$0	\$194,786	0.0000	\$170,698	\$0	\$170,698

INSTITUTIONAL SUPPORT		2014	4-2015			201	5-2016	
GENERAL ADMINISTRATION	=							
1		Salaries	Other			Salaries	Other	
Appropriation Items	FTE	& Wages	Expenses	Total	FTE	& Wages	Expenses	Total
Institutional Support Costs / Merit Reserve for Admin								
B5001-118670-14001 / 105772								
Administrative and Professional				\$0				\$0
Classified Salaries				\$0				\$0
Wages				\$0				\$0
Maintenance and Operation			\$1,748,239	\$1,748,239			\$329,588	\$329,588
Equipment				\$0			·	\$0
Travel			,	\$0				\$0
Computer Services				\$0				\$0
	0.0000	\$0	\$1,748,239	\$1,748,239	0.0000	\$0	\$329,588	\$329,588
Administrative Merit Increase								
B5001-105772-14001								
Administrative and Professional				\$0				\$0
Faculty Salaries				\$0		_		\$0
Classified Salaries		\$0		\$0		\$0		\$0
Wages	0.0000	\$0	\$0	\$0		\$0	\$0	\$0
	0.0000	\$0	\$0	\$0	0.0000	\$0	\$0	\$0
TOTAL - GENERAL ADMINISTRATION								
Administrative and Professional	41.6083	\$6,254,113	\$0	\$6,254,113	44.7835	\$6,768,951	\$0	\$6,768,951
Classified Salaries	155.3881	\$8,071,555	\$0	\$8,071,555	164,9047	\$9,096,713	\$0	\$9,096,713
Wages, Hazardous Duty Pay, and Longevity		\$47,601	\$0	\$47,601		\$27,530	\$0	\$27,530
Maintenance and Operation		• • • • • • • • • • • • • • • • • • • •	\$2,438,988	\$2,438,988	•	V ,000	\$1,225,215	\$1,225,215
Equipment			\$0	\$0			\$0	\$0
Travel			\$60,682	\$60,682			\$63,627	\$63.627
Computer Services			\$0	\$0			\$0	\$0
·	196.9964	\$14,373,269	\$2,499,670	\$16,872,939	209.6882	\$15,893,194	\$1,288,842	\$17,182,036

INSTITUTIONAL SUPPORT GENERAL INSTITUTIONAL EXPENSE		201	4-2015			201	5-2016	
Appropriated Items	FTE	Salaries & Wages	Other Expenses	Total	FTE	Salaries & Wages	Other Expenses	Total
Materials Management								
B5450-105775-14001								
Administrative and Professional				\$0				\$0
Classified Salaries	7.0000	\$263,511		\$263,511	7.0000	\$259,680		\$259,680
Wages				\$0		•		\$0
Maintenance and Operation			\$18,728	\$18,728			\$10,653	\$10,653
Equipment				\$0			, ,	\$0
Travel				\$0				\$0
Computer Services				\$0				\$0
	7.0000	\$263,511	\$18,728	\$282,239	7.0000	\$259,680	\$10,653	\$270,333
Mail Service								
B5458-105782-14001								
Administrative and Professional				\$0				\$0
Classified Salaries	10.0000	\$261,116		\$261,116	10.0000	\$265,860		\$265,860
Wages				\$0				\$0
Maintenance and Operation				\$0				\$0
Equipment				\$0				\$0
Travel				\$0				\$0
Computer Services				\$0				\$0
	10.0000	\$261,116	\$0	\$261,116	10.0000	\$265,860	\$0	\$265,860
Office of Institutional Review Board								
P5400-105799-14001								
Administrative and Professional	1.8687	\$202,105		\$202,105	2.0000	\$235,411		\$235,411
Classified Salaries	7.0000	\$315,641		\$315,641	3.9929	\$215,441		\$215,441
Wages				\$0				\$0
Maintenance and Operation				\$0				\$0
Equipment				\$0				\$0
Travel			\$0	\$0				\$0
Computer Services			\$0	\$0			\$0	\$0
	8.8687	\$517,746	\$0	\$517,746	5.9929	\$450,852	\$0	\$450,852

INSTITUTIONAL SUPPORT		201	4-2015			2015-2016			
GENERAL INSTITUTIONAL EXPENSE									
		Salaries	Other	-		Salaries	Other		
Appropriated Items	FTE	& Wages	Expenses	Total	FTE	& Wages	Expenses	Total	
Affirmative Action Expense									
P5301-105807-14001									
Administrative and Professional				\$0				\$0	
Classified Salaries				\$0				\$0	
Wages				\$0				\$0	
Maintenance and Operation			\$16,662	\$16,662			\$14,500	\$14,500	
Equipment				\$0			,	\$0	
Travel				\$0				\$0	
Computer Services				\$0				\$0	
	0.0000	\$0	\$16,662	\$16,662	0.0000	\$0	\$14,500	\$14,500	
Office of Tech Commercialization									
H1100-113681-14001									
Administrative and Professional	0.7934	\$80,927		\$80,927	0.8992	\$73,166		\$73,166	
Classified Salaries	1.0000	\$64,053		\$64,053	1.0000	\$75,718		\$75,718	
Wages				\$0				\$0	
Maintenance and Operation				\$0				\$0	
Equipment				\$0				\$0	
Travel				\$0				\$0	
Computer Services				\$0			,	\$0	
	1.7934	\$144,980	\$0	\$144,980	1.8992	\$148,884	\$0	\$148,884	
Institutional Animal Care Program									
E5600-105823-14001									
Administrative and Professional	1.0000	\$58,719		\$58,719	1.0000	\$60,179		\$60,179	
Classified Salaries	1.8163	\$75,021		\$75,021	1.6406	\$75,912		\$75,912	
Wages				\$0				\$0	
Maintenance and Operation				\$0				\$0	
Equipment				\$0				\$0	
Travel				\$0				\$0	
Computer Services			\$0	\$0				\$0	
	2.8163	\$133,740	\$0	\$133,740	2.6406	\$136,091	\$0	\$136,091	

INSTITUTIONAL SUPPORT		201	4-2015			201		
GENERAL INSTITUTIONAL EXPENSE								
		Salaries	Other			Salaries	Other	
Appropriated Items	FTE	& Wages	Expenses	Total	FTE	& Wages	Expenses	Total
Office of the Vice President for Institutional Advancement								
U5000-105805-14001								
Administrative and Professional	9.6869	\$1,018,953		\$1,018,953	9.4161	\$1,002,770		\$1,002,770
Classified Salaries	11.9020	\$556,498		\$556,498	12.3260	\$593,794		\$593,794
Wages				\$0				\$0
Maintenance and Operation			\$39,253	\$39,253			\$43,445	\$43,445
Equipment				\$0			. ,	\$0
Travel			\$0	\$0				\$0
Computer Services				\$0				\$0
	21.5889	\$1,575,451	\$39,253	\$1,614,704	21.7421	\$1,596,564	\$43,445	\$1,640,009
Office of Communications			, ,	• • • • • • • • • • • • • • • • • • • •		7.,,	* ,	4 ., 4 ., 5 .
U5100-105793-14001								•
Administrative and Professional	4.6615	\$463,383		\$463,383	4.6838	\$502,108		\$502,108
Classified Salaries	7.9739	\$459,411		\$459,411	8.7540	\$528,653		\$528,653
Wages				\$0		,		\$0
Maintenance and Operation				\$0			\$5,503	\$5,503
Equipment				\$0			, 4-,	\$0
Travel				\$0				\$0
Computer Services				\$0				\$0
·	12.6354	\$922,794	\$0	\$922,794	13.4378	\$1,030,761	\$5,503	\$1,036,264
Institutional Marketing			**	, , ·		4.,000,	40,000	, 4.,000,20
U5200-157924-14001								
Administrative and Professional				\$0	1.0000	\$225,000		\$225,000
Classified Salaries				\$0	1.0000	\$36,999		\$36,999
Wages				\$0		400,000		\$0
Maintenance and Operation				\$0			\$38,000	\$38,000
Equipment				\$0			400,000	\$0
Travel				\$0				\$0
Computer Services			\$0	\$0				\$0
•	0.0000	\$0	\$0	\$0	2.0000	\$261,999	\$38,000	\$299,999

INSTITUTIONAL SUPPORT		201	4-2015			201	5-2016	
GENERAL INSTITUTIONAL EXPENSE								
Appropriated Items	FTE	Salaries & Wages	Other Expenses	Total	FTE	Salaries & Wages	Other Expenses	Total
International Services								
E5400-105796-14001								
Administrative and Professional	1.0000	\$135,000		\$135,000	1.0000	\$137,700		\$137,700
Classified Salaries	4.0000	\$172,526		\$172,526	4.0000	\$167,288		\$167,288
Wages				\$0				\$0
Maintenance and Operation			\$28,300	\$28,300			\$26,300	\$26,300
Equipment			, .,.	\$0			. ,	\$0
Travel			\$8,700	\$8,700			\$7,702	\$7,702
Computer Services			\$0	\$0			\$0	\$0
	5.0000	\$307,526	\$37,000	\$344,526	5.0000	\$304,988	\$34,002	\$338,990
Facility Space Plan & Real Est E5500-105810-14001		,	,	,			. ,	, ,
Administrative and Professional	1.0000	\$120,716		\$120,716	1.0000	\$124,941		\$124,941
Classified Salaries	5.0000	\$198,747		\$198,747	4.0000	\$156,965		\$156,965
Wages		•		\$0				\$0
Maintenance and Operation			\$45,586	\$45,586			\$51,630	\$51,630
Equipment				\$0				\$0
Travel			\$6,000	\$6,000				\$0
Computer Services			\$0	\$0				\$0
·	6.0000	\$319,463	\$51,586	\$371,049	5.0000	\$281,906	\$51,630	\$333,536
Office of Clinical Research R1100-158129-14001								
Administrative and Professional				\$0				\$0
Classified Salaries				\$0	1.1664	\$75,987		\$75,987
Wages				\$0				\$0
Maintenance and Operation				\$0				\$0
Equipment				\$0				\$0
Travel				\$0				\$0
Computer Services				\$0				\$0
	0.0000	\$0	\$0	\$0	1.1664	\$75,987	\$0	\$75,987

INSTITUTIONAL SUPPORT		20)14-2015		<u> </u>	20	15-2016	
GENERAL INSTITUTIONAL EXPENSE Appropriated Items	FTE	Salaries & Wages	Other Expenses	Total	FTE	Salaries & Wages	Other Expenses	Total
Miscellaneous General Expense								
14001								
Administrative Travel - P5000-120825				\$0				\$0
Consultants and Surveys - P5000-120826				\$0				\$0
Institutional Unallocated - B6610-105815			\$652,989	\$652,989				\$0
Institutional Membership Dues - P5000-120827			•	\$0				\$0
Official Publications				\$0				\$0
Student Catalogs and Brochures - E5100-120828				\$0				\$0
Maintenance and Operation - B6610-105819				\$0				\$0
	0.0000	\$0	\$652,989	\$652,989	0.0000	\$0	\$0	\$0
TOTAL - GENERAL INSTITUTIONAL EXPENSE								
Administrative and Professional	20.0105	\$2,079,803	\$0	\$2,079,803	20.9991	\$2,361,275	\$0	\$2,361,275
Classified Salaries	55.6922	\$2,366,524	\$0	\$2,366,524	54.8799	\$2,452,297	\$0	\$2,452,297
Wages, Hazardous Duty Pay, and Longevity		\$0	\$ 0	\$0		\$0	\$0	\$0
Maintenance and Operation		\$0	\$801,518	\$801,518		\$0	\$190,031	\$190,031
Equipment		\$0	\$0	\$0		\$0	\$0	\$0
Travel		\$0	\$14,700	\$14,700		\$0	\$7,702	\$7,702
Computer Services		\$0	\$0	\$0		\$0	\$0	\$0
	75.7027	\$4,446,327	\$816,218	\$5,262,545	75.8790	\$4,813,572	\$197,733	\$5,011,305
TOTAL - INSTITUTIONAL SUPPORT								
General Accounts		\$0	\$0	\$0		\$0	\$0	\$0
Administrative and Professional	61.6188	\$8,333,916	\$0	\$8,333,916	65.7826	\$9,130,226	\$0	\$9,130,226
Classified Salaries	211.0803	\$10,438,079	\$0	\$10,438,079	219.7846	\$11,549,010	\$0	\$11,549,010
Wages, Hazardous Duty Pay, and Longevity		\$47,601	\$0	\$47,601		\$27,530	\$0	\$27,530
Maintenance and Operation		\$0	\$3,240,506	\$3,240,506		\$0	\$1,415,246	\$1,415,246
Equipment		\$0	\$0	\$0		\$0	\$0	\$0
Travel	-	\$0	\$75,382	\$75,382	-	\$0	\$71,329	\$71,329
Computer Services		\$0	\$0	\$0		\$0	\$0	\$0
TOTAL INSTITUTIONAL SUPPORT	272.6991	\$ 18,819,596	\$ 3,315,888	\$22,135,484	285.5672	\$ 20,706,766	\$ 1,486,575	\$22,193,341

STUDENT SERVICES STUDENT SERVICES		20	14-2015			2015-2016				
Appropriated Items	FTE	Salaries & Wages	Other Expenses	Total	FTE	Salaries & Wages	Other Expenses	Total		
Student Services										
E5100-105748/E5104-153232/E5101-153233/E5102	-158371									
Administrative and Professional	7.0000	\$484,192		\$484,192	6.0000	\$414,633		\$414,633		
Classified Salaries	10.0000	\$388,333		\$388,333	10.2600	\$534,352		\$534,352		
Wages, Hazardous Duty Pay, and Longevity				\$0				\$0		
Maintenance and Operation			\$20,497	\$20,497			\$23,360	\$23,360		
Equipment				\$0				\$0		
Travel			\$5,200	\$5,200			\$2,574	\$2,574		
Computer Services				\$0				\$0		
TOTAL STUDENT SERVICES	17.0000	\$872,525	\$25,697	\$898,222	16.2600	\$948,985	\$25,934	\$974,919		

STAFF BENEFITS STAFF BENEFITS		201	14-2015			201	15-2016	
Appropriated Items	FTE	Salaries & Wages	Other Expenses	Total	FTE	Salaries & Wages	Other Expenses	Total
Staff Benefits B5210-14001/15001								
Old Age and Survivors Insurance (OASI) Accrued Vacation and Sick Leave			\$9,000,000	\$9,000,000 \$0			\$9,294,825	\$9,294,825 \$0
Premium Sharing			\$24,030,445	\$24,030,445			\$25,738,482	\$25,738,482
Unemployment Compensation			\$175,000	\$175,000			\$175,000	\$175,000
Workers Compensation Insurance			\$300,000	\$300,000			\$300,000	\$300,000
Longevity Pay		\$2,000,000		\$2,000,000		\$2,000,000		\$2,000,000
Retirement Contributions			\$10,656,053	\$10,656,053			\$10,536,837	\$10,536,837
TOTAL STAFF BENEFITS	,	\$2,000,000	\$44,161,498	\$46,161,498		\$2,000,000	\$46,045,144	\$48,045,144

OPERATION & MAINTENANCE OF PLANT		2014	4-2015			2015-2016			
GENERAL INSTITUTIONAL EXPENSE		Salaries	Other			Salaries	Other		
Appropriated Items	FTE	& Wages	Expenses	Total	FTE	& Wages	Expenses	Total	
Occupational Health									
B5620-105798-14001									
Administrative and Professional				\$0				\$0	
Classified Salaries				\$0		\$576		\$576	
Wages				\$0				\$0	
Maintenance and Operation			\$21,662	\$21,662			\$21,009	\$21,009	
Equipment				\$0				\$0	
Travel				\$0				\$0	
Computer Services				\$0				\$0	
·	0.0000	\$0	\$21,662	\$21,662	0.0000	\$576	\$21,009	\$21,585	
Environmental Health and Safety Office B5630-105800,151678,158196,158199/B5810-10634	5								
Administrative and Professional	1.7269	\$214,681		\$214,681	1.7262	\$227,424		\$227,424	
Classified Salaries	13.0370	\$688,274		\$688,274	15.4306	\$868,121		\$868,121	
Wages				\$0				\$0	
Maintenance and Operation			\$150,587	\$150,587			\$397,566	\$397,566	
Equipment				\$0				\$0	
Travel				\$0			\$2,000	\$2,000	
Computer Services			\$0	\$0				\$0	
•	14.7639	\$902,955	\$150,587	\$1,053,542	17.1568	\$1,095,545	\$399,566	\$1,495,111	
University Police									
B6200-105802-14001/151554/158195,158198									
Administrative and Professional	1.8613	\$214,348		\$214,348	2.8613	\$307,746		\$307,746	
Classified Salaries	61.0000	\$2,344,736		\$2,344,736	64.0000	\$2,763,028		\$2,763,028	
Wages		\$30,054		\$30,054		\$76,232		\$76,232	
Hazardous Duty Pay				\$0				\$0	
Maintenance and Operation			\$111,508	\$111,508			\$124,605	\$124,605	
Equipment			\$33,000	\$33,000				\$0	
Travel			\$8,000	\$8,000				\$0	
Computer Services				\$0				\$0	
	62.8613	\$2,589,138	\$152,508	\$2,741,646	66.8613	\$3,147,006	\$124,605	\$3,271,611	

OPERATION & MAINTENANCE OF PLANT GENERAL INSTITUTIONAL EXPENSE		201	4-2015			2015-2016			
Appropriated Items	FTE	Salaries & Wages	Other Expenses	Total	FTE	Salaries & Wages	Other Expenses	Total	
Central Receiving									
B5454-105774-14001									
Administrative and Professional				\$0				\$0	
Classified Salaries	17.0952	\$456,976		\$456,976	18.0952	\$494,846		\$494,846	
Wages				\$0				\$0	
Maintenance and Operation				\$0				\$0	
Equipment				\$0				\$0	
Travel				\$0				\$0	
Computer Services				\$0				\$0	
	17.0952	\$456,976	\$0	\$456,976	18.0952	\$494,846	\$0	\$494,846	
TOTAL - GENERAL INSTITUTIONAL EXPENSE									
Administrative and Professional	3.5882	\$429,029	\$0	\$429,029	4.5875	\$535,170	\$0	\$535,170	
Classified Salaries	91.1322	\$3,489,986	\$0	\$3,489,986	97.5258	\$4,126,571	\$0	\$4,126,571	
Wages, Hazardous Duty Pay, and Longevity		\$30,054	\$0	\$30,054		\$76,232	\$0	\$76,232	
Maintenance and Operation		\$0	\$283,757	\$283,757		\$0	\$543,180	\$543,180	
Equipment		\$0	\$33,000	\$33,000		\$ 0	\$0	\$0	
Travel		\$0	\$8,000	\$8,000		\$0	\$2,000	\$2,000	
Computer Services		\$0	\$0	\$0		\$0	\$0	\$0	
	94.7204	\$3,949,069	\$324,757	\$4,273,826	102.1133	\$4,737,973	\$545,180	\$5,283,153	

Salaries Other Appropriated Items FTE & Wages Expenses Total FTE & Wages Expenses Expenses Total FTE & Wages Expenses Expe	Total			
Appropriated Items FTE & Wages Expenses Total FTE & Wages Expenses Facilities Management B5800-106343-14001/151556-151560/158194,158197 Administrative and Professional 2.0000 \$251,400 \$251,400 1.0000 \$74,304 Classified Salaries 20.0000 \$722,391 \$722,391 26.5000 \$917,926 \$0 Wages \$0 Maintenance and Operation \$765,052 \$765,052 \$0 Equipment \$0 Travel \$0 \$7,700 \$7,700 \$7,700 Computer Services \$0 \$22,0000 \$973,791 \$772,752 \$1,746,543 27.5000 \$992,230 \$231,694	Total			
B5800-106343-14001/151556-151560/158194,158197 Administrative and Professional 2.0000 \$251,400 \$251,400 1.0000 \$74,304 Classified Salaries 20.0000 \$722,391 \$722,391 26.5000 \$917,926 Wages \$0 Maintenance and Operation \$765,052 \$765,052 \$228,844 Equipment \$0 Travel \$7,700 \$7,700 \$7,700 Computer Services \$0 \$22.0000 \$973,791 \$772,752 \$1,746,543 27.5000 \$992,230 \$231,694	IOIAI			
Administrative and Professional 2.0000 \$251,400 \$251,400 1.0000 \$74,304 Classified Salaries 20.0000 \$722,391 \$722,391 26.5000 \$917,926 \$728,844 \$765,052 \$765,052 \$228,844 Equipment \$0 \$7,700 \$7,700 \$2,850 \$220,000 \$973,791 \$772,752 \$1,746,543 27.5000 \$992,230 \$231,694				
Classified Salaries 20.0000 \$722,391 \$722,391 26.5000 \$917,926 Wages \$0 Maintenance and Operation \$765,052 \$765,052 \$228,844 Equipment \$0 Travel \$7,700 \$7,700 \$2,850 Computer Services \$0 22.0000 \$973,791 \$772,752 \$1,746,543 27.5000 \$992,230 \$231,694				
Wages \$0 Maintenance and Operation \$765,052 \$765,052 \$228,844 Equipment \$0 Travel \$7,700 \$7,700 \$2,850 Computer Services \$0 22.0000 \$973,791 \$772,752 \$1,746,543 27.5000 \$992,230 \$231,694	\$74,304			
Maintenance and Operation \$765,052 \$228,844 Equipment \$0 Travel \$7,700 \$7,700 \$2,850 Computer Services \$0 22.0000 \$973,791 \$772,752 \$1,746,543 27.5000 \$992,230 \$231,694	\$917,926			
Equipment \$0 Travel \$7,700 \$7,700 \$2,850 Computer Services \$0 22.0000 \$973,791 \$772,752 \$1,746,543 27.5000 \$992,230 \$231,694	\$0			
Equipment \$0 Travel \$7,700 \$7,700 \$2,850 Computer Services \$0 22.0000 \$973,791 \$772,752 \$1,746,543 27.5000 \$992,230 \$231,694	\$228,844			
Travel \$7,700 \$7,700 \$2,850 Computer Services \$0 22.0000 \$973,791 \$772,752 \$1,746,543 27.5000 \$992,230 \$231,694	\$0			
Computer Services \$0 22.0000 \$973,791 \$772,752 \$1,746,543 27.5000 \$992,230 \$231,694	\$2,850			
22.0000 \$973,791 \$772,752 \$1,746,543 27.5000 \$992,230 \$231,694	\$0			
	\$1,223,924			
B5870-116775-14001	ψ1,220,024			
Administrative and Professional 1.0000 \$84,528 \$84,528 1.0000 \$87,063	\$87,063			
Classified Salaries 2.0000 \$73,523 \$73,523 2.0000 \$74,994	\$74,994			
Wages \$0	\$0			
Maintenance and Operation \$0 \$4,742	\$4,742			
Equipment \$0	\$0			
Travel \$0	\$0			
Computer Services \$0 \$0	\$0			
3.0000 \$158,051 \$0 \$158,051 3.0000 \$162,057 \$4,742	\$166,799			
Building Maintenance	Ψ.00,700			
14001-B5820-106346/156194/ B5821-106348	4,			
Administrative and Professional 6.0000 \$456,605 \$456,605 6.0000 \$491,102	\$491,102			
Classified Salaries 45.0000 \$1,734,924 \$1,734,924 47.0000 \$1,970,867	\$1,970,867			
Wages \$0	\$0			
Maintenance and Operation \$38,726 \$38,726 \$350,352	\$350,352			
Equipment \$0	\$00,002			
Travel \$6,413 \$6,413 \$2,500	\$2,500			
Computer Services \$0	\$2,500 \$0			
51.0000 \$2,191,529 \$45,139 \$2,236,668 53.0000 \$2,461,969 \$352,852	\$2,814,821			

OPERATION & MAINTENANCE OF PLANT FACILITIES MANAGEMENT SERVICES		201	4-2015			201	15-2016			
Appropriated Items	FTE	Salaries	Other	Total	ETE	Salaries	Other	Takal		
Appropriated items		& Wages	Expenses	Iotai	FTE	& Wages	Expenses	Total		
Grounds Maintenance										
B5830-106350-14001										
Administrative and Professional	1.0000	\$67.632		\$67,632	1.0000	\$70.365		\$70,365		
Classified Salaries	10.0000	\$275,705		\$275,705	11.0000	\$300,783		\$300,783		
Wages		4 =: 2, : 22		\$0		V		\$0		
Maintenance and Operation			\$22,925	\$22,925			\$41.084	\$41,084		
Equipment			,	\$0			\$11,00	\$0		
Travel			\$2,353	\$2,353			\$74	\$74		
Computer Services			42,000	\$0			Ψ, ,	\$0		
,	11.0000	\$343,337	\$25,278	\$368,615	12.0000	\$371,148	\$41,158	\$412,306		
Custodial Services		40.0,00.	440,2.0	4000,010	12.0000	40, 1,110	Ψ11,100	\$112,000		
B5840-106352-14001/155357/158232										
Administrative and Professional	1.0000	\$71,400		\$71,400	1.0000	\$75,042	•	\$75,042		
Classified Salaries	80.0000	\$1,794,642		\$1,794,642	82.5000	\$2,050,820		\$2,050,820		
Wages	00.000	ψ1,7 G 1,G 1 <u>L</u>		\$0	02.0000	ΨΕ,000,020		\$0		
Maintenance and Operation			\$673.425	\$673,425			\$725,622	\$725,622		
Equipment			4 0.0, 120	\$0		-	Ψ1 Ε0,022	\$0		
Travel			\$364	\$364				\$0		
Computer Services			Ψ00-1	\$0				\$0		
	81.0000	\$1,866,042	\$673,789	\$2,539,831	83.5000	\$2,125,862	\$725,622	\$2,851,484		
Utilities	01.0000	Ψ1,000,042	ψο/ο,/οσ	φε,505,051	65.5000	φε, 123,002	Ψ123,022	φ2,001,404		
B5850-106354-14001										
Administrative and Professional	1.0000	\$81,600		\$81,600	1.0000	\$85,729		\$85,729		
Classified Salaries	35.0000	\$1,272,575		\$1,272,575	35.0000	\$1,316,358		\$1,316,358		
Wages	33.0000	Ψ1,272,373		\$1,272,373	33.0000	\$1,310,330		\$1,310,336 \$0		
Maintenance and Operation			\$121,146	\$121,146			\$99,447	\$99,447		
Equipment			Ψ121,170	\$121,146			φ υυ, ++ /	\$99,447 \$0		
Travel				\$0 \$0				•		
Computer Services				\$0 \$0				\$0 \$0		
Computer Cervices	36.0000	\$1,354,175	\$121,146	*******	36.0000	¢1 400 007	**************************************			
	30.0000	φ1,334,175	Φ1∠1,140	\$1,475,321	00000	\$1,402,087	\$99,447	\$1,501,534		


OPERATION & MAINTENANCE OF PLANT		201	4-2015			201	5-2016	
FACILITIES MANAGEMENT SERVICES Appropriated Items	FTE	Salaries & Wages	Other Expenses	Total	FTE	Salaries & Wages	Other Expenses	Total
TOTAL FACILITIES MANAGEMENT SERVICES								
Administrative and Professional	12.0000	\$1,013,165	\$0	\$1,013,165	11.0000	\$883,605	\$0	\$883,605
Classified Salaries	192.0000	\$5,873,760	\$0	\$5,873,760	204.0000	\$6,631,748	\$0	\$6,631,748
Wages, Hazardous Duty Pay, and Longevity		\$0	\$0	\$0		\$0	\$0	\$0
Maintenance and Operation		\$0	\$1,621,274	\$1,621,274		\$0	\$1,450,091	\$1,450,091
Equipment		\$0	\$0	\$0		\$0	\$0	\$0
Travel		\$0	\$16,830	\$16,830		\$0	\$5,424	\$5,424
Computer Services		\$0	\$0	\$0		\$0	\$0	\$0
	204.0000	\$6,886,925	\$1,638,104	\$8,525,029	215.0000	\$7,515,353	\$1,455,515	\$8,970,868

OPERATION & MAINTENANCE OF PLANT PURCHASED UTILITIES		20	14-2015		2015-2016			
Appropriated Items	FTE	Salaries & Wages	Other Expenses	Total	FTE	Salaries & Wages	Other Expenses	Total
Purchased Utilities								
B5880-106356-14001								
Administrative and Professional				\$0				\$0
Classified Salaries				\$0				\$0
Wages				\$0				\$0
Maintenance and Operation				\$0				\$0
Equipment				\$0				\$0
Travel				\$0				\$0
Computer Services				\$0				\$0
Purchased Utilities			\$14,812	\$14,812				\$0
TOTAL PURCHASED UTILITIES	0.0000	\$0	\$14,812	\$14,812	0.0000	\$0	\$0	\$0

OPERATION & MAINTENANCE OF PLANT SPECIAL ITEMS - TUITION REVENUE BONDS		201	4-2015	_		2015-2016				
Appropriated Items	FTE	Salaries & Wages	Other Expenses	Total	FTE	Salaries & Wages	Other Expenses	Total		
Tuition Revenue Bonds Z9001-106378-14001/ B5002-105725 Other Debt			\$9,707,055	\$9,707,055			\$9,704,120	\$9,704,120		
Z9001-106378-14001				\$0				\$0		
	0.0000	\$0	\$9,707,055	\$9,707,055	0.0000	\$0	\$9,704,120	\$9,704,120		
General Account	0.0000	\$0	\$9,707,055	\$9,707,055	0.0000	\$0	\$9,704,120	\$9,704,120		
		•	\$9,707,055			•		\$9,704,120		
Administrative and Professional	15.5882	\$1,442,194	\$0	\$1,442,194	15.5875	\$1,418,775	\$0	\$1,418,775		
Classified Salaries	283.1322	\$9,363,746	\$0	\$9,363,746	301.5258	\$10,758,319	\$0	\$10,758,319		
Wages, Hazardous Duty Pay, and Longevity	0.0000	\$30,054	\$0	\$30,054	0.0000	\$76,232	\$0	\$76,232		
Maintenance and Operation	0.0000	\$0	\$1,905,031	\$1,905,031	0.0000	\$0	\$1,993,271	\$1,993,271		
Equipment	0.0000	\$0	\$33,000	\$33,000	0.0000	\$0	\$0	\$0		
Travel	0.0000	\$0	\$24,830	\$24,830	0.0000	\$0	\$7,424	\$7,424		
Computer Services	0.0000	\$0	\$0	\$0	0.0000	\$0	\$0	\$0		
Purchased Utilities	0.0000	\$0	\$14,812	\$14,812	0.0000	\$0	\$0	\$0		
TOTAL OPERATION & MAINTENANCE OF PLANT	298.7204	\$10,835,994	\$11,684,728	\$22,520,722	317.1133	\$12,253,326	\$11,704,815	\$23,958,141		

SCHOLARSHIPS & FELLOWSHIPS SCHOLARSHIPS		201	4- <u>2015</u>		- "	201	5-2016	
Appropriated Items	FTE	Salaries & Wages	Other Expenses	Total	FTE	Salaries & Wages	Other Expenses	Total
Scholarships								
Z9050-106363/106364/106365-14001								
Administrative and Professional								
Classified Salaries								
Wages								
Maintenance and Operation								
Equipment								
Travel								
Computer Services								*;
Scholarships			\$1,125,000	\$1,125,000			\$1,125,000	\$1,125,000
		\$0	\$1,125,000	\$1,125,000		\$0	\$1,125,000	\$1,125,000

		2014	-2015			2015-2016			
Appropriated Items	FTE	Salaries & Wages	Other Expenses	Total	FTE	Salaries & Wages	Other Expenses	Total	
TOTAL EDUCATIONAL & GENERAL BUDGETED EX	PENDITURES								
Faculty Salaries	407.6240	\$50,893,434	\$0	\$50,893,434	381.6002	\$49,394,548	\$0	\$49,394,548	
Teaching Assistants	32.6526	\$1,334,673	\$0	\$1,334,673	35.7678	\$1,566,156	\$0	\$1,566,156	
Administrative and Professional	208.8405	\$25,707,352	\$0	\$25,707,352	194.4103	\$24,075,354	\$0	\$24,075,354	
Classified Salaries	1,254.2429	\$51,831,941	\$0	\$51,831,941	1,230.6717	\$55,928,779	\$0	\$55,928,779	
Wages, Hazardous Duty Pay, and Longevity	-	\$2,514,095	\$0	\$2,514,095	-	\$2,780,036	\$0	\$2,780,036	
Staff Benefits (excluding Longevity)	-	\$0	\$44,161,498	\$44,161,498	-	\$0	\$46,045,144	\$46,045,144	
Maintenance and Operation	•	\$0	\$21,479,241	\$21,479,241	•	\$0	\$14,151,694	\$14,151,694	
Equipment	-	\$0	\$90,732	\$90,732	-	\$0	\$259,205	\$259,205	
Computer Services	-	\$0	\$0	\$0	•	\$0	\$0	\$0	
Unallocated	•	\$0	\$0	\$ 0	-	\$0	\$0	\$0	
Special Projects	-	\$0	\$0	\$0	•	\$0	\$0	\$0	
Travel	-	\$0	\$712,769	\$712,769	•	\$0	\$383,116	\$383,116	
Purchased Utilities	- '	\$0	\$916,647	\$916,647	•	\$0	\$180,240	\$180,240	
Scholarships	-	\$0	\$1,125,000	\$1,125,000	-	\$0	\$1,125,000	\$1,125,000	
Library Books, Serials and Bindings	•	\$0	\$0	\$0	-	\$0	\$0	\$0	
General Account/Sub-Grants/TRB's/Other Debt		\$0	\$9,707,055	\$9,707,055	·	\$0	\$9,704,120	\$9,704,120	
	1,903.3600	\$132,281,495	\$78,192,942	\$210,474,437	1,842.4500	\$133,744,873	\$71,848,519	\$205,593,392	



THE UNIVERSITY OF TEXAS HEALTH SCIENCE CENTER AT SAN ANTONIO SERVICE DEPARTMENTS BUDGET SUMMARY FISCAL YEAR 2015-2016

				Transfer	s In (out)			
Department	Fund 21001 Project ID	Estimated Income	Budgeted Expenses	Debt Service	Other	Excess Income	Beginning Balance	Ending Balance
Medical School								
Basic Sciences Departments								
Biochemistry	G1200-154039	\$0	\$8,029			(\$8,029)	\$53,059	\$45,030
Histology & Core Electron Micro.	G1501-106593	\$130,072	\$173,618			(\$43,546)	\$43,546	\$0
SACI Pathology Shared Resources	G1502-106594	\$67,382	\$55,141			\$12,241	\$92,352	\$104,593
Department of Pathology	G1503-106595	\$3,356	\$7,830			(\$4,474)	\$32,317	\$27,843
Molecular Lab	G1505-106597	\$17,710	\$5,548			\$12,162	\$30,301	\$42,463
Department of Pathology	G1506-106598	\$42,254	\$84,911			(\$42,657)	\$42,657	\$0
Molecular Medicine	G2200-106624	\$0	\$0			\$0	\$3,823	\$3,823
Clinical Departments								
Medicine- Cardiology	M1501-150486	\$0	\$0			\$0	\$54	\$54
Ophthalmology	M1800-154766	\$0	\$37,011			(\$37,011)	\$322,330	\$285,319
Psychiatry Biostats Core	M2300-157431	\$724,158	\$539,641			\$184,517	(\$184,517)	\$0
Radiology	M24xx	\$0	\$0			\$0	\$335	\$335
General Surgery	M25xx	\$41,287	\$41,287			\$0	\$0	\$0
Greehey CCRI	M2600	\$218,558	\$217,691			\$867	\$373,565	\$374,432
Research Imaging Center	M4602-106625	\$691,031	\$674,294			\$16,737	(\$1,132,112)	(\$1,115,375)
Dental School								
Electron Microscopy Facility	D1801-106600	\$0	\$0			\$0	\$7,020	\$7,020
Dental Outpatient Clinic	D2300-106613	\$1,373,744	\$1,114,793			\$258,951	\$1,058,636	\$1,317,587
Dental Implant - Revolving	D2301-106614	\$62,738	\$62,738			\$0	\$300,607	\$300,607
Dental Clinical Research Facility	D2302-106615	\$0	\$992			(\$992)	\$25,054	\$24,062
Dental Instrument Leasing	D2303-106616	\$1,105,165	\$1,085,797			\$19,368	\$400,235	\$419,603
Infection Control Program	D2304-106617	\$1,194,266	\$691,495			\$502,771	\$1,664,419	\$2,167,190
Department of Dental Hygiene	A1900-116928	\$52,545	\$26,950			\$25,595	\$69,007	\$94,602
Research-Institutional Cores								
Optical Imaging Facility	R1201-131526	\$80,000	\$161,507		\$90,000	\$8,493	\$10,243	\$18,736
Mass Spectrometry	R1202-127486	\$160,000	\$318,505		\$125,000	(\$33,505)	\$98,075	\$64,570
Flow Cytometry Core Facility	R1203-127487	\$123,000	\$240,244		\$90,000	(\$27,244)	\$33,595	\$6,351
Macromolecular Interactions	R1204-127488	\$96,000	\$173,584		\$82,000	\$4,416	(\$20,912)	(\$16,496)
Genomics Research Core	R1205-131527	\$120,000	\$201,210		\$75,000	(\$6,210)	(\$17,733)	(\$23,943)
NMR Core Facility	R1206-131529	\$36,000	\$110,934		\$77,000	\$2,066	(\$18,186)	(\$16,120)
Microarray	R1207-152726	\$120,000	\$126,948		\$9,000	\$2,052	\$28,518	\$30,570
X-Ray Crystallographic Core	R1208-131528	\$30,000	\$100,541		\$75,000	\$4,459	\$10,518	\$14,977
Advanced DNA Technologies	R1209-127489	\$46,002	\$30,065			\$15,937	(\$18,040)	(\$2,103)
MicroCT Core Laboratory	R1211-131530	\$34,560	\$70,754		\$45,000	\$8,806	(\$10,715)	(\$1,909)

THE UNIVERSITY OF TEXAS HEALTH SCIENCE CENTER AT SAN ANTONIO SERVICE DEPARTMENTS BUDGET SUMMARY FISCAL YEAR 2015-2016

				Transfer	s In (out)			
Department	Fund 21001 Project ID	Estimated Income	Budgeted Expenses	Debt Service	Other	Excess Income	Beginning Balance	Ending Balance
Organized Activity								
Laboratory Animal Services	B6400-106602	\$3,301,167	\$3,326,935			(\$25,768)	\$880,647	\$854,879
Library	T6100-106618	\$50,000	\$50,000			\$0	\$31,307	\$31,307
Circuit Library Health Information Network	T6100-106619	\$20,224	\$12,080			\$8,144	\$47,641	\$55,785
Student Microscope Rental	T5601-106610	\$28,048	\$27,326			\$722	\$11,943	\$12,665
Educational Media Resources	T5500-106607	\$293,646	\$351,420			(\$57,774)	\$206,585	\$148,811
Print Shop Services	T5501	\$1,440,324	\$1,427,463			\$12,861	\$226,660	\$239,521
Teaching Facilities Support Services	T5600	\$402,950	\$485,731			(\$82,781)	\$14,044	(\$68,737)
Department of Integrated Mgt Info Systems	T5700-118726	\$91,900	\$83,159			\$8,741	\$209,006	\$217,747
Web Initiatives	T5800-154460	\$349,740	\$392,933			(\$43,193)	\$170,571	\$127,378
Systems Integration	T5900-157332	\$194,903	\$194,397			\$506	\$4,466	\$4,972
Systems and Network Operations	T6600-125160	\$1,225,383	\$1,418,981			(\$193,598)	\$227,750	\$34,152
Information Management Client Support	T6700-125161	\$964,025	\$1,198,240			(\$234,215)	\$87,052	(\$147,163)
Project Management Office	T6800-151447	\$0	\$88,400			(\$88,400)	\$219,109	\$130,709
Online & Blended Learning	T5400-154493	\$2,000	\$13,130			(\$11,130)	\$31,613	\$20,483
Information Security & Assurance	T6400-125163	\$113,000	\$112,500			\$500	(\$119)	\$381
Technology Solutions Group	T7000-155660	\$0	\$112,000			(\$112,000)	\$513,107 [°]	\$401,107
Infrastructure Solutions	T7100-155654	\$936,000	\$995,935			(\$59,935)	(\$360,000)	(\$419,935)
Institutional Support								
General Stores - Linen Services	B5450-119881	\$132,316	\$132,316			\$0	\$49.982	\$49,982
General Stores	B5451-106568	\$1,239,455	\$1,239,455			\$0	\$261,234	\$261,234
Mail Room Services	B5459-106570	\$500,567	\$500,567			\$0	\$166,493	\$166,493
Operation & Maintenance of Plant								
Physical Plant Services	B5801	\$17,422,552	\$17,431,189			(\$8,637)	\$5,985,119	\$5,976,482
Environmental Health & Safety	B5630-155887	\$102,978	\$102,978			\$0	\$0.00	\$0.00
Department of Central Energy	B5860-117913	\$1,000,000	\$493,991			\$506,009	\$1,701,975	\$2,207,984
Central Energy Plant	B5860-106622	\$6,300,000	\$4,973,576			\$1,326,424	\$3,576,000	\$4,902,424
SERVICE DEPARTMENTS AND REVOLVING FUNDS	S							
TOTAL		\$42,681,006	\$41,526,760	\$0	\$668,000	\$1,822,246	\$17,560,236	\$19,382,482



THE UNIVERSITY OF TEXAS HEALTH SCIENCE CENTER AT SAN ANTONIO DESIGNATED FUNDS BUDGET SUMMARY FISCAL YEAR 2015-2016

Department					Transfers	In (out)			
Difer Designated Funds Medical School Coffice of the Dean M100x \$1,782,777 \$1,098,927 \$239,611 \$444,239 \$4,408,877 \$4,853,116 Basic Sciences Departments Cellular and Structural Biology G1100 \$869,272 \$868,372 \$300,000 \$300,900 \$2,247,947 \$2,548,847 Blochemistry G1200 \$150,0000 \$79,896 \$20,157 \$30,261 \$662,705 \$752,966 Microbiology G1300 \$68,994 \$2,936,171 \$3,413,811 \$544,594 \$562,575 \$1,107,551 Molecular Medicine G1400 \$66,000 \$80,882 \$14,882 \$0 \$354,188 \$354,188 Pathology G1500 \$192,742 \$192,280 \$442 \$296,617 \$266,479 Pharmacology G1500 \$192,742 \$192,280 \$442 \$296,617 \$266,479 Pharmacology G1500 \$192,742 \$192,280 \$446,001 \$135,000 \$13,999 \$607,106 \$821,105 \$449,299 \$44			Estimated	Budgeted	Debt		Excess	Beginning	\$4,853,116 \$2,548,847 \$752,966 \$1,107,551 \$354,188 \$266,479 \$621,105 \$897,832 \$1,731 \$102,198 \$114,745
Medical School	Department	Dept ID	Income	Expenses	Service	Other	Income	Balance	Balance
Medical School	Other Designated Funds								
Millog of the Dean MIDOX \$1,782,777 \$1,098,927 \$1,098,927 \$2,396,111 \$444,239 \$4,408,877 \$4,853,116 \$1,852,116 \$1									
Basic Sciences Departments Cellular and Structural Biology G1100 S869_272 S868,372 S868,372 S300,000 S300,900 S2_247,947 S2_548,847 Biochemistry G1200 S150,000 S79,896 S20_157 S90,261 S662_705 S752_966 Microbiology G1300 S66,954 S2_936,171 S3_413_811 S544,594 S66_957 S1_107,551 Molecular Medicine G1400 S86,000 S80,892 S14_882 S0 S354,188 Pathology G1500 S192,742 S192,280 S462 S266,017 S266_479 Pharmacology G1600 S125_000 S44,001 S135,000 S135,000 S136,860 S1_214,692 S897,832 Cilicial Departments Anesthesiology M1100 S0 S0 S0 S0 S1_6166 S102_198 Radiation Oncology M1400 S20_000 S175_286 S44,704 S80_041 S114,745 Medicine M15xx S248_173 S24_199 S96,800 S102_774 S168_968 S27_71,740 Neurology M1510 S75_000 S4,755 S0,000 S102_000 S112_535 S6,976 S110_519 Peldiatrics M1800 S55_120 S144_027 S0,000 S115_286 S100_000 S112_535 S6,976 S119_511 S13,992 S62_971 Ophthalmology M1900 S4,162 S38,807 S13_500 S13_500 S13_500 S13_500 S13_500 S13_500 S13_500 S13_500 S11_5256 S77_045 S60,937) S23_308 Peldiatrics M1900 S55_120 S144_027 S50_000 S112_535 S6,976 S119_511 S62_289 Payrinalmology M1900 S54_162 S38_807 S13_500 S13_		M100x	\$1 782 777	\$1,098,927		(\$230 611)	\$444 230	\$4.408.877	\$4.853.116
Cellular and Structural Biology	- · · · · · · · · · · · · · · · · · · ·		Ψ1,102,111	Ψ1,000,021		(ψ200,011)	φ+++,203	Ψ4,400,077	ψ4,033,110
Biochemistry		G1100	\$869 272	\$868 372		\$300,000	\$300.900	\$2 247 047	\$2.548.847
Microbiology G1300 \$66,954 \$2,936,171 \$3,413,811 \$544,594 \$562,957 \$1,107,551 Molecular Medicine G1400 \$66,000 \$80,882 \$14,882 \$0 \$3354,188 \$334,188 \$334,188 \$334,188 \$334,188 \$334,188 \$334,188 \$334,188 \$334,188 \$346,200 \$266,479 <	•								
Molecular Medicine G1400 \$66,000 \$80,882 \$14,882 \$0 \$354,188 \$354,188 Pathology G1500 \$192,742 \$192,280 \$46,2 \$266,017 \$266,479 Physiology G1500 \$125,000 \$246,001 \$135,000 \$13,999 \$607,106 \$621,105 Physiology G1700 \$0 \$316,860 \$135,000 \$13,999 \$607,106 \$621,105 Physiology G1700 \$0 \$316,860 \$135,000 \$12,14,692 \$897,832 Clinical Departments Total Control \$0 \$0 \$0 \$17,731 \$1,731 \$1,731 \$11,731 <td>Microbiology</td> <td></td> <td></td> <td></td> <td></td> <td></td> <td></td> <td>· · · · · · · · · · · · · · · · · · ·</td> <td></td>	Microbiology							· · · · · · · · · · · · · · · · · · ·	
Pathology	3 ,		• • •						
Pharmacology	Pathology					\$11,00 L		· ·	
Physiology Clinical Departments	•	G1600	• •			\$135,000	•		
Clinical Departments	Physiology			• •		Ψ100,000		•	
Anesthesiology M1100 \$0 \$0 \$0 \$0 \$1,731 \$1,731 \$1,731 \$Family and Community Medicine M1300 \$0 \$0 \$0 \$0 \$102,198 \$102,198 \$102,198 Radiation Oncology M1400 \$210,000 \$175,296 \$34,704 \$80,041 \$114,745 Medicine M15xx \$248,173 \$242,199 \$96,800 \$102,774 \$188,966 \$271,740 Neurology M1500 \$75,000 \$4,755 \$70,000 \$38,907 \$115,336 \$76,429 Otsletrics and Gynecology M1600 \$55,120 \$144,027 \$50,000 \$38,907 \$115,336 \$76,429 Otsletrics and Gynecology M1700 \$4,213 \$45,144 \$80,040 \$112,535 \$6,976 \$1115,336 \$76,429 Otsletrics and Gynecology M1700 \$4,213 \$45,144 \$80,000 \$112,535 \$6,976 \$1115,336 \$76,429 Otsletrics and Gynecology M1800 \$25,000 \$12,465 \$100,000 \$112,535 \$6,976 \$1115,316 \$76,429 Otsletrics and Gynecology M1800 \$25,000 \$12,465 \$100,000 \$112,535 \$6,976 \$1115,111 Pediatrics M1900 \$4,162 \$38,807 \$80,000 \$112,535 \$6,976 \$1115,111 Pediatrics M2100 \$0 \$3,500 \$3,500 \$3,500 \$13,592 \$10,092 Orthopaedics M2201 \$176,833 \$30,900 \$14,624 \$38,807 \$115,260 \$34,645 \$10,000 \$13,592 \$10,092 Orthopaedics M2201 \$176,833 \$30,900 \$14,524 \$34,544 Radiology M230x \$11,758 \$92,738 \$115,260 \$34,280 \$780,254 \$814,534 Radiology M2506 \$0 \$84,076 \$80,000 \$64,076 \$104,811 \$100,735 Neurosurgery M250x \$0 \$84,076 \$80,000 \$328,074 \$243,235 \$110,0735 Neurosurgery M250x \$0 \$89,873 \$22,716 \$80,000 \$328,074 \$243,235 \$571,309 Greehey Children's Cancer Research Institute M2509 \$89,873 \$22,716 \$80,000 \$328,074 \$243,235 \$571,309 Greehey Children's Cancer Research Institute M2509 \$89,873 \$22,716 \$80,000 \$328,074 \$243,235 \$571,309 Greehey Children's Cancer Research Institute M2500 \$258,836 \$270,981 \$80,4200 \$328,074 \$243,235 \$571,309 Greehey Children's Cancer Research Institute M2500 \$39,756 \$258,592 \$111,964 \$263,149 \$375,113 \$209,628 \$804,200 \$310,000 \$74,677 \$25,323 \$47,912 \$73,235 \$214,773 \$209,628 \$214,773 \$209,628 \$214,773 \$209,628 \$214,773 \$209,628 \$214,773 \$209,628 \$214,773 \$209,628 \$214,773 \$209,628 \$214,773 \$209,628 \$214,773 \$209,628 \$214,773 \$209,628 \$214,773 \$209,628 \$214,773 \$209,628 \$214,773 \$209,628 \$214,773 \$209,628 \$214,773 \$209,628 \$214,773 \$209,	Clinical Departments		¥-	********			(40.10,000)	Ψ1,214,002	Ψ007,00 <u>L</u>
Family and Community Medicine M1300 \$0 \$0 \$102,198 \$102,198 Radiation Oncology M1400 \$210,000 \$175,296 \$34,704 \$80,041 \$114,745 Medicine M15xx \$248,173 \$242,199 \$96,800 \$102,774 \$168,966 \$271,740 Neurology M1510 \$75,000 \$4,755 \$50,000 \$30,927 \$23,308 Obstetrics and Gynecology M1600 \$55,120 \$144,027 \$50,000 \$38,907 \$115,336 \$76,429 Obtaryngology M1700 \$42,13 \$45,144 \$60,931 \$103,902 \$62,971 Ophthalmology M1800 \$25,000 \$12,465 \$100,000 \$112,535 \$6,976 \$119,511 Pediatrics M1900 \$4,162 \$38,807 \$3,500 \$3145,983 \$119,511 Pediatrics M201 \$176,883 \$30,900 \$145,983 \$117,523 \$28,460 Psychiatry M23xx \$117,58 \$92,738 \$115,260 \$34,280 \$780,254	•	M1100	\$0	\$0			\$0	\$1.731	\$1.731
Radiation Oncology M1400 \$210,000 \$175,296 \$34,704 \$80,041 \$114,745 Medicine M15xx \$248,173 \$242,199 \$96,800 \$102,774 \$168,966 \$271,740 Neurology M1510 \$75,000 \$4,755 \$50,000 \$39,907 \$115,336 \$76,429 Obstetrics and Gynecology M1600 \$55,120 \$144,027 \$50,000 \$38,907 \$115,336 \$76,429 Otolaryngology M1700 \$4,213 \$45,144 \$50,000 \$112,535 \$6,976 \$119,511 Pediatrics M1900 \$4,162 \$38,807 \$346,645 \$790,643 \$82,288 Rehabilitation Medicine M2100 \$0 \$5,500 \$3,500 \$13,592 \$10,092 Orthopaedics M2201 \$176,883 \$30,900 \$145,983 \$117,523 \$28,460 Psychiatry M23xx \$11,758 \$92,738 \$115,260 \$34,280 \$780,254 \$814,534 Radiology M2400 \$54,912 \$66,822	Family and Community Medicine	M1300							
Medicine M15xx \$248,173 \$242,199 \$96,800 \$102,774 \$168,966 \$271,740 Neurology M1510 \$75,000 \$4,755 \$70,245 (\$46,937) \$23,308 Obstetrics and Gynecology M1600 \$55,120 \$144,027 \$50,000 (\$38,907) \$115,336 \$76,429 Otolaryngology M1700 \$4,213 \$45,144 \$50,000 (\$40,931) \$103,902 \$62,971 Ophthalmology M1800 \$25,000 \$12,465 \$100,000 \$112,535 \$6,976 \$119,511 Pediatrics M1900 \$4,162 \$38,807 \$35,500 \$31,500 \$31,502 \$10,092 Orhopaedics M2100 \$0 \$3,500 \$145,983 \$115,260 \$34,280 \$780,254 \$814,534 Radiology M200 \$54,912 \$56,822 \$115,260 \$34,280 \$780,254 \$814,534 Radiology M250x \$0 \$84,076 \$80,000 \$4,076 \$104,811 \$100,735 Surgery	Radiation Oncology	M1400	\$210,000	\$175.296			* -		, ,
Neurology M1510 \$75,000 \$4,755 \$70,245 (\$46,937) \$23,308 Obstetrics and Gynecology M1600 \$55,120 \$144,027 \$50,000 (\$38,907) \$115,336 \$76,429 Otolaryngology M1700 \$4,213 \$45,144 (\$40,931) \$103,092 \$62,971 Ophthalmology M1800 \$25,000 \$12,465 \$100,000 \$112,535 \$6,976 \$119,511 Pediatrics M1900 \$4,162 \$38,807 (\$34,645) (\$790,643) (\$825,288) Rehabilitation Medicine M2100 \$0 \$3,500 \$33,500 \$115,523 \$10,092 Orthopaedics M2201 \$176,883 \$30,900 \$145,983 \$117,523 \$28,460 Psychiatry M23xx \$11,758 \$92,738 \$115,260 \$34,280 \$780,254 \$814,534 Radiology M2400 \$54,912 \$56,822 (\$1,910) \$175,635 \$173,725 Surgery M250x \$0 \$84,076 \$80,000 \$4,076		M15xx	• •			\$96,800			
Obstetrics and Gynecology M1600 \$55,120 \$144,027 \$50,000 (\$38,907) \$115,336 \$76,429 Otolaryngology M1700 \$42,13 \$45,144 (\$40,931) \$103,902 \$62,971 Ophthalmology M1800 \$25,000 \$12,465 \$100,000 \$112,535 \$6,976 \$119,511 Pediatrics M1900 \$4,162 \$38,807 (\$34,645) (\$790,643) (\$825,288) Rehabilitation Medicine M2100 \$0 \$3,500 (\$3,500) \$13,592 \$10,092 Orthopaedics M2201 \$176,883 \$30,900 \$145,983 (\$117,523) \$28,460 Psychiatry M23xx \$11,758 \$92,738 \$115,260 \$34,280 \$780,254 \$814,534 Radiology M2400 \$54,912 \$56,822 (\$1,910) \$175,635 \$173,725 Surgery M250x \$0 \$84,076 \$80,000 (\$4,076) \$104,811 \$100,735 Neurosurgery M2506 \$0 \$21,961 \$21,961	Neurology	M1510	· · · · · ·	, ,		400,000			
Otolaryngology M1700 \$4,213 \$45,144 (\$40,931) \$103,902 \$62,971 Ophthalmology M1800 \$25,000 \$12,465 \$100,000 \$112,535 \$6,976 \$1119,511 Pediatrics M1900 \$4,162 \$38,807 (\$34,645) (\$790,643) (\$825,288) Rehabilitation Medicine M2100 \$0 \$3,500 (\$3,500) \$13,592 \$10,092 Orthopaedics M2201 \$176,883 \$30,900 \$145,983 (\$117,523) \$28,460 Psychiatry M23xx \$117,588 \$92,738 \$115,260 \$34,280 \$780,254 \$814,534 Radiology M250x \$54,912 \$56,822 (\$1,910) \$175,635 \$173,725 Surgery M25xx \$0 \$84,076 \$80,000 (\$4,076) \$104,811 \$100,735 Neurosurgery M2506 \$0 \$21,961 \$37,157 \$62,584 \$99,741 Urology M250x \$59,873 \$22,716 \$37,157 \$52,528 \$99,741	Obstetrics and Gynecology					\$50,000		• • • • •	
Ophthalmology M1800 \$25,000 \$12,465 \$100,000 \$112,535 \$6,976 \$119,511 Pediatrics M1900 \$4,162 \$38,807 (\$34,645) (\$790,643) (\$825,288) Rehabilitation Medicine M2100 \$0 \$3,500 (\$35,500) \$13,592 \$10,092 Orthopaedics M2201 \$176,883 \$30,900 \$145,983 (\$117,523) \$28,460 Psychiatry M23xx \$11,758 \$92,738 \$115,260 \$34,280 \$780,254 \$814,534 Radiology M2400 \$54,912 \$56,822 (\$1,910) \$175,635 \$173,725 Surgery M250x \$0 \$84,076 \$80,000 (\$4,076) \$104,811 \$100,735 Neurosurgery M2506 \$0 \$21,961 (\$21,961) \$68,852 \$46,891 Transplant Center M2509 \$59,873 \$22,716 \$37,157 \$62,554 \$99,741 Urology M2511 \$5,600 \$481,726 \$804,200 \$328,074 \$243,235<	Otolaryngology	M1700				400,000	• • •	•	
Pediatrics M1900 \$4,162 \$38,807 (\$34,645) (\$790,643) (\$825,288) Rehabilitation Medicine M2100 \$0 \$3,500 (\$3,500) \$13,592 \$10,092 Orthopaedics M2201 \$176,883 \$30,900 \$145,983 (\$117,523) \$28,460 Psychiatry M23xx \$11,758 \$92,738 \$115,260 \$34,280 \$780,254 \$814,534 Radiology M2400 \$54,912 \$56,822 (\$1,910) \$175,635 \$173,725 Surgery M25xx \$0 \$84,076 \$80,000 (\$4,076) \$104,811 \$100,735 Neurosurgery M2506 \$0 \$21,961 \$80,000 (\$21,961) \$68,852 \$46,891 Transplant Center M2509 \$59,873 \$22,716 \$37,157 \$62,584 \$99,741 Urology M2511 \$5,600 \$481,726 \$804,200 \$328,074 \$243,235 \$571,309 Greehey Children's Cancer Research Institute M2600 \$265,836 \$270,981 \$5	Ophthalmology	M1800				\$100,000			
Rehabilitation Medicine M2100 \$0 \$3,500 (\$3,500) \$13,592 \$10,092 Orthopaedics M2201 \$176,883 \$30,900 \$145,983 (\$117,523) \$28,460 Psychiatry M23xx \$11,758 \$92,738 \$115,260 \$34,280 \$780,254 \$814,534 Radiology M2400 \$54,912 \$56,822 (\$1,910) \$175,635 \$173,725 Surgery M2508 \$0 \$84,076 \$80,000 \$4,076) \$104,811 \$100,732 Neurosurgery M2506 \$0 \$21,961 \$80,000 \$46,891 \$68,852 \$46,891 Transplant Center M2509 \$59,873 \$22,716 \$37,157 \$62,584 \$99,741 Urology M2511 \$5,600 \$481,726 \$804,200 \$328,074 \$243,235 \$571,309 Greehey Children's Cancer Research Institute M2600 \$265,836 \$270,981 (\$5,145) \$214,773 \$209,628 Center for Patient Safety and Health Policy M4100 \$397,556	Pediatrics	M1900				4.00,000			
Orthopaedics M2201 \$176,883 \$30,900 \$145,983 (\$117,523) \$28,460 Psychiatry M23xx \$11,758 \$92,738 \$115,260 \$34,280 \$780,254 \$814,534 Radiology M2400 \$54,912 \$56,822 (\$1,910) \$175,635 \$173,725 Surgery M25xx \$0 \$84,076 \$80,000 (\$4,076) \$104,811 \$100,735 Neurosurgery M2509 \$59,873 \$22,716 \$80,000 (\$21,961) \$68,852 \$46,891 Transplant Center M2509 \$59,873 \$22,716 \$37,157 \$62,584 \$99,741 Urology M2511 \$5,600 \$481,726 \$804,200 \$328,074 \$243,235 \$571,309 Greehey Children's Cancer Research Institute M2600 \$265,836 \$270,981 \$25,323 \$47,912 \$73,235 Center for Healthy Aging M2700 \$100,000 \$74,677 \$25,323 \$47,912 \$73,235 Center for Patient Safety and Health Policy M4100 \$397,556	Rehabilitation Medicine	M2100	\$0				*	• • • •	
Psychiatry M23xx \$11,758 \$92,738 \$115,260 \$34,280 \$780,254 \$814,534 Radiology M2400 \$54,912 \$56,822 (\$1,910) \$175,635 \$173,725 Surgery M25xx \$0 \$84,076 \$80,000 (\$4,076) \$104,811 \$100,735 Neurosurgery M2506 \$0 \$21,961 (\$21,961) \$68,852 \$46,891 Transplant Center M2509 \$59,873 \$22,716 \$37,157 \$62,584 \$99,741 Urology M2511 \$5,600 \$481,726 \$804,200 \$328,074 \$243,235 \$571,309 Greehey Children's Cancer Research Institute M2600 \$265,836 \$270,981 \$804,200 \$328,074 \$243,235 \$571,309 Center for Healthy Aging M2700 \$100,000 \$74,677 \$25,323 \$47,912 \$73,235 Center for Patient Safety and Health Policy M4100 \$397,556 \$285,592 \$111,964 \$263,149 \$375,113 Epidemiology & Biostatistics M4608 <td< td=""><td>Orthopaedics</td><td>M2201</td><td></td><td></td><td></td><td></td><td></td><td></td><td></td></td<>	Orthopaedics	M2201							
Radiology M2400 \$54,912 \$56,822 (\$1,910) \$175,635 \$173,725 Surgery M25xx \$0 \$84,076 \$80,000 (\$4,076) \$104,811 \$100,735 Neurosurgery M2506 \$0 \$21,961 (\$21,961) \$68,852 \$46,891 Transplant Center M2509 \$59,873 \$22,716 \$37,157 \$62,584 \$99,741 Urology M2511 \$5,600 \$481,726 \$804,200 \$328,074 \$243,235 \$571,309 Greehey Children's Cancer Research Institute M2600 \$265,836 \$270,981 (\$5,145) \$214,773 \$209,628 Center for Healthy Aging M2700 \$100,000 \$74,677 \$25,323 \$47,912 \$73,235 Center for Patient Safety and Health Policy M4100 \$397,556 \$285,592 \$111,964 \$263,149 \$375,113 Epidemiology & Biostatistics M4608 \$0 \$600 (\$600) \$15,149 \$14,549 Clinical Skills Center M4609 \$691,446 \$619,939 <t< td=""><td>Psychiatry</td><td>M23xx</td><td>\$11,758</td><td></td><td></td><td>\$115,260</td><td></td><td></td><td>, ,</td></t<>	Psychiatry	M23xx	\$11,758			\$115,260			, ,
Surgery M25xx \$0 \$84,076 \$80,000 (\$4,076) \$104,811 \$100,735 Neurosurgery M2506 \$0 \$21,961 (\$21,961) \$68,852 \$46,891 Transplant Center M2509 \$59,873 \$22,716 \$37,157 \$62,584 \$99,741 Urology M2511 \$5,600 \$481,726 \$804,200 \$328,074 \$243,235 \$571,309 Greehey Children's Cancer Research Institute M2600 \$265,836 \$270,981 (\$5,145) \$214,773 \$209,628 Center for Healthy Aging M2700 \$100,000 \$74,677 \$25,323 \$47,912 \$73,235 Center for Patient Safety and Health Policy M4100 \$397,556 \$285,592 \$111,964 \$263,149 \$375,113 Epidemiology & Biostatistics M4608 \$0 \$600 (\$600) \$15,149 \$14,549 Clinical Skills Center M4609 \$691,446 \$619,939 \$71,507 \$308,948 \$380,455	Radiology	M2400	\$54,912	\$56,822		, . ,			
Neurosurgery M2506 \$0 \$21,961 (\$21,961) \$68,852 \$46,891 Transplant Center M2509 \$59,873 \$22,716 \$37,157 \$62,584 \$99,741 Urology M2511 \$5,600 \$481,726 \$804,200 \$328,074 \$243,235 \$571,309 Greehey Children's Cancer Research Institute M2600 \$265,836 \$270,981 (\$5,145) \$214,773 \$209,628 Center for Healthy Aging M2700 \$100,000 \$74,677 \$25,323 \$47,912 \$73,235 Center for Patient Safety and Health Policy M4100 \$397,556 \$285,592 \$111,964 \$263,149 \$375,113 Epidemiology & Biostatistics M4608 \$0 \$600 (\$600) \$15,149 \$14,549 Clinical Skills Center M4609 \$691,446 \$619,939 \$71,507 \$308,948 \$380,455	Surgery	M25xx	\$0	\$84,076		\$80,000	*		•
Transplant Center M2509 \$59,873 \$22,716 \$37,157 \$62,584 \$99,741 Urology M2511 \$5,600 \$481,726 \$804,200 \$328,074 \$243,235 \$571,309 Greehey Children's Cancer Research Institute M2600 \$265,836 \$270,981 (\$5,145) \$214,773 \$209,628 Center for Healthy Aging M2700 \$100,000 \$74,677 \$25,323 \$47,912 \$73,235 Center for Patient Safety and Health Policy M4100 \$397,556 \$285,592 \$111,964 \$263,149 \$375,113 Epidemiology & Biostatistics M4608 \$0 \$600 (\$600) \$15,149 \$14,549 Clinical Skills Center M4609 \$691,446 \$619,939 \$71,507 \$308,948 \$380,455	Neurosurgery	M2506	\$0	\$21,961		****			
Urology M2511 \$5,600 \$481,726 \$804,200 \$328,074 \$243,235 \$571,309 Greehey Children's Cancer Research Institute M2600 \$265,836 \$270,981 (\$5,145) \$214,773 \$209,628 Center for Healthy Aging M2700 \$100,000 \$74,677 \$25,323 \$47,912 \$73,235 Center for Patient Safety and Health Policy M4100 \$397,556 \$285,592 \$111,964 \$263,149 \$375,113 Epidemiology & Biostatistics M4608 \$0 \$600 (\$600) \$15,149 \$14,549 Clinical Skills Center M4609 \$691,446 \$619,939 \$71,507 \$308,948 \$380,455	Transplant Center	M2509	\$59,873	\$22,716					
Greehey Children's Cancer Research Institute M2600 \$265,836 \$270,981 (\$5,145) \$214,773 \$209,628 Center for Healthy Aging M2700 \$100,000 \$74,677 \$25,323 \$47,912 \$73,235 Center for Patient Safety and Health Policy M4100 \$397,556 \$285,592 \$111,964 \$263,149 \$375,113 Epidemiology & Biostatistics M4608 \$0 \$600 (\$600) \$15,149 \$14,549 Clinical Skills Center M4609 \$691,446 \$619,939 \$71,507 \$308,948 \$380,455	Urology	M2511	\$5,600	\$481,726		\$804,200	\$328,074		
Center for Healthy Aging M2700 \$100,000 \$74,677 \$25,323 \$47,912 \$73,235 Center for Patient Safety and Health Policy M4100 \$397,556 \$285,592 \$111,964 \$263,149 \$375,113 Epidemiology & Biostatistics M4608 \$0 \$600 (\$600) \$15,149 \$14,549 Clinical Skills Center M4609 \$691,446 \$619,939 \$71,507 \$308,948 \$380,455	Greehey Children's Cancer Research Institute	M2600	\$265,836	\$270,981		. ,	(\$5,145)		
Center for Patient Safety and Health Policy M4100 \$397,556 \$285,592 \$111,964 \$263,149 \$375,113 Epidemiology & Biostatistics M4608 \$0 \$600 (\$600) \$15,149 \$14,549 Clinical Skills Center M4609 \$691,446 \$619,939 \$71,507 \$308,948 \$380,455	Center for Healthy Aging	M2700	\$100,000	\$74,677			*		•
Epidemiology & Biostatistics M4608 \$0 \$600 (\$600) \$15,149 \$14,549 Clinical Skills Center M4609 \$691,446 \$619,939 \$71,507 \$308,948 \$380,455	Center for Patient Safety and Health Policy	M4100	\$397,556	\$285,592					
Clinical Skills Center M4609 \$691,446 \$619,939 \$71,507 \$308,948 \$380,455	Epidemiology & Biostatistics	M4608	\$0	\$600					
	Clinical Skills Center	M4609	\$691,446	\$619,939			• • •		
institute for nealth Promotion & nesearch M4612 \$100,000 \$238,854 \$253,000 \$114,146 (\$86,267) \$27,879	Institute for Health Promotion & Research	M4612	\$100,000	\$238,854		\$253,000	\$114,146	(\$86,267)	\$27,879
Institute for Integration Medicine & Science R4700 \$9,600 \$734,579 \$1,029,000 \$304,021 \$0 \$304,021	Institute for Integration Medicine & Science	R4700	\$9,600	\$734,579				• • • • •	• •

THE UNIVERSITY OF TEXAS HEALTH SCIENCE CENTER AT SAN ANTONIO DESIGNATED FUNDS BUDGET SUMMARY FISCAL YEAR 2015-2016

				Transfer	s In (out)			
	23xxx	Estimated	Budgeted	Debt		Excess	Beginning	Ending
Department	Dept ID	Income	Expenses	Service	Other	Income	Balance	Balance
Other Designated Funds								
Graduate School for Biomedical Sciences								
Office of the Dean	G1000	\$0	\$328,382		(\$35,039)	(\$363,421)	\$695,899	\$332,478
MD/PhD Program	G1003	\$22,500	\$541,700			(\$519,200)	(\$699,453)	(\$1,218,653)
IBMS Program	G1000	\$0	\$30,200			(\$30,200)	\$10,410	(\$19,790)
Dental School								
Office of the Dean	D1000	\$461,550	\$273,266		\$600,000	\$788,284	\$4,195,508	\$4,983,792
Dental Laboratory Technology	A1800	(\$42)	\$182			(\$224)	\$4,484	\$4,260
Dental Hygiene	A1900	\$68,146	\$11,743			\$56,403	\$251,964	\$308,367
Endodontics	D1300	\$105,273	\$90,765		\$100,000	\$114,508	(\$91,605)	\$22,903
Periodontics	D1800	\$276,000	\$200,000			\$76,000	\$38,710	\$114,710
Oral and Maxillofacial Surgery	D2100	\$65,623	\$49,816			\$15,807	\$130,960	\$146,767
Dental Outpatient Clinic - Student Fees	D2300	\$2,157,366	\$1,704,953			\$452,413	\$808,807	\$1,261,220
Comprehensive Dentistry	D5100	\$418,000	\$103,566			\$314,434	\$734,153	\$1,048,587
Development Dentistry	D5200	\$112,804	\$26,401			\$86,403	\$245,528	\$331,931
School of Health Professions								
Office of the Dean	A1000	\$154,150	\$157,511		\$5,000	\$1,639	\$345,625	\$347,264
Clinical Laboratory Sciences	A1100	\$88,974	\$51,910			\$37,064	\$296,988	\$334,052
Emergency Medical Technology	A1200	\$748,598	\$600,671			\$147,927	(\$25,166)	\$122,761
Occupational Therapy	A1300	\$130,425	\$121,010			\$9,415	\$204,926	\$214,341
Physical Therapy	A1400	\$216,348	\$169,669			\$46,679	\$344,413	\$391,092
Respiratory Care	A1500	\$78,760	\$69,677			\$9,083	\$6,335	\$15,418 [°]
Physician Assistant Studies	A1700	\$265,967	\$219,702			\$46,265	\$162,864	\$209,129
Nursing School								
Office of the Dean	N1000	\$1,084,417	\$941,017		\$11,000	\$154,400	\$105,636	\$260,036
HRCSM-Hith Rest & Care Sys Mgt	N1200	\$42,595	\$112,745			(\$70,150)	\$102,679	\$32,529
FCHS-Family & Community HS	N1300	\$11,000	\$49,033			(\$38,033)	\$73,136	\$35,103
Organized Activities								
Library	T6100	\$890,200	\$840,268			\$49,932	\$40,765	\$90,697

THE UNIVERSITY OF TEXAS HEALTH SCIENCE CENTER AT SAN ANTONIO DESIGNATED FUNDS BUDGET SUMMARY FISCAL YEAR 2015-2016

				Transfer	s In (out)	_		es dia s	
.	23xxx	Estimated	Budgeted	Debt	0.11	Excess	Beginning	Ending	
Department	Dept ID	Income	Expenses	Service	Other	Income	Balance	Balance	
Other Designated Funds									
Continuing Education	23003								
Medical	M2900/M4825	\$7,673,352	\$6,021,342			\$1,652,010	\$680,243	\$2,332,253	
Dental	D2500	\$2,786,230	\$1,517,215			\$1,269,015	\$2,765,321	\$4,034,336	
Nursing	N1600	\$699,216	\$598,212			\$101,004	(\$100,205)	\$799	
Allied Health	A21xx	\$18,677	\$16,175			\$2,502	\$12,057	\$14,559	
Special Items Instruction									
Permanent Health Fund	23055	\$1,746,450	\$786,509			\$959,941	\$2,479,863	\$3,439,804	
RAHC Graduate Medical Education (Valley Baptist)	23071	\$0	\$0			\$0	(\$950,537)	(\$950,537)	
Special Items Research									
Greehey Children's Cancer Research Institute (CCRI)	23065-M2600	\$12,120,000	\$6,272,642	(\$3,687,138)	\$0	\$2,160,220	\$17,860,496	\$20,020,716	
Barshop Institute for Longevity and Aging Studies	G2300	\$45,288	\$180,393		\$400,000	\$264,895	(\$122,699)	\$142,196	
Research Imaging Institute (RII)	M4602	\$0	\$16,948	(\$293,354)	\$293,354	(\$16,948)	(\$1,686,565)	(\$1,703,513)	
Cancer Therapy Research Center (CTRC)	H41xx/M48xx	\$4,152,862	\$2,832,832		\$1,077,500	\$2,397,530	\$6,416,122	\$8,813,652	
Institutional Support									
Office of the President	P5000/B5004	\$40,622,118	\$1,260,040	(\$184,452)	(\$33,871,370)	\$5,306,256	\$49,284,725	\$54,590,981	
Executive Vice President for Business Affairs	B5000	\$0	\$0	,,,,,	(, , , , ,	\$0	\$1,151,382	\$1,151,382	
Office Of Budget and Financial Planning	B5200	\$16,545	\$17,117			(\$572)	\$356,875	\$356,303	
Assistant Vice President for Business Affairs	B5400	\$44	\$54,614		\$121,500	\$66,930	\$125,679	\$192,609	
Accounting	B5410	\$107,002	\$87,598		(\$31,500)	(\$12,096)	\$399,228	\$387,132	
Bursar	B5411	\$65,566	\$45,189		, , ,	\$20,377	\$149,845	\$170,222	
Purchasing	B5420	\$0	\$44,000		\$44,000	\$0	\$36,330	\$36,330	
Exec Vice President for Facilities Planning & Admin	15000	\$5,306	\$46,566			(\$41,260)	\$43,870	\$2,610	
Vice President and Chief Information Officer	T5000	\$0	\$280,992	٠	\$387,148	\$106,156	\$413,382	\$519,538	
Vice President for Research / Research Enhancement	Rxxxx	\$46,058	\$2,019,427		\$3,012,364	\$1,038,995	\$210,595	\$1,249,590	
Vice President for Human Resources	B6000	\$7,350	\$356,490		\$366,000	\$16,860	\$38,070	\$54,930	
Designated Tuition	B5000	\$20,391,104	\$3,219,134		(\$17,171,970)	\$0	\$0	\$0	
Vice President for Academic Administration	H1000	\$132,019	\$41,260		(\$102,375)	(\$11,616)	\$198,923	\$187,307	
Student Services	E51xx	\$2,179,798	\$2,130,672		\$102,375	\$151,501	\$1,904,853	\$2,056,354	
Technology Ventures	23002-H1100	\$707,392	\$644,687		* ·•	\$62,705	(\$1,719,107)	(\$1,656,402)	
Institutional Advancement	U5000	\$417,371	\$214,759		\$654,204	\$856,816	\$8,448	\$865,264	
Communications	U5100	\$0	\$170,975		\$200,000	\$29,025	\$5,283	\$34,308	
		7-	+ · · · -,- / •		+, -	,	+-, -	+,	

THE UNIVERSITY OF TEXAS HEALTH SCIENCE CENTER AT SAN ANTONIO DESIGNATED FUNDS BUDGET SUMMARY FISCAL YEAR 2015-2016

				Transfe	ers in (out)			
	23xxx	Estimated	Budgeted	Debt		Excess	Beginning	Ending
Department	Dept ID	Income	Expenses	Service	Other	Income	Balance	Balance
Other Designated Funds								
Operation & Maintenance of Plant			4 14					
Purchased Utilities	B5880-122204	\$0	\$17,171,970		\$17,171,970	\$0	\$0	\$0
Environmental Health and Safety Office	B5630	\$45,000	\$25,517		\$0	\$19,483	\$68,335	\$87,818
Scholarships and Fellowships								
Texas Public Education Grants	E5100	\$0	\$1,672,500		\$1,672,500	\$0	\$0	\$0
Subtotal - Other Designated Funds		\$107,131,279	\$63,941,705	(\$4,164,944)	(\$18,820,840)	\$20,203,790	\$100,175,541	\$120,379,331
M.S.R.D.P.	22100	\$319,779,279	\$307,632,204	(\$5,854,559)	(\$413,354)	\$5,879,162	\$143,357,729	\$149,236,891
D.S.R.D.P.	22200	\$15,733,031	\$12,135,832	(\$813,800)	\$0	\$2,783,399	\$18,537,010	\$21,320,409
AH.S.R.D.P	22400	\$242,140	\$208,482	\$0	(\$5,000)	\$28,658	\$233,723	\$262,381
N.S.R.D.P	22500	\$2,119,456	\$1,498,853	\$0	\$0	\$620,603	\$1,718,321	\$2,338,924
Subtotal-Designated		\$445,005,185	\$385,417,076	(\$10,833,303)	(\$19,239,194)	\$29,515,612	\$264,022,324	\$293,537,936
Less Required Reserves (UTS155)								
Salary Reserve								\$53,424,363
Fringe Benefits Reserve								\$11,792,905
Other Operating Reserves								\$14,619,535
TOTAL DESIGNATED FUNDS		\$445,005,185	\$385,417,076	(\$10,833,303)	(\$19,239,194)	\$29,515,612	\$264,022,324	\$213,701,133
Transfers Made Up Of:								
To UT System for RFS Debt Service				(\$10,833,303)	\$ 0			
From UT System for RAP (WCI) Program				\$0	\$150,000			
From E&G Funds - Texas Public Education Grants	s & Loans			\$0	\$1,672,500			
To E&G Funds - Investment Income and Other So	urces for Current Opera	ations/Budget Incre	ases	\$0	(2,787,049)			
To E&G Funds - F&A's for Current Operations/Bud	dget Increases	•		\$0	(18,274,645)			
Total Transfers			•	(\$10,833,303)	(\$19,239,194)			

THE UNIVERSITY OF TEXAS HEALTH SCIENCE CENTER AT SAN ANTONIO MEDICAL SERVICES, RESEARCH AND DEVELOPMENT PLAN INCOME AND EXPENSES FISCAL YEAR 2015-2016

	2014 - 2015	2015 - 2016
	BUDGET	BUDGET
Operating Revenues:		
Gross Patient Charges	A 070 740 044	A 101 000 101
Gross Patient Charges Related to Uncompensated Care (Note 2) Other Gross Patient Charges	\$ 378,718,611	\$ 401,686,101
Total Gross Patient Charges	\$ 115,895,618	\$ 122,924,139
Less: Discounts and Allowances	\$ 494,614,229	\$ 524,610,240
Contractual Allowances - Medicaid	2 470 400 606	£ 100 202 070
Contractual Allowances - Medicare	\$ 178,403,635 \$ 87,711,372	\$ 189,222,970 \$ 93,030,651
Contractual Allowances - Managed Care and Other Insurance	\$ 60,488,978	\$ 64,157,348
Other Unreimbursed Medical Charges	\$ 16,208,641	\$ 17,191,618
Bad Debt Expense	\$ 4,840,673	\$ 5,134,238
Total Discounts and Allowances	\$ 347,653,299	\$ 368,736,825
Net Patient Revenues	\$ 146,960,930	\$ 155,873,415
Contractual Revenues	\$ 136,187,725	\$ 148,564,604
Other Operating Revenues	\$ 20,111,526	\$ 15,266,559
Total Operating Revenues	\$ 303,260,181	\$ 319,704,578
	The state of the s	W W 1 W 1 W 1 W 1 W 1 W 1
Operating Expenses:		
Faculty Salaries	\$ 141,390,440	\$ 149,885,126
Staff Salaries	\$ 56,106,463	\$ 57,875,165
Resident Salaries	\$ -	\$ -
Fringe Benefits	\$ 43,571,858	\$ 45,838,150
Maintenance and Operations	\$ 45,421,120	\$ 40,851,155
Professional Liability Insurance	\$ 968,931	\$ 1,022,244
Travel	\$ 1,176,221	\$ 2,074,501
Official Functions	\$ 1,049,597	\$ 1,349,806
Other Operating Expenses	\$ 401,574	\$ 6,892,899
Total Operating Expenses	\$ 290,086,204	\$ 305,789,046
Operating Income (Loss)	\$ 13,173,977	\$ 13,915,532
Non-operating Revenues (Expenses):		
Investment Income	\$ -	\$ 74,701
Net Increase (Decrease) of Fair Value of Investments	\$ -	\$ -
Debt Service-Interest	\$ (3,161,554)	\$ (3,120,999)
Other Non-operating Revenues (Expenses)	\$ -	\$ -
Net Non-operating Revenues (Expenses)	\$ (3,161,554)	\$ (3,046,298)
	4.000.000.000.00	* (",",",",",")
Income (Loss) Before Other Revenues, Expenses, Gains or Losses	\$ 10,012,423	\$ 10,869,234
Transfers In	\$ 275,000	\$
Transfers Out	\$ -	\$ (413,354)
Debt Service-Principal	\$ (2,925,000)	\$ (2,733,560)
Capital Outlay	\$ (1,564,344)	\$ (1,843,158)
Change in MSRDP/PRS Net Position	\$ 5,798,079	\$ 5,879,162
Net Position - Beginning of Year - As Previously Reported	\$ 100 471 720	¢ 140 057 700
Net Position - Beginning of Year - As Restated	\$ 109,471,738 \$ 109,471,738	\$ 143,357,729 \$ 143,357,729
Towns and annual of Low . No Hostates	0 100,471,700	\$ 140,007,728
Net Position - End of Year	\$ 115,269,817	\$ 149,236,891
	\$ 10,000,000	\$ 170,E00,001

THE UNIVERSITY OF TEXAS HEALTH SCIENCE CENTER AT SAN ANTONIO DENTAL SERVICES, RESEARCH AND DEVELOPMENT PLAN INCOME AND EXPENSES FISCAL YEAR 2015-2016

	2014 - 2015 BUDGET	2015 - 2016 BUDGET
Operating Revenues:		
Gross Patient Charges	\$ 12,590,135	\$ 14,093,475
Gross Patient Charges Related to Uncompensated Care (Note 2)		
Other Gross Patient Charges		
Total Gross Patient Charges	\$ 12,590,135	\$ 14,093,475
Less: Discounts and Allowances		
Contractual Allowances - Medicaid		
Contractual Allowances - Medicare		
Contractual Allowances - Managed Care and Other Insurance		
Other Unreimbursed Medical Charges		
Bad Debt Expense		
Total Discounts and Allowances	S -	\$.
Net Patient Revenues	\$ 12,590,135	\$ 14,093,475
Contractual Revenues		
Other Operating Revenues	\$ 1,962,103	\$ 1,639,556
Total Operating Revenues	\$ 14,552,238	\$ 15,733,031
Operating Expenses:		
Faculty Salaries	\$ 5,074,976	\$ 3,074,204
Staff Salaries		1,876,448
Resident Salaries .		
Fringe Benefits	1,214,357	1,088,164
Maintenance and Operations	3,498,199	4,099,496
Professional Liability Insurance	33,000	41,266
Travel	219,425	181,875
Official Functions	60,000	159,625
Other Operating Expenses	1,250,000	1,329,754
Total Operating Expenses	\$ 11,349,957	\$ 11,850,832
Operating Income (Loss)	\$ 3,202,281	\$ 3,882,199
Non-operating Revenues (Expenses):		
Investment Income	\$ -	\$ -
Net increase (Decrease) of Fair Value of Investments		
Debt Service-Interest	(125,000)	(478,800)
Other Non-operating Revenues (Expenses)	*	
Net Non-operating Revenues (Expenses)	\$ (125,000)	\$ (478,800)
Income (Loss) Before Other Revenues, Expenses, Gains or Losses	\$ 3,077,281	\$ 3,403,399
Transfers In	\$ -	\$ -
Transfers Out	•	*
Debt Service-Principal	*	(335,000)
Capital Outlay	***************************************	(285,000)
Change in MSRDP/PRS Net Position	\$ 3,077,281	\$ 2,783,399
Net Position - Beginning of Year - As Previously Reported	\$ 16,310,413	\$ 18,537,010
Net Position - Beginning of Year - As Restated	\$ 16,310,413	\$ 18,537,010
Net Position - End of Year	\$ 19,387,694	\$ 21,320,409

THE UNIVERSITY OF TEXAS HEALTH SCIENCE CENTER AT SAN ANTONIO ALLIED HEALTH SERVICES, RESEARCH AND DEVELOPMENT PLAN INCOME AND EXPENSES FISCAL YEAR 2015-2016


		014 - 2015 BUDGET		015 - 2016 BUDGET
Operating Revenues:				
Gross Patient Charges	\$	203,007	\$	-
Gross Patient Charges Related to Uncompensated Care (Note 2)				
Other Gross Patient Charges				
Total Gross Patient Charges	\$	203,007	\$	10
Less: Discounts and Allowances				
Contractual Allowances - Medicald				
Contractual Allowances - Medicare				
Contractual Allowances - Managed Care and Other Insurance				
Other Unreimbursed Medical Charges				
Bad Debt Expense				
Total Discounts and Allowances	\$	-	\$	*
Net Patient Revenues	\$	203,007	\$	*
Contractual Revenues		137,930		137,930
Other Operating Revenues			S	104,210
Total Operating Revenues	\$	340,937	S	242,140
A				
Operating Expenses:				The state of
Faculty Salaries	\$	116,714	\$	132,957
Staff Salaries		~		-
Resident Salaries				1.5
Fringe Benefits		24,510		28,905
Maintenance and Operations		18,340		13,792
Professional Liability Insurance Travel		250		1,132
Official Functions		18,997		17,877
		500		1,634
Other Operating Expenses Total Operating Expenses		46,588	ionamenta de la constanta de l	12,185
Operating Income (Loss)	\$ \$	225,899	\$	208,482
Operating miconie (Loss)	3	115,038	\$	33,658
Non-operating Revenues (Expenses):				
Investment Income	\$	_	\$	
Net Increase (Decrease) of Fair Value of Investments	Ţ,		Ť	
Debt Service-Interest				
Other Non-operating Revenues (Expenses)				
Net Non-operating Revenues (Expenses)	S	-	\$	**
Income (Loss) Before Other Revenues, Expenses, Gains or Losses	\$	115,038	\$	33,658
Transfers In				
Transfers Out	\$		\$	
Debt Service-Principal				(5,000)
				*
Capital Outlay Change in MSRDP/PRS Net Position	de constitution de constituti de constitution de constitution de constitution de constitution	(5,768)		00.000
Change in manuffina ivet rustion	\$	109,270	\$	28,658
Net Position - Beginning of Year - As Previously Reported	\$	139,642	\$	233,723
Net Position - Beginning of Year - As Restated	\$	139,642	\$	233,723
	***************************************			to be by a factor
Net Position - End of Year	\$	248,912	\$	262,381

THE UNIVERSITY OF TEXAS HEALTH SCIENCE CENTER AT SAN ANTONIO NURSING CLINICAL ENTERPRISE. HEALTH SERVICES, RESEARCH AND DEVELOPMENT PLAN INCOME AND EXPENSES FISCAL YEAR 2015-2016

		014 - 2015 BUDGET		015 - 2016 BUDGET
Operating Revenues:				
Gross Patient Charges	\$	314,100	\$	315,975
Gross Patient Charges Related to Uncompensated Care (Note 2)				
Other Gross Patient Charges				
Total Gross Patient Charges	S	314,100	\$	315,975
Less: Discounts and Allowances				
Contractual Allowances - Medicaid				
Contractual Allowances - Medicare				
Contractual Allowances - Managed Care and Other Insurance				
Other Unreimbursed Medical Charges				
Bad Debt Expense	**********			
Total Discounts and Allowances				
Net Patient Revenues	\$	314,100	\$	315,975
Contractual Revenues		146,875		546,100
Other Operating Revenues	\$	1,020,904	\$	1,257,381
Total Operating Revenues	<u>s</u>	1,481,879	\$	2,119,456
Operating Expenses:				
Faculty Salaries	\$	873,145	s	389,132
Staff Salaries				464,421
Resident Salaries				*
Fringe Benefits		216,794		216,400
Maintenance and Operations		35,898		* 149,706
Professional Liability Insurance				
Travel		9,293		276
Official Functions		2,000		1,102
Other Operating Expenses		100,000		277,816
Total Operating Expenses	\$	1,237,130	\$	1,498,853
Operating Income (Loss)	\$	244,749	\$	620,603
Non-operating Revenues (Expenses):				
Investment Income	\$		\$	
Net Increase (Decrease) of Fair Value of Investments	٩		Ψ	
Debt Service-Interest				
Other Non-operating Revenues (Expenses)		_		
Net Non-operating Revenues (Expenses)	\$		\$	**
Income (Loss) Before Other Revenues, Expenses, Gains or Losses	\$	244,749	\$	620,603
Transfers In	s	10-10	\$	
Transfers Out				*
Debt Service-Principal				*
Capital Outlay		-		
Change in MSRDP/PRS Net Position	\$	244,749	\$	620,603
Net Position - Beginning of Year - As Previously Reported	\$	818,245	\$	1,718,321
Net Position - Beginning of Year - As Restated	\$	818,245	\$	1,718,321
Net Position - End of Year	•	1 000 004	s	0 000 004
Het Fositivit - Cho di Teat	\$	1,062,994		2,338,924

THE UNIVERSITY OF TEXAS HEALTH SCIENCE CENTER AT SAN ANTONIO DESIGNATED TUITION BUDGET SUMMARY FISCAL YEAR 2015-2016

Estimated Income					
Pre-HB3015 Designated Tuition Medical/Dental Students	1,277 students @ \$1,725 per student	\$	2,202,825		
All Other	Approx. 55,600 SCH @ \$46 per SCH	s	3,188,020		
Post-HB3015 Designated Tuition				\$	5,390,845
Health Professions (formerly Allied Health)	\$54.37 per SCH - Clinical Lab Science \$71.20 - \$80.83 per SCH - Dental Hygiene \$69.83 - \$81.44per SCH - Respiratory Care \$126.14 - 139.07 per SCH - Occupational Therapy \$104.54 - \$118.17 per SCH - Physical Therapy \$100.00 - \$111.84 per SCH - Physician Assistant Studies \$78 per SCH - Deaf Sciences \$30 - \$36.60 per SCH - Emergency Medical Technology	\$	526,433		
Nursing School	\$169.81 per SCH - graduate (\$249.81 per SCH non-resident) \$122.42 per SCH - undergraduate (\$195.42 per SCH non- resident)	\$	2,791,437		
Graduate School	\$46-\$53 per SCH-graduate (\$97-\$112 per SCH non-resident)	\$	64,095		
Medical School	\$6,225 per resident, \$7,532 per non-resident	\$	5,731,047		
Dental School	\$10,300-\$17,025.00 per student \$41,500 per student (International Dentist Education Program-IDEP DDS) Dental Endodontics - \$188.07 per SCH for 1st years, \$230.51 per SCH for 2nd years Dental Diagnostics - \$24.30 per SCH	\$	5,887,247	·\$	15,000,259
Total - Estimated Income				\$	20,391,104
Estimated Uses					
Mandatory 15% Set-Aside (Financial Aid) Transfer within Designated Funds -		\$	2,685,705		
Purchased Utilities Expenses Current Academic Operations and Enhancements		\$	17,171,970 533,429		
Total - Estimated Uses				\$	20,391,104
FY 2015-2016 Ending Balance				\$	-



Auxiliary Enterprises Funds



THE UNIVERSITY OF TEXAS HEALTH SCIENCE CENTER AT SAN ANTONIO AUXILIARY BUDGET SUMMARY FISCAL YEAR 2015-2016

					Transfers	in (out)			
Department	EC	35001 Project ID	Estimated Income	Budgeted Expenses	Debt Service	Other	Excess Income	Beginning Balance	Ending Balance
Bookstore	B5000	B5470-108767	\$96,546	\$96,546			\$0	\$1,018,481	\$1,018,481
Cafeteria	B5000	B5471	\$116,673	\$324,456		\$250,000	\$42,217	\$98,833	\$141,050
Student Services	H1000	E5100-E5104	\$12,000	\$860,915		\$744,872	(\$104,043)	\$120,221	\$16,178
Spectrum Wellness Center	H1000	E5100-E5104	\$1,960,492	\$1,310,400	(\$441,681)		\$208,411	\$312,279	\$520,690
VP Academic Fac & Studt Afs	H1000	H1000	\$1,151,900	\$178,274		(\$1,051,872)	(\$78,246)	\$813,299	\$735,053
Student Health Clinic	N1000	N1012-131689	\$0	\$320,842		\$342,000	\$21,158	(\$21,158)	\$0
Concession Income	B5000	B5452-108797	\$71,722	\$71,721		(\$35,000)	(\$34,999)	\$660,167	\$625,168
University Police	15000	B6200	\$3,865,371	\$3,103,945	(\$912,596)	\$0	(\$151,170)	\$2,846,454	\$2,695,284
Tech Zone	T6900	T6700-125162	\$2,195,000	\$2,181,650			\$13,350	\$296,931	\$310,281
Auxiliary Reserves	B5000	B5000	\$0_	\$0		(\$250,000)	(\$250,000)	\$1,118,860	\$868,860
AUXILIARY ENTERPRISES FUNDS TOTAL			\$9,469,704	\$8,448,749	(\$1,354,277)	<u>\$0</u>	(\$333,322)	\$7,264,367	6,931,045



THE UNIVERSITY OF TEXAS HEALTH SCIENCE CENTER AT SAN ANTONIO RESTRICTED FUNDS - CONTRACTS AND GRANTS FUNDS BUDGET SUMMARY FISCAL YEAR 2015-2016

					Transfers In (out)				
	40000-44999	Estimated		Budgeted	Debt		Excess	Beginning	End
Department	Dept ID	 Income		Expenses	Service	Other	Income	Balance	Bala
School of Medicine									
Office of the Dean	M1000	\$ 657,636	\$	657,636					
Center for Medical Humanities & Ethics	M1005	\$ 176,736	\$	176,736					
Cellular & Structural Biology	G1100	\$ 3,786,755	\$	3,786,755					
Biochemistry	G1200	\$ 4,336,051	\$	4,336,051					
Microbiology	G1300	\$ 3,529,487	\$	3,529,487					
Molecular Medicine	G2200	\$ 4,175,952	\$	4,175,952					
Pathology	G1500	\$ 2,047,938	\$	2,047,938					
Pharmacology	G1600	\$ 7,497,925	\$	7,497,925					
Physiology	G1700	\$ 3,446,573	\$	3,446,573					
Anesthesiology	M1100	\$ 75,000	\$	75,000					
Family & Community Medicine	M1300	\$ 731,916	\$	731,916					
Medicine	M1500	\$ 11,341,298	\$	11,341,298					
Neurology	M1510	\$ 616,564	\$	616,564					
Obstetrics and Gynecology	M1600	\$ 2,751,577	\$	2,751,577					
Otolaryngology	M1700	\$ 265,571	\$	265,571					
Ophthalmology	M1800	\$ 400,430	\$	400,430					
Pediatrics	M1900	\$ 4,678,354	\$	4,678,354					
Rehabilitation Medicine	M2100	\$ 121,619	\$	121,619					
Orthopaedics	M2200	\$ 11,557	\$	11,557					
Psychiatry	M2300	\$ 23,067,743	\$	23,067,743					
Radiology	M2400	\$ 99,259	\$	99,259					
Surgery	M2500	\$ 2,414,333	\$	2,414,333					
Transplant Center	M2509	\$ 60,893	\$	60,893					
CTRC	H4100	\$ 3,252,951	\$	3,252,951					
Urology	M2511	\$ 3,740,182	\$	3,740,182					
Epidemiology & Biostatics	M4608	\$ 874,690	\$	874,690					
ental School									
Office of the Dean	D1000	\$ 392,473	\$	392,473					
Endodontics	D1300	\$ 805,775	\$	805,775					
Periodontics	D1800	\$ 552,812	\$	552,812					
Oral & Maxillofacial Surgery	D2100	\$ 273,086	\$	273,086					
Comprehensive Dentistry	D5100	\$ 2,269,244	\$	2,269,244					
Developmental Dentistry	D5100 D5200	\$ 933,435	\$ \$	933,435					

THE UNIVERSITY OF TEXAS HEALTH SCIENCE CENTER AT SAN ANTONIO RESTRICTED FUNDS - CONTRACTS AND GRANTS FUNDS BUDGET SUMMARY FISCAL YEAR 2015-2016

	40000-44999	Estimated		Budgeted	Transfer	s In (out)	Excess	Beginning	Ending
Department	Dept ID	 Income		Expenses	Service	Other_	Income	Balance	Balance
School of Health Professions									
Clinical Laboratory Sciences	A1100	\$ 803,680	\$	803,680					
Emergency Medical Technology	A1200	\$ 3,316,081	\$	3,316,081					
Occupational Therapy	A1300	\$ 249,691	\$	249,691					
Respiratory Care	A1500	\$ 2,175	\$	2,175					
Physician Assistant Studies	A1700	\$ 125,504	\$	125,504					
Graduate School of Biomedical Sciences									
Office of the Dean	G1000	\$ 332,391	\$	332,391					
School of Nursing									
Office of the Dean	N1000	\$ 50,027	\$	50.027					
Nursing Research	N1009	\$ 11,581	\$	11,581					
HRCSM-Hith Rest & Care Sys Mgt	N1200	\$ 85,876	\$	85,876					
FCHS-Family & Community HS	N1300	\$ 674,852	\$	674,852					
Special Items									
School of Public Health	P5700	\$ 36,398	\$	36,398					
Barshop Institute for Longevity and Aging Studies	G2300	\$ 6,337,241	\$	6,337,241					
Greehey Children's Cancer Research Institute	M2600	\$ 4,584,085	\$	4,584,085					
Center for Healthy Aging	M2700	\$ 631,714	\$	631,714					
Research Imaging Institute	M4602	\$ 3,690,582	\$	3,690,582					
Pharmacotherapy Education & Research Center	M4611	\$ 24,235	\$	24,235					
Institute for Health Promotion Research	M4612	\$ 4,693,423	\$	4,693,423					
Institute for Integration of Medicine & Science	R4700	\$ 4,947,629	\$	4,947,629					
REACH Center	R4800	\$ 264,524	\$	264,524					

THE UNIVERSITY OF TEXAS HEALTH SCIENCE CENTER AT SAN ANTONIO RESTRICTED FUNDS - CONTRACTS AND GRANTS FUNDS BUDGET SUMMARY FISCAL YEAR 2015-2016

Department	40000-44999 Dept ID		Estimated Income		Budgeted Expenses	Transfer Debt Service	Other	Excess Income	Beginning Balance	Ending Balance
institutional Support & Operation & Maintenance of Plant Military Health Institute Communications Library South Texas Program Administration Student Services	P5900 U5100 T6100 M4603 E5100	\$ \$ \$ \$	16,180 5,515 18,158 151,086 1,387,036	\$ \$ \$ \$	16,180 5,515 18,158 151,086 1,387,036					
RESTRICTED CURRENT FUNDS - CONTRACTS AND GRANTS TOTAL		\$	121,825,479	\$	121,825,479					
Recapitulation: Federal State Local Private		\$ \$ \$	80,609,139 5,672,950 4,815,820 30,727,570	\$ \$ \$	80,609,139 5,672,950 4,815,820 30,727,570					
TOTAL		\$	121,825,479	\$	121,825,479					

,			
	. ~		



THE UNIVERSITY OF TEXAS HEALTH SCIENCE CENTER AT SAN ANTONIO RESTRICTED FUNDS - GIFTS BUDGET SUMMARY FISCAL YEAR 2015-2016


						Transf	ers In (out)				
	48xxx		Estimated	8	Budgeted	Debt			Excess	Beginning	Ending
Department	Dept ID	_	Income	E	xpenses	Service	Oth	er	Income	Balance	Balance
School of Medicine											
Office of the Dean	M1000	\$	276,189	\$	254,077			5	22,112		
Center for Medical Humanities & Ethics	M1005	\$	562,994	\$	543,820			Š	19,174		
Cellular and Structural Biology	G1100	\$	98,464	\$	73,464			Š	25,000		
Biochemistry	G1200	\$	203,065	\$	60,834			9	142,231		
Microbiology	G1300	\$	206,600	\$	180,957			8	25,643		
Pathology	G1500	\$	553,433	\$	535,279			9	18,154		
Pharmacology	G1600	\$	397,187	\$	158,121			\$	239,066		
Physiology	G1700	\$	151,526	\$	122,759			\$	28,767		
Molecular Medicine	G2200	Š.	437,077		403,737			9	33,340		
Anesthesiology	M1100	\$	18,379		11,773			9	6,606		
Family and Community Medicine	M1300	\$	188,532	-	184,444			9	4,088		
Radiation Oncology	M1400	\$	50.000	•	46,732			9	3,268		
Medicine	M1500	\$	3,880,845	Š	3,850,619			9	30,226		
Neurology	M1510	\$	968,563	\$	820,938			9	147,625		
Obstetrics and Gynecology	M1600	\$	307,961	•	288,571			9	19,390		
Otolaryngology	M1700	\$	101,096		87,345			9	13,751		
Ophthalmology	M1800	\$	720,136		706,913			9	13,223		
Pediatrics	M1900	Š	4,785,777	•	4,772,191			\$	13,586		
Rehab Medicine	M2100	\$	232,317	•	96,167			9	136,150		
Orthopaedics	M2200	\$	260,086		223,546			•	36,540		
Psychiatry	M2300	\$	•	\$	1,871,266			4	97,038		
Radiology	M2400	\$	278,234	-	247,903			•	30,331		
Surgery	M2500	\$	860,312	•	801,136			•	59,176		
Cardiothoracic Surgery	M2501	\$	146,270		130,904			•	15,366		
Neurosurgery	M2506	\$	191,184		161,184			•	30,000		
Transplant Center	M2509	\$	312,392		297,262			4	15,130		
Urology	M2511	\$	344,341		329,352			4	14,989		
Epidemiology & Biostatics	M4608	\$	191,201		185.911			¢	5,290		

THE UNIVERSITY OF TEXAS HEALTH SCIENCE CENTER AT SAN ANTONIO RESTRICTED FUNDS - GIFTS BUDGET SUMMARY FISCAL YEAR 2015-2016

Department	48xxx Dept ID	Estimated Income		Budgeted Expenses	Transfers Debt Service	In (out) Other	Excess income	Beginning Balance	Ending Balance
Бораннен	Dopt 1D	 meenie	-	Expenses	<u> </u>	<u> </u>	 moomo	Dalarice	Dalarice
Dental School									
Office of the Dean	D1000	\$ 436,049	\$	399,698			\$ 36,351		
Endodontics	D1300	\$ 124,779	\$	106,704			\$ 18,075		
Periodontics	D1800	\$ 48,056	\$	45,314			\$ 2,742		
Oral and Maxillofacial Surgery	D2100	\$ 31,483	\$	20,797			\$ 10,686		
Comprehensive Dentistry	D5100	\$ 1,477,165	\$	1,325,257			\$ 151,908		
Developmental Dentistry	D5200	\$ 296,652	\$	292,450			\$ 4,202		
School of Health Professions									
Office of the Dean	A1000	\$ 34,712	\$	3,806			\$ 30,906		
Clinical Laboratory Sciences	A1100	\$ 8,794	\$	6,714			\$ 2,080		
Emergency Medical Technology	A1200	\$ 50,000	\$	28,992			\$ 21,008		
Physical Therapy	A1400	\$ 27,000	\$	12,280			\$ 14,720		
Respiratory Care	A1500	\$ 57,778	\$	28,960			\$ 28,818		
Physician Assist Studies	A1700	\$ 5,000	\$	2,980			\$ 2,020		
Graduate School of Biomedical Sciences									
Office of the Graduate Dean	G1000	\$ 375,518	\$	368,348			\$ 7,170		
School of Nursing									
Office of the Dean	N1000	\$ 262,410	\$	200,510			\$ 61,900		
HRCSM-Hith Rest & Care Sys Mgt	N1200	\$ 115,433	\$	92,184			\$ 23,249		
FCHS-Family & Community HS	N1300	\$ 49,000	\$	40,650			\$ 8,350		
Special Items									
Barshop Institute for Longevity and Aging Studies	G2300	\$ 460,521	\$	447,204			\$ 13,317		
Greehey Children's Cancer Research Institute	M2600	\$ 166,471	\$	103,903			\$ 62,568		
Research Imaging Center	M4602	\$ 40,000	\$	24,036			\$ 15,964		
Pharmacotherapy Education and Research Center	M4611	\$ 74,850	\$	60,039			\$ 14,811		
Institute for Health Promotion Research	M4612	\$ 62,099	\$	48,479			\$ 13,620		
Regional Academic Health Center	M4700	\$ 51,863	\$	2,994			\$ 48,869		
Cancer Therapy Research Center	H4100	\$ 9,146,263	\$	8,065,094			\$ 1,081,169		
Center for Healthy Aging	M2700	\$ 17,541	\$	7,049			\$ 10,492		

THE UNIVERSITY OF TEXAS HEALTH SCIENCE CENTER AT SAN ANTONIO RESTRICTED FUNDS - GIFTS BUDGET SUMMARY FISCAL YEAR 2015-2016

					Transfers	In (out)				
	48xxx	Estimated		Budgeted	Debt			Excess	Beginning	Ending
Department	Dept ID	 Income		Expenses	Service	Other		Income	Balance	Balance
Institutional Support & Operation & Maintenance of Plant										
Office Of The President	P5000	\$ 6,066,497	\$	2,405,825			\$	3,660,672		
Communications	U5100	\$ 6,536	\$	1,580			\$	4,956	•	
Military Health Institute	P5900	\$ 100,000	\$	74,886			\$	25,114		
Institutional Advancement	U5000	\$ 2,502,466	\$	1,664,391			\$	838,075		
VP Chief Information Officer	T5000	\$ 42,103	\$	26,267			\$	15,836		
Institutional Review Board	P5400	\$ 351,667		279,838			\$	71,829		
Environmental Health & Safety	B5630	\$ 66,384	\$	2,007			\$	64,377		
Lab Animal Resources	B6400	\$ 20,000		7,861			\$	12,139		
Library	T6100	\$ 32,687	-	21,650			\$	11,037		
Student Services	E5100	\$ 384,366	\$	368,696			\$	15,670	•	
Vice President for Research	R1000	\$ 376,686	\$	343,287			\$	33,399		
Institute for Integration of Medicine & Science	R4700	\$ 414,673	- 1	390,534			\$	24,139		
Institutional Animal Care Program	E5600	\$ 26,833		11,473			\$	15,360		
RESTRICTED CURRENT FUNDS - GIFTS										
TOTAL		\$ 42,502,800	\$	34,779,942			\$	7,722,858		



THE UNIVERSITY OF TEXAS HEALTH SCIENCE CENTER AT SAN ANTONIO UNEXPENDED PLANT FUNDS BUDGET SUMMARY FISCAL YEAR 2015-2016

				Transfer	s In (out)			
		Estimated	Budgeted	Debt		Excess	Beginning	Ending
Department	Account	Income	Expenses	Service	Other	Income	Balance	Balance
Renewals and Replacements	63001	\$1,800,000			(\$1,800,000)	\$0	\$0	\$0
Furniture and Equipment			\$0		\$0	\$0		\$0
Computer Equipment and Services			\$0		\$0	\$0		\$0
Repairs and Maintenance			\$1,800,000		\$1,800,000	\$0		\$0
Other			\$0	•	\$0	\$0		\$0
UNEXPENDED PLANT FUNDS - CURRENT OPERATIONS TOTAL								
		\$1,800,000	\$1,800,000	\$0	\$0	\$0	\$0	\$0
Transfers Made Up Of: Total Transfers				<u>\$0</u>	\$0			

				,



THE UNIVERSITY OF TEXAS HEALTH SCIENCE CENTER AT SAN ANTONIO 2015 - 2016 OPERATING BUDGET ALPHABETICAL INDEX

	AGE
Academic & Business Technology Solutions E	
Administrative Merit Increase E	
Affirmative Action Expense E	
All Funds Operating Budget by NACUBO Function	3-2
All Funds Operating Budget Summary	3-1
Allied Health Practice Plan (AHRDP) - DesignatedG	à-7
Anesthesiology Dental Clinic Service	-47
Auxiliary Enterprise Funds	
Barshop Institute for Aging Studies E	
Basic Sciences	
Basic Sciences - Service DepartmentsF-	-1
Basic Sciences Unallocated E	
Bookstore - Auxiliary Funds	
Budget Rules And Regulations	
Building Maintenance E	
Business Affairs Unallocated E	
Business Systems & Technology	
Cafeteria - Auxiliary Funds	
Cancer Therapy Research Center	-43
Center for Med Humanities & Ethics	-1
Central Receiving E-	-65
Clinical Laboratory Science E-	-27
Clinical - Service DepartmentsF-	-1
Comprehensive Dentistry E-	-16
Concession Income - Auxiliary Funds	
Continuing Education - Designated Funds	i-3
Creative Media Services E-	
Custodial Services E-	-67
Dental Auxiliary Utilization and Expanded Auxiliary Management E-	-17
Dental Clinic Support E-	-14
Dental Laboratory Services E-	
Dental Out-Patient Care Clinic E-	-47
Dental Practice Plan (DSRDP) - Designated	-6
Dental School - Designated Funds	-2
Dental School - Restricted - Contracts and Grants Funds	
Dental School - Restricted - Gifts	.2
Dental School - Service DepartmentsF-	-1
Dental School E-	-14
Dental School Merit Increase E-	-17
Dental School Unallocated	
Department of Anesthesiology E-	
Department of Biochemistry E- Department of Cardiothoracic Surgery E-	-19
Department of Cellular and Structural Biology E-	٠٥
Department of Centual and Structural Biology	-19
Department of Enlergency Medicine	۰.
Department of Epidemiology & Biostalistics	.9
Department of Medicine E-	-2
Department of Microbiology E-	-J

		•		



